MEDIA GUIDE

PITTSBURGH STEELERS

Steelers







CONTENTS

PITTSBURGH STEELERS



MEDIA INFORMATION

- 2 2014 Steelers Schedule
- 2013 NFL Final Standings
- 2014 NFL Week-by-Week Schedule
- 6 Steelers Staff Directory
- Important Dates
- Steelers Ownership Group
- Training Camp History
- Heinz Field Fun Facts
- Heinz Field Diagram
- 12 Steelers Media Guidelines
 - Steelers Community Relations Programs
- 23 Youth Football

FOOTBALL STAFF

- 26 Mike Tomlin Bio
- 28 Coaches/Scouts/Staff bios

2014 PLAYERS

- 56 Veteran Bios
- 271 2014 Draft Picks
- 279 2014 Rookie Free Agents 286 Alphabetical Roster

2013 SEASON IN REVIEW

- 288 Final Regular Season Statistics
- 290 Attendance Figures
- 291 Top 10 Crowds in History
- 292 Regular Season Game Summaries
- 308 Starting Lineups
- 310 Season Highs

STEELERS HISTORY

- 312 History of the Steelers/ Timeline
- 320 Steelers Super Bowl Recaps
- 328 Steelers in the Hall of Fame
- 332 Steelers All-Time Uniforms

- 334 Steelers Postseason Experience
- 335 Steelers in the Postseason
- 336 Steelers/Opponent Longest Plays
- 338 Coldest/Warmest Games— Records at Heinz Field
- 339 Records/Attendance at Three Rivers Stadium
- 340 Monday/Thursday/Saturday/ Sunday Night Results
- 341 Steelers Misc. Records
- 342 Steelers in Overtime
- Biggest Wins/Losses
- 344 The Last Time
- The Last Time (Postseason)
- 348 Division Playoff Races
- Steelers Quarterback Records 352 Steelers Attendance Records
- 81 Years with the Steelers
- 364 Preseason Results
- 366 Steelers vs. Opponents
- Steelers in the Pro Bowl
- 378 Steelers Honors and Awards
- 383 All-Time Roster
- All-Time Jerseu Numbers
- 398 All-Time Draft Picks

STEELERS RECORDS

- 410 All-Time Individual Leaders
- 420 Team Records
- 423 Year-by-Year First Downs Year-by-Year Offensive/
- **Defensive Statistics**
- 425 Misc. Offensive/Defensive Statistics
- 426 Year-by-Year Leaders
- 433 100/300-Yard Performances
- 448 All-Time Cumulative Statistics

Photo Credits:

All photos Karl Roser/Mike Fabus/Pittsburgh Steelers except the following:

All photos Karl Roser/Mike Fabus/Pittsburgh Steelers except the following:

Pricen. J Pukkr. Tomlin page 1. APN: E Photos Hungage 1. AH Rosen page 312. Haris and Three Rivers
Stadium page and Noll page 314. Stalkoverh and Dan Rosney page 315. Durgy page 315. Super Bow X ticket page
315. Haris page 403. AFS Taket page 403. APS/Rakotic Faringing Camp and Retribitsberge page 9. Heinr. Scoreboard page 10. Heinr Erield page 16. AP Photos Bradshaw page 9. Layre page 311. Swann page 315. Johnson page 325. Homes page 305. Layre page 337. APVinight: Halley page 25. Bell page 97. APS-Spacialit.

Mitchell page 45. Bertis page 201. Lambert page 311. Noll page 317. Porter page 378. Swann page 409. AP/Davids.

Seelig Bell page 48. AP/Lawannet. Holmes page 231. AP/Boshma Rosthibusger page 309. AP/Spacialit.

Dawson page 311. AP/University of Michigan. Perry page 313. AP/Cabluck: Swann page 315. AP/Mills Tidencell page 317. AP/Lounce. Take Rosthibusger 318. APVIniversity of Michigan. Perry page 317. AP/Mills Page 319. APVINIVERSITY OF APVI

FOOTBALL STAFF

Steelers 2014 SCHEDULE





[•] Times and TV network may change due to flexible scheduling. All times are Eastern.

Steelers

2013 FINAL STANDINGS

American Footb	all C	onfer	ence				Natio
East Division	W	L	T	Pct.	Pts	OP	East I
New England •	12	4	0	.750	444	338	Philade
NY Jets	8	8	0	.500	290	387	Dallas
Miami	8	8	0	.500	317	335	NY Gian
Buffalo	6	10	0	.375	339	388	Washing
North Division	W	L	T	Pct.	Pts	OP	North
Cincinnati •	11	5	0	.688	430	305	Green B
Pittsburgh	8	8	0	.500	379	370	Chicago
Baltimore	8	8	0	.500	320	352	Detroit
Cleveland	4	12	0	.250	308	406	Minnes
South Division	W	L	T	Pct.	Pts	OP	South
Indianapolis •	11	5	0	.688	391	336	Carolina
Tennessee	7	9	0	.438	362	381	New Orl
Jacksonville	4	12	0	.250	247	449	Atlanta
Houston	2	14	0	.125	276	428	Tampa E
West Division	W	L	T	Pct.	Pts	0P	West
West Division Denver •	W	L	T	Pct. .813	Pts 606	OP 399	West Seattle
-							
Denver •	13	3	0	.813	606	399	Seattle

National Footba	ill Co	nfere	nce			
East Division	W	L	T	Pct.	Pts	OP
Philadelphia •	10	6	0	.625	442	382
Dallas	8	8	0	.500	439	432
NY Giants	7	9	0	.438	294	383
Washington	3	13	0	.188	334	478
North Division	W	L	T	Pct.	Pts	OP
Green Bay •	8	7	1	.531	417	428
Chicago	8	8	0	.500	445	478
Detroit	7	9	0	.438	395	376
Minnesota	5	10	1	.344	391	480
South Division	W	L	T	Pct.	Pts	OP
Carolina •	12	4	0	.750	366	241
New Orleans •	11	5	0	.688	414	304
Atlanta	4	12	0	.250	353	443
Tampa Bay	4	12	0	.250	288	389
West Division	W	L	T	Pct.	Pts	OP
Seattle •	13	3	0	.813	417	231
San Francisco •	12	4	0	.750	406	272
Arizona	10	6	0	.625	379	324
St. Louis	7	9	0	.438	348	364

Clinched Division and Home Field
 Clinched Division
 Clinched Wild Card



Wild Card Weekend Saturday, Jan. 4, 2014

NFC New Orleans Saints 26, Philadelphia Eagles 24
AFC Indianapolis Colts 45, Kansas City Chiefs 44

Sunday, Jan. 5, 2014

- NFC San Francisco 49ers 23, Green Bay Packers 20
 AFC San Diego Chargers 27, Cincinnati Bengals 10
- Divisional Playoffs

Saturday, Jan. 11, 2014

- NFC Seattle Seahawks 23, New Orleans Saints 15
- AFC New England Patriots 43, Indianapolis Colts 22

Sunday, Jan. 12, 2014

- NFC San Francisco 49ers 23, Carolina Panthers 10
- AFC Denver Broncos 24, San Diego Chargers 17

Conference Championships Sunday, Jan. 19, 2014

NFC Seattle Seahawks 23, San Francisco 49ers 17

AFC Denver Broncos 26, New England Patriots 16



AFC-NFC Pro Bowl

Sunday, Jan. 26, 2014, at Aloha Stadium, Honolulu, Hawaii

Team Rice 22, Team Sanders 21



Super Bowl XLVIII

Sunday, Feb. 2, 2014,

at MetLife Stadium in East Rutherford, N.J.

Seattle Seahawks 43, Denver Broncos 8

2014 NATIONAL FOOTBALL LEAGUE SCHEDULE

WEEK 1		WEEK 4		WEEK 7	
hursday, September 4		Thursday, September 25		Thursday, October 16	
. Green Bay at Seattle	8:30	(Byes: Arizona, Cincinnati, Cleveland, Dei	ıver,	(Byes: Philadelphia, Tampa Bay)	
unday, September 7		Seattle, St. Louis)		92. N.Y. Jets at New England	8
. New Orleans at Atlanta	1:00	49. N.Y. Giants at Washington	8:25	Sunday, October 19	
. Cincinnati at Baltimore	1:00	Sunday, September 28		93. Atlanta at Baltimore	1
. Buffalo at Chicago	1:00	50. Carolina at Baltimore	1:00	94. Minnesota at Buffalo	1
. Washington at Houston	1:00	51. Green Bay at Chicago	1:00	95. Miami at Chicago	1
. Tennessee at Kansas City	1:00	52. Buffalo at Houston	1:00	96. New Orleans at Detroit	1
. New England at Miami	1:00	Tennessee at Indianapolis	1:00	97. Carolina at Green Bay	1
. Oakland at N.Y. Jets	1:00	54. Detroit at N.Y. Jets	1:00	98. Cincinnati at Indianapolis	1
 Jacksonville at Philadelphia 		55. Miami at Oakland (London)	1:00	99. Cleveland at Jacksonville	1
O. Cleveland at Pittsburgh	1:00	56. Tampa Bay at Pittsburgh	1:00	100. Seattle at St. Louis	1
Minnesota at St. Louis	1:00	57. Jacksonville at San Diego	4:05	101. Tennessee at Washington	1
2. San Francisco at Dallas	4:25	58. Atlanta at Minnesota	4:25	102. Kansas City at San Diego	4
3. Carolina at Tampa Bay	4:25	59. Philadelphia at San Francisco	4:25	103. N.Y. Giants at Dallas	4
4. Indianapolis at Denver	8:30	60. New Orleans at Dallas	8:30	104. Arizona at Oakland	4
londay, September 8		Monday, September 29		105. San Francisco at Denver •	8
5. N.Y. Giants at Detroit	7:10	61. New England at Kansas City	8:30	Monday, October 20	
6. San Diego at Arizona	10:20	WEEK 5		106. Houston at Pittsburgh	8
VEEK 2		Thursday, October 2		WEEK 8	
hursday, September 11		(Byes: Miami, Oakland)		Thursday, October 23	
7. Pittsburgh at Baltimore	8:25	62. Minnesota at Green Bay	8:25	(Byes: N.Y. Giants, San Francisco)	
unday, September 14	0.20	Sunday, October 5	U.LJ	107. San Diego at Denver	8
B. Miami at Buffalo	1:00	63. Chicago at Carolina	1:00	Sunday, October 26	
Detroit at Carolina	1:00	64. Houston at Dallas	1:00	108. Detroit at Atlanta (London)	9:
). Atlanta at Cincinnati	1:00	65. Buffalo at Detroit	1:00	109. Seattle at Carolina	
L. New Orleans at Cleveland	1:00	66. Baltimore at Indianapolis	1:00	110. Baltimore at Cincinnati	1
2. New England at Minnesota	1:00	67. Pittsburgh at Jacksonville	1:00	111. Miami at Jacksonville	
3. Arizona at N.Y. Giants	1:00	68. Tampa Bay at New Orleans	1:00	112. St. Louis at Kansas City	
4. Dallas at Tennessee	1:00	69. Atlanta at N.Y. Giants	1:00	113. Chicago at New England	
5. Jacksonville at Washington		70. St. Louis at Philadelphia	1:00	114. Buffalo at N.Y. Jets	
5. Seattle at San Diego	4:05	71. Cleveland at Tennessee	1:00	115. Minnesota at Tampa Bay	
'. St. Louis at Tampa Bay	4:05	72. Arizona at Denver	4:05	116. Houston at Tennessee	
3. Kansas City at Denver	4:25	73. N.Y. Jets at San Diego	4:25	117. Philadelphia at Arizona	-
N.Y. Jets at Green Bay	4:25	74. Kansas City at San Francisco	4:25	118. Oakland at Cleveland	-
D. Houston at Oakland	4:25	75. Cincinnati at New England •	8:30	119. Indianapolis at Pittsburgh	-
L. Chicago at San Francisco	8:30	Monday, October 6	0.50	120. Green Bay at New Orleans	
onday, September 15	0.50	76. Seattle at Washington	8:30	Monday, October 27	
2. Philadelphia at Indianapolis	8:30		0.00	121. Washington at Dallas	
		WEEK 6			
IEEK 3		Thursday, October 9		WEEK 9	
ursday, September 18		(Byes: Kansas City, New Orleans)		Thursday, October 30	
8. Tampa Bay at Atlanta	8:25	77. Indianapolis at Houston	8:25	(Byes: Atlanta, Buffalo, Chicago, Detroit	,
unday, September 21		Sunday, October 12		Green Bay, Tennessee)	
4. San Diego at Buffalo	1:00	78. Chicago at Atlanta	1:00	122. New Orleans at Carolina	1
5. Tennessee at Cincinnati	1:00	79. New England at Buffalo	1:00	Sunday, November 2	
6. Baltimore at Cleveland	1:00	80. Carolina at Cincinnati	1:00	123. Jacksonville at Cincinnati	
. Green Bay at Detroit	1:00	81. Pittsburgh at Cleveland	1:00	124. Tampa Bay at Cleveland	
 Indianapolis at Jacksonville 		82. Green Bay at Miami	1:00	125. Arizona at Dallas	
Oakland at New England	1:00	83. Detroit at Minnesota	1:00	126. Philadelphia at Houston	
). Minnesota at New Orleans	1:00	84. Denver at N.Y. Jets	1:00	127. N.Y. Jets at Kansas City	
Houston at N.Y. Giants	1:00	85. Baltimore at Tampa Bay	1:00	128. San Diego at Miami	
Washington at Philadelphia		86. Jacksonville at Tennessee	1:00	129. Washington at Minnesota	
3. Dallas at St. Louis	1:00	87. San Diego at Oakland	4:05	130. St. Louis at San Francisco	4
San Francisco at Arizona	4:05	88. Washington at Arizona	4:25	131. Denver at New England	•
5. Kansas City at Miami	4:25	89. Dallas at Seattle	4:25	132. Oakland at Seattle	
5. Denver at Seattle	4:25	90. N.Y. Giants at Philadelphia •	8:30	133. Baltimore at Pittsburgh •	8
7. Pittsburgh at Carolina	8:30	Monday, October 13		Monday, November 3	
onday, September 22		91. San Francisco at St. Louis	8:30	134. Indianapolis at N.Y. Giants	

2014 NATIONAL FOOTBALL LEAGUE SCHEDULE

WEEK 10		WEEK 13		WEEK 1
Thursday, November 6		Thursday, November 27		Thursday
(Byes: Houston, Indianapolis, Minnesota,		177. Chicago at Detroit	12:30	225. Tenn
New England, San Diego, Washington)		178. Philadelphia at Dallas	4:30	Saturday
135. Cleveland at Cincinnati	8:25	179. Seattle at San Francisco	8:30	226. San E
Sunday, November 9		Sunday, November 30		227. Philad
136. Tennessee at Baltimore	1:00	180. San Diego at Baltimore	1:00	Sunday,
137. Kansas City at Buffalo	1:00	181. Cleveland at Buffalo	1:00	228. Cleve
138. Miami at Detroit	1:00	182. Tennessee at Houston	1:00	229. Detro
139. Dallas at Jacksonville (London)	1:00	183. Washington at Indianapolis	1:00	230. Baltin
140. San Francisco at New Orleans	1:00	184. N.Y. Giants at Jacksonville	1:00	231. Minn
141. Pittsburgh at N.Y. Jets	1:00	185. Carolina at Minnesota	1:00	232. Atlan
142. Atlanta at Tampa Bay	1:00	186. New Orleans at Pittsburgh	1:00	233. New
143. Denver at Oakland	4:05	187. Oakland at St. Louis	1:00	234. Kans
144. St. Louis at Arizona	4:25	188. Cincinnati at Tampa Bay	1:00	235. Greei
145. N.Y. Giants at Seattle	4:25	189. Arizona at Atlanta	4:05	236. N.Y. G
146. Chicago at Green Bay •	8:30	190. New England at Green Bay	4:25	237. India
Monday, November 10		191. Denver at Kansas City •	8:30	238. Buffa
147. Carolina at Philadelphia	8:30	Monday, December 1		239. Seatt
WEEK 11		192. Miami at N.Y. Jets	8:30	Monday,
WEEK 11		WEEK 14		240. Denv
Thursday, November 13		WEEN 14		WEEK 1
(Byes: Baltimore, Dallas, Jacksonville, N.)	(. Jets)	Thursday, December 4		WEEK
148. Buffalo at Miami	8:25	193. Dallas at Chicago	8:25	Sunday,
Sunday, November 16		Sunday, December 7		241. Carol
149. Atlanta at Carolina	1:00	194. Pittsburgh at Cincinnati	1:00	242. Cleve
150. Minnesota at Chicago	1:00	195. Indianapolis at Cleveland	1:00	243. Detro
151. Houston at Cleveland	1:00	196. Tampa Bay at Detroit	1:00	244. Jack
152. Philadelphia at Green Bay	1:00	197. Houston at Jacksonville	1:00	245. San [
153. Seattle at Kansas City	1:00	198. Baltimore at Miami	1:00	246. N.Y. J
154. Cincinnati at New Orleans	1:00	199. N.Y. Jets at Minnesota	1:00	247. Chica
155. San Francisco at N.Y. Giants	1:00	200. Carolina at New Orleans	1:00	248. Buffa
156. Denver at St. Louis	1:00	201. N.Y. Giants at Tennessee	1:00	249. Phila
157. Tampa Bay at Washington	1:00	202. St. Louis at Washington	1:00	250. Cinci
158. Oakland at San Diego	4:05	203. Kansas City at Arizona	4:05	251. New
159. Detroit at Arizona	4:25	204. Buffalo at Denver	4:05	252. India
160. New England at Indianapolis •	8:30	205. San Francisco at Oakland	4:25	253. Dalla
Monday, November 17		206. Seattle at Philadelphia	4:25	254. Oakla
161. Pittsburgh at Tennessee	8:30	207. New England at San Diego •	8:30	255. Arizo
WEEK 12		Monday, December 8	8:30	256. St. Lo
Thursday, November 20		208. Atlanta at Green Bay	0:30	
(Byes: Carolina, Pittsburgh)		WEEK 15		
162. Kansas City at Oakland	8:25	Thursday, December 11		
Sunday, November 23		209. Arizona at St. Louis	8:25	
163. Cleveland at Atlanta	1:00	Sunday, December 14		
164. N.Y. Jets at Buffalo	1:00	210. Pittsburgh at Atlanta	1:00	
165. Tampa Bay at Chicago	1:00	211. Jacksonville at Baltimore	1:00	
166. Cincinnati at Houston	1:00	212. Green Bay at Buffalo	1:00	
167. Jacksonville at Indianapolis	1:00	213. Tampa Bay at Carolina	1:00	
168. Green Bay at Minnesota	1:00	214. Cincinnati at Cleveland	1:00	
169. Detroit at New England	1:00	215. Minnesota at Detroit	1:00	
170. Tennessee at Philadelphia	1:00	216. Houston at Indianapolis	1:00	
171. St. Louis at San Diego	4:05	217. Oakland at Kansas City	1:00	
172. Arizona at Seattle	4:05	218. Miami at New England	1:00	
173. Miami at Denver	4:25	219. Washington at N.Y. Giants	1:00	
174. Washington at San Francisco	4:25	220. Denver at San Diego	4:05	
175. Dallas at N.Y. Giants •	8:30	221. N.Y. Jets at Tennessee	4:05	
Monday, November 24		222. San Francisco at Seattle	4:25	
176. Baltimore at New Orleans	8:30	223. Dallas at Philadelphia •	8:30	
		Monday Bosombor 15		

Thursday, December 18	
225. Tennessee at Jacksonville	8:25
Saturday, December 20	
226. San Diego at San Francisco	4:30/8:15
227. Philadelphia at Washington	4:30/8:15
Sunday, December 21	
228. Cleveland at Carolina	1:00
229. Detroit at Chicago	1:00
230. Baltimore at Houston	1:00
231. Minnesota at Miami	1:00
232. Atlanta at New Orleans	1:00
233. New England at N.Y. Jets	1:00
234. Kansas City at Pittsburgh	1:00
235. Green Bay at Tampa Bay	1:00
236. N.Y. Giants at St. Louis	4:05
237. Indianapolis at Dallas	4:25
238. Buffalo at Oakland	4:25
239. Seattle at Arizona •	8:30
Monday, December 22	
240. Denver at Cincinnati	8:30
WEEK 17	
Sunday, December 28	
Sunday, December 28 241. Carolina at Atlanta	1:00
241. Carolina at Atlanta	1:00
241. Carolina at Atlanta 242. Cleveland at Baltimore	1:00 1:00
241. Carolina at Atlanta 242. Cleveland at Baltimore 243. Detroit at Green Bay	1:00 1:00 1:00
241. Carolina at Atlanta 242. Cleveland at Baltimore 243. Detroit at Green Bay 244. Jacksonville at Houston	1:00 1:00 1:00 1:00
241. Carolina at Atlanta 242. Cleveland at Baltimore 243. Detroit at Green Bay 244. Jacksonville at Houston 245. San Diego at Kansas City 246. NY. Jets at Miami 247. Chicago at Minnesota	1:00 1:00 1:00 1:00
241. Carolina at Atlanta 242. Cleveland at Baltimore 243. Detroit at Green Bay 244. Jacksonville at Houston 245. San Diego at Kansas City 246. N.Y. Jets at Miami	1:00 1:00 1:00 1:00 1:00
241. Carolina at Atlanta 242. Cleveland at Baltimore 243. Detroit at Green Bay 244. Jacksonville at Houston 245. San Diego at Kansas City 246. NY. Jets at Miami 247. Chicago at Minnesota	1:00 1:00 1:00 1:00 1:00 1:00
241. Carolina at Atlanta 242. Cleveland at Baltimore 243. Detroit at Green Bay 244. Jacksonville at Houston 245. San Diego at Kansas City 246. NY. Jets at Miami 247. Chicago at Minnesota 248. Buffalo at New England	1:00 1:00 1:00 1:00 1:00 1:00 1:00
241. Carolina at Atlanta 242. Cleveland at Baltimore 243. Detroit at Green Bay 244. Jacksonville at Houston 245. San Diego at Kansas City 246. NY. Jets at Miami 247. Chicago at Minnesota 248. Buffalo at New England 249. Philadelphia at N.Y. Giants	1:00 1:00 1:00 1:00 1:00 1:00 1:00
241. Carolina at Atlanta 242. Cleveland at Baltimore 243. Detroit at Green Bay 244. Jacksonville at Houston 245. San Diego at Kansas City 246. N.Y. Jets at Miami 247. Chicago at Minnesota 248. Buffalo at New England 249. Philadelphia at N.Y. Giants 250. Cincinnati at Pittsburgh	1:00 1:00 1:00 1:00 1:00 1:00 1:00 1:00
241. Carolina at Atlanta 242. Cleveland at Baltimore 243. Detroit at Green Bay 244. Jacksonville at Houston 245. San Diego at Kansas City 246. N.Y. Jets at Miami 247. Chicago at Minnesota 248. Buffalo at New England 249. Philadelphia at N.Y. Giants 250. Cincinnati at Pittsburgh 251. New Orleans at Tampa Bay	1:00 1:00 1:00 1:00 1:00 1:00 1:00 1:00
241. Carolina at Atlanta 242. Cleveland at Baltimore 243. Detroit at Green Bay 244. Jacksonville at Houston 245. San Diego at Kansas City 246. NY. Jets at Miami 247. Chicago at Minnesota 248. Buffalo at New England 249. Philadelphia at NY. Giants 250. Cincinnati at Pittsburgh 251. New Orleans at Tampa Bay 252. Indianapolis at Tennessee	1:00 1:00 1:00 1:00 1:00 1:00 1:00 1:00
241. Carolina at Atlanta 242. Cleveland at Baltimore 243. Detroit at Green Bay 244. Jacksonville at Houston 245. San Diego at Kansas City 246. NY. Jets at Miami 247. Chicago at Minnesota 248. Buffalo at New England 249. Philadelphia at N.Y. Giants 250. Cincinnati at Pittsburgh 251. New Orleans at Tampa Bay 252. Indianapolis at Tennessee 253. Dallas at Washington	1:00 1:00 1:00 1:00 1:00 1:00 1:00 1:00

• Up To Two Sunday Night Games in Weeks 5-10 Subject To Change. Sunday Night Games in Weeks 11-16 Subject To Change. Sunday Night Game In Week 17 TBD.

8:30

224. New Orleans at Chicago

Steelers STAFF DIRECTORY



Administrative/Football Offices

UPMC Sports Performance Complex

3400 South Water Street Pittsburgh, PA 15203 Phone: 412-432-7800

Administration Coaching Staff

Daniel M. Rooneu. Chairman Arthur J. Rooney II, President Arthur J. Rooney Jr., Vice President Diane Lowe, Administrative Assistant

Business Office Mark Hart, Director of Planning and Development Bob Tyler, Director of Finance Dan Ferens, Business Administration Katrina Smith. HR Manager Jodie Spagnolli, Assistant Controller Klavin Boyd, Sr. Accountant Kelly Serafin, Payroll/Benefits

Administrator Rebecca Mihalcik. Administrative Assistant

Colleen Kimmel. Administrative Assistant

Melanie Wilmot, Front Office Intern Media Relations

Burt Lauten. Communications Coordinator

Dominick Rinelli, Public Relations/ Media Manager

Ryan Scarpino, Public Relations Assistant

Christian Edwards. Public Relations

Information Technology

Scott Phelps, Technology Coordinator Jon Pugliano, Systems Administrator Scott Graham, Digital Media Assistant David Geier, Digital Media Intern

Steelers.com

Intern

Bob Labriola, Editor Teresa Varley, Assistant Editor/ Website

Missi Matthews, Steelers TV/ Steelers.com Reporter

Photography

Karl Roser, Team Photographer Arron Anastasia, Photography Intern Mike Tomlin, Head Coach John Mitchell, Assistant Head Coach/ Defensive Line

Todd Haley, Offensive Coordinator Dick LeBeau, Defensive Coordinator Danny Smith, Special Teams

Coordinator

Mike Munchak, Offensive Line Coach Keith Butler, Linebackers Coach James Daniel, Tight Ends Coach Randy Fichtner, Quarterbacks Coach Carnell Lake, Defensive Backs Coach Richard Mann, Wide Receivers Coach James Saxon, Running Backs Coach Jerry Olsavsky, Defensive Assistant Joey Porter, Defensive Assistant Shaun Sarrett, Offensive Assistant Garrett Giemont, Conditioning Coordinator

Marcel Pastoor, Conditioning Assistant

Ray Jackson, Player Development Chrissy Bulger,

Administrative Assistant Mia Daudet, Administrative Assistant Football Operations

Kevin Colbert, General Manager Omar Khan, Director of Football and **Business Administration**

Samir Suleiman, Football Administration Coordinator

Dan Rooney Jr., Player Personnel Coordinator

Phil Kreidler, College Scouting Coordinator Brandon Hunt. Pro Personnel

Coordinator

Ron Hughes, Senior Assistant, College Scouting

Mark Bruener, College Scout Mike Butler, College Scout Dan Colbert, College/Pro Scout Mark Gorscak, College Scout Chidi Iwuoma, BLESTO Scout

Bruce McNorton, College Scout

Dave Petett, Pro/College Scout Maureen Mannion. Administrative Assistant Karen Mercalde.

Administrative Assistant Steven Meyer, Scouting Intern

Football Equipment Staff

Rodgers Freyvogel, Equipment Manager Patrick Noone, Field Manager/ Assistant Equipment Manager

Adam Regan, Equipment/Field Assistant Colin McGinnis, Equipment Intern

JJ Ashton, Equipment Intern Video Staff

Bob McCartneu. Video/Facilities Coordinator

Andy Lizanich, Video Assistant Todd Lewis, Video Assistant Kory Hartbauer, Video Intern Athletic Training Staff

John Norwig, Head Athletic Trainer Sonia Gusland, Assistant Athletic

Jon Andino, Assistant Athletic

Trainer/Physical Therapist Daveon Lee. Athletic Training Intern

Medical Staff

Dr. Mark Duca, Physician, Internal

Dr. Tony Yates, Physician, Internal Medicine

Dr. Joseph Maroon, Physician, Neurosurgery

Dr. James Bradley, Physician, Orthopedic Surgery

Office Staff

Tyrone Ryan, Receptionist

Steelers STAFF DIRECTORY



Marketing/Merchandise/ **Ticket Operations**

Heinz Field

100 Art Rooney Avenue Pittsburgh, PA 15212

Main Switchboard: 412-697-7700

Phone: 412-323-1200

Marketina Staff

Tony Quatrini, Director of Marketing and Media

Mike Marchinsky, Youth Football/ Marketing Manager

Lynne Molyneaux, Alumni and Community Relations Manager John Simpson, Events/Marketing

Manager

Brittany Vavrek, Email Marketing Manager

Brian Tirpak, Video Production Manager Emily Khoury, Video Producer

Gerard Schaefer, Video Production Accietant

Kent Weaver, Video Production Assistant Constance Zelinsku.

Administrative Assistant

Michele Rosenthal, Community Relations Manager

Stacie Lawrence. Administrative Assistant Partnerships and Sales

Ryan Huzjak, Director of Partnerships and Sales

Rick Giugliano, Assistant Director of Sales and Marketing

Tim Post, Corporate Partnership Manager

Genevieve Evans, Partnership **Activation Manager**

Kristen Lewandowski. Premium Seating Sales Manager

Kathu Wallace, Corporate Partnerships Manager Marie Zeitler, Client Services

Amy Regan, Client Services

Merchandising Staff

Executive Offices

Tim Careu Robb Gedrys Stephanie Beck Kristen Weiland Renae McNabb Sheryl Speer

Heinz Field

Sam Rogiero Janice O'Toole Sheryl Speer

Grove City Premium Outlets

Susan Kalafut Debbi Gabler

Pittsburgh Mills

Brian Rogiero Sam DiMenno

South Hills Village

Mimi Zabela Dustin Obuchowski

Petersen Events Center

Michelle Redinger Mary Dattola Kevin Kopf

Westmoreland Mall

Courtney Duzyk Corey Flannagan

Distribution Center

lim Moon Dannu Williamson Mark Byrnes

Ticket Operations Staff

Ben Lentz, Ticket Manager Libbu Patcher, Season Ticket Assistant Chris McMurtrie, Ticket Office

PSSI Stadium Corporation

Heinz Field

900 Art Rooney Avenue Pittsburgh, PA 15212-5721 Phone: 412-697-7150

Stadium Operations Staff

Jim Sacco, Director of Stadium Management

Rob Thompson.

Event Operations Coordinator Greg Houer, Event Operations Assistant Brian Opacic, Stadium Operations Coordinator

Steve Eyerman, Facilities Manager Chris Ecton, Sports Turf Manager John Fox, Playing Surface Staff Andy Lipinski, Playing Surface Staff Aaron Ramella, Playing Surface Staff

Jim Tabaka, Shipping and Receiving/Operations

Heidi Edwards, Project Coordinator Jody Lubawski, Stadium Accounting Manager

Barbara Snyder, Payroll/Benefits Administrator

Dixie Smith, Luxury Suite Manager Nick Camerlengo, Stadium Operations Intern

Cauce Little Pastoor, Club Marketing/ Guest Services Manager

Meghan McCabe, Club Marketing/ Guest Services Assistant

Travis Bromer, Guest Services/ Tour Manager

Dave Steiner, Audio/Visual Technician Geneva Jordan, Receptionist

Brittany Bellovich, Administrative Assistant

Tim Williams, Director of Stadium Securitu

John Wodarek, Event Operations Heinz Field/Stage AE

Training Camp

Saint Vincent College Latrobe, PA 15650 Phone: 724-539-8515

Important Dates

Team Reports to Training Camp

Preseason Game at N.Y. Giants Aug. 15

Team Breaks Camp

Aua. 16

Preseason Game vs. Buffalo Aug. 21

Preseason Game at Philadelphia Aug. 26

Roster cut down to 75 players Aug. 28

Preseason Game vs. Carolina

Aua. 30 Roster cut down to 53 players

Aua. 31 Club may establish a practice

squad of eight players. NFL Kickoff Weekend 2014

Season Opener vs. Cleveland

Wild Card Weekend

Jan. 10-11 Divisional Plauoffs

Jan. 18 AFC/NFC Championships Jan. 25

AFC/NFC Pro Bowl, Glendale, Ari. Feb. 1

Super Bowl XLIX, Glendale, Ari.

FOOTBALL STAFF

Pittsburgh Steelers OWNERSHIP GROUP



Dan Rooney



Art Rooney II



Rob Citrone



Paul Evanson



Jack McGinley



Mike McGinley



Larry Paul



Stephen Paul



Bruce Rauner



Art Rooney, Jr.



Brian Rooney



John Rooney



Paul Sams



John Stallworth



Benjamin Statler



Scott Swank



David Tepper



Thomas Tull



Peter Varischetti



Mike Wilkins

THE STEELERS have held their annual training camp at several locations throughout club history before settling on their current camp home at Saint Vincent College. The 2014 season marks the 49th consecutive year that the Steelers have held their preseason training camp in Latrobe, Pa. The Steelers' 49-year tenure at Saint Vincent College ranks second (tied with Minnesota) in the NFL for training camp longevity, trailing only the Green Bay Packers, who have held their preseason camp at St. Norbert College in DePere, Wisc., for 57 years. The final two weeks of the Steelers' 1966 training camp were held at St. Vincent College after beginning camp at the University of Rhode Island.

The Steelers first full camp at St. Vincent College took place in 1967.

The following is a complete list of places where the Pittsburgh Steelers have held their training camps, along with the years they were there:

LOCATION	YEARS
Moore Field, Pittsburgh, Pa.	1933-37
St. Francis College	1938-40
Hershey, Pa.	1941-42, 1945-46
Philadelphia, Pa.	1943
Waukesha, Wisconsin	1944
Alliance College (Cambridge Springs, Pa.)	1947-51
St. Bonaventure College	1952-57
California State Teachers College	1958-60
Slippery Rock College	1961
West Liberty College (Wheeling, W. Va.)	1962-63
University of Rhode Island	1964-66
Saint Vincent College	1966-Present







Heinz Field FUN FACTS



OWNER: Sports and Exhibition Authority of Pittsburgh and Allegheny County

DEVELOPER: Pittsburgh Steelers

TENANTS: Pittsburgh Steelers, University of Pittsburgh

ARCHITECT: HOK Sports

CONSTRUCTION MANAGER: Hunt Construction Group/Mascaro (A Joint Venture)

GROUND BREAKING: June 18, 1999

SQUARE FOOTAGE: 1.49 million square feet

SEATING CAPACITY: 65,500 seats (19-21 inches wide, all with cup holders)

CLUB SEATING: 7,300 seats (20-21 inches wide)

SUITES: 1,544 seats (129 suites totaling over 38,000 square feet)

CLUB LOUNGES: 3 — East Club & Hyundai West Club approximately 45,000 square feet, North Club 20,000 square feet. RESTROOMS: 24 women's, 24 men's and 8 family. Fixtures include 487 lavatories, 835 water closets and 204 urinals.

CONCESSIONS: 47 concession stands

MERCHANDISE: 15 Novelty Locations, 7 Gift Shops, 5 Program Stands and 4 Merchandise Locations (2 each in the West Club and East Club)

LOCKER ROOMS: Steelers' locker room is 6,000 square feet, Panthers' locker room is 4,600 square feet and both visiting locker rooms are 2,600 square feet. SCOREBOARDS: Heinz Field has two Daktronics HD LED video boards. The video board in the south end zone is 28 x 96 and the during the 2014 offseason a 35 x 72 foot video board was installed in the northwest corner of the stadium. The new board features a 13HD pixel layout and gives fans that had a limited view of the main Daktronics board in the south end a perfect vantage point.

TELEVISION SETS: 650

PLAYING SURFACE: The turf is a blend of four varieties of Kentucky Bluegrass, covering just over two acres. The soil is a twelve inch, sand-based root zone, meeting USGA specifications for particle size. Under the root zone approximately 40 miles of ¾ inch piping heat the soil. Below the heating system there is a four inch layer of pea gravel which contains drain pipes that empty into a 22-inch collector pipe surrounding the perimeter of the field.

SIGHT LINES: 60 feet from sideline to first row and 25 feet from end zone to first row.

ESCALATORS: 5

ELEVATORS: 7 Passenger and 2 Freight

PEDESTRIAN RAMPS: 4

FEDEX GREAT HALL: Located on the ground level of the East side of Heinz Field. The FedEx Great Hall is home to Pittsburgh Steelers and University of Pittsburgh memorabilia, Hall of Fame artifacts, Quaker Steak & Lube and Primanti Brothers. HIGH SCHOOL MURALS: Throughout Heinz Field there are 60 murals from area high schools that have won a WPIAL or City League Football Championship.

Construction Details

CAST IN PLACE CONCRETE: 48,000 cubic yards

AMOUNT OF STRUCTURAL STEEL: 12,000 tons

AUGERCAST PILES: 10,442 lineal feet

PAINT: 30,000 gallons (provided by PPG Industries)

GLASS: 50,000 square feet (provided by PPG Industries)

NUMBERS OF DOORS: 1,100

MILES OF RAILINGS: 7

DRAINAGE, IRRIGATION AND HEATING PIPES UNDER THE FIELD: 1.85 miles

HEINZ KETCHUP

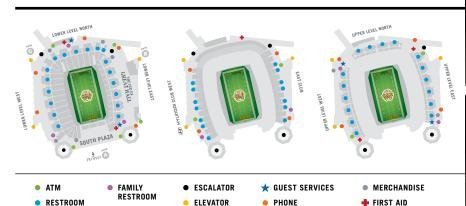
Bottles Facts: The bottles are exact replicas—down to the embossed "57" on the bottle's neck—of the Heinz Ketchup 14 ounce glass bottle. Each bottle includes 8,000 pounds of fiberglass, 375 feet of neon tubing and 20,500 light-emitting diodes (LEDs). Each Heinz Ketchup Bottle measures 35 feet X 9 feet and each weighs 8,000 pounds, both totaling 16,000 pounds, the equivalent of 53—300 pound NFL linemen. If the Heinz Ketchup bottles were filled with Heinz Ketchup, they would contain 1,664,000 fluid ounces each. That is enough to give each person seated at Heinz Field at least one 14-ounce bottle of ketchup to take home. If both bottles were emptied, the entire football field would be covered in 3/4 of an inch of ketchup. Approximately 4,500 footballs could fit into each scoreboard ketchup bottle.



Heinz Field DIAGRAM



• LOOKING FOR SOMETHING?



Pittsburgh Steelers MEDIA GUIDELINES

MEDIA RELATIONS STAFF

Burt Lauten, Communications Coordinator Dominick Rinelli, Public Relations/Media Manager Ryan Scarpino, Public Relations Assistant Christian Edwards, Public Relations Intern

MEDIA RELATIONS CONTACT INFORMATION

During the Week:

Direct—(412) 432-7820 Main—(412) 432-7800 Fax—(412) 432-7878 Game Day (Heinz Field):

Press Box—(412) 697-7198 Media Workroom—(412) 697-7700, x-6530 Press Box Fax—(412) 697-7125

Media-Only Site

The Steelers' Media Relations department offers a "Media-Only" section on the team's website, **www.steelers.com**. This service enables registered media to view the media guide, necessary game releases, stats, rosters, injury reports, quotes and much more, including media policies and information about Heinz Field. To register for this service:

Go to **www.steelers.com** and click on News on the top navigation bar. Media-Only Access will be the last option on the drop down bar. Click on it and register. Once your registration is approved you will receive an automated email.

You can also go directly to http://members.steelers.com/ to register. If you have any problems, please email Teresa Varley at varleyt@steelers.nfl.com.

The Steelers reserve the right to deny access at the team's discretion to the Media-Only portion of the club's website.

PRESS INFORMATION

All Steelers press releases and weekly media packets are distributed via email and are posted on the team's Media-Only site, www.steelers.com/mediarelations/. Most general press releases are also posted on www.steelers.com. Please see the above guidelines to register for the Steelers' Media-Only site.

Please contact Steelers Media Relations to be added to the team's email distribution list for all press releases and media advisories.

Media can access the latest league press information by visiting the NFL's media site at **www.nflmedia.com**. The NFL's official website address is **www.nfl.com**.

Additional NFL news and labor-related information can be found at **www.nfllabor.com**.

DRIVING DIRECTIONS

Directions To Heinz Field From Airport:

- Merge onto I-376 E toward Pittsburgh/Turnpike East/I-79
- I-376 East becomes I-279 North
- Continue on I-279 and take exit 1B on the left toward North Shore
- Turn slight left onto Reedsdale Street.
- Left onto Allegheny Avenue, which becomes North Shore Drive
- Follow North Shore Drive, which circles Heinz Field.

Directions To Airport From Heinz Field:

- Head South on Art Rooney Avenue toward W General-Robinson Street.
- Turn Left onto W General Robinson Street.
- Turn Left onto Tony Dorsett Drive
- Turn left onto Reedsdale Street and merge onto I-279 South toward I-376 East/Fort Pitt Bridge/Airport/Monroeville.
- Continue on I-279 South and it becomes I-376 West.
- Take PA-576-TPKE E exit, EXIT 6, toward US-22/Airport
- Take exit, US 22 West toward Airport.

Directions To Steelers Practice Facility From Airport

- Take Route 60 South toward Pittsburgh, which turns into I-279 North.
- Follow I-279 North through Fort Pitt Tunnel. Get in right lane before entering tunnel.
- Exit tunnel and follow sign toward 376 East/Monroeville.
- Get in left lane and exit left at Grant Street exit (it will be your first exit).
- Go through light and make first right turn at next light onto First Avenue.
- Make second left turn onto "B" Street.
- Make first right turn onto Second Avenue.
- Follow Second Avenue past Tenth Street Bridge, and all the way to the Hot Metal Bridge (29th Street).
- Turn right onto Hot Metal Street/29th Street and cross the Hot Metal Bridge.
- At the end of the bridge make an immediate left at the first light onto South Water Street.
- The Steelers offices are located in the fourth building on the right.

Directions To Airport From Steelers Practice Facility

- Turn left out of parking lot and go to first light.
- Turn right at light and cross Hot Metal Bridge.
- Turn left at light onto Second Avenue.
- Follow Second Avenue past 10th Street Bridge (on left) and Armstrong Tunnels (on right).
- Continue past next light and make a left on "B" Street.
 Make first right and First Avenue and continue two
- Make first right onto First Avenue and continue two blocks to light.
- Turn left onto Grant Street and stay in left lane.
- Follow signs toward I-279 South/Fort Pitt Tunnel/Airport.
- Go through Fort Pitt Tunnel and continue on I-279 South and it will turn into US 22 West/US 30 West.
- Take US 22 West toward Airport.

Directions To Steelers Training Camp From Pittsburgh (West)

- Follow I-376 East approximately 12-13 miles to the Pennsylvania Turnpike/I-76.
- Follow the Turnpike/I-76 East for approximately 11 miles.
- Take first exit (Exit #7 Irwin) and follow signs for Route 30 East.
- Continue on Route 30 East for approximately 18 miles.
- As you come down a long hill just before getting to Latrobe, you will see a sign on the right for St. Vincent College at a traffic light.
- Turn left onto the St. Vincent campus.
- Follow the road to the right and loop left to the guard gate
- If you arrive at Arnold Palmer Airport (on right), you've gone too far on Route 30.

Steelers

Pittsburgh Steelers MEDIA GUIDELINES

Directions To Steelers Training Camp from east

- Follow Pennsylvania Turnpike/I-76 West to New Stanton.
- Follow Route 119 North to Route 30 East.
- Follow Route 30 East to Latrobe.
- As you come down a long hill just before getting to Latrobe, you will see a sign on the right for St. Vincent College at a traffic light.
- Turn left onto the St. Vincent campus.
- Turn left just prior to the practice fields.
- If you arrive at Arnold Palmer Airport (on right), you've gone too far.

CREDENTIALS

Home Games: Credential requests for Steelers home games must be submitted to credentials@steelers.nfl. com no later than seven days prior to the game.

Due to recommended security procedures, user names must be provided for every credential that is requested. Please specify which credential users need field access throughout the entire game and those who need pre-game field access only.

All parties should be aware that the names submitted for the credentials must be the names that show up to the stadium with valid government-issued photo identification. Once the credentialed members of the media arrive at Heinz Field, their credential number will be on a security list and matched with a name.

Credentials cannot be transferred or altered on game days or days leading up to the game to reflect a credential user other than the person the credential was issued to by the Steelers organization.

Media who are assigned to cover every Steelers' home game may apply for season credentials. Season-long credentials will be distributed prior to the team's first preseason game.

Media who receive credentials on a game-by-game basis must pick up their credentials at Media Will Call located at Heinz Field next to the Steelers administrative offices entrance on Allegheny Avenue, across from the Carnegie Science Center. Government-issued photo identification is required to pick up credentials at Will Call.

Due to recommended security procedures, the Steelers do not mail out credentials.

Road Games: Pittsburgh media traveling to Steelers' road games must submit their requests to credentials@ steelers.nfl.com no later than seven days prior to the road game.

GAME DAY

Parking

Parking at and around Heinz Field is limited and not all credentialed media will receive a parking pass. Following are additional game day parking recommendations for media who do not receive parking passes:

Utilize parking areas Downtown, in Station Square, Rivers Casino garage or one of the Port Authority's Park and Ride Lots.

Downtown parking is available at eight (8) Pittsburgh Authority Garages, the Mon Wharf and the Convention Center. Recommended private garages include the Brunner Advertising Building, the PPG Building, Fifth Avenue Place and US Steel Building.

From Downtown parking lots, media can access Heinz Field via sidewalks on the Roberto Clemente Bridge and the Ft. Duquesne Bridge.

Reserved, pre-sold parking lots around the stadium open five hours before kickoff.

Satellite truck parking requests must be submitted by completing the satellite parking request form which can be obtained by emailing Brittany Bellovich (bellovichb@ steelers.nfl.com). Questions regarding satellite parking should be directed to Brittany Bellovich.

Television trucks will park in the satellite truck lot located on Allegheny Avenue, across from the Carnegie Science Center, adjacent to the stadium.

Due to limited space, all requests will not be granted. Requests should be submitted no later than the Monday leading up to a Sunday game.

Will Call

Media Will Call is located at Heinz Field next to the Steelers' administrative offices entrance on Allegheny Avenue, across from the Carnegie Science Center.

All media picking up credentials on game day must do so at Media Will Call.

Media Will Call opens four hours prior to kickoff.

A valid form of government-issued photo identification is required to pick up credentials.

Media Will Call is not the same as the general ticket Will Call window, which is located between the Great Hall and Gate B on the northeast side of Heinz Field.

Phone Lines

Media interested in setting up a game day phone line at Heinz Field should log onto **www.steelers.com/media-phones**. Please contact Greg Hoyer with any questions at (412) 697-7147.

Frequency Coordinator

Please contact the NFL Game Day Coordinator, Otto Schellin, via email at **GDCSteelers@NFL.com** before game day. Please be advised that the holder of NFL game credentials employing a wireless radio frequency device such as a wireless microphone, communications radio, etc. (cell phones excluded) must register their frequency information. Please distribute the attached info to your media.

Internet

The press box and photo rooms at Heinz Field are equipped with wireless internet access. You will be supplied with this information in those areas.

Directions to Heinz Field Locker Rooms (from Press Box)

Steelers: Exit press box to the left to elevator bank. Take elevator to ground level. Proceed straight through Steelers Administrative Offices lobby to rear doors. Walk through doors approximately 30 feet and Steelers locker room is on your right. For the Steelers interview room, make a sharp right prior to the rear doors of the Steelers lobby.

Visitors: Exit press box to the left to elevator bank. Take elevator to ground level. Proceed straight through Steelers Administrative Offices lobby to rear doors. Proceed through the rear lobby doors and make a left. Follow corridor about 50 yards. The visiting locker room is on your right. The visiting interview room is inside the locker room entrance.

Pittsburgh Steelers MEDIA GUIDELINES

TRAINING CAMP

Credentials

Media seeking credentials to the Steelers training camp at Saint Vincent College [Latrobe, Pa.] must first contact the team's media relations department for approval by emailing **credentials@steelers.nfl.com**. Guidelines will be provided at that time. The Steelers reserve the right to deny media credentials to the team's training camp. Requests will be reviewed on a case-by-case basis.

Check-in

All media covering Steelers training camp must immediately check in at the team's media relations office located at St. Benedict Hall. All media must present a valid photo ID for a media credential.

Credentialed media will receive access to designated areas of the Steelers training camp facility, including the media workroom in Benedict Hall, practice fields and the cafeteria. Interviews are prohibited in the team's cafeteria. Media members are prohibited from entering the players'/coaches' dormitory or locker room at any time.

Parking

Upon check-in media will be provided with a parking pass and will be directed to park in the upper parking lot behind the team's dormitories. Parking passes are required for all media attending Steelers training camp.

Interviews

All interview requests must be approved by the Steelers' media relations department.

Players are generally available on the field after each practice. Locker room access is prohibited during training camp. Interviews of any kind are prohibited in the team's cafeteria.

Coach Tomlin is generally available on the field on a daily basis after the team's final practice of the day. On the days when Coach Tomlin holds his weekly press con-

ference, he will not be available to media after practice. The team's Offensive, Defensive, and Special Teams Coordinators and assistant coaches are generally available after each practice with the approval of the Steelers' media relations department.

All interview requests for Steelers' owners, director of football operations or other football/non-football staff must first be approved by Steelers' media relations. Live shots are allowed in designated areas at Steelers' training camp. Steelers' media relations must be notified in advance of any TV live shots.

TV/radio sit-down interviews must be approved in advance by Steelers' media relations.

Media members are permitted to utilize all social networking tools (Twitter, Facebook, blogging, text alerts, etc.) only during practices that are open to the public.

Practice Field Access

Credentialed print and electronic media are allowed to watch Steelers practices in their entirety. All media must be at field level. Media are prohibited from watching practice from the hillside without prior approval from the team's media relations department. Videotaping any portion of practice from the hillside or other remote locations is strictly prohibited. All access guidelines will be explained to media upon arrival.

All photographers (still and video) are allowed to tape warm-ups and individual position drills. Photographers are prohibited from taping any one-on-one or team drills, including 7-on-7 drills or anytime players are in a team formation. All photographers are prohibited from any use of their cameras anywhere on Saint Vincent's campus other than the designated spots on the practice fields and outside of the cafeteria.

Media are allowed to tape stand-ups during the designated periods when video cameras may shoot practice, any other exceptions must be cleared through Steelers' media relations.

Media are prohibited from interacting with players and coaches during practice.

In the event of inclement weather, the team may be forced to practice indoors. Media may be allowed to attend indoor practices (at the team's discretion), but access will be limited.

Media are asked to silence cell phones and pagers before entering the practice area.

The Steelers reserve the right to change their access policy without prior notice.

IN SEASON/OFF-SEASON

Steelers Practice Facility

All Steelers daily football operations take place at the team's headquarters at the UPMC Sports Performance Complex and not at Heinz Field. Coaches and players are at Heinz Field only on game days.

All media visiting Steelers headquarters must sign in at the front desk upon arrival and receive a day badge. Badges must be worn at all times.

All media must remain in the team's media workroom while at the team's headquarters. The team's first and second floor lobby areas are not to be used for workspace or to conduct interviews.

Media are to access the practice fields from the first

Media setting up for sit-down interviews must be chaperoned to designated areas by Steelers' media relations.

Coaching offices and team meeting rooms are off limits to media. Interviews and any videotaping in the Steelers parking lot are prohibited. The team requires all interviews at the team's headquarters only be conducted in the team's locker room and other areas specifically designated by the team's media relations department.

While we understand the importance of breaking news, our expectation is that all media that cover the team will respect club policies that close walk-thru's and offseason workouts to the media, and that media will not resort to alternate means of recording those sessions even from a remote location. Media that continue to violate this request may have their access to the team's practice facility or on game days subject to review.

Steelers South Side Camera Credential Policy

The Pittsburgh Steelers require all visiting media who intend to use any type of electronic recording device to comply with the following policies when covering the team at club practices or events. The policies govern the online use of audio and video interviews and press conference content on non-game days and weekdays. These rules are designed to enable news organization websites

Steelers

Pittsburgh Steelers MEDIA GUIDELINES

to "illustrate" their coverage of the NFL with daily audio/video sound bites that supplement and complement the work of their reporters and columnists:

- All media members are required to wear credentials when on-site covering the Steelers at team headquarters.
- Camera operators may shoot video and still photos only in designated areas at the Steelers headquarters.
 These areas include and are limited to the practice field, locker room, media workroom and areas designate by the club's media relations department only. Still photographers do not have access to the locker room.
- Up to 90 seconds per day of audio and/or video of interviews or press conferences with NFL employees (including, but not limited to, players and coaches) or of team practice footage may be used on the Internet by credentialed news organizations. The content may not be used live and may be archived for no more than 24 hours. This applies to both game days and non-game days.

Video/audio material comprised entirely of a credentialed media organization employee providing commentary or analysis, including stand-up video/audio material shot on the field or at other stadium or club facility locations (subject to generally applicable safety and venue management restrictions or shooting locations and times), may be distributed via media organizations' Internet sites.

The usage conditions are as follows:

- The page featuring the audio/video must provide links to NFL.com and the corresponding club site. For example: For more info, go to www.nfl.com and www.steelers.com.
- The content may be used only in an editorial context (such as in links that illustrate stories or in multimedia news sections) and may not be presented in stand alone multimedia entertainment sections of third party websites.
- No integrated advertising is permitted. Footage may appear on pages with banners and contextual ads, but the ads may not be specifically related to the NFL audio/video content.

Practice Field Access

Only local Pittsburgh media are allowed to watch Steelers practices. All access guidelines will be explained to media upon arrival.

Out of town media are prohibited from watching any portion of the team's practices.

All photographers are allowed to tape warm-ups and individual position drills. Photographers are prohibited from taping any one-on-one or team drills, including 7-on-7 drills or anytime the players are in a team formation.

Media are allowed to tape stand-ups during the designated periods when video cameras may shoot practice. Media may not shoot video of the team leaving the field at the end of practice.

Any other exceptions must be cleared through Steelers' media relations.

Media are prohibited from interacting with players and coaches during practice.

Media are asked to silence cell phones and pagers before entering the practice area.

The Steelers reserve the right to change their access policy without prior notice.

Media are to access the practice fields from the first floor only.

Interviews

All interview requests must be approved by the Steelers' media relations department. The Steelers ask that media respect the privacy of players/coaches/staff and refrain from approaching any members of the organization or their families at their places of residence. Media that continue to violate this request may have their access to the team's practice facility or on game days subjected to review

Players are generally available in the locker room only at lunchtime and after practice on Wednesdays and Thursdays. Players are available in the locker room after practice only on Fridays. Player interviews are not to be conducted on the practice field or in other areas outside of the locker room, including the parking lot area, without prior approval from the Steelers' media relations department. Still photographers are not allowed in the Steelers' locker room.

Coach Tomlin will hold a weekly press conference every Tuesday at noon in the Steelers' media workroom. He will also be available after practice on Wednesdays and Thursdays (upon request) in the media workroom.

The team's Offensive, Defensive, and Special Teams Coordinators will generally be available on Thursdays. Assistant coaches are available only with the approval of the Steelers' media relations department. The best time to interview assistant coaches is as they leave the field after practice.

Only Coach Tomlin will be available to media on game days. Assistant coaches are not available for interviews on game days.

All interview requests for Steelers' owners, director of football operations or other football/non-football staff must first be approved by Steelers' media relations.

Live shots are allowed in designated areas at Steelers' headquarters. Steelers' media relations must be notified in advance of any TV live shots.

Satellite trucks are required to park on the side of the Steelers' practice facility (near the train tracks). Media must seek prior approval for any exceptions.

TV/radio sit-down interviews must be approved in advance by Steelers' media relations.

Interviews of any kind are prohibited in the team's cafeteria.

Parking

All media are required to park on the opposite side of the Steelers' indoor practice facility from the team's offices.

Media with physical disabilities should make prior arrangements with Steelers' media relations for access to handicapped parking.



The Pittsburgh Steelers are proud to be a part of the Western Pennsylvania community.

The organization's strong commitment to this area dates back to 1933 when Arthur J. Rooney, Sr. founded the team. Steelers Chairman Dan Rooney and President Art Rooney II are known as two of the most active NFL owners and are some of Pittsburgh's most involved executives in civic affairs. Steelers players, coaches and front office staff are involved in appearances, charitable donations and outreach programs with nonprofit and community groups. It's our way of giving back to the community that has given us so much!


STEELERS Community Outreach Programs

Academics in Motion

The Steelers and PPG Foundation partner to support Academics in Motion (AIM), which uses sports as a vehicle to improve the academic, career and personal development of students from economically disadvantaged communities. The program places a youth development coach in local high schools to work with student-athletes to improve GPA and college readiness, increase graduation rates, SAT and ACT participation, parental involvement and the number of students going to college.

All-Pro Dad

Head Coach Mike Tomlin is a member of the All-Pro Dad Team, a program of Family First. The All-Pro Dad Team is a resource for men who want to become better fathers. Team members include active NFL players, coaches and alumni who speak to fathers about positive parenting through radio and TV spots, billboards and events.



Annual Gatorade/Steelers 5K Race. Fitness Walk and Kids' Kickoff Run which helps raise money for the Art Rooney Scholarship Fund.



American Heart Association

The Steelers, the NFL and the American Heart Association (AHA) partner on the Play 60 Challenge, a health and fitness program that incorporates physical activity for middle school students into daily classroom and afterschool activities. The Steelers also support the AHA's annual Healthy Family Training Camp and Heart Walk.

Art Rooney Scholarship Fund

The Art Rooney Scholarship Fund, in partnership with the Pittsburgh Promise, annually provides college scholarships for three graduating seniors at high schools located on Pittsburgh's North Side, where Art Rooney Sr. himself spent most of his life. The annual Gatorade/ Steelers 5K Race, Fitness Walk and Kids' Kickoff Run is the major fundraiser for the scholarship fund. The event features a 3.1-mile level course on the North Side highlighted by a spectacular finish in Heinz Field.

THE WINNERS ***







Women's top finishers

STEELERS Community Outreach Programs

Boys & Girls Club

The Steelers annually sponsor the Boys and Girls Club of Western Pennsylvania Dapper Dan Flag Football League and host the league championships at the UPMC Sports Performance Complex indoor practice facility. Steelers players have visited the different club sites.

Breast Cancer Awareness

The Steelers participate in numerous breast cancer awareness initiatives each year including NFL Breast Cancer Awareness month, the Susan G. Komen Race for the Cure, player hospital visits and special pink-logoed merchandise sales.

At the breast cancer awareness game in October, the team recognizes local breast cancer survivors in a pregame ceremony. Pink Terrible Towels are distributed to all fans at the game in partnership with UPMC and Ford. In addition, proceeds from the sale of pink Steelers merchandise are donated to breast cancer charities. Many Steelers players wear pink uniform items to bring more awareness to this important cause.

As part of the Steelers' breast cancer awareness activities, players who have a loved one affected by the disease serve as chefs at the "Cooking and Eating for a Healthy Life" class at Magee Women's Hospital of UPMC. In attendance are breast cancer survivors who enjoy the players' efforts in the kitchen.

Tight end Heath Miller and his wife Katie chair the annual Bid for Hope to benefit A Glimmer of Hope Foundation, which raises funds for breast cancer research.

Members of the Zeta Tau Alpha sorority distribute breast cancer information at GameDay Live before the breast cancer awareness game.

Cancer Caring Center

A portion of the proceeds from the annual Steelers Style Fashion Show goes to the Cancer Caring Center. A current player chairs the annual Cancer Caring walk and has lunch with the top 10 fundraisers. The Cancer Caring Center is dedicated to helping people diagnosed with cancer, their families and friends cope with the emotional impact of cancer.

CASA

Steelers players annually participate in the CASA (Court Appointed Special Advocates) backpack giveaway. CASA works with children in the child welfare system that are neglected or abused. The advocates serve as a voice for the children in court and other situations to help ensure that every child has a safe, supportive and permanent home.

Catholic Youth Association

The Steelers organization annually supports the Art Rooney Award dinner, named for the team's founder, Art Rooney, Sr. For more than 80 years, Catholic Youth has served the most vulnerable members of our community, children and the elderly.

Central Blood Bank Blood Drive

The Steelers hold an annual holiday blood drive at Heinz Field in the Fall. Please visit **www.steelers.com** for information about the next blood drive.





 (I-r) Isaiah Green, Kelvin Beachum, Ramon Foster and Chris Carter with Magee chef Andrew Guillot.

STEELERS Community Outreach Programs



Children's Hospital of Pittsburgh of UPMC

Steelers players and team mascot Steely McBeam make frequent visits to Children's Hospital of Pittsburgh to bring a smile to kids who are battling health issues. Players participate in various events for patients and their families, including the WDVE Radiothon at the hospital. The team also annually holds a monetary collection at a selected home game.

Over the past four years defensive end Brett Keisel has held an annual fundraiser during which he shaves his beard to benefit Children's Hospital of Pittsburgh of UPMC's Pediatric Cancer Center. "Shear Da Beard" celebrity "barbers" have included Steelers Chairman Dan Rooney, President Art Rooney II, Head Coach Mike Tomlin and several of Brett's teammates. The event annually raises more than \$50,000 for the Research Center.

Cystic Fibrosis

A Steelers' player serves as the honorary chair of the 65 Roses Sports Auction each year, which features several of his teammates and benefits the Cystic Fibrosis Foundation. The foundation raises funds for research to discover a cure for the disease.

Extra Mile Education Foundation

Every time the Steelers score from inside the red zone at Heinz Field, H.J. Heinz Company and Giant Eagle make a donation to the Extra Mile Education Foundation. The foundation provides support for parochial elementary schools educating children of inner-city families. Extra Mile Education Foundation subsidies make tuition in the schools affordable for disadvantaged families seeking a quality, values-based education. Head Coach Mike Tomlin serves as honorary chair of the annual Extra Mile golf outing.

FITNESSGRAM

The NFL Foundation, in partnership with The Cooper Institute® has provided schools and after-school organizations with tested methods and tools to teach, promote, and assess physical fitness and activity in children. This partnership also makes it possible to track health-related fitness data and analyze factors that influence successful adoption of PLAY 60 programs and their potential impact on youth fitness outcomes through the established FITNESSGRAM program. There are 35 participating sites in the Pittsburgh area.

Gala Pittsburgh Sports Night

Each fall, the Steelers host a "Gala Pittsburgh Sports Night" at Heinz Field to raise much-needed funds for North Side children and their families who attend local Catholic schools. The evening features current and former athletes from the Steelers, Pirates and Penguins, as well as local universities.

Greater Pittsburgh Community Food Bank

Individual players annually host turkey giveaways for more than 300 needy families in the Pittsburgh area. The team also supports food collection efforts.

Heroes at Heinz Field

The Steelers partner with VA Health Care VISN 4 for a special evening at Heinz Field for Operation Enduring Freedom and Operation Iraqi Freedom veterans. Participants, many injured in the war, try out their football skills with the help of Steelers players. The players enjoy the opportunity to thank the "true heroes" for their service to ensure our continued freedom.

▼ Steelers players with their Heroes at Heinz Field.



Highmark Caring Place

The Steelers support the Highmark Caring Place, a center for grieving children. The annual Hoge/Ward golf outing is held at Southpointe Golf Club and is chaired by former Steelers Merril Hoge and Hines Ward.

Holy Family Institute-Pittsburgh Steelers Courage House

Greta Rooney, wife of Art Rooney II, chairs the annual Courage House Awards luncheon. Each year a Steelers player is chosen as the Ed Block Courage Award winner for overcoming illness or injury. Tight end Heath Miller was chosen by his teammates, and received the 2013 award from Head Coach Mike Tomlin.

Homeless Children's Education Fund

Defensive end Brett Keisel and his wife Sarah chair the annual fundraiser for the Homeless Children's Education Fund, which serves as a voice for homeless children in Allegheny County to ensure they are afforded equal access to educational opportunities.

KidsVoice

A current player hosts a holiday event in December for clients of KidsVoice, which diligently guides children through the court process and ensures that every agency involved meets the full range of a child's needs.



Merril Hoge greets participants at Southpointe Golf Club.

Leukemia/Lymphoma Society Light the Night Walk

For the fifth year in a row in 2013, many Steelers players and family members attended the annual Leukemia & Lymphoma Society Light the Night Walk at Heinz Field in support of Elijah Smith, son of former Steelers defensive end Aaron Smith and his wife Jaimie, who is currently in remission from leukemia.

Make-A-Wish

The Steelers organization works closely with Make-A-Wish to grant wishes. The wish experiences include meeting QB Ben Roethlisberger and other favorite players, a behind-the-scenes look at the Steelers practice facility and tickets to a home game. Roethlisberger makes an annual donation to Make-A-Wish from his personal foundation.



STEELERS Community Outreach Programs

Muscular Dystrophy Association (MDA)

Each year, several current and former Steelers along with mascot Steely McBeam participate in MDA's Pittsburgh Muscle Team which benefits families living with neuromuscular diseases in Western Pennsylvania. At the event the players partner with child ambassadors, who are battling the disease, in a variety of fun activities.

NFL Play 60

The NFL's program for an active generation encourages kids to be physically active for 60 minutes each day in an effort to combat childhood obesity. Many Steelers events incorporate the Play 60 message with players and coaches demonstrating the importance of fitness and activity. The efforts include building Steelers Youth Fitness Zones at area non-profits and awarding grants to local schools that participate in the Play 60 Challenge. The team partners with Mid-Atlantic Dairy Association to promote Fuel Up to Play 60 (FUTP60) which encourages students to eat healthy. Offensive lineman Kelvin Beachum is the Steelers' FUTP60 spokesman, making several appearances at area schools.

▼ Cameron Heyward talks with local students.



NFL Walter Payton Man of the Year

The team's Walter Payton Man of the Year award is given annually to a player who best represents the late Chicago running back's commitment to community. Quarterback Ben Roethlisberger was the 2013 winner.



Operation Once in a Lifetime

Since 2010, the Steelers and safety Troy Polamalu hosted a group of Special Forces service members at a home game each season. The visit was arranged with Operation Once in a Lifetime, which works to make the dreams of soldiers and their families come true by providing financial and moral support.

Prostate Cancer Awareness

Each September during prostate cancer awareness month, former Steelers linebacker and prostate cancer survivor Robin Cole hosts a booth outside Heinz Field before a home game to help promote awareness of the disease. Several of Robin's brothers are also survivors, and they lost their father to prostate cancer. In tribute to his dad and to promote screening and early detection, Robin founded the Obediah Cole Prostate Cancer Foundation.

Rebuilding Together Pittsburgh

The Steelers, along with 84 Lumber, serve as sponsors of Rebuilding Together Pittsburgh. This annual program renovates the homes of veterans in the greater Pittsburgh area with a goal of safety for the homeowner. Steelers staff, players and alumni participate in the



It was a group effort at home of the Beckwith family (front row).



▲ Steelers Rookie Club at Children's Hospital.

program each year, along with 84 Lumber employees.

Rookie Club

The Rookie Club enables the new players to work as a group in order to gain confidence in their ability to interact with the community as Pittsburgh Steelers. It is an introduction to community service during the players' first year with the team and provides a sense of camaraderie.

Salvation Army - Project Bundle-Up

Players and their families annually take disadvantaged children shopping for winter outerwear as part of the Salvation Army's Project Bundle-Up program. Patricia Rooney, wife of Steelers Chairman Dan Rooney, and Joe DiNardo, retired WTAE-TV weatherman, are founders of the program. Tight end Heath Miller hosts the annual miniature golf classic in the Spring. In addition, the Steelers host a monetary collection at a home game each fall.

Shop with a Steeler

The Steelers partner with American Eagle Outfitters (AEO) for the annual Shop with a Steeler event. Children from Youth Places receive an AEO gift card and have the chance to shop with Steelers players for holiday gifts for themselves and their families.

Stellers

Co-chairs Art and Greta Rooney and Kiya and Mike Tomlin.



Steelers Style Fashion Show/Alumni Weekend Dinner

The team annually holds two fundraisers as part of Steelers Style: Fashion, Food and Football. The annual fashion show features current players and their families modeling clothing from local retailers. The show is chaired by Greta & Art Rooney and Kiya & Mike Tomlin, with two current Steelers players serving as cocaptains. Proceeds benefit the UPMC Sports Medicine Concussion Program and the Cancer Caring Center. The Steelers Alumni Weekend Dinner features a sampling of culinary delights, along with alumni sharing stories.

Steely McBeam

Mascot Steely McBeam makes appearances at training camp, home games, Children's Hospital and numerous charitable events. For more information, visit www. steelers.com and click on Community.



STEELERS Community Outreach Programs

Toys for Tots-Marine Corps

Steelers fans generously brighten the lives of needy children during the holidays by donating to the Marine Corps Toys for Tots drive.

United Way

The annual Hometown Huddle is a program throughout the NFL partnering players with local United Way agencies to encourage volunteerism and giving back to the community. The Steelers annually host the United Way's campaign kickoff at halftime of a preseason game, featuring three corporate participants in a field goal competition. The winner presents the United Way with its first campaign donation of the year. Steelers players and staff also participate in the annual Day of Caring.

▼ I-r—Bob Nelkin, Bob Layhew and Kim Tillotson Fleming.



Urban Impact Foundation

The Urban Impact Foundation (UIF) is a faith-based, nonprofit corporation which fosters Christian community development on Pittsburgh's North Side. One of the outreaches is through athletic programs and events. Many Steelers players participate in a football clinic held by UIF on Pittsburgh's North Side each summer.



Back row from left – Velasco, Carter and Beachum show their support for patients at the VA Hospital.

Veterans/Military

Steelers players visit the local VA Hospitals to spend time with the patients who have served our country. At several home games each year, veterans and active military personnel are honored for their service to the United States. For Veterans Day, the Steelers honor a veteran from each of the wars going back to World War II and Pearl Harbor. Color guards, representing all branches of the military, are present at each home game.

Westmoreland County Food Bank

Steelers fans attending the night practice at training camp each August help the less fortunate in Westmoreland County by donating food and money to the local food bank. Giant Eagle matches the food donation pound-for-pound which means twice as many residents are fed.

Women's Center and Shelter of Greater Pittsburgh

Defensive back Will Gay, whose mother was a victim of domestic violence, provides holiday dinners at the Women's Center & Shelter. The organization works to put a face on domestic violence and, in doing so, aims to help survivors heal, encourage batterers to seek help and build empathy and understanding of this issue.

YouthPlaces

YouthPlaces ensures that underserved, high risk youth ages 12-18 engage in quality after-school programs within their own neighborhoods that are shaped by the community and youth leaders in order to develop the skills of youth and increase their opportunity for success. Players spend time with the youth and encourage them to make good decisions in life.



The Steelers, along with the National Football League and USA Football, are working hard to improve the safety of football at all levels, especially with youth and high school players. USA Football's Heads Up Football program is a comprehensive solution to player safety which promotes coaching education and certification, equipment fitting, concussion recognition and awareness, heat and hydration, and heads up tackling. More than 90,000 coaches nationwide are implementing Heads Up Football in their programs. USA Football will train Player Safety Coaches for local leagues, who will then train the coaches, players and parents for only \$5 per coach within the organization. Learn more at www.usafootball.com.



Don't Hit the Head, Don't Use the Head Program

In conjunction with USA Football's Heads Up Football program, the Steelers and UPMC Sports Medicine created the Don't Hit the Head, Don't Use the Head program. This joint concussion education and awareness program shows our dedication to educating football coaches and players on the steps they can take on the field to lessen the chance of head injuries, and the importance of seeking the right treatment if injuries do occur. Local youth and high school programs have received literature about concussion education and Coach Tomlin posters with the Don't Hit the Head logo. To add your youth or high school program, go to www.Steelers.com/PlaySmart.

Youth Football in Steelers Country Show on ROOT Sports

A weekly show completely dedicated to the passion of youth and high school football in Western Pennsylvania, Youth Football in Steelers Country is a must watch for anyone who loves youth football. The show airs each Saturday on ROOT Sports at 10 a.m. and can also be viewed on Steelers.com. The show features great weekly matchups at both levels of youth football, selects a Coach and Player of the Week, and gives a Most Valuable Person award. This award goes to someone who has gone above and beyond and dedicated themselves to making a better team or organization.

High School Football

Each year, the Steelers host the WPIAL Championship Games at Heinz Field in November. Each class champion is then hosted at a Steelers game to honor their accomplishment.

Steelers Mom's Clinic

In April, the Steelers held a free clinic for moms and their kids for a night of learning and fun. The goal was to educate mothers of youth football players about the increased efforts in safety in the sport and to enjoy the night with their children. During the clinic, the moms heard from a variety of speakers from USA Football, UPMC, Riddell and Jaimee Hoke, wife of former Steeler Chris Hoke. While the moms were in class, the kids went through a youth skills clinic with Chris Hoke. The moms then joined the kids and were put through drills for the Heads Up Tackling program.

PROGRAMS FOR PLAYERS:





Official Youth Football Development Partner

Steelers Youth Football Camps

These two-day football camps for boys and girls ages 6-14 offer instruction from the area's best high school coaches and current and former Steelers. Held in June and July at California University of PA, Slippery Rock University of PA and West Allegheny High School in Imperial, these non-contact camps provide instruction on every position, proper tackling, two tickets to a Steelers preseason game, Steelers Kids Club membership, camp t-shirt and more.

STEELERS Youth Football

Steelers/USA Football Month (August)

The Steelers and USA Football celebrate the start of football during the preseason games through instadium banners, promos on the Daktronics video board and by inviting youth football teams to enjoy the preseason games. Youth football programs that have been involved with the Steelers Youth Football and USA Football's programs have had the opportunity to send some players to the games, many of which have never seen a game in person before. Among the programs that have benefitted from programs offered include Armstrong, Braddock, Hopewell, Monaca, Mt. Pleasant, North Shore, Redbank Valley and Woodland Hills.

Gatorade Junior Training Camp

These non-contact camps are free for boys and girls ages 7-14, and hosted at Heinz Field during the Rib and Kickoff Festival and prior to the annual night practice during training camp outside of Latrobe Memorial Stadium. The two hour session emphasizes football fun drills, and teaches proper tackling as well as skills at running back, quarterback, wide receiver and defensive back.

Youth Football Co-Captains

With help from Dick's Sporting Goods, the Steelers have two youth football players serve as co-captains for each home game at Heinz Field. The two players enjoy pregame hospitality, sideline passes for pregame warm-ups, and tickets to the game.

Youth Football Games at Halftime

Presented by Dick's Sporting Goods, the Steelers host four youth football games at halftime during home games. Both teams get a series from the 10-yard line in a first and goal scenario, and the crowd goes crazy when they do score. The teams also receive game programs, Terrible Towels and team photos.

Youth Football Teams at Training Camp

The Steelers and Dick's Sporting Goods help celebrate Back to Football by inviting youth teams to welcome the team onto the field each day of training camp. The players, decked out in their own jerseys, make a tunnel for the players as they walk to practice.



Punt, Pass & Kick

The Steelers and the NFL continue to host the league's longest running grassroots initiative at a late season home game at Heinz Field. The regional championship is held at the team's indoor practice facility during the morning, and those competitors get to enjoy the game at Heinz Field and display their passing talents at halftime.

Youth Football Camp in Mexico

In April, the Steelers headed to Mexico City to host an adult and youth football camp for fans of all ages. The camp stressed proper fundamentals that were taught by Steelers Maurkice Pouncey, Jason Worilds, Cortez Allen, Kelvin Beachum, Markus Wheaton, Willie Parker and Craig Wolfley.

PROGRAMS FOR COACHES:

Steelers Coaching Clinic

This annual youth football coaching seminar incorporates classroom instruction, roundtable discussion, and on-field sessions with our Coach of the Week winners. In addition, coaches are educated on Health & Safety with a speaker from the UPMC Concussion Program.

Steelers Strength & Conditioning Clinic

This event is designed for youth and high school coaches who are interested in learning more about training and conditioning their athletes in a safe manner, while using the latest techniques. Steelers staff members provide training and coaches are also able to visit display booths filled with the best training tools from the Steelers Training Partners.

High School Coach of the Week

Each week, a local coach is honored as a High School Coach of the Week. This coach has either led his team to a big victory, an upset win, or done something special in their community. Each winner is invited to a Steelers home game, presented with a certificate, and receives a \$1,000 grant from the Steelers and the National Football League Foundation. A Coach of the Year is also selected, and his program receives a \$2,000 grant to improve his football program.



MIKE TOMLIN

Head Coach



TOMLIN'S Coaching Timeline

Total Coaching Experience 20 Seasons

NFL Coaching Experience 14 Seasons

TOMLIN'S

Coaching Timeline

1995

Virginia Military Institute Wide Receivers

1990

University of Memphis

1997

Arkansas State University Wide Receivers

1998

Arkansas State University Defensive Backs

1999-2000

University of Cincinnati Defensive Backs

2001-2005

Tampa Bay Buccaneers Defensive Backs

2006

Minnesota Vikings Defensive Coordinator

2007-2014

Pittsburgh Steelers Head Coach Mike Tomlin was named the 16th head coach in Pittsburgh Steelers history on January 22, 2007. Hired at the age of 34, Tomlin became only the third head coach hired by the Steelers since 1969.

Through seven seasons, Tomlin has accomplished many things that have never been done in the team's storied history. His 71-41 record (.634) is tied for the best start in franchise history, and he became the youngest head coach in NFL history to both coach in and win a Super Bowl when he led the Steelers to a 27-23 victory over the Arizona Cardinals in Super Bowl XLIII. By winning the Super Bowl in only his second season as a head coach, he also became the fastest to win a Super Bowl title in Steelers history.

In Tomlin's seven years as head coach, he has guided the Steelers' defense to the NFL's top ranking in total defense four times, including most recently in 2012. He has also sent a total of 40 selections to the league's annual Pro Bowl, including two following the 2013 season. Additionally, Tomlin was appointed by Commissioner Roger Goodell to the NFL's Competition Committee in March, 2013.

Tomlin has reached the playoffs four times in his seven seasons, including two trips to the Super Bowl (XLIII and XLV).

Tomlin is one of only seven coaches in league history to win a Super Bowl within his first two seasons as an NFL head coach. Tomlin is the only head coach in Steelers history to lead the team to two Super Bowls in his first four seasons at the helm, including an appearance against the Green Bay Packers in Super Bowl XLV. He is one of only two Steelers head coaches to win three division titles in his first four seasons.

Tomlin is very active in the community and was recognized, along with his wife Kiya, in February, 2013, by the Chuck Cooper Foundation with the Career Achievement in Leadership Diversity and Community Service Award. He has also been a spokesman for the Steelers' and UPMC Sports Medicine's "Don't Hit the Head, Don't Use the Head" program, which is in conjunction with USA Football's Head's Up program that promotes safety in all levels of football. Tomlin is also a member of the All-Pro Dad Team and serves as an honorary chair for the annual Extra Mile golf outing, which provides support for parochial elementary schools educating children of inner-city families.

Arguably one of his best coaching performances may possibly have come in the second half of the 2013 season. Despite an 0-4 and 2-6 start to the season, the Steelers finished the regular season surging to a 6-2 second-half record, falling just short of the playoffs. However, he rallied the team despite numerous injuries on both sides of the ball, to stick together and finished second in the AFC North.

The 2013 campaign also saw quarterback Ben Roethlisberger, wide receiver and team MVP Antonio Brown and running back Le Veon Bell break numerous regular-season records for the Steelers. Brown and safety Troy Polamalu were each selected to the Pro Bowl following the season.

In 2012, Tomlin led the Steelers to a 27-10 victory over the New York Jets in the home opener, becoming the first coach in team history to win his first six home openers. The Steelers finished the season with the top-ranked overall defense [275.8 ypg] and finished first in passing defense [185.2 ypg].

In 2011, Tomlin led the Steelers to a 12-4 record, marking the second straight season the team posted 12 wins, which was only the second time in team history it had been achieved. The Steelers finished the season with the top-ranked total defense [271.8 ypg] and scoring defense [14.2 ppg]. Pittsburgh posted a 7-1 record at home in 2011, for the second time in Tomlin's career (2007). He also had five players (Roethlisberger, Mike Wallace, Maurkice Pouncey, Polamalu and Brown) selected to the Pro Bowl following the season.

Tomlin's seven road wins during the 2010 regular season tied a Steelers record previously set in 1978 and 2004. The Steelers finished second in total defense under Tomlin's guidance in 2010, allowing only 276.8 yards per game. Pittsburgh led the NFL and set a team record in rushing defense, yielding only 62.8 yards per game [1,004 yards], the third-best total in NFL history dating back to 1970. The Steelers also established an NFL record in 2010 by not allowing an opponent to rush for more than 75 yards in any of their first eight games during the regular season.

Steelers

MIKE TOMLIN

In all, the Steelers' defense led the NFL in 2010 in rushing yards allowed (62.8 yds./game), points allowed (232), touchdowns (22), quarterback sacks (48), rushing average (3.0), yards per play (4.5) and yards allowed on first down (4.08). It finished second in the league in passing average (6.31), turnover advantage (+14) and red-zone efficiency (40.0, tied).

Under Tomlin, the Steelers broke new ground on offense in 2009. Pittsburgh's offense ranked seventh in the NFL (ninth passing, 19th rushing) but became the first unit in team history to boast a 4,000-yard passer (Roethlisberger), two 1,000-yard receivers (Hines Ward, Santonio Holmes) and a 1,000-yard rusher (Rashard Mendenhall) in the same season. Pittsburgh's defense ranked fifth in the NFL (third vs. run, 16th vs. pass) while leading the AFC and finishing one shy of the NFL lead with 47 quarterback sacks.

The Steelers continued to be dominant at Heinz Field under Tomlin in 2009. Pittsburgh finished with a 6-2 home record after finishing 7-1 (2007) and 6-2 (2008) at home during Tomlin's first two seasons.

Tomlin finished the 2008 season with a 12-4 record and his second consecutive AFC North Division title, becoming the only Steelers head coach to win division crowns in each of his first two seasons. He also set a record with 22 regular-season wins in his first two years at the helm and is the only Steelers head coach to win at least 10 games in each of his first two seasons. Tomlin's .688 winning percentage (22-10) after two years is the best in Steelers history.

The Steelers' defense was dominant under Tomlin's guidance in 2008, leading the NFL in total defense [237.2], pass defense [156.9], points per game [13.9], total yards per play [3.9], rushing yards per attempt [3.3], passing yards per attempt [4.7] and third-down efficiency [31.4], while finishing second in rushing defense [80.3].

Tomlin led the Steelers to a 10-6 record in 2007 and became just the second coach in team history to post a winning record, win a division title and earn a playoff berth in his inaugural season. Tomlin began his head coaching career by becoming only the second Steelers head coach to win his first three games. During 2007, the Steelers became just the fifth team in NFL history to win their first four home games by at least 20 points.

Tomlin guided the Steelers to the NFL's top-ranked defense in 2007, yielding only 266.4 yards per game. The Steelers' defense ranked third in the NFL against both the run (89.9 avg.) and the pass (176.5 avg.), and also finished third in the league in total yards allowed per play (4.6). Pittsburgh's defense led the NFL in passing yards per play (5.7) and first downs allowed per game (15.6), and finished second in the league in points allowed per game (16.8).

The Steelers' offense finished third in the NFL in rushing [135.5 avg.] during Tomlin's first season, sparked by Willie Parker, who led the league in rushing before injuring his leg in Week 16. Roethlisberger enjoyed a record-setting season during Tomlin's first year, establishing new team records for touchdown passes [32] and passer rating [104.1] while earning his first career Pro Bowl appearance.

Tomlin was the NFL's second-youngest head coach in 2007, and he became only the second Steelers' coach in team history to win at least 10 games during his first year at the helm. The Steelers posted a 7-1 record at home in 2007 and were 5-1 in the AFC North (3-0 at home).

Tomlin spent the 2006 season as the Minnesota Vikings' defensive coordinator. That season, the Vikings ranked eighth in the NFL in total defense and first against the run while not allowing a 100-yard rusher the entire season.

Tomlin was the defensive backs coach with the Tampa Bay Buccaneers from 2001-05. In 2002, Tomlin guided one of the most productive defensive backfields in the NFL, culminating with its performance in Super Bowl XXXVII. The secondary recorded four of the team's five interceptions, returning two for touchdowns, to help Tampa Bay capture the franchise's first Super Bowl title.

Before joining Tampa Bay's staff, Tomlin served two seasons as the defensive backs coach at the University of Cincinnati (1999-00). He took over a secondary that ranked 111th in the nation in pass defense in 1998 and helped them improve to 61st overall in his first season. Under Tomlin's direction in 2000, the Bearcats ranked eighth in the nation in interceptions as well as fourth nationally in total turnovers.

Prior to joining the Cincinnati staff, Tomlin had a short stint on the coaching staff at Tennessee-Martin and then spent two seasons at Arkansas State, coaching wide receivers in 1997 before switching to defensive backs in 1998. Tomlin spent the 1996 season as a graduate assistant at the University of Memphis, where he worked with the Tiger defensive backs and special teams units. He began his coaching career in 1995 as wide receivers coach at Virginia Military Institute.

Tomlin was a three-year starter at wide receiver at William & Mary (1990-94) and finished his career with 101 receptions for 2,054 yards and 20 touchdown catches. A first-team All-Yankee Conference selection in 1994, he established a school record with a 20.2 yards-per-catch average.

JOHN MITCHELL

Assistant Head Coach/Defensive Line



MITCHELL'S Coaching Timeline

1973-1976 University of Alabama Defensive Line

1977-1982University of Arkansas
Defensive Line

1983-1985 Birmingham Stallions (USFL) Defensive Line

1986 Temple University

Defensive Ends

1987-1989 Louisiana State University Linebackers

1990

Louisiana State University Defensive Coordinator/ Linebackers

1991-1993 Cleveland Browns

Defensive Line

Pittsburgh Steelers Defensive Line

2007-2014

Pittsburgh Steelers Assistant Head Coach/ Defensive Line **John Mitchell** is in his 21st season as the Steelers' defensive line coach, ranking him as the longest-tenured current member of the Steelers' coaching staff. He remained with the team following Mike Tomlin's hiring in January of 2007, and was promoted to assistant head coach.

Mitchell joined the Steelers' coaching staff January 31, 1994, and is in his 42nd season of coaching, including 15 years at the college level and two in the United States Football League. This is his 24th season as an NFL coach.

Under his guidance, Pittsburgh's defensive front helped the Steelers lead the NFL in rush defense five times and finish in the top three on 13 separate occasions. The team only allowed one 100-yard rusher for a stretch of 50 straight regular-season games from 2007-10, and in 2010, the defense allowed just 62.8 rushing yards per game. That figure is a team record and is the third-fewest average in a single season out of any NFL team since the 1970 NFL merger.

In 2013, the Steelers' defensive line got a big spark from Cameron Heyward. He started a career-high 13 games, and he set career highs in tackles (63), sacks (5) and quarterback pressures (31). Heyward's 31 pressures led the team, and all of his five sacks came in the final nine games, a span where the Steelers went 6-3.

The Steelers' defensive line guided the group to tops in the NFL in total defense and second in rush defense, giving up 90.6 rushing yards per game in 2012. Defensive end Brett Keisel led the team with a career-high 40 quarterback pressures. He also led the line with 58 tackles and had the second-most sacks [4.5] in a single season in his career [5.5, 2006].

In 2011, the Steelers defense continued to dominate opposing offenses, only giving up 4.5 yards per play, 271.8 yards per game and 14.2 points per game, ranking first in the NFL in all three categories. Pittsburgh put on a defensive showcase in 2010 by leading the NFL in at least eight categories, including total sacks [48] and fewest points allowed [232]. They became the first team in NFL history to hold their opponents to 75 or fewer rushing yards in each of their first eight games.

Strong play by Mitchell's line was a huge reason why the Steelers finished the 2008 regular season second overall in the NFL against the run. In 2009, Pittsburgh's defense ranked fifth in the NFL while leading the AFC and finishing one shy of the NFL lead with 47 sacks. Mitchell was instrumental in the development of five-time Pro Bowler Casey Hampton, who became the first Steelers' defensive linemen to be named Steelers' MVP or Co-MVP since Hall of Famer Joe Greene in 1970.

A former All-America defensive end for Alabama, Mitchell was the first African-American to play for the University of Alabama. Mitchell's early years in coaching were spent studying under two of college football's greatest coaches, as he was the defensive line coach under Paul "Bear" Bryant at Alabama [1973-76] and the defensive line coach at Arkansas [1977-82] under Lou Holtz.

In 1983, Mitchell made his first move to the professional level. From 1983-85 he served as the defensive line coach for the USFL's Birmingham Stallions. He returned to the college ranks in 1986 as the defensive ends coach at Temple University. Mitchell was then hired by Louisiana State University in 1987. He spent four years at LSU, coaching linebackers (1987-90). In 1990, Mitchell also served as LSU's defensive coordinator, becoming the first African American defensive coordinator in SEC historu.

Mitchell joined the NFL ranks in 1991 with the Cleveland Browns, where he tutored two Pro Bowl defensive tackles, Michael Dean Perry and Rob Burnett. Mitchell accepted his current appointment following three seasons coaching the defensive line for the Browns.

A two-time All-American defensive end at Eastern Arizona Junior College from 1969-70, Mitchell then transferred to Alabama. A starter at defensive end from 1971-72, Mitchell earned All-America honors in 1972. He earned a bachelor's degree in social work in 1972, and in 2009 he was elected into the Alabama Sports Hall of Fame.

Born in Mobile, Ala., Mitchell and his wife, Joyce, live in Pittsburgh.

TODD HALEY

Offensive Coordinator



HALEY'S Coaching Timeline

1995-1996

New York Jets Scouting Department Assistant

1997-2000

New York Jets
Wide Receivers/
Offensive Assistant

2001-2003

Chicago Bears Wide Receivers

2004-2005

Dallas Cowboys Wide Receivers

2006

Dallas Cowboys
Passing Game Coordinator/
Wide Receivers

2007-2008

Arizona Cardinals
Offensive Coordinator

2009-2011

Kansas City Chiefs Head Coach

2012-2014

Pittsburgh Steelers
Offensive Coordinator

Todd Haley is in his third season as the Steelers' offensive coordinator, after being hired on February 7, 2012. Haley is in his 20th season in the NFL and 18th as a coach.

The Steelers offense had a lot of success in 2013. Pittsburgh scored at least 20 points in each of the last nine games, marking the first time the Steelers scored at least 20 points in at least nine regular-season games since 2002. The offense was instrumental in guiding the team to a 6-2 record over the final eight games.

Ben Roethlisberger and Antonio Brown each had record-setting seasons in 2013. Roethlisberger set single-season records for the most completions (375) and passing attempts (584), and he threw for the second-most passing yards in team history (4,261). Brown recorded the second-most receptions in a single season in team history (110) and set the single-season franchise record with 1,499 receiving yards. Brown was named Steelers MVP and earned his second trip to the Pro Bowl for his 2013 campaign.

The offense also got a big spark from rookie running back Le'Veon Bell, who recorded the most yards from scrimmage by a rookie in team history (1,259). Despite missing the first three games due to injury, Bell led the team in carries (244), rushing yards (860) and rushing touchdowns (8).

In 2012, his first season as offensive coordinator, the Steelers' offense finished second in the NFL in time of possession (32:07), fourth in red zone scoring (91.8%) and 10th in third-down efficiency (42%). Roethlisberger had one of his best seasons despite missing three games due to injury. He threw for 26 touchdowns, the third-most of his career, and he threw the second-fewest interceptions of his career (8).

In 2012, Haley's offense also aided Maurkice Pouncey and Heath Miller in earning selections to the Pro Bowl. Pouncey was also named to the USA Football All-Fundamentals Team. In addition to the Pro Bowl, Miller became the first tight end in team history to be named Steelers MVP. Miller led the team with 71 receptions and set career highs in receiving yards (816) and receiving touchdowns (8).

Prior to joining the Steelers, Haley was the head coach of the Kansas City Chiefs for the majority of three seasons (2009-11). In his second season as the Chiefs' head coach, the team completed the greatest single-season turnaround in franchise history, and the 2010 Chiefs reached the postseason for the first time since 2006. Following the club's highest win total since 2005, Haley was named the 101 AFC Coach of the Year voted on by national media members and was also awarded NFL Alumni Coach of the Year. The Chiefs' offense led the league in rushing yards, with 2,627 yards on 556 carries, after finishing 11th in rushing in 2009. The Chiefs also posted 27 touchdown passes, tying for the seventh-highest total in franchise history.

Before becoming head coach of the Chiefs, he served as the Arizona Cardinals' offensive coordinator for two seasons (2007-08). During his tenure with the Cardinals, the team won the club's first division title since 1975 and played in Super Bowl XLIII. Under Haley's guidance, Arizona's offense was one of the league's most explosive units. In 2008, Arizona tied for third in the league with a franchise record 427 points, finished fourth in total offense, averaging 365.8 yards per game and finished second in the league in passing offense. The Cardinals also became just the fifth team in NFL history to have three wide receivers eclipse 1,000 yards in the same season.

From 1999 to 2006, Haley spent time as wide receivers coach for the Dallas Cowboys, Chicago Bears and New York Jets, helping each team earn a playoff berth. Haley began his NFL career as an assistant in the Jets scouting department in 1995, where he scouted regionally and assisted in player evaluations.

Haley earned a degree in communications from the University of North Florida in 1991. In February of 2010, Haley was recognized with the Distinguished Alumni Achievement Award, the highest award given by the University of North Florida Alumni Association, recognizing those who have made a significant contribution to their profession, community and society. He was a member of the golf squads at the University of Florida and the University of Miami, and participated in the NCAA golf tournament during his time with the Gators.

Haley is the son of Dick Haley, former Director of Player Personnel for the Pittsburgh Steelers (1971-91). As a youth, Haley was a ball boy for the Steelers and attended Steelers training camps with his father. Alongside his father, Haley would watch the Steelers' game and practice film.

Haley was born in Atlanta, Ga., but attended Upper St. Clair High School in Pittsburgh, Pa. He and his wife, Chrissy, have four daughters, Taylor, Peyton, Kady and Ella, and one son, Richard Todd, Jr.

DICK LEBEAU

Defensive Coordinator



LEBEAU'S oaching Timeline

1973-1975

Philadelphia Eagles Special Teams Coach

1976-1979

Green Bau Packers Defensive Backs Coach

1980-1983

Cincinnati Bengals Defensive Backs Coach

1984-1991

Cincinnati Bengals Defensive Coordinator/ Defensive Backs Coach

1992-1994

Pittsburgh Steelers Secondary Coach

1995-1996

Pittsburgh Steelers **Defensive Coordinator**

1997-2000

Cincinnati Bengals Assistant Head Coach/ Defensive Coordinator

2000-2002

Cincinnati Bengals Head Coach

2003

Buffalo Bills Assistant Head Coach

2004-2014

Pittsburgh Steelers Defensive Coordinator

 Named head coach after three games in 2000 season.

Dick LeBeau is in the 11th year of his second tour of duty with the Steelers, for whom he experienced much success during the mid-1990s as both the team's defensive backs coach and defensive coordinator.

Considered the architect of the Steelers' famed "Zone Blitz," LeBeau was named the Steelers' defensive coordinator on January 16, 2004, after spending the 2003 season with the Buffalo Bills. In LeBeau's 12 seasons as the Steelers' defensive coordinator (1995-96, 2004-13) Pittsburgh has won six division titles, four AFC Championships and two Super Bowls, while making the playoffs a total of eight times.

In all 12 seasons that LeBeau has served as defensive coordinator, the Steelers have finished top-15 in the league in total defense, including 10 times in the topfive and five times with the top overall ranked defense. Since the start of the 2004 season, LeBeau's defenses rank first in the NFL in numerous categories, including most sacks (415), fewest points allowed per game (17.4), fewest rushing yards per game (88.4) and fewest passing touchdowns allowed (176).

In 2009, LeBeau was recognized for his outstanding football career, both as a coach and player. In September, he was inducted into the Varsity O Alumni Association's Hall of Fame, honoring his career at Ohio State University and over 50 years in the NFL. Then in February of 2010, LeBeau was honored with the highest individual award in professional football when the Pro Football Hall of Fame announced him as a member of its Class of 2010 for his 14-year playing career as a cornerback for the Detroit Lions. LeBeau was enshrined into the Pro Football Hall of Fame in Canton, Ohio, on Saturday, August 7, at Fawcett Stadium.

For the second straight season and fifth time since LeBeau returned to the Steelers in 2004, Pittsburgh finished with the number-one rated defense in the league in 2012. Dating back to 1970, the 2012 season was the second time (2008) that Pittsburgh finished in the top-two of fewest net yards, rushing yards and passing yards allowed. In addition, the Steelers had the number-one rated pass defense for the second-consecutive season, allowing 185.2 passing yards per game.

The Steelers ranked second in the NFL in rush defense in 2012, giving up 90.6 yards per game and limited teams to the fifth-lowest percentage (35.4) in the league on third-down conversions. Pittsburgh also held its opponent to 20 points or less in 11 games in 2012.

In 2011 the Steelers defense finished first in the league in total defense and pass defense. The secondary held nine teams to less than 175 net passing yards and only gave up 21 pass plays of 25+ yards, which tied for first in the NFL. Pittsburgh was the only team to record two shutouts in 2011, marking the fifth time since 1960 that Pittsburgh recorded multiple shutouts in a season. The defense also led the NFL in fewest points allowed (14.2), marking only the third time in team history that the Steelers gave up less than 15.0 points per game in back-to-back seasons (2010, 14.5)

Steelers

DICK LEBEAU

The Steelers led the league in at least eight defensive categories in 2010 and shattered the team record for rushing yards per game allowed (62.8). The Steelers finished the season with 21 interceptions, the most since 1996, and Troy Polamalu was named AFC Defensive Player of the Year, becoming the second Steelers' player to earn the honor (James Harrison, 2008) with LeBeau as defensive coordinator.

LeBeau's defense had a season for the ages in 2008 as they led the league in a number of categories and wreaked havoc on a week-to-week basis on opposing offenses. The Steelers defense ended the season first in fewest yards allowed, pass defense and points per game, while finishing second in rush defense. The defense was led by Harrison, who won several major awards, including AP Defensive Player of the Year, after setting a franchise record with 16 sacks. LeBeau was named "Coordinator of the Year" by Sporting News following the 2008 season.

When LeBeau came back to the Steelers in 2004, his impact was profound as Pittsburgh returned to the top of the NFL in total defense and rushing defense. In 2005, his defensive game plans played an integral part in stopping four of the NFL's top five offenses in the AFC playoffs, including limiting Seattle to just 10 points in Super Bowl XL.

LeBeau is in the 56th year of his NFL career, 14 as a player and the past 42 as a coach. Prior to his return to Pittsburgh, LeBeau served one year as the assistant head coach with the Buffalo Bills and the previous two-plus years as the head coach of the Cincinnati Bengals.

After five seasons in Pittsburgh from 1992-96, when he coached the secondary [1992-94] and then was defensive coordinator [1995-96], LeBeau returned to Cincinnati as the Bengals' assistant head coach/defensive coordinator [1997-2000]. He was later promoted to head coach on September 25, 2000 (after three games), and served in that capacity for two more seasons.

LeBeau began his coaching career as a special teams coach for the Philadelphia Eagles from 1973-75. He also was an assistant coach at Green Bay (1976-79) and Cincinnati (1980-83), before serving his first term as the Bengals' defensive coordinator from 1984-91.

Prior to entering the coaching ranks, LeBeau produced an outstanding pro career. He still holds the NFL record for most consecutive games played at cornerback (171), and is currently tied for eighth all-time with 62 career interceptions. His nine interceptions in 1970 led the NFC, and his 62 career interceptions ranked third in the NFL at the time of his retirement. LeBeau also appeared in three Pro Bowls.

He was born in London, Ohio. He and his wife Nancy have one son, Brandon Grant.

DANNY SMITH

Special Teams Coordinator



SMITH'S
Coaching Timeline

1976

Edinboro State Graduate Assistant

1977-1978

Pittsburgh Central Catholic High School Defensive Backs

1070

Clemson University Graduate Assistant

1980-1983

The College of William & Mary Assistant

1984-1986

The Citadel, The Military College of South Carolina Assistant

1987-1994

Georgia Institute of Technology (Georgia Tech) Running Backs/Wide Receivers/Defensive Backs

1995-1998

Philadelphia Eagles Defensive Backs/ Special Teams

1999-2000

Detroit Lions Tight Ends

2001-2003

Buffalo Bills Special Teams Coordinator

2004-2012

Washington Redskins Special Teams Coordinator

2013-2014

Pittsburgh Steelers Special Teams Coordinator **Danny Smith** is in his second season with the Steelers as the special teams coordinator. Smith was hired on January 31, 2013.

In his first season with Pittsburgh, kicker Shaun Suisham and wide receiver Antonio Brown had special seasons. Suisham had a career year, connecting on 30-of-32 field goals, which are a career high and are tied for the third-most field goals made in a single season in Steelers' history. His 93.8 field goal percentage (minimum 15 attempts) also set a new single-season team record.

Brown, who also serves as the team's primary punt returner, was selected to the Pro Bowl as a return specialist and wide receiver for his 2013 efforts. He recorded a career-long 67-yard punt return for a touchdown in Week 15 versus Cincinnati, which was one of his five returns of 40 or more yards on the season.

Prior to joining Pittsburgh, Smith served as the Washington Redskins' special teams coordinator from 2004-2012. He helped establish Washington's special teams as one of the top coverage and return units in the NFL.

In 2012, linebacker Lorenzo Alexander, who played on Smith's special teams units, was selected to the Pro Bowl as the NFC's designated special teams player.

In 2011, Smith's special teams units ranked first in the NFC in kickoff return average allowed (20.8 yards) for the second consecutive season. Under his tutelage, Brandon Banks became one of the league's most consistent return men. Banks finished first in the NFL in kickoff returns (51) and kickoff return yards (1,174).

Also in 2011, Smith guided Graham Gano to a career season. Gano finished the season with a careerhigh 31 field goals made, which tied for the second-most field goals made in a single season in Redskins' history. In Week 9, Gano set a team record for the longest field goal, when he connected on a 59-yarder.

The Redskins finished first in the NFC in kickoff return average allowing 19.0 yards per return, and second in the NFC in opponent's average starting position on kickoffs (23.7-yard line) in 2010. In addition, Gano made three game-winning field goals in overtime, which established a team record and tied the NFL record.

Smith's 2009 special teams units finished third in kickoff return average and sixth in punt return average. The Redskins were only one of two teams in the NFL to finish in the top-six in each category.

Smith's teams also produced two of the biggest plays of the 2009 Redskins' season. Hunter Smith had an eight-yard touchdown run on a fake field goal in Week 1, and he threw a 35-yard touchdown in Week 10. In doing so, Smith became the first specialist in NFL history to rush for a touchdown and throw a touchdown in the same season.

In 2007, Smith aided long snapper Ethan Albright as he earned his first and only selection to the Pro Bowl to represent the NFC.

Smith's units ranked among the best in the NFL in 2006, finishing fourth in the NFL in kickoff coverage and eighth in the NFL in punt coverage. The season was filled with numerous special teams splash plays, including one kickoff return for a touchdown, one punt return for a touchdown, two blocked punts and one blocked field goal.

In Smith's second year with the team (2005), Washington finished second in the NFL in punt coverage and sixth in the NFL in kickoff coverage.

Prior to joining the Redskins, Smith was the special teams coordinator for the Buffalo Bills (2001-03), coached tight ends for the Detroit Lions (1999-2000), and he split duties as the defensive backs and special teams coach for the Philadelphia Eagles (1995-98).

Smith spent eight years (1987-94) as an assistant coach for Georgia Tech, where he coached running backs, wide receivers and defensive backs. He was on the staff for the Yellow Jackets' 1990 team that was named co-NCAA National Champions.

Smith played defensive back for Edinboro State from 1971-1975. His first collegiate coaching position came as a graduate assistant at his alma mater in 1976. Smith also was an assistant coach at Clemson University (1979), The College of William & Mary (1980-83) and The Citadel, the Military College of South Carolina (1984-86).

Born and raised in Pittsburgh, Smith attended Pittsburgh Central Catholic High School. He coached at Central Catholic (1977-78), helping tutor future Pro Football Hall of Fame quarterback Dan Marino. Smith is married to Elaine, of Ambridge, Pa. They have three children, Erin, Courtney and Jason.

MIKE MUNCHAK

Offensive Line Coach



MUNCHAK'S
Coaching Timeline

1994-1996 Houston Oilers Offensive Assistant/

Offensive Assistant/
Quality Control

Houston Oilers/ Tennessee Oilers/ Tennessee Titans

Offensive Line
2011-2013
Tennessee Titans

Head Coach

2014

Pittsburgh Steelers Offensive Line **Mike Munchak** is in his first season as the offensive line coach for the Steelers after being hired on January 23, 2014.

Munchak is in his 33rd season in the NFL as a player or coach, having spent the previous 32 seasons with the Tennessee Titans/Houston Oilers organization, including the past three seasons as Tennessee's head coach. Munchak played for the Oilers from 1982-93 before joining the organization as a coach in 1994.

On August 4, 2001, Munchak was recognized for his outstanding playing career when he was inducted into the Pro Football Hall of Fame.

In his three seasons at the helm of the Titans, Munchak compiled a 22-26 record (.458). He posted 15 wins in his first two seasons as the Titans' head coach, which were the third-most wins by a coach in his first two full seasons with the team. Munchak's first season as head coach in 2011 saw the Titans finish with a 9-7 record, which was the team's first winning season since 2008 and made him one of only two rookie head coaches (Jim Harbaugh, San Francisco 49ers) to post a winning record in 2011.

Prior to taking over as head coach, Munchak spent 14 years (1997-2010) as Tennessee's offensive line coach. During his tenure, four of his offensive linemen totaled 10 Pro Bowl invitations and led the way for five different running backs to total an NFL-high 12 1,000-yard rushing seasons. The Titans ranked seventh in the league in rushing yards (124.5 yards per game) and finished in the top 10 in rushing seven times from 1997-2010. From 1997-2013, the Titans are the only team to produce 16 1,000-yard rushers.

In 2009, Munchak's offensive line group helped pave the way for a 2,000-yard rushing season by Chris Johnson. Johnson became only the sixth player in NFL history to reach that mark and was named the Offensive Player of the Year.

In Munchak's 14 seasons as offensive line coach, only twice did the team start the same five linemen from one season to the next. However, the Titans allowed the second-fewest sacks (28.3 per season) in the NFL from 1997-2010. In 2003, the offensive line provided protection for QB Steve McNair to garner NFL co-MVP honors.

Munchak began his coaching career with the Oilers as an offensive assistant in 1994, before officially becoming an offensive quality control coach for the 1995-96 seasons. Then Titans head coach Jeff Fisher promoted Munchak to offensive line coach prior to the start of the 1997 season, where he remained until he took over as the Titans' head coach in 2011.

The Oilers selected Munchak with the eighth pick in the 1982 NFL Draft, making him the first offensive lineman chosen that year. Munchak played guard for Houston for 12 seasons from 1982-93 and started 156 regular season games (seventh-most in franchise history) and 10 postseason contests. Munchak was selected to nine Pro Bowls [1984-85, '87-'93] during his career and was named to the NFL's 1980s "All-Decade" team. The team retired Munchak's number 63 jersey in 1996 and he was inducted into the Titans/Oilers Hall of Fame in 1999.

Munchak played his collegiate football at Penn State from 1979-81 and earned a business degree. Among his many honors, he is also a member of the Pennsylvania, Texas and Polish-American Sports Halls of Fame.

Munchak is a native of Scranton, Pa., and is married to Marci. They have two grown daughters, Alexandria and Julie.

KEITH BUTLER

Linebackers Coach



BUTLER'S Coaching Timeline

1990-1994 University of Memphis

Linebackers

1995-1997
University of Memphis

Linebackers/Defensive Ends & Special Teams

Arkansas State University Defensive Coordinator & Linebackers

1999-2002 Cleveland Browns

Linebackers

2003-2014 Pittsburgh Steelers

Linebackers

Keith Butler is in his 12th year as the Steelers' linebackers coach. He was hired on January 28, 2003, after serving the previous four seasons (1999-2002) as the linebackers' coach of the Cleveland Browns. Butler remained on the Steelers' staff following Mike Tomlin's hiring in January of 2007.

Butler and Tomlin previously worked together at Memphis in 1996, when Butler coached the linebackers, defensive ends and special teams units, and Tomlin served as the Tigers' defensive backs coach.

Since Butler arrived, he has been instrumental in the development of the Steelers' highly touted linebacking corps. He was honored in 2008 when he was named NFL Linebacker Coach of the Year by *Pro Football Weekly*.

In 2013, linebackers Lawrence Timmons and Jason Worilds led a unit that lost two veterans, Larry Foote and LaMarr Woodley, to season-ending injuries. Timmons led the team with a career-high 155 tackles, the third time he recorded 100+ tackles in the last four seasons. Timmons also ended the season starting his team-best 53rd consecutive regular-season contest. Worilds led the team with a career-high eight sacks. He also finished second on the team with 29 quarterback pressures.

Butler's linebackers helped Pittsburgh's defense secure the NFL's number-one ranking in 2012. Five different linebackers each recorded four or more sacks in 2012 for the first time in team history, since sacks became an official statistic in 1982. Timmons had a memorable 2012 campaign, as he became the first Steeler to lead the team or tie for the team high in tackles, interceptions and sacks since Joey Porter in 2002.

The Steelers have a tradition of fielding some of the best pass-rushing linebackers in the NFL. In 2011, LaMarr Woodley was named AFC Defensive Player of the Month for October after he registered a league-high 7.5 sacks, 25 tackles and one interception. Pittsburgh registered 28 sacks at home in 2011, which were the second-most sacks at home (36 in 1996) since sacks became an official statistic in 1982.

Butler's guidance helped former Steeler James Harrison become one of the league's most elite performers. Harrison, the 2008 NFL Defensive Player of the Year, earned two straight team MVP awards (2007-08), recorded the longest play in Super Bowl history, a 100-yard interception return for a touchdown in Super Bowl XLIII, and five straight Pro Bowl Selections (2007-11). Harrison still holds the team record for sacks in a season, a career-high 16 in 2008.

Woodley owns an NFL record for posting two sacks in each of his first four postseason games, and his 57 career sacks are good for the fifth-highest total for a Steelers' player since sacks became an official statistic in 1982. Besides Harrison, Woodley is the only player in team history to record 10 or more sacks in a season for three straight years (2008-10). Harrison and Woodley have accounted for two of the top four sack totals by a Steelers' duo in team history. The two teamed up in 2008 to produce the most sacks in a single-season by a duo (27.5). In 2006, Butler's linebacking crew helped the Steelers' defense not allow a 100-yard rusher the entire season, and in 2005 led the AFC and ranked fourth in the NFL in total defense.

Prior to joining the Browns' staff, Butler spent nine years coaching in the college ranks, beginning at his alma mater, Memphis, where he coached linebackers from 1990-97, and also coached defensive ends and special teams (1995-97). He then served as defensive coordinator and linebackers coach at Arkansas State in 1998.

Butler, was selected by the Seattle Seahawks in the second round of the 1978 NFL Draft and played linebacker for 10 seasons (1978-87), all with Seattle. He started 132 of 146 games in his career, and still ranks second on the club's all-time tackles list with 813.

A three-year starter at inside linebacker for Memphis, Butler led the team in tackles his junior and senior seasons. He finished his collegiate career with 384 tackles and seven interceptions. He was named a 1977 Associated Press All-American and played in the 1977 Senior Bowl and Blue-Gray All-Star Game. Butler was born in Anniston, Ala. He and his wife Janet have three sons, Blake, Brandon and Brett.

JAMES DANIEL

Tight Ends Coach



DANIEL'S Coaching Timeline

1974-1980

Enterprise High School (Enterprise, Ala.) Offensive Line

1981-1992

Auburn University
Offensive Line

1993-1996

New York Giants Tight Ends

1997-99, 2001-03

Atlanta Falcons Tight Ends

2000

Atlanta Falcons Offensive Line

2004-2014

Pittsburgh Steelers Tight Ends **James Daniel** is in his 11th season with Pittsburgh after remaining with the team following Mike Tomlin's hiring in January of 2007. Daniel was named the Steelers' tight ends coach on January 24, 2004.

Under Daniel's guidance, Heath Miller has become one of the top tight ends in franchise history. Entering the 2014 campaign, Miller ranks in the top-10 in franchise history in receptions (third, 466), receiving yards (fifth, 5,273) and receiving touchdowns (fifth, 40). His receptions, receiving yards and receiving touchdowns are also the most by a tight end in team history.

For the fourth time in his career, Miller totaled at least 50 receptions [58] in 2013, and he registered more than 500 receiving yards (593) for the seventh straight season. He recorded a reception in all 14 games he played in 2013 to extend his personal-best streak to 81 regular-season games in which he has played in with at least one reception. Miller's team-best streak began during the 2008 season and is the second-longest streak in team history (Hines Ward, 186).

In 2012, Miller became the first Steelers' tight end to ever be selected as team MVP. He also was selected to his second career Pro Bowl. Miller's 71 receptions on the season led the team and ranked second in the AFC among tight ends, and he set career highs with 816 receiving yards and eight receiving touchdowns.

In 2010, Miller was named an offensive co-captain for the first time in his career, following his 2009 Pro Bowl season. In 2009, he broke the team's single-season record for receptions by a tight end, recording 78. Miller also posted his second career 100-yard receiving game, marking just the 12th time in team history that a tight end recorded 100+ receiving yards in a single game.

In 2007, Daniel groomed a young group of tight ends that finished the season with 11 receiving touchdowns, which are the most combined receiving touchdowns of any Steelers' tight end corps in team history.

During his tenure with the Atlanta Falcons (1997-2003), Daniel was instrumental in the development of Pro Bowler Alge Crumpler. Daniel began his NFL coaching career as the tight ends coach of the New York Giants from 1993-96. However, Daniel's first experience in the NFL came through the NFL's Fellowship Program in 1988 with the New Orleans Saints, and in 1992 with the Denver Broncos, who were led by Head Coach Dan Reeves. Daniel served under Reeves for his first 11 years in the NFL.

He began his coaching career in the college ranks as the offensive line coach at Auburn University (1981-92) for Head Coach Pat Dye. During Daniel's 12 years at Auburn, the Tigers appeared in nine postseason bowl games, four of his linemen earned All-America honors and several were selected All-SEC.

Prior to Auburn, Daniel coached for seven years at Enterprise High School (Enterprise, Ala.) from 1974-80. During his tenure, 11 of his offensive linemen earned college scholarships.

A native of Wetumpka, Ala., Daniel was a three-year starter (offensive guard) and four-year letter winner at Alabama State University from 1970-73. Daniel is married to Myrtis.

RANDY FICHTNER

Quarterbacks Coach



FICHTNER'S Coaching Timeline

1984-1985

Purdue University Student Assistant

1986-1987

University of Michigan Graduate Assistant

1988

University of Southern California Volunteer Coach

1989

UNLV

Tight Ends

1990-1993

University of Memphis
Wide Receivers/
Quarterbacks

1994-1996

Purdue University
Wide Receivers/
Recruiting Coordinator

1997-2000

Arkansas State University Offensive Coordinator/ Quarterbacks

2001-2006

University of Memphis Offensive Coordinator/ Quarterbacks

2007-2009

Pittsburgh Steelers Wide Receivers

2010-2014

Pittsburgh Steelers Ouarterbacks **Randy Fichtner** is in his fifth season coaching the Steelers' quarterbacks after spending three seasons as the team's wide receivers coach. Fichtner was hired by Mike Tomlin on January 29, 2007.

In Fichtner's four seasons (2010-13) as quarterbacks coach, Ben Roethlisberger has thrown for 14,803 yards and 92 touchdowns for a passer rating of 93.6. In addition, Roethlisberger has a completion percentage of 63.2, has thrown 103 passes of 25+ yards and has a record of 35-21 in the regular season. In the four seasons under Fichtner's guidance, Roethlisberger has recorded four of his top five highest season averages when it comes to passing yards per game.

In 2013, Roethlisberger had one of the best statistical regular seasons of his career. He recorded the most completions (375) and attempts (584) in a single season. He also totaled the second-most passing yards (4,261) and second-most passing touchdowns (28) in a single regular season. Roethlisberger was named AFC Player of the Month for November and earned AFC Offensive Player of the Week honors for his Week 11 performance versus Detroit.

Roethlisberger was selected to his second career Pro Bowl after the 2011 season, when he registered the third-most passing yards in franchise history (4,077) and the third-most completions (324), while playing in only 15 games. He was twice named AFC Offensive Player of the Week, recorded five 300+ passing yard games and broke the team's all-time record for career completions (2,090).

In Fichtner's final year as wide receivers coach in 2009, the Steelers had two 1,000-yard receivers. Hines Ward posted his club record sixth 1,000-yard receiving season, while Santonio Holmes posted his first career 1,000-yard receiving season. Rookie Mike Wallace led all AFC rookies with 756 receiving yards and added six touchdowns.

His receiving corps had an excellent season in 2008 as Ward topped 1,000 yards (1,043) for the fifth time in his career, and Holmes was named MVP of Super Bowl XLIII after catching nine passes for 131 yards, including the game-winning touchdown reception with 35 seconds remaining in the fourth quarter.

Fichtner, who instituted the spread offense at Memphis, was an integral part of the Tiger football team for six years. He was hired in 2001 to serve as the offensive coordinator and quarterbacks coach, and his offense re-wrote the Memphis record book for six seasons.

In 2004, All-American running back DeAngelo Williams led an offense that finished the year ranked ninth nationally in total offense and 10th in the nation in scoring. Fichtner was a part of unprecedented offensive success at Memphis that also contributed to the Tigers playing in three straight bowl games from 2003-05.

Fichtner was no stranger to Memphis when he joined the staff in 2001. He had previously served as an assistant. Prior to his second stint at Memphis, Fichtner spent four years (1997-2000) at Arkansas State University. He arrived in Jonesboro as the quarterback coach in the spring of 1997 and was promoted to offensive coordinator in August of 1997. During his tenure with the Indians, Fichtner worked with Cleo Lemon, who set virtually every Arkansas State passing and total offense record.

Prior to joining the staff at Arkansas State, Fichtner spent three years at his alma mater, Purdue University, serving as wide receivers coach and recruiting coordinator from 1994-96. His original stint with Memphis came from 1990-94, when he coached wide receivers and quarterbacks. During his tenure, Fichtner worked with future NFL All-Pro Isaac Bruce.

Fichtner worked as a student assistant and graduate assistant at Purdue (1985-86) and at the University of Michigan (1986-87), before serving as a volunteer coach at the University of Southern California in 1988. He landed his first full-time position in 1989 as the tight ends coach at UNLV, and worked for the Rebels for one season before going to Memphis.

A native of Cleveland, Ohio, Fichtner was a standout football player at Meadville Area Senior High School in Meadville, Pa. He played defensive back at Purdue and graduated in 1985 with a bachelor's degree in health promotion. Fichtner is married to the former Jennifer Parker of Covington, Tenn., and the couple has three children, a son, Nathaniel Ross, and two daughters, Shelby Brooke and Kirby Lynn.

CARNELL LAKE

Defensive Backs Coach



LAKE'S Coaching Timeline

2009

Philadelphia Eagles Training Camp Volunteer

2009

University of California, Los Angeles (UCLA) Defensive Backs

201

Green Bay Packers Coaching Intern

2011-2014

Pittsburgh Steelers Defensive Backs Carnell Lake is in his fourth season with the Steelers as the team's defensive backs coach. He was hired by the Steelers on March 7, 2011.

In each of Lake's three seasons as defensive backs coach, the Steelers finished in the top-10 in pass defense, marking the first time since 1999-2001 that the Steelers finished in the top-10 in pass defense three straight years.

The Steelers' secondary finished top-10 in the league in 2013 in numerous categories, including completion percentage allowed [fifth, 57.8], fewest passing first downs allowed (fifth, 174), fewest passing touchdowns allowed (tied-seventh, 21), fewest yards per pass attempt (eighth, 6.59) and fewest pass plays of 25+ yards allowed (tied-eighth, 25).

Safety Troy Polamalu guided the veteran group in 2013, and earned his eighth Pro Bowl selection for his efforts. Polamalu set a single-season career-high with five forced fumbles. He returned one interception for a touchdown to become just the fifth player in team history to record five career defensive touchdowns. For the third time in his career, he registered at least one sack, one interception, one forced fumble and one fumble recovery in the same regular season [2005, 2010]. He was named AFC Defensive Player of the Week for his Week 12 performance at Cleveland.

In 2012, the Steelers' secondary led a defense that finished first in the NFL in pass defense for the second straight season, allowing 185.2 passing yards per game. The Steelers' secondary was part of a defense that also allowed the fewest yards per pass attempt (6.04), the fewest pass plays of 25+ yards (19) and the second-fewest yards allowed after the catch (1,376).

In Lake's first season in 2011, he coached the Steelers' secondary that held 10 teams to 170 net passing yards or less during the regular season. Pittsburgh only gave up 21 pass plays of 25+ yards in 2011, which tied for the fewest allowed in the NFL.

Lake played safety and cornerback for the Steelers (1989-98), the Jacksonville Jaguars (1999-00) and the Baltimore Ravens (2001). Following his retirement from football after the 2001 season, Lake worked in a private business before starting his career in coaching with the Philadelphia Eagles during their 2009 training camp and as an intern with the Green Bay Packers in 2010.

Lake was selected by the Steelers in the second round (34th overall) of the 1989 NFL Draft and won the Joe Greene Great Performance Award, given annually to the Steelers' top rookie. Lake went on to earn five Pro Bowl trips (four with the Steelers and one with the Jacksonville Jaguars). He finished his Steelers' career with 15 fumble recoveries and 16 interceptions. In 1997 Lake was named AFC Defensive Player of the Year, and was later named to the NFL 1990s All-Decade Team.

A three-year starter for the Bruins at outside linebacker, Lake was a first-team All-America selection as a senior (1988) as well as earning the National Football Foundation Hall of Fame Scholar Athlete Award. He was inducted into the UCLA Athletics Hall of Fame in 2000. Lake finished his college career with 45.5 tackles for loss and 25.5 sacks.

Born in Salt Lake City, Utah, Lake moved to California and attended Culver City High School (Culver City, Calif.). He and his wife, Monica, have three children, Siena, Quentin and Austin.

RICHARD MANN

Wide Receivers Coach



MANN'S Coaching Timeline

1970-1973
Aliquippa High School
(Aliquippa, Pa.)
Wide Receivers
1974-1979
Arizona State University
Wide Receivers

University of Louisville Wide Receivers

1982-1984 Raltimore/Indiananolis

Baltimore/Indianapolis Colts Wide Receivers

Cleveland Browns Wide Receivers/Tight Ends 1986-1993 Cleveland Browns

Wide Receivers

New York Jets Wide Receivers

1995
New York Jets
Wide Receivers/Tight End

Wide Receivers/Tight Ends
1996
New York lets

Wide Receivers
1997-1998
Baltimore Rayens

Wide Receivers
1999-2000
Kansas City Chiefs
Wide Receivers

2001
Washington Redskins
Wide Receivers

Wide Receivers

Tampa Bay Buccaneers Wide Receivers 2009

Tampa Bay Buccaneers Assistant Head Coach/ Wide Receivers

2013-2014
Pittsburgh Steelers
Wide Receivers

Richard Mann is in his second year as the Steelers' wide receivers coach, after being hired on February 13, 2013. Mann is entering his 30th season as an assistant coach in the NFL.

In Mann's first season as wide receivers coach, his wide receiving corps contributed to an offense that produced the third-most passing yards (4,306) in a single season in franchise history. Antonio Brown had a season for the ages in 2013. He finished with the second-most receptions in a single season (110), set a team record for most receiving yards in a single season (1,499) and added a career-high eight receiving touchdowns. Brown became the first player in NFL history to register at least five receptions and 50 receiving yards in all 16 games of a regular season. He was named Steelers' MVP for the second time in three seasons (2011), earned his second trip to the Pro Bowl (2011) and was named second-team All-Pro by the Associated Press.

Veteran Jerricho Cotchery recorded his 400th career reception and surpassed 5,000 career receiving yards during his 2013 campaign. He led the team with 10 receiving touchdowns, which tied for the ninth-most touchdowns in team history in a single season. Emmanuel Sanders also had the finest season of his young career, setting career highs in receptions (67), receiving yards (740) and receiving touchdowns (6).

Prior to joining Pittsburgh, Mann had been assisting and consulting players as they prepare for the NFL Draft as well as coaching in All-Star games. He coached wide receivers for the Tampa Bay Buccaneers from 2002-09, and also served as assistant head coach in his final year in 2009. From 2002-08, the Buccaneers had at least one 1,000-yard receiver in each season, which is the longest streak in franchise history. Under Mann's guidance, the Buccaneers consistently had one of the top wide receivers in the NFL every season.

One of those receivers was Antonio Bryant. In 2008, Bryant led the team in receptions, receiving yards and receiving touchdowns. For his efforts, he was named Comeback Player of the Year by The Sporting News.

From 2005-07, Joey Galloway had three consecutive 1,000-yard seasons, to become the first player in Buccaneers' history to accomplish the feat. Galloway recorded a career-high 1,287 receiving yards in 2005. During that year, he surpassed the 1,000-yard mark in 11 games, which is the fastest in franchise history.

In 2003, Mann's receiving corps guided the Buccaneers' offense to finish top-10 in the NFL for only the second time in team history. And in 2002, his group totaled 184 receptions for 2,281 yards and 16 touchdowns, helping guide the team to its first and only Super Bowl (XXXVII) victory over the Oakland Raiders.

Prior to joining the Buccaneers, Mann served as the wide receivers coach for the Washington Redskins (2001), the Kansas City Chiefs (1999-2000) and the Baltimore Ravens (1997-98). He also was an assistant with the New York Jets (1994-96) where he coached the wide receivers [1994, 1996] and both the tight ends and wide receivers [1995].

From 1985-93, Mann served as an assistant coach for the Cleveland Browns. In his first season with the Browns, he coached both the tight ends and wide receivers, and then coached the wide receivers the remainder of his time with Cleveland. During his tenure, Mann coached Hall of Famer Ozzie Newsome and Pro Bowler Webster Slaughter. He got his first NFL coaching job with the Baltimore/Indianapolis Colts (1982-84), coaching wide receivers.

Prior to joining the NFL ranks, Mann served as an assistant at the University of Louisville (1980-81) and at his alma mater, Arizona State University (1974-79). He was a three-year starter for the Sun Devils from 1966-68.

Mann is a native of Aliquippa, Pa. He attended Aliquippa High School and was part of the team's 1964 WPIAL Championship team. Mann coached at Aliquippa from 1970-1973, starting out at the junior high level and then working his way to the high school level, where he coached wide receivers. Mann is a member of the Aliquippa and the Beaver County (Pa.) Halls of Fame. He and his wife, Karen, have four children, daughters Deven and Brittany, and sons Richard II and Mario. Richard II is currently a pro scout for the Washington Redskins.

JAMES SAXON

Running Backs Coach



SAXON'S Coaching Timeline

1997-98

Rutgers University Running Backs

1999

Menlo College Volunteer Assistant

2000

Buffalo Bills Running Backs

2001-2007

Kansas City Chiefs Running Backs

2008-2010

Miami Dolphins

Running Backs

2011-2013 Minnesota Vikings Running Backs

2014

Pittsburgh Steelers Running Backs **James Saxon** is in his first season as the running backs coach for the Steelers after being hired on January 28, 2014.

Saxon is in his 23rd season in the NFL as either a player or a coach. He spent the past three seasons coaching running backs for the Minnesota Vikings.

In his 14 years as an NFL running backs coach, Saxon has helped his backs reach the Pro Bowl 11 times and has had a running back surpass the 1,000-yard rushing mark in a single season eight times.

With Minnesota, Saxon tutored one of the top rushers in NFL history in Adrian Peterson. The 2013 season saw Peterson surpass the 1,000 rushing yard mark for the second consecutive season and the sixth time in his seven uear career and earn his sixth trip to the Pro Bowl.

In 2012, Saxon helped guide Peterson to the second-best single-season rushing performance in NFL history with 2,097 yards and a first-team All-Pro selection. That year, Peterson became only the third player in Minnesota history to be named NFL MVP and was also named the NFL Offensive Player of the Year. Peterson set or tied numerous team and league records in 2012, including the most rushing yards in the month of December (861) in NFL history and his 10 games of more than 100 rushing yards tied his own team record (2008). Peterson also tied Barry Sanders' record (1997) of seven runs of 50+ yards and tied Earl Campbell's record (1980) of seven games with 150-plus rushing yards. In addition to Peterson's accolades, FB Jerome Felton was a second-team All-Pro selection and earned a Pro Bowl spot for the first time in his career.

In Saxon's first year with Minnesota in 2011, the team finished fourth in the NFL with 2,318 rushing yards. Peterson led the team with 970 yards and became the team's all-time leader in rushing touchdowns. Saxon helped RB Toby Gerhart rush for a career-high 531 yards that season, filling in for Peterson when he was sidelined with injuries.

Prior to Minnesota, Saxon spent three seasons [2008-10] coaching running backs for the Miami Dolphins, including Ricky Williams and Ronnie Brown, who he helped reach the Pro Bowl following the 2008 season. In 2009, the Dolphins finished with the NFL's fourth-best rushing attack [139.4 yards per game] and Williams led the team with 1,121 rushing yards. The Dolphins also used Brown and Williams in the Wildcat package as a wrinkle in their offense.

Saxon spent seven seasons (2001-07) with the Kansas City Chiefs, helping a trio of the top backs in franchise history (Priest Holmes, Larry Johnson and Tony Richardson) earn seven Pro Bowl selections. Holmes and Johnson totaled five 1,000-yard rushing seasons between them in Saxon's tenure. Holmes and Johnson also rank first and second, respectively, in team history in career yardage and own four of the top single-season rushing totals in team history, including Johnson's team-record 1,789 yards in 2006.

The 2003 season saw Holmes set the Kansas City single-season record with 27 rushing touchdowns, which at the time was also an NFL record. Holmes played his entire career under Saxon, finishing with 24 100-yard rushing games, which was later topped by Johnson's 30 such performances.

Saxon broke into the NFL as a running backs coach with the Buffalo Bills in 2000, after spending three seasons in the collegiate ranks. Saxon spent a season as a volunteer assistant coach at Menlo College in 1999 and spent two seasons coaching running backs at Rutgers University (1997-98).

Saxon was a sixth round draft choice (139th overall) by the Kansas City Chiefs in 1988. He spent eight seasons as an NFL running back, playing for the Chiefs (1988-91), Dolphins (1992-94) and Philadelphia Eagles (1995). For his career, Saxon played in 111 games, carrying 145 times for 533 yards and five touchdowns. He also caught 69 career passes for 515 yards.

Saxon began his collegiate career at American River Junior College (1984-85). He then transferred to San Jose State University (1986-87), where he totaled 609 rushing yards and nine touchdowns on 118 carries in two seasons. He recorded 78 receptions for 732 yards and four touchdowns, while also throwing four touchdown passes.

A native of Beaufort, S.C., Saxon attended Battery Creek High School in Burton, S.C. He is married to Shannon and their son, Devin, played football at Harvard.

JERRY OLSAVSKY

Defensive Assistant



OLSAVSKY'S Coaching Timeline

1999

Thomas Jefferson High School (Jefferson Hills, Pa.) Volunteer

2000

Chaney High School (Youngstown, Ohio) Volunteer

2001

Duquesne University

2002

University of North Carolina Assistant Strength Coach

2003-2009

Youngstown State University Linebackers Coach

2010-2014

Pittsburgh Steelers Defensive Assistant **Jerry Olsavsky** is in his fifth season as the defensive assistant for the Steelers. He assists all areas of the defensive staff in their daily operations.

In Olsavsky's four seasons as a defensive assistant, the Steelers' defense has ranked top-two in the league in total defense three times, including back-to-back seasons (2011-12) as the number-one ranked defense.

A 10-year NFL veteran, Olsavsky spent seven seasons coaching linebackers for Youngstown State University. Prior to coaching at Youngstown State, Olsavsky spent one year as an assistant strength coach at the University of North Carolina. He also coached at his alma mater, Chaney High School in Youngstown and at Duquesne University.

Olsavsky, was selected by the Steelers in the 10th round (258th overall) of the 1989 NFL Draft, and played linebacker from 1989-97. He saw action in 108 games for the Steelers, making 227 tackles, while also excelling on special teams. Olsavsky battled back from a career threatening knee injury in 1993 to become a starter at inside linebacker for the Steelers in Super Bowl XXX. In 1995, he was the recipient of the Steelers' Ed Block Courage Award, given annually to the Steeler that overcomes many obstacles only to achieve great success on the field. Olsavsky finished his playing career in 1998 with the Baltimore Ravens.

Playing collegiately at the University of Pittsburgh, Olsavsky was a first-team Kodak All-American as a senior in 1988, when he made 129 tackles. He became the Panthers' first defensive player since 1976 to record more than 100 tackles in three consecutive seasons. He had a team-high 127 tackles his sophomore year. He earned his degree in information science in 1990.

Olsavsky was born in Youngstown, Ohio, and resides in Pittsburgh with his three children, Joseph, Emma and Dominic.

JOEY PORTER

Defensive Assistant



PORTER'S
Coaching Timeline

2013

Colorado State University Undergraduate Student Assistant

2014

Pittsburgh Steelers Defensive Assistant **Joey Porter** is in his first season as a defensive assistant for the Steelers. He assists all areas of the defensive staff in their daily operations.

Porter is in his 14th NFL season and first as a coach. He spent 13 seasons (1999-2011) as a linebacker, playing with Pittsburgh, Miami and Arizona. He spent the 2013 season as an undergraduate student assistant coach at his alma mater, Colorado State University, while working to complete his degree in liberal arts.

Porter was originally drafted by the Steelers in the third round [73rd overall] of the 1999 NFL Draft, and played for Pittsburgh from 1999-2006. He spent the 2007-09 seasons with the Miami Dolphins before playing his final two years [2010-11] with the Arizona Cardinals. Porter started 171-of-188 career games and registered 98 sacks, 721 tackles, 25 forced fumbles, 12 interceptions, nine fumble recoveries, three touchdowns and one safety. His 60 sacks as a member of the Steelers rank fifth in franchise history.

Porter also started 11 postseason games in which he played, 10 with the Steelers, and was a key member of Pittsburgh's Super Bowl XL team. He registered six sacks, 50 tackles and one forced fumble in his postseason career.

A four-time Pro Bowler and a four-time All-Pro, Porter was named to the NFL's All-Decade Team for the 2000's. During the 2008 season, Porter registered his 70th career sack, which made him the first player in NFL history with 10 career interceptions and 70 career sacks. Porter was also the only NFL player to register at least five sacks in each season from 2000-10, recording at least nine sacks six times in that span.

Porter played at Colorado State from 1995-98, registering 20 career sacks in two seasons on defense after spending his first two collegiate seasons on offense. His 14 sacks as a senior earned him all-WAC honors and invites to both the East-West Shrine Game and the Senior Bowl. Porter still ranks fifth on the school's all-time sacks list and his 14 sacks in 1998 are the second-most in a single season in school history. In November of 2013, Porter was inducted into the Colorado State Athletics Hall of Fame. He graduated from Colorado State with a degree in liberal arts in May 2014.

SHAUN SARRETT

Offensive Assistant



SARRETT'S Coaching Timeline

2004

Streetsboro High School (OH) Offense and Defensive Line Coach/Co-Strength Coach

2005

Marshall University
Defense Quality Control/
Graduate Assistant/
Defensive Line Assistant

2006

Marshall University
Defense Graduate Assistant/
Defensive Line Assistant

2006-07

Marshall University Offensive Graduate Assistant/Offensive Line Assistant

2008-11

Duke University
Offensive Quality Control/
Offensive Line Assistant

2012-2014

Pittsburgh Steelers Offensive Assistant **Shaun Sarrett** is in his third season with the Steelers as the team's offensive assistant. Sarrett helps coach the offensive line and assists the offensive coaching staff with game preparation, video analysis and the scouting of opponents.

Sarrett spent four seasons as the offensive quality control and offensive line assistant coach for Duke University. During the 2011 season, Sarrett assumed Ron Middleton's tight end coaching responsibilities when an injury sidelined him. He joined the Duke staff after spending two years as a graduate assistant at Marshall University, where he earned a master's degree in special education. Prior to his stint with Marshall, he served as an offensive and defensive line coach at Streetsboro High School (Streetsboro, Ohio).

A native of Beckley, W. Va., Sarrett played guard for Kent State University and was a three-year letterman. He received the Dick Scesniak Award for overcoming adversity during the 2003 season, and he earned his degree in health education in 2004.

GARRETT GIEMONT

Conditioning Coordinator



GIEMONT'S
Coaching Timeline

1970-1977

Los Angeles Rams Training Assistant

1978-1982

Los Angeles Rams Assistant Trainer

1983-1989

Los Angeles Rams Strength and Conditioning Trainer

1990-1991

Los Angeles Rams Strength and Conditioning Coach

1992-1994

Chicago Cubs
Director of Physical
Development

1995-2001

Oakland Raiders
Strength and Conditioning

200

Oakland Raiders
Strength and Conditioning
Coordinator

2003-2005

Tampa Bay Buccaneers Strength and Conditioning Coordinator

2007-2014

Pittsburgh Steelers Conditioning Coordinator

Garrett Giemont is in his eighth season as conditioning coordinator for the Steelers after being hired on January 31, 2007.

Giemont received the 2008 Strength and Conditioning Coach of the Year/Super Bowl Achievement Award from the Professional Football Strength and Conditioning Coaches Society.

Giemont has 30+ years of experience in the NFL, and served as the Tampa Bay Buccaneers' strength and conditioning coordinator prior to joining the Steelers. He was with Tampa Bay from 2003-05.

Giemont was named Coach of the Year by The Professional Football Strength and Conditioning Coaches Society after the 2002 season while working for the Oakland Raiders under head coach Bill Callahan. Giemont spent eight seasons as a member of the Raiders' staff, including the first seven as strength and conditioning coach and the final season as strength and conditioning coordinator.

Prior to joining the Raiders, Giemont spent three seasons in Major League Baseball as the Director of Physical Development for the Chicago Cubs (1992-94). He originally entered the NFL with the Los Angeles Rams in 1970 as a part-time training assistant and served as the Rams' assistant trainer from 1978-82. From 1983-89, Giemont was the Rams' strength and conditioning trainer and worked as the team's strength and conditioning coach from 1990-91.

Giemont and his wife, Sonya, have two sons, Jackson and Jett.

MARCEL PASTOOR

Conditioning Assistant



Marcel Pastoor is in his 11th season as the Steelers' assistant strength and conditioning coach and his 14th with the team.

Pastoor assists conditioning coordinator Garrett Giemont with the strength and conditioning program.

Pastoor received his undergraduate degree from Virginia Tech in exercise physiology and kinesiology in 2000. He completed his masters from the University of Pittsburgh in exercise physiology, graduating with honors in 2003.

Prior to joining the Steelers, Pastoor interned with the Washington Redskins in 1998 and was the volunteer assistant strength coach for Radford University from 1999-2001.

Pastoor and his wife Cauce have a daughter, Catelyn Ann, and a son, Carter Matthew.

RAY JACKSON

Player Development



Ray Jackson is in his 10th season with the Steelers and 18th in the NFL.

Jackson joined the Steelers to work in the area of player development. His responsibility is to assist players in the area of life skills on and off the field, such as continuing education, internships, investment information and in making a smooth transition to life after football.

Jackson also assists conditioning coordinator Garrett Giemont with the strength and conditioning program for the players. He also works with defensive backs coach Carnell Lake as well as General Manager Kevin Colbert in the scouting department.

Prior to joining the Steelers, Jackson worked in player development and the scouting department for the Cleveland Browns. He also assisted Cleveland's special teams coach with breaking down tape.

A former cornerback with the Buffalo Bills (1995-98) and the Cleveland Browns (1999-2001), Jackson began his NFL career as a fifth-round draft choice of the Bills out of Colorado State, where he earned his bachelor's degree in social work.

On October 14, 2011, Jackson was inducted into the Colorado State Hall of Fame. He graduated as the Rams' all-time leader with 20 interceptions and helped the team win their first WAC Championship and earn their first Holiday Bowl berth.

Jackson and his wife Natalie have two children, daughter Alissa and son Raymond Jr. Jackson also has three children, Pashau, Evan and Amaya.

KEVIN COLBERT

General Manager



COLBERT'S
Career Timeline

1984 BLESTO Scout

1985-1989 Miami Dolphins College Scout

1990-1999 Detroit Lions Pro Scouting Director

2000-2010
Pittsburgh Steelers
Director of Football

Operations
2011-2014
Pittsburgh Steelers

General Manager

Kevin Colbert is in his 15th year with the Steelers, and his fourth year as the team's General Manager. Colbert joined the Steelers on February 15, 2000, and served as the director of football operations for his first 11 years with the team.

In his 14 seasons with the Steelers, Colbert helped assemble teams that have won two Super Bowls (XL and XLIII), three AFC Championships, six division titles, earned eight playoff berths and had 10 winning seasons.

Colbert oversees the personnel area of the team and supervises the scouting staff. Among his duties, he is in charge of administering player acquisitions and transactions, including the NFL Draft, free agent signings and trades, and evaluating pro and college personnel. He also serves as the Steelers' liaison with the NFL office and the other NFL teams on football matters.

Colbert served as the Detroit Lions' pro scouting director from 1990-99. He was responsible for scouting NFL players, NFL Europe and the Canadian Football League. He also assisted in the evaluation of college talent.

Prior to joining the Lions, Colbert spent five seasons as a college scout for the Miami Dolphins (1985-89) and one season (1984) with the BLESTO Scouting Service.

Colbert began his career as a coach and has experience in three sports — football, basketball and baseball. He was the backfield coach and recruiting coordinator at Ohio Wesleyan University for three years (1981-83), and in 1984, he also served as the school's head baseball coach.

From 1979-81, Colbert was a graduate assistant basketball coach at Robert Morris University. He also served as the school's head baseball coach in 1981.

Born and raised in Pittsburgh, Colbert graduated from North Catholic High School and received his bachelor's degree from Robert Morris in 1979. He and his wife, Janis, have three children, Kacie, Jennifer and Daniel, and one granddaughter, Avery.

OMAR KHAN

Director of Football and Business Administration



Omar Khan is in his 18th season in the NFL and 14th season with the Pittsburgh Steelers, having served in numerous positions within the organization.

In his current role, Khan works with the day-to-day overall management of the Football Operations Department, working closely with President Art Rooney II, General Manager Kevin Colbert and Head Coach Mike Tomlin. He is in charge of overseeing many different areas and functions of the organization.

Prior to joining the Steelers, Khan worked with the New Orleans Saints for four years. In 2000, he served as Football Operations/Coaching Assistant where he supervised the overall operation of the football program and assisted the offensive coordinator in the day-to-day operations of the offense. From 1998-99, Khan served as New Orleans' Player Personnel Assistant. His duties included assisting the pro scouts, negotiating player contracts, strategic planning of the salary cap, football administration and government affairs, as well as serving as interim Player Programs Director during the 1998 season. In 1997, Khan was a Scouting/Player Personnel Intern, primarily working with pro scouting and contract research.

Khan joined the Saints after spending the 1996 season as an undergraduate assistant with the Tulane University football program.

Khan is involved in many activities and organizations throughout the Pittsburgh region, including being extremely active within Pittsburgh's growing Hispanic community. In 2005, Khan was selected to attend the NFL Manager Program at Stanford University Executive Education Graduate School of Business. In 2013, he was also selected to attend the NFL Career Development Symposium at the Wharton School of Business.

Khan, a graduate of Tulane, was born in New Orleans, La. He and his wife Kristen reside in Mt. Lebanon, Pa.

SAMIR SULEIMAN

Football Administration Coordinator



Samir Suleiman is in 14th season in the NFL and second season as the Steelers' Football Administration Coordinator. Suleiman assists primarily with the management of the salary cap and with player contract negotiations.

Previously, he worked for the St. Louis Rams (2000-09), first in the newly-created position of Director of Football Administration, then was promoted to Director of Football Operations in 2005, where he was the team's primary negotiator and liaison with the NFL Office and helped oversee all aspects of football operations (player personnel, coaching, medical, video, equipment and player programs). In 2005, he was selected to represent the Rams at the NFL-Stanford University Graduate School of Business Executive Education Program for Managers, and in 2008, Suleiman was a panelist on football analytics at the MIT Sloan Sports Business Conference. Prior to joining the Rams, he served as Manager of Contract Information for the Jacksonville Jaguars (1998-1999). He was also hired in 2011 as an Expert Witness for the winning Defense in the Aldra Wilson v. Chad J. Prusmack, M.D. lawsuit.

Suleiman began his career in 1997 with the NFL Management Council, for which he monitored club compliance with the salary cap and analyzed player contracts, and was a member of the Club Services Committee (2001-09) that oversees technology development and all MC/Club interaction.

Born in Washington, D.C., Suleiman earned a Bachelor of Science degree in Sport Management from James Madison University where he played wide receiver on the 1994 Lambert Cup Championship football team and in 2003, was presented with an Outstanding Alumnus Award. He also played semi-pro football for the Brooklyn (N.Y.) Mariners that won the 1997 Garden State Football League Championship. (Name is pronounced Suh-mirror Soohl-E-mun)

STEELERS HISTORY

DAN ROONEY JR.

Player Personnel Coordinator



Dan Rooney Jr. is in his third season as player personnel coordinator after spending 16 seasons as a college scout for the Steelers. Rooney's duties include scouting college players, primarily in the Southeast, while also being involved in pro scouting and salary cap management.

He is the grandson of Steelers' founder, "The Chief" Art Rooney, Sr., the son of Steelers' Chairman, Dan Rooney, and brother of Steelers' President, Art Rooney II.

Rooney graduated from Washington & Jefferson College in 1986 with a degree in business administration. He played football for legendary Head Coach John Luckhardt, and was named an all-conference safety as a sophomore. After graduation, Rooney worked under Coach Luckhardt as an assistant coach from 1986 to 1990.

In 1991, Rooney spent a season with the NFL Europe League office, which at the time was located in Dallas, Texas. His primary responsibilities were to Team Dallas, a spare parts team that supplied the league with replacements for injured players.

In 1993, Rooney moved to Durham, N.C., where he taught and coached at the high school level. He coached for Gary Merrill at Northern Durham High, one of the state's top high school programs. From 1995-97, Rooney coached at Leesville Road High School in Raleigh, N.C.

Rooney and his wife, Dr. Allison Evanoff, live in Gastonia, N.C. They have two sons, John Patrick and Brendan Charles.

PHIL KREIDLER

College Scouting Coordinator



Phil Kreidler is in his 24th season with in the Steelers personnel department and his second as college scouting coordinator. Kreidler spent his first eight years with the team scouting college players, and was given additional responsibilities of scouting pro teams in 2000.

From 1988-90, Kreidler served as a graduate assistant coach at the University of Cincinnati, where he helped coach the wide receivers and quarterbacks.

Kreidler attended Furman University, where he played free safety. He was a member of the 1985 1-AA national finalist and Southern Conference champion Paladin squad. He graduated in 1988 with a degree in history.

Kreidler and his wife, Kim, have one son, Jeff, and live in Pittsburgh.

BRANDON HUNT

Pro Scouting Coordinator



Brandon Hunt is in his fifth season as the Steelers' pro scouting coordinator after spending two years (2007-2009) as a pro scout for the Houston Texans. In his current position, Hunt is responsible for scouting Steelers' opponents and evaluating pro players.

Hunt joined the Texans in the summer of 2007 and served as a pro scout for the team until being hired by the Steelers. Prior to joining Houston, Hunt spent the 2005 and 2006 seasons as an intern in the Steelers' scouting department, where he helped with both college and pro scouting. He was on board when the team won Super Bowl XL to give the franchise its fifth Lombardi Trophy.

Hunt's professional career began as a graduate assistant at Indiana University of Pennsylvania in 2004, and after a year there he was hired by the Steelers to work in their player personnel department.

Hunt attended IUP, where he was a four-year starter at guard and center from 2000-03. He captained the team as a senior and earned first-team All-PSAC and All-Region honors at guard. He earned a bachelor of science degree in management information systems in December 2003 and a master of business administration degree in August 2006.

Born in Los Angeles, Hunt was raised in Pittsburgh where he attended Pine-Richland High School and lettered in football and track.

Hunt currently resides in Pittsburgh with his wife Shawnika. The couple has one son, Chayton Robert.

RON HUGHES

Senior Assistant, College Scouting



Ron Hughes is in his 12th year in the Steelers' personnel department. He is entering his second year as senior assistant, college scouting after spending 10 years as Pittsburgh's college scouting coordinator. Hughes served as a consultant for the Steelers for two-plus years prior to joining the club full-time on April 30, 2003.

Hughes, a Charleroi High School and California University of Pennsylvania graduate, spent 17 seasons with the Detroit Lions, serving his last four years as the Lions' Vice President of Player Personnel until his departure prior to the 2001 season. He coordinated and supervised all of the Lions' college and pro scouting in his role as vice president.

After coaching football at the high school level in the Pittsburgh area for 14 years, Hughes began his career in professional football in 1979 as a BLESTO scout. He joined the Lions scouting department in 1983 and was later promoted to director of pro scouting and then to director of player personnel in 1990.

Hughes and his wife Adrianne have three children, sons Ted and Scott, and daughter Jennifer. The couple also has four grandchildren.

MARK BRUENER

College Scout



Mark Bruener is entering his second season as a college scout for the Steelers, after previously serving three seasons as Pittsburgh's BLESTO scout.

Bruener played tight end in the NFL for 14 seasons, the first nine as a member of the Steelers (1995-2003) and the final five with the Houston Texans (2004-08). He was drafted by the Steelers in the first round (27th overall) of the 1995 NFL Draft, and he played in 126 games, making 108 starts. His 137 receptions and 16 receiving touchdowns each rank fifth all-time in team history for a tight end. Bruener was also known for his excellent blocking skills. In his nine seasons, the Steelers averaged 2,142 rushing yards per year. In 1998, Bruener was voted Steelers' Sprint Man of the Year for his dedication to community service.

He graduated from the University of Washington with a degree in economics. Bruener started his final three seasons at tight end, and finished his career with 90 receptions, which were the most by a tight end in team history at the time. During his freshman season, in which he saw action in all 12 games, the Huskies went undefeated and were named co-NCAA National Champions.

Bruener formerly served on the NFL Players Association Executive Committee. Prior to joining the Steelers' scouting staff full-time, Bruener spent the summer of 2010 interning in the Steelers' scouting department during training camp.

A native of Aberdeen, Wash., Bruener currently lives in Woodinville, Wash., with his wife, Traci, two daughters, Allie and Chloie, and three sons, Carson, Braydon and Hudson.

MIKE BUTLER

College Scout



Mike Butler is in his second season of his second stint with the Steelers scouting department, and his 27th season as a scout in the NFL. Butler previously spent four seasons with the team's personnel department from 1983-86.

Butler's last NFL assignment was as a regional scout for the Detroit Lions during the 2007 and 2008 seasons. Before joining the Lions, Butler spent 19 seasons [1987-2005] in the Indianapolis Colts scouting department, serving as the team's director of college scouting for his final six seasons. Prior to being promoted to that position in 2000, Butler served one season as regional scouting director and the 12 seasons before that as an area scout.

Butler got his start in scouting as an intern in the Steelers player personnel department in 1983 and remained with the team through the 1986 season.

He is the son of Pro Football Hall of Famer and former Steelers defensive back Jack Butler. Jack was an All-Pro for the Steelers from 1951-59 and then served as the director of the BLESTO Scouting Combine for 44 years (1963-2007).

Butler earned his master's degree in sports leadership from Duquesne University in 2011. Butler received his bachelor's degree in fine arts from Indiana University of Pennsylvania in 1983. He currently resides in Pittsburgh with his wife Shari, son John David, and twin daughters, Mackenzie and Michaela.

DAN COLBERT

College/Pro Scout



Dan Colbert is in his fourth year with the Steelers and second as a Northeast/ Mid-Atlantic college scout and pro scout. Colbert originally joined the Steelers' scouting department in the summer of 2011 as a player personnel intern.

Colbert graduated from Miami (Ohio) University in 2011 with a degree in health and sports studies. While at Miami, Colbert served as a student assistant for the football program from 2007-2011, working in the team's video department.

A Pittsburgh native, Colbert is a 2007 graduate of Mars Area High School, where he lettered in basketball. He currently resides in Pittsburgh and is the son of Steelers General Manager Kevin Colbert.

MARK GORSCAK

College Scout



Mark Gorscak is in his 20th season with the Steelers. This is Gorscak's 17th year as an area scout after spending his first three years as the Steelers' BLESTO scout.

Gorscak previously coached on the high school and college levels for 16 years. His first coaching experience was at Perkiomen (Pa.) Prep School. He followed that with coaching assignments at Western Maryland College, Dickinson College (his alma mater), Gulliver Prep (Fla.) High School and two tenures at Weber State University.

In 1987, between stints at Weber State, he became the first general manager of the Pittsburgh Gladiators in its inaugural season in the Arena Football League.

Additionally, Gorscak has been an athletic administrator at Dickinson and Weber State. He graduated with a degree in psychology from Dickinson and received a master's degree in sports administration from St. Thomas University in Miami, Fla.

Gorscak is a native of Donora, Pa., and currently resides in Pittsburgh. He was inducted into the Mid Mon Valley All Sports Hall of Fame in 2010.

CHIDI IWUOMA

BLESTO Scout



Chidi lwuoma is in his second year with the Steelers as the team's BLESTO Scout.

Most recently, Iwuoma served as the University of California's Assistant Director of Student-Athlete Development from 2010-12. In that role, he was responsible for assisting in the academic performance of the football team. Prior to that, Iwuoma worked in Cal's Athletic Study Center from 2009-10, assisting student athletes with academics.

Iwuoma, a former Steelers' defensive back, played in the NFL from 2001-07 and was a member of Pittsburgh's Super Bowl XL team. He also spent time with the Detroit Lions, New England Patriots, Tennessee Titans and St. Louis Rams.

After his playing days, Iwuoma earned a master's degree in education from the University of California in 2009. A Los Angeles native, Iwuoma played collegiately at the University of California and graduated with a degree in social welfare in 2001.

BRUCE MCNORTON

College Scout



Bruce McNorton is in his 15th season as a member of the Steelers' scouting department.

McNorton, who joined the Steelers in May of 2000, had previously worked with General Manager Kevin Colbert as a part-time scout with the Detroit Lions.

McNorton enjoyed a 10-year playing career as a defensive back with the Lions and Miami Dolphins.

A highly successful coach at Pontiac Northern High School in Michigan, McNorton was selected as the 1999 Class-A District Coach of the Year and led his team to the state quarterfinals.

He has three children, daughters Mykeshia and Brittney, and son Bruce Jr.

DAVE PETETT

Pro/College Scout



David Petett is in his 11th year with the Steelers and second as a pro/college scout. Prior to that, Petett served three years as a Northeast/Mid-Atlantic scout and six years as the teams West Coast BLESTO scout. Petett joined the Steelers in 2004 as their player personnel intern.

Prior to joining the Steelers, Petett served as a student assistant at the University of Wisconsin where he assisted with the defensive line and special teams.

Born and raised in Pittsburgh, Petett was a 1997 graduate of Shady Side Academy where he lettered in football and baseball. In 2001, Petett graduated from Lehigh University with a degree in political science. While attending Lehigh he was a four-year starter on the defensive line and was named an All-American in 2000.

Petett currently resides in Wexford, Pa., with his wife Jaime and son Lawson.

BOB MCCARTNEY

Video/Facilities Coordinator



Bob McCartney has had many responsibilities in his 41 years as the Steelers' film and video director. He was named film director in 1973, until the advent of video in 1986 when the NFL went from film to videotape format.

McCartney has been a member of the organization for all six Super Bowl titles.

Prior to taking over the filming operation, McCartney worked in the Steelers' ticket office. He also currently serves as the Steelers' facility coordinator for their headquarters at the UPMC Sports Performance Complex.

McCartney, a Pittsburgh native, attended South Hills Catholic High School. He graduated from Wheeling Jesuit University (Wheeling, W. Va.) in 1972 with a bachelor's degree in English.

Born in Pittsburgh, McCartney and his wife Gail have two children, daughter Kathleen and son Robert, who is a pro personnel assistant for the Tampa Bay Buccaneers. The couple also has two grandchildren, twin boys Jack and Braden.

JOHN NORWIG

Head Athletic Trainer



John Norwig is in his 24th year as the Steelers' head athletic trainer and his 35th year in athletic training.

From February 2008 until February 2014, Norwig served as President of the Professional Football Athletic Trainers' Society. He also was chosen as a 2008 recipient of the Most Distinguished Athletic Trainer Award from the National Athletic Trainers' Association. The Steelers' athletic training staff was named 2008 Professional Football Athletic Training Staff of the Year by the Professional Football Athletic Training Society (PFATS).

Norwig's career began in 1979 as the athletic trainer at Bellefonte High School (Bellefonte, Pa.). Norwig then served six years as assistant athletic trainer and health education instructor at Penn State (1980-85). During that time he assisted the San Francisco 49ers at their 1984 training camp. He then became head athletic trainer at Vanderbilt (1986-91) before joining the Steelers.

Norwig earned a bachelor's degree in health and physical education from Penn State in 1979 and a master's in health education in 1984. He is a member of the American College of Sports Medicine, American Orthopedic Society for Sports Medicine, the Pennsylvania Athletic Trainer's Society and the National Athletic Trainers Association. In October of 2011, Norwig was named a Penn State Alumni Fellow, the highest award given by the Penn State Alumni Association recognizing those for their outstanding professional accomplishments.

Born in Hanover, Pa., Norwig and his wife Emily have three children, daughter Erin, and sons Nicholas and Luke. The Norwigs live in the North Hills.

SONIA GYSLAND

Assistant Athletic Trainer



Sonia Gysland is in her fourth season as an assistant athletic trainer for the Steelers.

Prior to joining the Steelers, Gysland was with the Duke Blue Devils, serving as an assistant athletic trainer for the football team.

Gysland completed a graduate assistantship at the University of North Carolina, working with football and both men's and women's tennis. Gysland also held internships with the Ohio State University athletic teams during the 2009 season and the Pittsburgh Steelers during their 2008 training camp.

Gysland graduated from the University of Wisconsin in 2007 with a degree in kinesiology and earned a master's degree in athletic training from North Carolina in 2009.

JON ANDINO

Assistant Athletic Trainer/Physical Therapist



Jon Andino is entering his first season with the Steelers as team's assistant athletic trainer/physical therapist. He served as an athletic training intern with the team in 2007 while he attended the University of Pittsburgh.

Prior to joining the Steelers, Andino served as an assistant trainer/physical therapist for the Miami Dolphins (2011-2013).

He graduated from the University of Pittsburgh in 2008 with a B.S. in Athletic Training. Andino is also a graduate of the University of Pittsburgh's Doctor of Physical Therapy program and earned his Doctor of Physical Therapy degree in 2011. Prior to completing his doctorate, he interned for one year at the Centers for Rehab Services Westmoreland Athletic Club in Greensburg, Pa.

Andino is a native of Eldersburg, Md.

RODGERS FREYVOGEL

Equipment Manager



Rodgers Freyvogel is in his 35th season with the Steelers and his 18th as the team's equipment manager.

Freyvogel oversees all of the purchasing, fitting, customizing, issuing and reconditioning of the Steelers equipment and uniforms.

Freyvogel joined the Steelers as field manager in 1980 and was responsible for the preparation and maintenance of the Steelers' practice fields, while assisting equipment manager Tony Parisi.

Born in Pittsburgh, Freyvogel grew up on Pittsburgh's North Side, where he attended North Catholic High School. He and his wife, Rebecca, currently live in Warrendale and have two sons, William and Trevor.

PATRICK NOONE

Field Manager/Assistant Equipment Manager



Patrick Noone is in his fifth season as the Steelers' field manager/assistant equipment manager and his eighth with the team.

Noone joined the organization in 2006 as an equipment intern, a position he held for four years before being promoted to his current position.

Noone is responsible for preparing the field for practice and game day, setting up the locker room for both players and coaches, and assisting equipment manager Rodgers Freyvogel in the issuing and reconditioning of the players' equipment and uniforms.

A native of Pittsburgh and a Penn Hills High School graduate, Noone graduated from the University of Pittsburgh in 2007 with a degree in history. He served as a student manager for the Panthers' football team from 2002-05. Noone and his wife, Samantha, reside in Pittsburgh. They have twin daughters, Abigail and Alexandra.

ADAM REGAN

Equipment/Field Assistant



Adam Regan is in his first season as an equipment/field assistant. He assists in field preparation for practices and games, setting up the locker rooms and with any uniform and equipment needs for players.

Regan started as a ballboy in 2003. Since that time he has assisted the Steelers' equipment staff in a variety of ways, including serving as an equipment intern.

A native of Pittsburgh, he attended Duquesne University, graduating with a degree in professional communications and organizational leadership in 2008. Regan also attended local Central Catholic High School.

Regan is cousins with current Steelers' quarterback Bruce Gradkowski and Ravens' offensive lineman Gino Gradkowski.





MIKE ADAMS OT

HEIGHT: 6-7 WEIGHT: 323 COLLEGE: Ohio State BORN: March 10, 1990 BIRTHPLACE: Farrell, Pa. HOW ACQUIRED: D2-'12 (#56) NFL EXPERIENCE: 3rd year

(25-16/0-0): Recipient of the 2012 Joe Greene Great Performance Award, annually given to the team's top rookie...placed on the Reserve/Injured List on December 29, 2012, with an ankle injury... drafted by the Steelers in the second round (56th overall) of the 2012 NFL Draft.

(15-10): Played in 15 games with 10 starts

(five as an extra blocking TE and five at LT).

- 10/13 at N.Y. Jets: Inactive.
- ◆ 11/28 at Baltimore: Left the game late in the fourth quarter with an ankle injury and did not return.
- ◆ 12/8 vs. Miami: Returned to the starting lineup starting at left tackle in place of injured T Kelvin Beachum.

[10-6]: Saw action in 10 games, making six 2012 starts...in his six starts, the Steelers averaged 124 rushing yards per game and rushed for 130+ yards four times, including three straight games...a back injury kept him out of one game (at Oakland) and he was inactive for four games due to an ankle injury (at Baltimore, vs. San Diego, at Dallas and vs. Cincinnati)...was placed on the Reserve/Injured List on December 29, 2012 and missed the season finale versus Cleveland [12/30/12].

- 9/9 at Denver: Played in his first career game... saw significant action at RT in place of injured T Marcus Gilbert.
- ◆ 10/11 at Tennessee: Saw significant action at RT in place of the injured Gilbert...was part of an offensive line that allowed only one sack in 40 pass attempts.
- 10/21 at Cincinnati: Made his first career start at RT in place of the injured Gilbert...was part of an offensive line that controlled the football for 37:30.
- 10/28 vs. Washington: Started for the second straight week at RT in place of the injured Gilbert... helped block for a Steelers' rushing attack that gained 140 yards on the ground.
- 11/4 at N.Y. Giants: Started and helped pave the way for RB Isaac Redman to record his first career 100-yard rushing performance (147 yards) in the regular season.

- ◆ 11/18 vs. Baltimore: Started and was part of an offensive line that helped control the ball for 32:51.
- ◆ 11/25 at Cleveland: Started his sixth straight contest at RT in place of the injured Gilbert...left the game in the third quarter with a left ankle injury and did not return.

Appeared in 30 games during his four-year COLLEGE career at Ohio State, starting 25 contests, including his last 21...registered 167 knockdowns and 33 touchdown-resulting blocks in his last two seasons... earned second-team All-Big Ten Conference honors in 2011...a consensus All-Big Ten Conference first-team choice in 2010...majored in criminology. 2011: All-American Dream Team selection (second-team) by The NFL Draft Report...added second-team All-Big Ten Conference honors, despite missing the Buckeyes' first five games due to an NCAA suspension...started the final eight contests...made two touchdown-resulting blocks in his first game back as the running unit piled up 243 yards vs. Nebraska...closed out the year with 13 touchdown-resulting blocks and 78 knockdowns for an offense that averaged 308.2 yards per game without their left tackle and 324.38 yards with him in the lineup. 2010: All-American third-team selection by The NFL Draft Report...consensus All-Big Ten Conference first-team choice...started all 13 games at left tackle... paced the Buckeyes with an 89.6% grade for blocking consistency, registering 89 knockdowns and 20 touchdown-resulting blocks...helped pave the way for the team to rank 11th in the nation in scoring (38.77 ppg), 14th in rushing (220.08 ypg) and 20th in total offense (448.62 ypg). 2009: Started four games against Illinois, Indiana, Wisconsin and Purdue...made first career start against Illinois...did not play against Minnesota, New Mexico State and Penn State because of a knee injury. 2008: Saw action in four games as a reserve offensive tackle.

Attended Dublin-Coffman High School **PERSONAL** [Dublin, Ohio]...regarded as the nation's top offensive tackle prospect by ESPN, Scout.com, Rivals.com, Prep Star and Super Prep...led the team to a 13-1 record, ranking second in the state and ninth nationally during his senior year...an All-Ohio pick as

MIKE ADAMS

a junior and senior, he added All-Ohio Capital Conference, All-Metro, and All-District each of those seasons... selected Parade and EA Sports All-American in 2007... was the top-rated player on the Detroit Free Press "Best of the Midwest" team and chosen USA Today All-USA... competed in the U.S. Army All-American Bowl...son of Heidi Davidson...is a native of Farrell, Pa. (hour north

of Pittsburgh), where he lived until he was 12 years old...Full name: Michael Angelo Adams.

Ada	ms' CAREER TOTALS		
Year	Team	GP	GS
2012	Pittsburgh	10	6
2013	Pittsburgh	15	10
CAREE	R TOTALS	25	16



ALVESTER ALEXANDER RB

HEIGHT: 5-11 WEIGHT: 213

COLLEGE: Wyoming BORN: Oct. 17, 1990 BIRTHPLACE: Houston, Texas HOW ACQUIRED: FA-'13 NFL EXPERIENCE: 1st Year

(0-0/0-0): Signed a Reserve/Future contract with the Steelers on December 31, 2013...signed to the Steelers' practice squad on September 1, 2013... released by the Steelers on August 31, 2013...signed with the Steelers on August 7, 2013 ... released by the Tennessee Titans on July 24, 2013...signed by the Titans on May 15, 2013...released by the Indianapolis Colts on April 30, 2013...signed by the Colts on January 9, 2013...added to the Titans' practice squad on December 26, 2012...released from the Colts' practice squad on December 11, 2012...added to the Colts' practice squad on December 4, 2012...released from the Colts' practice squad on November 20, 2012...added to the Colts' practice squad on October 30, 2012...released from the Colts' practice squad on October 9, 2012...added to the Colts' practice squad on September 3, 2012...released by the Colts on August 26, 2012...signed by the Colts on August 15, 2012...released by the Chicago Bears on July 17, 2012...originally signed with the Bears as an undrafted rookie free agent on April 29, 2012.

2013

[0-0]: Spent the entire season on the Steelers' practice squad.

2012

(0-0): Spent most of the season on the Colts' practice squad...signed to the Titans' practice squad for the final week of the regular season.

Appeared in 38 games in three seasons at the University of Wyoming...finished his career with 477 carries for 2,127 yards and 27 rushing touchdowns...also recorded 35 receptions for 435 yards, and returned seven kickoffs for 165 yards...

majored in criminal justice. 2011: Finished his junior campaign with 152 carries for 695 yards and six rushing touchdowns...also caught 12 passes for 200 yards... his 152 carries led the team and his rushing and scoring totals were second on the squad. 2010: Started 12 games...honorable mention All-Mountain West selection... led the team with 792 yards and 14 rushing touchdowns on 189 carries...his 66.0 yards per game and 7.0 points per game ranked him fifth in the conference...set school records with 14 rushing touchdowns on the season and five rushing touchdowns in a single game...also recorded 15 receptions for 134 yards...carried a career-high 23 times for 147 yards to go along with his school-record five touchdowns in the season finale against Colorado State...earned MWC Offensive Player of the Week honors for his record-breaking performance...posted a 94-yard run against New Mexico, the second-longest in the NCAA in 2010. 2009: Played in all 13 games as a true freshman...led Wyoming with 136 carries for 640 yards and seven rushing touchdowns...took his first college carry 44 yards for a touchdown against Weber State...added 101 receiving yards on eight receptions.

PERSONAL

Attended C.E. King High School (Houston, Texas)...unanimous first-team all-district

selection as a senior...ran for 1,348 yards and 29 touchdowns in his final prep season, averaging 8.0 yards per carry...registered seven 100-yard rushing performances as a senior and scored three touchdowns in a game four times...district champion and regional qualifier in the 100-meter dash as a junior...son of Katherine and Joe Alexander...Full name: Alvester Cero Alexander.



CORTEZ ALLEN CB

HEIGHT: 6-1 WEIGHT: 196 COLLEGE: The Citadel BORN: Oct. 29, 1988 BIRTHPLACE: Ocala, Fla. HOW ACQUIRED: D4-'11 (#128) NFL EXPERIENCE: 4th year

PRO

(44-11/0-0): Drafted by the Steelers in the fourth round (128th overall) of the 2011 NFL Draft.

[14-8]: Saw action in 14 games, making a career-best eight starts...registered first career interception return for a touchdown (12/22 at Green Bay)...inactive for two games due to an ankle injury (9/16 at Cincinnati and 9/22 vs. Chicago).

- 10/20 vs. Baltimore: Led the defensive backs in tackles (9)...added one special teams tackle.
- 10/27 at Oakland: Recorded his third career interception.
- 11/10 vs. Buffalo: Recorded a season-high two pass breakups.
- 11/17 vs. Detroit: Tied his season high with two pass breakups.
- 11/28 at Baltimore: Totaled one pass breakup and one special teams tackle.
- 12/8 vs. Miami: Tied for the team lead with two pass breakups.
- 12/15 vs. Cincinnati: Led the defensive backs with eight tackles.
- 12/22 at Green Bay: Picked off QB Matt Flynn and returned it 40 yards for a touchdown...marked his fourth career interception, the second this season and his first returned for a touchdown.
- 12/29 vs. Cleveland: Led the defensive backs with two pass breakups.

[15-3]: Saw an increased role in his second season, serving as the team's top reserve cornerback...made the first three starts of his career, starting three of the last four regular-season games in place of injured CB lke Taylor...caused five turnovers in the final two games of the season (two interceptions, three forced fumbles)...finished the season with new career highs in nearly every statistical category, including tackles [44], forced fumbles [3], interceptions [2], and fumble recoveries [1]...also tied a career high with eight special teams tackles.

- ◆ 10/7 vs. Philadelphia: Had one special teams stop.
- ◆ 10/21 at Cincinnati: Had one special teams stop.
- ◆ 10/28 vs. Washington: Had one special teams tackle.
- 11/4 at N.Y. Giants: Recorded one special teams stop.
- 11/12 vs. Kansas City: Had a team-high two special teams stops.
- 11/18 vs. Baltimore: Named a special teams captain for the game.
- ◆ 11/25 at Cleveland: Had two special teams tackles.
- 12/2 at Baltimore: Saw significant action at CB in place of the injured Taylor...led the defensive backs in tackles (6) and pass breakups (career-high 4)... was part of a secondary that held the Ravens to 177 net passing yards.
- 12/9 vs. San Diego: Made his first career start at CB in place of the injured Taylor...recorded seven tackles.
- 12/16 at Dallas: Inactive due to a groin injury, snapping a streak of 28 consecutive regular-season games played.
- 12/23 vs. Cincinnati: Returned to the starting lineup...
 registered the first two interceptions of his career and
 his first career forced fumble...intercepted QB Andy
 Dalton at the Bengals' 38-yard line and returned it six
 yards on their first offensive play of the second half...
 his second interception came after CB Josh Victorian
 deflected a pass at the Pittsburgh 23-yard line...dating
 back to 2000, marked the 12th time a Steelers' player
 recorded two interceptions in a single game, and the
 first since S Troy Polamalu had two vs. Cincinnati on
 12/12/10...added a team-high three pass breakups...
 forced a fumble on WR A.J. Green early in the fourth
 quarter that was recovered by S Ryan Clark.
- 12/30 vs. Cleveland: Registered a career-best two forced fumbles...the first was recovered by LB Lawrence Timmons at the Browns' 24-yard line, and the ensuing drive resulted in a Steelers' touchdown...the second was forced on WR Travis Benjamin, and he returned it 21 yards to the Cleveland 27-yard line... recorded a career-high eight tackles.

CORTEZ ALLEN

[15-0/0-0]: Saw action in 15 games on special teams and in the secondary...missed one regular-season contest due to an ankle injury and the lone postseason contest with a shoulder injury...recorded 10 tackles and added eight special teams tackles.

- 9/11 at Baltimore: Saw action on special teams in his first career game.
- ◆ 9/18 vs. Seattle: Recorded one special teams tackle.
- 10/16 vs. Jacksonville: Registered one special teams tackle.
- 10/23 at Arizona: Recorded first career tackle on defense.
- 10/30 vs. New England: Saw action in the secondary and on special teams...registered a career-high four tackles...was part of a secondary that held the Patriots to 198 yards passing.
- 11/6 vs. Baltimore: Recorded three tackles and one special teams tackle.
- 11/13 at Cincinnati: Totaled one tackle and a careerhigh two special teams tackles.
- 12/4 vs. Cincinnati: Finished with one special teams tackle.
- 12/24 vs. St. Louis: Tied career high with two special teams tackles.
- 1/1 at Cleveland: Left the game in the second quarter with a shoulder injury and did not return.

Started 28-of-39 games for the Bulldogs... COLLEGE recorded 121 tackles (77 solo) with three stops for minus-seven yards and a pair of fumble recoveries...deflected 16 passes and intercepted five others for 130 yards in returns and two touchdowns... also returned a partially blocked punt five yards to set up a scoring drive...became the sixth player in Southern Conference history to generate 100 yards via interceptions in a game...his 112 interception return yards as a junior marked just the sixth time a Bulldogs player amassed over 100 return yards in a season (first since 1977)...was also part of a 2009 squad that averaged 37.33 yards per interception return in 2009 [11 for 341 yards], breaking the old FCS team season record of 34.45 yards per return by the 2001 North Carolina A&T team (20 for 689 yards)...also recorded 13 tackles on special teams...did not allow any receptions in 13 of the 29 games he started...in 2010, became the first NCAA Football Championship defender to intercept the first play from scrimmage and return it for a touchdown in a season opener, accomplishing that feat vs. Chowan University...majored in health and wellness. 2010: Started all 11 games...earned All-Southern Conference second-team honors from the league's coaches...rated the second-best draft eligible cornerback in the NCAA Football Championship Subdivision ranks by The NFL Draft Report...recorded 23 tackles (13 solo)...led the team with six pass deflections and intercepted two passes for 18 yards, including one touchdown...made eight of his stops inside the red zone, including two on goal-line plays. 2009: Started all 11 games...an All-American third-team choice by The NFL Draft Report ... received second-team All-Southern Conference honors from the league's media... ranked second on the team with 57 tackles (36 solo)... became the sixth player in school history to record over 100 return yards with his pass thefts (112), the highest total by a Bulldog since 1977...added two tackles on the Bulldogs' kickoff coverage unit. 2008: Played in all 12 games, starting six at cornerback... finished ninth on the team with 39 tackles (27 solo), as he posted a pair of stops behind the line of scrimmage...recovered a fumble and deflected five passes, as he also fielded a partially blocked punt for a five-yard return. 2007: Saw action on special teams in four games...finished with a pair of tackles. 2006: Redshirted as a freshman...appeared briefly in the Georgia Southern game.

PERSONAL

Attended North Marion High School [Ocala, Fla.] where he was a track standout before joining the football team during his senior campaign...helped the team record a 10-4 record and capture the 2005 regional championship... earned Class AAA All-State, All-City and All-District V honors, in addition to being named the Colts' Most Improved Player...recorded 45 tackles [24 solo] with five pass deflections, one interception and one fumble recovery during the regular season [11 games]... competed in the prestigious North-South All-Star Classic...son of Louis Green and Lois Allen...Full name: Cortez Laquan Allen.

CORTEZ ALLEN

Date	Opponent	GP	GS	T	AT	TOT	Sacks	Yds	Int/Yds	PD	FF	FI
9/8	TENNESSEE	1	1	3	0	3	0.0	0.0	0/0	0	0	
9/16	at Cincinnati						INACTIVE					
9/22	CHICAGO			_		_	INACTIVE			_	_	
9/29	vs. Minnesota	1	1	2	1	3	0.0	0.0	0/0	0	0	
10/13	at N.Y. Jets	1	1	3	1	4	0.0	0.0	0/0	1	0	
10/20	BALTIMORE	1	0	8	1	9	0.0	0.0	0/0	1	0	
10/27	at Oakland	1	0	1	0	1	0.0	0.0	1/3	0	0	
11/3	at New England	1	0	0	0	0	0.0	0.0	0/0	0 2	0	
11/10 11/17	BUFFALO DETROIT	1	1	0	1	1	0.0 0.0	0.0	0/0 0/0	2	0	
11/17	at Cleveland	1	0	4	0	4	0.0	0.0	0/0	0	0	
11/24	at Baltimore	1	0	5	0	5	0.0	0.0	0/0	1	0	
12/8	MIAMI	1	1	3	0	3	0.0	0.0	0/0	2	0	
12/15		1	1	6	2	8	0.0	0.0	0/0	1	0	
12/22	at Green Bay	1	1	5	1	6	0.0	0.0	1/40t	2	0	
12/29	CLEVELAND	1	1	1	0	1	0.0	0.0	0/0	2	0	
	N TOTALS	14	8	44	7	51	0.0	0.0	2/43	14	0	
Allei	n's 2012 GAME-B	Y-GAM	E STATIS	TICS								
Date	Opponent	GP	GS	T	AT	TOT	Sacks	Yds	Int/Yds	PD	FF	F
9/9	at Denver	1	0	2	0	2	0.0	0.0	0/0	0	0	
9/16	N.Y. JETS	1	0	1	0	1	0.0	0.0	0/0	1	0	
9/23	at Oakland	1	0	1	0	1	0.0	0.0	0/0	1	0	
10/7	PHILADELPHIA	1	0	1	0	1	0.0	0.0	0/0	0	0	
10/11	at Tennessee	1	0	3	2	5	0.0	0.0	0/0	1	0	
10/21 10/28	at Cincinnati WASHINGTON	1	0	1	0	1	0.0 0.0	0.0	0/0 0/0	0	0	
11/4	at N.Y. Giants	1	0	0	0	1	0.0	0.0	0/0	1	0	
11/4	KANSAS CITY	1	0	0	0	0	0.0	0.0	0/0	0	0	
11/12	BALTIMORE	1	0	1	0	1	0.0	0.0	0/0	0	0	
11/25	at Cleveland	1	0	3	0	3	0.0	0.0	0/0	0	0	
12/2	at Baltimore	1	0	3	3	6	0.0	0.0	0/0	4	0	
12/9	SAN DIEGO	1	1	7	0	7	0.0	0.0	0/0	0	0	
12/16	at Dallas	-	-	•	U	•	INACTIVE	0.0	0,0	J	U	
12/23	CINCINNATI	1	1	6	1	7	0.0	0.0	2/6	3	1	
	CLEVELAND	1	1	7	1	8	0.0	0.0	0/0	0	2	
	N TOTALS	15	3	37	7	44	0.0	0.0	2/6	11	3	
Alle		V CAM	C CTATIC	TICC								
	n's 2011 GAME-B											4
Date	Opponent	GP	GS	T	AT	TOT	Sacks	Yds	Int/Yds	PD	FF	F
9/11	at Baltimore	1	0	0	0	0	0.0	0.0	0/0	0	0	
9/18	SEATTLE	1	0	0	0	0	0.0	0.0	0/0	0	0	
9/25	at Indianapolis at Houston	1	0		0	0	0.0	0.0	0/0	0	0	
10/2 10/9	TENNESSEE	1	0	0	U	0	0.0	0.0	0/0	0	0	
10/9	JACKSONVILLE	1	0	0	0	0	0.0	0.0	0/0	0	0	
10/23	at Arizona	1	0	1	0	1	0.0	0.0	0/0	0	0	
10/23	NEW ENGLAND	1	0	3	1	4	0.0	0.0	0/0	0	0	
11/6	BALTIMORE	1	0	3	0	3	0.0	0.0	0/0	0	0	
11/13	at Cincinnati	1	0	1	0	1	0.0	0.0	0/0	0	0	
11/27	at Kansas City	1	0	0	0	0	0.0	0.0	0/0	0	0	
	CINCINNATI	1	0	0	0	0	0.0	0.0	0/0	0	0	
12/8		1	0	0	0	0	0.0	0.0	0/0	0	0	
	at San Francisco		0	1	0	1	0.0	0.0	0/0	0	0	
	ST. LOUIS	1	0	0	0	0	0.0	0.0	0/0	0	0	
1/1	at Cleveland	1	0	0	0	0	0.0	0.0	0/0	0	0	
	N TOTALS	15	0	9	1	10	0.0	0.0	0/0	0	0	
POSTS	EASON											
	at Denver						INACTIVE					
1/8												

CORTEZ ALLEN

Alle	n's career t	OTALS										
REGU	LAR SEASON											
Year	Team	GP	GS	T	AT	TOT	Sacks	Yds	Int/Yds	PD	FF	FR
2011	Pittsburgh	15	0	9	1	10	0.0	0.0	0/0	0	0	0
2012	Pittsburgh	15	3	37	7	44	0.0	0.0	2/6	11	3	1
2013	Pittsburgh	14	8	44	7	51	0.0	0.0	2/43	14	0	0
CAREE	R TOTALS	44	11	90	15	105	0.0	0.0	4/49	25	3	1

Career Special Teams Tackles (18): 8 in '11, 8 in '12 and 2 in '13.

Additional Statistics: Has registered one touchdown, 40-yard interception return at Green Bay on 12/22/13.

POSTSEASON

2011 Pittsburgh INACTIVE POSTSEASON TOTALS 0 0 0 0 0.0 0/0 0 0	Year	Team	GP	GS	T	AT	TOT	Sacks	Yds	Int/Yds	PD	FF	FR
POSTSEASON TOTALS 0 0 0 0 0 0.0 0.0 0/0 0 0	2011	Pittsburgh						INACTIVE					
	POSTSE	ASON TOTALS	0	0	0	0	0	0.0	0.0	0/0	0	0	0

REGULAR-SEASON SINGLE-GAME HIGHS:

Total Tackles: 8, vs. Cleveland, 12/30/12; Solo Tackles: 7, twice, last vs. Cleveland, 12/30/12; Interceptions: 2, vs. Cincinnati, 12/23/12; Interception Yards: 40t, at Green Bay, 12/22/13; Passes Defensed: 4, at Baltimore, 12/2/12; Forced Fumbles: 2, vs. Cleveland, 12/30/12; Fumble Recoveries: 1, vs. Cleveland, 12/30/12.



WILL ALLEN 5

HEIGHT: 6-1 WEIGHT: 200 COLLEGE: Ohio State BORN: June 17, 1982 BIRTHPLACE: Dayton, Ohio HOW ACQUIRED: FA-'13 NFL EXPERIENCE: 11th year

(147-35/5-0): Re-signed a one-year contract with the Steelers on March 12, 2014...signed with the Steelers on October 9, 2013...released by the Dallas Cowboys on October 8, 2013...signed with the Cowboys (UFA from Pittsburgh) on March 27, 2013... signed a three-year contract (UFA from Tampa Bay) with the Steelers on March 8, 2010...placed on the Buccaneers' Reserve/Injured List on November 11, 2009, with a thumb injury and missed the remainder of the 2009 season...re-signed a one-year contract with the Buccaneers on March 3, 2009...originally drafted by the Buccaneers in the fourth round (111th overall) of the 2004 NFL Draft.

2013 (17-2) (Pit/Dal): Played in 17 games (five with Dallas and 12 with Pittsburgh)...made two starts in the secondary for the Cowboys...totaled 42 tackles, four pass breakups, two interceptions, one forced fumble and one fumble recovery...registered 40 interception return yards, which are the most in a single-season in his career...added two special teams tackles.

 9/8 vs. N.Y. Giants (with Dallas): Recorded an interception, the fifth of his career and first since 1/1/06 vs. New Orleans, when he played for Tampa Bay.

- 10/27 at Oakland: Recorded one special teams tackle.
- ◆ 11/17 vs. Detroit: Saw increased action in the secondary due to injured S Shamarko Thomas... intercepted QB Matthew Stafford with less than five minutes remaining in the fourth quarter and returned it 27 yards to the Detroit 34-yard line... marked the longest interception return in his career... marked his second interception of the season and sixth of his career...the ensuing drive resulted in a Steelers' touchdown that gave Pittsburgh a 37-27 lead...forced a fumble on RB Reggie Bush that was recovered and returned to the Detroit 32-yard line... the ensuing drive resulted in a field goal to give Pittsburgh a 17-3 lead...marked his second career forced fumble on defense, the other coming on 10/11/12 at Tennessee...led the team with nine tackles.
- 11/24 at Cleveland: Recovered a fumble that was forced by CB William Gay and returned it 49 yards to the Cleveland four-yard line...the Steelers scored on the next play to take a 20-3 lead...added one special teams tackle.

WILL ALLEN

- 11/28 at Baltimore: Led the defensive backs with six tackles.
- 12/8 vs. Miami: Tied for the lead in tackles for defensive backs (5).
- (16-7) [Pit]: Saw action in the secondary and on special teams in all 16 games...made the most starts in a single season (7) since he started all 16 games in 2006 with Tampa Bay...added a career-high five passes defensed and forced his first career fumble at Tennessee (10/11/12)...totaled four special teams tackles.
- 9/23 at Oakland: Left the game in the third quarter with a stinger and did not return.
- ◆ 10/11 at Tennessee: Made his first career start as a Steeler in place of injured S Troy Polamalu...tied for second on the team with eight tackles...marked the most tackles in a regular-season game since he totaled 10 on 9/27/09 vs. the N.Y. Giants...forced his first career fumble on defense.
- 10/21 at Cincinnati: Tied S Ryan Clark (5) for the most tackles in the secondary...left the game in the third quarter with a right ankle injury and did not return.
- 10/28 vs. Washington: Started at safety in place of the injured Polamalu...had a career-high and team-high four pass breakups...added two special teams tackles.
- 11/25 at Cleveland: Started his seventh straight game in place of the injured Polamalu...was part of a secondary that held the opponent to less than 170 net passing yards for the sixth straight game.
- 12/9 vs. San Diego: Recorded one special teams tackle.
- 12/16 at Dallas: Had one special teams tackle.
- 12/23 vs. Cincinnati: Served as the special teams captain...also saw action at CB for the first time in his Steelers' career.
- 12/30 vs. Cleveland: Served as the special teams captain.
- **2011 (16-0/1-0)(Pit):** Saw action in all 16 regular-season contests and the lone postseason contest mainly on special teams...recorded nine special teams tackles (three, 12/24 vs. St. Louis, two, 10/30 vs. New England, and one, 10/2 at Houston, 10/23 at Arizona, 12/8 vs. Cleveland and 1/1 at Cleveland).
- 2010 (14-0/2-0)(Pit): Saw action in 14 games in the regular season...inactive for two games

[11/14 vs. New England and 11/21 vs. Oakland] because of a concussion...recorded 12 special teams tackles [two, 11/8 at Cincinnati, 12/19 vs. N.Y. Jets and 12/23 vs. Carolina, and one, 9/12 vs. Atlanta, 9/19 at Tennessee, 9/26 at Tampa Bay, 10/17 vs. Cleveland, 12/12 vs. Cincinnati and 1/2 at Cleveland]....also recovered his third career fumble on special teams [12/23 vs. Carolina]....saw action on special teams in two postseason contests, recording two tackles [two, AFC Divisional Game 1/5 vs. Baltimore]...inactive for the AFC Championship Game due to a knee injury.

[8-2](T.B.): Played in eight games with two starts before being placed on the Buccaneers' Reserve/Injured List on November 11, 2009 with a thumb injury...totaled two special teams tackles (two, 9/20 at Buffalo).

• 9/27 vs. N.Y. Giants: Made first start of season and led the secondary with a career-high 10 tackles.

(16-0)(T.B.): Appeared in all 16 contests on the season...named a special teams captain... ranked second on the team with a career-high 21 special teams tackles (three, 10/19 vs. Seattle and 11/30 vs. New Orleans, two, 9/28 vs. Green Bay, 10/5 at Denver, 11/2 at Kansas City, 11/23 at Detroit, 12/8 vs. Carolina and 12/28 vs. Oakland, and one, 9/13 at New Orleans, 9/21 at Chicago and 10/12 vs. Carolina)...also forced his second career fumble on special teams (11/16 vs. Minnesota).

 11/23 at Detroit: Recovered his second career fumble on defense late in the fourth quarter.

[15-0/1-0](T.B.): Played in 15 games...inactive 9/23 vs. St. Louis...also appeared in lone post-season contest...totaled 15 special teams tackles in the regular season (three, 12/16 vs. Atlanta, two, 10/14 vs. Tennessee, 11/18 at Atlanta, 12/2 at New Orleans and 12/23 at San Francisco, and one, 9/9 at Seattle, 10/7 at Indianapolis, 10/21 at Detroit and 10/28 vs. Jacksonville]...added his first two career fumble recoveries on special teams (one, 11/26 vs. Washington and 12/30 vs. Carolina)...recorded one special teams tackle in the lone postseason contest (NFC Wild Card Game 1/6 vs. N.Y. Giants).

[16-16] (T.B.): Started all 16 games for the first and only time in his career...totaled a career-high 77 tackles...registered five or more tackles in eight games...added four special teams tackles (one, 9/17 at Atlanta, 9/24 vs. Carolina, 10/8 at New Orleans and 12/17 at Chicago).

WILL ALLEN

 12/17 at Chicago: Totaled a season-high nine tackles.

(13-8/1-0)(T.B.): Played in 13 games with eight starts...inactive for three games due to a knee injury (11/20 at Atlanta, 11/27 vs. Chicago and 12/4 at New Orleans)...totaled 48 tackles, a career-high three interceptions, four passes defensed, and his first career fumble recovery... added 13 special teams tackles in the regular season (four, 9/11 at Minnesota, two, 9/25 at Green Bay, 10/16 vs. Miami, 10/30 at San Francisco, and one, 9/18 vs. Buffalo, 12/11 at Carolina and 1/1 vs. New Orleans)...saw action in the lone postseason contest, recording one special teams tackle (NFC Wild Card Game 1/7 vs. Washington).

- 9/25 at Green Bay: Recorded first career multiinterception game, picking off QB Brett Favre twice in the fourth quarter.
- 10/16 vs. Miami: Scored first career touchdown, returning a third quarter QB Gus Frerotte fumble 33 yards for a touchdown.
- 1/1 vs. New Orleans: Posted his fourth career interception.

2004 [16-0](T.B.): Played in all 16 games...totaled 13 tackles, one interception and two passes defensed on the season...added eight special teams tackles (two, 9/26 at 0akland and 11/7 vs. Kansas City, and one, 10/10 at New Orleans, 10/18 at St. Louis, 12/5 vs. Atlanta and 12/19 vs. New Orleans)... forced his first career fumble on special teams (9/26 at 0akland).

- 9/12 at Washington: Made his NFL debut.
- 12/12 at San Diego: Recorded his first career interception against Chargers' QB Drew Brees.

COLLEGE Played in 50 career games with 14 starts... finished his tenure with 136 career tackles, two sacks, 6.5 TFLs, two fumble recoveries, two forced fumbles, nine pass deflections and five interceptions...

first-team All-American selection by The NFL Draft Report and the Football Writers Association in 2003...earned 2003 All-Big Ten Conference First-Team honors...majored in communications. 2003: Started all 13 games at strong safety as a senior, ranking second on the team with a career-high 83 tackles (42 solo)...totaled two interceptions, six passes defensed, two forced fumbles and one fumble recovery. 2002: Played in all 13 games, starting one game as the nickel back...finished with 32 tackles (22 solo) and one sack...intercepted two passes and deflected two others... also recovered one fumble. 2001: Played in all 12 games, mostly on special teams...recorded 14 tackles (13 solo), one sack, one interception and one pass deflection. 2000: Played in all 12 games on special teams as a freshman...totaled seven solo tackles.

Attended Wayne High School (Huber PERSONAL Heights, Ohio)...earned Associated Press Division I All-Ohio, Super Prep All-Midwest and Rivals. com Top 100 honors...also played baseball and ran track...formulated the Will Allen Foundation in May 2008, which performed charitable work in Tampa and in his hometown of Dayton, Ohio...took part in three-day seminars at both the Harvard Business School and the Kellogg School of Management at Northwestern University as part of the NFL's Business Management and Entrepreneurial Program in February and March 2008... escorted cancer survivors during the SAKS Fifth Avenue "Key to the Cure" Fashion Show to benefit the H. Lee Moffitt Cancer Center & Research Institute in October 2007...in the spring of 2006, developed "Quest for Real Life Success"...Quest is an after school program designed to prepare students for life after high school...in October 2005, teamed up with several teammates, the Home Depot and the United Way of Tampa Bay to landscape the front of Potter Elementary School in Tampa as part of the NFL/United Way Hometown Huddle in an effort to inspire volunteerism throughout the community... has two younger brothers who played college football; Steve, for Army and Chris, for Ball State...son of Keith and Monica Allen...Full name: Will Allen.

Allei	Allen's 2013 GAME-BY-GAME STATISTICS (9/8-10/6 with Dallas, 10/13-Season with Pittsburgh)												
Date	Opponent	GP	GS	T	AT	TOT	Sacks	Yds	Int/Yds	PD	FF	FR	
9/8	N.Y. GIANTS	1	1	2	1	3	0.0	0.0	1/13	2	0	0	
9/15	at Kansas City	1	1	2	2	4	0.0	0.0	0/0	1	0	0	
9/22	ST. LOUIS	1	0	0	0	0	0.0	0.0	0/0	0	0	0	
9/29	at San Diego	1	0	0	0	0	0.0	0.0	0/0	0	0	0	
10/6	DENVER	1	0	1	1	2	0.0	0.0	0/0	0	0	0	
10/13	at N.Y. Jets	1	0	0	0	0	0.0	0.0	0/0	0	0	0	
10/20	BALTIMORE	1	0	0	0	0	0.0	0.0	0/0	0	0	0	
10/27	at Oakland	1	0	0	0	0	0.0	0.0	0/0	0	0	0	

WILL ALLEN

	n's 2013 GAME-B											
Date 11/3	Opponent at New England	GP 1	GS 0	T 0	AT 0	TOT 0	Sacks 0.0	Yds 0.0	Int/Yds 0/0	PD 0	FF 0	F
11/10	-	1	0	0	0	0	0.0	0.0	0/0	0	0	
11/17	DETROIT	1	0	8	1	9	0.0	0.0	1/27	1	1	
11/24	at Cleveland	1	0	3	0	3	0.0	0.0	0/0	0	0	
11/28	at Baltimore	1	0	5	1	6	0.0	0.0	0/0	0	0	
12/8	MIAMI	1	0	4	1	5	0.0	0.0	0/0	0	0	
12/15	CINCINNATI	1	0	3	2	5	0.0	0.0	0/0	0	0	
12/22	at Green Bay	1	0	0	2	2	0.0	0.0	0/0	0	0	
12/29	CLEVELAND	1	0	3	0	3	0.0	0.0	0/0	0	0	
SEASO	N TOTALS	17	2	31	11	42	0.0	0.0	2/40	4	1	
Allei	n's 2012 GAME-B	Y-GAM	E STATIS	TICS								
Date	Opponent	GP	GS	T	AT	TOT	Sacks	Yds	Int/Yds	PD	FF	F
9/9	at Denver	1	0	0	0	0	0.0	0.0	0/0	0	0	
9/16	N.Y. JETS	1	0	0	0	0	0.0	0.0	0/0	0	0	
9/23	at Oakland	1	0	1	0	1	0.0	0.0	0/0	0	0	
10/7	PHILADELPHIA	1	0	0	0	0	0.0	0.0	0/0	0	0	
10/11	at Tennessee	1	1	4	4	8	0.0	0.0	0/0	0	1	
10/21	at Cincinnati	1	1	2	3	5	0.0	0.0	0/0	0	0	
10/28		1	1	2	1	3	0.0	0.0	0/0	4	0	
11/4	at N.Y. Giants	1	1	4	1	5	0.0	0.0	0/0	1	0	
11/12 11/18		1	1	3	0	3	0.0	0.0	0/0	0	0	
11/18	BALTIMORE at Cleveland	1	1	2	0 2	2 4	0.0	0.0	0/0 0/0	0	0	
12/2	at Baltimore	1	0	2	1	3	0.0	0.0	0/0	0	0	
12/9	SAN DIEGO	1	0	0	0	0	0.0	0.0	0/0	0	0	
12/16	at Dallas	1	0	0	0	0	0.0	0.0	0/0	0	0	
12/23	Cincinnati	1	0	0	0	0	0.0	0.0	0/0	0	0	
12/30	Cleveland	1	0	0	0	0	0.0	0.0	0/0	0	0	
SEASO	N TOTALS	16	7	22	12	34	0.0	0.0	0/0	5	1	
Alle	n's 2011 GAME-B	Y-GAM	E STATIS	TICS								
Date	Opponent	GP	GS	T	ΑT	TOT	Sacks	Yds	Int/Yds	PD	FF	
9/11	at Baltimore	1	0	0	0	0	0.0	0.0	0/0	0	0	
9/18	SEATTLE	1	0	0	0	0	0.0	0.0	0/0	0	0	
0 /0=	ak la dian an alia	1	0	^	0	0	0.0		0/0	_		
9/25	at Indianapolis	1	U	0	U	U	0.0	0.0	0/0	0	0	
	at Indianapolis at Houston	1	0	0	0	0	0.0	0.0	0/0	0	0	
10/2												
10/2 10/9	at Houston	1	0 0 0	0 0 0	0	0 0 0	0.0	0.0	0/0	0	0 0 0	
10/2 10/9 10/16 10/23	at Houston TENNESSEE JACKSONVILLE at Arizona	1 1 1	0 0 0	0 0 0	0 0 0	0 0 0 0	0.0 0.0 0.0 0.0	0.0 0/0 0.0 0.0	0/0 0/0 0/0 0/0	0 0 0 0	0 0 0	
10/2 10/9 10/16 10/23 10/30	at Houston TENNESSEE JACKSONVILLE at Arizona NEW ENGLAND	1 1 1 1	0 0 0 0	0 0 0 0	0 0 0 0	0 0 0 0	0.0 0.0 0.0 0.0 0.0	0.0 0/0 0.0 0.0 0.0	0/0 0/0 0/0 0/0 0/0	0 0 0 0	0 0 0 0	
10/2 10/9 10/16 10/23 10/30 11/6	at Houston TENNESSEE JACKSONVILLE at Arizona NEW ENGLAND BALTIMORE	1 1 1 1 1	0 0 0 0 0	0 0 0 0 0	0 0 0 0 0	0 0 0 0 0	0.0 0.0 0.0 0.0 0.0 0.0	0.0 0/0 0.0 0.0 0.0 0.0	0/0 0/0 0/0 0/0 0/0 0/0	0 0 0 0 0	0 0 0 0 0	
10/2 10/9 10/16 10/23 10/30 11/6 11/13	at Houston TENNESSEE JACKSONVILLE at Arizona NEW ENGLAND BALTIMORE at Cincinnati	1 1 1 1 1 1	0 0 0 0 0	0 0 0 0 0	0 0 0 0 0	0 0 0 0 0	0.0 0.0 0.0 0.0 0.0 0.0 0.0	0.0 0/0 0.0 0.0 0.0 0.0	0/0 0/0 0/0 0/0 0/0 0/0 0/0	0 0 0 0 0	0 0 0 0 0	
10/2 10/9 10/16 10/23 10/30 11/6 11/13 11/27	at Houston TENNESSEE JACKSONVILLE at Arizona NEW ENGLAND BALTIMORE at Cincinnati at Kansas City	1 1 1 1 1 1 1	0 0 0 0 0 0	0 0 0 0 0 0	0 0 0 0 0 0	0 0 0 0 0 0	0.0 0.0 0.0 0.0 0.0 0.0 0.0	0.0 0/0 0.0 0.0 0.0 0.0 0.0	0/0 0/0 0/0 0/0 0/0 0/0 0/0 0/0	0 0 0 0 0 0	0 0 0 0 0 0	
10/2 10/9 10/16 10/23 10/30 11/6 11/13 11/27 12/4	at Houston TENNESSEE JACKSONVILLE at Arizona NEW ENGLAND BALTIMORE at Cincinnati at Kansas City CINCINNATI	1 1 1 1 1 1 1 1	0 0 0 0 0 0 0	0 0 0 0 0 0 0	0 0 0 0 0 0 0	0 0 0 0 0 0 0	0.0 0.0 0.0 0.0 0.0 0.0 0.0 0.0	0.0 0/0 0.0 0.0 0.0 0.0 0.0 0.0	0/0 0/0 0/0 0/0 0/0 0/0 0/0 0/0 0/0	0 0 0 0 0 0 0	0 0 0 0 0 0 0	
10/2 10/9 10/16 10/23 10/30 11/6 11/13 11/27 12/4 12/8	at Houston TENNESSEE JACKSONVILLE at Arizona NEW ENGLAND BALTIMORE at Cincinnati at Kansas City CINCINNATI CLEVELAND	1 1 1 1 1 1 1 1 1	0 0 0 0 0 0 0	0 0 0 0 0 0 0 0	0 0 0 0 0 0 0	0 0 0 0 0 0 0 0	0.0 0.0 0.0 0.0 0.0 0.0 0.0 0.0 0.0	0.0 0/0 0.0 0.0 0.0 0.0 0.0 0.0 0.0	0/0 0/0 0/0 0/0 0/0 0/0 0/0 0/0 0/0 0/0	0 0 0 0 0 0 0	0 0 0 0 0 0 0	
10/2 10/9 10/16 10/23 10/30 11/6 11/13 11/27 12/4 12/8 12/19	at Houston TENNESSEE JACKSONVILLE at Arizona NEW ENGLAND BALTIMORE at Cincinnati at Kansas City CINCINNATI LEVELAND at San Francisco	1 1 1 1 1 1 1 1 1 1 1	0 0 0 0 0 0 0	0 0 0 0 0 0 0 0	0 0 0 0 0 0 0	0 0 0 0 0 0 0	0.0 0.0 0.0 0.0 0.0 0.0 0.0 0.0 0.0 0.0	0.0 0/0 0.0 0.0 0.0 0.0 0.0 0.0	0/0 0/0 0/0 0/0 0/0 0/0 0/0 0/0 0/0 0/0	0 0 0 0 0 0 0 0	0 0 0 0 0 0 0	
10/2 10/9 10/16 10/23 10/30 11/6 11/13 11/27 12/4 12/8 12/19 12/24	at Houston TENNESSEE JACKSONVILLE at Arizona NEW ENGLAND BALTIMORE at Cincinnati at Kansas City CINCINNATI CLEVELAND at San Francisco ST. LOUIS	1 1 1 1 1 1 1 1 1 1 1 1	0 0 0 0 0 0 0 0	0 0 0 0 0 0 0 0 0	0 0 0 0 0 0 0 0 0	0 0 0 0 0 0 0 0	0.0 0.0 0.0 0.0 0.0 0.0 0.0 0.0 0.0 0.0	0.0 0/0 0.0 0.0 0.0 0.0 0.0 0.0	0/0 0/0 0/0 0/0 0/0 0/0 0/0 0/0 0/0 0/0	0 0 0 0 0 0 0 0 0	0 0 0 0 0 0 0 0	
10/2 10/9 10/16 10/23 10/30 11/6 11/13 11/27 12/4 12/8 12/19 12/24 1/1	at Houston TENNESSEE JACKSONVILLE at Arizona NEW ENGLAND BALTIMORE at Cincinnati at Kansas City CINCINNATI LEVELAND at San Francisco	1 1 1 1 1 1 1 1 1 1 1	0 0 0 0 0 0 0	0 0 0 0 0 0 0 0	0 0 0 0 0 0 0	0 0 0 0 0 0 0	0.0 0.0 0.0 0.0 0.0 0.0 0.0 0.0 0.0 0.0	0.0 0/0 0.0 0.0 0.0 0.0 0.0 0.0	0/0 0/0 0/0 0/0 0/0 0/0 0/0 0/0 0/0 0/0	0 0 0 0 0 0 0 0	0 0 0 0 0 0 0	
10/2 10/9 10/16 10/23 10/30 11/6 11/13 11/27 12/4 12/8 12/19 12/24 1/1 SEASO	at Houston TENNESSEE JACKSONVILLE at Arizona NEW ENGLAND BALTIMORE at Cincinnati at Kansas City CINCINNATI CLEVELAND at San Francisco ST. LOUIS at Cleveland N TOTALS	1 1 1 1 1 1 1 1 1 1 1 1 1 1 1 1	0 0 0 0 0 0 0 0	0 0 0 0 0 0 0 0 0 0	0 0 0 0 0 0 0 0 0	0 0 0 0 0 0 0 0	0.0 0.0 0.0 0.0 0.0 0.0 0.0 0.0	0.0 0/0 0.0 0.0 0.0 0.0 0.0 0.0	0/0 0/0 0/0 0/0 0/0 0/0 0/0 0/0 0/0 0/0	0 0 0 0 0 0 0 0	0 0 0 0 0 0 0 0	
10/2 10/9 10/16 10/23 10/30 11/6 11/13 11/27 12/4 12/8 12/19 12/24 1/1 SEASOI	at Houston TENNESSEE JACKSONVILLE at Arizona NEW ENGLAND BALTIMORE at Cincinnati at Kansas City CINCINNATI CLEVELAND at San Francisco ST. LOUIS at Cleveland	1 1 1 1 1 1 1 1 1 1 1 1 1 1 1 1	0 0 0 0 0 0 0 0	0 0 0 0 0 0 0 0 0 0	0 0 0 0 0 0 0 0 0	0 0 0 0 0 0 0 0	0.0 0.0 0.0 0.0 0.0 0.0 0.0 0.0	0.0 0/0 0.0 0.0 0.0 0.0 0.0 0.0	0/0 0/0 0/0 0/0 0/0 0/0 0/0 0/0 0/0 0/0	0 0 0 0 0 0 0 0	0 0 0 0 0 0 0 0	
POSTS 1/8	at Houston TENNESSEE JACKSONVILLE at Arizona NEW ENGLAND BALTIMORE at Cincinnati at Kansas City CINCINNATI CLEVELAND at San Francisco ST. LOUIS at Cleveland N TOTALS EASON	1 1 1 1 1 1 1 1 1 1 1 1 1 1 1 1 1 1 1	0 0 0 0 0 0 0 0 0 0 0 0 0 0 0 0 0 0 0 0	0 0 0 0 0 0 0 0 0 0 0	0 0 0 0 0 0 0 0 0	0 0 0 0 0 0 0 0 0 0	0.0 0.0 0.0 0.0 0.0 0.0 0.0 0.0	0.0 0/0 0.0 0.0 0.0 0.0 0.0 0.0	0/0 0/0 0/0 0/0 0/0 0/0 0/0 0/0 0/0 0/0	0 0 0 0 0 0 0 0 0 0	0 0 0 0 0 0 0 0 0 0 0 0 0 0 0 0 0 0 0 0	
10/2 10/9 10/16 10/23 10/30 11/6 11/13 11/127 12/4 12/8 12/19 12/24 1/1 12/8 12/19 12/24 1/1 18EASOI POSTS 1/8	at Houston TENNESSEE JACKSONVILLE at Arizona NEW ENGLAND BALTIMORE at Cincinnati at Kansas City CINCINNATI CLEVELAND at San Francisco ST. LOUIS at Cleveland NTOTALS EASON at Denver	1 1 1 1 1 1 1 1 1 1 1 1 1 1 1 1 1 1 1	0 0 0 0 0 0 0 0 0 0 0	0 0 0 0 0 0 0 0 0 0 0	0 0 0 0 0 0 0 0 0 0 0 0 0 0 0 0 0 0 0 0	0 0 0 0 0 0 0 0 0 0	0.0 0.0 0.0 0.0 0.0 0.0 0.0 0.0	0.0 0/0 0.0 0.0 0.0 0.0 0.0 0.0	0/0 0/0 0/0 0/0 0/0 0/0 0/0 0/0 0/0 0/0	0 0 0 0 0 0 0 0 0 0	0 0 0 0 0 0 0 0 0 0	
110/2 110/9 110/16 110/23 110/30 111/6 111/13 111/27 112/4 112/19 112/24 11/1 SEASOI POSTS Alle	at Houston TENNESSEE JACKSONVILLE at Arizona NEW ENGLAND BALTIMORE at Cincinnati at Kansas City CINCINNATI CLEVELAND at San Francisco ST. LOUIS at Cleveland NTOTALS EASON at Denver ASON TOTALS	1 1 1 1 1 1 1 1 1 1 1 1 1 1 1 1 1 1 1	0 0 0 0 0 0 0 0 0 0 0 0	0 0 0 0 0 0 0 0 0 0 0 0	0 0 0 0 0 0 0 0 0 0 0	0 0 0 0 0 0 0 0 0 0 0	0.0 0.0 0.0 0.0 0.0 0.0 0.0 0.0	0.0 0/0 0.0 0.0 0.0 0.0 0.0 0.0 0.0 0.0	0/0 0/0 0/0 0/0 0/0 0/0 0/0 0/0 0/0 0/0	0 0 0 0 0 0 0 0 0 0 0 0 0 0 0 0 0 0 0 0	0 0 0 0 0 0 0 0 0 0 0	
110/2 110/9 110/16 110/23 110/30 111/6 111/13 11/27 12/4 12/8 12/19 112/24 11/15 11/16 11/17 11/18 11/18 11/18 11/18 11/18 11/19 11/18 11/19 11/	at Houston TENNESSEE JACKSONVILLE at Arizona NEW ENGLAND BALTIMORE at Cincinnati at Kansas City CINCINNATI CLEVELAND at San Francisco ST. LOUIS at Cleveland N TOTALS EASON at Denver EASON TOTALS Opponent	1 1 1 1 1 1 1 1 1 1 1 1 1 1 1 1 1 1 1	0 0 0 0 0 0 0 0 0 0 0 0 0 0 0 0 0 0 0	0 0 0 0 0 0 0 0 0 0 0 0 0 0 0 0 0 0 0	0 0 0 0 0 0 0 0 0 0 0 0 0 0	0 0 0 0 0 0 0 0 0 0 0 0 0 0 0 0 0 0 0	0.0 0.0 0.0 0.0 0.0 0.0 0.0 0.0	0.0 0/0 0.0 0.0 0.0 0.0 0.0 0.0 0.0 0.0	0/0 0/0 0/0 0/0 0/0 0/0 0/0 0/0 0/0 0/0	0 0 0 0 0 0 0 0 0 0 0 0 0	0 0 0 0 0 0 0 0 0 0 0 0 0 0 0 0 0 0 0	
110/2 110/9 110/16 110/23 110/30 111/6 111/13 11/27 12/4 12/8 12/19 112/24 1/1 18EASOI POSTS Allei Date 9/12	at Houston TENNESSEE JACKSONVILLE at Arizona NEW ENGLAND BALTIMORE at Cincinnati at Kansas City CINCINNATI CLEVELAND at San Francisco ST. LOUIS at Cleveland N TOTALS EASON at Denver EASON TOTALS Opponent ATLANTA	1 1 1 1 1 1 1 1 1 1 1 1 1 1 1 1 1 1 1	0 0 0 0 0 0 0 0 0 0 0 0 0 0	0 0 0 0 0 0 0 0 0 0 0 0 0 0 0 0 0 0 0	0 0 0 0 0 0 0 0 0 0 0 0 0 0 0 0 0 0 0	0 0 0 0 0 0 0 0 0 0 0 0 0 0 0 0 0 0 0	0.0 0.0 0.0 0.0 0.0 0.0 0.0 0.0 0.0 0.0	0.0 0/0 0.0 0.0 0.0 0.0 0.0 0.0 0.0 0.0	0/0 0/0 0/0 0/0 0/0 0/0 0/0 0/0 0/0 0/0	0 0 0 0 0 0 0 0 0 0 0 0 0 0 0	0 0 0 0 0 0 0 0 0 0 0 0 0 0	
10/2 10/9 10/16 10/23 10/30 11/6 11/13 11/127 12/4 12/19 12/24 1/1 SEASOI POSTSI	at Houston TENNESSEE JACKSONVILLE at Arizona NEW ENGLAND BALTIMORE at Cincinnati at Kansas City CINCINNATI CLEVELAND at San Francisco ST. LOUIS at Cleveland N TOTALS EASON at Denver EASON TOTALS Opponent	1 1 1 1 1 1 1 1 1 1 1 1 1 1 1 1 1 1 1	0 0 0 0 0 0 0 0 0 0 0 0 0 0 0 0 0 0 0	0 0 0 0 0 0 0 0 0 0 0 0 0 0 0 0 0 0 0	0 0 0 0 0 0 0 0 0 0 0 0 0 0	0 0 0 0 0 0 0 0 0 0 0 0 0 0 0 0 0 0 0	0.0 0.0 0.0 0.0 0.0 0.0 0.0 0.0	0.0 0/0 0.0 0.0 0.0 0.0 0.0 0.0 0.0 0.0	0/0 0/0 0/0 0/0 0/0 0/0 0/0 0/0 0/0 0/0	0 0 0 0 0 0 0 0 0 0 0 0 0	0 0 0 0 0 0 0 0 0 0 0 0 0 0	

WILL ALLEN

Aller	1's 2010 GAME-1	BY-GAM	E STATIS	TICS (Con	itinued)							
)ate	Opponent	GP	GS	T	AT	TOT	Sacks	Yds	Int/Yds	PD	FF	F
0/17	CLEVELAND	1	0	0	0	0	0.0	0.0	0/0	0	0	
0/24	at Miami	1	0	0	0	0	0.0	0.0	0/0	0	0	
0/31	at New Orleans	1	0	0	0	0	0.0	0.0	0/0	0	0	
1/8	at Cincinnati	1	0	0	0	0	0.0	0.0	0/0	0	0	
1/14	NEW ENGLAND						INACTIVE					
1/21	OAKLAND						INACTIVE					
1/28	at Buffalo	1	0	0	0	0	0.0	0.0	0/0	0	0	
2/5	at Baltimore	1	0	0	0	0	0.0	0.0	0/0	0	0	
2/12	CINCINNATI	1	0	0	0	0	0.0	0.0	0/0	0	0	
2/19	N.Y. JETS	1	0	0	0	0	0.0	0.0	0/0	0	0	
2/23	CAROLINA	1	0	0	1	1	0.0	0.0	0/0	0	0	
/2	at Cleveland	1	0	1	1	2	0.0	0.0	0/0	0	0	
	I TOTALS	14	0	4	3	7	0.0	0.0	0/0	0	0	
0STSI /15	BALTIMORE	1	0	0	0	0	0.0	0.0	0/0	0	0	
		1	U	U	U	U		0.0	U/U	U	U	
/23	N.Y. JETS			0		0	INACTIVE	0.0	0.0	•		
/6	vs. Green Bay	1	0	0	0	0	0.0	0.0	0/0	0	0	
OSTSE	ASON TOTALS	2	0	0	0	0	0.0	0.0	0/0	0	0	
Aller	1's 2009 GAME-1	BY-GAM	E STATIS	TICS								
ate	Opponent	GP	GS	T	AT	TOT	Sacks	Yds	Int/Yds	PD	FF	
/13	DALLAS	1	0	0	0	0	0.0	0.0	0/0	0	0	
/20	at Buffalo	1	0	1	3	4	0.0	0.0	0/0	0	0	
/27	N.Y. GIANTS	1	1	9	1	10	0.0	0.0	0/0	0	0	
0/4	at Washington	1	1	1	0	1	0.0	0.0	0/0	1	0	
0/11	at Philadelphia	1	0	2	0	2	0.0	0.0	0/0	0	0	
0/11	CAROLINA	1	0	0	0	0	0.0	0.0	0/0	0	0	
0/25	NEW ENGLAND	1	0	0	0	0	0.0	0.0	0/0	0	0	
						3						
1/8	GREEN BAY at Miami	1	0	3	0		0.0 RVE/INJURE	0.0	0/0	0	0	
1/22	NEW ORLEANS						RVE/INJURE					
1/29	at Atlanta						RVE/INJURE					
.2/6	at Carolina						RVE/INJURE					
2/13	N.Y. JETS						RVE/INJURE					
2/20	at Seattle						RVE/INJURE					
2/27	at New Orleans						RVE/INJURE					
/3	ATLANTA					RESE	RVE/INJURE	D LIST				
EASON	N TOTALS	8	2	16	4	20	0.0	0.0	0/0	1	0	
Aller	's 2008 GAME-1	BY-GAM	E STATIS	TICS								
ate	Opponent	GP	GS	T	AT	TOT	Sacks	Yds	Int/Yds	PD	FF	
/7	at New Orleans	1	0	1	0	1	0.0	0.0	0/0	0	0	
/14	ATLANTA	1	0	0	0	0	0.0	0.0	0/0	0	0	
/21	at Chicago	1	0	1	0	1	0.0	0.0	0/0	0	0	
/28	GREEN BAY	1	0	2	0	2	0.0	0.0	0/0	0	0	
0/5	at Denver	1	0	1	0	1	0.0	0.0	0/0	0	0	
0/3	CAROLINA	1	0	0	1	1	0.0	0.0	0/0	0	0	
0/12	SEATTLE	1	0	1	0	1	0.0	0.0	0/0	0	0	
0/19	N.Y. GIANTS	1	0	0	0	0	0.0	0.0	0/0	0	0	
1/2	at Kansas City	1	0	3	0	3	0.0	0.0	0/0	0	0	
1/16	MINNESOTA	1	0	0	1	1	0.0	0.0	0/0	0	0	
1/23	at Detroit	1	0	1	0	1	0.0	0.0	0/0	0	0	
1/30	NEW ORLEANS	1	0	1	2	3	0.0	0.0	0/0	0	0	
2/8	at Carolina	1	0	0	0	0	0.0	0.0	0/0	0	0	
2/14	at Baltimore	1	0	1	0	1	0.0	0.0	0/0	0	0	
2/21	SAN DIEGO	1	0	0	0	0	0.0	0.0	0/0	0	0	
	OAKLAND	1	0	2	1	3	0.0	0.0	0/0	0	0	
2/28	UARLAND	_										

WILL ALLEN

Date	Opponent	GP	GS	T	ΑT	TOT	Sacks	Yds	Int /Yds	PD	FF	F
9/9	at Seattle	1	0	1	1	2	0.0	0.0	0/0	0	0	
9/16	NEW ORLEANS	1	0	1	0	1	0.0	0.0	0/0	0	0	
9/23	ST. LOUIS		_				INACTIVE			_		
9/30	at Carolina	1	0	1	0	1	0.0	0.0	0/0	0	0	
10/7	at Indianapolis	1	0	0	0	0	0.0	0.0	0/0	0	0	
10/14 10/21	TENNESSEE at Detroit	1	0	1	0	1	0.0 0.0	0.0	0/0 0/0	0	0	
10/28	JACKSONVILLE	1	0	0	0	0	0.0	0.0	0/0	0	0	
11/4	CLEVELAND	1	0	0	0	0	0.0	0.0	0/0	0	0	
11/18	at Atlanta	1	0	3	0	3	0.0	0.0	0/0	0	0	
11/26	WASHINGTON	1	0	0	0	0	0.0	0.0	0/0	0	0	
12/2	at New Orleans	1	0	2	0	2	0.0	0.0	0/0	0	0	
12/9	at Houston	1	0	0	0	0	0.0	0.0	0/0	0	0	
12/16	ATLANTA	1	0	3	0	3	0.0	0.0	0/0	0	0	
12/23	at San Francisco	1	0	2	0	2	0.0	0.0	0/0	0	0	
	CAROLINA	1	0	4	1	5	0.0	0.0	0/0	0	0	
SEASOI	N TOTALS	15	0	18	2	20	0.0	0.0	0/0	0	0	
	EASON											
1/6	N.Y. GIANTS	1	0	0	2	2	0.0	0.0	0/0	0	0	
POSTSE	ASON TOTALS	1	0	0	2	2	0.0	0.0	0/0	0	0	
Allei	n's 2006 GAME-B	Y-GAM	E STATIS	TICS								
Date	Opponent	GP	GS	T	ΑT	TOT	Sacks	Yds	Int/Yds	PD	FF	
9/20	BALTIMORE	1	1	4	2	6	0.0	0.0	0/0	0	0	
9/17	at Atlanta	1	1	6	1	7	0.0	0.0	0/0	0	0	
9/24	CAROLINA	1	1	3	4	7	0.0	0.0	0/0	1	0	
10/8	at New Orleans	1	1	2	0	2	0.0	0.0	0/0	0	0	
10/15	CINCINNATI	1	1	2	2	4	0.0	0.0	0/0	0	0	
10/22	PHILADELPHIA	1	1	5	3	8	0.0	0.0	0/0	0	0	
10/29	at N.Y. Giants	1	1	3	2	5	0.0	0.0	0/0	0	0	
11/5	NEW ORLEANS	1	1	1	1	2	0.0	0.0	0/0	0	0	
11/13	at Carolina	1	1	4	0	4	0.0	0.0	0/0	0	0	
11/19	WASHINGTON	1	1	2	1	3	0.0	0.0	0/0	0	0	
11/23	at Dallas	1	1	7	1	8 2	0.0	0.0	0/0	0	0	
12/3 12/10	at Pittsburgh ATLANTA	1	1	1 2	1 0	2	0.0 0.0	0.0	0/0 0/0	0	0	
12/17	at Chicago	1	1	7	2	9	0.0	0.0	0/0	0	0	
12/24	at Cleveland	1	1	2	0	2	0.0	0.0	0/0	0	0	
12/31	SEATTLE	1	1	5	1	6	0.0	0.0	0/0	0	0	
	N TOTALS	16	16	56	21	77	0.0	0.0	0/0	1	0	
A11-	-1- 2005 OAME D	V OAM	C CTATIC	TIOC								
	n's 2005 GAME-B											
Date 9/11	Opponent at Minnesota	GP 1	GS 0	T 3	AT 0	TOT	Sacks 0.0	Yds 0.0	Int/Yds 0/0	PD 0	FF 0	
9/11	BUFFALO	1	1	2	0	2	0.0	0.0	0/0	0	0	
9/25	at Green Bay	1	0	2	2	4	0.0	0.0	2/26	2	0	
10/2	DETROIT	1	1	6	1	7	0.0	0.0	0/0	0	0	
10/9	at N.Y. Jets	1	1	3	2	5	0.0	0.0	0/0	0	0	
10/16	MIAMI	1	1	2	2	4	0.0	0.0	0/0	0	0	
10/30	at San Francisco	1	1	6	1	7	0.0	0.0	0/0	0	0	
11/6	CAROLINA	1	1	1	0	1	0.0	0.0	0/0	0	0	
11/13	WASHINGTON	1	1	1	2	3	0.0	0.0	0/0	0	0	
11/20	at Atlanta						INACTIVE					
11/27	CHICAGO						INACTIVE					
12/4	at New Orleans						INACTIVE					
12/11	at Carolina	1	0	1	1	2	0.0	0.0	0/0	1	0	
	at New England	1	0	0	1	1	0.0	0.0	0/0	0	0	
12/17												
12/17 12/24 1/1	ATLANTA NEW ORLEANS	1	0	1 6	0	1 8	0.0 0.0	0.0	0/0 1/0	0	0	

WILL ALLEN

Alle	n's 2005 GAME-	BY-GAM	E STATIS	TICS (Con	ntinued)							
POSTS	SEASON											
Date	Opponent	GP	GS	T	AT	TOT	Sacks	Yds	Int/Yds	PD	FF	FR
1/7	WASHINGTON	1	0	0	0	0	0.0	0.0	0/0	0	0	0
POSTS	EASON TOTALS	1	0	0	0	0	0.0	0.0	0/0	0	0	0

Allei	1's 2004 GAME-	BY-GAM	E STATIST	TICS								
Date	Opponent	GP	GS	T	AT	TOT	Sacks	Yds	Int/Yds	PD	FF	FR
9/12	at Washington	1	0	0	0	0	0.0	0.0	0/0	0	0	0
9/19	SEATTLE	1	0	0	0	0	0.0	0.0	0/0	0	0	0
9/26	at Oakland	1	0	1	0	1	0.0	0.0	0/0	0	0	0
10/3	Denver	1	0	0	0	0	0.0	0.0	0/0	0	0	0
10/10	at New Orleans	1	0	1	0	1	0.0	0.0	0/0	0	0	0
10/18	at St. Louis	1	0	1	0	1	0.0	0.0	0/0	0	0	0
10/24	CHICAGO	1	0	0	0	0	0.0	0.0	0/0	0	0	0
11/7	KANSAS CITY	1	0	4	0	4	0.0	0.0	0/0	0	0	0
11/14	at Atlanta	1	0	0	0	0	0.0	0.0	0/0	0	0	0
11/21	SAN FRANCISCO	1	0	0	0	0	0.0	0.0	0/0	0	0	0
11/28	at Carolina	1	0	0	0	0	0.0	0.0	0/0	0	0	0
12/5	ATLANTA	1	0	1	0	1	0.0	0.0	0/0	1	0	0
12/12	at San Diego	1	0	1	1	2	0.0	0.0	1/0	1	0	0
12/19	NEW ORLEANS	1	0	0	0	0	0.0	0.0	0/0	0	0	0
12/26	CAROLINA	1	0	1	1	2	0.0	0.0	0/0	0	0	0
1/2	at Arizona	1	0	1	0	1	0.0	0.0	0/0	0	0	0
SEASOI	N TOTALS	16	0	11	2	13	0.0	0.0	1/0	2	0	0

Allen's CAREER TOTALS **REGULAR SEASON** Year Team GP GS Т ΑT TOT Sacks Yds Int/Yds PD FF FR 2004 Tampa Bay 16 0 11 2 13 0.0 0.0 1/0 2 0 2005 Tampa Bay 13 8 34 14 48 0.0 0.0 3/26 4 1 2006 Tampa Bay 16 16 56 21 77 0.0 0.0 0/0 1 0 0 2007 Tampa Bay 15 0 18 2 20 0.0 0.0 0/0 0 0 0 5 0 0 2008 Tampa Bay 16 0 14 19 0.0 0.0 0/0 1 2009 8 2 16 4 20 0.0 0.0 n/n n n Tampa Bay 1 14 3 0 2010 Pittsburgh 0 4 7 0.0 0.0 0/0 0 0 0 0 0 O 0 2011 Pittsburgh 16 0 0.0 0.0 0/0 0 2012 Pittsburgh 16 7 22 12 34 0.0 0.0 0/0 5 1 0 2013 Dallas/Pittsburgh 17 2 31 42 0.0 0.0 2/40 4 11 1 1 **NFL Totals** 147 35 206 74 280 0.0 0.0 6/66 17 2 3

74 Career Special Teams Tackles (90): 8 in '04, 13 in '05, 4 in '06, 15 in '07, 21 in '08, 2 in '09, 12 in '10, 9 in '11, 4 in '12 and 2 in '13.

0.0

1/27

Career Special Teams Forced Fumbles (2): 1 in '04 and 1 in '08.

Career Special Teams Fumble Recoveries (3): 2 in '07 and 1 in '10.

POSTSEASON

Steelers Totals

Year	Team	GP	GS	T	AT	TOT	Sacks	Yds	Int/Yds	PD	FF	FR
2005	Tampa Bay	1	0	0	0	0	0.0	0.0	0/0	0	0	0
2007	Tampa Bay	1	0	0	2	2	0.0	0.0	0/0	0	0	0
2010	Pittsburgh	2	0	0	0	0	0.0	0.0	0/0	0	0	0
2011	Pittsburgh	1	0	0	0	0	0.0	0.0	0/0	0	0	0
NFL To	tals	5	0	0	2	2	0.0	0.0	0/0	0	0	0
Steele	rs Totals	3	0	0	0	0	0.0	0.0	0/0	0	0	0

Career Postseason Special Teams Tackles (3): 1 in '06 and 2 in '10.

REGULAR-SEASON SINGLE-GAME HIGHS:

Total Tackles: 10, vs. New York Giants, 9/27/09; Solo Tackles: 9, vs. New York Giants, 9/27/09; Interceptions: 2, at Green Bay, 9/25/05; Interception Yards: 27, vs. Detroit, 10/17/13; Passes Defensed: 4, vs. Washington, 10/28/12; Forced Fumbles: 1, twice, last vs. Detroit, 10/17/13; Fumble Recoveries: 1, three times, last at Cleveland, 11/24/13; Special Teams Tackles: 4, at Minnesota, 9/11/05.

STEELERS HISTORY



BRIAN ARNFELT DE

HEIGHT: 6-4 WEIGHT: 298 COLLEGE: Northwestern BORN: Oct. 11, 1989

BIRTHPLACE: Lake Elmo, Minn. HOW ACQUIRED: FA-'13 NFL EXPERIENCE: 1st year

[0-0/0-0]: Signed to the Steelers' active roster from the practice squad December 14, 2013... signed to the Steelers' practice squad on September 1, 2013...released by the Steelers on August 31, 2013... originally signed with the Steelers as an undrafted rookie free agent on April 27, 2013.

Appeared in 37 career games at North-COLLEGE western...finished his career with 47 tackles (seven for loss), three sacks and five QB hurries... also registered a pair of forced fumbles and a pair of passes defensed...three-time Academic All-Big Ten Selection...communication studies major with a minor in business institutions and legal studies. 2012: Served as a team captain for the Wildcats in his first full season as a starter...recipient of Northwestern's Brian Paynter "Ultimate Wildcat" Award, presented to a player who confronts adversity with courage and dedication...had a career-high two tackles for loss, his first career sack and a forced fumble at Vanderbilt...earned team defensive player of the week honors for his performance against Boston College, registering four tackles (one TFL) and forcing a fumble for the second consecutive game...named to the Capital One Academic All-District V team and was a second-team Capital One Academic All-American...Academic All-Big Ten selection for the third straight season. 2011: Missed a portion of the season due to injury...saw time in five games, registering seven tackles, one for loss... played his best game of the season in the Meineke Car Care Bowl of Texas, tying a career high with five tackles and a QB hurry against Texas A&M...Academic All-Big Ten Selection. 2010: Appeared in all 13 games and made one start...recorded 10 of his 14 tackles in the season's final three games...set a career high with five tackles vs. Illinois...Academic All-Big Ten honoree. 2009: Played in six games as a reserve defensive end and made one tackle. 2008: Did not see action in any games.

Graduate of Stillwater High School (Oak **PERSONAL** Park Heights, Minn.]...second-team allstate selection in 2007 and an honorable mention all-state selection in 2006...totaled 118 tackles, 12 sacks, three fumble recoveries, one forced fumble and one blocked punt in his junior and senior seasons... two-year letterman in football at defensive end and tight end...also a four-year letterman in track and field... served as a team captain in both sports...son of Rick and Cathy Arnfelt...Full name: Brian Dale Arnfelt.



KELVIN BEACHUM T/G

HEIGHT: 6-3 WEIGHT: 303 COLLEGE: SMU BORN: June 8, 1989 BIRTHPLACE: Mexia, Texas HOW ACQUIRED: D7d-'12 (#248) NFL EXPERIENCE: 3rd year

(22-17/0-0): Drafted by the Steelers as their final selection of four seventh-round picks (248th overall) of the 2012 NFL Draft.

(15-12): Played in 15 games, making 12 starts 2013 [11 at LT and one at TE]...inactive due to a knee injury 12/8 vs. Miami.

- ◆ 9/8 vs. Tennessee: Saw action at C in place of injured C Maurkice Pounceu.
- ◆ 10/13 at N.Y. Jets: Made his first career start at LT and was part of an offensive line that helped control the football for 35:49.
- ◆ 11/3 at New England: Was part of an offensive line that helped block for the Steelers' offense to total a season-high 479 net yards.

KELVIN BEACHUM

- 11/17 vs. Detroit: Was part of an offensive line that helped produce four scoring drives of 60+ yards.
- 11/24 at Cleveland: Member of an offensive line that did not allow a sack.
- 11/28 at Baltimore: Was part of an offensive line that produced touchdown drives on three of the final four possessions.
- 12/22 at Green Bay: Was part of an offensive line that helped block for a Steelers' rushing attack to gain a season-high 151 yards.
- 12/29 vs. Cleveland: Was part of an offensive line that allowed one sack or less for the third straight game.

(7-5): Appeared in seven games, and started the final five contests at RT as a rookie.

- 9/9 at Denver 9/16 vs. N.Y. Jets: Inactive.
- 9/23 at Oakland: Saw action on special teams and on the offensive line for the first time in his career, filling in at RT for injured RT Marcus Gilbert and Mike Adams.
- 10/7 vs. Philadelphia 10/11 at Tennessee: Inactive.
- 10/21 at Cincinnati 11/18 vs. Baltimore: Dressed but did not play.
- 11/25 at Cleveland: Saw increased action at RT filling in for injured RT Mike Adams.
- 12/2 at Baltimore: Made his first career start at RT for the injured Adams.
- 12/16 at Dallas: Started at RT and helped block for QB Ben Roethlisberger to throw for 339 yards and two touchdowns.
- 12/30 vs. Cleveland: Started his fifth straight game at RT...left the game in the third quarter with a concussion and did not return.


Started all 52 games in four seasons... named first team Conference USA after his junior season...as a senior he was named to Conference USA All-Academic Team and selected to the Lombardi Award and Outland Award watch lists...earned a spot on Dave Campbell's Texas Football's All-Texas Team as a sophomore...served as a student representative to the SMU Board of Trustees...was on SMU President R. Gerald Turner's Commission on Substance Abuse,

the Student Affairs Leadership Council, the SMU Athletic Council and the Apple Committee (a drug awareness group for student-athletes)...presented the Commencement address to fellow 2012 graduates of Annette Caldwell Simmons School of Education and Human Development...earned undergraduate degree in economics and master's of liberal studies. 2011: Started all 12 games at left tackle and 52 straight overall...blocked for the running back who led the league in rushing and an offense that ranked third in the league in passing offense...selected to the Lombardi Award and Outland Award watch lists...team scored 336 points and racked up 5,052 yards of total offense...SMU's Student-Athlete Advisory Committee (SAAC) President...named to the C-USA All-Academic Team. 2010: Started all 14 games at left tackle...named first-team Conference USA...blocked for an offense that totaled a school-record 3,861 passing yards and added 1,943 yards on the ground. 2009: Started all 13 games at left tackle...blocked for an SMU offense that passed for a school-record 3,666 yards, scored a school-record 380 points and rolled up a school-record 5,093 yards of total offense...named second-team All-C-USA by the league's coaches...one of 12 studentathletes to receive the fall C-USA Spirit of Service Award...named to Dave Campbell's Texas Football's All-Texas Team. 2008: Started all 12 games at left tackle...blocked for an offense that threw for a schoolrecord-tuing 29 touchdowns and ranked 17th in the nation in passing offense...named to the College Football Top Ten & Pegasus News All-DFW College Football Team. 2007: Redshirted.

PERSONAL

Attended Mexia High School (Mexia, Texas)...named first-team All-District 19-3A as a senior and second-team All-District as a junior...also a Super Cen-Tex player and All-Academic pick...allowed only one sack in 2006...rated a second-team preseason All-State prospect by TexasHSfootball. com...a two-star Rivals.com and Scout.com prospect... averaged a double-double in basketball and once scored 34 in a single game...son of Kelvin, Sr. and Culetta Beachum...Full Name: Kelvin Lee Beachum, Jr.

Bea	chum's CAREER TOTALS		
Year	Team	GP	GS
2012	Pittsburgh	7	5
2013	Pittsburgh	15	12
CAREE	R TOTALS	22	17



LE'VEON BELL RB

HEIGHT: 6-1 WEIGHT: 244 COLLEGE: Michigan State BORN: Feb. 18, 1992

BIRTHPLACE: Reynoldsburg, Ohio HOW ACQUIRED: D2-'13 (#48) NFL EXPERIENCE: 2nd Year

[13-13/0-0]: Drafted by the Steelers in the second round (48th overall) of the 2013 NFL Draft.

(13-13): Started the final 13 games at running 2012 back after being inactive for the first three games due to a right foot injury suffered in the second game of the preseason...with 1.259 uards from scrimmage, passed Franco Harris (1,235 in 1972) for the most yards from scrimmage by a Steelers' rookie... became the third Steelers' rookie to rush for at least 800 yards (860) during the regular season (Harris-1,055 / Bam Morris-836 in 1994)...is the second Steelers' rookie to record at least 90 yards from scrimmage in eight games since 1960 (Harris-8)...finished with eight rushing touchdowns on the season, which tied for second among Steelers' rookies in rushing touchdowns during the regular season (Jerry Shipkey-8 in 1948 / Harris-10)...nominated for Pepsi Next Rookie of the Week five times (Weeks 4, 13, 15, 16, 17), including winning in Week 16.

- 9/29 vs. Minnesota: Made his NFL debut and became the first Steelers' rookie to rush for two touchdowns in a game since Bam Morris (12/4/94 at Cincinnati).
- ◆ 10/20 vs. Baltimore: Recorded 93 rushing yards, the second most he registered all season.
- ◆ 11/3 at New England: Recorded a career-high 65 receiving yards.
- ◆ 11/17 vs. Detroit: Registered a career-long 43-yard reception in the second quarter...marked his second reception of the season of 30+ yards (34, 11/10 vs. Buffalo).
- 11/24 at Cleveland: Totaled 98 scrimmage yards.
- 11/28 at Baltimore: Recorded 73 rushing yards on 16 carries with one touchdown...added a career-high seven receptions for 63 yards...registered a careerlong 43-yard run to the Baltimore eight-yard line in the third quarter...marked the longest run against Baltimore of the season.
- 12/15 vs. Cincinnati: Recorded 107 yards from scrimmage...registered a one-yard touchdown run to give Pittsburgh a 7-0 lead in the first quarter... converted a fourth-and-four with a 16-yard reception

in the first quarter...became the third rookie in team history to reach 1,000 scrimmage yards.

- 12/22 at Green Bay: Named Pepsi Next NFL Rookie of the Week...totaled 124 rushing yards on a career-high 26 carries with one touchdown...became the Steelers first 100-yard rusher in 23 regular-season games... became the first Steelers rookie to rush for 100 yards since Willie Parker in 2004...totaled 52 rushing yards in the first quarter to become the fourth Steelers' player to record at least 50 rushing yards in the first quarter of a regular-season game since 2000.
- 12/29 vs. Cleveland: Registered 90 rushing yards, the third most he recorded this season...totaled 96 yards from scrimmage...marked third straight game with 90+ yards from scrimmage, becoming the second Steelers' rookie to record at least 90 yards from scrimmage in three straight games since 1960 (Harris-7)...became the first Steelers' running back to record at least one rushing touchdown in three straight games since Rashard Mendenhall (12/19/10 - 1/2/11)...on the Steelers' second scoring drive, recorded 47 total yards on nine touches, including a five-yard touchdown run to give Pittsburgh a 14-0 lead.

Appeared in 40 games, starting the final COLLEGE 19 contests...carried 671 times for 3,346 yards with 33 touchdowns...had 78 receptions for 531 yards with one touchdown...added 219 yards on 11 kickoff returns, 18 yards on three punt returns and completed his only pass attempt for 29 yards...had 4,114 all-purpose yards, the ninth-best total in school history... his rushing attempts ranked sixth in school history...his 3,346 rushing yards ranked seventh in school annals... his 33 rushing touchdowns were sixth on the team's alltime record chart...his 34 total touchdowns were tied for fifth in school annals...in 19 starts, rushed 477 times for 2,309 yards with 19 touchdowns...the team was 18-3 (.857) when he scored at least one rushing touchdown... majored in sociology. 2012: Named to the All-America Super Sleeper Team by The NFL Draft Report, a squad consisting of the most underrated players in college football at each position...added All-America honorable mention from Sports Illustrated and received fourth-team accolades from Phil Steele...the consensus All-Big Ten

LE'VEON BELL

Conference first-team choice and Doak Walker Award semifinalist was the recipient of the College Football Performance Awards Elite Running Back Trophy; winners of the award are selected exclusively based upon objective scientific rankings of the extent to which individual players increase the overall effectiveness of their teams... voted Most Valuable Player (Governor's Award) by his teammates...won the Big Ten rushing title, averaging 137.92 yards per game, the third-best mark in the NCAA FBS...became the first Spartan to win the Big Ten overall rushing title since Tico Duckett in 1990...totaled 1,793 rushing yards, the second-most in a season in team history and the fifth-most in the nation in 2012...ranked first in the FBS in carries (382) the third-most in program history and fourth-most in the Big Ten record book...had 12 rushing touchdowns...totaled 32 receptions for 167 yards with one touchdown...finished second in the conference and 14th in the nation with 155.69 all-purpose yards per game...his 2,024 all-purpose yards rank fourth on the school season-record chart...became the 13th player in school history to rush for more than 1,000 yards in a season...gained 922 of his 1,793 rushing yards after contact, which ranked first among all NCAA FBS running backs...recorded eight 100-yard rushing games, the second-most by a Spartan in one season...one of just four players in the FBS in 2012 to record three 200-yard rushing games...became just the second Spartan to record three 200-yard rushing games in a season...named Big Ten Offensive Player of the Week three times...produced the top single-game total in the NCAA FBS of the season for carries with 44, and eighth-most rushing yards with 266. 2011: Named All-Big Ten Conference honorable mention by the league's coaches and media...College Football News selected him to their Sophomore All-America team (honorable mention) and was the recipient of his team's Most Outstanding Underclass Back Award for offense... led the Spartans and ranked eighth in the Big Ten in rushing with 948 yards on 182 carries...started the Spartans' final six games at tailback...led the team and ranked fifth in the Big Ten in rushing touchdowns with 13, and finished 11th on the school's season-record chart...had a teambest 10, 20-yard rushing attempts...ranked second on the squad with 1,246 all-purpose yards...finished third on the team with 35 receptions for 267 yards...after entering the starting lineup, carried 95 times for 516 yards with seven touchdowns. 2010: Earned Big Ten Conference All-Freshman honors from ESPN.com and Rivals.com and was a midseason addition to the Doak Walker Award Watch List...appeared in all 13 games as a true freshman...ranked second on the team in carries (107), rushing yards (605) and rushing touchdowns (8)...averaged 5.65 yards per carry...28 of his attempts resulted in either a first down or a score, including three 20-yard attempts...added 11 receptions for 97 yards, and six kickoff returns for 142 yards...compiled 844 all-purpose yards.

PERSONAL

Attended Madison High School (Groveport, Ohio), where he lettered three times in football, and also excelled in basketball and track and field...his senior campaign was his finest as he accounted for 1,250 all purpose parts and 25 touchdowns, the

field...his senior campaign was his finest as he accounted for 1,750 all-purpose yards and 25 touchdowns...the Super Prep and Prep Star All-Midwest pick and first-team All-OCC pick carried 200 times for 1,333 yards with 21 touchdowns...amassed 1,100 rushing yards with 13 touchdowns to again earn All-OCC recognition as a junior... first earned postseason honors as a sophomore as the All-Ohio Capital Conference second-team choice scored nine touchdowns with 789 rushing yards...son of Lisa A. Bell...Full name: Le'Veon Andrew Bell.

Bell's 2013 GAME-BY-GAME STATISTICS														
		RUSHING								RECEIVING				
Year	Team	GP	GS	Att	Yds	Avg	Lg	TD	No	Yds	Avg	Lg	TD	
9/8	TENNESSEE	INACTIVE												
9/16	at Cincinnati						IN	ACTIVE						
9/22	CHICAGO						IN	ACTIVE						
9/29	vs. Minnesota	1	1	16	57	3.6	11	2	4	27	6.8	19	0	
10/13	at N.Y. Jets	1	1	16	34	2.1	7	0	3	22	7.3	12	0	
10/20	BALTIMORE	1	1	19	93	4.9	11	0	1	6	6.0	6	0	
10/27	at Oakland	1	1	13	24	1.8	8	1	5	27	5.4	11	0	
11/3	at New England	1	1	16	74	4.6	25	0	4	65	16.3	29	0	
11/10	BUFFALO	1	1	22	57	2.6	9	1	3	39	13.0	34	0	
11/17	DETROIT	1	1	18	36	2.0	13	0	4	52	13.0	43	0	
11/24	at Cleveland	1	1	23	80	3.5	13	0	2	18	9.0	11	0	
11/28	at Baltimore	1	1	16	73	4.6	43	1	7	63	9.0	29	0	
12/8	MIAMI	1	1	15	61	4.1	9	0	5	19	3.8	10	0	
12/15	CINCINNATI	1	1	24	57	2.4	8	1	5	50	10.0	17	0	
12/22	at Green Bay	1	1	26	124	4.8	25	1	1	5	5.0	5	0	
12/29	CLEVELAND	1	1	20	90	4.5	15	1	1	6	6.0	6	0	
SEASON TOTALS		13	13	224	860	3.5	43	8	45	399	8.9	43	0	



ANTWON BLAKE CB

HEIGHT: 5-9 WEIGHT: 198 COLLEGE: UTEP BORN: Aug. 9, 1990 BIRTHPLACE: Jacksonville, Fla. HOW ACQUIRED: W-'13 (from Jacksonville) NFLEXPERIENCE: 3rd year

Was a four-year letterman and two year

[30-0/0-0]: Claimed by the Steelers off waivers (from Jacksonville) on September 2, 2013... released by the Jaguars on September 1, 2013... originally signed as an undrafted rookie free agent on May 4, 2012.

2013 (14-0)(Pit): Saw action on special teams in 14 games...inactive for two games 9/8 vs. Tennessee and 9/29 vs. Minnesota (London)...registered 11 special teams tackles (three, 11/3 at New England, two, 10/27 at Oakland, 11/17 vs. Detroit and 11/28 at Baltimore, and one, 11/10 vs. Buffalo and 12/15 vs. Cincinnati).

[16-0](Jax): Was one of four rookies on the team to play in all 16 games...saw action mainly on special teams, where he led the team with 13 tackles, including five in his first three games (two, 9/9 at Minnesota, 9/16 vs. Houston and 12/23 vs. New England, one, 9/23 at Indianapolis, 10/21 at Oakland, 10/28 at Green Bay, 11/8 vs. Indianapolis, 11/18 at Houston, 11/25 vs. Tennessee and 12/2 at Buffalo)... recorded his first career special teams fumble recovery on a muffed punt at Buffalo on 12/2.

starter at cornerback...saw action in 42 career games with 25 starts...recorded 137 tackles and 22 pass breakups...majored in multidisciplinary studies. 2011: Started all 12 games...recorded 46 tackles, seven pass breakups and two blocked kicks. 2010: Started all 12 games...finished with a career-high 60 tackles, two forced fumbles, two TFLs and a teamhigh 11 pass breakups. 2009: Played in eight games, missing four due to an ankle injury...also started one contest...recorded 20 tackles, one sack and one pass

breakup. 2008: Saw action in 10 games...recorded 11

tackles and three pass breakups.

PERSONAL

Attended Thurgood Marshall High School [Missouri City, Texas]...was a two-year starter...finished with 53 tackles, four interceptions and two fumble recoveries as a senior...was a three-year letterman in track and field...competed in the 100, 200 and 400-meter races and was a member of the 4x100 relay team...son of Stephanie Blake...Full name: Antwon Valentino Blake.

Year	Team	GP	GS	T	AT	TOT	Sacks	Yds	Int/Yds	PD	FF	FR
9/8	TENNESSEE						INACTIVE					
9/16	at Cincinnati	1	0	0	0	0	0.0	0.0	0/0	0	0	C
9/22	CHICAGO	1	0	0	0	0	0.0	0.0	0/0	0	0	C
9/29	vs. Minnesota						INACTIVE					
10/13	at N.Y. Jets	1	0	0	0	0	0.0	0.0	0/0	0	0	C
10/20	BALTIMORE	1	0	0	0	0	0.0	0.0	0/0	0	0	(
10/27	at Oakland	1	0	0	0	0	0.0	0.0	0/0	0	0	(
11/3	at New England	1	0	0	0	0	0.0	0.0	0/0	0	0	(
11/10	BUFFAL0	1	0	0	0	0	0.0	0.0	0/0	0	0	C
11/17	DETROIT	1	0	0	0	0	0.0	0.0	0/0	0	0	C
11/24	at Cleveland	1	0	0	0	0	0.0	0.0	0/0	0	0	C
11/28	at Baltimore	1	0	0	0	0	0.0	0.0	0/0	0	0	C
12/8	MIAMI	1	0	0	0	0	0.0	0.0	0/0	0	0	(
12/15	CINCINNATI	1	0	0	0	0	0.0	0.0	0/0	0	0	C
12/22	at Green Bay	1	0	0	0	0	0.0	0.0	0/0	0	0	C
12/29	CLEVELAND	1	0	0	0	0	0.0	0.0	0/0	0	0	C
SEASOI	N TOTALS	14	0	0	0	0	0.0	0.0	0/0	0	0	0

Blai	ke's 2012 GAME	E-BY-GAN	ME STATIS	TICS								
Year	Team	GP	GS	T	AT	TOT	Sacks	Yds	Int/Yds	PD	FF	FR
9/9	at Minnesota	1	0	0	0	0	0.0	0.0	0/0	0	0	0
9/16	HOUSTON	1	0	0	0	0	0.0	0.0	0/0	0	0	0

ANTWON BLAKE

Blak	(e's 2012 GAME-	BY-GAI	ME STATIS	TICS (Co	ntinued)							
Year	Team	GP	GS	T	AT	TOT	Sacks	Yds	Int/Yds	PD	FF	FR
9/23	at Indianapolis	1	0	0	0	0	0.0	0.0	0/0	0	0	0
9/30	CINCINNATI	1	0	0	0	0	0.0	0.0	0/0	0	0	0
10/7	CHICAGO	1	0	0	0	0	0.0	0.0	0/0	0	0	0
10/21	at Oakland	1	0	0	0	0	0.0	0.0	0/0	0	0	0
10/28	at Green Bay	1	0	0	0	0	0.0	0.0	0/0	0	0	0
11/4	DETROIT	1	0	0	0	0	0.0	0.0	0/0	0	0	0
11/8	INDIANAPOLIS	1	0	0	0	0	0.0	0.0	0/0	0	0	0
11/18	at Houston	1	0	0	0	0	0.0	0.0	0/0	0	0	0
11/25	TENNESSEE	1	0	0	0	0	0.0	0.0	0/0	0	0	0
12/2	at Buffalo	1	0	0	0	0	0.0	0.0	0/0	0	0	0
12/9	N.Y. JETS	1	0	0	0	0	0.0	0.0	0/0	0	0	0
12/16	at Miami	1	0	0	0	0	0.0	0.0	0/0	0	0	0
12/23	NEW ENGLAND	1	0	0	0	0	0.0	0.0	0/0	0	0	0
12/30	at Tennessee	1	0	0	0	0	0.0	0.0	0/0	0	0	0
SEASOI	N TOTALS	16	0	0	0	0	0.0	0.0	0/0	0	0	0

Blak	CE'S CAREER II	JIAL5										
Year	Team	GP	GS	Т	AT	TOT	Sacks	Yds	Int/Yds	PD	FF	FR
2012	Jacksonville	16	0	0	0	0	0.0	0.0	0/0	0	0	0
2013	Pittsburgh	14	0	0	0	0	0.0	0.0	0/0	0	0	0
NFL To	tals	30	0	0	0	0	0.0	0.0	0/0	0	0	0
Steele	rs Totals	14	0	0	0	0	0.0	0.0	0/0	0	0	0

Career Special Teams Tackles (24): 13 in '12 and 11 in '13.

Additional Statistics: Recorded his first career special teams fumble recovery on 12/2/12 at Buffalo.



LEGARRETTE BLOUNT RB

HEIGHT: 6-0 WEIGHT: 250 COLLEGE: Oregon BORN: Dec. 5, 1986 BIRTHPLACE: Madison, Fla. HOW ACQUIRED: UFA-'14 (from New England) NFL EXPERIENCE: 5th year

CAREER HIGHLIGHTS

- Named AFC Offensive Player of the Week (Week 17, 2013) after setting a new Patriots single-game record with 334 all-purpose yards vs. Buffalo (189 rushing yards, 145 return yards).
- Rushed for four touchdowns in an AFC Divisional Playoff victory over Indianapolis (1/11/14), marking the most rushing touchdowns in a game in Patriots' history (regular and postseason) and the second-most in a playoff game in NFL history.
- His 355 combined rushing yards in the 2013 regular season finale and the AFC Divisional Playoff game are the highest consecutive game total in Patriots history.
- Named to The Sporting News and PFW/PFWA All-Rookie teams following the 2010 season.

- Led all rookie running backs with 1,007 rushing yards in 2010, becoming only the second undrafted rookie running back in league history to have a 1,000-yard season (Dominic Rhodes 1,014 rushing yards, Indianapolis, 2001).
- Named NFL Offensive Rookie of the Month in the 2010 season (December/January) after leading the league with 511 rushing yards in the last five games of the season.
- Named the FedEx Ground Player of the Week (Week 16, 2010) after rushing for 164 yards vs. Seattle.
- Nominated for the NFL's Pepsi Rookie of the Week award four times during the 2010 season.
- Has recorded eight career 100-yard rushing games.

LEGARRETTE BLOUNT

(56-28/2-1): Signed a two-year contract with the Steelers as an unrestricted free agent (from New England) on March 28, 2014...declared a free agent on March 11, 2014...traded to the Patriots from the Tampa Bay Buccaneers on March 11, 2013 in exchange for Jeff Demps and a 2013 seventh round draft pick... re-signed a one-year contract with Tampa Bay on March 9, 2013...re-signed with Tampa Bay as an exclusive rights free agent on April 4, 2012...acquired by Tampa Bay off waivers from the Tennessee Titans on September 6, 2010...released by the Titans on September 5, 2010...originally signed with Tennessee as an undrafted rookie free agent on April 26, 2010.

[16-7/2-1] (N.E.): Played in all 16 regular-season games and made seven starts...also appeared in both postseason contests, starting one... rushed 153 times for 772 yards, both of which ranked second on the team...tied for the team lead with seven rushing touchdowns and led all running backs with a 5.05 yards per carry average...also caught two passes for 38 yards...returned kicks for the first time in his career...finished the regular-season with 17 kickoff returns for 494 yards [29.1 yards per return].

- 9/22 vs. Tampa Bay: Finished with a team-high 65 rushing yards on 14 carries.
- 9/29 at Atlanta: Rushed nine times for 64 yards, including a 47-yard touchdown run...the touchdown

 the longest touchdown run by a Patriots player since LaMont Jordan (49 yards) on 12/14/08.
- 10/6 at Cincinnati: Made his first start as a Patriot and led the team in rushing for the second-straight game, carrying 12 times for 51 yards.
- 11/3 vs. Pittsburgh: Carried five times for 47 yards and a touchdown.
- 12/1 at Houston: Led the team with 12 carries for 44 yards and a touchdown.
- 12/22 at Baltimore: Led the team with 76 yards on 16 carries and two touchdowns...marked the third two-touchdown game of his career.
- ◆ 12/29 vs. Buffalo: Named AFC Offensive Player of the Week when he set a Patriots single-game record with 334 all-purpose yards, rushing for 189 yards and adding 145 return yards...both yardage totals marked careers-highs...the 334 yards rank 11th in NFL history and it was the highest total by an NFL player in a game since Adrian Peterson had 361 allpurpose yards on 10/14/07...the 189 rushing yards were the fifth-highest single-game total in Patriots history and the most under Bill Belichick...added two

- touchdown runs of 35 and 36 yards...performance broke a team record that had stood since 11/3/62 when Larry Garron had 273 all-purpose yards at Buffalo...set a career-long with an 83-yard kickoff return.
- at RB in his postseason debut...rushed 24 times for 166 yards and four touchdowns...the four touchdowns set a Patriots single-game record (regular season or postseason) and were the second-most rushing touchdowns in a game in NFL postseason history...166 rushing yards tied Curtis Martin for the most in a singlegame in Patriots postseason history...registered a 73-yard touchdown run, which is the second-longest touchdown run in team postseason history...his 355 combined rushing yards in the regular season finale and the Divisional Playoff is the highest consecutive game total in team history, surpassing Curtis Martin's previous mark of 320 yards over a two-game span in 1997...also returned a pair of kickoffs for 37 yards.

2012 (13-0)(T.B.): Played in 13 games with Tampa
Bay...carried 41 times for 151 yards and two
touchdowns...also caught one pass for two yards.

- 9/30 vs. Washington: Registered his first rushing touchdown of the season...carried six times for 17 yards.
- 10/14 vs. Kansas City: Rushed seven times for a season-high 58 yards and one touchdown...marked his second-consecutive game with a rushing score.

[14-14] (T.B.): Started all 14 games in which he played...led the Buccaneers in rushing...carried 184 times for 781 yards and five touchdowns... registered three 100-yard rushing performances on the season...also caught 15 passes for 148 yards.

- 9/18 at Minnesota: Carried 13 times for 71 yards and a pair of rushing touchdowns, including the game-winner.
- 10/3 vs. Indianapolis: Registered a season-high 127 rushing yards on 25 carries.
- 11/20 at Green Bay: Earned the Pizza Hut Play of the Year award for his 54-yard touchdown run...finished the game with 107 yards on 18 carries.
- 11/27 at Tennessee: Rushed 20 times for 103 yards and recorded his second-straight 100-yard rushing performance...registered career-highs with three receptions for 56 yards.
- 12/11 at Jacksonville: Carried 18 times for 74 yards and one touchdown.

2010 [13-7](T.B.): Played in 13 contests and made seven starts...led Tampa Bay in rushing as a rookie...carried 201 times for 1,007 yards and six

LEGARRETTE BLOUNT

touchdowns...averaged 5.01 yards per carry...named to *The Sporting News* and PFW/PFWA All-Rookie teams...named NFL offensive Rookie of the Month for December/January 2010 after rushing for an NFL-best 511 yards in the final five games of the regular season...nominated for the Pepsi Rookie of the Week award four times...recorded four 100-yard rushing performances...also caught five passes for 14 yards.

- 9/26 vs. Pittsburgh: Made his NFL debut, carrying six times for 27 yards and registering his first NFL touchdown.
- 10/31 at Arizona: Rushed 22 times for 120 yards, marking his first career 100-yard rushing performance...set a regular-season career-high with two rushing touchdowns.
- 11/14 at Carolina: Rushed 19 times for 91 yards and one touchdown.
- 11/21 at San Francisco: Made his first NFL start... carried 26 times for 82 yards.
- ◆ 12/5 vs. Atlanta: Carried 20 times for 103 yards.
- 12/19 vs. Detroit: Carried 15 times for 110 yards and added a 39-yard touchdown run.
- 12/26 vs. Seattle: Registered his second consecutive 100-yard rushing performance, carrying 18 times for a then career-high 164 yards...named the FedEx Ground Player of the Week for his performance.

COLLEGE Played two seasons at the University of Oregon after transferring from East Mississippi Community College (Scooba, Miss.)...majored in political science. 2009 (Oregon): Appeared in three

games and made one start...rushed 22 times for 64 yards and two touchdowns. 2008 (Oregon): Played in 13 games and rushed for 1,002 yards in his first season with the Ducks...earned honorable mention all-conference honors...presented the team's Impact Player Award following the season...became the 13th different player in school history to surpass 1,000 yards rushing...along with Jeremiah Johnson, was part of only the second tandem of 1,000-yard rushers in a single-season at Oregon...ranked sixth in the conference in total rushing yards...set a school record for most rushing touchdowns in one season [17]... his 7.3 yards per carry average broke the school mark among 1,000-yard rushers...led the conference in scoring (104 points), which was tops in school history among non-kickers...only one other player in his first year in the program (Maurice Morris, 2000) ever rushed for more yards...eclipsed the 100-yard mark on four occasions... ran for touchdowns in 10 of his last 12 games and multiple TDs five times, including three scores at Washington State. 2006-07 (EMCC): Tabbed as the nation's top Junior College running back and the No. 12 overall prospect in the Rivals.com Junior College Top 100...rushed for more than 1,000 yards in each of his two seasons at EMCC, carrying 367 times for 2,292 yards and 18 rushing touchdowns in his two seasons at EMCC...earned Junior College All-American and first-team all-state honors.

PERSONAL Graduate of Taylor County High School [Perry, Fla.]...four-year starter who earned second-team all-state honors following his senior season...rushed for more than 1,000 yards in each of his final three prep seasons...son of Gary and Barbara Blount...has one son, LeGarrette Rashon Blount,

Jr...Full name: LeGarrette Montez Blount.

Blou	ınt's 2013 GAN	IE-BY-	GAME S	TATISTIC	S								
				RU	ISHING					RE	CEIVING		
Date	Opponent	GP	GS	Att	Yds	Avg	Lg	TD	No	Yds	Avg	Lg	TD
9/8	at Buffalo	1	0	7	15	2.1	5	0	0	0	0.0	0	0
9/12	N.Y. JETS	1	0	4	11	2.8	7	0	0	0	0.0	0	0
9/22	TAMPA BAY	1	0	14	65	4.6	23	0	0	0	0.0	0	0
9/29	at Atlanta	1	0	9	64	7.1	47t	1	0	0	0.0	0	0
10/6	at Cincinnati	1	1	12	51	4.3	10	0	0	0	0.0	0	0
10/13	NEW ORLEANS	1	1	7	9	1.3	6	0	0	0	0.0	0	0
10/20	at N.Y. Jets	1	0	1	4	4.0	4	0	0	0	0.0	0	0
10/27	MIAMI	1	1	11	46	4.2	19	0	0	0	0.0	0	0
11/3	PITTSBURGH	1	0	5	47	9.4	23	1	0	0	0.0	0	0
11/18	at Carolina	1	0	10	49	4.9	12	0	0	0	0.0	0	0
11/24	DENVER	1	0	2	13	6.5	9	0	0	0	0.0	0	0
12/1	at Houston	1	0	12	44	3.7	8	1	0	0	0.0	0	0
12/8	CLEVELAND	1	1	8	42	5.3	13	0	1	32	32.0	32	0
12/15	at Miami	1	1	11	47	4.3	11	0	1	6	6.0	6	0
12/22	at Baltimore	1	1	16	76	4.8	14	2	0	0	0.0	0	0
12/29	BUFFALO	1	1	24	189	7.9	36t	2	0	0	0.0	0	0
SEASON	N TOTALS	16	7	153	772	5.0	47t	7	2	38	19.0	32	0

FOOTBALL STAFF

LEGARRETTE BLOUNT

Date Opponent No FC Yds Avg Lg TD No Yds 9/8	Oppor INDIAI at Der	1												
Date Opponent GP GS Att Yds Avg Lg TD No Yds	INDIAI at Der				DI	ICHINC					DE	CEIVING		
1/11 MÖNANAPOLIS 1 1 24 166 6.9 7.3t 4 0 0 0 1/19 at Deriver 1 0 0 5 6 1.2 3 0 0 0 0 1/19 at Deriver 1 0 0 5 6 1.2 3 0 0 0 0 1/19 at Deriver 1 0 0 5 6 1.2 3 0 0 0 0 1/19 at Deriver 1 0 0 5 6 1.2 3 0 0 0 0 1/19 at Deriver 1 0 0 5 6 1.2 3 0 0 0 0 1/19 at Deriver 1 0 0 5 6 1.2 3 0 0 0 0 1/19 at Deriver 1 0 0 5 6 1.2 3 0 0 0 0 1/10 at Deriver 1 0 0 0 0 0 0 0 0 0 2 2 35 1/12 N.Y. JETS 0 0 0 0 0 0 0 0 0 0 0 1 2 2 35 1/12 N.Y. JETS 0 0 0 0 0 0 0 0 0 0 0 1 2 2 35 1/12 N.Y. JETS 0 0 0 0 0 0 0 0 0 0 0 0 1 2 2 35 1/12 N.Y. JETS 0 0 0 0 0 0 0 0 0 0 0 0 0 0 0 0 0 0 0	INDIAI at Der	nent	GP	GS.			Δνα	l a	TD	No		Avg	Lg	TI
1/19 at Deriver 1	at Der											0.0	0	- 1
POSTSEASON TOTALS 2									-			0.0	0	(
Date Opponent No FC Yds Avg Lg TD No Yds												0.0	0	(
Date Opponent No FC Yds Avg Lg TD No Yds 9/8														
9/8 at Buffalo	Oppor	nont.	No	EC				TD		No		CKOFF RET Avg	URNS Lg	TI
9/12 NY.JETS												17.5	22	(
9/22 TAMPA BAY												25.0	25	(
9/29 at Atlanta												24.0	24	(
10/6 at Cincinnati												0.0	0	(
10/13 NEW ORLEANS 0 0 0 0 0.0 0 0 0 2 51 10/20 at NY. Jets 0 0 0 0.0 0 0 0 4 96 10/27 MIAMI 0 0 0 0 0.0 0 0 0 2 2 46 11/3 PITTSBURGH 0 0 0 0 0.0 0 0 0 0 3 72 11/18 at Carolina 0 0 0 0 0.0 0 0 0 0 0 0 0 0 11/14 at Carolina 0 0 0 0 0.0 0 0 0 0 0 0 0 12/14 at Houston 0 0 0 0.0 0 0 0 0 0 0 0 0 12/21 at Houston 0 0 0 0.0 0 0 0 0 0 0 0 0 12/22 at Baltimore 0 0 0 0.0 0 0 0 0 0 0 0 12/22 at Baltimore 0 0 0 0.0 0 0 0 0 0 0 0 12/22 at Baltimore 0 0 0 0.0 0 0 0 0 0 0 0 12/22 at Baltimore 0 0 0 0.0 0 0 0 0 0 0 0 12/28 BUFFALO 0 0 0 0.0 0 0 0 0 0 0 0 0 12/29 SEASON TOTALS 0 0 0 0 0.0 0 0 0 0 2 145 SEASON TOTALS 0 0 0 0 0.0 0 0 0 0 2 37 1/19 at Denver 0 0 0 0.0 0 0 0 0 0 2 37 1/19 at Denver 0 0 0 0.0 0 0 0 0 0 0 2 37 1/19 at Denver 0 0 0 0.0 0 0 0 0 0 0 0 0 0 POSTSEASON TOTALS 0 0 0 0 0.0 0 0 0 0 0 0 0 0 POSTSEASON TOTALS 0 0 0 0 0.0 0 0 0 0 0 0 0 0 POSTSEASON TOTALS 0 0 0 0 0.0 0 0 0 0 0 0 0 0 POSTSEASON TOTALS 0 0 0 0 0.0 0 0 0 0 0 0 0 0 0 POSTSEASON TOTALS 0 0 0 0 0.0 0 0 0 0 0 0 0 0 0 0 POSTSEASON TOTALS 0 0 0 0 0.0 0 0 0 0 0 0 0 0 0 0 0 0 POSTSEASON TOTALS 0 0 0 0 0.0 0 0 0 0 0 0 0 0 0 0 0 0 0			0	0	0		0	0		0	0	0.0	0	(
10/20 at N.Y. Jets												25.5	29	(
11/3 PITTSBURGH												24.0	28	(
11/18 at Carolina	7 MIAMI		0	0	0	0.0	0	0		2	46	23.0	30	(
11/24 DENVER	PITTSE	BURGH	0	0	0	0.0	0	0		3	72	24.0	28	(
12/1 at Houston	3 at Car	olina	0	0	0	0.0	0	0		0	0	0.0	0	(
12/8 CLEVELAND	1 DENVI	ER	0	0	0	0.0	0	0		0	0	0.0	0	(
12/15 at Miami	at Hou	uston	0	0	0	0.0	0	0		0	0	0.0	0	(
12/22 at Baltimore	CLEVE	LAND	0	0	0	0.0	0	0		0	0	0.0	0	(
12/29 BUFFALO	5 at Mia	mi	0	0	0	0.0	0	0		0	0	0.0	0	(
POSTSEASON	2 at Balt	timore	0	0	0	0.0	0	0		0	0	0.0	0	(
POSTSEASON	3 BUFFA	ALO	0	0	0	0.0	0	0		2	145	72.5	83	C
1/11 INDIANAPOLIS 0	ON TOTAL	.S	0	0	0	0.0	0	0		17	494	29.1	83	C
1/11 INDIANAPOLIS 0	SEASON													
1/19 at Denver 0 0 0 0 0.0 0 0 0 0 0 0 2 37 Blount's 2012 GAME-BY-GAME STATISTICS			n	n	n	nn	n	n		2	37	18.5	22	0
POSTSEASON TOTALS O O O O O O O O O												0.0	0	0
RECORD R												18.5	22	0
Year Team GP GS Att Yds Avg Lg TD No Yds														
Year Team GP GS Att Yds Avg Lg TD No Yds 9/9 CAROLINA 1 0 3 8 2.7 4 0 1 2 9/16 at N.Y. Giants 1 0	unt's	2012 GAM	E-BY-	GAME S	TATISTIC	S								
9/9 CAROLINA 1 0 3 8 2.7 4 0 1 2 9/16 at N.Y. Giants 1 0 0 0 0.0 0 0 0 0 0 9/23 at Dallas 1 0 4 19 4.8 11 0 0 0 10/24 KANSAS CITY 1 0 7 58 8.3 35 1 0 0 0 10/25 at Minnesota 1 0 8 16 2.0 8 0 0 0 11/4 At ANSAS CITY 1 0 2 5 2.5 3 0 0 0 0 11/25 at Minnesota 1 0 8 16 2.0 8 0 0 0 11/24 at Dakland 1 0 2 5 2.5 3 0 0 0 0 11/25 At Lanta 1 0 1 3 3.0 3 0 0 0 11/25 ATLANTA 1 0 0 0 0 0.0 0 0 0 11/25 ATLANTA 1 0 0 0 0 0.0 0 0 0 12/29 at Denver					RU	ISHING					RE	CEIVING		
9/16 at NY. Giants 1 0 0 0 0.0 0.0 0 0 0 0 0 9/30 at Dallas 1 0 4 19 4.8 11 0 0 0 0 9/30 WASHINGTON 1 0 6 17 2.8 6 1 0 0 0 10/14 KANSAS CITY 1 0 7 58 8.3 35 1 0 0 0 10/12 NEW ORLEANS 1 0 5 [-2] [-0.4] 1 0 0 0 0 10/12 NEW ORLEANS 1 0 8 16 2.0 8 0 0 0 0 11/14 at Dakland 1 0 2 5 2.5 2.5 3 0 0 0 0 0 11/14 at Dakland 1 0 2 5 2.5 2.5 3 0 0 0 0 0 11/14 SAN DIEGO 1 0 1 3 3.0 3 0 0 0 0 0 11/14 SAN DIEGO 1 0 1 3 3.0 3 0 0 0 0 0 11/18 at Carolina 11/19 pHILADELPHIA 1 0 1 2 2.0 2 0 0 0 0 12/16 at New Orleans 1 0 4 25 6.3 10 0 0 0 0 12/13 at Atlanta DID NOT PLAY 12/29 TIL LOUIS 1 0 0 0 0.0 0 0 0 0 0 0 0 0 0 0 0 0 0 0	Team		GP	GS	Att	Yds		Lg				Avg	Lg	TD
9/23 at Dallas 1 0 4 19 4.8 11 0 0 0 0 9/30 WASHINGTON 1 0 6 17 2.8 6 1 0 0 10/14 KANSAS CITY 1 0 7 58 8.3 35 1 0 0 10/15 NEW ORLEANS 1 0 5 (-2) (-0.4) 1 0 0 0 10/25 at Minnesota 1 0 8 16 2.0 8 0 0 0 0 11/4 at Oakland 1 0 2 5 2.5 2.5 3 0 0 0 0 11/41 SAN DIEGO 1 0 1 3 3.0 3 0 0 0 11/11 SAN DIEGO 1 0 1 3 3.0 3 0 0 0 11/12 SAT LANTA 1 0 0 0 0.0 0 0 0 0 0 12/25 at Denver 11/25 AT LANTA 1 0 1 2 2.0 2 0 0 0 0 12/16 at New Orleans 1 0 4 25 6.3 10 0 0 0 12/16 at New Orleans 1 0 4 25 6.3 10 0 0 0 12/23 ST. LOUIS 1 0 0 0 0.0 0 0 0 0 0 12/30 at Atlanta DID NOT PLAY SEASON TOTALS 13 0 41 151 3.7 35 2 1 2 Blount's 2011 GAME-BY-GAME STATISTICS RUSHING Year Team GP GS Att Yds Avg Lg TD No Yds 9/11 DETROIT 1 1 5 15 3.0 5 0 0 0												2.0	2	C
9/30 WASHINGTON 1 0 6 17 2.8 6 1 0 0 10/14 KANSAS CITY 1 0 7 58 8.3 35 1 0 0 10/21 NEW ORLEANS 1 0 5 [-2] [-0.4] 1 0 0 0 10/25 at Minnesota 1 0 8 16 2.0 8 0 0 0 11/4 at Oakland 1 0 2 5 2.5 3 0 0 0 0 11/11 SAN DIEGO 1 0 1 3 3.0 3 0 0 0 11/12 AT CAROLLEANS 1 0 0 0 0 0 0 11/12 AT CAROLLEANS 1 0 0 0 0 0 0 0 11/13 at Carolina DID NOT PLAY 11/25 ATLANTA 1 0 0 0 0 0.0 0 0 0 0 12/26 at Denver DID NOT PLAY 12/29 PHILADELPHIA 1 0 1 2 2.0 2 0 0 0 12/16 at New Orleans 1 0 4 25 6.3 10 0 0 0 12/26 at New Orleans 1 0 4 25 6.3 10 0 0 0 12/23 ST. LOUIS 1 0 0 0 0.0 0 0 0 12/30 at Atlanta DID NOT PLAY SEASON TOTALS 13 0 41 151 3.7 35 2 1 2 Blount's 2011 GAME-BY-GAME STATISTICS RUSHING Year Team GP GS Att Yds Avg Lg TD No Yds 9/11 DETROIT 1 1 5 15 3.0 5 0 0 0					-							0.0	0	C
10/14 KANSAS CITY 1 0 7 58 8.3 35 1 0 0 10/21 NEW ORLEANS 1 0 5 (-2) (-0.4) 1 0 0 0 10/25 at Minnesota 1 0 8 16 2.0 8 0 0 0 11//4 at Oakland 1 0 2 5 2.5 3 0 0 0 11//11 SAN DIEGO 1 0 1 3 3.0 3 0 0 0 11//18 at Carolina 11/25 ATLANTA 1 0 0 0 0 0.0 0 0 0 12/29 ATLANTA 1 0 1 2 2.0 2 0 0 0 12/29 PHILADELPHIA 1 0 1 2 2.0 2 0 0 0 12/29 PHILADELPHIA 1 0 1 2 2.0 2 0 0 0 12/23 ST.LOUIS 1 0 0 4 25 6.3 10 0 0 0 12/23 ST.LOUIS 1 0 0 0 0.0 0 0 0 0 12/23 Atlanta DID NOT PLAY DID NOT PLAY DID NOT PLAY DID NOT PLAY SEASON TOTALS 13 0 41 151 3.7 35 2 1 2 BIOUNT'S 2011 GAME-BY-GAME STATISTICS RUSHING RECT Year Team GP GS Att Yds Avg Lg TD No Yds 9/11 DETROIT 1 1 5 15 3.0 5 0 0 0												0.0	0	C
10/21 NEW ORLEANS 1 0 5 [-2] [-0.4] 1 0 0 0 0 1 1 1 1 1 1 1 1 5 15 [-2] [-0.4] 1 0 0 0 0 0 1 1 1 1 1 1 1 1 1 5 15 3.0 5 0 0 0 0 1 1 1 1 1 1 1 5 15 3.0 5 0 0 0 0 1 1 1 1 1 1 1 5 15 3.0 5 0 0 0 0 1 1 1 1 1 1 1 1 5 15 3.0 5 0 0 0 0 0 1 1 1 1 1 1 1 1 1 1 1 1 1												0.0	0	0
10/25 at Minnesota 1 0 8 16 2.0 8 0 0 0 0 11/4 at Oakland 1 0 2 5 2.5 3 0 0 0 11/11 SAN DIEGO 1 0 1 3 3.0 3 0 0 0 11/11 SAN DIEGO 1 0 1 3 3.0 0 0 0 11/125 ATLANTA 1 0 0 0 0 0.0 0 0 0 0 0 12/2 at Denver DID NOT PLAY 12/2 at Denver DID NOT PLAY 12/3 p PHILADELPHIA 1 0 1 2 2.0 2 0 0 0 0 12/16 at New Orleans 1 0 4 25 6.3 10 0 0 0 0 12/26 at New Orleans 1 0 4 25 6.3 10 0 0 0 12/27 3 TS LOUIS 1 0 0 0 0.0 0 0 0 0 0 12/30 at Atlanta DID NOT PLAY SEASON TOTALS 13 0 41 151 3.7 35 2 1 2 Blount's 2011 GAME-BY-GAME STATISTICS RUSHING RECT Year Team GP GS Att Yds Avg Lg TD No Yds 9/11 DETROIT 1 1 5 15 3.0 5 0 0 0												0.0	0	0
11/4 at Oakland 1 0 2 5 2.5 3 0 0 0 1 11/11 SAN DIEGO 1 0 1 3 3.0 3 0 0 0 0 11/11 SAN DIEGO 1 0 1 3 3.0 3 0 0 0 0 11/11 SAN DIEGO 1 0 1 3 3.0 3 0 0 0 0 11/125 ATLANTA 1 0 0 0 0 0 0 0 0 0 0 12/2 at Denver DID NOT PLAY 12/2 PHILADELPHIA 1 0 1 2 2.0 2 0 0 0 0 12/16 at New Orleans 1 0 4 25 6.3 10 0 0 0 0 12/23 ST. LOUIS 1 0 0 0 0.0 0 0 0 0 12/30 at Atlanta DID NOT PLAY SEASON TOTALS 13 0 41 151 3.7 35 2 1 2 Blount's 2011 GAME-BY-GAME STATISTICS RUSHING RECI												0.0	0	C
11/11 SAN DIEGO 1 0 1 3 3.0 3 0 0 0 11/128 at Carolina DID NOT PLAY 11/25 ATLANTA 1 0 0 0.0 0												0.0	0	0
11/18 at Carolina												0.0	0	0
11/25 ATLANTA 1 0 0 0 0.0 0 0 0 0 0 1 0 1 0 0 0 0 0 0 0 0 0 0 0 0 0 0 0 0 0			1	0	1	3	3.0			0	0	0.0	0	(
12/2 at Denver					•						•		•	
12/9 PHILADELPHIA 1 0 1 2 2.0 2 0 0 0 12/16 at New Orleans 1 0 4 25 6.3 10 0 0 0 0 12/23 ST. LOUIS 1 0 0 0 0 0 0 0 0 0 12/30 at Atlanta DID NOT PLAY SEASON TOTALS 13 0 41 151 3.7 35 2 1 2 BIOUNT*'S 2011 GAME-BY-GAME STATISTIOS RUSHING RECI Year Team GP GS Att Yds Avg Lg TD No Yds 9/11 DETROIT 1 1 5 15 3.0 5 0 0 0			1	U	U	U	0.0			U	U	0.0	0	(
12/16 at New Orleans 1 0 4 25 6.3 10 0 0 0 12/23 ST. LOUIS 1 0 0 0 0 0 0 0 0 0 0 0 1 0 <td></td> <td></td> <td></td> <td></td> <td></td> <td>_</td> <td></td> <td></td> <td></td> <td></td> <td></td> <td></td> <td>•</td> <td>_</td>						_							•	_
12/23 ST. LOUIS 1 0 0 0 0.0 0 0 0 0 12/30 at Atlanta DID NOT PLAY BIOUNT'S 2011 GAME-BY-GAME STATISTICS RUSHING RUSHING RECI Year Team GP GS Att Yds Avg Lg TD No Yds 9/11 DETROIT 1 1 5 0 0												0.0	0	(
12/30 at Atlanta												0.0	0	(
SEASON TOTALS 13 0 41 151 3.7 35 2 1 2 Blount's 2011 GAME-BY-GAME STATISTICS RUSHING RECI Year Team GP GS Att Yds Avg Lg TD No Yds 9/11 DETROIT 1 1 5 15 3.0 5 0 0 0			1	U	U	U	U.U			U	U	0.0	0	(
Blount's 2011 GAME-BY-GAME STATISTICS RUSHING RECI Year Team GP GS Att Yds Avg Lg TD No Yds 9/11 DETROIT 1 1 5 15 3.0 5 0 0 0			42	_	44	454	2.7		-		-	2.0		(
RUSHING RECI Year Team GP GS Att Yds Avg Lg TD No Yds 9/11 DETROIT 1 1 5 15 3.0 5 0 0 0	JN IUIAL	.3	13	U	41	151	3.7	35	2	1	2	2.0	2	
RUSHING RECI Year Team GP GS Att Yds Avg Lg TD No Yds 9/11 DETROIT 1 1 5 15 3.0 5 0 0 0		2011 GAM	E-BY-	GAME S	TATISTIC	S								
Year Team GP GS Att Yds Avg Lg TD No Yds 9/11 DETROIT 1 1 5 15 3.0 5 0 0 0	unt's										RE	CEIVING		
9/11 DETROIT 1 1 5 15 3.0 5 0 0 0	unt's		GP	GS			Δνσ	Ισ	TD	No		Avg	Lg	TE
												0.0	0	(
9/18 at Minnesota 1 1 13 71 5.5 27t 2 0 0	Team	JIT										0.0	0	(
	Team DETRO			-								13.0	13	(
	Team DETRO at Min	nesota		1	24				-	_	10	20.0		
	Team DETRO at Min ATLAN	inesota ITA	1	1					1	1	14	14 N	14	٦
10/16 NEW ORLEANS INACTIVE	Team DETRO at Min ATLAN INDIAI	inesota ITA NAPOLIS	1	1	25	127	5.1	35t	1 0	1 2	14 31	14.0 15.5	14 29	0
10/23 CHICAGO INACTIVE	Team DETRO at Min ATLAN INDIAI at San	inesota ITA NAPOLIS n Francisco	1					35t 9	0	1 2	14 31	14.0 15.5	14 29	0
11/6 at New Orleans 1 1 13 72 5.5 27 0 2 8	Team DETRO at Min ATLAN INDIAI at San NEW O	nesota ITA NAPOLIS n Francisco DRLEANS	1	1	25	127	5.1	35t 9 IN	0 ACTIVE					

Steelers

LEGARRETTE BLOUNT

				RL	ISHING					RE	CEIVING		
Year	Team	GP	GS	Att	Yds	Avg	Lg	TD	No	Yds	Avg	Lg	TD
11/13	HOUSTON	1	1	10	34	3.4	9	0	1	0	0.0	0	0
11/20	at Green Bay	1	1	18	107	5.9	54t	1	1	6	6.0	6	0
11/27	at Tennessee	1	1	20	103	5.2	16	0	3	56	18.7	35	0
12/4	CAROLINA	1	1	11	19	1.7	6	0	0	0	0.0	0	0
12/11	at Jacksonville	1	1	18	74	4.1	11	1	1	6	6.0	6	0
12/17	DALLAS	1	1	9	21	2.3	7	0	0	0	0.0	0	0
12/24	at Carolina	1	1	2	11	5.5	8	0	0	0	0.0	0	0
1/1	at Atlanta	1	1	6	12	2.0	4	0	3	14	4.7	11	0
SEASO	N TOTALS	14	14	184	781	4.2	54t	5	15	148	9.9	35	0

				R	USHING					RE	CEIVING		
Year	Team	GP	GS	Att	Yds	Avg	Lg	TD	No	Yds	Avg	Lg	TD
9/12	CLEVELAND						INA	ACTIVE					
9/19	at Carolina						INA	ACTIVE					
9/26	PITTSBURGH	1	0	6	27	4.5	12	1	0	0	0.0	0	0
10/10	at Cincinnati	1	0	4	3	0.8	3	0	0	0	0.0	0	0
10/17	NEW ORLEANS						INA	ACTIVE					
10/24	ST. LOUIS	1	0	11	72	6.5	17	0	0	0	0.0	0	0
10/31	at Arizona	1	0	22	120	5.5	48	2	2	9	4.5	7	0
11/7	at Atlanta	1	0	13	46	3.5	21	0	0	0	0.0	0	0
11/14	CAROLINA	1	0	19	91	4.8	24	1	0	0	0.0	0	0
11/21	at San Francisco	1	1	26	82	3.2	16	0	0	0	0.0	0	0
11/28	at Baltimore	1	1	13	55	4.2	16	0	0	0	0.0	0	0
12/5	ATLANTA	1	1	20	103	5.2	28	1	0	0	0.0	0	0
12/12	at Washington	1	1	15	68	4.5	18	0	0	0	0.0	0	0
12/19	DETROIT	1	1	15	110	7.3	39t	1	0	0	0.0	0	0
12/26	SEATTLE	1	1	18	164	9.1	53	0	1	3	3.0	3	0
1/2	at New Orleans	1	1	19	66	3.5	16	0	2	2	2.0	2	0
SEASON	I TOTALS	13	7	201	1,007	5.0	53	6	5	14	2.8	7	0

				R	USHING					RE	CEIVING		
Year	Team	GP	GS	Att	Yds	Avg	Lg	TD	No	Yds	Avg	Lg	TD
2010	Tampa Bay	13	7	201	1,007	5.0	53	6	5	14	2.8	7	0
2011	Tampa Bay	14	14	184	781	4.2	54t	5	15	148	9.9	35	0
2012	Tampa Bay	13	0	41	151	3.7	35	2	1	2	2.0	2	0
2013	New England	16	7	153	772	5.0	47t	7	2	38	19.0	32	0
NFL To	tals	56	28	579	2,711	4.7	54t	20	23	202	8.8	35	0
				Р	UNT RETUI	RNS				KI	CKOFF RET	TURNS	
Date	Opponent	No	FC	Yds	Avg	Lg	TD		No	Yds	Avg	Lg	TD
2013	New England	0	0	0	0.0	0	0		17	494	29.1	83	0
NFL To	tals	0	0	0	0.0	0	0		17	494	29.1	83	0
POSTS	SEASON												
				ь	USHING					RF	CEIVING		
				I.	03111110								
Year	Team	GP	GS	Att	Yds	Avg	Lg	TD	No	Yds	Avg	Lg	TD

NFL To	tals	2	1	29	172	5.9	73t	4	0	0	0.0	0	0
				PU	NT RETUR	RNS				KI	CKOFF RET	TURNS	
Date	Opponent	No	FC	Yds	Avg	Lg	TD		No	Yds	Avg	Lg	TD
2013	New England	0	0	0	0.0	0	0		2	37	18.5	22	0
NFL To	tals	0	0	0	0.0	0	0		2	37	18.5	22	0

REGULAR-SEASON SINGLE-GAME HIGHS:

Attempts: 26, at San Francisco, 11/21/10; Yards: 189, vs. Buffalo, 12/29/13; Avg. [Min. 10 Att.]: 9.1, vs. Seattle, 12/26/10; Long: 54t, at Green Bay, 11/20/11; Touchdowns: 2, four times, last vs. Buffalo, 12/29/13; Receptions: 3, twice, last at Atlanta, 1/1/12; Receiving Yards: 5, at Tennessee, 11/27/11; Receiving Long: 35, at Tennessee, 11/27/11; Receiving Touchdowns: None.



ANTONIO BROWN WR

HEIGHT: 5-10 WEIGHT: 186 COLLEGE: Central Michigan BORN: July 10, 1988 BIRTHPLACE: Miami, Fla. HOW ACQUIRED: D6b-10' (#195) NFL EXPERIENCE: 5th year

CAREER HIGHLIGHTS

- Set the single-season franchise record with 1,499 receiving yards in 2013 while also registering the second-most receptions (110) in team history.
- Selected to the 2012 Pro Bowl as a kickoff returner and to the 2014 Pro Bowl as both a wide receiver and punt returner, joining DeSean Jackson (2010 Pro Bowl) as the only players to be named to the Pro Bowl team at two different positions in the same season.
- In 2013, recorded five receptions and 50 receiving yards in all 16 games to become the first player in NFL history to register at least five receptions and 50 receiving yards in all 16 games of a regular season.
- Named the 2011 and 2013 Steelers' MVP.
- In 2011, became the first player in NFL history with at least 1,000 receiving yards (1,108) and at least 1,000 return yards (1,062) in the same season.
- Claimed the Steelers' franchise single-season record with 2,211 all-purpose yards in 2011.
- Earned AFC Special Teams Player of the Week honors for his Week 12 performance in 2011 when he returned a punt 60 yards for a touchdown.
- In 2010, became the first Steelers' rookie to return a kickoff for a touchdown since Antwaan Randle El in 2002.

[54-27/4-0]: Signed a five-year contract extension on July 27, 2012 to remain with the team through 2017...originally drafted by the Steelers as their second of two selections in the sixth round [195th overall] of the 2010 NFL Draft.

2013 (16-14): Played in all 16 games with 14 starts... recorded five receptions and 50 receiving yards

in all 16 games to become the first player in NFL history to register at least five receptions and 50 receiving yards in all 16 games of a regular season...the streak is a team record and is the second-longest streak in NFL history...with a career-high 110 receptions, finished with the second-most receptions in team history in a single season...with a career-high 1,499 receiving yards, recorded the most in franchise history in a single season...selected to the Pro Bowl as both a wide receiver and punt returner... also named team MVP for the second time in three seasons...registered the most receptions by a Steelers' receiver in their first four regular seasons (261)... recorded the third-most receiving yards by a Steelers' receiver in their first four regular seasons (3,561)...finished with 1,928 all-purpose yards, the fourth-most by a Steeler in any regular season... finished the year with 409 punt return yards, which are the ninth-most in a single season in franchise history...recorded nine or more receptions five times [9/22 vs. Chicago, 9/29 vs. Minnesota [London], 10/13 at N.Y. Jets, 10/27 at Oakland and 12/29 vs. Cleveland)...since 1960, became just the second Steeler (Hines Ward, 2002) to record nine or more receptions in at least five games of a regular season... had five 100-yard receiving games (9/22 vs. Chicago, 11/10 vs. Buffalo, 11/17 vs. Detroit, 12/8 vs. Miami and 12/22 at Green Bay) and three multi-touchdown games (9/22 vs. Chicago, 11/17 vs. Detroit and 12/15 vs. Cincinnati)...had five receptions of 40+ yards on the season (45, 9/22 vs. Chicago, 40, 11/10 vs. Buffalo, 47t, 11/17 vs. Detroit, 41t, 11/24 at Cleveland and 43t, 12/8 vs. Miami)...recorded a reception in the last 56 consecutive games in which he has played, including the postseason...had seven punt returns of 20+ yards and had five punt returns of 40+ yards on the season (40, 9/16 at Cincinnati, 44, 10/27 at Oakland, 50, 11/10 vs. Buffalo, 67t, 12/15 vs. Cincinnati and 41, 12/22 at Green Bay)...registered at least 65 receptions for the third consecutive season [66] in 2012 and 69 in 2011).

 9/16 at Cincinnati: Had a team-high six receptions... returned a punt 40 yards to the Bengals' 34-yard line, setting up an eventual field goal.

ANTONIO BROWN

- 9/22 vs. Chicago: Recorded nine receptions for a career-high 196 receiving yards and a career-best two receiving touchdowns...the 196 receiving yards tied for the sixth-most in team history for a single game...registered a first half career-best 105 receiving yards on four receptions with one touchdown... marked the first time a Steeler had 100 or more receiving yards in the first half of a game since Mike Wallace (9/25/11 at Indianapolis).
- 9/29 vs. Minnesota (London): Recorded a careerhigh and game-high 12 receptions for 88 yards... the 12 receptions were the most by a Steeler since Hines Ward had 13 (11/30/03 vs. Cincinnati).
- ◆ 10/13 at N.Y. Jets: Recorded game-highs with nine receptions for 86 yards...with 30 receptions (370 yards, 2 TDs) over the past three games, he tied Hines Ward (Games 8-10, 2002, 30 rec., 386 yards, 4 TDs) for the most receptions over a three-game span in franchise history...recorded a first half career-high seven receptions (72 yards)...on third-and-15, took a screen pass for a 16-yard gain for a first down... the drive resulted in a field goal to tie the game, 3-3...with less than a minute remaining in the first half, hauled in an 11-yard pass on third-and-12 that moved the Steelers in field goal range...the drive resulted in a field goal to give Pittsburgh a 9-3 lead... completed a 15-yard pass to RB Felix Jones for his first career completion...became the first offensive or defensive position player to complete a pass since WR Emmanuel Sanders registered a 15-yard completion on 9/18/11 vs. Seattle...marked the first time a non-quarterback completed a pass for the Steelers since 10/9/11 vs. Tennessee (P Daniel Sepulveda's 33-yard pass).
- 10/20 vs. Baltimore: Recorded a game-high six receptions for 50 yards, including an 11-yard reception to the Ravens' 24-yard line with 28 seconds remaining in the game that helped set up K Shaun Suisham's game-winning 42-yard field goal.
- 10/27 at Oakland: Recorded a game-high nine receptions for 82 yards...marked the 11th regular-season game he recorded seven or more receptions...added a 44-yard punt return to the Oakland 31-yard line in the fourth quarter...marked the second-longest punt return of his career and 11th punt return of 20+ yards.
- 11/10 vs. Buffalo: Finished with game highs in receptions (6) and receiving yards (104)...returned a punt 50 yards to the Buffalo 11-yard line in the

- fourth quarter, marking the second-longest punt return of his career...registered a 24-yard punt return to the Pittsburgh 42-yard line in the third quarter, and on the very next play, recorded a 40-yard reception to the Buffalo 18-yard line.
- 11/17 vs. Detroit: Totaled seven receptions for 147 yards and two touchdowns...marked his second career multi-touchdown game...registered four receptions for 105 yards, including touchdown receptions of 34 and 47 yards in the first quarter... he is the third Steelers' player since 1991 to register at least 100 receiving yards in the first quarter... became the fourth Steelers' player since 1991 to record two receiving touchdowns in the first quarter in a regular-season game.
- ◆ 11/24 at Cleveland: Led the team with 92 receiving yards...scored on a 41-yard touchdown...joined Hines Ward (81 in 2002) as the only Pittsburgh players to reach 80 receptions in the team's first 11 games since 1960...surpassed 1,000 receiving yards for the second time in his career (1,108 in 2011)...since 1960, he became the fourth Steeler to record at least 1,000 receiving yards in the team's first 11 games of the season (Ward, 1,039 in 2002; Buddy Dial, 1,033 in 1963; Stallworth, 1,004 in 1984).
- 12/8 vs. Miami: Led the team with 138 yards on five receptions with one touchdown...recorded a 43-yard touchdown, the ninth 40+ yard reception of his career during the regular season...became the second receiver (Ward) in franchise history with 90 receptions in one regular season...with 1,241 receiving yards this season, became the eighth player in team history with at least 1,200 receiving yards in a single season, and the first since Wallace (1,257 in 2010).
- ▶ 12/15 vs. Cincinnati: Recorded five receptions for a team-high 66 yards with one touchdown...became the fifth player in franchise history to surpass 1,300 receiving yards (1,307) in a single season...recorded a 12-yard touchdown reception to give Pittsburgh a 14-0 lead, extending his regular-season high of touchdown receptions to eight...returned a punt a career-long 67 yards for a touchdown...tied Rod Woodson for the fourth-most punt returns for a touchdown (2) in team history.
- 12/22 at Green Bay: Recorded six receptions for 105 yards...marked his eighth career 100-yard receiving game...became the second player in franchise his-

ANTONIO BROWN

tory to record 100 receptions in a single season... became just the fifth player in team history with at least 1,000 punt return yards...returned a punt 41 yards, marking his 16th career punt return of 20+ yards.

- 12/29 vs. Cleveland: Totaled game highs in receptions (9) and receiving yards (87)...extended his streak of at least five receptions and 50 receiving yards to 16 straight games...recorded 21 punt return yards to give him 1,087 for his career, which are the fifth-most in team history during the regular season.
- (13-10): Appeared in 13 games, making 10 starts...missed three games due to an ankle injury (Weeks 10-12)...finished the season second on the team in receptions (66) and receiving touchdowns (5), and third on the team in receiving yards (787)...led or tied for the team lead in receptions in Weeks 2, 5, 13 and 15...led the team in receiving yards in five separate games (Weeks 1, 2, 5, 7 and 16)...became the first Steeler since 2005 to record a touchdown reception in each of the last four games of the regular season.
- 9/9 at Denver: Had a team-high 74 yards receiving on four receptions...hauled in a 23-yard reception that converted a third-and-11 late in the second quarter...hauled in a 27-yard reception on that same drive, which ended in a Steelers touchdown...added a 23-yard punt return that set up a Steelers field goal in the second quarter.
- 9/16 vs. N.Y. Jets: Finished with game highs in receptions (7) and receiving yards (79)...converted a third-and-eight with an 18-yard reception with two minutes left in the first quarter...
- 9/23 at Oakland: Finished with seven receptions for 87 yards and one touchdown...put the Steelers up 31-21 with his receiving touchdown, a play in which he recovered his own fumble in the end zone.
- 10/7 vs. Philadelphia: Finished with game highs in receptions (7) and receiving yards (86)...registered at least seven receptions in three consecutive games for the first time in his career.
- 10/21 at Cincinnati: Finished second on the team with seven receptions for a game-high 96 yards... registered at least 70 receiving yards in six of the past seven regular-season contests...recorded at least seven receptions in four of the last five games.
- ◆ 11/4 at N.Y. Giants: Left the game in the second quarter with a left ankle injury and did not return.

- 11/12 vs. Kansas City: Inactive due to an ankle injury, snapping a streak of 29 consecutive regularseason games played.
- ◆ 12/16 at Dallas: Led the team with eight receptions... registered a seven-yard touchdown reception to give the Steelers a 24-17 lead early in the fourth quarter...recorded a 29-yard punt return, the longest since he returned a punt 60 yards for a touchdown vs. Cincinnati on 12/4/11.
- ◆ 12/23 vs. Cincinnati: Finished with team highs in receptions (5) and receiving yards (97)...registered a 60-yard touchdown reception...marked his longest reception of the season and the second-longest pass play of the season by the Steelers...recorded a receiving touchdown for the third straight contest, marking the first time he recorded at least one touchdown reception for three consecutive games in the regular season.
- 12/30 vs. Cleveland: Recorded a nine-yard touchdown in the third quarter, giving him a career-high five on the season...recorded a receiving touchdown in four straight games for the first time in his career.
- [16-3/1-0]: Saw action in all 16 regular-season games, making three starts...named to his first Pro Bowl as a kick returner...named AFC Special Teams Player of the Week for his Week 12 performance... named Steelers' MVP...finished second on the team with 69 receptions for 1,108 yards...became the first player in NFL history with at least 1,000 receiving yards (1,108) and at least 1,000 return yards (1,062) in the same season...claimed the Steelers' franchise single-season record with 2,211 all-purpose yards... registered three 100-yard receiving games...saw action in the lone postseason contest.
- 9/11 at Baltimore: Saw action at WR and on special teams in the season opener...had three kickoff returns for 103 yards (31, 41 and 31 yards).
- 9/18 vs. Seattle: Registered his first career rush for one yard...had four punt returns for 54 yards.
- 9/25 at Indianapolis: Set a then career-high with 75 yards receiving on four receptions...added four punt returns for 65 yards...registered punt returns of 37 and 25 yards, both coming a week after recording a then career-long 41-yard return.
- 10/2 at Houston: Led the team with five receptions for 67 yards...registered a 33-yard punt return.
- 10/9 vs. Tennessee: Recorded a 52-yard kickoff return in the first quarter.

ANTONIO BROWN

- 10/23 at Arizona: Saw action at WR and on special teams...registered seven receptions for 102 yards... marked first career 100-yard receiving game.
- 10/30 vs. New England: Had a then career-high nine receptions for 67 yards and one touchdown, the first receiving touchdown of his career.
- 11/6 vs. Baltimore: Registered a game-high 109 yards on five receptions, marking his second 100+ yard receiving game in the last three weeks.
- 11/13 at Cincinnati: Made his first career start at WR and saw action on special teams...recorded a team-high 86 yards receiving on five receptions... registered 74 yards on a drive that resulted in a field goal that gave the Steelers a 17-10 lead.
- 11/27 at Kansas City: Recorded a team-high 81 yards on four receptions...all four receptions went for first downs.
- 12/4 vs. Cincinnati: Named AFC Special Teams Player of the Week for his Week 12 performance...returned a punt 60 yards (then a career-long) for a touchdown, the first of his career and the first for Pittsburgh in the regular season since Santonio Holmes returned a punt 65 yards for a score on Dec. 17, 2006...had a team-high 67 receiving yards on two receptions.
- ◆ 12/8 vs. Cleveland: Started his second career game at WR...recorded his third 100-yard receiving game of the season with 151 yards on five receptions... registered a career-long 79-yard touchdown reception...the 151 receiving yards were the highest by a Steeler since WR Hines Ward totaled 159 yards vs. Cleveland on 10/18/09...marked the seventh consecutive game he led the Steelers in either receptions or receiving yards.
- 12/24 vs. St. Louis: Registered 77 all-purpose yards, setting the single-season franchise record for all-purpose yards with 2,048, passing Barry Foster (2,034 in 1992)...surpassed 1,000 receiving yards (1,018) for the first time in his career...joined WR Mike Wallace as the fourth Steeler duo to register more than 1,000 receiving yards each in the same season since 2000 and the first since 2009.
- ◆ 1/1 at Cleveland: Recorded a team-high six receptions for a team-best 90 yards...became the first player in NFL history with at least 1,000 yards receiving [1,108] and at least 1,000 return yards (1,062) in the same season...surpassed 1,100 receiving yards for the first time in his career, joining Wallace as the third Steeler duo since 1960 to each register at least 1,100 receiving yards in the same season.

 AFC Wild Card Game 1/8 at Denver: Had five catches for 70 yards...added an 18-yard rush in the second half.

(9-0/3-0): Played in nine games during the 2010 regular season at WR and on special teams... returned the opening kickoff 89 yards (following a handoff from RB Mewelde Moore) for a touchdown in his first NFL game, Week 2 at Tennessee...finished first on the team with 110 punt return yards and second on the team with 397 kickoff return yards... had 16 receptions in the regular season for 167 yards...added two special teams tackles in the regular season...played in all three postseason contests at WR and on special teams...had five receptions for 90 yards, with a long of 58 yards...caught two key third-down passes from QB Ben Roethlisberger in the playoffs, the first being a 58-yard pass on the Steelers' final drive against the Ravens in the AFC Divisional Game and the second being a 14-yard reception in the AFC Championship against the Jets that sealed the victory...led the team with 241 kickoff return yards in the postseason.

- 9/19 at Tennessee: Made his NFL debut...returned the opening kickoff 89 yards (following a handoff from RB Mewelde Moore) for a touchdown...it was the first kickoff return for the Steelers since Allen Rossum during the 2007 season...became the first Steelers' rookie to return a kickoff for a touchdown since Antwaan Randle EI in the 2002 season.
- 10/3 vs. Baltimore: Caught his first career pass for six yards (from QB Charlie Batch) in the third quarter. Inactive for the next five games.
- 11/21 vs. Oakland: Recorded a season-high seven punt returns for 66 yards, including a long of 20 yards...had one reception for 21 yards.
- ◆ 11/28 at Buffalo: Was inactive due to a knee injury.
- 12/5 at Baltimore: Played in his fifth career game at WR and on special teams...had three catches for 26 yards...had two punt returns for 11 yards.
- 1/2 at Cleveland: Had a season-high four catches for a season-best 52 yards, including a seasonlong of 26 yards.
- AFC Divisional Game 1/15 vs. Baltimore: Saw action on special teams and at WR for the first postseason game of his career...caught a 58-yard pass on the Steelers' final drive to set up the game-winning touchdown...finished with a game-high 75 yards receiving...returned four kickoffs for 85 yards.

ANTONIO BROWN

- AFC Championship Game 1/23 vs. N.Y. Jets: Had three kickoff returns for 68 yards, including a 27-yarder in the fourth quarter...caught one pass for 14 yards in the fourth quarter, which sealed the victory.
- Super Bowl XLV 2/6 vs. Green Bay: Saw action at WR and on special teams...finished the game with one reception for one yard...added four punt returns for five yards and four kickoff returns for 88 yards.

Ranked second in MAC history with 305 COLLEGE career receptions...finished career as CMU's all-time leader in receptions...ranked second in school history in touchdown receptions (22) and third in receiving yards (3,199)...was the only player in school history with two 1,000-yard receiving seasons... also the only player with two 100-reception seasons... caught at least one pass in 41 consecutive games... accounted for touchdowns receiving, rushing, passing and on both a punt return and kickoff return during career. 2009: MAC Special Teams Player of the Year for the second consecutive season...All-MAC first team honoree as both a receiver and punt returner...2010 GMAC Bowl Offensive Most Valuable Player...named CMU's Special Teams Player of the Year...caught a school record 110 passes for 1,198 yards and nine touchdowns...twice named MAC West Division Special Teams Player of the Week...accounted for a season-high 248 all-purpose yards at Michigan State...caught 10 passes for 71 yards and a score and completed a 24-yard pass to Dan LeFevour against the Spartans...had four 100-yard receiving games...caught a season-high 13 passes for 129 yards and a touchdown against Toledo... made 11 catches for a regular season-high 170 yards, including an 82-yard touchdown, at Ball State...caught 13 passes for 178 yards, rushed for a touchdown, returned a kickoff 95 yards for a score and finished with 403 all-purpose yards in GMAC Bowl vs. Troy. 2008: MAC Special Teams Player of the Year...All-MAC first-team receiver, kick returner and punt returner...led the nation in punt return yardage (20.5 avg.)...ranked fourth nationally in all-purpose yardage (178.1 ypg)...caught

at least 10 passes in four different games and posted a trio of 100-yard receiving efforts...93 receptions are second most in a season in school history...named MAC West Division Special Teams Player of the Week after returning a punt 75 yards for a score at Ohio... hauled in a career-long 93-yard catch at Eastern Michigan and finished with 313 all-purpose yards... selected as CMU's offensive and special teams player of the year...All-America first-team punt returner by collegefootballnews.com. 2007: MAC Freshman of the Year...All-MAC first team kick return specialist and All-MAC second team receiver...Football Writers Association of America Freshman All-America...Scout.com Freshman All-America first team as a kick returner...Rivals.com Freshman All-America second team as a kick returner... Sporting News Freshman All-America second team as a receiver...also earned Freshman All-America honors from collegesportsreport.com (all-purpose) and collegefootballnews.com (first team kick returner)...caught a school-record 102 passes...reception total was second-highest by a freshman in NCAA Bowl Subdivision history (Michael Crabtree, Texas Tech)...set Bowl Subdivision freshman record with 2,267 all-purpose yards...set CMU single-game record with 15 receptions at Akron...caught a touchdown pass in six different games...eclipsed 100 receiving yards in a game twice... MAC West Division Special Teams Player of the Week after returning a kickoff 90 yards for a touchdown against Northern Illinois.

PERSONAL Spent a prep year in 2006 at North Carolina Tech...ran for 451 yards and 13 touchdowns and threw for 1,247 yards and 11 scores in just five games...two-sport athlete at Norland

13 touchdowns and threw for 1,247 yards and 11 scores in just five games...two-sport athlete at Norland High School (Miami, Fla.)...two-time Class 6A all-state selection...two-time state qualifier in the 100 meters... named North Athlete of the Year at 2005 Miami-Dade Gridiron Classic...has one son, Antonio Jr. and one daughter, Antanyiah...younger brother Desmond played running back for the University of Pittsburgh... son of Adrianne Moss and Eddie Brown...Full name: Antonio Brown.

Brou	vn's 2013 GAN	IE-BY-	GAME S	TATISTIC	S								
				RE	CEIVING					R	JSHING		
Date	Opponent	GP	GS	Rec	Yds	Avg	Lg	TD	No	Yds	Avg	Lg	TD
9/8	TENNESSEE	1	1	5	71	14.2	22	0	1	4	4.0	4	0
9/16	at Cincinnati	1	1	6	57	9.5	18	0	0	0	0.0	0	0
9/22	CHICAGO	1	1	9	196	21.8	45	2	0	0	0.0	0	0
9/29	vs. Minnesota	1	0	12	88	7.3	15	0	1	10	10.0	10	0
10/13	at N.Y. Jets	1	1	9	86	9.6	16	0	0	0	0.0	0	0
10/20	BALTIMORE	1	1	6	50	8.3	13	0	1	3	3.0	3	0

ANTONIO BROWN

9/9 at Denver 1 1 4 74 18.5 27 0 1 4 4.0 9/16 NY. JETS 1 1 7 79 11.3 25 0 1 9 9.0 9/23 at Oakland 1 0 7 87 12.4 20 1 0 0 0.0 10/7 PHILADELPHIA 1 1 7 86 12.3 20 0 0 0 0 0.0 10/11 at Tennessee 1 1 4 20 5.0 7 0 0 0 0 0.0 10/21 at Cincinnati 1 1 7 96 13.7 23 0 2 13 6.5 10/28 WASHINGTON 1 1 4 38 9.5 14 0 0 0 0.0 11/4 at NY. Giants 1 0 2 19 9.5 12 0 0 0 0.0 11/4 at NY. Giants 1 0 2 19 9.5 12 0 0 0 0.0 11/18 BALTIMORE INACTIVE	• •											
10/27 at 0akland 1 1 9 82 9.1 21 0 1 2 2.0 11/3 at New England 1 1 5 71 14.2 27t 1 0 0.0 11/17 buffeld 1 1 5 71 14.2 27t 1 0 0.0 0.00 11/17 buffeld 1 1 5 71 14.2 27t 1 0 0.0 0.00 11/17 buffeld 1 1 5 71 14.2 27t 1 0 0.0 0.00 11/17 buffeld 1 1 1 6 92 15.3 41t 1 1 1 [8] [8.0] 11/24 at Cleveland 1 1 6 92 15.3 41t 1 1 1 [8] [8.0] 11/28 at Baltimore 1 0 5 59 11.8 19 0 0 0 0 0.0 12/8 MIAMI 1 1 5 138 27.6 56 1 0 0 0 0.0 12/8 MIAMI 1 1 5 66 13.2 20 1 1 1 1 1.0 12/22 at Green Bay 1 1 6 605 17.5 36 0 0 0 0.0 12/29 CLEVELAND 1 1 9 87 9.7 24 0 0 0 0.0 5EASON TOTALS 16 14 110 1,499 13.6 56 8 7 4 0.6 PUNT RETURNS Date Opponent No FC Yds Avg Lg TD No Yds Avg 18/26 16 16 16 16 16 16 16 16 16 16 16 16 16	• •		H	ECEIVING					F	USHING		
11/3 at New England 1 1 5 71 14.2 27t 1 0 0 0 0.0 1 11/10 BUFFALD 1 1 6 104 17.3 40 0 0 0 0.0 0.0 1 11/11 11/17 DETROIT 1 1 7 147 21.0 47t 2 1 1 [8] [8.0] 11/124 at Cleveland 1 1 6 92 15.3 41t 1 1 [8] [8.0] 11/24 at Cleveland 1 1 5 138 27.6 56 1 0 0 0.0 0.0 12/28 MIAMI 1 1 5 138 27.6 56 1 0 0 0 0.0 12/28 MIAMI 1 1 5 138 27.6 56 1 0 0 0 0.0 12/25 CINCINNATI 1 1 5 66 13.2 20 1 1 1 1 1.0 1 1 1 1 1 1 1 1 1 1 1 1 1	+ Oakland	GP (SS Rec	Yds	Avg	Lg	TD	No	Yds	Avg	Lg	TI
11/10 BUFFALO		1									2	- 1
1.1/17 DETROIT											0	
1.1/24 at Cleveland											0	
11/28 at Baltimore 1											(-8)	-
12/8 MIAMI											(-8)	-
12/15 CINCINNATI											0	- 1
12/22 at Green Bay 1 1 6 105 17.5 36 0 0 0 0 0.0 12/29 CLEVELAND 1 1 9 87 9.7 24 0 0 0 0 0.0 SEASON TOTALS 16 14 110 1.499 13.6 56 8 7 4 0.6 PUNT TENTENS **** ***EXENT TOTALS** ***Date** **Opponent** No FC Yds Avg Lg TD No Yds Avg 9.78 12.0 0 0 0 0.0 1 0 1.0 1 0 16.0 2 1 4 2.0 4 0 0 0 0 0.0 2 2 1 4 2.0 4 0 0 0 0 0.0 2 3/29 vs. Minnesota 1 3 3 3 3.0 3 0 0 0 0 0.0 2 3/29 vs. Minnesota 1 3 3 3 3.0 3 0 0 0 0 0.0 2 10/13 at NY. Jets 2 2 11 5.5 11 0 0 0 0 0.0 2 10/27 at Oakland 4 2 47 11.8 44 0 0 0 0 0.0 2 10/27 at Oakland 4 2 47 11.8 44 0 0 0 0 0.0 2 11/3 at New England 1 0 24 24.0 24 0 0 0 0 0.0 2 11/10 BUFFALO 2 4 74 37.0 50 0 0 0 0.0 2 11/12 at Seltmore 0 1 0 0.0 0 0 0.0 2 11/12 at Seltmore 0 1 0 0.0 0 0 0.0 2 11/12 at Seltmore 0 1 0 0.0 0 0 0 0.0 2 12/12 at Green Bay 2 0 41 20.5 41 0 0 0 0 0.0 2 12/29 cleveland 3 1 21 7.0 9 0 0 0 0.0 2 EASON TOTALS ***EXPENSIBLE 1 1 7 7.9 11.3 25 0 1 9 9.0 2 BUSHINGT ***BORNAMI 5 0 14 2.8 7 0 0 0 0 0.0 2 EASON TOTALS 1 1 7 7.9 11.3 25 0 1 9 9.0 2 A 10-14 at Clevelhald 1 0 7 87 12.4 20 1 0 0 0 0.0 2 A 20-14 1 1 7 8.5 27 0 1 4 4 4.0 3 A 1 2 1 7.0 9 0 0 0 0.0 2 EASON TOTALS 2 2 3 409 12.8 67t 1 0 0 0.0 2 A 4 4 4 4 6 4 6 6 7 1 1 0 0 0 0.0 2 A 4 7 4 18.5 27 0 1 4 4 4.0 3 A 5 Avg 4 A 7 4 18.5 27 0 1 4 4 4.0 4 A 4 6 6 7 8 6 8 6 7 4 8 8 8 8 7 8 8 8 9 8 8 9 9 9 8 9 0 0 0 0 0.0 3 A 4 4 2 4 7 18.5 27 0 1 4 4 4.0 4 A 4 6 6 7 8 7 8 1 1 7 7 9 9 1 1 3 25 0 1 9 9.0 3 A 5 Avg 4 A 7 4 18.5 27 0 1 4 4 4.0 4 A 4 6 6 7 8 6 8 6 7 4 8 8 8 8 7 8 8 9 9 9 9 0 0 0 0 0 0.0 4 A 4 7 4 18.5 27 0 1 4 4 4.0 4 A 4 6 6 7 8 6 8 6 7 8 6											0	- 1
12/29 CLEVELAND											1	- 1
Date Opponent No FC Yds Avg Lg TD No Yds Avg No Yds Avg No Yds Avg No Yds Avg No No No No Yds Avg No No No No No No No N	•										0	- (
PUNT RETURNS											0	- 1
Date Opponent No FC Yds Avg Lg TD No Yds Avg Avg Renkesser 1 3 1 1.0 1 0 1 0 16.0 1 0 16.0 0 0 0 0 0 0 0 0 0	OTALS	16 1	l4 110	1,499	13.6	56	8	7	4	0.6	10	- 1
1			P	UNT RETU	RNS				K	ICKOFF RE	TURNS	
3/16 at Cincinnati 2 3 37 18.5 40 0 0 0 0.0 0.0 3/22 CHICAGO 2 1 4 2.0 4 0 0 0 0.0 0.0 3/29 vs. Minnesota 1 3 3 3.0 3 0 0 0 0.0 0.0 3/29 vs. Minnesota 1 3 3 3.0 3 0 0 0 0.0 3/29 vs. Minnesota 1 3 3 3.0 3 0 0 0 0 0.0 3/29 vs. Minnesota 1 3 3 3.0 3 0 0 0 0 0 0.0 3/29 vs. Minnesota 1 3 3 3.0 3 0 0 0 0 0 0 3/29 vs. Minnesota 1 3 3 3.0 3 0 0 0 0 0 0 10/20 BALTIMORE 1 1 18 18.0 18 0 0 0 0 0 10/27 at Oakland 4 2 47 11.8 44 0 0 0 0 0 0 10/27 at Oakland 4 2 47 11.8 44 0 0 0 0 0 11/30 BUFFALD 2 4 74 37.0 50 0 0 0 0 0 11/40 BUFFALD 2 4 74 37.0 50 0 0 0 0 0 11/41 DETROIT 2 1 17 8.5 9 0 0 0 0 0 11/42 at Cleveland 2 1 19 9.5 14 0 0 0 0 0 11/28 at Baltimore 0 1 0 0.0 0 0 0 0 0 0 11/28 at Baltimore 0 1 0 0.0 0 0 0 0 0 12/28 ALIGNIA 5 0 14 2.8 7 0 0 0 0 0 12/29 CIeveland 3 1 21 7.0 9 0 0 0 0 0 12/29 CIeveland 3 1 21 7.0 9 0 0 0 0 0 12/29 CIeveland 3 1 21 7.0 9 0 0 0 0 0 12/29 CIeveland 3 1 21 7.0 9 0 0 0 0 0 12/29 CIeveland 3 1 21 7.0 9 0 0 0 0 0 12/20 CIeveland 1 0 7 87 12.4 20 1 0 0 0 0 10/21 At Challer 1 1 7 79 11.3 25 0 1 9 9.0 10/23 At Oakland 1 0 7 87 12.4 20 1 0 0 0 0 10/24 At Challer 1 1 1 7 96 13.7 23 0 2 13 6.5 10/28 WASHINGTON 1 1 4 38 9.5 14 0 0 0 0 0 10/21 At Chicker 1 1 4 38 9.5 14 0 0 0 0 0 10/24 At Chicker 1 1 1 4 38 9.5 14 0 0 0 0 0											Lg	TI
20/22 CHICAGO 2											16	(
19/29 vs. Minnesota 1 3 3 3.0 3 0 0 0 0.0 10/10 at N.Y. Jets 2 2 11 5.5 11 0 0 0 0.0 10/20 BALTIMORE 1 1 18 18.0 18 0 0 0 0.0 10/21 at Oakland 4 2 47 11.8 44 0 0 0 0 0.0 11/13 at New England 1 0 24 24.0 24 0 0 0 0 0.0 11/10 BUFFALO 2 4 74 37.0 50 0 0 0 0 0.0 11/10 DETROIT 2 1 17 8.5 9 0 0 0 0 0.0 11/124 at Cleveland 2 1 19 9.5 14 0 0 0 0 0.0 11/28 at Baltimore 0 1 0 0.0 0 0 0 0 0 0 12/28 MIAMI 5 0 14 2.8 7 0 0 0 0 0 12/28 MIAMI 5 0 14 2.8 7 0 0 0 0 0 12/25 CINCINNATI 2 0 78 39.0 67t 1 0 0 0 0 12/22 at Green Bay 2 0 41 20.5 41 0 0 0 0 0 3EASON TOTALS 32 23 409 12.8 67t 1 1 0 16.0 BIOWIN'S 2012 GAME-BY-GAME STATISTICS BIOWIN'S 2012 GAME-BY-GAME STATISTICS											0	- 1
10/13 at N.Y. Jets 2 2 11 5.5 11 0 0 0 0.00 10/20 BALTIMORE 1 1 18 18.0 18 0 0 0 0.00 10/27 at Oakland 4 2 47 11.8 44 0 0 0 0 0.00 11/13 at New England 1 0 24 24.0 24 0 0 0 0 0.00 11/10 BUFFALO 2 4 74 37.0 50 0 0 0 0 0.00 11/17 DETROIT 2 1 17 8.5 9 0 0 0 0 0 0.00 11/17 DETROIT 2 1 19 9.5 14 0 0 0 0 0.00 11/124 at Cleveland 2 1 19 9.5 14 0 0 0 0 0.00 11/28 at Baltimore 0 1 0 0.0 0 0 0 0 0 0 0 0.00 12/28 MIAMI 5 0 14 2.8 7 0 0 0 0 0.00 12/28 CINCINNATI 2 0 78 39.0 67t 1 0 0 0 0.00 12/29 Cleveland 3 1 21 7.0 9 0 0 0 0 0.00 12/20 At a to the total at a											0	- 1
10/20 BALTIMORE 1 1 1 18 18.0 18 0 0 0 0 0.0 10/27 at Oakland 4 2 47 11.8 44 0 0 0 0 0.0 11/3 at New England 1 0 24 24.0 24 0 0 0 0 0.0 11/3 at New England 1 0 24 24.0 24 0 0 0 0 0.0 11/17 DETROIT 2 1 17 8.5 9 0 0 0 0 0 0.0 11/17 DETROIT 2 1 19 9.5 14 0 0 0 0 0.0 11/28 at Baltimore 0 1 0 0.0 0 0 0 0 0 0 0 0.0 11/28 MIAMI 5 0 14 2.8 7 0 0 0 0 0.0 12/8 MIAMI 5 0 14 2.8 7 0 0 0 0 0.0 12/22 at Green Bay 2 0 41 20.5 41 0 0 0 0 0.0 12/29 Cleveland 3 1 21 7.0 9 0 0 0 0 0 0 0.0 12/29 Cleveland 3 1 21 7.0 9 0 0 0 0 0 0 0.0 12/29 Cleveland 3 1 21 7.0 9 0 0 0 0 0 0.0 12/29 Cleveland 3 1 21 7.0 9 0 0 0 0 0 0 0 0.0 12/29 Cleveland 3 1 21 7.0 9 0 0 0 0 0 0 0.0 12/29 Cleveland 3 1 21 7.0 9 0 0 0 0 0 0.0 12/29 Cleveland 3 1 21 7.0 9 0 0 0 0 0 0.0 12/29 Cleveland 3 1 21 7.0 9 0 0 0 0 0 0.0 12/29 Cleveland 3 1 21 7.0 9 0 0 0 0 0 0.0 12/29 Cleveland 3 1 21 7.0 9 0 0 0 0 0 0.0 12/29 Cleveland 3 1 21 7.0 9 0 0 0 0 0 0.0 12/29 Cleveland 3 1 21 7.0 9 0 0 0 0 0 0.0 12/29 Cleveland 3 1 21 7.0 9 0 0 0 0 0 0.0 12/20 At The Company of the											0	- 1
10/27 at Oakland 4 2 47 11.8 44 0 0 0 0 0 0.0 11/13 at New England 1 0 24 24.0 24 0 0 0 0 0.0 11/14 BUFFALO 2 4 74 37.0 50 0 0 0 0 0.0 11/15 DETROIT 2 1 17 8.5 9 0 0 0 0 0 0.0 11/24 at Cleveland 2 1 19 9.5 14 0 0 0 0 0.0 11/28 at Baltimore 0 1 0 0.0 0 0 0 0 0 0 0 0 0.0 11/28 MIAMI 5 0 14 2.8 7 0 0 0 0 0.0 12/15 CINCINNATI 2 0 78 39.0 67t 1 0 0 0 0.0 12/29 Cleveland 3 1 21 7.0 9 0 0 0 0 0 0 0.0 12/29 Cleveland 3 1 21 7.0 9 0 0 0 0 0 0.0 12/29 Cleveland 3 1 21 7.0 9 0 0 0 0 0 0 0 0 0 0 0 0 0 0 0 0 0 0											0	- 1
11/3 at New England 1 0 24 24.0 24 0 0 0 0 0.0 11/10 BUFFALO 2 4 74 37.0 50 0 0 0 0 0.0 11/17 DETROIT 2 1 17 8.5 9 0 0 0 0 0.0 11/17 DETROIT 2 1 17 8.5 9 0 0 0 0 0.0 11/18 at Baltimore 0 1 0 0.0 0 0 0 0 0 0 0.0 11/28 at Baltimore 0 1 0 0.0 0 0 0 0 0 0 0 0.0 12/15 CINCINNATI 2 0 78 39.0 67t 1 0 0 0 0.0 12/15 CINCINNATI 2 0 78 39.0 67t 1 0 0 0 0.0 12/29 Cleveland 3 1 21 7.0 9 0 0 0 0 0 0.0 SEASON TOTALS 32 23 409 12.8 67t 1 1 0 16.0 BITOWIN'S 2012 GAME-BY-GAME STATISTICS BY SUPPLY OF STATISTICS RUSHING Date Opponent GP 6S Rec Yds Avg Lg TD No Yds Avg 9/9 at Denver 1 1 4 74 18.5 27 0 1 4 4.0 9/16 NY, JETS 1 1 7 79 11.3 25 0 1 9 9.0 9/16 NY, JETS 1 1 7 87 12.4 20 1 0 0 0.0 10/7 PHILADELPHIA 1 1 7 86 12.3 20 0 0 0 0 0.0 10/17 Lat Tennessee 1 1 4 20 5.0 7 0 0 0 0.0 10/12 at Cincinnati 1 1 7 96 13.7 23 0 2 13 6.5 10/28 WASHINGTON 1 1 4 38 9.5 14 0 0 0 0.0 10/21 at Cincinnati 1 1 7 96 13.7 23 0 2 13 6.5 10/28 WASHINGTON 1 1 4 38 9.5 14 0 0 0 0.0 11/14 at NY, Giants 1 0 2 19 9.5 12 0 0 0 0 0.0 11/14 BALTIMORE INACTIVE											0	- 1
11/10 BUFFALO 2 4 74 37.0 50 0 0 0 0.0 11/17 DETROIT 2 1 17 8.5 9 0 0 0 0 0.0 11/124 at Cleveland 2 1 19 9.5 14 0 0 0 0 0.0 11/28 at Baltimore 0 1 0 0.0 0 0 0 0 0 0 12/28 MIAMI 5 0 14 2.8 7 0 0 0 0 0 12/28 MIAMI 5 0 14 2.8 7 0 0 0 0 0 12/15 CINCINNATI 2 0 78 39.0 67t 1 0 0 0 0 12/22 at Green Bay 2 0 41 20.5 41 0 0 0 0 0 12/29 Cleveland 3 1 21 7.0 9 0 0 0 0 0 5EASON TOTALS 32 23 409 12.8 67t 1 1 0 16.0 Brown's 2012 GAME-BY-GAME STATISTICS Brown's 2012 GAME-BY-GAME STATISTICS Brown's 2012 GAME-BY-GAME STATISTICS											0	- 1
11/17 DETROIT 2											0	- 1
11/24 at Cleveland 2											0	(
11/28 at Baltimore											0	(
12/8 MIAMI 5 0 14 2.8 7 0 0 0 0.0 12/15 CINCINNATI 2 0 78 39.0 67t 1 0 0 0.0 12/22 at Green Bay 2 0 41 20.5 41 0 0 0 0 0.0 12/29 Cleveland 3 1 21 7.0 9 0 0 0 0 0.0 SEASON TOTALS 32 23 409 12.8 67t 1 1 0 16.0 Brown's 2012 GAME-BY-GAME STATISTICS RUSHING Brown's 2012 GAME-BY-GAME STATISTICS RUSHING Date Opponent GP GS Rec Yds Avg Lg TD No Yds Avg 39.9 at Denver 1 1 4 74 18.5 27 0 1 4 4.0 39/16 NY, JETS 1 1 7 79 </td <td></td> <td>0</td> <td>(</td>											0	(
12/15 CINCINNATI 2											0	- (
12/22 at Green Bay 2 0 41 20.5 41 0 0 0 0.0 0.0 0 0.0 0 0.0 0 0.0 0 0.0 0 0.0 0 0.0 0.0 0 0.0 0 0.0 0 0.0 0 0.0 0 0.0 0 0.0 0 0.0 0 0.0 0 0.0 0 0.0 0 0.0 0 0.0 0 0.0 0 0.0 0 0.0 0 0.0 0 0.0 0 </td <td></td> <td>0</td> <td>(</td>											0	(
12/29 Cleveland 3 1 21 7.0 9 0 0 0 0.0 16.0 SEASON TOTALS 32 23 409 12.8 67t 1 1 0 16.0 SEASON TOTALS 32 23 409 12.8 67t 1 1 0 16.0 SEASON TOTALS 32 23 409 12.8 67t 1 1 0 16.0 SEASON TOTALS 32 23 409 12.8 67t 1 1 0 16.0 SEASON TOTALS 32 SEASON											0	(
SEASON TOTALS 32 23 409 12.8 67t 1 1 0 16.0											0	(
RUSHING Page											0	(
RUSHING Paper Pa	UIALS	32 2	23 409	12.8	brt	1		1	U	16.0	16	(
Date Opponent GP GS Rec Yds Avg Lg TD No Yds Avg 9/9 at Denver 1 1 4 74 18.5 27 0 1 4 4.0 9/16 NY, JETS 1 1 7 79 11.3 25 0 1 9 9.0 9/23 at Oakland 1 0 7 87 12.4 20 1 0 0 0.0 10/77 PHILADELPHIA 1 1 7 86 12.3 20 0 0 0 0.0 10/11 at Tennessee 1 1 4 20 5.0 7 0 0 0 0.0 10/21 at Cincinnati 1 1 7 96 13.7 23 0 2 13 6.5 10/28 WASHINGTON 1 1 4 38 9.5 1	's 2012 GAM	-BY-GAN	ME STATISTI	CS								
9/9 at Denver 1 1 4 74 18.5 27 0 1 4 4.0 9/16 NY. JETS 1 1 7 79 11.3 25 0 1 9 9.0 9/23 at Oakland 1 0 7 87 12.4 20 1 0 0 0.0 10/7 PHILADELPHIA 1 1 7 86 12.3 20 0 0 0 0 0.0 10/11 at Tennessee 1 1 4 20 5.0 7 0 0 0 0 0.0 10/21 at Cincinnati 1 1 7 96 13.7 23 0 2 13 6.5 10/28 WASHINGTON 1 1 4 38 9.5 14 0 0 0 0.0 11/4 at NY. Giants 1 0 2 19 9.5 12 0 0 0 0.0 11/18 BALTIMORE INACTIVE			R	ECEIVING					F	USHING		
9/16 NY. JETS 1 1 7 79 11.3 25 0 1 9 9.0 9/23 at Oakland 1 0 7 87 12.4 20 1 0 0 0.0 10/7 PHILADELPHIA 1 1 7 86 12.3 20 0 0 0 0 0.0 10/1 at Tennessee 1 1 4 20 5.0 7 0 0 0 0 0.0 10/21 at Cincinnati 1 1 7 96 13.7 23 0 2 13 6.5 10/28 WASHINGTON 1 1 4 38 9.5 14 0 0 0 0 0.0 11/4 at NY. Giants 1 0 2 19 9.5 12 0 0 0 0 0.0 11/4 INACTIVE	• •										Lg	TE
9/23 at Oakland 1 0 7 87 12.4 20 1 0 0 0.0 10/7 PHILADELPHIA 1 1 7 86 12.3 20 0 0 0 0 0.0 10/11 at Tennessee 1 1 4 20 5.0 7 0 0 0 0.0 10/21 at Cincinnati 1 1 7 96 13.7 23 0 2 13 6.5 10/28 WASHINGTON 1 1 4 38 9.5 14 0 0 0 0.0 11/4 at N.Y. Giants 1 0 2 19 9.5 12 0 0 0 0.0 11/12 KANSAS CITY INACTIVE											4	(
10/7 PHILADELPHIA 1 1 7 86 12.3 20 0 0 0 0.0 10/11 at Tennessee 1 1 4 20 5.0 7 0 0 0 0 0.0 10/21 at Cincinnati 1 1 7 96 13.7 23 0 2 13 6.5 10/28 WASHINGTON 1 1 4 38 9.5 14 0 0 0 0 0.0 11/14 at N.Y. Giants 1 0 2 19 9.5 12 0 0 0 0 0.0 11/12 KANSAS CITY INACTIVE 11/18 BALTIMORE INACTIVE											9	(
10/11 atTennessee 1 1 4 20 5.0 7 0 0 0 0.0 10/21 at Cincinnati 1 1 7 96 13.7 23 0 2 13 6.5 10/28 WASHINGTON 1 1 4 38 9.5 14 0 0 0 0 0.0 11/14 at NY. Giants 1 0 2 19 9.5 12 0 0 0 0.0 11/12 KANSAS CITY INACTIVE 11/18 BALTIMORE INACTIVE											0	(
10/21 at Cincinnati 1 1 7 96 13.7 23 0 2 13 6.5 10/28 WASHINGTON 1 1 4 38 9.5 14 0 0 0 0 0.0 11/4 at N.Y. Giants 1 0 2 19 9.5 12 0 0 0 0.0 11/12 KANSAS CITY INACTIVE 11/12 BALTIMORE INACTIVE											0	- 1
10/28 WASHINGTON 1 1 4 38 9.5 14 0 0 0 0.0 11/4 at N.Y. Giants 1 0 2 19 9.5 12 0 0 0 0 0.0 11/12 KANSAS CITY INACTIVE 11/18 BALTIMORE INACTIVE 11/25 at Cleveland INACTIVE											0	(
11/4 at N.Y. Giants 1 0 2 19 9.5 12 0 0 0 0.0 11/12 KANSAS CITY INACTIVE 11/18 BALTIMORE INACTIVE 11/25 at Cleveland INACTIVE											13	(
11/12 KANSAS CITY INACTIVE 11/18 BALTIMORE INACTIVE 11/25 at Cleveland INACTIVE											0	(
11/18 BALTIMORE INACTIVE 11/25 at Cleveland INACTIVE		1	υ 2	19	9.5			Ü	Ü	0.0	0	(
11/25 at Cleveland INACTIVE												
12/2 at Baltimore 1 1 5 58 11.b 34 U 1 4 4.U												
											4	(
12/9 SAN DIEGO 1 1 4 35 8.8 14 1 0 0 0.0											0	(
12/16 at Dallas											0	(
12/23 CINCINNATI 1 1 5 97 19.4 60t 1 0 0 0.0											0 7	(
12/30 CLEVELAND 1 1 2 22 11.0 13 1 2 [-6] (-3.0) SEASON TOTALS 13 10 66 787 11.9 60t 5 7 24 3.4											13	(
	U.ALV	10				000						
PUNT RETURNS KICKOFF RE Date Opponent No FC Yds Avg Lg TD No Yds Avg	nnoner*	No "				ΤD		No			TURNS Lg	TI
Date upponent no FC tas avg Lg ID no tas avg 3/9 at Denver 2 0 23 11.5 23 0 0 0.0											Lg O	- 11
9/16 N.Y. JETS 1 0 10 10.0 10 0 0 0 0.0											0	
9/23 at Oakland 2 1 22 11.0 22 0 0 0.0											0	
											0	
											0	(
10/11 at Tennessee 3 0 10 3.3 4 0 0 0 0.0 10/21 at Cincinnati 3 0 10 3.3 9 0 0 0 0.0									- 11			(

FOOTBALL STAFF

ANTONIO BROWN

				D	UNT RETU	RNS				V	ICKOFF RE	THENC	_
ate Op	ponent	No	FC	Yds	Avg	rns Lg	TD		No	Yds	Avg	Lg	1
	ASHINGTON	3	0	25	8.3	18	0		0	0	0.0	0	
	N.Y. Giants	0	0	0	0.0	0	0		0	0	0.0	0	
	NSAS CITY	Ü	Ü	U	0.0	U		ACTIVE	U	· ·	0.0	Ü	
	LTIMORE							ACTIVE					
	Cleveland	_	0	9	4.0			ACTIVE		0	0.0	0	
	Baltimore	5			1.8	6	0		0		0.0	0	
	N DIEGO	1	3	0	0.0	0	0		0	0	0.0	0	
	Dallas	3	1	51	17.0	29	0		0	0	0.0	0	
	NCINNATI	2	1	6	3.0	11	0		0	0	0.0	0	
2/30 CL	EVELAND	1	1	10	10.0	10	0		0	0	0.0	0	
EASON TO	ITALS	27	8	183	6.8	29	0		0	0	0.0	0	
Brown	's 2011 GAME	-BY-	GAME S	TATISTIC	S								
				R	ECEIVING					R	USHING		
ate Op	ponent	GP	GS	Rec	Yds	Avg	Lg	TD	No	Yds	Avg	Lg	
/11 at	Baltimore	1	0	2	14	7.0	15	0	0	0	0.0	0	
/18 SE	ATTLE	1	0	4	67	16.8	19	0	1	1	1.0	1	
	Indianapolis	1	0	4	75	18.8	21	0	0	0	0.0	0	
0/2 at	Houston	1	0	5	67	13.4	23	0	1	8	8.0	8	
	NNESSEE	1	0	2	23	11.5	17	0	1	10	10.0	10	
	CKSONVILLE	1	0	1	16	16.0	16	0	0	0	0.0	0	
	Arizona	1	0	7	102	14.6	20	0	0	0	0.0	0	
	W ENGLAND	1	0	9	67	7.4	19	1	0	0	0.0	0	
		1	0	5	109	21.8	32	0	0	0		0	
	LTIMORE										0.0		
	Cincinnati	1	1	5	86	17.2	21	0	0	0	0.0	0	
	Kansas City	1	0	4	81	20.3	34	0	2	5	2.5	3	
	NCINNATI	1	0	2	67	33.5	45	0	1	9	9.0	9	
	EVELAND	1	1	5	151	30.2	79t	1	0	0	0.0	0	
12/19 at	San Francisco	1	1	5	59	11.8	24	0	0	0	0.0	0	
12/24 ST.	LOUIS	1	0	3	34	11.3	19	0	1	8	8.0	8	
1/1 at	Cleveland	1	0	6	90	15.0	40	0	0	0	0.0	0	
EASON TO	ITALS	16	3	69	1,108	16.1	79t	2	7	41	5.9	10	
POSTSEA	SON NO												
	Denver	1	0	5	70	14.0	25	0	1	18	18.0	18	_
	ON TOTALS	1	0	5	70	14.0	25	0	1	18	18.0	18	
									_				
ate Op	ponent	No	FC	Yds	UNT RETU		TD		No	Yds	ICKOFF RE		
	•			7	Avg	Lg				103	Avg	Lg	
	Baltimore	2	1		3.5	6	0		3		34.3	41	
	ATTLE	4	0	56	14.0	41	0		1	23	23.0	23	
	Indianapolis	4	1	65	16.3	37	0		0	0	0.0	0	
	Houston	1	2	33	33.0	33	0		2	44	22.0	25	
	NNESSEE	0	2	0	0.0	0	0		2	83	41.5	52	
	CKSONVILLE	4	2	9	2.3	14	0		1	34	34.0	34	
	Arizona	2	1	47	23.5	31	0		3	66	22.0	30	
LO/30 NE	W ENGLAND	2	1	12	6.0	10	0		3	81	27.0	34	
L1/6 BA	LTIMORE	2	0	21	10.5	13	0		1	25	25.0	25	
.1/13 at	Cincinnati	3	1	15	5.0	7	0		3	69	23.0	26	
	Kansas City	0	1	0	0.0	0	0		0	0	0.0	0	
	NCINNATI	3	4	65	21.7	60t	1		0	0	0.0	0	
	EVELAND	0	1	0	0.0	0	0		1	21	21.0	21	
	San Francisco	2	2	(-10)	(-5.0)	0	0		3	85	28.3	36	
	LOUIS	1	4	5	5.0	5	0		1	30	30.0	30	
	Cleveland	0	3	0	0.0	0	0		3	73	24.3	28	
		30	2 6	325	10.8	60t	1		27	737	24.3 27.3	28 52	
		20	20	325	10.8	DUT	1		21	rar	27.3	52	
/1 at EASON TO	IALS												
EASON TO	SON												_
EASON TO		0	3	0	0.0	0	0		0	0	0.0	0	

.		
St	*	
3		 30
47.4	4745	47

ANTONIO BROWN

-/101	wn's 2010 GAM		ARINE O							_			
.		c.p.			ECEIVING			TD			USHING		
Date	Opponent	GP	GS	Rec	Yds	Avg	Lg	TD	No	Yds	Avg	Lg	1
9/12	ATLANTA		0			0.0		CTIVE	0		0.0		
9/19	at Tennessee	1	0	0	0	0.0	0	0	0	0	0.0	0	
9/26	at Tampa Bay	1	0	0	0	0.0	0	0	0	0	0.0	0	
10/3	BALTIMORE	1	0	1	6	6.0	6	0	0	0	0.0	0	
10/17	CLEVELAND							CTIVE					
10/24								CTIVE					
10/31								ACTIVE					
11/8	at Cincinnati							CTIVE					
11/14								CTIVE					
L1/21		1	0	1	21	21.0	21	0	0	0	0.0	0	
11/28								ACTIVE					
L2/5	at Baltimore	1	0	3	26	8.7	11	0	0	0	0.0	0	
12/12	CINCINNATI	1	0	3	27	9.0	12	0	0	0	0.0	0	
12/19	N.Y. JETS	1	0	2	15	7.5	16	0	0	0	0.0	0	
12/23	CAROLINA	1	0	2	20	10.0	13	0	0	0	0.0	0	
1/2	at Cleveland	1	0	4	52	13.0	26	0	0	0	0.0	0	
EASO	N TOTALS	9	0	16	167	10.4	26	0	0	0	0.0	0	
OCT.	CEACON												
	SEASON	_	0		75	25.0		0		0	0.0		
L/15	BALTIMORE	1		3			58		0			0	
L/23	N.Y. JETS	1	0	1	14	14.0	14	0	0	0	0.0	0	
2/6	vs. Green Bay	1	0	1	1	1.0	1	0	0	0	0.0	0	
POSTS	EASON TOTALS	3	0	5	90	18.0	58	0	0	0	0.0	0	
				Р	UNT RETU	RNS				KI	CKOFF RE	TURNS	
Date	Opponent	No	FC	Yds	Avg	Lg	TD		No	Yds	Avg	Lg	
9/12	ATLANTA							CTIVE					
9/19	at Tennessee	1	0	21	21.0	21	0		2	107	53.5	89t	
9/26	at Tampa Bay	0	0	0	0.0	0	0		3	67	22.3	25	
10/3	BALTIMORE	0	0	0	0.0	0	0		2	45	22.5	25	
10/17		U	U		0.0	U		CTIVE		73	LL.J	23	
10/24								CTIVE					
10/31								ACTIVE					
11/8	at Cincinnati							ACTIVE					
11/0 11/14													
		_	0		0.4	20		ACTIVE			0.0		
11/21		7	0	66	9.4	20	0		0	0	0.0	0	
11/28								ACTIVE		_		_	
12/5	at Baltimore	2	1	11	5.5	11	0		0	0	0.0	0	
12/12		2	0	1	0.5	1	0		2	40	20.0	24	
12/19		1	0	4	4.0	4	0		4	57	14.3	24	
12/23	CAROLINA	4	0	3	0.8	9	0		2	45	22.5	27	
1/2	at Cleveland	2	0	4	2.0	7	0		2	36	18.0	27	
EASO	N TOTALS	19	1	110	5.8	21	0		17	397	23.4	89t	
POSTS	SEASON												
				Р	UNT RETU	RNS				KI	CKOFF RE	TURNS	
Date	Opponent	No	FC	Yds	Avg	Lg	TD		No	Yds	Avg	Lg	
1/15	BALTIMORE	2	0	16	8.0	12	0		4	85	21.3	27	
1/23	N.Y. JETS	0	0	0	0.0	0	0		3	68	22.7	27	
2/6	vs. Green Bay	4	0	5	1.3	2	0		4	88	22.0	38	
USTS	EASON TOTALS	6	0	21	3.5	12	0		11	241	21.9	38	
		0744											
Bro	wn's CAREER T	UIALS											
	LAR SEASON												
REGU				R	ECEIVING					R	USHING		
REGU			GS	Rec	Yds	Avg	Lg	TD	No	Yds	Avg	Lg	
	Team	GP	63	ĸec									
'ear													
'ear	Pittsburgh	9	0	16	167	10.4	26	0	0	0	0.0	0	
/ear 2010 2011	Pittsburgh Pittsburgh	9 16	0	16 69	167 1,108	10.4 16.1	26 79t	0 2	0 7	0 41	0.0 5.9	0 10	
ear 2010 2011 2012	Pittsburgh Pittsburgh Pittsburgh	9 16 13	0 3 10	16 69 66	167 1,108 787	10.4 16.1 11.9	26 79t 60t	0 2 5	0 7 7	0 41 24	0.0 5.9 3.4	0 10 13	
/ear 2010	Pittsburgh Pittsburgh Pittsburgh Pittsburgh	9 16	0	16 69	167 1,108	10.4 16.1	26 79t	0 2	0 7	0 41	0.0 5.9	0 10	

NFL Totals

54 27

261 3,561

13.6

79t

15

21

69

3.3

13 0

ANTONIO BROWN

Bro	vn's Careei	RTOTALS	(Contin	ued)								
REGU	LAR SEASON											
				Pl	JNT RETU	RNS			K	ICKOFF RE	TURNS	
Date	Opponent	No	FC	Yds	Avg	Lg	TD	No	Yds	Avg	Lg	TD
2010	Pittsburgh	19	1	110	5.8	21	0	17	397	23.4	89t	1
2011	Pittsburgh	30	26	325	10.8	60t	1	27	737	27.3	52	0
2012	Pittsburgh	27	8	183	6.8	29	0	0	0	0.0	0	0
2013	Pittsburgh	32	23	409	12.8	67t	1	1	16	16.0	16	0
MEL 4-	4-1-	400	FO	4 007	0.5	C74	-	45	4 4 5 0	25.0	004	4

Career Special Teams Tackles (2): 2 in '10.

Additional Statistics: Attempted his first career pass, an incompletion, at Cincinnati on 10/21/12...attempted a pass at Baltimore on 12/2/12 that was intercepted...completed his first career pass, at N.Y. Jets on 10/13/13, a 15-yarder to RB Felix Jones.

				RE	CEIVING					ı	RUSHING		
Year	Team	GP	GS	Rec	Yds	Avg	Lg	TD	No	Yds	Avg	Lg	TD
2010	Pittsburgh	3	0	5	90	18.0	58	0	0	0	0.0	0	0
2011	Pittsburgh	1	0	5	70	14.0	25	0	1	18	18.0	18	0
NFL To	tals	4	0	10	160	16.0	58	0	1	18	18.0	18	0
				B.11	NT BETH	DUC					//C//OFF B	ETUDNIC	
				PU	NT RETU	RNS					KICKOFF R	ETURNS	
Date	Opponent	No	FC	PU Yds	NT RETU Avg	RNS Lg	TD		No	Yds	KICKOFF R Avg	ETURNS Lg	TD
Date 2010	Opponent Pittsburgh	No 6	FC				TD 0		No 11				TD
				Yds	Avg	Lg				Yds	Avg	Lg	
2010	Pittsburgh Pittsburgh	6	0	Yds 21	Avg 3.5	Lg	0		11	Yds 241	Avg 21.9	Lg 38	0

REGULAR-SEASON SINGLE-GAME HIGHS:

Receptions: 12, vs. Minnesota (in London), 9/29/13; Receiving Yards: 196, vs. Chicago, 9/22/13; Receiving Avg. (Min. 4 Rec.): 30.2, vs. Cleveland, 12/8/11; Receiving Touchdowns: 2, two times, last vs. Detroit, 11/17/13; Rushing Attempts: 2, three times, last vs. Cleveland, 12/30/12; Rushing Yards: 13, at Cincinnati, 10/21/12; Rushing Long: 13, at Cincinnati, 10/21/12; Rushing Long: 13, at Cincinnati, 10/21/12.



JUSTIN BROWN WR

HEIGHT: 6-3 WEIGHT: 209 COLLEGE: Oklahoma BORN: March 10, 1991 BIRTHPLACE: Wilmington, Del. HOW ACQUIRED: D6a-'13 (#186) NFLEXPERIENCE: 1st year

(0-0/0-0): Signed a Reserve/Future contract with the Steelers on December 31, 2013... signed to the Steelers' practice squad on September 1, 2013...released by the Steelers on August 31, 2013... originally drafted by the Steelers with their first of two selections in the sixth round (186th overall) of the 2013 NFL Draft.

2013

(0-0): Spent the entire season on the Steelers' practice squad.

COLLEGE

Transferred to Oklahoma for the 2012 season after playing for Penn State from

2009-11...started 39-of-49 games, registering 146 receptions for 1,926 yards with eight receiving touch-downs...recorded 637 yards on 71 career punt returns (9.0 avg.) with one touchdown...majored in communications. 2012 (Oklahoma): Started all 13 games at wide receiver in his only season at Oklahoma...named All-Big 12 Honorable Mention as a wide receiver and returner by the coaches...led the team in punt returns and punt return yards while ranking second on the team in all-purpose yards (1,121), receptions (73), receiving yards (879) and receiving touchdowns (5)... tied a school record with 15 catches and set a careerhigh with 146 receiving yards against Oklahoma State. 2011 (Penn State): Started 11 games...finished No.

JUSTIN BROWN

20 in career receiving yards (1,047) in program history...was the only player to have at least one catch in every game...finished second on the team with 35 receptions for 517 receiving yards with two receiving touchdowns...led the team with 27 punt returns for 220 yards, and was third with 737 all-purpose yards. 2010 (Penn State): Started eight games...finished third on the team with 33 receptions for 452 yards with one receiving touchdown. 2009 (Penn State): Played in 10 games...had five receptions for 78 yards.

PERSONAL

Attended Concord High School (Wilmington, Del.)...earned all-state honors as a wide receiver and defensive back...recorded 27 catches for 500 yards with 11 receiving touchdowns his senior season...Rivals.com named him a four-star recruit and the top prep player in Delaware in 2008... as a junior, was named first-team all-state at defensive back and second-team all-state at wide receiver, as well as first-team all-county at wide receiver, defensive back and punter...son of Joel and Iris Brown...has two older brothers, Joel and Jeremiah...Jeremiah played football at California University of Pennsylvania and cousin, Christian LeMay, played quarterback at Georgia...Full name: Justin Gabriel Brown.



BRYANT BROWNING G

HEIGHT: 6-4 WEIGHT- 325 **COLLEGE:** Ohio State BORN: June 26, 1988 BIRTHPLACE: Cleveland, Ohio HOW ACQUIRED: FA-'13 NFL EXPERIENCE: 1st year

(1-0/0-0): Signed a Reserve/Future contract with the Steelers on December 31, 2013... added to the Steelers' practice squad on December 19, 2013...released by the Buffalo Bills on November 25, 2013...added to the Bills' practice squad on October 15, 2013...released by the New York Giants on August 31, 2013...signed with the Giants on January 8, 2013...added to the Cleveland Browns' practice squad on October 22, 2012...released by the Carolina Panthers on October 16, 2012...placed on the Panthers' Reserve/ Injured List due to a wrist injury on December 17, 2011...added to the Panthers' practice squad on September 1, 2012...released by the Panthers on August 31, 2012...added to the Panthers' active roster on December 2, 2011...added to the Panthers' practice squad on September 6, 2011...released by the Panthers on September 4, 2011...acquired by the Panthers off of waivers (St. Louis Rams) on August 7, 2011... released by the Rams on August 6, 2011...originally signed with the Rams as an undrafted rookie free agent on July 29, 2011.

2013

(0-0): Spent time on both the Bills' and Steelers' practice squads.

(0-0): Spent time on the Panthers' and Browns' 2012 practice squads.

(1-0): Saw action in one game with the Pan-2011 thers (12/11 vs. Atlanta) and was inactive for one game...added to the Panthers' active roster on December 2, 2011...placed on the team's Reserve/Injured List due to a wrist injury on December 17, 2011.

Appeared in 52 games, making 40 starts... COLLEGE was a four-year letterman...majored in business marketing. 2010: Helped block for a rushing attack that finished 14th in the nation. 2009: Earned All-Big Ten Conference honorable mention honors.

Attended Glenville High School (Cleve-PERSONAL land, Ohio)...a two-year starter on the offensive line...selected to play in the Big 33 Game...

was a team captain and was named all-league, allcounty, all-district and All-Ohio...helped lead his team to the regional finals his final two seasons...lettered three years in both football and track...son of Robert and Valerie Browning.



CHRIS CARTER LB

HEIGHT: 6-1 WEIGHT: 248 COLLEGE: Fresno State BORN: April 6, 1989

BIRTHPLACE: Fontana, Calif. HOW ACQUIRED: D5-'11 (#162) NFL EXPERIENCE: 4th year

[29-4/0-0]: Placed on the team's Reserve/ Injured List with an abdominal injury on November 15, 2012...placed on the Steelers' Reserve/Injured List with a hamstring injury on January 4, 2012... originally drafted by the Steelers in the fifth round [162nd overall] of the 2011 NFL Draft.

[13-1]: Saw action in 13 games with one start... 2013 started at ROLB for Jarvis Jones (Illness) 12/22 at Green Bay...inactive for three games [10/13 at N.Y. Jets, 10/27 at Oakland and 11/10 vs. Buffalo)...recovered his first career fumble...had a career-high five special teams tackles (two, 9/22 vs. Chicago, and one, 9/8 vs. Tennessee, 10/20 vs. Baltimore and 12/8 vs. Miami).

 12/29 vs. Cleveland: Recovered his first career fumble that was forced by DE Brett Keisel.

[8-3]: Appeared in eight games and made 2012 three starts before being placed on the team's Reserve/Injured List with an abdominal injury on November 15, 2012...made the first start of his career at ROLB in place of injured LB James Harrison in the season opener at Denver (9/9)...finished the season with six tackles...also registered three special teams tackles (one, 9/16 vs. N.Y. Jets, 10/11 at Tennessee and 11/12 vs. Kansas City).

- 9/23 at Oakland: Recorded a career-high four tackles.
- ◆ 10/11 at Tennessee: Left the game in the second quarter with a hamstring injury and did not return.
- 10/21 at Cincinnati: Inactive due to a hamstring injury.

(8-0/0-0): Saw action in eight games...inactive 2011 due to a hamstring injury 9/11 at Baltimore, 10/2 at Houston, 12/4 vs. Cincinnati, 12/8 vs. Cleveland, 12/19 at San Francisco, 12/24 vs. St. Louis and 1/1 at Cleveland...had one tackle on defense (10/30 vs. New England) and one special teams tackle (10/23 at Arizona)...placed on the team's Reserve/Injured List with a hamstring injury on January 4, 2012

 9/25 at Indianapolis: Saw action on special teams in his first career game.

- ◆ 10/30 vs. New England: Recorded his first career QB pressure.
- ◆ 11/27 at Kansas City: Left the game in the fourth quarter with a hamstring injury and did not return.

Started 38-of-49 games (32 at defensive COLLEGE end, six at outside linebacker), including

his last 26 at defensive end...recorded 205 tackles (116 solo) with 19.5 sacks (115 yards) and 38 tackles for loss (175 yards)...caused seven fumbles and recovered two...deflected one pass...tied for seventh in Fresno State history with 19.5 sacks...tied for seventh on the school's season record chart with 11 sacks in 2010...ranks fifth on the school's season records list with 16.5 tackles for loss in 2010...majored in philosophy/pre-law. 2010: Started all 13 games at DE... All-Western Athletic Conference first-team selection... named the WAC Defensive Player of the Year by the conference's coaches...recipient of Fresno State's Most Valuable Player and Most Valuable Lineman (Defense) awards...ranked seventh on the team with 55 tackles (32 solo), including 11 sacks (63 yards) and 16.5 tackles for loss (93 yards)...led the WAC and tied for ninth in the country in sacks per game (0.85)...tied for second in the conference and 24th in the nation in tackles for loss per game (1.27)...led a unit that finished ninth in the country in sacks per game (2.85)...caused four fumbles, tying for 15th in the nation in that category...tied for seventh on the school's season-record chart with 11 sacks in 2010. 2009: Started all 13 games at DE...All-Western Athletic Conference first-team selection... recipient of Fresno State's Most Valuable Lineman Award (Defense)...ranked fifth on the team with 47 tackles (34 solo) with five sacks (36 yards) and 13 tackles for loss (51 yards)...placed fourth in the conference in tackles for loss...tied for fifth in the WAC in sacks...caused two fumbles and recovered one... deflected one pass. 2008: Started 12-of-13 games... an All-Western Athletic Conference second-team selection at linebacker...began the season at outside linebacker before moving to the defensive line...ranked second on the team with 88 tackles (38 solo) with 3.5 sacks (16 yards) and 6.5 tackles for loss (25 yards)... tied for 10th in the conference in tackles and 16th in

CHRIS CARTER

sacks. 2007: Played in 10 games as a true freshman at defensive end...recorded 15 tackles (12 solo) with two tackles for loss (six yards)...caused one fumble and recovered one...made his collegiate debut with a three-yard tackle for loss vs. Sacramento State.

PERSONAL

Attended Henry J. Kaiser High School (Fontana, Calif.)...inducted into the San

Bernardino Hall of Fame...nominated for Old Spice Red Zone Player of the Year...all-state third-team selection... All-CIF, All-County and All-Area choice...named Defensive Most Valuable Player of his league...led Kaiser to a 10-3 overall record while registering 106 tackles with 21 sacks as a senior...collected 89 tackles with 13 sacks and a blocked punt while helping Kaiser to a 10-3 overall record as a junior...rated a three-star prospect by *Scout.com.*.. earned Academic All-State honors in high school...son of are LeGenia and David Carter...has one brother, David and one sister, Sadia...brother, David Carter, played defensive tackle for the UCLA Bruins (2006-2010) and played for the Dallas Cowboys last season...in 2012, he and former teammate Jonathan Dwyer co-hosted a mentoring dinner for a group of student-athletes from Perry High School in Pittsburgh...Full name: Chris Darnell Carter.

Date	Opponent	GP	GS	T	AT	TOT	Sacks	Yds	Int/Yds	PD	FF	FR
9/8	TENNESSEE	1	0	0	0	0	0.0	0.0	0/0	0	0	0
9/16	at Cincinnati	1	0	0	0	0	0.0	0.0	0/0	0	0	0
9/22	CHICAGO	1	0	0	0	0	0.0	0.0	0/0	0	0	0
9/29	vs. Minnesota	1	0	0	0	0	0.0	0.0	0/0	0	0	0
10/13	at N.Y. Jets						INACTIVE					
10/20	BALTIMORE	1	0	0	0	0	0.0	0.0	0/0	0	0	0
10/27	at Oakland						INACTIVE					
11/3	at New England	1	0	0	0	0	0.0	0.0	0/0	0	0	0
11/10	BUFFALO						INACTIVE					
11/17	DETROIT	1	0	0	0	0	0.0	0.0	0/0	0	0	0
11/24	at Cleveland	1	0	0	0	0	0.0	0.0	0/0	0	0	0
11/28	at Baltimore	1	0	0	0	0	0.0	0.0	0/0	0	0	0
12/8	MIAMI	1	0	0	0	0	0.0	0.0	0/0	0	0	0
12/15	CINCINNATI	1	0	0	0	0	0.0	0.0	0/0	0	0	0
12/22	at Green Bay	1	1	1	0	1	0.0	0.0	0/0	0	0	0
12/29	Cleveland	1	0	0	0	0	0.0	0.0	0/0	0	0	1
SEASOI	N TOTALS	13	1	1	0	1	0.0	0.0	0/0	0	0	1

Cart	er's 2012 GAM	E-BY-GA	ME STATI	STICS								
Date	Opponent	GP	GS	T	AT	TOT	Sacks	Yds	Int/Yds	PD	FF	FR
9/9	at Denver	1	1	1	0	1	0.0	0.0	0/0	0	0	0
9/16	N.Y. JETS	1	1	0	1	1	0.0	0.0	0/0	0	0	0
9/23	at Oakland	1	1	1	3	4	0.0	0.0	0/0	0	0	0
10/7	PHILADELPHIA	1	0	0	0	0	0.0	0.0	0/0	0	0	0
10/11	at Tennessee	1	0	0	0	0	0.0	0.0	0/0	0	0	0
10/21	at Cincinnati						INACTIVE					
10/28	WASHINGTON	1	0	0	0	0	0.0	0.0	0/0	0	0	0
11/4	at N.Y. Giants	1	0	0	0	0	0.0	0.0	0/0	0	0	0
11/12	KANSAS CITY	1	0	0	0	0	0.0	0.0	0/0	0	0	0
11/18	BALTIMORE					RESE	RVE/INJURE	D LIST				
11/25	at Cleveland					RESEI	RVE/INJURE	D LIST				
12/2	at Baltimore					RESEI	RVE/INJURE	D LIST				
12/9	SAN DIEGO					RESE	RVE/INJURE	D LIST				
12/16	at Dallas					RESE	RVE/INJURE	D LIST				
12/23	CINCINNATI					RESE	RVE/INJURE	D LIST				
12/30	CLEVELAND					RESEI	RVE/INJURE	D LIST				
SEASO	N TOTALS	8	3	2	4	6	0.0	0.0	0/0	0	0	0

Cart	t er's 2011 GAME	E-BY-GA	ME STATI	STICS								
Date	Opponent	GP	GS	T	AT	TOT	Sacks	Yds	Int/Yds	PD	FF	FR
9/11	at Baltimore						INACTIVE					
9/18	SEATTLE						INACTIVE					
9/25	at Indianapolis	1	0	0	0	0	0.0	0.0	0/0	0	0	0
10/2	at Houston						INACTIVE					

CHRIS CARTER

Date	Opponent	GP	GS	T	AT	TOT	Sacks	Yds	Int/Yds	PD	FF	FR
10/9	TENNESSEE	1	0	0	0	0	0.0	0.0	0/0	0	0	0
10/16	JACKSONVILLE	1	0	0	0	0	0.0	0.0	0/0	0	0	0
10/23	at Arizona	1	0	0	0	0	0.0	0.0	0/0	0	0	0
10/30	NEW ENGLAND	1	0	1	0	1	0.0	0.0	0/0	0	0	0
11/6	BALTIMORE	1	0	0	0	0	0.0	0.0	0/0	0	0	0
11/13	at Cincinnati	1	0	0	0	0	0.0	0.0	0/0	0	0	0
11/27	at Kansas City	1	0	0	0	0	0.0	0.0	0/0	0	0	0
12/4	CINCINNATI						INACTIVE					
12/8	CLEVELAND						INACTIVE					
12/19	at San Francisco						INACTIVE					
12/24	ST. LOUIS						INACTIVE					
1/1	at Cleveland						INACTIVE					
SEASO	N TOTALS	8	0	1	0	1	0.0	0.0	0/0	0	0	0
POSTS	EASON											
1/8	at Denver					RESE	RVE/INJURED	LIST				
DOCTOR	ASON TOTALS	0	0	0	0	0	0.0	0.0	0/0	0	0	0

Cart	ter's CAREER	TOTALS										
REGU	LAR SEASON											
Date	Opponent	GP	GS	T	AT	TOT	Sacks	Yds	Int/Yds	PD	FF	FR
2011	Pittsburgh	8	0	1	0	1	0.0	0.0	0/0	0	0	0
2012	Pittsburgh	8	3	2	4	6	0.0	0.0	0/0	0	0	0
2013	Pittsburgh	13	1	1	0	1	0.0	0.0	0/0	0	0	1
CAREE	R TOTALS	29	4	4	4	8	0.0	0.0	0/0	0	0	1

Career Special Teams Tackles (9): 1 in '11, 3 in '12 and 5 in '13.

PUSI	SEASUN
Date	Onnone

2011 Pittsburgh RESERVE/INJURED LIST NFL TOTALS 0 0 0 0 0.0 0.0 0/0 0 0	Date	Opponent	GP	GS	T	AT	TOT	Sacks	Yds	Int/Yds	PD	FF	FR
NFL TOTALS 0 0 0 0 0 0.0 0.0 0/0 0 0	2011	Pittsburgh					RESE	RVE/INJUR	ED LIST				
	NFL TO	TALS	0	0	0	0	0	0.0	0.0	0/0	0	0	0

REGULAR-SEASON SINGLE-GAME HIGHS:

Total Tackles: 4, at Oakland, 9/23/12; Solo Tackles: 1, three times, last at Oakland, 9/23/12; Assisted Tackles: 3, at Oakland, 9/23/12; Special Teams Tackles: 2, vs. Chicago, 9/22/13.



DANNY COALE WR

HEIGHT: 6-0 WEIGHT: 187 COLLEGE: Virginia Tech BORN: June 27, 1988 BIRTHPLACE: Lexington, Va. HOW ACQUIRED: FA-'14 NFL EXPERIENCE: 1st year

(0-0/0-0): Signed a Reserve/Future contract with the Steelers on January 28, 2014... released from the Indianapolis Colts' practice squad on September 26, 2013...signed to the Indianapolis practice squad on September 19, 2013...released from the Dallas Cowboys' practice squad on September 17, 2013...signed to the Cowboys' practice squad on September 1, 2013...released by the Cowboys on August 31, 2013...signed a contract with the Cowboys' practice squad on December 31, 2012...released from the Cowboys' prac-

tice squad on November 26, 2012...signed to the Cowboys' practice squad on September 1, 2012...released by the Cowboys on August 31, 2012...signed a four-year contract with the Cowboys on June 11, 2012...originally drafted by the Cowboys in the fifth round (152nd overall) of the 2012 NFL Draft.

2013

(0-0): Spent time on both the Cowboys' and Colts' practice squads.

DANNY COALE

2012 (0-0): Began training camp on the Active/PUP List with a foot injury before being activated on August 4, 2012...released prior to the start of the regular season and spent the majority of his rookie season on the Cowboys' practice squad...suffered a torn ACL in practice and missed the remainder of the season after being placed on the Reserve/Injured List on November 26, 2012.

Played in 55 career games...finished his COLLEGE career with 165 receptions for 2,658 yards and eight touchdowns...his reception and receiving yardage totals are the second-most in school history...also rushed 13 times for 61 yards...registered 13 career punts for 565 yards and returned 10 punts for 74 yards... graduated with a degree in finance in the fall of 2010 and is currently working towards a second degree in marketing management. 2011: Started all 14 games and finished with 60 catches for 904 yards and three touchdowns...his 904 yards were most on the team and his 60 receptions were second...became the first Hokie player to earn the James Tatum Award, presented to the ACC's top senior football student-athlete...logged over 800 snaps on offense and 82 snaps on special teams... also punted 13 times for 565 yards (43.5 yard average) with a long of 61 yards...named ACC Receiver of the Week for his performance against Georgia Tech, registering two catches for a game-high 97 yards and one touchdown...named the ACC Co-Specialist of the Week after punting four times for 190 yards (47.5 yard average) against North Carolina...averaged 46.2 yards on six punts in the ACC Championship Game against Clemson, including two punts of 60 or more yards and three punts downed inside the 20-yard line...his punts of 61 and 60

yards against Clemson were the second and third-longest punts in ACC title game history...tied a career high with eight catches for 117 yards in the Sugar Bowl against Michigan. 2010: Started all 14 games...finished second on the team in both receptions (39) and receiving yards [732]...finished with six receptions for a career-high 143 yards and one touchdown against Florida State in the ACC Championship Game...named to the 2010-11 ACC Academic Honor Roll. 2009: Appeared in all 13 games and made 12 starts...recorded 30 receptions for 614 uards and two touchdowns...led all wide receivers with 559 regular-season snaps...registered his first career touchdown on a 36-yard reception against Duke. 2008: Started all 14 games...led the team with 36 receptions and finished second on the squad with 408 receiving yards. 2007: Redshirted.

Graduate of Episcopal High School PERSONAL (Alexandria, Va.)...played wide receiver, defensive back, punt returner and kick returner... also handled the place-kicking and punting duties... finished his prep career with 109 catches for 2,367 yards and 33 touchdowns...three-time all-state selection, including first-team honors as a junior and a senior...caught 27 passes for 564 yards and nine touchdown as a senior while also scoring two return touchdowns...finished with 27 catches for 780 yards and 14 touchdowns as a junior...also intercepted four passes and returned one for a score during his junior season...earned first-team all-state honors in lacrosse... son of Jimmy and Kathy Coale...married to Natalie, who is the daughter of former Steelers offensive lineman Tunch Ilkin...Full name: Daniel Kinsman Coale.



JORDAN DANGERFIELD S

HEIGHT: 5-11 WEIGHT: 200 COLLEGE: Towson BORN: Dec. 25, 1990 BIRTHPLACE: Elmont, N.Y. How acquired: FA-'14 NFL Experience: 1st year

(0-0/0-0): Signed a Reserve/Future contract with the Steelers on January 10, 2013... released by the Buffalo Bills on August 30, 2013... originally signed with the Bills as an undrafted rookie free agent on April 29, 2013.

2013

(0-0): Not on an NFL roster.

COLLEGE

Played in 39 games with 31 starts for Towson (2010-12) and Hofstra (2009)...

member of Towson's 2012 CAA co-championship team...

JORDAN DANGERFIELD

named Towson's Defensive Player of the Year and a team captain in 2011 and 2012...named Towson's Male Athlete of the Year in 2011...graduated with a degree in sport management with a minor in business. 2012 (Towson): Started 10 games...finished fourth on the team with 69 tackles...added six pass breakups, one forced fumble and one fumble recovery. 2011 (Towson): Earned first-team All-CAA and All-ECAC...started all 10 games...led the team with 93 tackles...recorded two interceptions, two forced fumbles and two fumble recoveries. 2010 (Towson): Saw action in 11 games, making 10 starts...led the team with 96 tackles and led all CAA defensive backs with 8.7 tackles per game... added five pass breakups. 2009 (Hofstra): Saw action

in eight games with one start...totaled 23 tackles...led the team with two interceptions.

PERSONAL

Attended Royal Palm Beach High School (Royal Palm Beach, Fla.)....was part of a district championship team three times...earned second-team All-Florida honors, named All-County and first-team All-Area accolades as a senior...totaled 40 tackles, broke up seven passes and had four interceptions during his senior season...selected to play in the 2008 Outback Steakhouse Senior Bowl...also competed in track and field...son of David and Erica Dangerfield...Full name: Jordan Isaac-Aldon Dangerfield.



BRYCE DAVIS TE/LS

HEIGHT: 6-3 WEIGHT: 245 COLLEGE: Central Oklahoma BORN: June 6, 1989 BIRTHPLACE: Duncan, Okla. HOW ACQUIRED: FA-'14 NFLEXPERIENCE: 1st year

(0-0/0-0): Signed a Reserve/Future contract with the Steelers on January 3, 2014...released by the Cincinnati Bengals on August 31, 2013...signed to the Bengals' roster on January 7, 2013...re-signed to the Bengals' practice squad on November 27, 2012... released from the Bengals' practice squad on September 4, 2012...added to the Bengals' practice squad on September 1, 2012...released by the Bengals on August 31, 2012...originally signed with the Bengals on May 5, 2012 as an undrafted rookie free agent.

2013

(0-0): Not on an NFL roster.

2012

(0-0): Spent time on the Bengals' practice squad.

Played 31 games at Division II Central Oklahoma as both a tight end and a long snapper...finished his career with 66 receptions for 772 yards and eight touchdowns...registered at least one reception in each of the final 15 games of his career...majored in kinesiology. 2011: Played in 11 games and registered 44 receptions for 560 yards and four touchdowns...his receiving yardage and touchdown totals led the team and 44 receptions were good for

third on the squad...recorded at least one catch in each game, including seven three-plus catch performances... registered a career-high 105 receiving yards against Northeastern State...tied a school record with a careerhigh 11 receptions against Lindenwood in his final collegiate game. 2010: Played in nine games, missing the first two contests of the season with an injury... earned honorable mention All-Lone Star Conference North Division honors at tight end and was a secondteam selection at long snapper...finished the season with 13 catches for 89 yards and a pair of touchdowns... nine of his 13 catches came over the final four games of the season. 2009: Played in seven games and registered three catches for 57 yards, two of which went for touchdowns. 2008: Planned to redshirt before playing in the final five games of the season...registered six catches for 66 yards, including a season-high four catches for 44 yards against Southeastern Oklahoma in his collegiate debut.

PERSONAL

Graduate of Duncan High School (Duncan, Okla.)...class 5A all-district selec-

tion in football...also lettered in baseball and basketball...son of Brent and Caroline Davis...Full name: Bryce Wayne Davis.



DAVID DECASTRO G

HEIGHT: 6-5 WEIGHT: 316 COLLEGE: Stanford BORN: Jan. 11, 1990 BIRTHPLACE: Bellevue, Wash. HOW ACQUIRED: D1-'12 (#24) NFL EXPERIENCE: 3rd year

[19-18/0-0]: Activated from the Reserve/Injured; Designated for Return List on November 26, 2012...placed on the Reserve/Injured; Designated for Return List on September 7, 2012 with a knee injury...drafted by the Steelers in the first round [24th overall] of the 2012 NFL Draft.

2013

(15-15): Started 15 games at RG...inactive due to a right ankle injury 11/3 at New England.

- 9/22 vs. Chicago: Helped block for QB Ben Roethlisberger to throw for 406 yards.
- 9/29 at Minnesota (London): Helped block for a Steelers' offense that controlled the football for 36:27.
- 10/27 at Oakland: Left the game in the fourth quarter with a right ankle injury and did not return.
- 11/17 vs. Detroit: Was part of an offensive line that allowed just one sack in 45 pass attempts.
- 11/24 at Cleveland: Was part of an offensive line that helped control the football for 33:39.
- 11/28 at Baltimore: Was part of an offensive line that didn't allow a single sack.
- 12/22 at Green Bay: Was part of an offensive line that helped block for RB Le'Veon Bell to record his first 100-yard game.
- 12/29 vs. Cleveland: Was part of an offensive line that allowed only one sack.

2012 (4-3): Appeared in four games at RG and started three of them...activated from the Reserve/Injured; Designated for Return List on November 26, 2012...placed on the Reserve/Injured; Designated for Return List on September 7, 2012 due to a knee injury suffered during the preseason.

- 12/2 at Baltimore: Dressed but did not play.
- 12/9 vs. San Diego: Saw action on special teams in his first career game.
- 12/16 at Dallas: Started at RG for the first time in his career...helped block for a Steelers' offense to gain 388 net yards.
- 12/23 vs. Cincinnati: Started at RG for the second consecutive contest.

 12/30 vs. Cleveland: Made his third straight start at RG but left the game in the second quarter with a stinger and did not return.

Started all 39 games at right guard... COLLEGE finished his career with 316 knockdowns, 68 touchdown-resulting blocks and a blocking consistency grade of 91.63%...grade of 96.88% in 2011 was the highest mark by any offensive lineman (since consistency grades were kept in 1985) in Pac-12 Conference history...named a first-team All-American selection by The NFL Draft Report, Walter Camp, Associated Press, Sporting News, American Football Coaches Association and Football Writers Association, and was an All-Pac 12 first-team selection in 2011...named a second-team All-American by The NFL Draft Report in 2010 and earned All-Pac 10 Conference honors... earned All-Pac 10 Conference honorable mention honors in 2009...majored in management, science and engineering. 2011: Was a first-team All-American selection by The NFL Draft Report, Walter Camp, Associated Press, Sporting News, American Football Coaches Association and Football Writers Association...named National Blocker of the Year by The NFL Draft Report, setting the conference season-record with a 96.88% grade for blocking consistency...the All-Pac 12 Conference first-team choice and Outland Trophy finalist registered career-bests with 31 touchdown-resulting blocks (second-highest in the major college ranks) while recording 138 knockdowns...behind his stellar blocking, the front wall allowed just 11 quarterback sacks, but none were charged to him...held his blocking assignments to a nation-low total of 14 tackles (six solo), no sacks, no pressures and no stops behind the line of scrimmage...had at least 10 knockdowns in nine games and received a perfect grade for blocking consistency (100%) twice (vs. Colorado and Washington). 2010: Was a second-team All-American selection by The NFL Draft Report, as he set a then school season-record with a blocking consistency grade of 90.15% while starting all 13 games at right guard... received All-Pac 10 Conference accolades...was part of an offensive line that ranked second in the nation in fewest sacks allowed (six)...recorded 99 knock-

DAVID DECASTRO

downs and 20 touchdown-resulting blocks...one of five players to earn the Frank Rehm Award for outstanding play in the Big Game vs. California. 2009: Took over right guard duties, starting every game and was named an All-Pac 10 Conference honorable mention...graded 87.72% for blocking consistency, producing 17 touchdown-resulting blocks...added 79 knockdowns as the team averaged 427.62 yards per game in total offense and ranked 11th in the major college ranks in scoring (35.46 ppg). 2008: Did not see action, retaining freshman eligibility.

PERSONAL
Attended Bellevue High School (Bellevue, Wash.)...was an all-state performer on the offensive line, and ranked third in the nation among centers, according to Scout.com...ESPN rated the lineman as the nation's seventh-best center, while Rivals.com had him ranked 11th...Super Prep rated him the third-best overall prospect in the state of Washington, with Scout.com and Rivals.com placing

him sixth overall in the state...the Super Prep All-American added all-state honors and was the recipient of the King County Lineman of the Year Award as a senior... helped lead his team to the state title his junior season...went on to play in the Offense-Defense All-American Game following his senior season...also competed in track, throwing shot put, an event where he captured the 2008 Washington State 3A champion with a throw of 59-3...also won the district (58-4) and the King County 3A League (58-1 ½) titles, as well...graduated with a 4.06 grade point average...son of Jennifer and Colin DeCastro...both parents are from South Africa...father's side of the family were competitive rugby players...Full name: David Michael DeCastro.

DeC	astro's Career Totals		
Year	Team	GP	GS
2012	Pittsburgh	4	3
2013	Pittsburgh	15	15
CAREE	R TOTALS	19	18



HEBRON FANGUPO DT

HEIGHT: 6-0 WEIGHT: 324

COLLEGE: Brigham Young BORN: July 19, 1985 BIRTHPLACE: Orange County, Calif. HOW ACQUIRED: W-'12 (from Seattle) NFLEXPERIENCE: 2nd year

[5-0/0-0]: Claimed by the Steelers off waivers (from Seattle) on December 29, 2012... released by the Seahawks on December 28, 2012... added to the Seahawks' active roster on December 20, 2012...added to the Seahawks' practice squad on September 11, 2012...released by the Houston Texans on August 31, 2012...originally signed with the Texans as an undrafted rookie free agent on May 14, 2012.

2013 (4-0)(Pit): Saw action in four games...inactive for 10 contests...dressed but did not play 9/16 at Cincinnati and 11/17 vs. Detroit...saw his first action as a Steeler 11/24 at Cleveland.

[1-0](Sea/Pit): Released by the Seahawks on December 28, 2012...spent the first 15 weeks on the Seahawks' practice squad before being promoted to the active roster on December 20, 2012.

12/23 vs. San Francisco: Played in his first career game.

 12/30 vs. Cleveland: Inactive after being claimed off of waivers by Pittsburgh on December 29, 2012.

Attended BYU (2011), USC (2009-2010) COLLEGE and Mt. San Antonio Junior College [2007-2008]...majored in sociology. 2011 (BYU): Earned letterman honors...named second-team All-Independent by Phil Steele and earned FBS All-Independent honorable mention honors...played in all 13 games, making 10 starts...recorded 26 tackles, six TFLs and two pass breakups...was part of a defense that finished 14th in the FBS in fewest yards allowed per game. 2010 (USC): Saw action in seven games, recording four tackles. 2009 (USC): Transferred to USC after playing two years for Mt. San Antonio Junior College...served as a backup defensive tackle...broke his left ankle vs. Washington State and missed the final nine games of the season...granted a redshirt. 2008 (MSATC): Named All-Central Conference second-team...

HEBRON FANGUPO

had 47 tackles, 15 TFLs and six sacks...helped school play in its second consecutive championship game. **2007 (MSATC):** Made All-Mission Conference first-team while making 24 tackles and two sacks.

Division IX first team as a senior...after high school, served in the Philippines Manila Mission for the LDS Church...son of Layinia and Taulanga Fangupo...married to Rebekah...they have one son, Taulanga...Full name: Hebron "Loni" Fangupo...pronounced (Hee-bron, Lawnie, Fang-ooh-po).

PERSONAL

Attended Santa Ana High School (Santa Ana, Calif.)...named 2003 All-CIF

Date	Opponent	GP	GS	T	AT	TOT	Sacks	Yds	Int/Yds	PD	FF	FR
9/8	TENNESSEE			•			INACTIVE					
9/16	at Cincinnati					D	ID NOT PLAY					
9/22	CHICAGO						INACTIVE					
9/29	vs. Minnesota						INACTIVE					
10/13	at N.Y. Jets						INACTIVE					
10/20	BALTIMORE						INACTIVE					
10/27	at Oakland						INACTIVE					
11/3	at New England						INACTIVE					
11/10	BUFFALO						INACTIVE					
11/17	DETROIT					D	ID NOT PLAY	•				
11/24	at Cleveland	1	0	0	0	0	0.0	0.0	0/0	0	0	0
11/28	at Baltimore	1	0	0	0	0	0.0	0.0	0/0	0	0	0
12/8	MIAMI	1	0	0	0	0	0.0	0.0	0/0	0	0	0
12/15	CINCINNATI	1	0	0	0	0	0.0	0.0	0/0	0	0	0
12/22	at Green Bay						INACTIVE					
12/29	Cleveland						INACTIVE					
STEELE	ERS TOTALS	4	0	0	0	0	0.0	0.0	0/0	0	0	0

Date	Opponent	GP	GS	T	AT	TOT	Sacks	Yds	Int/Yds	PD	FF	FR
9/9	at Arizona					PR	ACTICE SQ	UAD				
9/16	DALLAS					PR	ACTICE SQ	UAD				
9/24	GREEN BAY					PR	ACTICE SQ	UAD				
9/30	at St. Louis					PR	ACTICE SQ	UAD				
10/7	at Carolina					PR	ACTICE SQ	UAD				
10/14	NEW ENGLAND					PR	ACTICE SQ	UAD				
10/18	at San Francisco					PR	ACTICE SQ	UAD				
10/28	at Detroit					PR	ACTICE SQ	UAD				
11/4	MINNESOTA					PR	ACTICE SQ	UAD				
11/11	N.Y. JETS					PR	ACTICE SQ	UAD				
11/25	at Miami					PR	ACTICE SQ	UAD				
12/2	at Chicago					PR	ACTICE SQ	UAD				
12/9	ARIZONA					PR	ACTICE SQ	UAD				
12/16	at Buffalo					PR	ACTICE SQ	UAD				
12/23	SAN FRANCISCO	1	0	0	0	0	0.0	0.0	0/0	0	0	0
12/30	CLEVELAND						INACTIVE					
SEASO	N TOTALS	1	0	0	0	0	0.0	0.0	0/0	0	0	0

Fan	gupo's CARI	EER TOTALS	S									
Year	Team	GP	GS	Т	AT	TOT	Sacks	Yds	Int/Yds	PD	FF	FR
2012	Seattle/Pittsb	urgh 1	0	0	0	0	0.0	0.0	0/0	0	0	0
2013	Pittsburgh	4	0	0	0	0	0.0	0.0	0/0	0	0	0
NFL To	tals	5	0	0	0	0	0.0	0.0	0/0	0	0	0
Steele	Steelers Totals 4		0	0	0	0	0.0	0.0	0/0	0	0	0



RAMON FOSTER 6

HEIGHT: 6-6 WEIGHT: 325 COLLEGE: Tennessee BORN: Jan. 7, 1986 BIRTHPLACE: Henning, Tenn. HOW ACQUIRED: FA-'09 NFL EXPERIENCE: 6th year

[72-57/4-4]: Re-signed to a three-year contract on March 11, 2013...signed his one-year restricted free agent tender on April 7, 2012...originally signed with the Steelers as an undrafted rookie free agent on April 27, 2009.

- 2013 (15-15): Started 15 games at LG...inactive due to an ankle injury 11/17 vs. Detroit.
- 9/22 vs. Chicago: Helped block for a Steelers offense that gained 459 total net yards.
- 9/29 vs. Minnesota (London): Left the game in the second quarter with a chest injury and did not return.
- 10/13 at N.Y. Jets: Was part of an offensive line that protected QB Ben Roethlisberger to help him record his highest passer rating of the season (113.8).
- 10/20 vs. Baltimore: Helped block for a Steelers' rushing attack to gain 141 yards.
- 10/27 at Oakland: Left the game in the second quarter with a concussion and did not return.
- 11/10 vs. Buffalo: Left the game with a right ankle injury in the third quarter and did not return.
- 11/24 at Cleveland: Was part of an offensive line that didn't allow a sack.
- 11/28 at Baltimore: Was part of an offensive line that blocked for touchdown drives on three of the last four possessions.
- 12/22 at Green Bay: Was part of an offensive line that helped block for Steelers' rushers to gain a season-high 151 yards.
- 12/29 vs. Cleveland: Was part of an offensive line that allowed less than one sack for the third straight game.
- **2012 (16-16):** One of only two players to start all 16 games on the offensive line...marked the first time he started all 16 games in his career... started the first 13 games of the season at RG and the last three at LG...also saw action at RT due to injuries.
- 9/9 at Denver: Left the game in the second quarter with an eye injury and did not return.

- 9/16 vs. N.Y. Jets: Helped block for a Pittsburgh offense that controlled the ball for 36:36.
- 9/23 at Oakland: Helped block for QB Ben Roethlisberger to throw for a season-high 384 yards and four touchdowns...was part of an offensive line that only allowed one sack in 49 passing attempts.
- 10/7 vs. Philadelphia: Blocked for a Steelers' offense that controlled the football for 33:31.
- 10/11 at Tennessee: Helped block for a Steelers offense that scored touchdowns on drives of 80 and 82 yards.
- 10/28 vs. Washington: Part of an offensive line that did not allow a quarterback sack.
- 11/4 at N.Y. Giants: Blocked for a Steelers offense that gained 330+ net yards for the seventh-consecutive game...Steelers' rushing attack gained 158 yards on the ground.
- 11/12 vs. Kansas City: Played in his 50th career game, starting at RG.
- 11/18 vs. Baltimore: Helped block for a Steelers' offense that outgained the Ravens 311-to-200.
- 11/25 at Cleveland: Part of an offensive line that allowed only one sack in 34 pass attempts.
- 12/2 at Baltimore: Helped block for a Steelers' offense that controlled the football for 34:21.
- 12/16 at Dallas: Started at LG...helped block for a Steelers' offense that scored touchdowns on three drives of 60+ yards.
- 12/23 vs. Cincinnati: Started at LG, the 40th start of his career.
- 12/30 vs. Cleveland: Started at LG...moved to RT in the second half due to injuries to G David DeCastro and RT Kelvin Beachum.

[15-14/1-1]: Played in 15 games, starting 14 [13 at RG and one at LG]...saw increased playing time due to injured RG Doug Legursky... helped block for a Steelers' offense to gain 372.3 total net yards per game and for QB Ben Roethlisberger to throw for 4,077 yards and 21 touchdowns.

9/18 vs. Seattle: Started at LG in place of injured

RAMON FOSTER

Chris Kemoeatu...helped block for the Steelers' offense to gain 421 total yards.

- 10/2 at Houston: Made his second start of the season, this time at RG in place of injured G Doug Legursky...helped block for a Steelers' rushing attack to gain 118 yards on the ground.
- 10/9 vs. Tennessee: Helped block for Steelers' rushers to gain 174 yards.
- 10/16 vs. Jacksonville: Started his third consecutive game at RG...helped block for Steelers' rushers to gain 185 yards, including RB Rashard Mendenhall's 146 yards and one touchdown.
- 10/23 at Arizona: Helped block for the Steelers' offense to gain 445 total yards and for QB Ben Roethlisberger to throw for 361 yards and three touchdowns.
- 10/30 vs. New England: Started at RG...helped block for the Steelers' offense to gain 427 total yards and for Roethlisberger to throw for a season-high 365 yards and two touchdowns.
- 11/6 vs. Baltimore: Started at RG...helped block for Roethlisberger to throw for 330 yards and one touchdown.
- 11/13 at Cincinnati: Played in his 35th career game, making his 20th career start at RG...helped block for the Steelers' offense to gain 328 total yards.
- 12/4 vs. Cincinnati: Started at RG...left the game in the third quarter with an ankle injury and did not return.
- 12/8 vs. Cleveland: Started at RG...helped block for the Steelers' offense to gain 416 total yards.
- 12/24 vs. St. Louis: Started at RG...helped block for the Steelers offense to gain 377 total yards.
- 1/1 at Cleveland: Started at RG...helped block for the Steelers' offense to gain 360 total yards.
- AFC Wild Card Game 1/8 at Denver: Made his fourth consecutive postseason start at RG.

(12-8/3-3): Played in 12 games, starting eight on the offensive line...saw increased playing time due to injuries to G Chris Kemoeatu and G Trai Essex...started the final eight games at G...helped block for Steelers' rushers to gain 120.3 yards per game on the ground...started all three postseason contests at right guard...helped block for Steelers' rushers to gain 121.0 yards per game during the postseason and for Roethlisberger to throw for 622

- yards and four touchdowns...inactive for first two games of the season.
- 9/26 at Tampa Bay: Made his season debut on the offensive line...helped block for a Steelers' rushing attack that gained 201 yards on the ground...was part of an offensive line that did not commit any penalties or allow a sack.
- 10/17 vs. Cleveland: Played in his third consecutive game on the offensive line...helped block for Steelers' rushers to gain 121 yards on the ground...was part of an offensive line that did not allow a sack for the second time of the season.
- 11/14 vs. New England: Made his first start of the season at LG for the injured Kemoeatu...helped block for Roethlisberger to throw for a season-high 387 yards and three touchdowns and for the offense to gain 425 yards.
- 11/21 vs. Oakland: Started at RG...helped block for Steelers' rushers to gain 162 yards on the ground and for the Steelers' offense to gain 431 yards of total offense.
- 11/28 at Buffalo: Made his third consecutive start on the offensive line...helped block for Steelers' rushers to gain a season-high 206 yards rushing.
- 12/12 vs. Cincinnati: Helped block for Steelers' rushers to gain 123 yards on the ground and for Roethlisberger to throw for 258 yards.
- 12/19 vs. N.Y. Jets: Helped block for Steelers' rushers to gain 147 yards on the ground.
- 12/23 vs. Carolina: Helped block for the Steelers' offense to gain 408 yards of total offense...helped block for Steelers' rushers to gain 115 yards on the ground and for Roethlisberger to throw for 320 yards and one touchdown.
- 1/2 at Cleveland: Made his eighth consecutive start at RG...helped block for the Steelers' offense to gain 418 total yards.
- AFC Divisional Game 1/15 vs. Baltimore: Played in his first career postseason game, starting at RG.
- AFC Championship Game 1/23 vs. N.Y. Jets: Helped block for Mendenhall to rush for 121 yards and one touchdown...was part of an offensive line that didn't commit a penalty.
- Super Bowl XLV 2/6 vs. Green Bay: Helped block for Steelers' rushers to gain 126 yards on the ground and for the Steelers' offense to gain 387 total yards.

RAMON FOSTER

[14-4]: Played in 14 games and made his debut at LG against the Baltimore Ravens in Week 11...started four games for the injured Chris Kemoeatu...also served as the third tight end... dressed but did not play in the first two games of the season.

- 9/27 at Cincinnati: Made his NFL debut as the third tight end following an injury to David Johnson.
- 10/4 vs. San Diego: Saw action as a reserve on the offensive line as a guard...saw action as a reserve in the next five games.
- 11/22 at Kansas City: Saw action at LG in place of the injured Kemoeatu.
- 11/29 at Baltimore: Made his first career start in place of the injured Kemoeatu...marked the first time of the season the offensive line did not allow a sack...saw action as a reserve in the next two games.
- 12/20 vs. Green Bay: Made his second start of the season replacing the injured Kemoeatu...provided protection for Roethlisberger to complete 29-of-46 passes (63.0 pct.) for 503 yards and three touchdowns.
- 1/3 at Miami: Made his third consecutive start (fourth overall) at LG...paved the way for Mendenhall to rush for 94 yards on 20 attempts (4.7 avg.) with a long of 36 and Willie Parker to rush for 91 yards on 12 attempts (7.6 avg.) with a long of 34.

Was a three-year starter who earned Freshman All-SEC honors in 2005 after stepping in at left guard and right tackle due to injuries... primarily started at right tackle his final three seasons... played in a career total of 44 games...four-year letterman...graduated with a bachelor's degree in sociology.

2008: Played and started in all 12 games...named one of the team's captains...recorded one unassisted tackle. 2007: Played and started in all 14 games... recognized for excellence with All-SEC second-team nod by Rivals.com...Vols led country with only four sacks allowed...starting quarterback Erik Ainge was sacked just three times in 519 pass attempts, setting

major college record for minimum 300 attempts...team's combined 534 pass attempts meant opponents sacked UT quarterbacks once every 133.5 attempts...suffered broken thumb in pregame warmups before Vanderbilt contest, but still played entire game and did not miss any snaps rest of season...led to him being named to All-May Day Team by ESPN analyst Mark May...played both tackle and guard positions...helped Tennessee offense produce a 3,000-yard passer, 1,000-yard rusher and 1,000-yard receiver. 2006: Played in 11 games...part of offensive line unit that allowed only 19 sacks (third fewest in the league) against 415 pass attempts (second-most in the league). 2005: Played in seven games with two starts...six of his 2005 appearances were versus SEC competition...for his efforts, earned Freshman All-SEC nod by league coaches... started at left guard in collegiate debut against UAB after injuries at center position forced veteran Rob Smith to fill that void...saw action along the offensive front at LSU...shared 2005 Harvey Robinson Award as most improved offensive player in spring practice with David Ligon. 2004: Redshirted.

PERSONAL
Attended Ripley High School (Ripley, Tenn.)...older brother Renardo Foster played offensive tackle for the Atlanta Falcons and St. Louis Rams...son of Wyvonia Morgan...married to Kesha, with two sons, Ramon Jr. and Myles...Full name: Ramon Sentell Foster.

Fost	er's Career Totals		
REGUI	LAR SEASON		
Year	Team	GP	GS
2009	Pittsburgh	14	4
2010	Pittsburgh	12	8
2011	Pittsburgh	15	14
2012	Pittsburgh	16	16
2013	Pittsburgh	15	15
NFL To	tals	72	57
росто	EASON		
Year	Team	GP	GS
2010	Pittsburgh	3	3
2011	Pittsburgh	1	1
MICH T-	4-1-		



TERENCE GARVIN LB

HEIGHT: 6-3 WEIGHT: 221 COLLEGE: West Virginia BORN: Jan. 1, 1991 BIRTHPLACE: Baltimore, Md. HOW ACQUIRED: FA-'13 NFL EXPERIENCE: 2nd year

PRO

(15-1/0-0): Signed with the Steelers as an undrafted rookie free agent on May 6, 2013.

[15-1]: Saw action in 15 games with one start [12/22 at Green Bay]...inactive 12/29 vs. Cleveland due to a knee injury...recorded nine special teams tackles (two, 9/29 vs. Minnesota (London), and one, 9/22 vs. Chicago, 10/13 at N.Y. Jets, 10/27 at Oakland, 11/24 at Cleveland, 12/8 vs. Miami, 12/15 vs. Cincinnati and 12/22 at Green Bay).

Played in 47 games, making 37 starts... saw action at safety and at outside linebacker...Associated Press honorable mention All-Big 12 selection...finished his career with 235 tackles [21.5 TFL), 10.5 sacks and 11 passes defensed...also forced three fumbles and recovered four...majored in interdisciplinary studies. 2012: Started all 13 games...led the team with six sacks and tied for the team lead with two fumble recoveries finished second on the team with 11.5 TFLs and his 77 total tackles placed him third on the squad...set or tied single-game career highs against Syracuse on 12/2 with three TFLs, two sacks, one forced fumble, one fumble recovery and one pass breakup...also set a season-high with six solo tackles against the Orange...set a career-high with two sacks against Baylor on 9/29...recorded eight stops (five solo) against James Madison on 9/15...finished with a career-high eight assisted tackles and a season-high 12 total tackles in the season opener against Marshall

on 9/1. 2011: Started 11 games...missed one game due to a head injury and one game due to a knee injury...registered 72 tackles...finished fourth on the team with 3.5 sacks and tied for second on the squad with a pair of interceptions...finished with a career-high and game-high 14 tackles (nine solo) against Pitt on 11/25...finished with a team-high six solo tackles against Louisville on 11/5...recorded a game-high and season-high 1.5 sacks and 1.5 TFLs against Connecticut on 10/8...registered six tackles, one interception and one sack against Bowling Green on 10/1...finished with nine tackles and recorded his first career interception, which he returned for a touchdown, against Maryland on 9/17. 2010: Started all 13 games...thirdteam All-Big East selection by Phil Steele....finished the season with 76 tackles, 4.5 TFLs and one sack... also had one forced fumble, a pair of fumble recoveries and four passes defensed...finished with seven tackles against South Florida on 10/14...tied for the team-lead with seven tackles against UNLV on 10/9...finished with seven tackles and a pass breakup against Marshall on 9/10...registered a season-high 10 tackles against Coastal Carolina on 9/4. 2009: Saw action in 10 games as a freshman...finished the season with 10 tackles.

PERSONAL

Attended Loyola Blakefield High School
[Baltimore, Md.]...all-state selection at
defensive back...selected to play in the Maryland Crab
Bowl, the state's all-star game...finished his senior
season with 32 tackles and two interceptions...son of
Terry and Pat Garvin...Full name: Terence Damian Garvin.

Garv	<mark>/in's</mark> 2013 GAME	-BY-GA	ME STATI	STICS								
Date	Opponent	GP	GS	T	AT	TOT	Sacks	Yds	Int/Yds	PD	FF	FR
9/8	TENNESSEE	1	0	0	0	0	0.0	0.0	0/0	0	0	0
9/16	at Cincinnati	1	0	0	0	0	0.0	0.0	0/0	0	0	0
9/22	CHICAGO	1	0	0	0	0	0.0	0.0	0/0	0	0	0
9/29	vs. Minnesota	1	0	0	0	0	0.0	0.0	0/0	0	0	0
10/13	at N.Y. Jets	1	0	0	0	0	0.0	0.0	0/0	0	0	0
10/20	BALTIMORE	1	0	0	0	0	0.0	0.0	0/0	0	0	0
10/27	at Oakland	1	0	0	0	0	0.0	0.0	0/0	0	0	0
11/3	at New England	1	0	0	0	0	0.0	0.0	0/0	0	0	0
11/10	BUFFALO	1	0	0	0	0	0.0	0.0	0/0	0	0	0
11/17	DETROIT	1	0	0	0	0	0.0	0.0	0/0	0	0	0
11/24	at Cleveland	1	0	0	0	0	0.0	0.0	0/0	0	0	0
11/28	at Baltimore	1	0	0	0	0	0.0	0.0	0/0	0	0	0

TERENCE GARVIN

Garv	<mark>in's</mark> 2013 GAN	ME-BY-GA	ME STATI	STICS (C	Continued)							
Date	Opponent	GP	GS	Т	AT	TOT	Sacks	Yds	Int/Yds	PD	FF	FR
12/8	MIAMI	1	0	0	0	0	0.0	0.0	0/0	0	0	0
12/15	CINCINNATI	1	0	1	0	1	0.0	0.0	0/0	0	0	0
12/22	at Green Bay	1	1	0	0	0	0.0	0.0	0/0	0	0	0
12/29	Cleveland						INACTIVE					
SEASON	N TOTALS	15	1	1	0	1	0.0	0.0	0/0	0	0	0

Career Special Teams Tackles (9): 9 in '13.



WILLIAM GAY CB

HEIGHT: 5-10 WEIGHT: 190 COLLEGE: Louisville BORN: Jan. 1. 1985 BIRTHPLACE: Tallahassee, Fla. HOW ACQUIRED: FA-'13 NFLEXPERIENCE: 8th year

(112-63/8-3): Signed a three-year contract with the Steelers on March 4, 2013...released by the Arizona Cardinals on March 1, 2013...signed a two-year contract with the Cardinals as an unrestricted free agent (from Pittsburgh) on March 25, 2012... re-signed a one-year contract with the Steelers on August 4, 2011...re-signed a one-year contract by the Steelers on April 16, 2010...originally drafted by the Steelers in the fifth round (170th overall) of the 2007 NFL Draft...has never missed a game in his NFL career, and his 112 consecutive games played is the longest current streak in the NFL for cornerbacks.

[16-11](Pit): Played in all 16 games, making 11 starts...finished fourth on the team in tackles (67) and pass breakups (9)...tied for second on the team with two forced fumbles...scored his first career touchdown in the regular season, a 21-yard interception return 11/24 at Cleveland.

- 9/22 vs. Chicago: Led the defensive backs with nine tackles...added one forced fumble, the sixth of his career.
- 9/29 vs. Minnesota (London): Played in his 100th career game and 100th consecutive game.
- 11/10 vs. Buffalo: Recorded a team-high and season-high 10 tackles.
- 11/24 at Cleveland: Returned an interception 21 yards for a touchdown to make it 27-3 late in the fourth quarter...marked the longest interception return of his career and the first he returned for a touchdown... marked his sixth career interception during the regular

season...sacked and forced a fumble of QB Jason Campbell that was recovered by S Will Allen and returned to the Cleveland four-yard line...the Steelers scored on the next play to go ahead, 20-3...marked his seventh career forced fumble in the regular season and fourth as a Steeler...marked his fifth sack of his career, fourth as a Steeler and first since 12/2/12 at N.Y. Jets when he played for the Arizona Cardinals.

- 12/8 vs. Miami: Tied for the lead in tackles (5) for defensive backs.
- 2012 (16-15) (Ari): Started 15-of-16 games at cornerback, recording 60 tackles, two interceptions and eight pass breakups...added a career-high three forced fumbles (single-season career-high), one fumble recovery and one sack.
- 9/9 vs. Seattle: Led the defensive backs with seven tackles and added one forced fumble in his Cardinals debut...marked his third career forced fumble.
- 9/16 at New England: Tied for the lead among the defensive backs with five tackles.
- 9/23 vs. Philadelphia: Led the defensive backs with six tackles.
- 10/14 vs. Buffalo: Recovered RB Fred Jackson's fumble on the first play of the game, his third career fumble recovery in the regular season.
- 10/29 vs. San Francisco: Led the defensive backs with five solo tackles.
- 11/4 at Green Bay: Recorded his first interception of the season, picking off QB Aaron Rodgers on the first play of the second quarter.

WILLIAM GAY

- 11/18 at Atlanta: Picked off QB Matt Ryan in the first quarter for his second interception of the season... led the defensive backs with six tackles and had one forced fumble, the fourth of his career.
- 12/2 at N.Y. Jets: Recorded his first sack of the season and the fourth of his career, taking down QB Mark Sanchez for a nine-yard loss in the third quarter.
- 12/30 at San Francisco: Forced his third fumble of the season on RB LaMichael James in the third quarter...marked his fifth career forced fumble.
- 2011 [16-15/1-1] (Pit): Started 15-of-16 games at cornerback in the regular season, and started the lone postseason contest...totaled 56 tackles, two interceptions and 13 passes defensed...added one fumble recovery.
- ♦ 9/11 at Baltimore: Had one special teams tackle.
- 11/6 vs. Baltimore: Recorded the second fumble recovery of his career when LB James Harrison sacked and stripped QB Joe Flacco.
- 11/13 at Cincinnati: Recorded the second interception of his career, picking off QB Andy Dalton with 2:27 left in the fourth quarter...added a team-high three pass breakups.
- 12/8 vs. Cleveland: Recorded his second interception of the season and third of his career.
- AFC Wild Card Game 1/8 at Denver: Finished second among defensive backs with five tackles.
- [16-4/3-2](Pit): Saw action at CB and on spe-2010 cial teams for all 16 regular-season games, starting four...finished with 46 tackles, a career-high two sacks and one forced fumble...led the team with 15 pass breakups...added a career-high 13 special teams tackles (two, 9/26 at Tampa Bay, 10/3 vs. Baltimore and 11/21 vs. Oakland, and one, 9/12 vs. Atlanta, 10/17 vs. Cleveland, 10/24 at Miami, 11/8 at Cincinnati, 11/28 at Buffalo, 12/12 vs. Cincinnati and 12/23 vs. Carolina)...saw action in all three postseason contests, starting two of them...posted his first career postseason touchdown as he scooped up a Jets' fumble and returned it 19 yards for a touchdown late in the first half in the AFC Championship Game...finished the postseason with seven tackles and tied for the team-high in pass breakups with three.
- 9/26 at Tampa Bay: Recorded his first sack of the season and the second sack of his career, taking down QB Josh Freeman for a seven-yard loss.

- 11/8 at Cincinnati: Had three QB pressures and had three pass breakups...blocked a punt on the Bengals' first possession of the game, which was the first punt blocked by the Steelers since LB Andre Frazier blocked a punt at Washington on Nov. 3, 2008.
 - 11/28 at Buffalo: Forced a fumble on RB Fred Jackson, the second of his career...led the team with four pass breakups.
- 12/12 vs. Cincinnati: Posted an eight-yard sack in the second quarter on QB Carson Palmer, his second sack of the season and third of his career.
- AFC Divisional Game 1/15 vs. Baltimore: Saw significant action in place of injured CB Bryant McFadden...
 was part of a defense that held the Ravens to 125 yards passing and forced three turnovers.
- AFC Championship Game 1/23 vs. N.Y. Jets: Made his first career start in the secondary in the postseason...posted his first career postseason touchdown as he scooped up a Jets' fumble and returned it 19 yards for a touchdown late in the first half...marked his first career postseason fumble recovery.
- Super Bowl XLV 2/6 vs. Green Bay: Made his second career postseason start in the secondary.
- 2009 (16-14) (Pit): Started 14-of-16 games at cornerback...led the team with a career-high 16 pass breakups...also recorded a career-high 91 tackles and his first career sack...added five special teams tackles (one, 9/10 vs. Tennessee, 10/4 vs. San Diego, 10/25 vs. Minnesota, 11/15 vs. Cincinnati and 1/3 at Miami).
- 9/20 at Chicago: Recorded 10 tackles, marking the first time he recorded double-digit tackles in a single game in his career.
- 10/4 vs. San Diego: Led the team with three pass break ups.
- 10/11 at Detroit: Recorded his first career sack, taking down QB Daunte Culpepper for a five-yard loss.
- 10/25 vs. Minnesota: Recorded 11 solo tackles, marking the second time of the season he recorded 10+ tackles in a game.
- 11/29 at Baltimore: Recorded a career-high 12 solo tackles...added his first career forced fumble.
- 12/6 vs. Oakland: Left the game with a head injury in the fourth quarter and did not return.
- [16-4/3-0](Pit): Saw action in all 16 contests, making four starts (vs. San Diego, vs. Cincinnati, at New England and vs. Dallas)...totaled 38

WILLIAM GAY

tackles, one interception and 11 pass breakups in the regular season...added nine special teams tackles in the regular season (two, 11/3 at Washington, and one 9/7 vs. Houston, 10/5 at Jacksonville, 10/19 at Cincinnati, 11/20 vs. Cincinnati, 11/30 at New England, 12/7 vs. Dallas and 12/21 at Tennessee)...saw action in all three postseason contests, recording one tackle on defense and one tackle on special teams...added one fumble recovery on special teams in the postseason.

- 10/19 at Cincinnati: Saw extensive action in the secondary after injuries to Troy Polamalu and Bryant McFadden.
- ◆ 11/16 vs. San Diego: Made his first career start at CB.
- 12/14 at Baltimore: Registered his first career interception at the end of the game to secure the Steelers' victory, picking off QB Joe Flacco.
- AFC Divisional Game 1/11 vs. San Diego: Recovered his first career postseason fumble on special teams on S Eric Weddle's muffed punt in the third quarter.
- Super Bowl XLIII 2/1 vs. Arizona: Had one solo tackle and added one special teams tackle.

2007 [16-0/1-0] (Pit): Played in all 16 regularseason games and the lone postseason contest...totaled five tackles, two pass breakups and one fumble recovery...added 11 special teams tackles (two, 9/23 vs. San Francisco and 12/17 vs. Jacksonville, and one, 9/30 at Arizona, 10/7 vs. Seattle, 10/21 at Denver, 11/5 vs. Baltimore, 11/18 at N.Y. Jets, 12/9 at New England and 12/30 at Baltimore).

- 9/9 at Cleveland: Saw action at CB in his first NFL game...recorded his first career fumble recovery.
- 10/21 at Denver: Registered his first two career tackles on defense.
- AFC Wild Card Game 1/5 vs. Jacksonville: Saw action in his first playoff game.

Appeared in 46 games with 36 starts...
majored in sports administration. 2006:

Selected first-team All-Big East...started all 13 games... finished second on the team with 60 tackles and finished first with six interceptions...added 13 passes defensed...helped team to a FedEx Orange Bowl victory over Wake Forest. 2005: Started nine games...had 20 tackles, one sack and one forced fumble. 2004: Started 11 games...recorded 21 tackles and four pass breakups. 2003: Named to Conference USA's All-Freshman team...appeared in all 11 games, making three starts...had 33 tackles, one interception and led the team with eight pass breakups.

PERSONAL

Attended Rickards High School (Tallahassee, Fla.) where he played quarterback, wide receiver and safety...threw for 1,035 yards and seven touchdowns, had 1,237 receiving yards and 11 receiving touchdowns and added 82 tackles, 14 passes defensed and nine interceptions as a senior... earned co-MVP honors and earned first-team all-Big Bend area honors as a senior...totaled more than 1,200 all-purpose yards and 12 touchdowns as a junior...also ran track...son of Corine Hall...Full name: William Gay.

Gay'	s 2013 GAME-BY	/-GAME	STATISTI	CS								
Date	Opponent	GP	GS	T	AT	TOT	Sacks	Yds	Int/Yds	PD	FF	FR
9/8	TENNESSEE	1	0	3	0	3	0.0	0.0	0/0	2	0	0
9/16	at Cincinnati	1	1	5	0	5	0.0	0.0	0/0	0	0	0
9/22	CHICAGO	1	1	9	0	9	0.0	0.0	0/0	0	1	0
9/29	vs. Minnesota	1	0	2	0	2	0.0	0.0	0/0	0	0	0
10/13	at N.Y. Jets	1	1	6	0	6	0.0	0.0	0/0	0	0	0
10/20	BALTIMORE	1	1	3	0	3	0.0	0.0	0/0	2	0	0
10/27	at Oakland	1	1	3	2	5	0.0	0.0	0/0	1	0	0
11/3	at New England	1	1	4	1	5	0.0	0.0	0/0	0	0	0
11/10	BUFFAL0	1	1	10	0	10	0.0	0.0	0/0	0	0	0
11/17	DETROIT	1	1	1	1	2	0.0	0.0	0/0	2	0	0
11/24	at Cleveland	1	1	3	0	3	1.0	8.0	1/21t	1	1	0
11/28	at Baltimore	1	1	2	0	2	0.0	0.0	0/0	0	0	0
12/8	MIAMI	1	0	5	0	5	0.0	0.0	0/0	0	0	0
12/15	CINCINNATI	1	0	1	0	1	0.0	0.0	0/0	1	0	0
12/22	at Green Bay	1	1	3	0	3	0.0	0.0	0/0	0	0	0
12/29	Cleveland	1	0	3	0	3	0.0	0.0	0/0	0	0	0
SEASON	N TOTALS	16	11	63	4	67	1.0	8.0	1/21t	9	2	0

WILLIAM GAY

Const	s 2012 game-by-	CAME	CTATICTI	o c								
Date	Opponent	GP GP	GS	T T	AT	TOT	Sacks	Yds	Int/Yds	PD	FF	F
9/9	SEATTLE	1	1	7	0	7	0.0	0.0	0/0	0	1	
9/16	at New England	1	1	3	2	5	0.0	0.0	0/0	2	0	
/23	PHILADELPHIA	1	1	4	2	6	0.0	0.0	0/0	0	0	
/30	MIAMI	1	1	2	1	3	0.0	0.0	0/0	0	0	
0/4	at St. Louis	1	0	0	0	0	0.0	0.0	0/0	0	0	
0/14	BUFFALO	1	1	2	2	4	0.0	0.0	0/0	1	0	
10/21	at Minnesota	1	1	1	2	3	0.0	0.0	0/0	0	0	
10/29	SAN FRANCISCO	1	1	5	0	5	0.0	0.0	0/0	0	0	
1/4	at Green Bay	1	1	0	0	0	0.0	0.0	1/6	1	0	
1/18	at Atlanta	1	1	5	1	6	0.0	0.0	1/1	1	1	
1/25	ST. LOUIS	1	1	2	0	2	0.0	0.0	0/0	0	0	
2/2	at N.Y. Jets	1	1	4	1	5	1.0	9.0	0/0	1	0	
2/9	at Seattle	1	1	1	0	1	0.0	0.0	0/0	1	0	
2/16	DETROIT	1	1	4	1	5	0.0	0.0	0/0	1	0	
2/23	CHICAGO	1	1	2	0	2	0.0	0.0	0/0	0	0	
2/30	at San Francisco	1	1	3	3	6	0.0	0.0	0/0	0	1	
EASON	N TOTALS	16	15	45	15	60	1.0	9.0	2/7	8	3	
Cour!	's 2011 GAME-BY-	CAME	CTATICTI	ec								
					4.7	707	6	W.L.	1 40/1	DD.		F
ate /11	Opponent at Baltimore	GP 1	GS 0	T 1	AT 0	TOT 1	Sacks 0.0	Yds 0.0	Int/Yds 0/0	PD 0	FF 0	
/18	SEATTLE	1	1	3	1	4	0.0	0.0	0/0	2	0	
/25	at Indianapolis	1	1	5	0	5	0.0	0.0	0/0	0	0	
0/2	at Houston	1	1	2	1	3	0.0	0.0	0/0	0	0	
0/9	TENNESSEE	1	1	2	Ō	2	0.0	0.0	0/0	0	0	
0/16	JACKSONVILLE	1	1	3	2	5	0.0	0.0	0/0	0	0	
0/23	at Arizona	1	1	3	0	3	0.0	0.0	0/0	1	0	
0/30	NEW ENGLAND	1	1	3	1	4	0.0	0.0	0/0	1	0	
1/6	BALTIMORE	1	1	4	1	5	0.0	0.0	0/0	1	0	
1/13	at Cincinnati	1	1	3	0	3	0.0	0.0	1/12	3	0	
1/27	at Kansas City	1	1	2	0	2	0.0	0.0	0/0	0	0	
2/4	CINCINNATI	1	1	0	0	0	0.0	0.0	0/0	0	0	
2/8	CLEVELAND	1	1	6	0	6	0.0	0.0	1/0	0	0	
2/19	at San Francisco	1	1	2	1	3	0.0	0.0	0/0	2	0	
2/24	ST. LOUIS	1	1	2	4	6	0.0	0.0	0/0	1	0	
/1	at Cleveland	1	1	4	0	4	0.0	0.0	0/0	2	0	
	N TOTALS	16	15	45	11	56	0.0	0.0	2/12	13	0	
OSTS	EASON											
/8	at Denver	1	1	3	2	5	0.0	0.0	0/0	0	0	
OSTSE	EASON TOTALS	1	1	3	2	5	0.0	0.0	0/0	0	0	
ay'	's 2010 GAME-BY-	GAME	STATISTI	CS								
ate	Opponent	GP	GS	T	AT	TOT	Sacks	Yds	Int/Yds	PD	FF	
/12	ATLANTA	1	0	2	1	3	0.0	0.0	0/0	1	0	
/19	at Tennessee	1	0	1	0	1	0.0	0.0	0/0	0	0	
/26	at Tampa Bay	1	0	4	0	4	1.0	7.0	0/0	0	0	
0/3	BALTIMORE	1	0	1	1	2	0.0	0.0	0/0	2	0	
0/17	CLEVELAND	1	0	2	0	2	0.0	0.0	0/0	1	0	
0/24	at Miami	1	0	2	1	3	0.0	0.0	0/0	0	0	
0/31	at New Orleans	1	0	5	1	6	0.0	0.0	0/0	0	0	
1/8	at Cincinnati	1	0	4	2	6	0.0	0.0	0/0	3	0	
1/14	NEW ENGLAND	1	0	3	0	3	0.0	0.0	0/0	0	0	
1/21	OAKLAND	1	1	2	0	2	0.0	0.0	0/0	1	0	
1/28	at Buffalo	1	1	3	1	4	0.0	0.0	0/0	4	1	
	at Baltimore	1	1	3	0	3	0.0	0.0	0/0	0	0	
2/5									0.10		_	
	CINCINNATI	1	1	3	1	4	1.0	8.0	0/0	1	0	
2/12		1	1 0	3 1	1 0	4 1	1.0 0.0	8.0 0.0	0/0	1 0	0	
2/5 2/12 2/19 2/23	CINCINNATI		_									

	AM GAY											
	S 2010 GAME-BY	-GAME	STATISTI	CS (Conti	nued)							
POSTS Date	Opponent	GP	GS	Т	AT	TOT	Sacks	Yds	Int/Yds	PD	FF	F
1/15	BALTIMORE	1	0	1	0	1	0.0	0.0	0/0	1	0	•
1/23	N.Y. JETS	1	1	3	1	4	0.0	0.0	0/0	1	0	
2/6	vs. Green Bay	1	1	2	0	2	0.0	0.0	0/0	1	0	
POSTSE	EASON TOTALS	3	2	6	1	7	0.0	0.0	0/0	3	0	
Gay'	's 2009 GAME-BY	-GAME	STATIST	ICS								
Date	Opponent	GP	GS	T	AT	TOT	Sacks	Yds	Int/Yds	PD	FF	ı
9/10	TENNESSEE	1	1	6	0	6	0.0	0.0	0/0	1	0	
9/20	at Chicago	1	1	10	0	10	0.0	0.0	0/0	0	0	
9/27	at Cincinnati	1	1	6	0	6	0.0	0.0	0/0	1	0	
10/4	SAN DIEGO	1	1	4	0	4	0.0	0.0	0/0	3	0	
10/11	at Detroit	1	1	8	0	8	1.0	5.0	0/0	1	0	
10/18	CLEVELAND	1	1	1	0	1	0.0	0.0	0/0	0	0	
10/25	MINNESOTA	1	1	11	0	11	0.0	0.0	0/0	1	0	
11/9	at Denver	1	1	4	0	4	0.0	0.0	0/0	2	0	
11/15	CINCINNATI	1	1	8	0	8	0.0	0.0	0/0	3	0	
11/22		1	1	3	0	3	0.0	0.0	0/0	0	0	
11/29 12/6	at Baltimore OAKLAND	1	1	12 5	0	12 5	0.0 0.0	0.0	0/0 0/0	0 1	1	
		1	1	3	0	3			0/0	0	0	
12/10	at Cleveland						0.0	0.0				
12/20 12/27	GREEN BAY BALTIMORE	1	1	6 3	0	6 3	0.0 0.0	0.0	0/0 0/0	2	0	
1 <i>2/21</i> 1/3	at Miami	1	0	1	0	1	0.0	0.0	0/0	1	0	
	N TOTALS	16	14	91	0	91	1.0	5.0	0/0	16	1	
CAJUI	NIUIALS	10	14	31	U	31	1.0	3.0	0/0	10		
	S 2008 GAME-BY											
Date	Opponent	GP	GS	T	AT	TOT	Sacks	Yds	Int/Yds	PD	FF	-
9/7	HOUSTON	1	0	2	0	2	0.0	0.0	0/0	0	0	
9/14	at Cleveland	1	0	0	0	0	0.0	0.0	0/0	0	0	
9/21	at Philadelphia	1	0	4	1	5	0.0	0.0	0/0	1	0	
9/29	BALTIMORE	1	0	0	0	0	0.0	0.0	0/0	0	0	
10/5	at Jacksonville	1	0	0	0	0	0.0	0.0	0/0	0	0	
10/19	at Cincinnati	1	0	1	1	2	0.0	0.0	0/0	1	0	
10/26	N.Y. GIANTS	1	0	2	0	2	0.0	0.0	0/0	1	0	
11/3	at Washington	1	0	3	0	3	0.0	0.0	0/0	2	0	
11/9	INDIANAPOLIS	1		3	0		0.0	0.0	0/0	1	0	
11/16	SAN DIEGO	1	1	4	2	3 6	0.0	0.0	0/0	0 1	0	
11/20	CINCINNATI	1	1	4	0	4	0.0 0.0	0.0	0/0 0/0	2	0	
1/30	at New England			4		4						
12/7 12/14	DALLAS at Baltimore	1	1	1	0	1	0.0 0.0	0.0	0/0 1/12	2	0	
12/14	at Baitimore at Tennessee	1	0	2	0	2	0.0	0.0	0/0	0	0	
	CLEVELAND	1	0	2	0	2	0.0	0.0	0/0	0	0	
	N TOTALS	16	4	34	4	38	0.0	0.0	1/12	11	0	
OSTS	EASON											
1/11	SAN DIEGO	1	0	0	0	0	0.0	0.0	0/0	0	0	
1/18	BALTIMORE	1	0	0	0	0	0.0	0.0	0/0	0	0	
2/1	vs. Arizona	1	0	1	0	1	0.0	0.0	0/0	0	0	
OSTSE	ASON TOTALS	3	0	1	0	1	0.0	0.0	0/0	0	0	
G ay'	S 2007 GAME-BY	-GAME	STATIST	ICS								
Date	Opponent	GP	GS	T	AT	TOT	Sacks	Yds	Int/Yds	PD	FF	
9/9	at Cleveland	1	0	0	0	0	0.0	0.0	0/0	1	0	
9/16	BUFFALO	1	0	0	0	0	0.0	0.0	0/0	0	0	
1/22	SAN FRANCISCO	1	0	0	0	0	0.0	0.0	0/0	0	0	
1/23	at Arizona	1	0	0	0	0	0.0	0.0	0/0	0	0	
9/30	SEATTLE	1	0	0	0	0	0.0	0.0	0/0	0	0	
9/23 9/30 LO/7 LO/21	SEATTLE at Denver	1	0	0 2	0	0 2	0.0 0.0	0.0	0/0	0	0	
9/30 LO/7	at Denver											

WILLIAM GAY

Gay'	's 2007 GAME-BY	-GAME	STATISTIC	S (Conti	nued)							
Date	Opponent	GP	GS	T	AT	TOT	Sacks	Yds	Int/Yds	PD	FF	FR
11/11	CLEVELAND	1	0	0	0	0	0.0	0.0	0/0	0	0	0
11/18	at N.Y. Jets	1	0	0	0	0	0.0	0.0	0/0	0	0	0
11/26	MIAMI	1	0	0	0	0	0.0	0.0	0/0	0	0	0
12/2	CINCINNATI	1	0	0	0	0	0.0	0.0	0/0	0	0	0
12/9	at New England	1	0	1	0	1	0.0	0.0	0/0	0	0	0
12/16	JACKSONVILLE	1	0	0	0	0	0.0	0.0	0/0	0	0	0
12/20	at St. Louis	1	0	0	0	0	0.0	0.0	0/0	0	0	0
12/30	at Baltimore	1	0	0	2	2	0.0	0.0	0/0	0	0	0
SEASO	N TOTALS	16	0	3	2	5	0.0	0.0	0/0	2	0	1
POSTS	EASON											
1/5	JACKSONVILLE	1	0	0	0	0	0.0	0.0	0/0	0	0	0
POSTS	EASON TOTALS	1	0	0	0	0	0.0	0.0	0/0	0	0	0

Gay's Career totals												
POSTSEASON												
Date	Opponent	GP	GS	Т	AT	TOT	Sacks	Yds	Int/Yds	PD	FF	FR
2007	Pittsburgh	16	0	3	2	5	0.0	0.0	0/0	2	0	1
2008	Pittsburgh	16	4	34	4	38	0.0	0.0	1/12	11	0	0
2009	Pittsburgh	16	14	91	0	91	1.0	5.0	0/0	16	1	0
2010	Pittsburgh	16	4	38	8	46	2.0	15.0	0/0	15	1	0
2011	Pittsburgh	16	15	45	11	56	0.0	0.0	2/12	13	0	1
2012	Arizona	16	15	45	15	60	1.0	9.0	2/7	8	3	1
2013	Pittsburgh	16	11	63	4	67	1.0	8.0	1/21t	9	2	0
NFL To	NFL Totals		63	319	44	363	5.0	37.0	6/52	74	7	3
Steele	rs Totals	96	48	274	29	303	4.0	28.0	4/45	66	4	2

Career Special Teams Tackles (39): 11 in '07, 9 in '08, 5 in '09, 13 in '10 and 1 in '11.

Additional Statistics: Has one career touchdown in the regular season, a 21-yard interception return 11/24/13 at Cleveland.

DΩ	CTC	EA	co	M

	LASON											
Date	Opponent	GP	GS	Т	AT	TOT	Sacks	Yds	Int/Yds	PD	FF	FR
2007	Pittsburgh	1	0	0	0	0	0.0	0.0	0/0	0	0	0
2008	Pittsburgh	3	0	1	0	1	0.0	0.0	0/0	0	0	0
2010	Pittsburgh	3	2	6	1	7	0.0	0.0	0/0	3	0	1
2011	Pittsburgh	1	1	3	2	5	0.0	0.0	0/0	0	0	0
NFL Totals		8	3	10	3	13	0.0	0.0	0/0	3	0	1

Postseason Special Teams Tackles (1): 1 in '08.

Additional Statistics: Recovered a fumble on special teams versus San Diego in the AFC Divisional Game on 1/11/09...recovered a fumble and returned it for a touchdown versus the N.Y. Jets in the AFC Championship Game on 1/23/11.

REGULAR-SEASON SINGLE-GAME HIGHS:

Total Tackles: 12, at Baltimore, 11/29/09; Solo Tackles: 12, at Baltimore, 11/29/09; Sacks: 1, five times, last at Cleveland, 11/24/13; Sack Yards: 9, at NX. Jets, 12/2/12; Interceptions: 1, six, last at Cleveland, 11/24/13; Interception Yards: 21, at Cleveland, 11/24/13; Interception Yards: 21, at Cleveland, 11/24/13; Forced Fumbles: 1, seven times, last at Cleveland, 11/24/13; Fumble Recoveries: 1, three times, last vs. Buffalo, 10/14/12.



MARCUS GILBERT ot

HEIGHT: 6-6 WEIGHT: 330 COLLEGE: Florida BORN: Feb. 15, 1988 BIRTHPLACE: Fort Lauderdale, Fla. HOW ACQUIRED: D2-'11 (#63) NFL EXPERIENCE: 4th year

(35-34/1-1): Placed on the Reserve/Injured List on November 26, 2012 with an ankle injury...won the Joe Greene Great Performance Award in 2011, given annually to the Steelers' top rookie... drafted by the Steelers in the second round (63rd overall) of the 2011 NFL Draft.

[16-16]: Started at right tackle for all 16 2013 games...was the only Steelers' offensive lineman that started every regular-season contest.

- ♦ 9/29 vs. Minnesota (London): Helped block for the Steelers' offense to score on four drives of 75+ yards.
- ◆ 10/13 at N.Y. Jets: Was part of an offensive line that helped control the football for 35:49.
- ◆ 10/20 vs. Baltimore: Left the game in the first quarter with a quad injury and did not return.
- ◆ 11/3 at New England: Left the game in the fourth quarter with a right ankle injury and did not return.
- ◆ 11/24 at Cleveland: Was part of an offensive line that didn't allow a sack.
- ◆ 11/28 at Baltimore: Was part of an offensive line that produced three 60+ yard scoring drives on the last four possessions.
- 12/22 at Green Bay: Was part of an offensive line that helped block for RB Le'Veon Bell to record his first 100-yard game.
- ◆ 12/29 vs. Cleveland: Was part of an offensive line that allowed only one sack.

[5-5]: Started the first five games of the sea-2012 son at RT...was inactive for the next six games due to a right ankle injury...placed on the Reserve/ Injured List with a right ankle injury on November 26, 2012.

- 9/9 at Denver: Started at RT...left the game in the second quarter with a knee injury and did not return.
- 9/16 vs. N.Y. Jets: Started at RT...helped block for a Steelers offense that produced scoring drives of 10, 11 and 14 plays.
- 9/23 at Oakland: Started at RT...helped block for a Steelers offense that controlled the ball for 36:15.

- ◆ 10/7 vs. Philadelphia: Started at RT...helped block for RB Rashard Mendenhall to rush for a seasonhigh 68 yards.
- ◆ 10/11 at Tennessee: Started at RT...left the game in the second quarter with a right ankle injury and did not return.

(14-13/1-1): Played in 14 games, making 13 2011 starts as a rookie...became the Steelers' first rookie to start at tackle since 2006 (Willie Colon)... won the Joe Greene Great Performance Award... helped block for a Steelers' offense to gain 372.3 total net yards per game and for QB Ben Roethlisberger to throw for 4,077 yards and 21 touchdowns.

- ♦ 9/11 at Baltimore: Dressed but did not see any action.
- 9/18 vs. Seattle: Started his first career game at RT... became the Steelers' first rookie to start at tackle since RT Willie Colon in 2006.
- 9/25 at Indianapolis: Started and helped block for the Steelers' offense to gain 408 total yards and for Roethlisberger to throw for 364 yards and one touchdown.
- ◆ 10/2 at Houston: Helped block for a Steelers' rushing attack to gain 118 yards on the ground.
- ◆ 10/9 vs. Tennessee: Left the game in the second guarter with a shoulder injury and did not return.
- ◆ 10/16 vs. Jacksonville: Was inactive due to a shoulder injury.
- 10/23 at Arizona: Helped block for the Steelers' offense to gain 445 total yards and for Roethlisberger to throw for 361 yards and three touchdowns.
- ◆ 10/30 vs. New England: Helped block for the Steelers' offense to gain 427 total yards and for Roethlisberger to throw for a season-high 365 yards.
- ◆ 12/4 vs. Cincinnati: Helped the Steelers gain 136 yards rushing on 33 attempts (4.1 avg.).
- ◆ 12/8 vs. Cleveland: Started at RT for the seventh consecutive game...helped block for the Steelers' offense to gain 416 total yards.
- ◆ 12/24 vs. St. Louis: Saw action on special teams.

MARCUS GILBERT

Attended St. Thomas Aquinas High School

- 1/1 at Cleveland: Started at RT...helped block for the Steelers' offense to gain 360 total yards.
- AFC Wild Card Game 1/8 at Denver: Made his first postseason start at RT.

Saw action in 53 games, starting 27 of them COLLEGE on the offensive line...recorded 142 knockdowns and 22 touchdown-resulting blocks during that span...majored in family, youth and community science. 2010: Started all 13 games at left tackle...named a secondteam All-SEC selection by The NFL Draft Report...earned third-team All-SEC honors from Phil Steele...registered a career-best 81 knockdowns with 13 touchdown-resulting blocks, as Florida averaged 350.85 yards in total offense and 166.54 rushing yards per game...was a key member of an offensive line that surrendered one sack or less in seven contests. 2009: Started all 14 games at right tackle...helped block for a unit that led the SEC and ranked sixth nationally with an average of 457.86 yards of total offense per game...helped block for Florida rushers to finish 10th nationally and second in the SEC with an average of 221.79 yards per game. 2008: Played in 13 games... contributed to Florida's SEC and BCS National Championship Game victories at both offensive guard and tackle, in addition to playing on the field goal unit...helped block for the Gators to lead the SEC in total offense (445.07 ypg.) and rushing, as their ground game placed 10th in the nation with an average of 231.14 yards per game. 2007: Played in all 13 games as a guard, earning his first career start vs. Florida Atlantic at right guard, replacing Maurkice Pouncey...helped the team lead the SEC with an average of 457.15 yards per game in total offense. 2006: Retained his freshman eligibility after only playing in two games.

PERSONAL

(Ft. Lauderdale, Fla.)...played guard and tackle on the offensive line during his prep career, as well as doubling on the defensive line...moved over to offense following his sophomore season and became one of three major recruiting prospects...received a fourstar prospect rating from both Scout.com and Rivals. com...Scout also regarded him as the 42nd-best offensive lineman in the country...added Class 5A All-District XVI honors and was selected to participate in the 2006 Cali-Florida Bowl...also a member of the varsity basketball team and competed in the shot put and discus throws for the track and field squad...brother, David Walker, was a defensive lineman at lowa who completed his eligibility following the 2005 season...son of Katrina and Jeffrey Gilbert...father recently retired from the Secret Service...when the Florida Gators visited the White House to celebrate their second national championship in four years in April of 2009, Gilbert received special recognition by President Barack Obama during the ceremony because his father, Jeff, was a Secret Service agent who helped shield the past three Presi-

Gilbert's CAREER TOTALS							
Year	Team	GP	GS				
2011	Pittsburgh	14	13				
2012	Pittsburgh	5	5				
2013	Pittsburgh	16	16				
NFL To	tals	35	24				

dents from harm...Full name: Marcus Christopher Gilbert.

Gilbert's CAREER POSTSEASON TOTALS						
Year	Team	GP	GS			
2011	Pittsburgh	1	1			
NFL To	tals	1	1			



ROBERT GOLDEN 5

HEIGHT: 5-11 WEIGHT: 202 COLLEGE: Arizona BORN: Sept. 13, 1990 BIRTHPLACE: Fresno, Calif. HOW ACQUIRED: FA-'12 NFL EXPERIENCE: 3rd year

PRO

(31-0/0-0): Signed with the Steelers as an undrafted rookie free agent on April 28, 2012.

2013 (16-0): Played in all 16 games...registered 14 special teams tackles (totaled a career-high three special teams tackles 11/10 vs. Buffalo and

12/8 vs. Miami, two, 9/8 vs. Tennessee and 10/13 at N.Y. Jets, and one, 9/22 vs. Chicago, 10/27 at Oakland, 11/28 at Baltimore and 12/29 vs. Cleveland)...forced his first career fumble on special teams on 10/27 at Oakland.

ROBERT GOLDEN

2012 (15-0): Appeared in 15 games...saw action mainly on special teams (three tackles) and as a reserve safety (four tackles, one pass defensed).

- 10/11 at Tennessee: Recorded his first career special teams tackle.
- 11/12 vs. Kansas City: Recorded one special teams tackle.
- 12/16 at Dallas: Saw action in the secondary for the first time in his career...recorded the first two tackles and first pass defensed of his career.
- 12/30 vs. Cleveland: Saw action in the secondary, recording two tackles and one special teams tackle.

COLLEGE Saw action in 51 games with 38 starts... finished with 173 tackles, nine TFLs, seven interceptions, five forced fumbles, two fumble recoveries and 31 pass breakups...majored in sociol-

ogy. 2011: Started all 12 games...finished third on the team with 69 tackles...added two TFLs, one interception, one forced fumble and five pass breakups. 2010: Started all 13 games...had 60 tackles, one interception, 2.5 TFLs, one forced fumble, one fumble recovery and 12 pass breakups. 2009: Started all 13 games...had 41 tackles, two interceptions, including one that was returned 79 yards for a touchdown. 2008: Saw action in all 13 games...had 13 tackles and a forced fumble.

PERSONAL Attended Edison High School (Fresno, Calif.)...a second-team All-State selection by CalHiSports and a first-team All-Valley selection...selected first-team All-State Division II by MaxPreps...a U.S. Army All-American game participant... helped Edison to a 10-1-1 record and the state semifinals as a senior...had 61 tackles and four interceptions as a senior...son of Danny and Rolinda Golden...Full Name: Robert Daishaun Golden.

Date	Opponent	GP	GS	T	AT	TOT	Sacks	Yds	Int/Yds	PD	FF	FR
9/8	TENNESSEE	1	0	0	0	0	0.0	0.0	0/0	0	0	0
9/16	at Cincinnati	1	0	1	0	1	0.0	0.0	0/0	0	0	0
9/22	CHICAGO	1	0	1	0	1	0.0	0.0	0/0	0	0	0
9/29	vs. Minnesota	1	0	0	0	0	0.0	0.0	0/0	0	0	0
10/13	at N.Y. Jets	1	0	0	0	0	0.0	0.0	0/0	0	0	0
10/20	BALTIMORE	1	0	0	0	0	0.0	0.0	0/0	0	0	0
10/27	at Oakland	1	0	0	0	0	0.0	0.0	0/0	0	0	0
11/3	at New England	1	0	0	0	0	0.0	0.0	0/0	0	0	0
11/10	BUFFALO	1	0	0	0	0	0.0	0.0	0/0	0	0	0
11/17	DETROIT	1	0	0	0	0	0.0	0.0	0/0	0	0	0
11/24	at Cleveland	1	0	0	0	0	0.0	0.0	0/0	0	0	0
11/28	at Baltimore	1	0	0	0	0	0.0	0.0	0/0	0	0	0
12/8	MIAMI	1	0	0	0	0	0.0	0.0	0/0	0	0	0
12/15	CINCINNATI	1	0	0	0	0	0.0	0.0	0/0	0	0	0
12/22	at Green Bay	1	0	0	0	0	0.0	0.0	0/0	0	0	0
12/29	Cleveland	1	0	0	0	0	0.0	0.0	0/0	0	0	0
SEASO	N TOTALS	16	0	2	0	2	0.0	0.0	0/0	0	0	0

Gold	en's 2012 GAM	E-BY-G/	AME STAT	ISTICS								
Date	Opponent	GP	GS	T	AT	TOT	Sacks	Yds	Int/Yds	PD	FF	FR
9/9	at Denver	1	0	0	0	0	0.0	0.0	0/0	0	0	0
9/16	N.Y. JETS	1	0	0	0	0	0.0	0.0	0/0	0	0	0
9/23	at Oakland	1	0	0	0	0	0.0	0.0	0/0	0	0	0
10/7	PHILADELPHIA						INACTIVE					
10/11	at Tennessee	1	0	0	0	0	0.0	0.0	0/0	0	0	0
10/21	at Cincinnati	1	0	0	0	0	0.0	0.0	0/0	0	0	0
10/28	WASHINGTON	1	0	0	0	0	0.0	0.0	0/0	0	0	0
11/4	at N.Y. Giants	1	0	0	0	0	0.0	0.0	0/0	0	0	0
11/12	KANSAS CITY	1	0	0	0	0	0.0	0.0	0/0	0	0	0
11/18	BALTIMORE	1	0	0	0	0	0.0	0.0	0/0	0	0	0
11/25	at Cleveland	1	0	0	0	0	0.0	0.0	0/0	0	0	0
12/2	at Baltimore	1	0	0	0	0	0.0	0.0	0/0	0	0	0
12/9	SAN DIEGO	1	0	0	0	0	0.0	0.0	0/0	0	0	0
12/16	at Dallas	1	0	2	0	2	0.0	0.0	0/0	1	0	0

STEELERS HISTORY

ROBERT GOLDEN

Gold	l en's 2012 G	AME-BY-G	AME STAT	ISTICS (Continued)	1						
Date	Opponent	GP	GS	T	AT	TOT	Sacks	Yds	Int/Yds	PD	FF	FR
12/23	Cincinnati	1	0	0	0	0	0.0	0.0	0/0	0	0	0
12/30	Cleveland	1	0	1	1	2	0.0	0.0	0/0	0	0	0
SEASO	N TOTALS	15	0	3	1	4	0.0	0.0	0/0	1	0	0

Special Teams Tackles (17): 3 in '12 and 14 in '13.

Additional Statistics: Recorded his first career forced fumble on special teams on 10/27/13 at 0akland.

Gold	<mark>len's</mark> CAREEF	RTOTALS										
Year	Team	GP	GS	T	AT	TOT	Sacks	Yds	Int/Yds	PD	FF	FR
2012	Pittsburgh	15	0	3	1	4	0.0	0.0	0/0	1	0	0
2013	Pittsburgh	16	0	2	0	2	0.0	0.0	0/0	0	0	0
NFL To	tals	31	0	5	1	6	0.0	0.0	0/0	1	0	0



BRUCE GRADKOWSKI OB

HEIGHT: 6-1 WEIGHT: 220 COLLEGE: Toledo BORN: Jan. 27, 1983 BIRTHPLACE: Pittsburgh, Pa. HOW ACQUIRED: UFA-'13 (from Cincinnati) NFL EXPERIENCE: 9th year

[36-20/0-0]: Signed a three-year contract with the Steelers as an unrestricted free agent (from Cincinnati) on March 13, 2013...signed a two-year contract with the Bengals as an unrestricted free agent (from Oakland) on July 3, 2011...re-signed a one-year contract with the Raiders on March 15, 2010...acquired by the Raiders off waivers from the Cleveland Browns on February 11, 2009...released by the Browns on February 9, 2009...signed by the Browns on December 2, 2008...released by the St. Louis Rams on August 30, 2008...acquired by the Rams off waivers from the Tampa Bay Buccaneers on June 5, 2008...released by the Buccaneers on May 30, 2008...originally drafted by the Buccaneers in the sixth round (194th overall) of the 2006 NFL Draft.

(0-0)(Pit): Served as the backup quarterback for all 16 games...dressed but did not see action.

(2-0/0-0)(Cin): Saw action in two games for the Bengals...served as the backup quarterback for the entire regular season and the lone postseason contest...completed 5-of-11 passes for 65 yards, with a long of 44 yards.

(2-0/0-0)(Cin): Saw action in two games for 2011 the Bengals...served as the backup quarterback for the entire season and the lone postseason contest...completed 8-of-18 passes for 109 yards with one touchdown and one interception.

- ♦ 9/11 at Cleveland: Played the entire second half in place of injured QB Andy Dalton...led two fourth quarter touchdown drives, and threw the gamedeciding 41-yard touchdown pass to WR A.J. Green to give the Bengals a 27-17 victory...finished the game 5-of-12 for 92 yards with one touchdown.
- (6-4)(0ak): Saw action in six games with four 2010 starts for the Raiders...missed a total of nine games due to a shoulder injury...placed on the team's Reserve/Injured List on December 2, 2010... completed 83-of-157 passes for 1,059 yards with five touchdowns and seven interceptions.
- 9/19 vs. St. Louis: Entered the game in the second half and led the team to a 16-14 come-from-behind victory...completed 11-of-21 passes for 162 yards with one touchdown and one interception.
- ◆ 9/26 at Arizona: Started at QB...finished 17-of-34 for 255 yards with one touchdown and one interception.
- ◆ 10/3 vs. Houston: Started at QB...had season highs in attempts (39), completions (24), passing yards (278) and passing touchdowns (2).
- ◆ 10/10 vs. San Diego: Started at QB...left the game with an injured shoulder and did not return.
- 11/28 at Miami: Started at QB...threw for 252 yards with one touchdown and two interceptions...reinjured his shoulder and left the game.

BRUCE GRADKOWSKI

[7-4](Oak): Saw action in seven games, making four starts for the Raiders...led the team in touchdown passes (6), posted a career-best passer rating (80.6) and led the team to two comeback wins (11/22 vs. Cincinnati and 12/6 at Pittsburgh)...named AFC Offensive Player of the Week for his Week 13 performance at Pittsburgh...finished the season 82-of-150 for 1,007 yards with six touchdowns and three interceptions.

- 11/22 vs. Cincinnati: Started at QB...completed 17-of-34 passes for 183 yards with two touchdowns and one interception...led the team on an 80-yard drive to tie the game with 33 seconds remaining.
- 11/26 at Dallas: Started at QB...finished 18-of-35 for 200 yards with one touchdown.
- 12/6 at Pittsburgh: Named AFC Offensive Player of the Week...finished 20-of-33 for a career-high 308 yards with three touchdowns for a passer rating of 121.8.
- 12/13 vs. Washington: Started at QB...finished 10-of-18 for 153 yards.

2008 [2-1](Cle): Played in two games, making one start for the Browns in December after signing as a free agent...finished 7-of-21 for 26 yards with three interceptions.

2007 (4-0)(T.B.): Saw action in four games for the Buccaneers...finished the year 13-of-24 for 130 yards with one interception.

(13-11)(T.B.): Started 11-of-13 games played as a rookie...finished the season 177-of-328 for 1,661 yards with nine touchdowns and nine interceptions...his passing yards, touchdown passes, attempts and completions were all Buccaneers' rookie records at the time...became only the third quarterback in NFL history to throw only one interception in his first 150 attempts...set the NFL record for most attempts (202) before throwing his second interception.

- ♦ 9/10 vs. Baltimore: Made his NFL debut.
- 10/8 at New Orleans: Started his first NFL contest... finished 20-of-31 for a season-high 225 yards with two touchdowns and zero interceptions.
- 10/15 vs. Cincinnati: Completed a season-high 25 passes for 184 yards with two touchdowns and one interception.
- 11/5 vs. New Orleans: Threw for 185 yards with two touchdowns and zero interceptions.

 11/19 vs. Washington: Threw for 178 yards with two touchdowns and one interception.

Played in 49 games, making 36 starts... COLLEGE completed 766-of-1,123 passes for 9,225 yards with 85 touchdowns to only 27 interceptions...set 19 school records, including most completions, passing yards and passing touchdowns...rushed for 1,018 yards with 14 rushing touchdowns...became the first quarterback in NCAA Division I-A history to complete more than 70% of his passes in back-to-back seasons...left school as the NCAA's all-time leader in completion percentage [68.4]...majored in business marketing. 2005: Led his team to a 9-3 record and a win against UTEP in the GMAC Bowl...named GMAC Bowl MVP after throwing five touchdown passes...finished 207-of-332 for 2,469 yards...tied a school record with 29 touchdowns and 12 interceptions. 2004: Led his team to a 9-4 record and berth in the Motor City Bowl...finished 280-for-399 for 3,518 yards with 27 touchdowns and eight interceptions...threw for 338 yards and three touchdowns in a win versus No. 25 Bowling Green on November 23. 2003: Led his team to an 8-4 record...took over as starting quarterback...finished 277-of-389 passing...set a single-season MAC record for completion percentage (71.2)...threw for 3,210 yards with a school-record 29 touchdowns and seven interceptions...added a career-high 504 rushing yards and one touchdown...completed 49-of-61 passes for 461 yards with three touchdowns in a win versus No. 9 Pittsburgh on September 20...threw for 301 yards with three touchdowns in a win versus No. 21 Northern Illinois on November 15. 2002: Served as the team's holder, seeing action in every contest. 2001: Redshirted.

PERSONAL

Attended Seton-La Salle High School (Pittsburgh, Pa.)...earned all-state honors as a junior and senior...at the time, his career passing yards were the most in WPIAL history...as a senior, threw for a then-WPIAL and PIAA record 2,978 yards and 30 touchdowns...the 30 touchdowns passed the previous mark set by Pro Football Hall of Famer, Dan Marino...as a junior, he threw for 1,630 yards and 10 touchdowns...also played basketball, where he led the team in scoring...his younger brother, Gino, plays for the Baltimore Ravens and was a member of their Super Bowl XLVII team...is married to Miranda and they have one daughter, Liliana...son of Bruce and Debbie Gradkowski...Full name: Bruce Raymond Gradkowski.

BRUCE GRADKOWSKI

	lkowski's 20	13 U A	INIE-DI	-UAWE	STATIST	103								
Date	Opponent	GP	GS	Att	Cmp	Pct	Yds	Yds/Att	TD	Int	Lg	Sk	Lst	Rt
2013 S				_				OT PLAY		_				
SEASOI	N TOTALS	0	0	0	0	0.0	0	0/0	0	0	0	0	0	0.
Grac	dkowski's 20	12 GA	ME-BY	-GAME	STATIST	ICS								
Date	Opponent	GP	GS	Att	Cmp	Pct	Yds	Yds/Att	TD	Int	Lg	Sk	Lst	Rt
9/10	at Baltimore	1	0	0	0	0.0	0	0.0	0	0	0	0	0	0.
9/16	CLEVELAND						DID N	OT PLAY						
9/23	at Washington							OT PLAY						
9/30	at Jacksonville							OT PLAY						
10/7	MIAMI							DT PLAY						
	at Cleveland							OT PLAY						
	PITTSBURGH							DT PLAY						
11/4	DENVER							OT PLAY						
	N.Y. GIANTS							DT PLAY						
	at Kansas City							DT PLAY						
11/25 12/2	OAKLAND at San Diago							DT PLAY DT PLAY						
12/2	at San Diego DALLAS							DT PLAY						
	at Philadelphia							DT PLAY						
	at Pittsburgh							DT PLAY						
	BALTIMORE	1	0	11	5	45.5	65	5.9	0	0	44	0	0	64.
	N TOTALS	2	0	11	5	45.5	65	5.9	0	0	44	0	0	64.
PUSTS	EASON													
1/5	at Houston	0	0	0	0	0.0	0	0.0	0	0	0	0	0	0.
POSTSE	EASON TOTALS	0	0	0	0	0.0	0	0.0	0	0	0	0	0	0.
Grac	dkowski's 20	11 CA	ME DV	CAME	TOITATO	ırc								
Date	Opponent	GP	GS	Att	Cmp	Pct	Yds	Yds/Att	TD	Int	Lg	Sk	Lst	Rt
9/11	at Cleveland	1	0	12	5	41.7	92	7.7	1	0	41t	1	7	96.
9/18	at Denver	-	U		3	72.1		DT PLAY	-	Ū	711	-	•	50.
9/25	SAN FRANCISCO							OT PLAY						
10/2	BUFFALO							DT PLAY						
10/9	at Jacksonville							DT PLAY						
	INDIANAPOLIS							OT PLAY						
10/30	at Seattle							DT PLAY						
11/6	at Tennessee							DT PLAY						
11/13	PITTSBURGH						DID N	OT PLAY						
11/20	at Baltimore						DID N	OT PLAY						
11/27	CLEVELAND						DID N	OT PLAY						
12/4	at Pittsburgh	1	0	6	3	50.0	17	2.8	0	1	8	0	0	16.
12/11	HOUSTON						DID N	OT PLAY						
12/18	at St. Louis						DID N	OT PLAY						
12/24	ARIZONA						DID N	OT PLAY						
1/1	BALTIMORE						DID N	OT PLAY						
SEASOI	N TOTALS	2	0	18	8	44.4	109	6.1	1	1	41 t	1	7	59.
	EASON													
1/7	at Houston EASON TOTALS	0	0 0	0	0 0	0.0 0.0	0	0.0 0.0	0 0	0	0 0	0	0 0	0. 0 .
							•	0.0	U	· ·	- U	Ū		
Grac	lkowski's 20	10 G <i>A</i>	ME-BY	-GAME	STATIST	ICS								
Date 9/12	Opponent at Tennessee	GP	GS	Att	Cmp	Pct	Yds	Yds/Att DT PLAY	TD	Int	Lg	Sk	Lst	Rt
9/12	at Tennessee ST. LOUIS	1	0	21	11	52.4	162	7.7	1	1	33	0	0	73.
9/19	at Arizona	1	1	34	17	50.0	255	7.5	1	1	70	3	24	72.
10/3	HOUSTON	1	1	39	24	61.5	278	7.1	2	2	43	4	33	78.
	SAN DIEGO	1	1	7	1	14.3	14	2.0	0	0	14	0	0	39.
	at San Francisco		-		1	14.5		CTIVE	U	U	17	U	U	33.
	a. Juni numerate	•												
	at Denver						INA	CTIVE						

FOOTBALL STAFF

BRUCE GRADKOWSKI

	E GRADKOWSKI													
Grad	dkowski's 20°	10 GA	ME-BY	-GAME	STATIST	TICS (Cont	inued)							
Date	Opponent	GP	GS	Att	Cmp	Pct	Yds	Yds/Att	TD	Int	Lg	Sk	Lst	Rtg
11/7	KANSAS CITY						INAC	CTIVE						•
11/21	at Pittsburgh	1	0	24	13	54.2	98	4.1	0	1	16	2	15	46.9
11/28	MIAMI	1	1	32	17	53.1	252	7.9	1	2	52	1	5	63.5
12/5	at San Diego						RESERVE/II	IJURED L	IST					
12/12							RESERVE/II							
12/19							RESERVE/II							
	INDIANAPOLIS						RESERVE/II							
1/2	at Kansas City N TOTALS	6	4	157	83	F2.0	RESERVE/II		IST 5	-	70	10		
SEASU	N IUIALS	ь	4	157	83	52.9	1,059	6.8	5	7	70	10	77	66.3
Grad	dkowski's 201			/-GAME	STATIS	TICS								
Date	Opponent	GP	GS	Att	Cmp	Pct	Yds	Yds/Att	TD	Int	Lg	Sk	Lst	Rtg
9/14	SAN DIEGO	1	0	2	2	100.0	17	8.5	0	0	12	0	0	102.1
9/20	at Kansas City							T PLAY						
9/27	DENVER							T PLAY						
10/4 10/11	at Houston at N.Y. Giants							OT PLAY						
10/11								OT PLAY						
10/25	N.Y. JETS	1	0	19	10	52.6	97	5.1	0	0	28	2	8	67.2
11/1	at San Diego	-	U	13	10	32.0		OT PLAY	Ū	Ū	LU	-	U	01.2
11/15		1	0	9	5	55.6	49	5.4	0	2	22	1	10	31.5
11/22		1	1	34	17	50.0	183	5.4	2	1	29t	0	0	73.5
	at Dallas	1	1	35	18	51.4	200	5.7	1	0	28	3	19	78.3
12/6	at Pittsburgh	1	1	33	20	60.6	308	9.3	3	0	75t	3	21	121.8
12/13	WASHINGTON	1	1	18	10	55.6	153	8.5	0	0	48	2	13	83.8
12/20	at Denver						INAC	TIVE						
12/27	at Cleveland						INAC	TIVE						
1/3	BALTIMORE						INAC	TIVE						
SEASO	N TOTALS	7	4	150	82	54.7	1,007	6.7	6	3	75t	11	71	80.6
Grad	dkowski's 201	08 GA	ME-BY	/-GAME	STATIS	TICS								
Date	Opponent	GP	GS	Att	Cmp	Pct	Yds	Yds/Att	TD	Int	Lg	Sk	Lst	Rtg
9/7-12	/1						NOT ON AN	NFL ROST	ER					
12/7	at Tennessee						DID NO							
12/15	at Philadelphia							JI PLAY						
12/21	CINCINNATI	1	_					T PLAY						
12/28		_	0	5	2	40.0			0	1	4	1	12	8.3
	at Pittsburgh	1	1	5 16	2 5	40.0 31.3	DID NO	T PLAY	0	1 2	4 12	1	12 6	
SEASO							DID NO	T PLAY 1.6						1.0
	at Pittsburgh	1 2	1	16 21	5 7	31.3 33.3	DID NO 8 18	1.6 1.1	0	2	12	3	6	1.0
Grad Date	at Pittsburgh N TOTALS dkowski's 201 Opponent	1 2	1	16 21	5 7	31.3 33.3	010 NG 8 18 26	1.6 1.1 1.2 Yds/Att	0	2	12	3	6	1.0 2.8
Grad Date 9/9	at Pittsburgh N TOTALS CIKOWSKI'S 200 Opponent at Seattle	1 2 07 GA	1 1	16 21 /-GAME	5 7 Statis	31.3 33.3	010 NG 8 18 26 Yds	1.6 1.1 1.2 Yds/Att	0	2 3	12 12	3	6 18	1.0 2.8
Gro (0) Date 9/9 9/16	at Pittsburgh N TOTALS CIKOWSKI'S 201 Opponent at Seattle NEW ORLEANS	1 2 07 GA	1 1	16 21 /-GAME	5 7 Statis	31.3 33.3	DID NO 8 18 26 Yds INAC	1.6 1.1 1.2 Yds/Att	0	2 3	12 12	3	6 18	1.0 2.8
Grou Date 9/9 9/16 9/23	at Pittsburgh N TOTALS CIKOWSKi's 201 Opponent at Seattle NEW ORLEANS ST. LOUIS	1 2 07 GA	1 1	16 21 /-GAME	5 7 Statis	31.3 33.3	PID NO 8 18 26 Yds INAC DID NO	1.6 1.1 1.2 Yds/Att CTIVE DT PLAY DT PLAY	0	2 3	12 12	3	6 18	1.0 2.8
Grad Date 9/9 9/16 9/23 9/30	at Pittsburgh N TOTALS CIKOWSKI'S 201 Opponent at Seattle NEW ORLEANS ST. LOUIS at Carolina	1 2 07 GA	1 1 ME-BY	16 21 /-GAME	5 7 STATIS Cmp	31.3 33.3 TICS Pct	PID NO 8 18 26 Yds INAC DID NO DID NO	1.6 1.1 1.2 Yds/Att CTIVE DT PLAY DT PLAY DT PLAY	0 0 TD	2 3 Int	12 12 Lg	3 4 Sk	6 18 Lst	1.C 2.8 Rtg
Grad Date 9/9 9/16 9/23 9/30 10/7	at Pittsburgh N TOTALS IKOWSKI'S 20 Opponent at Seattle NEW ORLEANS ST. LOUIS at Carolina INDIANAPOLIS	1 2 07 GA	1 1	16 21 /-GAME	5 7 Statis	31.3 33.3	Yds INAC DID NO	1.6 1.1 1.2 Yds/Att CTIVE DT PLAY DT PLAY 5.5	0	2 3	12 12	3	6 18	1.0 2.8 Rtg
Grad Date 9/9 9/16 9/23 9/30 10/7 10/14	at Pittsburgh N TOTALS IKOWSKI'S 201 Opponent at Seattle NEW ORLEANS ST. LOUIS at Carolina INDIANAPOLIS TENNESSEE	1 2 07 GA	1 1 ME-BY	16 21 /-GAME	5 7 STATIS Cmp	31.3 33.3 TICS Pct	Yds INAC DID NC DID NC DID NC DID NC DID NC DID NC	1.6 1.1 1.2 Yds/Att CTIVE DT PLAY DT PLAY 5.5 DT PLAY	0 0 TD	2 3 Int	12 12 Lg	3 4 Sk	6 18 Lst	1.C 2.8 Rtg
Date 9/9 9/16 9/23 9/30 10/7 10/14	at Pittsburgh N TOTALS CIKOWSKI'S 20 Opponent at Seattle NEW ORLEANS ST. LOUIS at Carolina INDIANAPOLIS TENNESSEE at Detroit	1 2 07 GA	1 1 ME-BY	16 21 /-GAME	5 7 STATIS Cmp	31.3 33.3 TICS Pct	Yds INAC DID NO	1.6 1.1 1.2 Yds/Att CTIVE OT PLAY 5.5 OT PLAY 5.5 OT PLAY TPLAY TPLAY	0 0 TD	2 3 Int	12 12 Lg	3 4 Sk	6 18 Lst	1.C 2.8 Rtg
Grad Date 9/9 9/16 9/23 9/30 10/7 10/14 10/21 10/28	at Pittsburgh N TOTALS CIKOWSKI'S 200 Opponent at Seattle NEW ORLEANS ST. LOUIS at Carolina INDIANAPOLIS TENNESSEE at Detroit JACKSONVILLE	1 2 07 GA	1 1 ME-BY	16 21 /-GAME	5 7 STATIS Cmp	31.3 33.3 TICS Pct	Yds INAC DID NO	T PLAY 1.6 1.1 1.2 Yds/Att TTIVE DT PLAY	0 0 TD	2 3 Int	12 12 Lg	3 4 Sk	6 18 Lst	1.C 2.8 Rtg
Date 9/9 9/16 9/23 9/30 10/7 10/14 10/21 10/28 11/4	at Pittsburgh N TOTALS AKOWSKI'S 201 Opponent at Seattle NEW ORLEANS ST. LOUIS at Carolina INDIANAPOLIS TENNESSEE at Detroit JACKSONVILLE ARIZONA	1 2 07 GA	1 1 ME-BY	16 21 /-GAME Att	5 7 STATIS Cmp	31.3 33.3 TICS Pct	Yds INAC DID NC	T PLAY 1.6 1.1 1.2 Yds/Att CTIVE DI PLAY DI PLAY 5.5 DI PLAY 5.7 DI PLAY T PLAY DI PLAY	0 0 TD	2 3 Int	12 12 Lg	3 4 Sk	6 18 Lst	1.0 2.8 Rtg
Grad Date 9/9 9/16 9/23 9/30 10/7 10/14 10/21 10/28 11/4 11/18	at Pittsburgh N TOTALS ILKOWSKI'S 201 Opponent at Seattle NEW ORLEANS ST. LOUIS at Carolina INDIANAPOLIS TENNESSEE at Detroit JACKSONVILLE ARIZONA at Atlanta	1 2 07 GA GP	1 1 1 ME-BY GS	16 21 /-GAME Att	5 7 STATIS Cmp	31.3 33.3 FICS Pct 75.0	Yds INAC DID NC	T PLAY 1.6 1.1 1.2 Yds/Att CTIVE DI PLAY 5.5 DI PLAY 2.0	0 0 TD	2 3 Int	12 12 Lg	3 4 Sk	6 18 Lst	1.0 2.8 Rtg 47.9
Date 9/9 9/16 9/23 9/30 10/7 10/14 10/21 10/28 11/4 11/18 11/25	at Pittsburgh N TOTALS CIKOWSKI'S 20 Opponent at Seattle NEW ORLEANS ST. LOUIS at Carolina INDIANAPOLIS TENNESSEE at Detroit JACKSONVILLE ARIZONA at Atlanta WASHINGTON	1 2 07 GA GP	1 1 ME-B) GS	16 21 /-GAME Att	5 7 STATIS Cmp	31.3 33.3 TICS Pct	Yds INAC DID NC Z2 DID NC DID NC Z2 Z106	T PLAY 1.6 1.1 1.2 Yds/Att CTIVE DI PLAY 5.5 DI PLAY 2.0	0 0 TD	2 3 Int	12 12 Lg	3 4 Sk	6 18 Lst	1.0 2.8 Rtg 47.9
Date 9/9 9/16 9/23 9/30 10/7 10/14 10/21 10/28 11/4 11/18 11/25 12/2	at Pittsburgh N TOTALS CIKOWSKI'S 20 Opponent at Seattle NEW ORLEANS ST. LOUIS at Carolina INDIANAPOLIS TENNESSEE at Detroit JACKSONVILLE ARIZONA at Atlanta WASHINGTON	1 2 07 GA GP	1 1 1 ME-BY GS	16 21 /-GAME Att	5 7 STATIS Cmp	31.3 33.3 FICS Pct 75.0	Yds INAC DID NO	T PLAY 1.6 1.1 1.2 Yds/Att CTIVE DI PLAY DI PLAY 5.5 DI PLAY 2.0 5.6	0 0 TD	2 3 Int	12 12 Lg	3 4 Sk	6 18 Lst	1.0 2.8 Rtg 47.9
Date 9/9 9/16 9/23 9/30 10/7 10/14 10/21 10/28 11/4 11/18 11/25 12/2	at Pittsburgh N TOTALS CIKOWSKI'S 200 Opponent at Seattle NEW ORLEANS ST. LOUIS at Carolina INDIANAPOLIS TENNESSEE at Detroit JACKSONVILLE ARIZONA at Atlanta WASHINGTON at New Orleans	1 2 07 GA GP	1 1 1 ME-BY GS	16 21 /-GAME Att	5 7 STATIS Cmp	31.3 33.3 FICS Pct 75.0	Yds INAC DID NO	T PLAY 1.6 1.1 1.2 Yds/Att TTIVE TI PLAY 5.5 TI PLAY 5.5 TI PLAY CT PLAY 2.0 5.6 TI PLAY	0 0 TD	2 3 Int	12 12 Lg	3 4 Sk	6 18 Lst	1.0 2.8 Rtg 47.9
Grade 9/9 9/16 9/23 9/30 10/7 10/14 10/21 11/4 11/18 11/25 12/2 12/9 12/16	at Pittsburgh N TOTALS AKOWSKI'S 201 Opponent at Seattle NEW ORLEANS ST. LOUIS at Carolina INDIANAPOLIS TENNESSEE at Detroit JACKSONVILLE ARIZONA at Atlanta WASHINGTON at New Orleans at Houston	1 2 07 GA GP	1 1 1 ME-BY GS	16 21 /-GAME Att 4	5	31.3 33.3 TICS Pct 75.0	Yds INAC DID NO	Yds/Att CTIVE DI PLAY O.0	0 0 TD	2 3 Int	12 12 Lg	3 4 Sk	6 18 Lst	1.0 2.8 Rtg 47.9
Grade 9/9 9/16 9/23 9/30 10/7 10/14 110/28 111/4 111/25 12/2 12/9 12/16 12/23	at Pittsburgh N TOTALS IKOWSKI'S 201 Opponent at Seattle NEW ORLEANS ST. LOUIS at Carolina INDIANAPOLIS TENNESSEE at Detroit JACKSONVILLE ARIZONA at Atlanta WASHINGTON at New Orleans at Houston ATLANTA	1 2 07 GA GP	1 1 1 ME-BY GS	16 21 /-GAME Att 4	5	31.3 33.3 TICS Pct 75.0	Yds INAC DID NC	Yds/Att CTIVE DI PLAY O.0	0 0 TD	2 3 Int	12 12 Lg	3 4 Sk	6 18 Lst	1.0 2.8 Rtg 47.9
Grade 9/9 9/16 9/30 9/30 10/7 10/14 10/21 11/4 11/18 11/25 12/2 12/9 12/16 11/23 12/30	at Pittsburgh N TOTALS CIKOWSKI'S 20 Opponent at Seattle NEW ORLEANS ST. LOUIS at Carolina INDIANAPOLIS TENNESSEE at Detroit JACKSONVILLE ARIZONA at Atlanta WASHINGTON at New Orleans at Houston ATLANTA at San Francisco	1 2 07 GA GP	1 1 1 ME-BY GS	16 21 /-GAME Att 4	5	31.3 33.3 TICS Pct 75.0	Yds INAC DID NC	T PLAY 1.6 1.1 1.2 Yds/Att TITVE TOT PLAY DT PLAY DT PLAY DT PLAY DT PLAY 2.0 5.6 DT PLAY 0.0 CTIVE	0 0 TD	2 3 Int	12 12 Lg	3 4 Sk	6 18 Lst	1.0 2.8 Rtg 47.9 79.2 64.8
Date 9/9 9/16 9/23 9/30 10/7 10/14 10/21 11/4 11/25 12/2 12/9 12/16 12/23 12/30 SEASOI	at Pittsburgh N TOTALS CIKOWSKI'S 20 Opponent at Seattle NEW ORLEANS ST. LOUIS at Carolina INDIANAPOLIS TENNESSEE at Detroit JACKSONVILLE ARIZONA at Atlanta WASHINGTON at New Orleans at Houston ATLANTA at San Francisco CAROLINA N TOTALS SEASON	1 2 07 GA GP 1 1 1 1	1 1 1 ME-B1 GS 0 0 0 0	16 21 (-GAME Att 4	5 7 STATIS Cmp 3	31.3 33.3 FICS Pct 75.0	Yds INAC DID NC	Yds/Att 1.6 1.1 1.2 Yds/Att TTIVE DIT PLAY 5.5 DIT PLAY 5.5 DIT PLAY 2.0 5.6 DIT PLAY 2.0 5.6 DIT PLAY 2.0 TO THAY 2.0 TO THAY 2.0 TO THAY 3.0 TO THAY 4.0 TO THAY 5.5 TO THAY 5.6 TO THAY 5.6 TO THAY 5.7 TO THAY 5.7 TO THAY 5.8	0 0 TD 0	2 3 Int	12 12 Lg 11	3 4 Sk 0 0 0 2	6 18 Lst 0 0 14	2.8 Rtg 47.9 79.2 64.8
Date 9/9 9/16 9/23 9/30 10/71 10/71 10/71 10/21 11/4 11/22 11/29 12/16 12/23 12/30 SEASOI POSTS 11/6	at Pittsburgh N TOTALS CIKOWSKI'S 201 Opponent at Seattle NEW ORLEANS ST. LOUIS at Carolina INDIANAPOLIS TENNESSEE at Detroit JACKSONVILLE ARIZONA at Atlanta WASHINGTON at New Orleans at Houston ATLANTA at San Francisco CAROLINA N TOTALS	1 2 07 GA GP 1 1 1 1	1 1 1 ME-B1 GS 0 0 0 0	16 21 (-GAME Att 4	5 7 STATIS Cmp 3	31.3 33.3 FICS Pct 75.0	Yds INAC DID NC	Yds/Att 1.6 1.1 1.2 Yds/Att CTIVE DT PLAY COUNTY TO THE TENT OF THE TENT	0 0 TD 0	2 3 Int	12 12 Lg 11	3 4 Sk 0 0 0 2	6 18 Lst 0 0 14	1.0 2.8 Rtg

BRUCE GRADKOWSKI

Date	Opponent	GP	GS	Att	Cmp	Pct	Yds	Yds/Att	TD	Int	Lg	Sk	Lst	Rtg
9/10	BALTIMORE	1	0	5	1	20.0	4	0.8	0	0	4	1	1	39.6
9/17	at Atlanta						DID	NOT PLAY						
9/24	CAROLINA	1	0	1	1	100.0	16	16.0	0	0	16	0	0	118.8
10/8	at New Orleans	1	1	31	20	64.5	225	7.3	2	0	52	2	6	107.6
10/15	CINCINNATI	1	1	44	25	56.8	184	4.2	2	1	18	2	10	72.5
10/22	PHILADELPHIA	1	1	26	13	50.0	104	4.0	0	0	26	2	19	60.4
10/29	at N.Y. Giants	1	1	48	20	41.7	139	2.9	0	0	14	2	5	49.3
11/5	NEW ORLEANS	1	1	31	18	58.1	185	5.9	2	0	44t	4	27	96.8
11/13	at Carolina	1	1	32	17	53.1	173	5.4	1	2	27	3	20	53.3
11/19	WASHINGTON	1	1	21	14	66.7	178	8.5	2	1	34t	0	0	104.9
11/23	at Dallas	1	1	20	10	50.0	120	6.0	0	2	53	1	10	29.2
12/3	at Pittsburgh	1	1	34	20	58.8	175	5.2	0	3	24	5	31	35.8
12/10	ATLANTA	1	1	24	13	54.2	121	5.0	0	0	25	1	12	68.2
12/17	at Chicago	1	1	11	5	45.5	37	3.4	0	0	17	2	5	54.0
12/24	at Cleveland						DID	NOT PLAY						
12/31	SEATTLE						DID	NOT PLAY						
SEASO	N TOTALS	13	11	328	117	54.0	1,661	5.1	9	9	53	25	146	65.9

REGU	LAR SEASON													
Date	Opponent	GP	GS	Att	Cmp	Pct	Yds	Yds/Att	TD	Int	Lg	Sk	Lst	Rtg
2006	Tampa Bay	13	11	328	117	54.0	1,661	5.1	9	9	53	25	146	65.9
2007	Tampa Bay	4	0	24	13	54.2	130	5.4	0	1	20	2	14	52.4
2008	Cleveland	2	1	21	7	33.3	26	1.2	0	3	12	4	18	2.8
2009	Oakland	7	4	150	82	54.7	1,007	6.7	6	3	75t	11	71	80.6
2010	Oakland	6	4	157	83	52.9	1,059	6.8	5	7	70	10	77	66.3
2011	Cincinnati	2	0	18	8	44.4	109	6.1	1	1	41t	1	7	59.7
2012	Cincinnati	2	0	11	5	45.5	65	5.9	0	0	44	0	0	64.6
2013	Pittsburgh	0	0	0	0	0.0	0	0.0	0	0	0	0	0	0.0
NFL To	tals	36	20	709	315	52.9	4,057	5.7	21	24	75t	53	333	65.8
DOCTO	FACON													
PU515	EASON													

Date	Opponent	GP	GS	Att	Cmp	Pct	Yds	Yds/Att	TD	Int	Lg	Sk	Lst	Rtg
2007	Tampa Bay						INA	CTIVE						
2011	Cincinnati	0	0	0	0	0.0	0	0.0	0	0	0	0	0	0.0
2012	Cincinnati	0	0	0	0	0.0	0	0.0	0	0	0	0	0	0.0
NFL Tot	tals	0	0	0	0	0.0	0	0.0	0	0	0	0	0	0.0

NOTE: Gradkowski was inactive for one postseason game with TB in 2007. He was active/did not play for one postseason game with Cincinnati in both 2011 and 2012.

Grad	kowski's	CAREER	RUSHING	TOTALS									
REGUL	AR SEASON						POSTS	SEASON					
Year	Team	Att	Yds	Avg	Lg	TD	Year	Team	Att	Yds	Avg	Lg	T
2006	Tampa Bay	41	161	3.9	14	0	2007	Tampa Bay		IN	ACTIVE		
2007	Tampa Bay	7	20	2.9	13	0	2011	Cincinnati	0	0	0.0	0	
2008	Cleveland	1	2	2.0	2	0	2012	Cincinnati	0	0	0.0	0	
2009	Oakland	18	108	6.0	21	0	NFL To	tals	0	0	0.0	0	
2010	Oakland	12	41	3.4	12	0							
2011	Cincinnati	3	1	0.3	1	0							
2012	Cincinnati	4	(-2)	(-0.5)	0	0							
2013	Pittsburgh	0	0	0.0	0	0							
NFL Tot	als	86	331	3.8	21	0							
Steeler	s Totals	0	0	0.0	0	0							

REGULAR-SEASON SINGLE-GAME HIGHS:

Attempts: 48, at N.Y. Giants, 10/29/06; Completions: 25, vs. Cincinnati, 10/15/06; Completion Percentage [Min. 15 Comp.]: 64.5, at New Orleans, 10/8/06; Passing Yards: 308, at Pittsburgh, 12/6/09; Yards/Attempt [Min. 10 Att.]: 9.3, at Pittsburgh, 12/6/09; Touchdowns: 3, at Pittsburgh, 12/6/09; Interceptions: 3, at Pittsburgh, 12/6/09; Completion (Min. 10 Att.): 121.8, at Pittsburgh, 12/6/09; Rushing Attempts: 6, 4 times, last vs. Cincinnati, 11/22/09; Rushing Yards: 30, at Dallas, 11/26/09; Rushing Long: 21, at Dallas, 11/26/09; Rushing Touchdowns: n/a.



ISAIAH GREEN CB

HEIGHT: 5-10 WEIGHT: 180 COLLEGE: Fresno State BORN: August 10, 1989 BIRTHPLACE: Los Angeles, Calif. HOW ACQUIRED: FA-'12 NFL EXPERIENCE: 2nd year

(3-0/0-0): Added to the Steelers' active roster on November 26, 2013...signed to the Steelers' practice squad on November 7, 2013... released by the Steelers on November 5, 2013... signed to the Steelers' active roster from the practice squad on October 15, 2013...signed to the Steelers' practice squad on October 5, 2013...released by the Steelers on October 2, 2013...signed to the Steelers' active roster from the practice squad on September 17, 2013...signed to the Steelers' practice squad on September 4, 2013...released by the Steelers on September 2, 2013...signed a Reserve/Future contract with the Steelers on January 2, 2013...signed to the Steelers' practice squad on December 12, 2012... released from the Indianapolis Colts' practice squad on December 4, 2012...added to the Colts' practice squad on October 9, 2012...released from the Buffalo Bills' practice squad on October 2, 2012...added to the Bills' practice squad on September 2, 2012... released by the Bills on August 31, 2012...originally signed by the Bills as an undrafted rookie free agent on May 31, 2012.

(3-0): Saw action in three games on special 2013 teams...inactive for six games...made his NFL debut 10/20 vs. Baltimore...dressed but did not play 11/28 at Baltimore.

Appeared in 46 career games, making COLLEGE 16 starts...finished his career with 94 tackles, 14 passes defensed and four TFLs...added one forced fumble and one interception...scored a touchdown on a blocked field goal recovery during his senior season...majored in communications. 2011: Played in all 13 games, making 10 starts...had 46 tackles, 3.5 TFLs, one forced fumble and broke-up three passes... returned a blocked field goal 59 yards for a touchdown and had one interception in the season finale at San Diego State on 12/3. 2010: Started the last five games of the season...finished with 31 tackles and eight pass breakups. 2009: Played in 12 games and saw more playing time as the season progressed...made his first career start in the New Mexico Bowl...had 12 tackles and two passes defensed. 2008: Appeared in nine games, recording two tackles. 2007: Redshirted.

Attended Long Beach Polytechnic High PERSONAL School (Long Beach, Calif.)...played football and ran track...registered 36 tackles and one interception to go along with 10 passes defensed during his senior season...also participated in the 2005 World Youth Championships held in Africa...anchored the 4x100 meter relay team that won a Gold medal... member of the national high school record-setting 4x200 meter relay team...son of Alice Green...Full name: Isaiah Jerome Green.

Gree	n's 2013 GAME	-BY-GAI	ME STATIS	TICS								
Date	Opponent	GP	GS	T	AT	TOT	Sacks	Yds	Int/Yds	PD	FF	FR
9/8	TENNESSEE					PR	ACTICE SQL	JAD				
9/16	at Cincinnati					PR	ACTICE SQL	JAD				
9/22	CHICAGO						INACTIVE					
9/29	vs. Minnesota						INACTIVE					
10/6	at N.Y Jets					PR	ACTICE SQL	JAD				
10/20	BALTIMORE	1	0	0	0	0	0.0	0.0	0/0	0	0	0
10/27	at Oakland	1	0	0	0	0	0.0	0.0	0/0	0	0	0
11/3	at New England	1	0	0	0	0	0.0	0.0	0/0	0	0	0
11/10	BUFFALO					PR	ACTICE SQL	JAD				
11/17	DETROIT					PR	ACTICE SQL	JAD				
11/24	at Cleveland					PR	ACTICE SQL	JAD				
11/28	at Baltimore					D	ID NOT PLA	λY				
12/8	MIAMI						INACTIVE					
12/15	CINCINNATI						INACTIVE					
12/22	at Green Bay						INACTIVE					
12/29	Cleveland						INACTIVE					
SEASO	N TOTALS	3	0	0	0	0	0.0	0.0	0/0	0	0	0



CAMERON HEYWARD DE

HEIGHT: 6-5 WEIGHT: 288 COLLEGE: Ohio State BORN: May 6, 1989 BIRTHPLACE: Pittsburgh, Pa. HOW ACQUIRED: D1-'11 (#31) NFL EXPERIENCE: 4th year

PRO (48-13/1-0): Has not missed a game in the first three seasons of his NFL career...drafted by the Steelers in the first round (31st overall) of the 2011 NFL Draft.

2013 (16-13): Played in all 16 games, making a career-best 13 starts...recorded a career-high five sacks on the season.

- 9/8 vs. Tennessee: Finished tied for second on the team with three QB pressures.
- 9/16 at Cincinnati: Finished second on the team with three QB pressures.
- 9/22 vs. Chicago: Started his first career NFL contest.
- 9/29 vs. Minnesota (London): Tied for the team lead with two QB pressures.
- 10/13 at N.Y. Jets: Led the team with a career-high six QB pressures.
- 10/20 vs. Baltimore: Led the defensive line with two QB pressures.
- ◆ 10/27 at Oakland: Recorded nine tackles.
- 11/3 at New England: Sacked QB Tom Brady for a loss of eight yards to force a third-and-goal from the Pittsburgh 17-yard line that they did not convert... marked his first sack of the season...finished second on the team with three QB pressures.
- 11/10 vs. Buffalo: Recorded a sack for a loss of 11 yards...marked the first time in his career that he registered a sack in back-to-back games...led the defensive line with five tackles.
- 11/17 vs. Detroit: Led the defensive line with seven tackles...recorded a career-high two pass breakups.
- 11/24 at Cleveland: Sacked QB Jason Campbell on third-and-two early in the second quarter for a sevenyard loss...recovered a fumble that was forced by S Troy Polamalu...marked his first career fumble recovery.
- 12/8 vs. Miami: Recorded a team-high and careerhigh 12 tackles...sacked QB Ryan Tannehill for a loss of eight yards.
- 12/15 vs. Cincinnati: Tied for the team high with three QB pressures.

- 12/22 at Green Bay: Led the defensive line with six tackles.
- 12/29 vs. Cleveland: Led the team with three QB pressures...added his fifth sack of the season.
- **2012** (16-0): Saw action at DE and on special teams in all 16 contests...finished with 22 tackles and 1.5 sacks.
- 9/16 vs. N.Y. Jets: Recorded his second career sack, taking down QB Mark Sanchez.
- 11/18 vs. Baltimore: Saw increased action at DE in place of injured DE Ziggy Hood...led the defensive line with five tackles.
- 12/9 vs. San Diego: Tallied one QB pressure and two tackles.
- 12/30 vs. Cleveland: Recorded a half-sack on QB Thad Lewis to give him a career-high 1.5 on the season...added two QB pressures.
- [16-0/1-0]: Saw action in all 16 regular-season games, and the lone postseason contest on special teams and on the defensive line in his rookie season...had nine tackles, one sack, two pass breakups and one forced fumble...added three tackles in the postseason contest at Denver.
- 9/11 at Baltimore: Saw action at DE and on special teams in his first career game...had one tackle.
- 9/25 at Indianapolis: Recorded first career QB pressure and first career pass breakup.
- 10/9 vs. Tennessee: Finished with one tackle and two QB pressures...registered his first career sack and forced fumble on an eight-yard sack in the fourth quarter.
- 10/23 at Arizona: Registered one QB pressure.
- 11/27 at Kansas City: Logged two tackles.
- 12/4 vs. Cincinnati: Saw action on special teams and on defense...blocked his first career kick, a potential 33-yarder by K Mike Nugent...marked the first blocked field goal for Pittsburgh in 43 games (9/10/09 vs. Tennessee).
- ◆ 12/8 vs. Cleveland: Recorded one QB pressure.

CAMERON HEYWARD

- 12/24 vs. St. Louis: Registered a season-high three tackles.
- AFC Wild Card Game 1/8 at Denver: Saw increased action at DE in place of injured DE Brett Keisel...had three tackles and one QB pressure.

Started 46-of-52 games at Ohio State, missing just one start in his final 46 appearances...recorded 163 tackles (78 solo) with 15.0 sacks for minus 98 yards, 37.5 stops for losses totaling 150 yards and six quarterback pressures... recovered two fumbles, including one in the end zone for a touchdown...gained 80 yards on a pass theft and broke up five other throws...also caused two fumbles... his 80-yard fumbled interception return vs. Miami in 2010 ranks as the seventh-longest return by a Buckeye in school annals and the longest run back by a defensive lineman...majored in human development. 2010: Started all 13 games at DE...served as a team captain... earned first-team All-Big Ten Conference honors...Lombardi Award semifinalist and Lott Trophy quarterfinalist...was also named to the Nagurski and Hendricks Awards preseason watch lists...recipient of the Bill Willis Award, given by the OSU coaches to the team's Outstanding Defensive Player...recorded a career-best 48 tackles (23 solo) that included three sacks for minus 25 yards and three quarterback pressures, as he tied for fifth in the conference with 13.0 stops for losses of 42 yards...had a pass deflection, an interception and a fumble recovery. 2009: Saw action in 13 games, starting 12 of them at DE...earned All-Big Ten Conference second team honors...was the recipient of the Jack Stephenson Award, given by the coaching staff to the team's Outstanding Defensive Lineman...nominated for the Lombardi Award...recorded 46 tackles (21 solo) with 6.5 sacks for minus 43 yards...registered 10 stops

for losses totaling 53 yards and posted a pair of QB pressures...also recovered a fumble. 2008: Started all 13 games as a sophomore, rotating on the strong-side between end and tackle...registered 36 tackles (13 solo) with three sacks for minus 21 yards and one quarterback pressure...tied for 21st in the Big Ten Conference with 4.5 stops for losses totaling 22 yards... also caused a fumble and deflected a pass. 2007: Saw action in all 13 games, starting the final eight games at DE...earned Freshman All-American honors from Rivals.com, Scout.com and The Sporting News...also named by TSN to the Freshman All-Big Ten Conference squad...made 33 tackles (21 solo) with 2.5 sacks for minus 9 yards, as his ten stops for losses of 33 yards ranked 21st in the league...caused a fumble and deflected three passes.

PERSONAL

Attended Peachtree Ridge High School (Suwanee, Ga.)... received a four-star

prospect rating from Rivals.com...that recruiting service ranked him as the seventh-best overall prospect in the state of Georgia and the 13th best defensive tackle in the nation...Scout.com ranked him 15th overall in the state and 20th nationally at his position...a scholarathlete, Heyward was named the 2006 Georgia Class 5A Defensive Player of the Year, helping Peachtree Ridge capture the state championship that season...produced 103 tackles with 12 quarterback sacks as a sophomore, adding two sacks with 48 stops as a junior before ending his prep career with 88 tackles and eleven sacks during his senior campaign...graduated with a 3.2 grade point average...son of former NFL and Pitt running back Craig "Ironhead" Heyward and Charlotte Heyward-Blackwell...Cameron's stepfather, Cory Blackwell, played football at Wisconsin...married to Allie...Full name: Cameron Phillips Heyward.

Heyı	ward's 2013 G	AME-BY	-GAME ST	ATISTIC	S							
Date	Opponent	GP	GS	T	AT	TOT	Sacks	Yds	Int/Yds	PD	FF	FR
9/8	TENNESSEE	1	0	1	1	2	0.0	0.0	0/0	0	0	0
9/16	at Cincinnati	1	0	2	0	2	0.0	0.0	0/0	1	0	0
9/22	CHICAGO	1	1	0	0	0	0.0	0.0	0/0	0	0	0
9/29	vs. Minnesota	1	0	1	1	2	0.0	0.0	0/0	1	0	0
10/13	at N.Y. Jets	1	1	2	0	2	0.0	0.0	0/0	0	0	0
10/20	BALTIMORE	1	1	1	0	1	0.0	0.0	0/0	0	0	0
10/27	at Oakland	1	1	7	2	9	0.0	0.0	0/0	0	0	0
11/3	at New England	1	1	2	0	2	1.0	8.0	0/0	0	0	0
11/10	BUFFALO	1	1	5	0	5	1.0	11.0	0/0	0	0	0
11/17	DETROIT	1	1	6	1	7	0.0	0.0	0/0	2	0	0
11/24	at Cleveland	1	1	1	1	2	1.0	7.0	0/0	0	0	1
11/28	at Baltimore	1	1	3	1	4	0.0	0.0	0/0	0	0	0
12/8	MIAMI	1	1	8	4	12	1.0	8.0	0/0	0	0	0
12/15	CINCINNATI	1	1	1	3	4	0.0	0.0	0/0	0	0	0

Stee	lers
TO THE	

										CAME	RON HEY	WAK
Heyu	ward 2013 GAI	ME-BY-	GAME ST	ATISTICS	(Continue	ed)						
Date	Opponent	GP	GS	T	AT	TOT	Sacks	Yds	Int/Yds	PD	FF	F
12/22	at Green Bay	1	1	3	3	6	0.0	0.0	0/0	1	0	
12/29	Cleveland	1	1	2	1	3	1.0	7.0	0/0	0	0	
SEASON	N TOTALS	16	13	45	18	63	5.0	41.0	0/0	5	0	
Heyu	ward's 2012 GA	ME-BY	-GAME S	TATISTIC	S							
Date	Opponent	GP	GS	T	AT	TOT	Sacks	Yds	Int/Yds	PD	FF	-
9/9	at Denver	1	0	1	1	2	0.0	0.0	0/0	0	0	
9/16	N.Y. JETS	1	0	1	0	1	1.0	3.0	0/0	0	0	
9/23	at Oakland	1	0	0	0	0	0.0	0.0	0/0	0	0	
10/7	PHILADELPHIA	1	0	0	0	0	0.0	0.0	0/0	0	0	
10/11		1	0	0	0	0	0.0	0.0	0/0	0	0	
10/21	at Cincinnati	1	0	1	1	2	0.0	0.0	0/0	0	0	
10/28	WASHINGTON	1	0	2	0	2	0.0	0.0	0/0	0	0	
11/4	at N.Y. Giants	1	0	0	0	0	0.0	0.0	0/0	0	0	
11/12	KANSAS CITY	1	0	0	0	0	0.0	0.0	0/0	0	0	
11/18	BALTIMORE	1	0	5	0	5	0.0	0.0	0/0	0	0	
11/25	at Cleveland	1	0	0	1	1	0.0	0.0	0/0	0	0	
12/2	at Baltimore	1	0	1	0	1	0.0	0.0	0/0	0	0	
12/9	SAN DIEGO	1	0	2	0	2	0.0	0.0	0/0	0	0	
12/16		1	0	1	0	1	0.0	0.0	0/0	0	0	
12/23	CINCINNATI	1	0	1	1	2	0.0	0.0	0/0	0	0	
12/30	CLEVELAND	1	0	2	1	3	0.5	2.0	0/0	0	0	
EASUR	N TOTALS	16	0	17	5	22	1.5	5.0	0/0	0	0	
Heyu	ward's 2011 GA	ME-BY	-GAME S	TATISTIC	S							
ate	Opponent	GP 1	GS 0	T 0	AT 1	TOT 1	Sacks	Yds	Int/Yds	PD 0	FF	
9/11 9/18	at Baltimore SEATTLE	1	0	0	0	0	0.0 0.0	0.0 0.0	0/0 0/0	0	0	
9/16	at Indianapolis	1	0	0	0	0	0.0	0.0	0/0	1	0	
10/2	at Houston	1	0	1	0	1	0.0	0.0	0/0	0	0	
10/2	TENNESSEE	1	0	1	0	1	1.0	8.0	0/0	0	1	
10/16	JACKSONVILLE	1	0	1	0	1	0.0	0.0	0/0	0	0	
10/13	at Arizona	1	0	0	0	0	0.0	0.0	0/0	0	0	
10/23	NEW ENGLAND	1	0	0	0	0	0.0	0.0	0/0	0	0	
11/6	BALTIMORE	1	0	0	0	0	0.0	0.0	0/0	0	0	
		1	0	0	0	0	0.0	0.0	0/0	0	0	
1/13		1	0	1	1	2	0.0	0.0	0/0	0	0	
	at Kansas City	1	0	0	0	0				0	0	
L2/4 L2/8	CINCINNATI	1	0	0	0	0	0.0	0.0	0/0	0	0	
							0.0	0.0	0/0			
2/19	at San Francisco	1	0	0 2	0	0	0.0	0.0	0/0	1 0	0	
L2/24 L/1	ST. LOUIS at Cleveland	1	0	0	1	0	0.0 0.0	0.0	0/0 0/0	0	0	
	N TOTALS	16	0	6	3	9	1.0	8.0	0/0	2	1	
	EASON								5. 5	_		
L/8	at Denver	1	0	3	0	3	0.0	0.0	0/0	0	0	
	ASON TOTALS	1	0	3	0	3	0.0	0.0	0/0	0	0	
Hevi	ward's CAREER	TOTAL	S									
	AR SEASON		•									
/ear	Team	GP	GS	T	AT	TOT	Sacks	Yds	Int/Yds	PD	FF	
2011		16	0	6	3	9	1.0	8.0	0/0	2	1	
2012	Pittsburgh	16	0	17	5	22	1.5	5.0	0/0	0	0	
	Pittsburgh	16	13	45	18	63	5.0	41.0	0/0	5	0	
					26	94	7.5	54.0	0/0	7	1	
IFL Tot	tals	48	13	68								
NFL Tot Idition	tals nal Statistics: Bloo											
NFL Tot ddition POSTS	tals al Statistics: Bloc EASON	ked his	s first car	eer field g	goal vs. Ci	incinnati	(12/4/11).				FF	
	tals nal Statistics: Bloo							Yds 0.0	Int/Yds 0/0	PD 0	FF 0	

CAMERON HEYWARD

REGULAR-SEASON SINGLE-GAME HIGHS:

Total Tackles: 12, vs. Miami, 12/8/13; Solo Tackles: 8, vs. Miami, 12/8/13; Sacks: 1, seven times, last vs. Cleveland, 12/29/13; Sack Yards: 11, vs. Buffalo, 11/10/13; Passes Defensed: 2, Detroit, 11/17/13; Forced Fumbles: 1, vs. Tennessee, 10/9/11; Fumble Recoveries: 1, at Cleveland, 11/24/13; Blocked Field Goal: 1, vs. Cincinnati, 12/4/11.



DARRIUS HEYWARD-BEY WR

HEIGHT: 6-2 WEIGHT: 219 COLLEGE: Maryland BORN: Feb. 26, 1987 BIRTHPLACE: Silver Spring, Md. HOW ACQUIRED: UFA-'14 (from Indianapolis) NFL EXPERIENCE: 6th year

(72-64/1-0): Signed a one-year contract with the Steelers as an unrestricted free agent (from Indianapolis) on April 2, 2014...declared a free agent on March 11, 2014...signed a one-year contract with the Indianapolis Colts on April 1, 2013...released by the Oakland Raiders on March 12, 2013...signed a contract with the Raiders on July 30, 2009...originally selected by the Raiders in first round (seventh overall) of the 2009 NFL Draft.

- [16-11/1-0](Ind): Appeared in a career-high 16 games and made 11 starts for the Colts... finished the season with 29 receptions for 309 yards and one touchdown...also contributed three special teams tackles...played in the AFC Wild Card Game against Kansas City but was inactive for the Divisional Playoff Game at New England.
- 9/8 vs. Oakland: Started at WR...caught three passes for 33 yards, including two for first downs on scoring drives in the first and fourth quarters.
- 9/22 at San Francisco: Caught a season-high five passes for 59 yards.
- 10/20 vs. Denver: Finished with four receptions for 44 yards and one touchdown...tied a career-long with a 30-yard rush.
- 11/24 at Arizona: Caught three passes for 22 yards and scored on a two-point conversion in the fourth quarter.
- AFC Wild Card Game 1/4 vs. Kansas City: Made his postseason debut and finished with one special teams tackle.

[15-14](Oak): Appeared in 15 games for the Raiders and matched a career-high with 14 starts...recorded 41 receptions for 606 yards and a career-best five touchdowns...also carried twice for 16 yards.

- 9/23 vs. Pittsburgh: Caught two passes for 14 yards and hauled-in his first touchdown of the season.
- 10/21 vs. Jacksonville: Caught four passes for a season-high 85 yards, including a 59-yard reception.
- 10/28 at Kansas City: Had one reception for 32 yards which went for a touchdown.
- 11/11 at Baltimore: Elected a game-week captain... tied a season-high with five receptions for 82 yards, including a 55-yard touchdown in the first half.
- 12/6 vs. Denver: Matched a season-high with five receptions for 82 yards and a 56-yard touchdown reception.
- 12/30 at San Diego: Caught his career-best fifth touchdown pass of the season on a nine-yard reception...finished with two catches for 12 yards.
- (15-14)(0ak): Appeared in 15 games and tied his career high with 14 starts...established career highs with 64 receptions for 975 yards, both of which led the Raiders...also hauled-in four touchdowns... finished the season with three 100-yard receiving games...caught at least four passes in 11 games... finished the last four games of the season with 26 receptions for 433 yards and two touchdowns.
- 10/2 vs. New England: Registered 115 yards on four receptions, including a season-long 58-yard reception...marked his second career 100-yard receiving game.
- 10/9 at Houston: Caught seven passes for 99 yards and added a 34-yard touchdown reception in the second quarter.
- 10/16 vs. Cleveland: Finished with six catches for 82 yards.
- 10/23 vs. Kansas City: Caught five passes for 89 yards...registered at least five receptions for the

DARRIUS HEYWARD-BEY

third straight game...marked his fourth consecutive contest with at least 80 receiving yards.

- 12/4 at Miami: Finished with three catches for 23 yards and one touchdown.
- ◆ 12/11 at Green Bay: Caught five passes for 78 yards.
- 12/18 vs. Detroit: Registered a career-high 155 receiving yards on eight catches, including a 43-yard touchdown reception.
- 12/24 at Kansas City: Finished the game with four catches for 70 yards...his 53-yard reception in overtime helped set-up the game-winning field goal.
- 1/1 vs. San Diego: Set a career-high with nine receptions and totaled 130 yards and one touchdown.

2010 (15-14)(Oak): Played in 15 games and set a career high with 14 starts...caught 23 passes for 366 yards and one touchdown...also carried four times for 48 yards.

- 9/19 vs. St. Louis: Caught a season-high six passes for 80 yards.
- 10/31 vs. Seattle: Finished with a season-high 105 yards on five catches, including a 69-yard touchdown reception...marked his first career 100-yard receiving game...also registered a career-long 30-yard rush.
- 12/26 vs. Indianapolis: Recorded 40 receiving yards on four catches.

(11-11)(0ak): Started all 11 games in which he played...inactive for the last five games of the season...finished with nine catches for 124 yards and one touchdown...also rushed twice for 19 yards.

- 9/14 vs. San Diego: Started at WR in his NFL debut...
 along with WR Louis Murphy, became the first rookie
 receiver duo to start an NFL game since 2000 and
 the third since 1997.
- 9/20 at Kansas City: Registered his first career catch for 18 yards.
- 10/25 vs. N.Y. Jets: Set season highs with two receptions for 28 yards, including a season-long 24-yard reception.
- 11/26 at Dallas: On Thanksgiving Day, matched a season-high with two catches for 21 yards and registered his first career touchdown reception.

COLLEGE

Appeared in 38 games at Maryland, starting 35...two-time all-Atlantic Coast Confer-

ence performer (2006, 2008) and first-team Freshman All-America selection from The Sporting News and Rivals.com...also earned honorable mention All-America honors from Pro Football Weekly in 2007...finished his career ranked second in school history with 2,089 receiving yards and third in school history with 138 receptions...his 13 career touchdown receptions ranked third on the school's all-time list and his four 100-uard receiving performances tied for sixth in school annals... finished his career ranked 17th in school history with 2,403 all-purpose yards despite never returning a punt or a kickoff...caught at least one pass in 34 of his 38 collegiate contests...American studies major. 2008: Started all 12 games in which he played...earned honorable mention all-ACC honors from the AP/ACSMA... named the team's offensive MVP...led the team and finished ninth in the ACC with 609 receiving yards... rushed for 202 yards, which was among the most in the nation by FBS wide receivers...finished second on the team with six touchdowns (five receiving, one rushing) and third on the team with 811 all-purpose yards... had a career-long 76-yard run against Clemson, which was the longest by a Maryland player since 2003... finished with a career-high 11 receptions for a seasonbest 101 yards to go along with a touchdown against Wake Forest...with 443 receiving yards against North Carolina, he became just the third Maryland player to surpass 2,000 career receiving yards. 2007: Started all 13 games...honorable mention All-America choice at wide receiver by Pro Football Weekly...led the team in receptions (51) and receiving yards (786)...fourthleading rusher on the team (107 yards)...his 51 receptions tied for 10th on Maryland's all-time single-season list, while his 786 receiving yards ranked seventh. 2006: Played in all 13 games and made 10 starts... earned first-team Freshman All-America honors from The Sporting News and Rivals.com...earned secondteam all-ACC honors...named to the all-Freshman ACC team by The Sporting News...led the team with 45 receptions and posted a Terps' freshman record 694 receiving yards...the receiving yards ranked ninth on the Maryland all-time single-season list and third on the ACC's all-time freshman single-season chart...also led the team with five touchdown receptions...broke the school record with a 96-yard touchdown reception against Miami...earned the team's Freshman of the Year award. 2005: Redshirted.

PERSONAL Graduate of McDonogh High School (Owings Mills, Md.)...three-year letter-winner and two-year starter at wide receiver and out-

9/18

9/25

10/2

10/9

at Buffalo

N.Y. JETS

at Houston

10/16 CLEVELAND

NEW ENGLAND

1

1 1

1 1

5 5.0

28.8

14.1

115

82 13.7

7 99

DARRIUS HEYWARD-BEY

side linebacker...finished with 47 catches for 821 yards and 10 touchdowns as a senior, earning consensus first-team all-state honors...caught 40 passes for 802 yards and 12 touchdowns as a junior, earning all-area and all-conference honors...named All-American by

PrepStar and SuperPrep...first-team All-America in the indoor track 60 meters...placed fifth at nationals as a junior and was MIAA champ in the 100 and 200 meters... son of Vivian Heyward-Bey...Full name: Darrius Ramar Heyward-Bey.

				RE	CEIVING						RUSHING		
Date	Opponent	GP	GS	Att	Yds	Avg	Lg	TD	No	Yds	Avg	Lg	
9/8	OAKLAND	1	1	3	33	11.0	16	0	0	0	0.0	0	
9/15	MIAMI	1	1	2	10	5.0	6	0	0	0	0.0	0	
3/22	at San Francisco	1	1	5	59	11.8	19	0	0	0	0.0	0	
9/29	at Jacksonville	1	1	3	33	11.0	16	0	0	0	0.0	0	
10/6	SEATTLE	1	1	0	0	0.0	0	0	1	7	7.0	7	
10/14	at San Diego	1	1	1	11	11.0	11	0	0	0	0.0	0	
10/20	DENVER	1	1	4	44	11.0	27	1	1	30	30.0	30	
11/3	at Houston	1	1	1	11	11.0	11	0	0	0	0.0	0	
11/10	ST. LOUIS	1	1	3	30	10.0	13	0	0	0	0.0	0	
11/14	at Tennessee	1	1	1	10	10.0	10	0	0	0	0.0	0	
11/24		1	0	3	22	7.3	10	0	0	0	0.0	0	
12/1	TENNESSEE	1	1	1	23	23.0	23	0	1	[-11]	[-11.0]	[-11]	
12/8	at Cincinnati	1	0	2	23	11.5	12	0	0	0	0.0	0	
	HOUSTON	1	0	0	0	0.0	0	0	0	0	0.0	0	
12/22		1	0	0	0	0.0	0	0	0	0	0.0	0	
	JACKSONVILLE	1	0	0	0	0.0	0	0	0	0	0.0	0	
	N TOTALS	16	11	29	309	10.7	27	0	3	26	8.7	30	
	SEASON												
1/4	KANSAS CITY	1	0	0	0	0.0	0	0	0	0	0.0	0	
1/11	at New England		0	0			1 N.	ACTIVE		0		0	
PU313	EASON TOTALS	1	U	U	0	0.0	U	0	0	U	0.0	U	
Hey	ward-Bey's 2	2012 (GAME-B	Y-GAME S	STATISTI	CS							
Hey	ward-Bey's 2	2012 (GAME-B			CS					RIISHING		
		2012 (GP		RE	STATISTI CEIVING Yds		Lσ	TD	No		RUSHING Avg	Lσ	
Date	Opponent	GP	GAME-B GS 1	RE Att	CEIVING Yds	Avg	Lg 21	TD 0	No O	Yds O	Avg	Lg O	
Date 9/10	Opponent SAN DIEGO	GP 1	GS 1	RE Att	CEIVING Yds 43	Avg 14.3	21	0	0	Yds 0	Avg 0.0	Ō	
Date 9/10 9/16	Opponent SAN DIEGO at Miami	GP	GS	RE Att 3 4	CEIVING Yds 43 41	Avg 14.3 10.3	21 19	0	0	Yds	Avg 0.0 0.0	0	
Date 9/10 9/16 9/23	Opponent SAN DIEGO at Miami PITTSBURGH	GP 1 1	GS 1 1	RE Att	CEIVING Yds 43	Avg 14.3	21 19 11	0 0 1	0	Yds 0 0	Avg 0.0	Ō	
Date 9/10 9/16 9/23 9/30	Opponent SAN DIEGO at Miami PITTSBURGH at Denver	GP 1 1	GS 1 1 1	8 Att 3 4 2	CEIVING Yds 43 41 14	Avg 14.3 10.3 7.0	21 19 11 IN	0 0 1 Active	0 0	Yds 0 0	0.0 0.0 0.0	0	
Date 9/10 9/16 9/23 9/30 10/14	Opponent SAN DIEGO at Miami PITTSBURGH at Denver at Atlanta	GP 1 1 1	GS 1 1 1 1 1 1	8 Att 3 4 2 0	Yds 43 41 14	Avg 14.3 10.3 7.0	21 19 11 IN	0 0 1 ACTIVE 0	0 0 0	Yds 0 0 0	Avg 0.0 0.0 0.0 20.0	0 0 0	
Date 9/10 9/16 9/23 9/30 10/14 10/21	Opponent SAN DIEGO at Miami PITTSBURGH at Denver at Atlanta JACKSONVILLE	GP 1 1 1 1	GS 1 1 1 1 1 1 1	RE Att 3 4 2 0 4	CEIVING Yds 43 41 14 0 85	Avg 14.3 10.3 7.0 0.0 21.3	21 19 11 IN 0 59	0 0 1 ACTIVE 0	0 0 0	Yds 0 0 0 0 0 0 0 0 0 0 0 0 0 0 0 0 0 0 0	Avg 0.0 0.0 0.0 0.0	0 0 0 0	
Date 9/10 9/16 9/23 9/30 10/14 10/21	Opponent SAN DIEGO at Miami PITTSBURGH at Denver at Atlanta JACKSONVILLE at Kansas City	GP 1 1 1 1 1	GS 1 1 1 1 1 1 1 1 1	RE Att 3 4 2 0 4 1	Yds 43 41 14 0 85 32	Avg 14.3 10.3 7.0 0.0 21.3 32.0	21 19 11 IN 0 59 32t	0 0 1 ACTIVE 0 0	0 0 0	Yds 0 0 0 0 0 0 0 0 0	Avg 0.0 0.0 0.0 20.0 0.0	0 0 0 0	
Date 9/10 9/16 9/23 9/30 10/14 10/21 10/28 11/4	Opponent SAN DIEGO at Miami PITTSBURGH at Denver at Atlanta JACKSONVILLE at Kansas City TAMPA BAY	GP 1 1 1 1 1 1	GS 1 1 1 1 1 1 1 1 1 1 1 1 1 1 1 1 1 1 1	RE Att 3 4 2 0 4 1 5	Yds 43 41 14 0 85 32 74	Avg 14.3 10.3 7.0 0.0 21.3 32.0 14.8	21 19 11 IN 0 59 32t 46	0 0 1 ACTIVE 0 0 1	0 0 0 1 0 0	Yds 0 0 0 0 0 0 0 0 0 0 0 0 0 0	Avg 0.0 0.0 0.0 20.0 0.0 0.0	0 0 0 0	
Date 9/10 9/16 9/23 9/30 10/14 10/21 10/28 11/4 11/11	Opponent SAN DIEGO at Miami PITTSBURGH at Denver at Atlanta JACKSONVILLE AKANSAS CIty TAMPA BAY at Baltimore	GP 1 1 1 1 1 1 1	GS 1 1 1 1 1 1 1 1 1 1 1 1 1 1 1 1 1 1 1	RE Att 3 4 2 2 0 4 1 5 5 5	Vds 43 41 14 0 85 32 74 82	Avg 14.3 10.3 7.0 0.0 21.3 32.0 14.8 16.4	21 19 11 IN 0 59 32t 46 55t	0 0 1 ACTIVE 0 0 1	0 0 0 1 0 0 0	Yds 0 0 0 0 0 0 0 (-4)	Avg 0.0 0.0 0.0 20.0 0.0 0.0 0.0 (-4.0)	0 0 0 20 0 0 0 (-4)	
Date 9/10 9/16 9/23 9/30 10/14 10/21 10/28 11/4 11/11	Opponent SAN DIEGO at Miami PITTSBURGH at Denver at Atlanta JACKSONVILLE at Kansas City TAMPA BAY at Baltimore NEW ORLEANS	GP 1 1 1 1 1 1 1 1	6S 1 1 1 1 1 1 1 1 1 0	RE Att 3 4 2 2 0 4 1 5 5 4	CEIVING Yds 43 41 14 0 85 32 74 82 69	Avg 14.3 10.3 7.0 0.0 21.3 32.0 14.8 16.4 17.3	21 19 11 IN 0 59 32t 46 55t 22	0 0 1 ACTIVE 0 0 1 0	0 0 0 1 0 0 0 0	Yds 0 0 0 0 0 20 0 0 (-4) 0	20.0 0.0 0.0 0.0 20.0 0.0 0.0 0.0 (-4.0)	0 0 0 20 0 0 0 (-4)	
Date 9/10 9/16 9/23 9/30 10/14 10/21 10/28 11/4 11/11 11/18 11/25	Opponent SAN DIEGO at Miami PITSBURGH at Denver at Atlanta JACKSONVILLE at Kansas City TAMPA BAY at Baltimore NEW ORLEANS at Cincinnati	GP 1 1 1 1 1 1 1 1 1 1 1 1 1 1 1 1 1 1 1	6S 1 1 1 1 1 1 1 1 1 0 1 1	RE Att 3 4 2 0 4 1 5 5 4 0 0	CEIVING Yds 43 41 14 0 85 32 74 82 69 0	Avg 14.3 10.3 7.0 0.0 21.3 32.0 14.8 16.4 17.3 0.0	21 19 11 IN 0 59 32t 46 55t 22	0 0 1 ACTIVE 0 0 1 0 1	0 0 0 1 0 0 0 1 0	Yds 0 0 0 0 20 0 0 (-4) 0	20.0 0.0 0.0 0.0 0.0 0.0 0.0 0.0 (-4.0) 0.0	0 0 0 20 0 0 0 (-4) 0	
Date 9/10 9/16 9/23 9/30 10/14 10/21 10/28 11/4 11/11 11/18 11/25 12/2	Opponent SAN DIEGO at Miami PITTSBURGH at Denver at Atlanta JACKSONVILLE at Kansas City TAMPA BAY at Baltimore NEW ORLEANS at Cincinnati CLEVELAND	GP 1 1 1 1 1 1 1 1 1 1	6S 1 1 1 1 1 1 1 1 1 0 1 1 1 1 1 1 1 1 1	RE Att 3 4 2 2 0 4 1 5 5 4 0 4	CEIVING Yds 43 41 14 0 85 32 74 82 69 0 40	Avg 14.3 10.3 7.0 0.0 21.3 32.0 14.8 16.4 17.3 0.0 10.0	21 19 11 IN 0 59 32t 46 55t 22 0	0 0 1 ACTIVE 0 0 1 0 1 0	0 0 0 1 0 0 0 1 0	Yds 0 0 0 0 20 0 0 (-4) 0 0	20.0 0.0 0.0 0.0 0.0 0.0 0.0 0.0 0.0 0.0	0 0 0 0 0 0 0 0 (-4) 0	
Date 9/10 9/16 9/23 9/30 10/14 10/21 11/4 11/11 11/18 11/25 12/2	Opponent SAN DIEGO at Miami PITTSBURGH at Denver at Atlanta JACKSONVILLE at KANSAS City TAMPA BAY at Baltimore NEW ORLEANS at Cincinnati CLEVELAND DENVER	GP 1 1 1 1 1 1 1 1 1 1 1 1 1 1 1 1 1 1 1	6S 1 1 1 1 1 1 1 1 1 1 1 1 1 1 1 1 1 1 1	RE Att 3 4 2 2 0 4 1 5 5 4 0 4 5 5	CEIVING Yds 43 41 14 0 85 32 74 82 69 0 40 82	Avg 14.3 10.3 7.0 0.0 21.3 32.0 14.8 16.4 17.3 0.0 10.0 16.4	21 19 11 IN 0 59 32t 46 55t 22 0 11 56t	0 0 1 ACTIVE 0 0 1 0 1 0 0	0 0 0 1 0 0 0 0 1 0 0	Yds 0 0 0 20 0 (-4) 0 0 0	20.0 0.0 0.0 20.0 0.0 0.0 0.0 (-4.0) 0.0 0.0	0 0 0 0 0 0 0 0 (-4) 0 0	
Date 9/10 9/16 9/16 9/16 9/30 10/14 10/21 11/0/28 11/4 11/11 11/18 11/25 12/2 12/6 12/16	Opponent SAN DIEGO at Miami PITTSBURGH at Denver at Atlanta JACKSONVILLE at Kansas City AMPA BAY at Baltimore NEW ORLEANS at Cincinnati CLEVELAND DENVER KANSAS CITY	GP 1 1 1 1 1 1 1 1 1 1 1 1 1 1 1 1 1 1 1	1 1 1 1 1 1 1 1 1 1 1 1 1 1 1 1 1	RE Att 3 4 2 2 0 4 1 5 5 4 0 0 4 5 0 0	CEIVING Yds 43 41 14 0 85 32 74 82 69 0 40 82 0	Avg 14.3 10.3 7.0 0.0 21.3 32.0 14.8 16.4 17.3 0.0 10.0 16.4 0.0	21 19 11 IN 0 59 32t 46 55t 22 0 11 56t	0 0 1 ACTIVE 0 0 1 0 1 0 0 1 0 0	0 0 0 1 0 0 0 0 0 0	Yds 0 0 0 0 20 0 0 (-4) 0 0 0 0 0 0 0 0 0 0 0 0 0 0 0 0	20.0 0.0 0.0 0.0 0.0 0.0 0.0 0.0 0.0 0.0	0 0 0 0 0 0 0 (-4) 0 0	
Date 9/10 9/16 9/23 9/30 110/14 110/28 111/4 111/18 111/25 12/2 12/6 12/23	Opponent SAN DIEGO at Miami PITTSBURGH at Denver at Atlanta JACKSONVILLE at Kansas City TAMPA BAY at Baltimore NEW ORLEANS at Cincinnati CLEVELAND DENVER KANSAS CITY at Carolina	GP 1 1 1 1 1 1 1 1 1 1 1 1 1 1 1 1 1 1 1	6S 1 1 1 1 1 1 1 1 1 1 1 1 1 1 1 1 1 1 1	RE Att 3 4 2 2 0 4 1 5 5 4 0 0 4 5 0 2 2	CEIVING Yds 43 41 14 0 85 32 74 82 69 0 40 82 0 31	Avg 14.3 10.3 7.0 0.0 21.3 32.0 14.8 16.4 17.3 0.0 10.0 16.4 0.0 15.5	21 19 11 IN 0 59 32t 46 55t 22 0 11 56t 0 20	0 0 1 1 ACTIVE 0 0 1 0 1 0 0 1 0 0	0 0 0 1 0 0 0 0 0 0 0	Yds 0 0 0 0 20 0 0 (-4) 0 0 0 0 0 0 0 0 0 0 0 0 0 0 0 0	20.0 0.0 0.0 0.0 0.0 0.0 0.0 0.0 0.0 0.0	0 0 0 0 0 0 0 0 (-4) 0 0 0	
Date 9/10 9/16 9/23 9/30 10/14 10/21 11/25 11/4 11/11 11/18 11/25 12/2 12/6 12/16 12/23 12/30	Opponent SAN DIEGO at Miami PITTSBURGH at Denver at Atlanta JACKSONVILLE at Kansas City TAMPA BAY at Baltimore NEW ORLEANS at Cincinnati CLEVELAND DENVER KANSAS CITY at Carolina at San Diego	GP 1 1 1 1 1 1 1 1 1 1 1 1 1 1 1 1 1 1 1	6S 1 1 1 1 1 1 1 1 1 1 1 1 1 1 1 1 1 1 1	RE Att 3 4 2 2 0 4 1 1 5 5 4 0 0 4 5 0 2 2 2	CEIVING Yds 43 41 14 0 85 32 74 82 69 0 40 82 0 31	Avg 14.3 10.3 7.0 0.0 21.3 32.0 14.8 16.4 17.3 0.0 10.0 16.4 0.0 15.5 6.5	21 19 11 IN 0 59 32t 46 55t 22 0 11 56t 0 20 9t	0 0 1 ACTIVE 0 0 1 0 1 0 0 0 1 0 0	0 0 0 1 0 0 0 0 1 1 0 0 0	Yds 0 0 0 0 20 0 0 (-4) 0 0 0 0 0 0 0 0 0 0	20.0 0.0 0.0 0.0 0.0 0.0 0.0 0.0 0.0 0.0	0 0 0 0 0 0 0 (-4) 0 0 0	
Date 9/10 9/16 9/23 9/30 10/14 10/21 11/25 11/4 11/11 11/18 11/25 12/2 12/6 12/16 12/23 12/30	Opponent SAN DIEGO at Miami PITTSBURGH at Denver at Atlanta JACKSONVILLE at Kansas City TAMPA BAY at Baltimore NEW ORLEANS at Cincinnati CLEVELAND DENVER KANSAS CITY at Carolina	GP 1 1 1 1 1 1 1 1 1 1 1 1 1 1 1 1 1 1 1	6S 1 1 1 1 1 1 1 1 1 1 1 1 1 1 1 1 1 1 1	RE Att 3 4 2 2 0 4 1 5 5 4 0 0 4 5 0 2 2	CEIVING Yds 43 41 14 0 85 32 74 82 69 0 40 82 0 31	Avg 14.3 10.3 7.0 0.0 21.3 32.0 14.8 16.4 17.3 0.0 10.0 16.4 0.0 15.5	21 19 11 IN 0 59 32t 46 55t 22 0 11 56t 0 20	0 0 1 1 ACTIVE 0 0 1 0 1 0 0 1 0 0	0 0 0 1 0 0 0 0 0 0 0	Yds 0 0 0 0 20 0 0 (-4) 0 0 0 0 0 0 0 0 0 0 0 0 0 0 0 0	20.0 0.0 0.0 0.0 0.0 0.0 0.0 0.0 0.0 0.0	0 0 0 0 0 0 0 0 (-4) 0 0 0	
Date 9/10 9/16 9/23 9/30 110/14 110/24 11/11 11/18 11/25 12/2 12/6 12/16 12/23 12/30 SEASO	Opponent SAN DIEGO at Miami PITTSBURGH at Denver at Atlanta JACKSONVILLE at Kansas CITY TAMPA BAY at Baltimore NEW ORLEANS at Cincinnati CLEVELAND DENVER KANSAS CITY at Carolina at San Diego N TOTALS	GP 1 1 1 1 1 1 1 1 1 1 1 1 1 1 1 1 1 1 1	6S 1 1 1 1 1 1 1 1 1 1 1 1 1 1 1 1 1 1 1	REE Att 3 4 2 0 4 1 5 5 4 0 4 5 0 2 2 41	CEIVING Yds 43 41 14 0 85 32 74 82 69 0 40 82 0 31 13 606	Avg 14.3 10.3 7.0 0.0 21.3 32.0 14.8 16.4 17.3 0.0 10.0 16.4 0.0 15.5 6.5	21 19 11 IN 0 59 32t 46 55t 22 0 11 56t 0 20 9t	0 0 1 ACTIVE 0 0 1 0 1 0 0 0 1 0 0	0 0 0 1 0 0 0 0 1 1 0 0 0	Yds 0 0 0 0 20 0 0 (-4) 0 0 0 0 0 0 0 0 0 0	20.0 0.0 0.0 0.0 0.0 0.0 0.0 0.0 0.0 0.0	0 0 0 0 0 0 0 (-4) 0 0 0	
Date 9/10 9/16 9/23 9/30 110/14 110/24 11/11 11/18 11/25 12/2 12/6 12/16 12/23 12/30 SEASO	Opponent SAN DIEGO at Miami PITTSBURGH at Denver at Atlanta JACKSONVILLE at Kansas City TAMPA BAY at Baltimore NEW ORLEANS at Cincinnati CLEVELAND DENVER KANSAS CITY at Carolina at San Diego	GP 1 1 1 1 1 1 1 1 1 1 1 1 1 1 1 1 1 1 1	6S 1 1 1 1 1 1 1 1 1 1 1 1 1 1 1 1 1 1 1	REE Att 3 4 2 0 4 1 5 4 0 4 5 0 2 2 41 Y-GAME S	CEIVING Yds 43 41 14 0 85 32 74 82 69 0 40 82 0 31 13 606	Avg 14.3 10.3 7.0 0.0 21.3 32.0 14.8 16.4 17.3 0.0 10.0 16.4 0.0 15.5 6.5	21 19 11 IN 0 59 32t 46 55t 22 0 11 56t 0 20 9t	0 0 1 ACTIVE 0 0 1 0 1 0 0 0 1 0 0	0 0 0 1 0 0 0 0 1 1 0 0 0	Yds 0 0 0 0 20 0 0 (-4) 0 0 0 0 16	Avg 0.0 0.0 0.0 0.0 0.0 0.0 0.0 0.	0 0 0 0 0 0 0 (-4) 0 0 0	
Date 9/10 9/16 9/23 9/30 10/14 10/21 11/02 11/4 11/11 11/25 12/2 12/16 12/23 12/30 SEASO Hey	Opponent SAN DIEGO at Miami PITTSBURGH at Denver at Atlanta JACKSONVILLE at Kansas City TAMPA BAY at Baltimore NEW ORLEANS at Cincinnati CLEVELAND DENVER KANSAS CITY at Carolina at Carolina to Carolina N TOTALS WARD BEY'S	GP 1 1 1 1 1 1 1 1 1 1 1 1 1 1 1 1 1 1 1	GS 1 1 1 1 1 1 1 1 1 1 1 1 1 1 1 1 1 1 1	REE Att 3 4 2 0 4 1 5 5 4 0 2 2 41 Y-GAME RE	CEIVING Yds 43 41 14 0 85 32 74 82 69 0 40 82 0 31 13 606 STATISTI CEIVING	Avg 14.3 10.3 7.0 0.0 21.3 32.0 14.8 16.4 17.3 0.0 10.0 16.4 0.0 15.5 6.5 14.8	21 19 11 IN 0 59 32t 46 55t 22 0 11 56t 0 20 9t	0 0 1 1 ACTIVE 0 0 0 1 0 0 0 1 0 0 0 1 0 0 0 1 0	0 0 0 1 0 0 0 0 0 0 0 0 0	Yds 0 0 0 0 0 0 0 0 0 (-4) 0 0 0 0 16	Avg 0.0 0.0 0.0 20.0 0.0 0.0 (-4.0) 0.0 0.0 0.0 0.0 0.0 0.0 0.0	20 0 0 0 0 0 (-4) 0 0 0 0 0	
Date 9/10 9/16 9/23 9/30 10/14 110/21 11/11 11/18 11/25 12/2 12/6 12/16 12/23 SEASO	Opponent SAN DIEGO at Miami PITTSBURGH at Denver at Atlanta JACKSONVILLE at Kansas CITY TAMPA BAY at Baltimore NEW ORLEANS at Cincinnati CLEVELAND DENVER KANSAS CITY at Carolina at San Diego N TOTALS	GP 1 1 1 1 1 1 1 1 1 1 1 1 1 1 1 1 1 1 1	6S 1 1 1 1 1 1 1 1 1 1 1 1 1 1 1 1 1 1 1	REE Att 3 4 2 0 4 1 5 4 0 4 5 0 2 2 41 Y-GAME S	CEIVING Yds 43 41 14 0 85 32 74 82 69 0 40 82 0 31 13 606	Avg 14.3 10.3 7.0 0.0 21.3 32.0 14.8 16.4 17.3 0.0 10.0 16.4 0.0 15.5 6.5	21 19 11 IN 0 59 32t 46 55t 22 0 11 56t 0 20 9t	0 0 1 ACTIVE 0 0 1 0 1 0 0 0 1 0 0	0 0 0 1 0 0 0 0 1 1 0 0 0	Yds 0 0 0 0 20 0 0 (-4) 0 0 0 0 16	Avg 0.0 0.0 0.0 0.0 0.0 0.0 0.0 0.	0 0 0 0 0 0 0 (-4) 0 0 0	

INACTIVE

58

34t

0

0

1

0

0

0

0

0

0

0

0.0

0.0

0.0

0.0

0 0

0 0

0 0

0 0

DARRIUS HEYWARD-BEY

Hey	Heyward-Bey's 2011 GAME-BY-GAME STATISTICS (Continued)													
				RE	CEIVING					RI	JSHING			
Date	Opponent	GP	GS	Att	Yds	Avg	Lg	TD	No	Yds	Avg	Lg	TD	
10/23	KANSAS CITY	1	1	5	89	17.8	21	0	0	0	0.0	0	0	
11/6	DENVER	1	0	0	0	0.0	0	0	0	0	0.0	0	0	
11/10	at San Diego	1	1	0	0	0.0	0	0	0	0	0.0	0	0	
11/20	at Minnesota	1	1	4	43	10.8	20	0	0	0	0.0	0	0	
11/27	CHICAGO	1	1	4	42	10.5	19	0	0	0	0.0	0	0	
12/4	at Miami	1	1	3	23	7.7	14	1	0	0	0.0	0	0	
12/11	at Green Bay	1	1	5	78	15.6	34	0	0	0	0.0	0	0	
12/18	DETROIT	1	1	8	155	19.4	43t	1	0	0	0.0	0	0	
12/24	at Kansas City	1	1	4	70	17.5	53	0	0	0	0.0	0	0	
1/1	SAN DIEGO	1	1	9	130	14.4	39	1	0	0	0.0	0	0	
SEASOI	N TOTALS	15	14	64	975	15.2	58	4	0	0	0.0	0	0	

Date	Opponent				R	USHING							
	oppo	GP	GS	Att	Yds	Avg	Lg	TD	No	Yds	Avg	Lg	TD
9/12	at Tennessee	1	1	1	11	11.0	11	0	0	0	0.0	0	0
9/19	ST. LOUIS	1	1	6	80	13.3	33	0	0	0	0.0	0	0
9/26	at Arizona	1	1	3	49	16.3	21	0	0	0	0.0	0	0
10/3	HOUSTON	1	1	1	2	2.0	2	0	0	0	0.0	0	0
10/10	SAN DIEGO	1	1	0	0	0.0	0	0	0	0	0.0	0	0
10/17	at San Francisco	1	1	3	19	6.3	8	0	0	0	0.0	0	0
10/24	at Denver	1	1	0	0	0.0	0	0	0	0	0.0	0	0
10/31	SEATTLE	1	1	5	105	21.0	69t	1	1	30	30.0	30	0
11/7	KANSAS CITY	1	1	0	0	0.0	0	0	0	0	0.0	0	0
11/21	at Pittsburgh						IN.	ACTIVE					
11/28	MIAMI	1	0	0	0	0.0	0	0	1	2	2.0	2	0
12/5	at San Diego	1	1	0	0	0.0	0	0	1	14	14.0	14	0
12/12	at Jacksonville	1	1	2	40	20.0	24	0	0	0	0.0	0	0
12/19	DENVER	1	1	1	20	20.0	20	0	0	0	0.0	0	0
12/26	INDIANAPOLIS	1	1	4	40	10.0	11	0	0	0	0.0	0	0
1/2	at Kansas City	1	1	0	0	0.0	0	0	1	2	2.0	2	0
SEASO	N TOTALS	15	14	26	366	14.1	69t	1	4	48	12.0	30	0

пеу	wara-Bey's	2003	u A IVIL-D	I-UANIL (JIAIISII	03							
				RE	CEIVING					F	USHING		
Date	Opponent	GP	GS	Att	Yds	Avg	Lg	TD	No	Yds	Avg	Lg	TD
9/14	SAN DIEGO	1	1	0	0	0.0	0	0	0	0	0.0	0	0
9/20	at Kansas City	1	1	1	18	18.0	18	0	0	0	0.0	0	0
9/27	DENVER	1	1	0	0	0.0	0	0	0	0	0.0	0	0
10/4	at Houston	1	1	1	18	18.0	18	0	1	20	20.0	20	0
10/11	at N.Y. Giants	1	1	0	0	0.0	0	0	0	0	0.0	0	0
10/18	PHILADELPHIA	1	1	0	0	0.0	0	0	1	(-1)	(-1.0)	(-1)	0
10/25	N.Y. JETS	1	1	2	28	14.0	24	0	0	0	0.0	0	0
11/1	at San Diego	1	1	1	10	10.0	10	0	0	0	0.0	0	0
11/15	KANSAS CITY	1	1	1	22	22.0	22	0	0	0	0.0	0	0
11/22	CINCINNATI	1	1	1	7	7.0	7	0	0	0	0.0	0	0
11/26	at Dallas	1	1	2	21	10.5	17	1	0	0	0.0	0	0
12/6-1	/3						I N	ACTIVE					
SEASO	N TOTALS	11	11	9	124	13.8	24	1	2	19	9.5	20	0

Heyward-Bey's CAREER TOTALS

REGI	II A	D C	F٨	CD.	N

				R	ECEIVING					F	RUSHING		
Year	Team	GP	GS	Rec	Yds	Avg	Lg	TD	No	Yds	Avg	Lg	TD
2009	Oakland	11	11	9	124	13.8	24	1	2	19	9.5	20	0
2010	Oakland	15	14	26	366	14.1	69t	1	4	48	12.0	30	0
2011	Oakland	15	14	64	975	15.2	58	4	0	0	0.0	0	0
2012	Oakland	15	14	41	606	14.8	59	5	2	16	8.0	20	0
2013	Indianapolis	16	11	29	309	10.7	27	1	3	26	8.7	30	0
NFL To	tals	72	64	169	2,380	14.1	69t	12	11	109	9.9	30	0

DARRIUS HEYWARD-BEY

Heyward-Bey's CAREER TOTALS (Continued)

Career Special Teams Tackles (2): 2 in '13.

Additional Statistics: Recorded one assisted special teams tackle in the AFC Wild Card Game vs. Kansas City on 1/4/14.

			RI	JSHING									
Year	Team	GP	GS	Rec	Yds	Avg	Lg	TD	No	Yds	Avg	Lg	TD
2013	Indianapolis	1	0	0	0	0.0	0	0	0	0	0.0	0	0
NFL To	tals	1	0	0	0	0.0	0	0	0	0	0.0	0	0

REGULAR-SEASON SINGLE-GAME HIGHS:

Receptions: 9, vs. San Diego, 1/1/12; Receiving Yards: 155, vs. Detroit, 12/18/11; Receiving Avg. (Min. 4 Rec.): 28.8, vs. New England, 10/2/11; Receiving Long: 69t, vs. Seattle, 10/31/10; Receiving Touchdowns: 1, 12 times, vs. Denver, 10/20/13; 25+ Yard Receptions: 3, vs. Detroit, 12/18/11; Rushing Attempts: 1, 11 times, last vs. Tennessee, 12/1/13; Rushing Yards: 30, twice, last vs. Denver 10/20/13; Rushing Long: 30, twice, last vs. Denver, 10/20/13.



CHRIS HUBBARD G

HEIGHT: 6-4 WEIGHT: 286 COLLEGE: UAB BORN: April 23, 1991 BIRTHPLACE: Columbus, Ga. HOW ACQUIRED: FA-'13 NFL EXPERIENCE: 1st year

(0-0/0-0): Signed a Reserve/Future contract with the Steelers on December 31, 2013... signed to the Steelers' practice squad on September 2, 2013...released by the Steelers on August 31, 2013... signed with the Steelers as an undrafted rookie free agent on April 27, 2013.

the season...part of an offensive line that helped UAB record 5,074 yards, which ranked as the secondhighest total in team history. 2009: Played in eight All-Freshman team by the league's head coaches.

[0-0]: Spent the entire season on the Steelers' practice squad.

Four-year letterman at UAB...appeared in COLLEGE 40 games and made 29 starts...started all 24 games in his final two seasons...majored in communications management. 2012: Played in and started all 12 games at right tackle. 2011: Started all 12 games at right tackle. 2010: Appeared in eight games and made four starts...started the first three games of games as a true freshman and started the seasonopener against Rice...named to the Conference-USA

Graduate of George Washington Carver PERSONAL High School (Columbus, Ga.)...rated the

No. 21 guard prospect by Scout.com...team went 27-3 during his junior and senior seasons and captured the 2007 Georgia High School Association Class AAA state title...registered 77 pancake blocks and was a Columbus Ledger-Enquirer all-city selection and Associated Press first-team all-state honoree...competed in the annual Offense/Defense All-American game...son of Angela Jones and Edward Hubbard...Full name: Christopher E. Hubbard.



WILL JOHNSON FB

HEIGHT: 6-2 WEIGHT: 238 COLLEGE: West Virginia BORN: Nov. 14, 1989 BIRTHPLACE: Dayton, Ohio HOW ACQUIRED: FA-'12 NFL EXPERIENCE: 3rd year

PRO

(31-12/0-0): Signed to the Steelers' offseason roster on March 21, 2012.

[15-5]: Saw action in 15 games, making five starts...dressed but did not play 9/8 vs. Tennessee...recorded eight receptions for 41 yards with one receiving touchdown...totaled the first seven special teams tackles of his career.

- 9/16 at Cincinnati: Registered his first career special teams tackle.
- 9/22 vs. Chicago: Made his first start of the season at FB.
- 10/13 at N.Y. Jets: Caught a season-high two passes, which tied his career high...added one tackle on special teams.
- 10/20 vs. Baltimore: Helped block for Steelers' rushers to gain a season-high 141 yards on the ground...
 added one tackle on special teams.
- 11/10 vs. Buffalo: Recorded one special teams tackle.
- 11/17 vs. Detroit: Registered a one-yard touchdown reception to give the Steelers a 30-27 lead late in the fourth quarter...marked his second career receiving touchdown.
- 11/24 at Cleveland: Recorded a season-long nineyard reception...added one special teams tackle.
- 12/8 vs. Miami: Tied his season long with a nineyard reception...recorded one special teams tackle.
- 12/22 at Green Bay: Converted a fourth-and-one with a six-yard reception...added one special teams tackle.
- 12/29 vs. Cleveland: Tied his season-long with a nine-yard reception.

2012 (16-7): Appeared in all 16 games, starting seven at FB in his first NFL season...finished with 15 receptions for 137 yards and a touchdown... also rushed twice for seven yards.

- 9/9 at Denver: Started at FB in his first career contest...hauled in his first career reception (12 yards).
- 9/16 vs. N.Y. Jets: Registered a career-long 26-yard

reception on the Steelers' first drive of the game, which resulted in a field goal.

- 10/21 at Cincinnati: Recorded his first career rush for five yards...helped block for Steelers' rushers to gain a season-high 167 yards on the ground.
- 10/28 vs. Washington: Registered his first career touchdown, catching a one-yard pass from QB Ben Roethlisberger in the third quarter.
- 11/4 at N.Y. Giants: Helped pave the way for RB Isaac Redman to record his first career 100-yard rushing game (147 yards) in the regular season.
- 12/2 at Baltimore: Tied a career high with two receptions.
- 12/16 at Dallas: Tied a career high with two receptions and recorded a career-high 34 receiving yards.
- 12/30 vs. Cleveland: Tied his career high with two receptions.

| | (0-0/0-0): Was not on an NFL roster.

Saw action in 45 games...had 25 receptions for 249 yards and four touchdowns...majored in multidisciplinary studies. 2010: Saw action in all 13 games...tied a career-high with nine receptions...set career-highs in receiving yards (107) and receiving touchdowns (2). 2009: Saw action in all 13 games...had six receptions for 78 yards and one touchdown...had a career-high 42 yards receiving against Syracuse on 11/10. 2008: Saw action in nine games...had nine receptions for 64 yards and one touchdown. 2007: Saw action in 10 games as a true freshman...had one reception.

PERSONAL Played running back and defensive back at Centerville High School (Dayton, Ohio)...earned all-district and All-Greater Western Ohio Conference linebacker honors, honorable-mention all-state honors, named team MVP and won the Sonny Unger Award in 2006...as a senior, he helped lead Centerville to an 8-2 overall record and the GWOC Conference Championship...Big 33 game participant...as a junior, he helped lead Centerville to a 10-2 record, a second-place finish in the Greater Western Ohio — East

WILL JOHNSON

League and advance to the first round of the state playoffs...a regional track qualifier in the 100-meter, and district and regional champ on the 4x400 meter

relay...also lettered in basketball...son of Mike and Wilma Gilmore...Full name: Will Johnson.

				RU	SHING					REC	CEIVING		
Date	Opponent	GP	GS	Att	Yds	Avg	Lg	TD	No	Yds	Avg	Lg	TD
9/8	TENNESSEE						DID	NOT PLAY					
9/16	at Cincinnati	1	0	0	0	0.0	0	0	0	0	0.0	0	0
9/22	CHICAGO	1	1	0	0	0.0	0	0	1	5	5.0	5	0
9/29	vs. Minnesota	1	1	0	0	0.0	0	0	0	0	0.0	0	0
10/13	at N.Y. Jets	1	0	0	0	0.0	0	0	2	2	1.0	2	0
10/20	BALTIMORE	1	1	0	0	0.0	0	0	0	0	0.0	0	0
10/27	at Oakland	1	0	0	0	0.0	0	0	0	0	0.0	0	0
11/3	at New England	1	0	0	0	0.0	0	0	0	0	0.0	0	0
11/10	BUFFALO	1	1	0	0	0.0	0	0	0	0	0.0	0	0
11/17	DETROIT	1	0	0	0	0.0	0	0	1	1	1.0	1t	1
11/24	at Cleveland	1	0	0	0	0.0	0	0	1	9	9.0	9	0
11/28	at Baltimore	1	1	0	0	0.0	0	0	0	0	0.0	0	0
12/8	MIAMI	1	0	0	0	0.0	0	0	1	9	9.0	9	0
12/15	CINCINNATI	1	0	0	0	0.0	0	0	0	0	0.0	0	0
12/22	at Green Bay	1	0	0	0	0.0	0	0	1	6	6.0	6	0
12/29	Cleveland	1	0	0	0	0.0	0	0	1	9	9.0	9	0
SEASON	N TOTALS	15	5	0	0	0.0	0	0	8	41	5.1	9	1

				RU	SHING					RE	CEIVING		
Date	Opponent	GP	GS	Att	Yds	Avg	Lg	TD	No	Yds	Avg	Lg	TD
9/9	at Denver	1	1	0	0	0.0	0	0	1	12	12.0	12	0
9/16	N.Y. JETS	1	0	0	0	0.0	0	0	1	26	26.0	26	0
9/23	at Oakland	1	0	0	0	0.0	0	0	1	4	4.0	4	0
10/7	PHILADELPHIA	1	0	0	0	0.0	0	0	0	0	0.0	0	0
10/11	at Tennessee	1	1	0	0	0.0	0	0	0	0	0.0	0	0
10/21	at Cincinnati	1	0	1	5	5.0	5	0	1	2	2.0	2	0
10/28	WASHINGTON	1	0	0	0	0.0	0	0	2	8	4.0	7	1
11/4	at N.Y. Giants	1	1	1	2	2.0	2	0	1	5	5.0	5	0
11/12	KANSAS CITY	1	1	0	0	0.0	0	0	1	7	7.0	7	0
11/18	BALTIMORE	1	1	0	0	0.0	0	0	0	0	0.0	0	0
11/25	at Cleveland	1	0	0	0	0.0	0	0	1	13	13.0	13	0
12/2	at Baltimore	1	0	0	0	0.0	0	0	2	9	4.5	6	0
12/9	SAN DIEGO	1	0	0	0	0.0	0	0	0	0	0.0	0	0
12/16	at Dallas	1	0	0	0	0.0	0	0	2	34	17.0	21	0
12/23	Cincinnati	1	1	0	0	0.0	0	0	0	0	0.0	0	0
12/30	Cleveland	1	1	0	0	0.0	0	0	2	17	8.5	9	0
SEASON	N TOTALS	16	7	2	7	3.5	5	0	15	137	9.1	26	1

Johi	Johnson's Career Totals													
					RE	CEIVING								
Year	Team	GP	GS	Att	Yds	Avg	Lg	TD	No	Yds	Avg	Lg	TD	
2012	Pittsburgh	16	7	2	7	3.5	5	0	15	137	9.1	26	1	
2013	Pittsburgh	15	5	0	0	0.0	0	0	8	41	5.1	9	1	
NEL To	tale	31	12	2	n	23	179	77	26	2				

Additional Statistic: Returned a kickoff eight yards vs. Washington on 10/28/12.

Career Special Teams Tackles (7): 7 in '13.

REGULAR-SEASON SINGLE-GAME HIGHS:

Attempts: 1, twice, last at N.Y. Giants, 11/4/12; Yards: 5, at Cincinnati, 10/21/12; Long: 5, at Cincinnati, 10/21/12; Touchdowns: n/a; Receptions: 2, five times, last at N.Y. Jets, 10/13/13; Receiving Yards: 34, at Dallas, 12/16/12; Receiving Long: 26, vs. N.Y. Jets, 9/16/12; Receiving Touchdowns: 1, twice, last vs. Detroit, 11/17/13.



JARVIS JONES LB

HEIGHT: 6-2 WEIGHT: 245 COLLEGE: Georgia BORN: Oct. 13, 1989 BIRTHPLACE: Richland, Ga. HOW ACQUIRED: D1-'13 (#17) NFL EXPERIENCE: 2nd year

PRO

(14-8/0-0): Drafted by the Steelers in the first round (17th overall) of the 2013 NFL Draft.

2013 (14-8): Played in 14 games with eight starts as a rookie...inactive 10/20 vs. Baltimore due to a concussion and 12/22 at Green Bay due to an illness...totaled 42 tackles, one sack and six pass breakups...added five special teams tackles.

- 9/8 vs. Tennessee: Made his NFL debut...recorded his first career defensive tackle and special teams tackle.
- 9/16 at Cincinnati: Made his first career start at OLB...added a career-high two special teams tackles.
- 9/22 vs. Chicago: Had one special teams stop.
- 10/13 at N.Y. Jets: With just over three minutes left in the fourth quarter, pressured QB Geno Smith, which forced a pass that was intercepted by LB Lawrence Timmons...finished second on the team with two QB pressures.
- 11/3 at New England: Recorded one special teams tackle.
- 11/10 vs. Buffalo: Recorded his first career sack, a seven-yarder of QB E.J. Manuel...finished tied for second on the team with two QB pressures.
- 11/17 vs. Detroit: Started at OLB in place of injured LB LaMarr Woodley...had a career-high three QB pressures...recorded the first two pass breakups of his career.
- 11/24 at Cleveland: Made his second straight start in place of the injured Woodley...recorded one pass breakup.
- 12/15 vs. Cincinnati: Prevented the Bengals from cutting the lead to eight points late in the fourth quarter by deflecting a pass on the two-point conversion attempt.
- 12/29 vs. Cleveland: Totaled a career-high nine tackles...tied his career high with two pass breakups.

Appeared in 34 games, including eight at the University of Southern California (2009)...started all 26 games he appeared in at Geor-

gia...recorded 168 tackles (96 solo) for his entire career, including 155 tackles (91 solo) as a Bulldog...at Georgia, posted 28.0 sacks, tying Jimmy Payne (1978-82) for third in school history...registered 45.5 tackles for loss...caused nine fumbles, which were ninth-best among active NCAA FBS players at the end of the 2012 season...also recovered two fumbles...recorded 88 quarterback pressures as a Bulldog, broke up five passes and had one interception...majored in human development and family science. 2012: Earned All-American first-team honors from The NFL Draft Report, Walter Camp, Associated Press, American Football Coaches Association, Football Writers Association, The Sporting News and Phil Steele...named a finalist for the Lombardi Trophy, Butkus Award, Bednarik Trophy and Nagurski Award along with the LOTT Impact Trophy... the Bulldogs' permanent captain was the recipient of the Vince Dooley Most Valuable Player of the Year Award and named one of team's Most Valuable Defensive Players...unanimous first-team All-SEC choice...started 12 games at outside linebacker, ranking third on the team with 85 tackles...led the SEC and placed second in the nation with an average of 1.21 quarterback sacks per game, as his 14.5 sacks for minus-103 yards broke the previous school season-record of 14 by David Pollack in 2002...showed his versatility in a 42-10 win over Georgia Tech, recording nine tackles and 1.5 stops behind the line of scrimmage...closed out his career with eight tackles (5 solo), two sacks for minus-15 yards, one QB pressure and one pass break-up in a 45-31 victory over Nebraska in the Capital One Bowl. 2011: In his first season at Georgia, was a finalist for the Butkus Award and winner of the CFPA Elite Linebacker Trophy...added first-team All-American honors from The NFL Draft Report, Associated Press, American Football Coaches Association, Football Writers Association, Walter Camp, ESPN.com, Phil Steele and Sports Illustrated...the unanimous All-SEC first-team choice was named the Atlanta Sports Awards Collegiate Player of the Year and elected one of the team's defensive captains...recipient of the team's Most Valuable Defensive Player Award, as he started all 14 games at strongside outside linebacker, ranking second in the league and tied for fifth in the nation with an average of 0.96

JARVIS JONES

sacks per game...led the SEC and placed 16th in the FBS with an average of 1.39 tackles-for-loss per game... ranked second on the team with 70 tackles, as his 13.5 sacks for minus 90 yards is the third-best season total by a Bulldog...had 19.5 stops for losses of 103 yards and had 49 of the team's 158 quarterback pressures... posted eight tackles, including a sack at Georgia Tech... recorded seven tackles with 2.5 sacks, a forced fumble and a pass break-up vs. Kentucky...added five tackles, including two sacks, vs. Auburn...named the FWAA/ Bronko Nagurski National Player of the Week, Walter Camp Award Defensive Player of the Week, CFPA National Defensive Player of the Week, SEC Co-Defensive Player of the Week and the Rivals.com SEC Player of the Week after he recorded five tackles, including four sacks, the second most in school history for a single game vs. Florida, as he also forced a fumble... produced five tackles, including 3.5 for a loss at Tennessee...registered five tackles, including two sacks vs. Mississippi State...in the Boise State clash, had a season-high 11 tackles, including 2.5 stops behind the line of scrimmage. 2010: Red-shirted at Georgia under NCAA transfer rules after being granted a release from the University of Southern California...attended school as a recipient of the Paul and June Martin Football Scholarship while also performing with the scout team. 2009: Saw significant action as a backup outside linebacker and key special teams coverage unit member at the University of Southern California...appeared in the first eight games recording 13 tackles (5 solo), including 1.5 stops for losses of two yards...had a season-high five tackles vs. San Jose State.

Attended George Washington Carver **PERSONAL** High School (Columbus, Ga.), playing football for head coach Dell McGee...received a four-star prospect grade from Scout.com, as that recruiting service regarded him as the third-best strong-side linebacker in the nation...was also a four-star pick by Rivals. com, as they regarded him as the nation's fourth-best weak-side defensive end, placing him seventh overall on the Rivals100 list and third on the Georgia Top 75 chart...after playing tight end in his first two seasons, moved to linebacker before his junior season in 2007... that year, he was named to the Rivals.com All-American first team, earned All-State Class AAA Defensive MVP and Columbus Ledger-Enquirer All-City Defensive MVP honors after posting 157 tackles, 26 tackles for a loss, four sacks and two interceptions to help Carver win the 2007 Georgia state AAA title...was the 2008 Super Prep, Prep Star, USA Today and ESPN All-American...also earned ESPN 150, Super Prep Elite 50, Prep Star Dream Team, The Sporting News Top 100, Super Prep All-Dixie, Prep Star All-Southeast, Atlanta Journal-Constitution Super 11, All-State Class AAA first team and Columbus Ledger-Enquirer All-City Defensive MVP as a senior... that year, recorded 77 tackles, with four tackles for a loss, four interceptions and two forced fumbles, despite being sidelined late in the season for four games with

a broken thumb...concluded his gridiron career by play-

ing in the U.S. Army All-American Game...lettered in

basketball, earning 2008 All-State honors from the

Atlanta Journal-Constitution and the Georgia Sports

Writers Association...son of Gloria Dowdell and Ronnie

Jones...Full name: Jarvis Jerrel Jones.

Date	Opponent	GP	GS	Т	AT	TOT	Sacks	Yds	Int/Yds	PD	FF	FR
9/8	TENNESSEE	1	0	1	0	1	0.0	0.0	0/0	0	0	0
9/16	at Cincinnati	1	1	4	0	4	0.0	0.0	0/0	0	0	0
9/22	CHICAGO	1	1	4	1	5	0.0	0.0	0/0	0	0	0
9/29	vs. Minnesota	1	1	1	0	1	0.0	0.0	0/0	0	0	0
10/13	at N.Y. Jets	1	1	2	1	3	0.0	0.0	0/0	0	0	0
10/20	BALTIMORE						INACTIVE					
10/27	at Oakland	1	0	1	0	1	0.0	0.0	0/0	0	0	0
11/3	at New England	1	0	1	0	1	0.0	0.0	0/0	0	0	0
11/10	BUFFALO	1	0	1	1	2	1.0	7.0	0/0	0	0	0
11/17	DETROIT	1	1	1	1	2	0.0	0.0	0/0	2	0	0
11/24	at Cleveland	1	1	2	0	2	0.0	0.0	0/0	1	0	0
11/28	at Baltimore	1	1	1	3	4	0.0	0.0	0/0	0	0	0
12/8	MIAMI	1	0	2	1	3	0.0	0.0	0/0	0	0	0
12/15	CINCINNATI	1	0	2	2	4	0.0	0.0	0/0	1	0	0
12/22	at Green Bay						INACTIVE					
12/29	Cleveland	1	1	9	0	9	0.0	0.0	0/0	2	0	0
SEASO	N TOTALS	14	8	32	10	42	1.0	7.0	0/0	6	0	0

Career Special Teams Tackles (5): 5 in '13.



LANDRY JONES QB

HEIGHT: 6-3 WEIGHT: 221 College: Oklahoma Born: April 4, 1989 BIRTHPLACE: Artesia, N.M. HOW ACQUIRED: D4b-'13 (#115) NFL EXPERIENCE: 2nd year

(0-0/0-0): Drafted by the Steelers with their second of two selections in the fourth round (115th overall) of the 2013 NFL Draft.

2013

(0-0): Inactive for all 16 games.

Started 50-of-52 games, setting the school position record with 48 consecutive starts...shattered school and Big 12 Conference careerrecords and placed himself high on the NCAA Football Bowl Subdivision record charts with 1,388 completions of 2,183 passes (63.58%) for 16,646 yards and 123 touchdowns...added three rushing touchdowns... amassed 16,271 yards of total offense and was responsible for 126 touchdowns...his passing yardage total ranks third in NCAA annals...his average of 320.1 yards per game passing is the eighth-best figure by an NCAA FBS performer...his 123 touchdowns placed fifth in major college annals and are first in school history...his 16,271 yards in total offense rank third in college football history...his 2,315 total plays and his 2,183 pass attempts are Big 12 records...his 1,388 pass completions bettered the previous school career record and rank second in Big 12 history...majored in multidisciplinary studies. 2012: The fifth-year senior earned All-Big 12 Conference second-team accolades from the AP and The NFL Draft Report, in addition to being named an honorable mention by the league's coaches...guided a unit that ranked fifth in the nation in passing, 12th in total offense and 15th in scoring...finished 11th in the major college ranks with an average of 319.77 yards per game of total offense, as he completed 367-of-555 passes (66.13%) for 4,267 yards and 30 touchdowns... amassed 4,157 yards while guiding the Sooners to a 10-3 record...threw for at least 300 yards in six contests, including a pair of consecutive 500-yard performances... his 367 pass completions rank second on the school single-season record chart and his 555 pass attempts placed third on the school annual record chart...his 4,267 yards passing rank fourth on the team's annual chart...his 30 touchdown tosses are good for seventh on the Sooners' single-season record list, while his 4,157 yards in total offense rank fourth...threw for a school record 554 yards, had a school record 554 yards

of total offense and tied the school record when he threw six touchdown passes vs. West Virginia...set a school record with 71 pass attempts vs. Oklahoma State. 2011: The Manning Award finalist ended his junior season as the owner of 13 program passing records, including becoming Oklahoma's all-time passer with a then 12,379 career yards, which had ranked fifth in Big 12 Conference history...the All-Big 12 first-team pick by The NFL Draft Report guided a team that finished fifth in the nation in passing and total offense, and finished 10th in scoring...was the nation's sixth-rated player with an average of 341.46 yards per game in total offense...ranked third on the team's annual list with 4,463 yards passing and eighth with 29 touchdown passes...scored two rushing touchdowns and generated 4,439 yards of total offense...threw for over 300 yards eight times, with five 400-yard efforts that included a then career-best 505 yards on 35-of-47 tosses, along with five touchdowns vs. Kansas State... marked the third time in 2011 that he had five touchdowns in a game. 2010: The Sammy Baugh Award winner earned honorable mention All-American from Sports Illustrated...the All-Big 12 Conference first-team pick by the Dallas Morning News and Kansas City Star added league second-team accolades from the AP... named the Fiesta Bowl Offensive Player of the Game after setting school bowl records in passing yardage (429) and passing touchdowns (3) in Oklahoma's win over Connecticut...set school season-records by completing 405-of-617 passes (65.64%)...his 38 touchdown tosses rank third on the team's record list...his pass efficiency rating of 146.31 ranked second in the conference and was the eighth-best rating ever by a Sooner... gained 4,590 yards of total offense...threw for over 300 yards ten times, with three of those contests generating at least 400 passing yards. 2009: Started 10-of-12 games he appeared in...The NFL Draft Report's Freshman All-American placed third in the voting by the league's coaches for Big 12 Conference Freshman of the Year accolades...led a team that ranked 11th in the nation in passing...his 3,198 yards passing, along with 26 passing touchdown passes both rank ninth in team history for a single season...generated 3,085 yards of total offense...threw for over 300 yards three times. 2008: Redshirted.

LANDRY JONES

PERSONAL Attended Artesia High School (Artesia, N.M.)...led his team to consecutive

Class 4A State Championships, throwing for a combined 7,013 yards and 89 touchdowns...the first title came during his junior season, as the All-State selection threw for 3,432 yards and 45 scores, while also rushing for 294 yards and nine scores in 2006...as a senior, earned EA Sports and Parade All-American honors, in addition to being a finalist for the Joe Montana Quarterback of the Year Award, given to the nation's best prep passer...

selected as New Mexico Gatorade Player of the Year in 2007, gaining 3,850 yards on 366 pass attempts and 44 touchdowns on his way to yet another state title... finished his high school career by starring in the Under Armour ESPN All-American game...son of Kellye and Kevin Jones...wife, Whitney, was a former guard for the Oklahoma Sooners women's basketball team and was drafted by the San Antonio Silver Stars with the 32nd overall pick in the 2013 WNBA Draft...Full name: Matthew Landry Jones.

Jone	Jones' 2013 GAME-BY-GAME STATISTICS													
Date	Opponent	GP	GS	Att	Cmp	Pct	Yds	Yds/Att	TD	Int	Lg	Sk	Lst	Rtg
2013 Season INACTIVE														
SEASO	N TOTALS	0	0	0	0	0.0	0	0/0	0	0	0	0	0	0.0

Jone	s' CAREER RI	JSHING T	OTALS			
Year	Team	Att	Yds	Avg	Lg	TD
2013	Pittsburgh		IN.	ACTIVE		
CAREE	R TOTALS	0	0	0.0	0	0



AL LAPUAHO DT

HEIGHT: 6-2 WEIGHT: 301 COLLEGE: Utah State BORN: Aug. 4, 1991 BIRTHPLACE: West Valley City, Utah HOW ACQUIRED: FA-'14 NFLEXPERIENCE: 1st year

(0-0/0-0): Signed a Reserve/Future contract with the Steelers on January 9, 2013...released from the Miami Dolphins' practice squad on November 26, 2013...re-signed to the Dolphins' practice squad on September 16, 2013...released from the Dolphins' practice squad on September 10, 2013...signed to the Dolphins' practice squad on September 2, 2013... released by the St. Louis Rams on August 26, 2013... originally signed with the Rams as an undrafted rookie free agent on May 9, 2013.

terback hurries...majored in interdisciplinary studies. 2012 (Utah State): Started all 13 games...recorded 35 tackles and three sacks...also forced one fumble and registered four quarterback pressures. 2011 (Utah State): Started all 13 games...recorded 31 tackles and one sack...forced one fumble and registered one quarterback pressure. 2010 (Snow College): Earned first-team all-conference honors...posted 53 tackles, eight TFL, and two sacks.

2013

(0-0): Spent time on the Dolphins' practice squad.

Played two seasons at Utah State (2011-12) after transferring from Snow College... started all 26 games at Utah State, registering 66 tackles, four sacks, two forced fumbles and five quarFERSONAL Graduate of Granger High School (West Valley City, Utah)...earned Class 4A second-team all-state honors from the Deseret News and the Salt Lake Tribune...also earned first-team All-Region 6 honors...four-year letterwinner in football... son of Rob and Mele Lapuaho...has eight brothers and two sisters...Full name: Avalisi Tipasa Lapuaho...last name is pronounced (La-pooh-ah-ho).



MIGUEL MAYSONET RB

HEIGHT: 5-10 WEIGHT: 210 COLLEGE: Stony Brook BORN: Dec. 13, 1989 BIRTHPLACE: Bayamon, Puerto Rico HOW ACQUIRED: FA-'14 NFL EXPERIENCE: 1st year

(0-0/0-0): Signed a Reserve/Future contract with the Steelers on January 7, 2014...signed to the Washington Redskins' practice squad on December 10, 2013...released from the New York Jets' practice squad on October 22, 2013...added to the Jets' practice squad on October 15, 2013...released from the San Diego Chargers' practice squad on October 9, 2013... added to the Chargers' practice squad on October 2, 2013...released from the Indianapolis Colts' practice squad on September 26, 2013...added to the Colts' practice squad on September 16, 2013...released by the Cleveland Browns on August 30, 2013...acquired by the Browns off waivers from the Philadelphia Eagles on May 21, 2013...released by the Eagles on May 20, 2013...originally signed with the Eagles as an undrafted rookie free agent on April 29, 2013.

2013

(0-0): Spent time on the Redskins', Jets', Chargers' and Colts' practice squads.

Played in 37 games and made 24 starts COLLEGE in three seasons at Stony Brook after transferring from Hofstra...finished his career with 4,725 rushing yards on 695 attempts, averaging 6.8 yards per carry and scoring 48 touchdowns...finished his career as the Stony Brook and Big South Conference all-time leading rusher...also registered 18 receptions for 191 yards (10.6 yards per catch) and four receiving touchdowns...returned 18 kickoffs for 415 yards (23.1 yards per return) and one touchdown...health science major. 2012 (Stony Brook): Started all 13 games ... finished as the runner-up for the Walter Payton Award (Outstanding FCS Player)...earned first-team All-American honors from the Associated Press, Phil Steele, College Sports Journal, Sportsnetwork/Fathead.com and Beyond Sports College Network...also named an All-American by the AFCA FCS and Walter Camp...named the ECAC FCS Offensive Player of the Year, the CFPA All-Purpose Player of the Year and the Big South Offensive Player of the Year...rushed for 1,964 yards on 267 carries (7.4 yards per rush) and 21 touchdowns...rushing totals were the 11th most yards in a season in FCS history...became the Big South Conference's all-time

leader in total touchdowns with a three touchdown performance against VMI...rushed for a career-high 233 yards to go with two touchdowns at Coastal Carolina... named for the Big South Offensive Player of the Week and a College Sporting News National All-Star after a 220-yard performance at Army in which he carried the ball a career-high 32 times...earned Big South OPOW honors and was named the College Football Performance Awards All-Purpose Performer of the Week after totaling 196 yards and three touchdowns vs. Central Connecticut. 2011 (Stony Brook): Played in all 13 games and made nine starts...named the Big South Offensive Player of the Year and was a first-team All-Big South selection...totaled 1,633 rushing yards and 15 touchdowns on 252 attempts (6.5 yards per carry)... tallied 100-plus yards rushing in eight games and 180plus yards in three contests...registered two games with four touchdowns, a Big South record...named the CFPA National Running Back of the Week after totaling 182 yards and tying a career high with four touchdowns at Charleston Southern...named the Big South OPOW for his 191-yard and three-touchdown performance against Coastal Carolina...earned Big South OPOW and CFPA Co-Running Back of the Week honors after rushing for 194 yards and a career-high four touchdowns against Lafayette, tying a school and Big South record. 2010 (Stony Brook): Played in 11 games and made two starts in his first season at Stony Brook after transferring from Hofstra...finished the season with 1,128 yards on 176 carries (6.4 yards per carry) and 12 touchdowns...earned first-team All-Big South honors... part of a Stony Brook rushing attack that featured two 1,000-yard backs and ranked eighth in the FCS...registered four 100-plus yard rushing games...tied a school and Big South record with four touchdowns (three rushing, one receiving) against Charleston Southern... finished the game with 158 rushing yards and 37 receiving yards to go along with the four scores, earning him Big South Co-Offensive Player of the Week honors...rushed for 193 yards and three touchdowns against Coastal Carolina, earning Big South OPOW honors. 2009 (Hofstra): Led Hofstra in rushing as a freshman...totaled 385 rushing yards and three touchdowns.

MIGUEL MAYSONET

PERSONAL

Graduate of Riverhead High School (Riverhead, N.Y.)...named the 2009 New

York State Gatorade Player of the Year...recipient of the 2008 Hansen Award as the top football player in Suffolk County...rushed for 2,328 yards and 33 touchdowns while leading Riverhead to a perfect 12-0 record...three-

time all-county and two-time all-Long Island selection... earned MVP honors for the Empire Challenge game [Long Island vs. City]...team captain...also lettered in basketball, lacrosse and track...son of Yolanda Santana...Full name: Miguel Maysonet.



BRICE MCCAIN CB

HEIGHT: 5-9 WEIGHT: 187 COLLEGE: Utah

BORN: Dec. 10, 1986

BIRTHPLACE: Terrell, Texas HOW ACQUIRED: FA-'14 NFL EXPERIENCE: 6th year

(72-10/2-1): Signed a one-year contract with the Steelers on April 1, 2014...released by the Houston Texans on March 11, 2014...re-signed with the Texans as an unrestricted free agent on March 20, 2013...declared a free agent on March 12, 2013...placed on the Reserve/Injured; Designated for Return List on December 4, 2012 with a foot injury...originally selected by the Texans in the sixth round (188th overall) of the 2009 NFL Draft.

2013 [16-4](Hou): Played in all 16 games for the second time in his career and made a career-high four starts...set a new career high with 30 total tackles [23 solo]...registered one interception to go along with seven passes defensed...recorded at least three tackles in five of the season's final six games, including nine total tackles in the final two games of the regular season...added four special teams tackles.

- ◆ 11/3 vs. Indianapolis: Registered one pass defensed for the second straight game.
- 11/24 vs. Jacksonville: Made his first start of the season...tallied three solo tackles and one pass defensed.
- 12/1 vs. New England: Finished with three solo tackles
- 12/5 at Jacksonville: Registered four total tackles (three solo)...marked the third straight game with at least three tackles.
- 12/22 vs. Denver: Started and registered four solo tackles and two passes defensed.
- ◆ 12/29 at Tennessee: Started and made five solo

tackles...registered two passes defensed for the second straight week

[12-2] [Hou]: Appeared in 12 contests, starting two...placed on the Reserve/Injured; Designated for Return List with a foot injury on December 4, missing the final four regular-season games and both postseason contests...finished the season with 23 total tackles (20 solo), one interception, eight passes defensed and 0.5 sacks...recorded at least two tackles in seven straight games from 10/8-11/22...also registered five special teams tackles.

- 9/9 vs. Miami: Finished with four tackles (three solo).
- 9/23 at Denver: Recorded two solo tackles and one pass defensed.
- 10/8 at N.Y. Jets: Registered two solo tackles, one interception and his first career 0.5 sack...returned the interception 86 yards to set up a Texans field goal.
- 10/21 vs. Baltimore: Registered two solo tackles and two passes defensed.
- 11/4 vs. Buffalo: Finished with three tackles and one pass defensed.

2011 (16-0/2-1)(Hou): Appeared in all 16 games and both postseason contests...finished the regular season with 25 total tackles, including a career-high 24 solo stops...registered a career-high two interceptions, one of which he returned for his first career touchdown...also recorded a career-best 13 passes defensed...registered two or more passes defensed in a game four times, including a career-high three passes defensed in the regular-season finale against Tennessee...added three special teams tackles.

STEELERS HISTORY

BRICE MCCAIN

- 9/18 at Miami: Recorded two passes defensed and one special teams tackle.
- 10/2 vs. Pittsburgh: Finished the game with three solo tackles.
- 10/23 at Tennessee: Intercepted a Matt Hasselbeck pass and returned it 38 yards for his first career defensive touchdown...also contributed three solo tackles and one pass defensed.
- 11/13 at Tampa Bay: Intercepted his second pass of the season and returned it 10 yards to set-up a field goal...also registered two passes defensed.
- 11/27 at Jacksonville: Finished with two solo tackles...broke-up a pass on fourth down to help seal the win.
- 12/22 at Indianapolis: Matched a career-high and was second on the team with seven total tackles (six solo)...registered two passes defensed.
- 1/1 vs. Tennessee: Recorded a career-best three passes defensed to go along with two solo tackles.
- AFC Wild Card Game 1/7 vs. Cincinnati: Started his postseason debut...registered two passes defensed.
- 2010 [12-3](Hou): Saw action in 12 games and made three starts...finished the season with 22 tackles [17 solo] and two passes defensed... inactive for four contests.
- 9/12 vs. Indianapolis: Started and registered a career-high seven tackles (five solo).
- 11/1 at Indianapolis: Started and made five tackles (four solo).
- 2009 (16-1)(Hou): Played in all 16 games and made one start...registered 11 tackles (10 solo) to go along with one interception and two passes defensed...contributed four special teams tackles.
- 9/13 vs. N.Y. Jets: Made his NFL debut...recorded two tackles and saw action on special teams.
- 11/29 vs. Indianapolis: Recorded his first career interception and first career pass defensed.

- 12/6 at Jacksonville: Finished with a season-high five solo tackles.
- 1/3 vs. New England: Made his first NFL start...registered a pass defensed and one special teams tackle.

Played in 49 games and made 39 starts COLLEGE in four seasons at Utah...earned all-Mountain West Conference honors as a defensive back (2007-08) and as a kick returner (2006)...finished his career with 103 total tackles...his 21 career passes defensed are tied for sixth in school history...returned 37 kickoffs (ninth in school history) in his career for 847 yards (11th in school history)...economics major. 2008: Started all 13 games at cornerback and earned first-team all-conference honors...finished the season with 35 tackles, five passes defensed and one interception. 2007: Started all 13 games and earned secondteam all-MWC honors...finished the season with 11 passes defensed, which ranked third in the conference and is tied for fifth-best in a single-season in school history...recorded 28 tackles, one interception and one forced fumble...registered four passes defensed against New Mexico, which tied the school's single-game record. 2006: Played in 13 games and made 12 starts...honorable mention all-conference honors as a kick returner... led the team with five passes defensed...finished the season with 28 tackles...averaged 22.4 yards per kick return, which ranked fourth in the conference. 2005: Appeared in 10 games as a true freshman and made one start...finished the season with 12 total tackles... earned academic all-MWC honors.

FERSONAL Graduate of Terrell High School (Terrell, Texas)...earned all-state and all-area honors...named all-district as a running back and a defensive back...named county and team MVP...also lettered in basketball and track, and was part of a 400-meter relay team that finished second in the state...son of Darrell Brockins and Tammie McCain... Full name: Brice Antwion McCain.

McC	<mark>ain's</mark> 2013 GAM	E-BY-0	AME STAT	ISTICS								
Date	Opponent	GP	GS	T	AT	TOT	Sacks	Yds	Int/Yds	PD	FF	FR
9/9	at San Diego	1	0	0	0	0	0.0	0.0	0/0	0	0	0
9/15	TENNESSEE	1	0	0	1	1	0.0	0.0	0/0	0	0	0
9/22	at Baltimore	1	0	0	0	0	0.0	0.0	0/0	0	0	0
9/29	SEATTLE	1	0	0	1	1	0.0	0.0	0/0	0	0	0
10/6	at San Francisco	1	0	0	0	0	0.0	0.0	0/0	0	0	0
10/13	ST. LOUIS	1	0	0	0	0	0.0	0.0	0/0	0	0	0
10/20	at Kansas City	1	0	2	1	3	0.0	0.0	0/0	1	0	0
11/3	INDIANAPOLIS	1	0	0	0	0	0.0	0.0	0/0	1	0	0

FOOTBALL STAFF

BRICE MCCAIN

McC	ain's 2013 GAN	ME-BY-0	GAME STA	TISTICS	(Continued)						
Date	Opponent	GP	GS	Т	AT	TOT	Sacks	Yds	Int/Yds	PD	FF	FR
11/10	at Arizona	1	0	1	0	1	0.0	0.0	0/0	0	0	0
11/17	OAKLAND	1	0	0	1	1	0.0	0.0	0/0	0	0	0
11/24	JACKSONVILLE	1	1	3	0	3	0.0	0.0	0/0	1	0	0
12/1	NEW ENGLAND	1	0	3	0	3	0.0	0.0	0/0	0	0	0
12/5	at Jacksonville	1	0	3	1	4	0.0	0.0	0/0	0	0	0
12/15	at Indianapolis	1	1	1	0	1	0.0	0.0	0/0	0	0	0
12/22	DENVER	1	1	4	0	4	0.0	0.0	0/0	2	0	0
12/29	at Tennessee	1	1	5	0	5	0.0	0.0	1/0	2	0	0
SEASON	I TOTALS	16	4	23	7	30	0.0	0.0	1/0	7	0	0

IVIC	ain's 2012 GAN			1131103								
Date	Opponent	GP	GS	T	ΑT	TOT	Sacks	Yds	Int/Yds	PD	FF	FR
9/9	MIAMI	1	0	3	1	4	0.0	0.0	0/0	0	0	0
9/16	at Jacksonville	1	0	0	0	0	0.0	0.0	0/0	0	0	0
9/23	at Denver	1	0	2	0	2	0.0	0.0	0/0	1	0	0
9/30	TENNESSEE	1	0	1	0	1	0.0	0.0	0/0	0	0	0
10/8	at N.Y. Jets	1	0	2	1	3	0.5	4.0	1/86	1	0	0
10/14	GREEN BAY	1	1	2	0	2	0.0	0.0	0/0	1	0	0
10/21	BALTIMORE	1	0	2	0	2	0.0	0.0	0/0	2	0	0
11/4	BUFFALO	1	0	2	0	2	0.0	0.0	0/0	1	0	0
11/11	at Chicago	1	0	2	1	3	0.0	0.0	0/0	0	0	0
11/18	JACKSONVILLE	1	0	2	0	2	0.0	0.0	0/0	1	0	0
11/22	at Detroit	1	0	2	0	2	0.0	0.0	0/0	0	0	0
12/2	at Tennessee	1	1	0	0	0	0.0	0.0	0/0	1	0	0
12/10-	12/30			RES	ERVE/I	NJURED	LIST; DESIG	SNATED FO	OR RETURN			
SEASO	N TOTALS	12	2	20	3	23	0.5	4.0	1/86	8	0	0

POSTSEASON 1/5-1/13

RESERVE/INJURED LIST; DESIGNATED FOR RETURN

9/11 INDIANAPOLIS 1 0 0 0 0 0.0 0.0 0.0 0/0 1 0 9/18 at Miami 1 0 0 0 0 0 0.0 0.0 0.0 0/0 2 0 9/25 at New Orleans 1 0 0 0 0 0 0.0 0.0 0.0 0/0 0 0 10/2 PITSBURGH 1 0 3 0 3 0.0 0.0 0/0 0 0 10/9 QAKLAND 1 0 1 0 1 0 0 0 0.0 0/0 0/0 1 0 10/16 at Baltimore 1 0 0 0 0 0 0.0 0.0 0/0 0 0 10/23 at Tennessee 1 0 3 0 3 0.0 0.0 0/0 0 0 10/23 at Tennessee 1 0 3 0 3 0.0 0.0 1/38t 1 0 10/30 JACKSONVILLE 1 0 3 0 3 0.0 0.0 0/0 0 0 11/6 CLEVELAND 1 0 0 0 0 0.0 0.0 0/0 0 0 11/13 at Tampa Bay 1 0 2 0 2 0.0 0.0 0/0 1/10 2 0 11/27 at Jacksonville 1 0 2 0 2 0.0 0.0 0/0 1/10 2 0 11/24 ATLANTA 1 0 1 0 1 0.0 0.0 0/0 0/0 0													
Date	Opponent	GP	GS	T	AT	TOT	Sacks	Yds	Int/Yds	PD	FF	FF	
9/11	INDIANAPOLIS	1	0	0	0	0	0.0	0.0	0/0	1	0	C	
9/18	at Miami	1	0	0	0	0	0.0	0.0	0/0	2	0	0	
9/25	at New Orleans	1	0	0	0	0	0.0	0.0	0/0	0	0	0	
10/2	PITTSBURGH	1	0	3	0	3	0.0	0.0	0/0	0	0	0	
10/9	OAKLAND	1	0	1	0	1	0.0	0.0	0/0	1	0	0	
10/16	at Baltimore	1	0	0	0	0	0.0	0.0	0/0	0	0	0	
10/23	at Tennessee	1	0	3	0	3	0.0	0.0	1/38t	1	0	0	
10/30	JACKSONVILLE	1	0	3	0	3	0.0	0.0	0/0	0	0	0	
11/6	CLEVELAND	1	0	0	0	0	0.0	0.0	0/0	0	0	0	
11/13	at Tampa Bay	1	0	2	0	2	0.0	0.0	1/10	2	0	0	
11/27	at Jacksonville	1	0	2	0	2	0.0	0.0	0/0	1	0	0	
12/4	ATLANTA	1	0	1	0	1	0.0	0.0	0/0	0	0	0	
12/11	at Cincinnati	1	0	1	0	1	0.0	0.0	0/0	0	0	0	
12/18	CAROLINA	1	0	0	0	0	0.0	0.0	0/0	0	0	0	
12/22	at Indianapolis	1	0	6	1	7	0.0	0.0	0/0	2	0	0	
1/1	TENNESSEE	1	0	2	0	2	0.0	0.0	0/0	3	0	0	
SEASO	N TOTALS	16	0	24	1	25	0.0	0.0	2/48	13	0	0	
POSTS	EASON												
1/7	CINCINNATI	1	1	0	0	0	0.0	0.0	0/0	2	0	0	
1/15	at Baltimore	1	0	0	0	0	0.0	0.0	0/0	0	0	0	
POSTSI	EASON TOTALS	2	1	0	0	0	0.0	0.0	0/0	2	0	0	
	'ain's 2010 GAN	AE DV C	AMEGTA	TIOTIOO									

McC	<mark>ain's</mark> 2010 GAI	ME-BY-0	SAME STA	TISTICS								
Date	Opponent	GP	GS	T	AT	TOT	Sacks	Yds	Int/Yds	PD	FF	FR
9/12	INDIANAPOLIS	1	1	5	2	7	0.0	0.0	0/0	0	0	0
9/19	at Washington	1	0	1	1	2	0.0	0.0	0/0	0	0	0
9/26	DALLAS	1	0	3	0	3	0.0	0.0	0/0	0	0	0
10/3	at Oakland	1	0	1	1	2	0.0	0.0	0/0	1	0	0

BRICE MCCAIN

McC	<mark>ain's</mark> 2010 GAI	ME-BY-6	AME STAT	TISTICS	(Continued)						
Date	Opponent	GP	GS	T	AT	TOT	Sacks	Yds	Int/Yds	PD	FF	FR
10/10	N.Y. GIANTS	1	0	2	0	2	0.0	0.0	0/0	0	0	0
10/17	KANSAS CITY	1	1	0	0	0	0.0	0.0	0/0	1	0	0
11/1	at Indianapolis	1	1	4	1	5	0.0	0.0	0/0	0	0	0
11/7	SAN DIEGO	1	0	0	0	0	0.0	0.0	0/0	0	0	0
11/14	at Jacksonville	1	0	1	0	1	0.0	0.0	0/0	0	0	0
11/21	at N.Y. Jets	1	0	0	0	0	0.0	0.0	0/0	0	0	0
11/28	TENNESSEE						INACTIVE					
12/2	at Philadelphia	1	0	0	0	0	0.0	0.0	0/0	0	0	0
12/13	BALTIMORE						INACTIVE					
12/19	at Tennessee						INACTIVE					
12/26	at Denver						INACTIVE					
1/2	JACKSONVILLE	1	0	0	0	0	0.0	0.0	0/0	0	0	0
SEASO	N TOTALS	12	3	0	0	0	0.0	0.0	0/0	2	0	0

McC	<mark>'ain's</mark> 2009 GAN	NE-BY-	GAME STAT	TISTICS								
Date	Opponent	GP	GS	T	AT	TOT	Sacks	Yds	Int/Yds	PD	FF	FR
9/13	N.Y. JETS	1	0	2	0	2	0.0	0.0	0/0	0	0	0
9/20	at Tennessee	1	0	0	0	0	0.0	0.0	0/0	0	0	0
9/27	JACKSONVILLE	1	0	0	0	0	0.0	0.0	0/0	0	0	0
10/4	OAKLAND	1	0	1	0	1	0.0	0.0	0/0	0	0	0
10/11	at Arizona	1	0	2	0	2	0.0	0.0	0/0	0	0	0
10/18	at Cincinnati	1	0	0	0	0	0.0	0.0	0/0	0	0	0
10/25	SAN FRANCISCO	1	0	0	0	0	0.0	0.0	0/0	0	0	0
11/1	at Buffalo	1	0	1	0	1	0.0	0.0	0/0	0	0	0
11/8	at Indianapolis	1	0	0	0	0	0.0	0.0	0/0	0	0	0
11/23	TENNESSEE	1	0	0	0	0	0.0	0.0	0/0	0	0	0
11/29	INDIANAPOLIS	1	0	0	0	0	0.0	0.0	0/0	1	0	0
12/6	at Jacksonville	1	0	5	0	5	0.0	0.0	0/0	0	0	0
12/13	SEATTLE	1	0	0	0	0	0.0	0.0	0/0	1	0	0
12/20	at St. Louis	1	0	0	0	0	0.0	0.0	0/0	0	0	0
12/27	at Miami	1	0	0	0	0	0.0	0.0	0/0	0	0	0
1/3	NEW ENGLAND	1	1	0	0	0	0.0	0.0	0/0	1	0	0
SEASON	N TOTALS	16	1	11	0	11	0.0	0.0	0/0	3	0	0

McC	<mark>ain's</mark> CARE	ER TOTALS										
REGUI	LAR SEASON											
Year	Team	GP	GS	T	AT	TOT	Sacks	Yds	Int/Yds	PD	FF	FR
2009	Houston	16	1	10	1	11	0.0	0.0	0/0	2	0	0
2010	Houston	12	3	17	5	22	0.0	0.0	0/0	2	0	0
2011	Houston	16	0	24	1	25	0.0	0.0	2/48	13	0	0
2012	Houston	12	2	20	3	23	0.5	4.0	1/86	8	0	0
2013	Houston	16	4	23	7	30	0.0	0.0	1/0	7	0	0
NEL To	tals	72	10	94	17	111	0.5	4.0	4/134	32	Ο	Ω

Career Special Teams Tackles (19): 4 in '09, 3 in '10, 3 in '11, 5 in '12, 4 in '13.

PUSTS	EASUN											
Year	Team	GP	GS	T	AT	TOT	Sacks	Yds	Int/Yds	PD	FF	FR
2011	Houston	2	1	0	0	0	0.0	0.0	0/0	2	0	0
NFL To	tals	2	1	0	0	0	0.0	0.0	0/0	2	0	0

REGULAR-SEASON SINGLE-GAME HIGHS:

Total Tackles: 7, twice, most recently at Indianapolis, 12/22/11; Solo Tackles: 6, at Indianapolis, 12/22/11; Sacks: 0.5, at N.Y. Jets, 10/8/12; Sack Yards: 4.0, at N.Y. Jets, 10/8/12; Interceptions: 1, five times, last at Tennessee, 12/29/13; Interception Yards: 86, at N.Y. Jets, 10/8/12; Passes Defensed: 3, vs. Tennessee, 1/1/12.



STEVE MCLENDON NT

HEIGHT: 6-4 WEIGHT: 320 COLLEGE: Troy BORN: Jan. 3, 1986 BIRTHPLACE: Ozark. Ala. HOW ACQUIRED: FA-'09 NFL EXPERIENCE: 5th year

[51-11/1-0]: Signed a three-year contract with the Steelers on April 18, 2013...signed an exclusive rights tender during the 2012 offseason... signed to the Steelers' active roster on October 30, 2010...re-signed to the practice squad on October 11, 2010...released on October 7, 2010...signed to the active roster on October 2, 2010 ... re-signed to the Steelers' practice squad on September 21, 2010...was released on September 20, 2010...signed to the active roster on September 18, 2010...signed to the practice squad on September 6, 2010...was released on September 4, 2010...signed to the Steelers' offseason roster on January 7, 2010 ... released by the Steelers on September 5, 2009, but was signed to the practice squad the very next day...released from the practice squad on November 25, 2009...signed to the practice squad on December 2, 2009...originally signed as an undrafted rookie free agent by the Steelers on April 27, 2009.

[14-10]: Played in 14 games with 10 starts... 2013 inactive 11/28 at Baltimore and 12/15 vs. Cincinnati due to an ankle injury.

- 9/8 vs. Tennessee: Tied his career high with five tackles.
- 9/29 vs. Minnesota (London): Recorded his first career pass breakup.
- ◆ 10/20 vs. Baltimore: Tackled RB Bernard Pierce for a loss of one yard on third-and-one, forcing the Ravens to settle for a field goal in the first quarter...tied for the lead in tackles (3) for the defensive line.
- ◆ 10/27 at Oakland: Tied his career high with five
- 11/17 vs. Detroit: Forced his second career fumble on Detroit's fake field goal attempt in the fourth quarter that was recovered by S Ryan Clark.
- ◆ 11/24 at Cleveland: Left the game with an ankle injury late in the first quarter and did not return.
- ◆ 12/8 vs. Miami: Had a season-high two QB pressures.

(16-0): Saw action at NT and on special teams in all 16 games...set a career high with two

- sacks...was part of a defense that finished second in the NFL in fewest rushing yards allowed per game (90.6).
- ◆ 10/7 vs. Philadelphia: Recorded his first sack of the season on QB Michael Vick and it marked the second of his career...forced his first career fumble on the sack.
- 11/4 at N.Y. Giants: Had one QB pressure.
- 11/12 vs. Kansas City: Played in his 30th career game.
- ◆ 11/25 at Cleveland: Stopped RB Trent Richardson for a three-yard loss midway through the second quarter for his only tackle of the contest.
- 12/23 vs. Cincinnati: Recorded a half-sack of OB Andy Dalton.
- ◆ 12/30 vs. Cleveland: Registered a half-sack on QB Thad Lewis, giving him a career-high two sacks on the season.

[14-1/1-0]: Saw action in 14 games on the 2011 defensive line and on special teams with one start at NT...saw increased action at NT in place of injured NT Casey Hampton in the lone postseason contest...had 11 tackles and one sack in the regular season, and had four tackles in the Wild Card Game at Denver.

- 9/18 vs. Seattle: Recorded his first career half-sack with LB LaMarr Woodley...added one QB pressure... was part of a defense that held the Seahawks to 164 total yards.
- 10/16 vs. Jacksonville: Saw action at NT...had two tackles...was part of a defense that held the Jaguars to 209 total yards.
- ◆ 10/23 at Arizona: Started his first career game at NT...had a career-high five tackles and one QB pressure...was part of a defense that held the Cardinals to 73 yards rushing.
- ◆ 12/8 vs. Cleveland: Saw action at NT...had two tackles...recorded a half-sack for minus-2.5 yards... was part of a defense that held the Browns to three points.
- AFC Wild Card Game 1/8 at Denver: Saw increased

STEVE MCLENDON

action at NT in place of the injured Hampton...had four tackles and one QB pressure.

(7-0): Saw action on the defensive line and on special teams for seven regular-season contests...finished with two tackles and one fumble recovery...missed three games with a neck injury... was inactive for the final two regular season games and all three postseason contests.

- 9/19 at Tennessee: Played in his first career game on the defensive line...was added to the active roster the day before the game to provide depth on the defensive line...had his first career tackle...recovered his first career fumble...was part of a defense that limited the Titans to only 46 rushing yards and forced six Tennessee turnovers.
- 10/3 vs. Baltimore: Signed to the active roster on 10/2 to provide depth on the defensive line...did not have any tackles.
- 10/17 vs. Cleveland: Signed to practice squad on 10/11 after being released on 10/7.
- 10/31 at New Orleans: Signed to the active roster from the practice squad on 10/30...saw action on the defensive line and on special teams.
- 11/21 vs. Oakland: Recorded one tackle and one

QB pressure...was part of a defense that held the Raiders to 61 yards rushing.

2009

(0-0): Spent time on the Steelers' practice squad.

Lettered all four years along the defensive line...majored in sport and fitness management. 2008: Played in all 13 games...recorded 40 tackles (28 solo), seven TFLs, three sacks and eight QB hurries. 2007: Saw action in 10 games as a backup defensive tackle...finished with 15 tackles (nine solo). 2006: Saw action in all 13 games, making seven starts...finished with 20 tackles, one forced fumble and six QB hurries. 2005: Saw action in 10 games... recorded 16 tackles, three TFLs and two QB hurries.

Attended Carroll High School (Ozark, Ala.)...first-team All-Region as a junior and senior...recorded 324 career tackles, 64 TFLs and 12 sacks...named MVP in three sports — football, basketball and track — as a senior...has three sisters, Tiffany, Yashiko and Haliegh...son of Stephen and Cynthia McLendon...has one son, Steve McLendon IV...Full name: Stephen Craine McLendon.

McL	McLendon's 2013 GAME-BY-GAME STATISTICS													
Date	Opponent	GP	GS	T	AT	TOT	Sacks	Yds	Int/Yds	PD	FF	FR		
9/8	TENNESSEE	1	1	3	2	5	0.0	0.0	0/0	0	0	0		
9/16	at Cincinnati	1	1	1	1	2	0.0	0.0	0/0	0	0	0		
9/22	CHICAGO	1	0	0	0	0	0.0	0.0	0/0	0	0	0		
9/29	vs. Minnesota	1	1	0	1	1	0.0	0.0	0/0	1	0	0		
10/13	at N.Y. Jets	1	0	0	0	0	0.0	0.0	0/0	0	0	0		
10/20	BALTIMORE	1	1	3	0	3	0.0	0.0	0/0	0	0	0		
10/27	at Oakland	1	1	4	1	5	0.0	0.0	0/0	0	0	0		
11/3	at New England	1	1	2	1	3	0.0	0.0	0/0	0	0	0		
11/10	BUFFALO	1	1	0	0	0	0.0	0.0	0/0	0	0	0		
11/17	DETROIT	1	0	1	0	1	0.0	0.0	0/0	0	1	0		
11/24	at Cleveland	1	1	0	0	0	0.0	0.0	0/0	0	0	0		
11/28	at Baltimore						INACTIVE							
12/8	MIAMI	1	1	0	0	0	0.0	0.0	0/0	0	0	0		
12/15	CINCINNATI						INACTIVE							
12/22	at Green Bay	1	0	0	1	1	0.0	0.0	0/0	0	0	0		
12/29	Cleveland	1	1	2	0	2	0.0	0.0	0/0	0	0	0		
SEASO	N TOTALS	14	10	16	7	23	0.0	0.0	0/0	1	1	0		

MICLERADOR'S 2012 GAME-BT-GAME STATISTICS												
Date	Opponent	GP	GS	T	AT	TOT	Sacks	Yds	Int/Yds	PD	FF	FR
9/9	at Denver	1	0	0	1	1	0.0	0.0	0/0	0	0	0
9/16	N.Y. JETS	1	0	2	0	2	0.0	0.0	0/0	0	0	0
9/23	at Oakland	1	0	0	0	0	0.0	0.0	0/0	0	0	0
10/7	PHILADELPHIA	1	0	0	0	0	1.0	2.0	0/0	0	1	0
10/11	at Tennessee	1	0	0	0	0	0.0	0.0	0/0	0	0	0
10/21	at Cincinnati	1	0	0	0	0	0.0	0.0	0/0	0	0	0
10/28	WASHINGTON	1	0	0	0	0	0.0	0.0	0/0	0	0	0
11/4	at N.Y. Giants	1	0	0	0	0	0.0	0.0	0/0	0	0	0

STEVE MCLENDON

McI	endon's 2012	GAMF-I	RY-GAMF	TZITATZ	ICS (Conti	nued)						
Date	Opponent	GP	GS	T	AT	TOT	Sacks	Yds	Int/Yds	PD	FF	F
11/12		1	0	0	0	0	0.0	0.0	0/0	0	0	
11/18		1	0	0	0	0	0.0	0.0	0/0	0	0	
11/25	at Cleveland	1	0	1	0	1	0.0	0.0	0/0	0	0	
12/2	at Baltimore	1	0	0	0	0	0.0	0.0	0/0	0	0	
12/9	SAN DIEGO	1	0	0	1	1	0.0	0.0	0/0	0	0	
12/16	at Dallas	1	0	0	0	0	0.0	0.0	0/0	0	0	
12/23	CINCINNATI	1	0	0	1	1	0.5	3.5	0/0	0	0	
12/30	CLEVELAND	1	0	1	1	2	0.5	2.0	0/0	0	0	
SEASO	N TOTALS	16	0	4	4	8	2.0	7.5	0/0	0	1	
McL	endon's 2011	GAME-I	BY-GAME	STATIST	ICS							
Date	Opponent	GP	GS	T	AT	TOT	Sacks	Yds	Int/Yds	PD	FF	F
9/11	at Baltimore					1	DID NOT PLA	Λ Υ				
9/18	SEATTLE	1	0	0	0	0	0.5	3.0	0/0	0	0	
9/25	at Indianapolis					- 1	DID NOT PLA	lΥ				
10/2	at Houston	1	0	0	0	0	0.0	0.0	0/0	0	0	
10/9	TENNESSEE	1	0	0	0	0	0.0	0.0	0/0	0	0	
10/16	JACKSONVILLE	1	0	1	0	1	0.0	0.0	0/0	0	0	
10/23	at Arizona	1	1	4	1	5	0.0	0.0	0/0	0	0	
10/30	NEW ENGLAND	1	0	0	0	0	0.0	0.0	0/0	0	0	
11/6	BALTIMORE	1	0	1	0	1	0.0	0.0	0/0	0	0	
11/13		1	0	0	0	0	0.0	0.0	0/0	0	0	
11/27	at Kansas City	1	0	1	0	1	0.0	0.0	0/0	0	0	
12/4	CINCINNATI	1	0	1	0	1	0.0	0.0	0/0	0	0	
12/4	CLEVELAND	1	0	1	1	2	0.5	2.5	0/0	0	0	
		1	0	0	0	0	0.5			0	0	
12/19								0.0	0/0			
12/24		1	0	0	0	0	0.0	0.0	0/0	0	0	
1/1	at Cleveland	1	0	0	0	0	0.0	0.0	0/0	0	0	
SEASU	N TOTALS	14	1	9	2	11	1.0	5.5	0/0	0	0	
POSTS	SEASON											
1/8	at Denver	1	0	4	0	4	0.0	0.0	0/0	0	0	
					0	4		0.0	0/0			
POSTSI	EASON TOTALS	1	0	4	U	-	0.0	0.0	0/0	0	0	
	endon's 2010					-	0.0	0.0	0/0	U	0	
						TOT	0.0 Sacks	Yds	Int/Yds	PD	0 FF	
McL Date	endon's 2010	GAME-I	BY-GAME	STATIST	ICS	тот		Yds				
MCL Date 9/12	endon's 2010 Opponent	GAME-I	BY-GAME	STATIST	ICS	тот	Sacks	Yds				
MGL Date 9/12 9/19	endon's 2010 Opponent ATLANTA	GAME-I Gp	BY-GAME GS	STATIST T	I CS AT	TOT PF 1	Sacks RACTICE SQU	Yds JAD 0.0	Int/Yds	PD	FF	F
McL Date 9/12 9/19 9/29	endon's 2010 Opponent ATLANTA at Tennessee	GAME-I Gp	BY-GAME GS	STATIST T	I CS AT	TOT PF 1	Sacks RACTICE SQU 0.0	Yds JAD 0.0	Int/Yds	PD	FF	F
McL Date 9/12 9/19 9/29 10/3	endon's 2010 Opponent ATLANTA at Tennessee at Tampa Bay	GAME-I GP	BY-GAME GS	STATIST T	IGS AT	TOT PF 1 PF 0	Sacks Ractice squ 0.0 Ractice squ	Yds JAD 0.0 JAD 0.0	Int/Yds 0/0	PD 0	FF	F
McL Date 9/12 9/19 9/29 10/3 10/17	endon's 2010 Opponent ATLANTA at Tennessee at Tampa Bay BALTIMORE CLEVELAND	GAME-I GP	BY-GAME GS	STATIST T	IGS AT	TOT PF 1 PF 0 PF	Sacks RACTICE SQU 0.0 RACTICE SQU 0.0	Yds JAD 0.0 JAD 0.0	Int/Yds 0/0	PD 0	FF	F
McL Date 9/12 9/19 9/29 10/3 10/17	endon's 2010 Opponent ATLANTA at Tennessee at Tampa Bay BALTIMORE CLEVELAND	GAME-I GP	BY-GAME GS	STATIST T	IGS AT	TOT PF 1 PF 0 PF	Sacks RACTICE SQU 0.0 RACTICE SQU 0.0 RACTICE SQU	Yds JAD 0.0 JAD 0.0	Int/Yds 0/0	PD 0	FF	F
McL Date 9/12 9/19 9/29 10/3 10/17 10/24 10/31	Opponent ATLANTA at Tennessee at Tampa Bay BALTIMORE CLEVELAND at Miami at New Orleans	GAME-I GP 1 1	BY-GAME GS 0 0	STATIST T 1 0	O 0	TOT PF 1 PF 0 PF	Sacks RACTICE SOL 0.0 RACTICE SOL 0.0 RACTICE SOL RACTICE SOL 0.0	Yds JAD 0.0 JAD 0.0 JAD JAD JAD 0.0	Int/Yds 0/0 0/0	PD 0 0 0	FF 0 0	i
McL Date 9/12 9/19 9/29 10/3 10/17 10/24 10/31 11/8	endon's 2010 Opponent ATLANTA ATLANTA at Tampa Bay BALTIMORE CLEVELAND at Miami at New Orleans at Cincinnati	GAME-I GP 1 1	GS 0 0 0 0 0	T 1 0 0 0 0	O 0 0	TOT PF 1 PF 0 PF 0 PF	Sacks RACTICE SOL 0.0 RACTICE SOL 0.0 RACTICE SOL 0.0 0.0 0.0 0.0	Yds JAD 0.0 JAD 0.0 JAD 0.0 JAD 0.0 0.0	0/0 0/0 0/0 0/0	PD 0 0 0 0 0 0 0 0 0 0 0 0 0 0 0 0 0 0 0	FF 0 0 0 0 0 0 0 0 0 0 0 0 0 0 0 0 0 0	i
McL Date 9/12 9/19 9/29 10/3 10/17 10/24 10/31 11/8 11/14	endon's 2010 Opponent ATLANTA at Tennessee at Tampa Bay BALTIMORE CLEVELAND at Miami at New Orleans at Cincinnati NEW ENGLAND	GAME-I GP 1 1	GS 0	T 1 0 0 0 0 0 0	O O O O	TOT PF 1 O PF O O O	Sacks RACTICE SOL O.O RACTICE SOL RACTICE SOL O.O O.O O.O O.O	Yds JAD	0/0 0/0 0/0 0/0 0/0 0/0 0/0	PD 0 0 0 0 0 0 0 0 0 0 0 0 0 0 0 0 0 0 0	FF 0 0 0 0 0 0 0 0 0 0 0 0 0 0 0 0 0 0	F
Date 9/12 9/19 9/29 10/3 10/17 10/24 10/31 11/8 11/14 11/21	Opponent ATLANTA at Tennessee at Tampa Bay BALTIMORE CLEVELAND at Miami at New Orleans at Cincinnati NEW ENGLAND OAKLAND	GAME-I GP 1 1 1 1	GS 0 0 0 0 0	T 1 0 0 0 0 0 1	O O O O O O	TOT PF 1 O PF O O O 1	Sacks RACTICE SOL O.O RACTICE SOL RACTICE SOL O.O O.O O.O O.O	Yds JAD	0/0 0/0 0/0 0/0 0/0 0/0 0/0 0/0	PD 0 0 0 0 0 0 0 0 0 0 0 0 0 0 0 0 0 0 0	FF 0 0 0 0 0 0 0 0 0 0 0 0 0 0 0 0 0 0	F
McL Date 9/12 9/19 9/29 10/3 10/17 10/24 10/31 11/8 11/14 11/21 11/28	endon's 2010 Opponent ATLANTA at Tennessee at Tampa Bay BALTIMORE CLEVELAND at Miami at New Orleans at Cincinnati NEW ENGLAND OAKLAND at Buffalo	GAME-I GP 1 1	GS 0	T 1 0 0 0 0 0 0	O O O O	TOT PF 1 O PF O O O	Sacks RACTICE SQU O.0 RACTICE SQU O.0 RACTICE SQU O.0 O.0 O.0 O.0 O.0	Yds JAD	0/0 0/0 0/0 0/0 0/0 0/0 0/0	PD 0 0 0 0 0 0 0 0 0 0 0 0 0 0 0 0 0 0 0	FF 0 0 0 0 0 0 0 0 0 0 0 0 0 0 0 0 0 0	ı
McL Date 9/12 9/19 9/29 10/3 10/17 10/24 10/31 11/8 11/14 11/21 11/28 12/5	Opponent ATLANTA AT LANTA AT Tennessee at Tampa Bay BALTIMORE CLEVELAND at Niami at New Orleans at Cincinnati NEW ENGLAND OAKLAND at Buffalo at Baltimore	GAME-I GP 1 1 1 1	GS 0 0 0 0 0	T 1 0 0 0 0 0 1	O O O O O O	TOT PF 1 O PF O O O 1	Sacks RACTICE SOU 0.0 RACTICE SOU RACTICE SOU 0.0 RACTICE SOU 0.0 0.0 0.0 0.0 0.0 INACTIVE	Yds JAD	0/0 0/0 0/0 0/0 0/0 0/0 0/0 0/0	PD 0 0 0 0 0 0 0 0 0 0 0 0 0 0 0 0 0 0 0	FF 0 0 0 0 0 0 0 0 0 0 0 0 0 0 0 0 0 0	
McL Date 9/12 9/19 9/29 10/3 10/17 10/24 10/31 11/8 11/14 11/21 11/28 12/5 12/12	endon's 2010 Opponent ATLANTA ATLANTA ATLANTA BAUTE BAUTIMORE CLEVELAND AT NEW Orleans AT Cincinnati NEW ENGLAND OAKLAND AT Buffalo AT Buffalo AT Buffalo AT Buffalo AT Buffalo AT Buffalo	GAME-I GP 1 1 1 1	GS 0 0 0 0 0	T 1 0 0 0 0 0 1	O O O O O O	TOT PF 1 O PF O O O 1	Sacks RACTICE SOU 0.0 RACTICE SOU 0.0 RACTICE SOU 0.0 0.0 0.0 0.0 0.0 INACTIVE	Yds JAD	0/0 0/0 0/0 0/0 0/0 0/0 0/0 0/0	PD 0 0 0 0 0 0 0 0 0 0 0 0 0 0 0 0 0 0 0	FF 0 0 0 0 0 0 0 0 0 0 0 0 0 0 0 0 0 0	F
McL Date 9/12 9/19 9/29 10/3 10/17 10/24 10/31 11/8 11/14 11/21 11/28 12/5 12/12 12/19	endon's 2010 Opponent ATLANTA at Tennessee at Tampa Bay BALTIMORE CLEVELAND at Miami at New Orleans at Cincinnati NEW ENGLAND OAKLAND at Buffalo at Baltimore CINCINNATI NY. JETS	GAME-I GP 1 1 1 1	GS 0 0 0 0 0	T 1 0 0 0 0 0 1	O O O O O O	TOT PF 1 O PF O O O 1	Sacks RACTICE SQU 0.0 RACTICE SQU 0.0 RACTICE SQU 0.0 0.0 0.0 0.0 INACTIVE	Yds JAD	0/0 0/0 0/0 0/0 0/0 0/0 0/0 0/0	PD 0 0 0 0 0 0 0 0 0 0 0 0 0 0 0 0 0 0 0	FF 0 0 0 0 0 0 0 0 0 0 0 0 0 0 0 0 0 0	F
Date 9/12 9/19 9/29 10/3 10/17 10/24 11/18 11/14 11/21 11/28 12/5 12/12 12/19 12/23	endon's 2010 Opponent ATLANTA at Tennessee at Tampa Bay BALTIMORE CLEVELAND at Miami at New Orleans at Cincinnati NEW ENGLAND OAKLAND at Buffalo at Baltimore CINCINNATI NY. JETS CAROLINA	GAME-I GP 1 1 1 1	GS 0 0 0 0 0	T 1 0 0 0 0 0 1	O O O O O O	TOT PF 1 O PF O O O 1	Sacks RACTICE SQU 0.0 RACTICE SQU 0.0 RACTICE SQU 0.0 0.0 0.0 0.0 INACTIVE INACTIVE	Yds JAD	0/0 0/0 0/0 0/0 0/0 0/0 0/0 0/0	PD 0 0 0 0 0 0 0 0 0 0 0 0 0 0 0 0 0 0 0	FF 0 0 0 0 0 0 0 0 0 0 0 0 0 0 0 0 0 0	F
MGL Date 9/12 9/19 9/29 10/3 10/17 10/24 11/18 11/14 11/21 11/28 12/5 12/12 12/19 12/23	Opponent ATLANTA AT TENNESSEE A	GAME-I GP 1 1 1 1 1 1	8Y-GAME GS 0 0 0 0 0 0	T 1 0 0 0 0 0 1 0 0 0	O 0 0 0 0 0 0 0 0 0 0 0 0 0 0 0 0 0 0 0	TOT PF 1 PF 0 O PF 0 0	Sacks RACTICE SOU O.O RACTICE SOU RACTICE SOU O.O O.O O.O INACTIVE INACTIVE INACTIVE INACTIVE	Yds JAD 0.0 JAD 0.0 JAD 0.0 JAD 0.0 0.0 0.0 0.0 0.0	0/0 0/0 0/0 0/0 0/0 0/0 0/0 0/0	PD 0 0 0 0 0 0 0 0 0 0 0 0 0 0 0 0 0 0 0	FF 0 0 0 0 0 0 0 0 0 0 0 0 0 0 0 0 0 0	F
Date 9/12 9/19 9/29 10/3 10/17 10/24 10/31 11/8 11/14 11/21 11/28 12/5 12/12 12/19 12/23 1/2 SEASO	endon's 2010 Opponent ATLANTA at Tennessee at Tampa Bay BALTIMORE CLEVELAND at Miami at New Orleans at Cincinnati NEW ENGLAND OAKLAND at Buffalo at Baltimore CINCINNATI N.Y. JETS CAROLINA at Cleveland N TOTALS	GAME-I GP 1 1 1 1	GS 0 0 0 0 0	T 1 0 0 0 0 0 1	O O O O O O	TOT PF 1 O PF O O O 1	Sacks RACTICE SQU 0.0 RACTICE SQU 0.0 RACTICE SQU 0.0 0.0 0.0 0.0 INACTIVE INACTIVE	Yds JAD	0/0 0/0 0/0 0/0 0/0 0/0 0/0 0/0	PD 0 0 0 0 0 0 0 0 0 0 0 0 0 0 0 0 0 0 0	FF 0 0 0 0 0 0 0 0 0 0 0 0 0 0 0 0 0 0	F
Date 9/12 9/19 9/29 10/3 10/17 10/24 10/31 11/8 11/21 11/28 12/5 12/12 12/19 12/23 1/2 SEASO POSTS	Opponent ATLANTA AT LANTA AT Tennessee at Tampa Bay BALTIMORE CLEVELAND at Niami at New Orleans at Cincinnati NEW ENGLAND OAKLAND at Buffalo at Baltimore CINCINNATI NY, JETS CAROLINA at Cleveland N TOTALS	GAME-I GP 1 1 1 1 1 1	8Y-GAME GS 0 0 0 0 0 0	T 1 0 0 0 0 0 1 0 0 0	O 0 0 0 0 0 0 0 0 0 0 0 0 0 0 0 0 0 0 0	TOT PF 1 PF 0 O PF 0 0	Sacks RACTICE SOU O.O RACTICE SOU RACTICE SOU O.O O.O O.O O.O INACTIVE INACTIVE INACTIVE INACTIVE INACTIVE	Yds JAD 0.0 JAD 0.0 JAD 0.0 JAD 0.0 0.0 0.0 0.0 0.0	0/0 0/0 0/0 0/0 0/0 0/0 0/0 0/0	PD 0 0 0 0 0 0 0 0 0 0 0 0 0 0 0 0 0 0 0	FF 0 0 0 0 0 0 0 0 0 0 0 0 0 0 0 0 0 0	F
Date 9/12 9/19 9/29 10/3 10/17 10/24 10/31 11/8 11/14 11/21 11/21 11/21 12/19 12/23 1/2 SEASO POSTS 1/15	endon's 2010 Opponent ATLANTA ATLANTA ATLANTA ATLANTA BAUTE BAUTIMORE CLEVELAND ATLAND ATLAND ATLAND ATLAND ATLAND OAKLAND ATBUTT OAKLAND ATB	GAME-I GP 1 1 1 1 1 1	8Y-GAME GS 0 0 0 0 0 0	T 1 0 0 0 0 0 1 0 0 0	O 0 0 0 0 0 0 0 0 0 0 0 0 0 0 0 0 0 0 0	TOT PF 1 PF 0 O PF 0 0	Sacks RACTICE SOU O.O RACTICE SOU O.O CACTICE SOU O.O O.O O.O O.O INACTIVE	Yds JAD 0.0 JAD 0.0 JAD 0.0 JAD 0.0 0.0 0.0 0.0 0.0	0/0 0/0 0/0 0/0 0/0 0/0 0/0 0/0	PD 0 0 0 0 0 0 0 0 0 0 0 0 0 0 0 0 0 0 0	FF 0 0 0 0 0 0 0 0 0 0 0 0 0 0 0 0 0 0	F
MGL Date 9/12 9/19 9/29 10/3 10/3 10/24 10/31 11/8 11/14 11/21 11/28 12/5 SEASO POSTS 1/15 1/23	endon's 2010 Opponent ATLANTA ATLANTA ATLANTA ATLANTA BAY BALTIMORE CLEVELAND ATLANTA	GAME-I GP 1 1 1 1 1 1	8Y-GAME GS 0 0 0 0 0 0	T 1 0 0 0 0 0 1 0 0 0	O 0 0 0 0 0 0 0 0 0 0 0 0 0 0 0 0 0 0 0	TOT PF 1 PF 0 O PF 0 0	Sacks RACTICE SOU 0.0 RACTICE SOU 0.0 RACTICE SOU 0.0 0.0 0.0 0.0 INACTIVE	Yds JAD 0.0 JAD 0.0 JAD 0.0 JAD 0.0 0.0 0.0 0.0 0.0	0/0 0/0 0/0 0/0 0/0 0/0 0/0 0/0	PD 0 0 0 0 0 0 0 0 0 0 0 0 0 0 0 0 0 0 0	FF 0 0 0 0 0 0 0 0 0 0 0 0 0 0 0 0 0 0	F
McL Date 9/12 9/19 9/29 110/3 10/17 10/24 10/31 11/8 11/14 11/21 11/21 11/21 12/19 12/23 12/19 12/23 15/25 12/19 12/23 15/25 12/2 12/19 12/23 15/25 12/2 12/19 12/23 15/25 12/25 15/25 12/	endon's 2010 Opponent ATLANTA ATLANTA ATLANTA ATLANTA BAUTE BAUTIMORE CLEVELAND ATLAND ATLAND ATLAND ATLAND ATLAND OAKLAND ATBUTT OAKLAND ATB	GAME-I GP 1 1 1 1 1 1	8Y-GAME GS 0 0 0 0 0 0	T 1 0 0 0 0 0 1 0 0 0	O 0 0 0 0 0 0 0 0 0 0 0 0 0 0 0 0 0 0 0	TOT PF 1 PF 0 O PF 0 0	Sacks RACTICE SOU O.O RACTICE SOU O.O CACTICE SOU O.O O.O O.O O.O INACTIVE	Yds JAD 0.0 JAD 0.0 JAD 0.0 JAD 0.0 0.0 0.0 0.0 0.0	0/0 0/0 0/0 0/0 0/0 0/0 0/0 0/0	PD 0 0 0 0 0 0 0 0 0 0 0 0 0 0 0 0 0 0 0	FF 0 0 0 0 0 0 0 0 0 0 0 0 0 0 0 0 0 0	F

STEVE MCLENDON

REGU	LAR SEASON											
Year	Team	GP	GS	T	AT	TOT	Sacks	Yds	Int/Yds	PD	FF	FR
2010	Pittsburgh	7	0	2	0	2	0.0	0.0	0/0	0	0	1
2011	Pittsburgh	14	1	9	2	11	1.0	5.5	0/0	0	0	0
2012	Pittsburgh	16	0	4	4	8	2.0	7.5	0/0	0	1	0
2013	Pittsburgh	14	10	16	7	23	0.0	0.0	0/0	1	1	0
NFL To	tals	51	11	31	13	44	3.0	13.0	0/0	1	2	1
POSTS	SEASON											
Year	Team	GP	GS	T	AT	TOT	Sacks	Yds	Int/Yds	PD	FF	FR
2010	Pittsburgh	0	0	0	0	0	0.0	0.0	0/0	0	0	0
2011	Pittsburgh	1	0	4	0	4	0.0	0.0	0/0	0	0	0

REGULAR-SEASON SINGLE-GAME HIGHS:

NFL Totals

McLendon's CAREER TOTALS

Total Tackles: 5, three times, last at Oakland, 10/27/13; Solo Tackles: 4, twice, last at Oakland, 10/27/13; Sacks: 1.0, vs. Philadelphia, 10/7/12; Sack Yards: 3.5, vs. Cincinnati, 12/23/12; Forced Fumbles: 1, twice, last vs. Detroit, 11/17/13; Fumble Recoveries: 1, at Tennessee, 9/19/10.



HEATH MILLER TE

0.0

0/0

HEIGHT: 6-5 WEIGHT: 256 COLLEGE: Virginia BORN: Oct. 22, 1982

0.0

BIRTHPLACE: Swords Creek, Va. HOW ACQUIRED: D1-'05 (#30) NFL EXPERIENCE: 10th year

CAREER HIGHLIGHTS

- Passed Elbie Nickel to become the Steelers' alltime leader in career receptions, receiving yards and receiving touchdowns for a tight end.
- Ranks third in receptions (466), fifth in receiving yards (5,273) and fifth in receiving touchdowns (40) in franchise history.
- Named to the Pro Bowl after the 2009 and 2012 seasons.
- Earned Steelers MVP honors for the 2012 season after leading Pittsburgh with 71 receptions and registering career-highs in receiving yards (816) and receiving touchdowns (8).
- Named to USA Today's All-Joe Team following the 2008 season for his unsung efforts.
- Recipient of the 2005 Joe Greene Great Performance Award, given annually to the top Steelers' rookie.

[136-135/12-12]: Signed to a new three-year contract on March 5, 2014...placed on the Reserve/Injured List on December 26, 2012 with a right knee injury...signed a six-year contract on July 30, 2009, keeping him with the team through the 2014 season...originally selected in the first round (30th overall) in the 2005 NFL Draft.

(14-14): Inactive for the first two games recov-2013 ering from a right knee injury that he sustained in Week 16 of the 2012 season...started the final 14 games at TE...became the sixth player in team history, and only the second tight end, to reach 5,000 career receiving yards...moved into fifth place on the team's all-time receiving yards list...moved into ninth place on the team's all-time total touchdowns list...scored his 40th career touchdown to become just the fifth player in team history and first tight end to reach the mark...recorded at least one reception for the 88th consecutive game in which he has played in, including the postseason... registered at least 50 receptions (58) during the regular season for the fourth time in his career.

HEATH MILLER

- 9/29 vs. Minnesota (London): With 4,785 receiving yards for his career, passed Buddy Dial (4,723) for the sixth-most receiving yards in team history.
- 10/13 at N.Y. Jets: Recorded a season-high 84 receiving yards...made an acrobatic 31-yard (season long) reception at the Jets' 34-yard line on the first play of the second quarter.
- 10/20 vs. Baltimore: Scored his 40th career touchdown on a three-yard shovel pass from QB Ben Roethlisberger in the first quarter...tied Kordell Stewart for the ninth-most total touchdowns in team history...became just the fifth player in team history to record 40 receiving touchdowns and the first tight end to do so.
- 11/17 vs. Detroit: Tied a career high and had a season-high eight receptions...with 5,021 receiving yards, became just the sixth player in team history, and second tight end to surpass 5,000 receiving yards.
- 11/28 at Baltimore: Finished with team highs in receptions (8) and receiving yards (86).
- (15-15): Started 15 games at TE...named Steel-2012 ers MVP...named to the Pro Bowl for the second time in his career...led the team in receptions [71] and ranked second in the AFC among tight ends... set career highs with 816 receiving yards and eight receiving touchdowns...led all AFC tight ends in receiving yards and his eight touchdowns were the second-most in the AFC for tight ends...registered at least six receptions in five games for the second time in his career...registered at least four receptions in a career-best 12 games...recorded 5+ receptions in four straight weeks (Weeks 12-15) for the second time in his career...recorded six receptions in backto-back weeks (Weeks 6-7) for the first time in his career...recorded a receiving touchdown in each of the first three games of the season for the first time in his career...was placed on the team's Reserve/ Injured List on December 26, 2012 with a right knee injury and missed the season finale (vs. Cleveland).
- 9/9 at Denver: Recorded a four-yard touchdown reception late in the second quarter that gave the Steelers a 10-7 lead...has recorded a touchdown four times in season-opening games (2005-07, 2012)... converted a third-and-18 with a 23-yard reception late in the third quarter on a drive that ended in a Steelers touchdown.
- 9/16 vs. N.Y. Jets: Started at TE for the eighth consecutive home opener...recorded a one-yard

- touchdown reception late in the second quarter to give the Steelers a 13-10 lead...moved into eighth place (3,933) on the Steelers' all-time receiving yards list, passing Ray Mathews (3,919).
- ◆ 9/23 at Oakland: Tied career highs in receptions (8) and receiving touchdowns (2)...recorded a receiving touchdown for the third consecutive game, tying for the second-longest streak of his career (Games 4-6 in 2009 and Games 4-7 in 2005)...marked the first time he recorded a receiving touchdown in each of the first three games of a season...with 35 career receiving touchdowns, passed Ray Mathews (34) for the seventh-most receiving touchdowns in team history...became the first Steeler since WR Plaxico Burress (10/31/04) to record two receiving touchdowns in the first quarter.
- 10/11 at Tennessee: Recorded a team-high six receptions for 67 yards, passing WR Louis Lipps (358) for the third-most receptions in franchise history (362).
- 10/21 at Cincinnati: Hauled in a nine-yard touchdown grab and the two-point conversion that followed to tie the game 14-14 in the second quarter... with five touchdowns on the season, he recorded the most touchdowns in the first six games of any season in his career.
- 10/28 vs. Washington: Registered a seven-yard touchdown reception in the second quarter...tied Elbie Nickel (37) for the most receiving touchdowns by a tight end in team history...moved into seventh place (4,200) on the team's all-time receiving yards list, passing Plaxico Burress (4,164; 2000-2004).
- 11/25 at Cleveland: Recorded a team-high six receptions...marked the third time this season that he recorded six receptions in a game (10/11 at Tennessee and 10/21 at Cincinnati).
- ◆ 12/2 at Baltimore: Tied for the team high with five receptions, and had a game-high and season-high 97 receiving yards...recorded his 38th career touchdown reception, a seven-yarder from 0B Charlie Batch to tie the game 20-20...passed Elbie Nickel (37) for the most receiving touchdowns by a Steelers' tight end in team history... registered a season-long 43-yard reception to the Baltimore 19-yard line on a drive that ended with RB Jonathan Dwyer's 16-yard touchdown run... the 43-yard reception was the second-longest of his career (87-yard touchdown from Batch vs. Miami on 9/7/06).

HEATH MILLER

- 12/16 at Dallas: Recorded seven receptions for 92 yards and one touchdown...with eight touchdowns on the season, he passed his single-season career high of seven that he set in 2007...tied WR Louis Lipps (39) for the fifth-most receiving touchdowns in team history...joined Hines Ward (1,000) and John Stallworth (537) as the only Steelers' players to record at least 400 career receptions (405)... registered his second 90+yard receiving game of the season for the second time in his career (2009)... has recorded 5+ receptions in four straight games for the second time in his career (Weeks 4-7 in 2009)...has registered at least six receptions in five games this season, marking the second time in his career that he recorded at least six receptions in five regular-season games.
- ◆ 12/23 vs. Cincinnati: Finished second on the team with 45 receiving yards on three receptions...with 816 receiving yards on the season, Miller surpassed his previous single-season career-high of 789 that he set in 2009...marked only the second time in his career that he recorded 650 or more receiving yards in a single season...left the game late in the fourth quarter with a right knee injury and did not return.

2011 [16-16/1-1]: Started all 16 contests, including the lone postseason contest at TE...had 51 receptions for 631 yards and two touchdowns... became the team's all-time leader in receptions as a TE, when he passed Elbie Nickel (329)...with 337 career receptions he passed Lynn Swann (336) to move into fourth place for the most receptions in team history...moved into ninth place on the Steelers all-time receiving yards list (3,864).

- 9/25 at Indianapolis: Recorded five receptions for 71 yards.
- 10/9 vs. Tennessee: Registered three receptions for 46 yards...hauled in an eight-yard touchdown, marking his 30th career receiving touchdown...became only the eighth Steelers' player to record at least 30 touchdown receptions in their career...surpassed 300 career receptions, becoming the seventh player, and only second tight end (Elbie Nickel, 329) in franchise history to reach 300 career receptions.
- 10/16 vs. Jacksonville: Tallied a team-high four receptions for 27 yards...helped block for Steelers' rushers to gain 185 yards on the ground.
- 10/23 at Arizona: Recorded four receptions for 59 yards with one touchdown...added his first career rush for six yards.

- 10/30 vs. New England: Played in his 100th career game, starting at TE...led the team with 85 yards on seven receptions...tied a first-half career-high with six receptions and set a first-half career-high with 76 yards...tied TE Eric Green for the most receptions by a Steelers' TE in the first half, dating back to 1991.
- 11/6 vs. Baltimore: Made his 100th career start at TE...recorded five receptions for 73 yards.
- 12/24 vs. St. Louis: Had one reception for 18 yards... with 3,841 career receiving yards, passed Santonio Holmes (3,825) for ninth place on the Steelers alltime receiving yards list.
- AFC Wild Card Game 1/8 at Denver: Started at TE... had five receptions for 60 yards...his 497 career postseason receiving yards is the most by a tight end in team history...became the sixth player in team history to reach 450 career postseason receiving yards.
- 2010 [14-14/3-3]: Named offensive co-captain... started 14 regular-season games at tight end, missing two games because of a concussion...finished third on the team in both receptions (42) and yards (512) and tied for third on the team with two touchdown receptions...helped pave the way for RB Rashard Mendenhall to rush for a career-high 1,273 yards and a career-high 13 rushing touchdowns... started all three postseason contests at tight end... had nine receptions for 89 yards and one touchdown in the postseason.
- 9/12 vs. Atlanta: Had four catches for 40 yards with a long of 17 yards...helped block for a Steelers' rushing attack that had 143 yards on the ground.
- 9/19 at Tennessee: Had two receptions for three yards...caught his 250th career pass.
- 10/3 vs. Baltimore: Had two receptions for 32 yards...surpassed 3,000 career receiving yards.
- 10/17 vs. Cleveland: Had two receptions for 50 yards and one touchdown, his first of the season (a 14-yarder from QB Ben Roethlisberger in the fourth quarter).
- 11/14 vs. New England: Had five catches for 60 yards...became just the second tight end in team history to reach 3,000 yards for his career, trailing only Elbie Nickel, who finished his career with 5,133 receiving yards.
- 11/28 at Buffalo: Had four catches for 46 yards, including a 26 yarder.

HEATH MILLER

- 12/5 at Baltimore: Left the game in the third quarter with a concussion and did not return.
- 12/23 vs. Carolina: Started his 90th career game at TE after missing two games with a concussion... finished with five catches for a season-high 73 yards...had a 20-yard reception on the first drive of the game.
- 1/2 at Cleveland: Had four catches for 55 yards and one touchdown.
- AFC Divisional Game 1/15 vs. Baltimore: Hauled in a nine-yard touchdown pass from Roethlisberger in the third quarter, his fourth career postseason touchdown...finished with five receptions for 39 yards.
 - (16-16): Started all 16 games at TE...set a team record for tight ends with 76 receptions...tied the team lead with six touchdown receptions...was selected to his first Pro Bowl.
- 9/10 vs. Tennessee: Caught eight passes for 64 yards (8.0 avg.) with a long of 14.
- 9/20 at Chicago: Caught three passes for 27 yards (9.0 avg.)...eclipsed 2,000 career receiving yards, becoming just the fifth tight end in team history to accomplish that feat.
- 10/4 vs. San Diego: Caught eight passes for 70 yards (8.8 avg.) along with two touchdowns...marked the third multi-touchdown game of his career.
- 10/11 at Detroit: Caught five passes for 54 yards (10.8 avg.) along with one touchdown.
- 10/18 vs. Cleveland: Caught five passes for 80 yards (16.0 avg.) along with one touchdown...marked the second time in his career (2005, four games) that he registered at least one touchdown in three consecutive games.
- 11/22 at Kansas City: Caught seven passes for 95 yards (13.6 avg.) along with one touchdown.
- 12/10 at Cleveland: Caught five passes for 59 yards (11.8 avg.) with a long of 22.
- 12/20 vs. Green Bay: Caught seven passes for 118
 yards with a long of 27...marked his second career
 100-yard receiving game...broke the team's singleseason record by a tight end which was held by
 Eric Green (63).
- 1/3 at Miami: Made his 22nd consecutive start at TE...caught five passes for 56 yards (11.2 avg.) with one touchdown.

2008 (14-14/3-3): Made 14 regular-season starts at TE...missed two games in Weeks 10 and

- 11 due to an ankle injury, the first two games that he missed in his pro career...named to the *USA Today* All-Joe team...caught 48 passes for 514 yards [10.7 avg.] with three touchdowns...started all three post-season games...caught 11 passes in the postseason for 156 yards [14.2 avg.] with one touchdown.
- 9/14 at Cleveland: Played in his 50th career game and had two receptions for 33 yards (16.5 avg.) with a long of 19 yards...had one assisted tackle on special teams.
- 9/21 at Philadelphia: Made his 50th career start at TE...finished with four receptions for 63 yards (15.8 avg.) with a long of 21 yards...surpassed 1,500 career receiving yards (1,548).
- 10/19 at Cincinnati: Caught two passes for 13 yards (6.5 avg.)...his blocking helped pave the way for Mewelde Moore to rush 20 times for 120 yards (6.0 avg.) with two touchdowns.
- 10/26 vs. N.Y. Giants: Caught three passes for 52 yards (17.3 avg.) with a season-long reception of 22 yards.
- 11/3 at Washington: Did not record a catch prior to leaving the game in the first half with an ankle injury.
- 11/9 vs. Indianapolis: Was inactive with an ankle injury, the first time that he missed a game in his NFL career, snapping a streak of 56 consecutive games played.
- 11/20 vs. Cincinnati: Returned to the lineup after missing two games with an ankle injury...caught four passes for 44 yards (11.0 avg.) with a long of 19 yards and one touchdown.
- 11/30 at New England: Finished with four receptions for a team-high 60 yards (15.0 avg.) with a long of 21 yards.
- 12/7 vs. Dallas: Caught three passes for 20 yards (6.7 avg.) with one touchdown...his touchdown reception was the 21st of his career, moving him past Bennie Cunningham and into third place on the team's all-time list for touchdown catches by a tight end.
- 12/21 at Tennessee: Made his 60th career start at TE...caught a career-high eight passes for 69 yards (8.6 avg.) with a long of 17 yards.
- AFC Divisional Game 1/11 vs. San Diego: Caught three passes for 37 yards (12.3 avg.) with an eightyard touchdown reception in the third quarter.
- Super Bowl XLIII 2/1 vs. Arizona: Made his eighth con-

HEATH MILLER

secutive postseason start at TE...caught five passes for 57 yards (11.4 avg.) with a long of 21 yards.

2007 [16-16/1-1]: Started all 16 games for the second consecutive year...established thencareer highs across the board with 47 receptions for 566 yards [12.0 avg.] and seven touchdowns... set personal single-game postseason highs with eight receptions for 85 yards [10.6 avg.] in the loss to Jacksonville...also scored his second career postseason touchdown in that game.

- 9/9 at Cleveland: Led the team in receptions with four and had a 22-yard touchdown grab from Ben Roethlisberger...was his third straight season opener with a touchdown catch.
- 9/23 vs. San Francisco: Made his 31st consecutive start at TE and led the team in catches (four) and receiving yards (82), which gave him an average of 20.5 yards per catch...went over the 1,000-yard mark in career receiving yards.
- 10/7 vs. Seattle: Recorded four catches for 44 yards (11.0 avg.) with a 13-yard long for a touchdown...his catches and yards gave him 90 career catches and put him over 1,100 career receiving yards (1,101).
- 10/21 at Denver: Registered five catches for 50 yards [10.0 avg.] including a 27-yard long...was on the receiving end of two of Roethlisberger's four touchdown passes...his two receiving touchdowns marked the second time he has had multiple touchdowns in a game in his career.
- 11/11 vs. Cleveland: Had five receptions for 71 yards [14.2 avg.] with one touchdown...his two-yard reception with 3:13 left in the game proved to be the game-winner...his five receptions put him over 100 career catches [104].
- 12/16 vs. Jacksonville: Finished with two catches for 24 yards (12.0 avg.) with one touchdown...hauled in an 18-yard touchdown pass from Roethlisberger in the second quarter to give him seven touchdowns on the year, passing his career high of six touchdowns.
- AFC Wild Card Game 1/5 vs. Jacksonville: Registered his fifth consecutive postseason start at TE and finished with eight catches for 85 yards and one touchdown.

2006 (16-16): Started all 16 games...finished with 34 catches for 393 yards (11.6 avg.) with five touchdowns.

 9/7 vs. Miami: Caught three passes for a career-high 101 yards (33.7 avg.) and one touchdown...eclipsed 100 yards receiving for the first time in his career... caught an 87-yard touchdown pass from Charlie Batch late in the fourth quarter to give the Steelers a 21-17 lead...87-yard touchdown was the longest touchdown reception at Heinz Field at the time... touchdown was the Steelers longest touchdown play since Kordell Stewart hit Bobby Shaw for a 90-yard touchdown (Dec. 16, 2001) and was the longest touchdown reception for a tight end in 32 years (Joe Namath connected with Rich Caster for 89 yards against Miami in 1974)...also became the first Steelers' TE to gain 100-yards receiving since Eric Green (119 - 12/26/93 at Seattle).

- 10/15 vs. Kansas City: Caught one pass for 16 yards...helped the running game gain 219 yards on 42 rushes (5.2 avg.) and three touchdowns.
- 10/22 at Atlanta: Caught two passes for four yards and a touchdown...scored on a one-yard toss in the second quarter to give Pittsburgh a 17-7 lead.
- 11/12 vs. New Orleans: Had three receptions for 30 yards (10.0 avg.) with a long of 22 and a touchdown...caught a two-yard touchdown pass from Roethlisberger to give the Steelers a 14-0 lead... helped block for Willie Parker to gain 213 yards (the second highest total in Steelers history).
- 12/7 vs. Cleveland: Started at TE and helped the offense gain 303 rushing yards on 52 carries (5.8 avg.) and two touchdowns...helped Parker rush for a single-game team-record 223 yards...snapped his streak of consecutive games with a reception at 15.
- ◆ 12/17 at Carolina: Helped spring Parker for a 41-yard touchdown run in the third quarter.
- 12/24 vs. Baltimore: Caught three passes for 12 yards (4.0 avg.) with a long of six...caught a one-yard touchdown on fourth-and-goal with seven seconds left in the first half.
- 12/31 at Cincinnati: Started at TE and helped the offense rush for 207 yards and possess the ball for 40:41.

2005 (16-15/4-4): Finished the season tied for third in the NFL among all rookies (non-kickers) in scoring with 36 points (six touchdowns) and was fourth among all NFL rookies in receptions (39)...his 39 catches were the most by a Steelers' TE since Eric Green caught 46 in during the 1994 season...finished second on the team with 39 receptions for 459 yards (11.8 avg.) and six touchdowns... caught a touchdown pass in four straight games, tying a team record for a TE...started 15-of-16 games

HEATH MILLER

and all four postseason games as a rookie...caught six touchdowns in his first seven games, becoming only the third TE in NFL history to reach that feat [Green in 1990 and Raymond Chester in 1970]... earned AFC Offensive Player of the Week in Week 8 vs. Baltimore after recording his first career multiple touchdown game [2].

- 9/11 vs. Tennessee: Caught first career pass for a three-yard touchdown.
- 10/10 at San Diego: Caught four passes for 36 yards and a touchdown...scored on a 16-yard touchdown pass...his four receptions ranked second on the team behind Hines Ward.
- 10/16 vs. Jacksonville: Started at tight end for the fourth time in five games as the team opened in a two-tight end set...led the team in three categories with four receptions for 72 yards and a long of 27... marked the first time since 1994 that a Steelers' TE led the team outright in catches and yards in a game.
- 10/23 at Cincinnati: Led the team for the second straight game with six receptions for 58 yards (9.7 avg.) and scored one touchdown...had a long of 21 yards and became the first Steelers' TE to lead the team in receptions in two consecutive games.
- ◆ 10/31 vs. Baltimore: Finished with three catches for 18 yards with two touchdowns, the first multitouchdown game of his career...extended his streak of consecutive games with at least one touchdown to four, tying the Steelers' tight end record...marked his fifth and sixth touchdowns in his first seven games... the only other tight ends in NFL history to catch six touchdown passes in their first seven games in the league were Raymond Chester (Oakland Raiders, 1970) and Eric Green (Pittsburgh Steelers, 1990)... earned AFC Rookie of the Week honors.
- 12/18 at Minnesota: Caught two passes for a teamhigh 58 yards, including a game long of 50 to set up the Steelers' first field goal...his 50-yard reception was the longest by a Steelers' TE since Eric Green hauled in a 71-yard touchdown in 1993.
- 1/1 vs. Detroit: Caught a team high three passes for 62 yards (20.7 avg.)...had a 43-yard reception, his second longest catch of the season.
- AFC Divisional Game 1/15 at Indianapolis: Caught three passes for 61 yards (20.3 avg.), including a long of 36...caught a seven-yard touchdown pass, his first career postseason touchdown.

- AFC Championship Game 1/22 at Denver: Caught two passes for 31 yards (15.5 avg.)...had a long reception of 24 yards.
- Super Bowl XL 2/5 vs. Seattle: Started at TE and helped team gain 181 rushing yards on 33 carries (5.5 avg.) with two rushing touchdowns.

Was the first ACC player to win the Mack-COLLEGE ey Award as the nation's best tight end [2004]...also became the school's first major award winner since 1941...held every receiving record for a tight end in school history and also established new conference career records for receptions, touchdown catches and yards gained by a tight end...closed out his career as the first two-time first-team All-ACC tight end in school history...started 39 consecutive games for the Cavaliers...scored at least once in each of his first five games at Virginia and his nine scoring grabs set a school season-record for tight ends...in 39 games as a Cavalier, caught 144 passes for 1,703 yards (11.8 avg.) and 20 touchdowns...only Billy McMullen (210, 1999-2001) had more catches in a career for the Cavaliers...his 1,703 yards ranked seventh on the school's career-record list and his 20 scoring grabs ranked fourth. 2004: First-team All-American selection by The NFL Draft Report, the American Football Coaches Association, the Walter Camp Football Foundation and Football Writers Association of America...first-team All-Atlantic Coast Conference choice...led the team for the second straight year with 41 receptions for 541 yards (13.2 avg.) and five touchdowns in 12 games... served as team captain...25 of his receptions came on scoring drives. 2003: All-American first-team selection by The NFL Draft Report, adding second-team honors from College Football News...first-team All-ACC pick... added first-team All-State honors from the Virginia Sports Information Directors Association and the Roanoke Times...set school and conference season records for tight ends with 70 receptions for 835 yards (11.9 avg.) and also scored six times...overall, his 70 catches ranked second on the school's season record list behind Billy McMullen's 83 grabs in 2001...joined Bruce McGonnigal (1989) as UVA's only tight ends with two 100-yard games in a season and was the first one to do it in consecutive games (Georgia Tech, Virginia Tech)...sixty percent of his catches went for either a first down or touchdown [42-of-70]. 2002: Second-team All-ACC choice...freshman All-American selection by Scripps/Football Writers Association of America, The

HEATH MILLER

Sporting News and College Football News...first-team All-State pick by the Virginia Sports Information Directors Association...honorable mention ECAC All-Star... started every game as a redshirt freshman, led all ACC tight ends with nine touchdowns and 33 receptions, good for 327 yards (9.9 avg.)...also threw for a 20-yard score and made two assisted tackles on special teams. 2001: Was redshirted...was in uniform for the Richmond game...majored in sociology.

Attended Honaker High School (Swords **PERSONAL** Creek, Va.)...was a quarterback and safety at Honaker High School, where he earned Associated Press Player of the Year honors as a senior and was a two-time AP All-State selection...selected Virginia High School Coaches Association Group A Offensive Player of the Year as a senior and was a two-time first-team Group A All-State selection...earned All-Southwest Virginia first-team honors at quarterback and was a second-team all-state selection at defensive back, adding Region D Offensive Player of the Year accolades...passed for over 1,500 yards and 19 touchdowns and rushed for 901 yards in 2000...as a junior, passed for 1,872 yards and 26 touchdowns, and rushed for 643 yards and 12 scores, leading Honaker to an 11-2 record that season...played first base on the Honaker baseball team and was a forward on the basketball team...earned Black Diamond District first-team honors, and was an All-Region and All-State selection in baseball...also earned All-District and All-Region honors in basketball...son of Earl and Denise Miller...is married to Katie and they have three sons, Chase, Jake and Cole...Full Name: Earl Heath Miller.

Miller's 2013 GAME-BY-GAME STATISTICS											
Date	Opponent	GP	GS	Rec	Yds	Avg	Lg	TD			
9/8	TENNESSEE			- 1	NACTI	VE					
9/16	at Cincinnati			- 1	NACTI	VE					
9/22	CHICAGO	1	1	3	35	11.7	22	0			
9/29	vs. Minnesota	1	1	6	70	11.7	28	0			
10/13	at N.Y. Jets	1	1	6	84	14.0	31	0			
10/20	BALTIMORE	1	1	2	17	8.5	14	1			
10/27	at Oakland	1	1	3	19	6.3	10	0			
11/3	at New England	1	1	4	43	10.8	15	0			
11/10	BUFFALO	1	1	1	6	6.0	6	0			
11/17	DETROIT	1	1	8	67	8.4	21	0			
11/24	at Cleveland	1	1	5	41	8.2	13	0			
11/28	at Baltimore	1	1	8	86	10.8	21	0			
12/8	MIAMI	1	1	3	56	18.7	31	0			
12/15	CINCINNATI	1	1	4	35	8.8	13	0			
12/22	at Green Bay	1	1	3	17	5.7	6	0			
12/29	Cleveland	1	1	2	17	8.5	9	0			
SEASO	N TOTALS	14	14	58	593	10.2	31	1			

Miller's 2012 GAME-BY-GAME STATISTICS										
Date	Opponent	GP	GS	Rec	Yds	Avg	Lg	TD		
9/9	Denver	1	1	4	50	12.5	23	1		
9/16	N.Y. JETS	1	1	3	19	6.3	10	1		
9/23	at Oakland	1	1	8	60	7.5	16	2		
10/7	PHILADELPHIA	1	1	4	41	10.3	18	0		
10/11	at Tennessee	1	1	6	67	11.2	17	0		
10/21	at Cincinnati	1	1	6	53	8.8	30	1		
10/28	WASHINGTON	1	1	4	46	11.5	25	1		
11/4	at N.Y. Giants	1	1	4	48	12.0	23	0		
11/12	KANSAS CITY	1	1	4	47	11.8	20	0		
11/18	BALTIMORE	1	1	2	22	11.0	11	0		
11/25	at Cleveland	1	1	6	63	10.5	19	0		
12/2	at Baltimore	1	1	5	97	19.4	43	1		
12/9	SAN DIEGO	1	1	5	66	13.2	26	0		
12/16	at Dallas	1	1	7	92	13.1	30t	1		
12/23	CINCINNATI	1	1	3	45	15.0	22	0		
12/30	CLEVELAND		RI	SER	VE/IN	JURED	LIST			
SEASON	N TOTALS	15	15	71	816	11.5	43	8		

Miller's 2011 GAME-BY-GAME STATISTICS											
Date	Opponent	GP	GS	Rec	Yds	Avg	Lg	TD			
9/11	at Baltimore	1	1	3	42	14.0	16	0			
9/18	SEATTLE	1	1	1	16	16.0	16	0			
9/25	at Indianapolis	1	1	5	71	14.2	30	0			
10/2	at Houston	1	1	3	15	5.0	7	0			
10/9	TENNESSEE	1	1	3	46	15.3	20	1			
10/16	JACKSONVILLE	1	1	4	27	6.8	13	0			
10/23	at Arizona	1	1	4	59	14.8	21	1			
10/30	NEW ENGLAND	1	1	7	85	12.1	19	0			
11/6	BALTIMORE	1	1	5	73	14.6	30	0			
11/13	at Cincinnati	1	1	3	31	10.3	18	0			
11/27	at Kansas City	1	1	1	20	20.0	20	0			
12/4	CINCINNATI	1	1	2	12	6.0	7	0			
12/8	CLEVELAND	1	1	2	11	5.5	7	0			
12/19	at San Francisco	1	1	5	82	16.4	39	0			
12/24	ST. LOUIS	1	1	1	18	18.0	18	0			
1/1	at Cleveland	1	1	2	23	11.5	12	0			
SEASON	N TOTALS	16	16	51	631	12.4	39	2			
POSTS	EASON										

1/8	at Denver	1	1	5	60	12.0	33	0
POSTS	EASON TOTALS	1	1	5	60	12.0	33	0

Mille	er's 2010 GAME	-BY-	GAM	E STA	TISTIC	S		
Date	Opponent	GP	GS	Rec	Yds	Avg	Lg	TD
9/12	ATLANTA	1	1	4	40	10.0	17	0
9/19	at Tennessee	1	1	2	3	1.5	5	0
9/26	at Tampa Bay	1	1	2	25	12.5	21	0
10/3	BALTIMORE	1	1	2	32	16.0	19	0
10/17	CLEVELAND	1	1	2	50	25.0	36	1
10/24	at Miami	1	1	3	33	11.0	16	0
10/31	at New Orleans	1	1	2	39	19.5	25	0
11/8	at Cincinnati	1	1	3	21	7.0	9	0
11/14	NEW ENGLAND	1	1	5	60	12.0	18	0
11/21	OAKLAND	1	1	3	26	8.7	18	0
11/28	at Buffalo	1	1	4	46	11.5	26	0
12/5	at Baltimore	1	1	1	9	9.0	9	0
12/12	CINCINNATI			- 11	NACTI	VE		
12/19	N.Y. JETS			- 11	NACTI	VE		
12/23	CAROLINA	1	1	5	73	14.6	20	0
1/2	at Cleveland	1	1	4	55	13.8	23	1
SEASON	N TOTALS	14	14	42	512	12.2	36	2

2014 PLAYERS

HEATH MILLER

Miller's 2010 GAME-BY-GAME STATISTICS (Continued) Miller's 2007 GAME-BY-GAME STATISTICS (Continued)											E STA	TISTIC	CS (Cont	inued)			
	EASON								Date	Opponent	GP	GS	Rec	Yds	Avg	Lg	TI
Date	Opponent	GP	GS	Rec	Yds	Avg	Lg	TD	10/28	at Cincinnati	1	1	2	42	21.0	23	- 1
1/15	BALTIMORE	1	1	5	39	7.8	13	1	11/5	BALTIMORE	1	1	2	17	8.5	17t	
1/23	N.Y. JETS	1	1	2	38	19.0	24	0	11/11	CLEVELAND	1	1	5	71	14.2	22	
2/6	vs. Green Bay	1	1	2	12	6.0	15	0	11/18	at N.Y. Jets	1	1	2	36	18.0	19	
POSTSE	EASON TOTALS	3	3	9	89	9.9	24	1	11/26	MIAMI	1	1	0	0	0.0	0	
									12/2	CINCINNATI	1	1	4	30	7.5	10	
Mille	er's 2009 GAME	-BY-	GAM	E ST/	ATISTIC	S			12/9	at New England	1	1	4	28	7.0	11	
Date	Opponent	GP	CS	Rec	Yds	Avg	Lg	TD	12/16	JACKSONVILLE	1	1	2	24	12.0	18t	
9/10	TENNESSEE	1	1	8	64	8.0	14	0	12/20	at St. Louis	1	1	1	7	7.0	7	
9/20	at Chicago	1	1	3	27	9.0	15	0	12/30	at Baltimore	1	1	3	20	6.7	10	
9/27		1	1	5	20	4.0	7	0	SEASOI	N TOTALS	16	16	47	566	12.0	29	
10/4	at Cincinnati SAN DIEGO	1	1	8	70	8.8	18	2									
				5						EASON							
10/11	at Detroit	1	1		54	10.8	15t	1	1/8	JACKSONVILLE	1	1	8	85	10.6	16	
10/18	CLEVELAND	1	1	5	80	16.0	25	1	POSTSE	ASON TOTALS	1	1	8	85	10.6	16	
10/25	MINNESOTA	1	1	6	38	6.3	9	0									
11/9	at Denver	1	1	3	18	6.0	14	0	Mille	er's 2006 GAME	-BY-	GAM	E STA	TISTI	CS		
11/15	CINCINNATI	1	1	4	26	6.5	11	0	Date	Opponent	GP	GS	Rec	Yds	Avg	Lg	1
11/22	at Kansas City	1	1	7	95	13.6	41	1	9/7	MIAMI	1	1	3	101	33.7	87t	ď
11/29	at Baltimore	1	1	1	2	2.0	2	0	9/18	at Jacksonville	1	1	1	11	11.0	11	
12/6	OAKLAND	1	1	1	27	27.0	27	0	9/16	CINCINNATI	1	1	3	34	11.3	13	
12/10	at Cleveland	1	1	5	59	11.8	22	0	10/8		1	1	2	22	11.0	15	
12/20	GREEN BAY	1	1	7	118	16.9	27	0		at San Diego							
12/27	BALTIMORE	1	1	3	35	11.7	19	0	10/15	KANSAS CITY	1	1	1	16	16.0	16	
1/3	at Miami	1	1	5	56	11.2	37	1	10/22	at Atlanta	1	1	2	4	2.0	3	
SEASOI	N TOTALS	16	16	76	789	10.4	41	6	10/29	at Oakland	1	1	2	10	5.0	5	
									11/5	DENVER	1	1	5	34	6.8	11	
Mille	er's 2008 GAME	-BY-	GAM	E ST/	ATISTIC	cs			11/12	NEW ORLEANS	1	1	3	30	10.0	22	
							•	_	11/19	at Cleveland	1	1	2	32	16.0	16	
Date	Opponent	GP		Rec	Yds	Avg	Lg	TD	11/26	at Baltimore	1	1	3	35	11.7	16	
9/7	HOUSTON	1	1	3	26	8.7	11	0	12/3	TAMPA BAY	1	1	2	27	13.5	16t	
9/14	at Cleveland	1	1	2	33	16.5	19	0	12/7	CLEVELAND	1	1	0	0	0.0	0	
9/21	at Philadelphia	1	1	4	63	15.8	21	0	12/17	at Carolina	1	1	2	25	12.5	20	
9/29	BALTIMORE	1	1	2	8	4.0	6	0	12/24	BALTIMORE	1	1	3	12	4.0	6	
10/5	at Jacksonville	1	1	5	45	9.0	17	1	12/31	at Cincinnati	1	1	0	0	0.0	0	
10/19	at Cincinnati	1	1	2	13	6.5	7	0	SEASOI	N TOTALS	16	16	34	393	11.6	87t	
10/26	N.Y. GIANTS	1	1	3	52	17.3	22	0									
11/3	at Washington	1	1	0	0	0.0	0	0	Mille	er's 2005 GAME	-BY-	GAM	E STA	TISTIC	CS		
11/9	INDIANAPOLIS			- 1	NACTI	VE			Date	Onnonent	GP	CC	Rec	Yds	Ave	l a	1
11/16	SAN DIEGO			- 1	NACTI	VE				Opponent	1				Avg	Lg	
11/20	CINCINNATI	1	1	4	44	11.0	19	1	9/11	TENNESSEE	-	1	1	3	3.0	3t	
11/30	at New England	1	1	4	60	15.0	21	0	9/18	at Houston	1	1	0	0	0.0	0	
12/7	DALLAS	1	1	3	20	6.7	8	1	9/25	NEW ENGLAND	1	1	1	13	13.0	13	
12/14	at Baltimore	1	1	3	26	8.7	17	0	10/10	at San Diego	1	0	4	36	9.0	16t	
12/21	at Tennessee	1	1	8	69	8.6	17	0	10/16	JACKSONVILLE	1	1	4	72	18.0	27	
12/28	CLEVELAND	1	1	5	55	11.0	20	0	10/23	at Cincinnati	1	1	6	58	9.7	21	
	N TOTALS	14	14	48	514	10.7	22	3	10/31	BALTIMORE	1	1	3	18	6.0	8t	
								_	11/6	at Green Bay	1	1	2	11	5.5	9	
POSTS	EASON								11/13	CLEVELAND	1	1	0	0	0.0	0	
1/11	SAN DIEGO	1	1	3	37	12.3	18	1	11/20	at Baltimore	1	1	5	37	7.4	19	
1/18	BALTIMORE	1	1	3	62	20.7	30	0	11/28	at Indianapolis	1	1	4	26	6.5	9	
2/1	vs. Arizona	1	1	5	57	11.4	21	0	12/4	CINCINNATI	1	1	3	44	14.7	21	
POSTSE	EASON TOTALS	3	3	11	156	14.2	30	1	12/11	CHICAGO	1	1	0	0	0.0	0	
									12/18	at Minnesota	1	1	2	58	29.0	50	
Mille	er's 2007 GAME	-BY-	GAM	E ST/	TISTIC	S			12/24	CLEVELAND	1	1	1	21	21.0	21	
								_	1/1	DETROIT	1	1	3	62	20.7	43	
Date	Opponent	GP		Rec	Yds	Avg	Lg	TD		N TOTALS	16	15	39	459	11.8	50	
9/9	at Cleveland	1	1	4	35	8.8	22t	1	JER301				-	.55	-1.0	- 50	
9/16	BUFFALO	1	1	2	34	17.0	29	0	POSTS	EASON							_
9/23	SAN FRANCISCO	1	1	4	82	20.5	29	0	Date	Opponent	GP	GS	Rec	Yds	Avg	Lg	1
9/30	at Arizona	1	1	3	46	15.3	28	0	1/8	at Cincinnati	1	1	2	15	7.5	9	
10/7	SEATTLE	1	1	4	44	11.0	13t	1	1/15	at Indianapolis	1	1	3	61	20.3	36	
10/21	at Denver	1	1	5	50	10.0	27	2		•							
		_	_	-		20.0		_									

HEATH MILLER

Miller's 2005 GAME-BY-GAME STATISTICS (Continued) Date Opponent GS Rec Yds TD Avg Lg 1/22 at Denver 1 1 2 31 15.5 24 0 2/5 SEATTLE 1 0 0 0.0 0 0 POSTSEASON TOTALS 107 15.3 36 1

Mill	er's CAREER	TOTAL	.S					
REGUI	LAR SEASON							
Year	Team	GP	GS	Rec	Yds	Avg	Lg	TD
2005	Pittsburgh	16	15	39	459	11.8	50	6
2006	Pittsburgh	16	16	34	393	11.6	87t	5
2007	Pittsburgh	16	16	47	566	12.0	29	7
2008	Pittsburgh	14	14	48	514	10.7	22	3
2009	Pittsburgh	16	16	76	789	10.4	41	6
2010	Pittsburgh	14	14	42	512	12.2	36	2
2011	Pittsburgh	16	16	51	631	12.4	39	2
2012	Pittsburgh	15	15	71	816	11.5	43	8
2013	Pittsburgh	14	14	58	593	10.2	31	1
NFL To	tals	136	135	466	5,273	11.3	87t	40

Miller's CAREER TOTALS (Continued)

Career Special Teams Tackles (1): 1 in '08.

Additional Statistic: Has one career rush for six yards, 10/23/11, at Arizona.

POSTSEASON

Year	Team	GP	GS	Rec	Yds	Avg	Lg	TD
2005	Pittsburgh	4	4	7	107	15.3	36	1
2007	Pittsburgh	1	1	8	85	10.6	16	1
2008	Pittsburgh	3	3	11	156	14.2	30	1
2010	Pittsburgh	3	3	9	89	9.9	24	1
2011 Pittsburgh		1	1	5	60	12.0	33	0
NFL To	IFL Totals			40	497	12.4	36	4

REGULAR-SEASON SINGLE-GAME HIGHS:

Receptions: 8, six times, last at Baltimore, 11/28/13; Yards: 118, vs. Green Bay, 12/20/09; Avg. (Min. 4 Rec.): 20.3, vs. San Francisco, 9/23/07; Long: 87t, vs. Miami, 9/7/06; Touchdowns: 2, four times, last at 0akland, 9/23/12.



MIKE MITCHELL 5

HEIGHT: 6-0 WEIGHT: 210 COLLEGE: Ohio

COLLEGE: Ohio BORN: June 10, 1987 BIRTHPLACE: Fort Thomas, Ky. HOW ACQUIRED: UFA-'14 (from Carolina) NFL EXPERIENCE: 6th year

(76-23/1-1): Signed a five-year contract with the Steelers as an unrestricted free agent (from Carolina) on March 12, 2014...signed a one-year contract with the Panthers as an unrestricted free agent (from Oakland) on March 21, 2013...originally selected in the second round (47th overall) of the 2009 NFL Draft by the Raiders.

2013 (15-14)(Car): Played in 15 regular-season games and set a career high with 14 starts...sat out the season-opener due to a calf injury...started the team's lone postseason contest...set single-season career highs in tackles (74), solo tackles (53), sacks (3.5), interceptions (4) and forced fumbles (2)...tied for the team lead in both interceptions and forced fumbles... tied a career-high with five passes defensed...added one quarterback pressure...registered seven games with six or more tackles.

- 10/6 at Arizona: Finished with six tackles, one interception and one pass defensed.
- ◆ 10/13 at Minnesota: Intercepted a career-high two

passes, returning them for a total of 62 yards...both interceptions resulted in Panthers' touchdowns... also added one sack and seven tackles.

- ◆ 10/20 vs. St. Louis: Set a season high with eight tackles (all solo)...registered a sack for the second consecutive game, breaking his previous single-season high of 1.5 sacks...set a single-game and single-season high with two forced fumbles...the first forced fumble led to a Graham Gano field goal...his second forced fumble came when Mitchell sacked and stripped 0B Kellen Clemens.
- 11/10 at San Francisco: Added to his sack total, registering a half-sack for a four-yard loss.
- 12/1 vs. Tampa Bay: Intercepted his fourth pass of the season, which led to a Panthers' touchdown drive.
- 12/29 at Atlanta: Recorded one sack for eight yards to go along with one pass defensed.
- NFC Divisional Game 1/12 vs. San Francisco: Started at FS in his postseason debut...finished with five tackles and one pass defensed.

MIKE MITCHELL

- 2012 (16-2)(0ak): Played in all 16 games and made two starts...finished with 47 tackles, one sack and one pass defensed...finished third on the team with eight special teams tackles.
- 11/18 at New Orleans: Made his first start of the season at SS...set career-highs with 13 total tackles and six assisted tackles.
- 12/6 vs. Denver: Registered one sack for a six-yard loss to go along with seven tackles.
- 12/30 at San Diego: Started at SS...finished with seven tackles.
- [13-4](Oak): Played in 13 games and made four starts...missed the first three games of the season due to a knee injury...recorded 31 tackles, one sack and one interception...tied a career high with five passes defensed...also added three special teams tackles.
- 10/2 vs. New England: Registered his first career sack in his first appearance of the season.
- 10/23 vs. Kansas City: Set a season-high with five tackles.
- 12/11 at Green Bay: Registered his first interception of the season and the second of his career.
- 2010 [16-3](Oak): Played in all 16 games and made three starts...finished the season with 51 tackles, one interception and one forced fumble...set career-highs with five passes defensed and two fumble recoveries...the pair of fumble recoveries tied for the team lead....added five special teams tackles.
- 9/26 at Arizona: Made his first career start.
- 10/10 vs. San Diego: Registered three tackles, one pass defensed and one fumble recovery.
- 10/24 at Denver: Started at S...registered five tackles, one pass defensed and forced his first career fumble, which resulted in a rushing touchdown by Darren McFadden.
- 12/12 at Jacksonville: Registered his first career interception...the ensuing drive resulted in a Raiders touchdown.
- 12/26 vs. Indianapolis: Started at S...finished with six tackles and a fumble recovery...his fumble recovery resulted in a field goal on the ensuing Raiders' drive.
- 2009 (16-0)(0ak): Appeared in all 16 games as a rookie...finished the season with 16 tackles,
 - 1.5 sacks and one fumble recovery...also contributed three special teams tackles.

- 9/14 vs. San Diego: Made his NFL debut.
- 9/27 vs Denver: Set a season-high with three tackles (all solo) and recovered his first career fumble.
- 12/13 vs. Washington: Recorded his first career sack, resulting in a 13-yard loss.

Played in 45 games and made 30 starts in COLLEGE four seasons...finished his career tied for eighth in school history with 140 interception return yards...majored in political science. 2008: Started all 11 games in which he played...placed fourth on the team with 62 tackles and led the team with three interceptions...also broke-up five passes...recorded a season-high nine stops against Akron...finished with 4.5 TFLs, 0.5 sack and two forced fumbles against VMI...recorded two interceptions against Northwestern, marking the second time in his career that he intercepted two passes in a single game. 2007: Played in 11 games...finished third on the team with 74 tackles, including a team-high 47 solo stops...tied for the team lead with two interceptions...recorded four TFLs, 1.5 sacks and four passes defensed...also forced one fumble and recovered another...finished with 12 tackles and tied a career-high with nine solo stops against Akron... set a career high with seven assisted tackles and 1.5 TFLs against Kent State...set career-highs with 14 tackles and two interceptions against Wyoming while also recording one sack. 2006: Played in all 14 games and started the final eight...tied for fourth on the team with 55 tackles... set a career-high with five TFLs...intercepted two passes and broke-up two passes...also forced one fumble... recorded five or more tackles in a game seven times... recorded six tackles and one interception against Central Michigan in the MAC Championship Game...registered his first career interception and returned it 30 yards against Eastern Michigan...recorded his first career sack against Western Michigan. 2005: Saw action in nine games at safety as a freshman...finished the season with 21 tackles, two passes defensed and one forced fumble...set a seasonhigh with eight tackles and forced his first career fumble against Toledo...finished with five tackles, including his first career tackle for loss, against Bowling Green...made his collegiate debut in the home opener against Pittsburgh.

PERSONAL Graduate of Highlands High School (Fort Thomas, Ky.)...recorded 87 tackles,

three forced fumbles and two fumble recoveries as a senior...earned honorable mention all-state honors following his senior season and led his team to the 2004 state championship...son of Marchelle and Maurice Mitchell...Full name: Michael Bryant Mitchell.

MIKE MITCHELL

										•		
Mitch	nell's 2013 GAI	ME-BY-	GAME ST	ATISTICS	S							
	Opponent SEATTLE	GP	GS	T	AT	тот	Sacks INACTIVE	Yds	Int/Yds	PD	FF	F
	at Buffalo	1	0	3	1	4	0.0	0.0	0/0	0	0	
	N.Y. GIANTS	1	1	2	0	2	0.0	0.0	0/0	0	0	
	at Arizona	1	1	3	3	6	0.0	0.0	1/0	1	0	
	at Minnesota	1	1	6	1	7	1.0	9.0	2/62	0	0	
	ST. LOUIS	1	1	8	0	8	1.0	8.0	0/0	0	2	
L0/24 a	at Tampa Bay	1	1	5	2	7	0.0	0.0	0/0	0	0	
L1/3 A	ATLANTA	1	1	3	1	4	0.0	0.0	0/0	0	0	
1/10 a	at San Francisco	1	1	2	2	4	0.5	4.0	0/0	0	0	
L1/18 N	NEW ENGLAND	1	1	0	1	1	0.0	0.0	0/0	0	0	
	at Miami	1	1	3	3	6	0.0	0.0	0/0	1	0	
	TAMPA BAY	1	1	3	1	4	0.0	0.0	1/1	0	0	
	at New Orleans	1	1	6	0	6	0.0	0.0	0/0	1	0	
	N.Y. JETS	1	1	4	1	5	0.0	0.0	0/0	0	0	
	NEW ORLEANS	1	1	2	4	6	0.0	0.0	0/0	1	0	
	at Atlanta	1	1	3	1	4	1.0	8.0	0/0	1	0	
EASON		15	14	53	21	74	3.5	29.0	4/63	5	2	
/12 9	SAN FRANCISCO	1	1	2	3	5	0.0	0.0	0/0	1	0	
OSTSEA	SON TOTALS	1	1	2	3	5	0.0	0.0	0/0	1	0	
Mitch	rell's 2012 GAI	ME-BY-	GAME ST	ATISTICS	S							
ate (Opponent	GP	GS	T	AT	TOT	Sacks	Yds	Int/Yds	PD	FF	F
/10 9	SAN DIEGO	1	0	0	0	0	0.0	0.0	0/0	0	0	
9/16 a	at Miami	1	0	0	0	0	0.0	0.0	0/0	0	0	
	PITTSBURGH	1	0	1	0	1	0.0	0.0	0/0	0	0	
	at Denver	1	0	0	0	0	0.0	0.0	0/0	0	0	
	at Atlanta	1	0	0	4	4	0.0	0.0	0/0	0	0	
	JACKSONVILLE	1	0	0	0	0	0.0	0.0	0/0	1	0	
	at Kansas City	1	0	2	1	3	0.0	0.0	0/0	0	0	
	TAMPA BAY at Baltimore	1	0	0	1	1	0.0	0.0	0/0 0/0	0	0	
	NEW ORLEANS	1	1	7	6	13	0.0	0.0	0/0	0	0	
	at Cincinnati	1	0	0	0	0	0.0	0.0	0/0	0	0	
	CLEVELAND	1	0	2	3	5	0.0	0.0	0/0	0	0	
	DENVER	1	0	6	1	7	1.0	6.0	0/0	0	0	
	KANSAS CITY	1	0	1	0	1	0.0	0.0	0/0	0	0	
	at Carolina	1	0	4	1	5	0.0	0.0	0/0	0	0	
	at San Diego	1	1	3	4	7	0.0	0.0	0/0	0	0	
EASON 1		16	2	26	21	17	1.0	6.0	0/0	1	0	
Mitch	ell's 2011 GAI	ME-BY-	GAME ST	ATISTICS	S							
	Opponent	GP	GS	T	AT	TOT	Sacks	Yds	Int/Yds	PD	FF	F
	at Denver						INACTIVE					
	at Buffalo						INACTIVE					
	N.Y. JETS				_		INACTIVE			_	_	
	NEW ENGLAND	1	0	1	0	1	1.0	0.0	0/0	0	0	
	at Houston	1	0	2	1	3	0.0	0.0	0/0	1	0	
	CLEVELAND	1	0	3	0	3	0.0	0.0	0/0	1	0	
	KANSAS CITY DENVER	1	0	0	5 0	5 0	0.0 0.0	0.0	0/0 0/0	0	0	
	at San Diego	1	0	3	1	4	0.0	0.0	0/0	1	0	
	at Minnesota	1	0	1	0	1	0.0	0.0	0/0	0	0	
	CHICAGO	1	1	2	0	2	0.0	0.0	0/0	0	0	
	at Miami	1	1	2	0	2	0.0	0.0	0/0	1	0	
	at Green Bay	1	1	4	0	4	0.0	0.0	1/0	1	0	
	DETROIT	1	0	1	1	2	0.0	0.0	0/0	0	0	
	at Kansas City	1	1	2	1	3	0.0	0.0	0/0	0	0	
.2/24 a												
	SAN DIEGO	1	0	1	0	1	0.0	0.0	0/0	0	0	

MIKE MITCHELL

Date	Opponent	GP	GS	T	AT	TOT	Sacks	Yds	Int/Yds	PD	FF	FR
9/12	at Tennessee	1	0	0	1	1	0.0	0.0	0/0	0	0	0
9/19	ST. LOUIS	1	0	0	0	0	0.0	0.0	0/0	0	0	0
9/26	at Arizona	1	1	1	1	2	0.0	0.0	0/0	0	0	0
10/3	HOUSTON	1	0	3	0	3	0.0	0.0	0/0	0	0	0
10/10	SAN DIEGO	1	0	3	0	3	0.0	0.0	0/0	1	0	1
10/17	at San Francisco	1	0	2	2	4	0.0	0.0	0/0	0	0	0
10/24	at Denver	1	1	4	1	5	0.0	0.0	0/0	1	1	0
10/31	SEATTLE	1	0	2	2	4	0.0	0.0	0/0	1	0	0
11/7	KANSAS CITY	1	0	6	1	7	0.0	0.0	0/0	1	0	0
11/21	at Pittsburgh	1	0	3	1	4	0.0	0.0	0/0	0	0	0
11/28	MIAMI	1	0	4	0	4	0.0	0.0	0/0	0	0	0
12/5	at San Diego	1	0	4	0	4	0.0	0.0	0/0	0	0	0
12/12	at Jacksonville	1	0	2	0	2	0.0	0.0	1/0	1	0	0
12/19	DENVER	1	0	2	0	2	0.0	0.0	0/0	0	0	0
12/26	INDIANAPOLIS	1	1	5	1	6	0.0	0.0	0/0	0	0	1
1/2	at Kansas City	1	0	0	0	0	0.0	0.0	0/0	0	0	0
SEASO	N TOTALS	16	3	41	10	51	0.0	0.0	1/0	5	1	2

Mitc	Mitchell's 2009 GAME-BY-GAME STATISTICS Date Opponent GP GS T AT TOT Sacks Yds Int/Yds PD FF FR													
Date	Opponent	GP	GS	T	AT	TOT	Sacks	Yds	Int/Yds	PD	FF	FR		
9/14	SAN DIEGO	1	0	1	0	1	0.0	0.0	0/0	0	0	0		
9/20	at Kansas City	1	0	0	0	0	0.0	0.0	0/0	0	0	0		
9/27	DENVER	1	0	3	0	3	0.0	0.0	0/0	0	0	1		
10/4	at Houston	1	0	1	0	1	0.0	0.0	0/0	0	0	0		
10/11	at N.Y. Giants	1	0	0	1	1	0.0	0.0	0/0	0	0	0		
10/18	PHILADELPHIA	1	0	0	0	0	0.0	0.0	0/0	0	0	0		
10/25	N.Y. JETS	1	0	0	0	0	0.0	0.0	0/0	0	0	0		
11/1	at San Diego	1	0	1	0	1	0.0	0.0	0/0	0	0	0		
11/15	KANSAS CITY	1	0	0	0	0	0.0	0.0	0/0	0	0	0		
11/22	CINCINNATI	1	0	1	0	1	0.0	0.0	0/0	0	0	0		
11/26	at Dallas	1	0	0	0	0	0.0	0.0	0/0	0	0	0		
12/6	at Pittsburgh	1	0	0	2	2	0.0	0.0	0/0	0	0	0		
12/13	WASHINGTON	1	0	1	0	1	1.0	13.0	0/0	0	0	0		
12/20	at Denver	1	0	1	0	1	0.0	0.0	0/0	0	0	0		
12/27	at Cleveland	1	0	2	1	3	0.0	0.0	0/0	0	0	0		
1/3	BALTIMORE	1	0	0	1	1	0.5	3.5	0/0	0	0	0		
SEASO	N TOTALS	16	0	11	5	16	1.5	16.5	0/0	0	0	1		

Mi		_	,	O A I	J	TO	T۸	
- nviii	ини	HП		П:1	H i		II A	13

KEGU	LAR SEASUN											
Year	Team	GP	GS	T	ΑT	TOT	Sacks	Yds	Int/Yds	PD	FF	FR
2009	Oakland	16	0	11	5	16	1.5	16.5	0/0	0	0	1
2010	Oakland	16	3	41	10	51	0.0	0.0	1/0	5	1	2
2011	Oakland	13	4	22	9	31	1.0	0.0	1/0	5	0	0
2012	Oakland	16	2	26	21	17	1.0	6.0	0/0	1	0	0
2013	Carolina	15	14	53	21	74	3.5	29.0	4/63	5	2	0
NFL To	tals	76	23	153	66	219	7.0	51.5	6/63	16	3	3

Career Special Teams Tackles (19): 3 in '09, 5 in '10, 3 in '11 and 8 in '12.

POSTSEASON

Year	Team	GP	GS	T	AT	TOT	Sacks	Yds	Int/Yds	PD	FF	FR
2013	Carolina	1	1	2	3	5	0.0	0.0	0/0	1	0	0
NFL To	tals	1	1	2	3	5	0.0	0.0	0/0	1	0	0

REGULAR-SEASON SINGLE-GAME HIGHS:

Total Tackles: 13, vs. New Orleans, 11/18/12; Solo Tackles: 8, vs. St. Louis, 10/20/13; Sacks: 1.0, six times, last at Atlanta, 12/29/13; Sack Yards: 13, vs. Washington, 12/13/09; Interceptions: 2, at Minnesota, 10/13/13; Interception Yards: 62, at Minnesota, 10/13/13; Passes Defensed: 1, 16 times, last at Atlanta, 12/29/13; Forced Fumbles: 2, vs. St. Louis, 10/20/13; Fumble Recoveries: 1, three times, last vs. Indianapolis, 12/26/10.



ARTHUR MOATS LB

HEIGHT: 6-2 WEIGHT: 250 COLLEGE: James Madison BORN: March 14, 1988 BIRTHPLACE: Portsmouth, Va. HOW ACQUIRED: UFA-'14 (from Buffalo) NFL EXPERIENCE: 5th year

(59-20/0-0): Signed a one-year contract with the Steelers as an unrestricted free agent (from Buffalo) on March 24, 2014...originally selected by the Bills in the sixth round (178th overall) of the 2010 NFL Draft...named the Bills' Walter Payton Man of the Year and the recipient of the team's Ed Block Courage Award in 2013.

2013 (16-12) (Buf): Set career highs in games played (16) and starts (12)...recorded a career-high 48 tackles, including five games with five or more stops... added six special teams stops (two 10/13 vs. Cincinnati, and one on 9/8 vs. New England, 11/10 at Pittsburgh, 11/17 vs. N.Y. Jets and 12/1 vs. Atlanta).

- 9/15 vs. Carolina: Totaled a career-high and seasonhigh eight tackles to go along with one QB pressure.
- 9/29 vs. Baltimore: Was part of a defense that held the Ravens to 24 rushing yards and zero rushing first downs (tied a team record).
- ◆ 10/20 vs. Miami: Played in his 50th career contest.
- 2012 [14-4] (Buf): Saw action in 14 contests with four starts...placed on the Reserve/Injured List on December 18 with an ankle injury and missed the remainder of the season...totaled 18 tackles on defense and seven special teams tackles (two 11/15 vs. Miami and 12/9 vs. St. Louis, and one 9/16 vs. Kansas City, 10/21 vs. Tennessee and 11/25 at Indianapolis).
- 9/9 vs. N.Y. Jets: Posted a season-high six tackles.
- 9/23 at Cleveland: Tied his season high with six tackles.
- 12/16 vs. Seattle: Left the game in the first half due to an ankle injury and did not return.
- 12/18: Placed on the Reserve/Injured List with an ankle injury.

2011 [14-0] (Buf): Played in 14 games...inactive for the first two games (at Kansas City and vs. Oakland)...totaled 20 tackles, tied his career high with 2.5 sacks, forced one fumble and recovered one fumble...added nine special teams tackles (two 10/9 vs. Philadelphia, 12/11 at San Diego and 12/24

at Denver, and one 9/25 vs. New England, 10/16 at N.Y. Giants and 11/27 at N.Y. Jets).

- 10/9 vs. Philadelphia: Hurried QB Michael Vick which caused an interception by Bills' safety George Wilson.
- ◆ 10/30 vs. Washington: Had a half-sack.
- 12/18 vs. Miami: Recorded his first career fumble recovery.
- 12/24 vs. Denver: Sacked and stripped QB Tim Tebow for his first full sack of the season and first forced fumble of the year...marked his second career forced fumble.
 - 1/1 at New England: Recorded a sack in back-to-back games for the second time in his career, a 10-yarder on QB Tom Brady.

the final four of the season...inactive 10/10 vs. Jacksonville due to an elbow injury...recorded 23 tackles, set a career-high with 2.5 sacks and added his first career forced fumble...also had a career-high 10 tackles on special teams (two 9/19 at Green Bay, 11/7 vs. Chicago, 11/14 vs. Detroit, and one 9/26 at New England, 11/28 vs. Pittsburgh, 12/5 at Minnesota and 12/12 vs. Cleveland).

- 9/12 vs. Miami: Made his NFL debut seeing action on special teams.
- 9/26 at New England: Made a key block on C.J.
 Spiller's 95-yard kickoff return for a touchdown.
- 10/3 vs. N.Y. Jets: Left the game in the fourth quarter with an elbow injury and did not return.
- 10/24 at Baltimore: Recorded his first career halfsack on OB Joe Flacco.
- 12/5 at Minnesota: Knocked down QB Brett Favre on the third play of the game, which led to an interception by Bills' cornerback Drayton Florence.
- 12/12 vs. Cleveland: Made his first NFL start...
 recorded a strip sack in the fourth quarter on QB
 Jake Delhomme...marked his first career full sack
 and first career forced fumble.
- 12/19 at Miami: Recorded a sack on QB Chad Henne... became the first Bills' rookie to record full sacks in back-to-back games since Jeff Wright in 1988.

ARTHUR MOATS

Started 29-of-49 games...recorded 208 tackles and finished second in school history with 29 sacks...added 48.5 TFLs...majored in political science. 2009: Earned the Buck Buchanan Award, given annually to the top defensive player in the FCS...named James Madison's Athlete of the Year... named a team captain...named CAA Defensive Player of the Year and earned first-team all-conference accolades...started all 11 games...led the team with a careerbest 90 tackles and set a school single-season record with 23.5 TFLs, which also led the nation...led the conference with 11.0 sacks, which ranked third in the nation...earned CAA Defensive Player of the Week honors with nine tackles, a forced fumble and a sack vs. Liberty...returned a fumble 68 yards for a touchdown to go along with seven tackles vs. Towson. 2008: Earned third-team All-CAA and second-team all-state honors by the Virginia Sports Information Directors Association...named team's Defensive Lineman of the Year... led the defensive line with 65 tackles (40 solo), good for third-best on the team...posted team-best 15.5 tackles for loss and 11.5 sacks...the 11.5 sacks tied for school's number-two single-season mark and a

2012 CAME DV CAME CTATICTICS

share of the CAA lead...registered a career-best 11 stops in playoff win vs. Villanova. 2007: Started 5-of-12 games totaling 45 tackles...tied for the team lead in sacks (6.5), ranking sixth in the CAA...posted a then career-best eight tackles vs. Towson. 2006: Played in each game as a true freshman posting 18 tackles... recorded a season-best five tackles vs. William & Mary... returned a fumble 22 yards for JMU's final score vs. Delaware.

Attended Churchland High School (Portsmouth, Va.)...tabbed team's most valuable player adding first-team all-district, All-Tidewater and second-team all-state defensive end accolades... also a district champion in wrestling and in the shot put as a senior...state all-star game invitee...earned first-team all-district and second-team All-Tidewater honors as a junior with second team all-district accolades his sophomore year....lettered in five sports: football, basketball, wrestling, soccer and track and field...son of Rosalind and Arthur Moats...is married to Shonda, and they have two daughters, Kaylor and Ava... Full name: Arthur Nathan Moats III.

Date	Opponent	GP	GS	T	AT	TOT	Sacks	Yds	Int/Yds	PD	FF	FF
9/8	NEW ENGLAND	1	1	2	1	3	0.0	0.0	0/0	0	0	(
9/15	CAROLINA	1	1	7	1	8	0.0	0.0	0/0	0	0	(
9/22	at N.Y. Jets	1	1	1	5	6	0.0	0.0	0/0	0	0	(
9/29	BALTIMORE	1	1	1	1	2	0.0	0.0	0/0	0	0	(
10/3	at Cleveland	1	1	1	4	5	0.0	0.0	0/0	0	0	C
10/13	CINCINNATI	1	1	2	3	5	0.0	0.0	0/0	0	0	(
10/20	at Miami	1	1	3	0	3	0.0	0.0	0/0	0	0	(
10/27	at New Orleans	1	1	2	2	4	0.0	0.0	0/0	0	0	C
11/3	KANSAS CITY	1	1	1	0	1	0.0	0.0	0/0	0	0	C
11/10	at Pittsburgh	1	1	3	3	6	0.0	0.0	0/0	0	0	C
11/17	N.Y. JETS	1	1	2	0	2	0.0	0.0	0/0	0	0	C
12/1	ATLANTA	1	1	2	0	2	0.0	0.0	0/0	0	0	C
12/8	at Tampa Bay	1	0	0	1	1	0.0	0.0	0/0	0	0	(
12/15	at Jacksonville	1	0	0	0	0	0.0	0.0	0/0	0	0	(
12/22	MIAMI	1	0	0	0	0	0.0	0.0	0/0	0	0	(
12/29	at New England	1	0	0	0	0	0.0	0.0	0/0	0	0	(
SEASON	N TOTALS	16	12	27	21	48	0.0	0.0	0/0	0	0	(

MUU	LS ZUIZ GAME-E	T-UAN	IE STATIST	163								
Date	Opponent	GP	GS	T	AT	TOT	Sacks	Yds	Int/Yds	PD	FF	FR
9/9	at N.Y. Jets	1	1	3	3	6	0.0	0.0	0/0	0	0	0
9/16	KANSAS CITY	1	1	2	0	2	0.0	0.0	0/0	0	0	0
9/23	at Cleveland	1	0	5	1	6	0.0	0.0	0/0	0	0	0
9/30	NEW ENGLAND	1	1	1	0	1	0.0	0.0	0/0	0	0	0
10/7	at San Francisco	1	1	2	0	2	0.0	0.0	0/0	0	0	0
10/14	at Arizona	1	0	0	0	0	0.0	0.0	0/0	0	0	0
10/21	TENNESSEE	1	0	0	0	0	0.0	0.0	0/0	0	0	0
11/4	at Houston	1	0	0	0	0	0.0	0.0	0/0	0	0	0
11/11	at New England	1	0	0	1	1	0.0	0.0	0/0	0	0	0
11/15	MIAMI	1	0	0	0	0	0.0	0.0	0/0	0	0	0

ARTHUR MOATS

n

O

0/0

0/0

0/0

0/0

Date	Opponent	GP	GS	T	ΑT	TOT	Sacks	Yds	Int/Yds	PD	FF	FR			
11/25	at Indianapolis	1	0	0	0	0	0.0	0.0	0/0	0	0	0			
12/2	JACKSONVILLE	1	0	0	0	0	0.0	0.0	0/0	0	0	(
12/9	ST. LOUIS	1	0	0	0	0	0.0	0.0	0/0	0	0	(
12/16	SEATTLE	1	0	0	0	0	0.0	0.0	0/0	0	0	(
12/23	at Miami					RES	SERVE/INJU	RED							
12/30	N.Y. JETS		RESERVE/INJURED												
SEASO	N TOTALS	14	4	13	5	18	0.0	0.0	0/0	0	0	(
Moa	ts' 2011 GAME-	BY-GAM	E STATIS	TICS											
Moa	ts' 2011 GAME-														
Date	Opponent	BY-GAM GP	E STATIS Gs	TICS T	AT	тот	Sacks	Yds	Int/Yds	PD	FF	FI			
Date 9/11	Opponent at Kansas City				AT	тот	INACTIVE	Yds	Int/Yds	PD	FF	FI			
Date 9/11 9/18	Opponent at Kansas City OAKLAND	GP		T		тот	INACTIVE INACTIVE								
Date 9/11 9/18	Opponent at Kansas City				AT	TOT	INACTIVE	Yds 0.0	Int/Yds 0/0	PD	FF 0	F			
Date 9/11 9/18 9/25	Opponent at Kansas City OAKLAND	GP	GS	T			INACTIVE INACTIVE								
Date 9/11 9/18 9/25 10/2	Opponent at Kansas City OAKLAND NEW ENGLAND	GP 1	GS	T 0	0	0	INACTIVE INACTIVE 0.0	0.0	0/0	0	0				
Date 9/11 9/18 9/25 10/2 10/9	Opponent at Kansas City OAKLAND NEW ENGLAND at Cincinnati	GP 1 1	GS 0 0	T 0 0	0	0	INACTIVE INACTIVE 0.0 0.0	0.0	0/0 0/0	0	0				
	Opponent at Kansas City OAKLAND NEW ENGLAND at Cincinnati PHILADELPHIA	1 1 1	0 0 0	T 0 0 0 2	0 0 1	0 0 3	INACTIVE INACTIVE 0.0 0.0 0.0	0.0 0.0 0.0	0/0 0/0 0/0	0 0	0 0				

0.0

0.0

0.0

0.0

0.0

0.0

1.0

0.0

0.0

0.0

0.0

0.0

0.0

6.0

0/0

0/0

0/0

0/0

0/0

0/0

0/0

/1	at New England	1	0	1	2	3	1.0	10.0	0/0	0	0	0
EASO	N TOTALS	14	0	8	12	20	2.5	19.0	0/0	0	1	1
Mod	i ts' 2010 GAME-1	BY-GAN	IE STATIS'	TICS								
Date	Opponent	GP	GS	T	ΑT	TOT	Sacks	Yds	Int/Yds	PD	FF	FR
9/12	MIAMI	1	0	0	0	0	0.0	0.0	0/0	0	0	0
9/19	at Green Bay	1	0	0	0	0	0.0	0.0	0/0	0	0	0
9/26	at New England	1	0	0	0	0	0.0	0.0	0/0	0	0	0
10/3	N.Y. JETS	1	0	0	1	1	0.0	0.0	0/0	0	0	0
10/10	JACKSONVILLE						INACTIVE					
10/24	at Baltimore	1	0	0	1	1	0.5	1.5	0/0	0	0	0
10/31	at Kansas City	1	0	0	0	0	0.0	0.0	0/0	0	0	0
11/7	CHICAGO	1	0	0	1	1	0.0	0.0	0/0	0	0	0
11/14	DETROIT	1	0	0	2	2	0.0	0.0	0/0	0	0	0
11/21	at Cincinnati	1	0	0	0	0	0.0	0.0	0/0	0	0	0
11/28	PITTSBURGH	1	0	1	1	2	0.0	0.0	0/0	0	0	0
12/5	at Minnesota	1	0	0	1	1	0.0	0.0	0/0	0	0	0
12/12	CLEVELAND	1	1	1	2	3	1.0	4.0	0/0	0	1	0

Moa	ts' CAREER	TOTALS										
Year	Team	GP	GS	Т	AT	TOT	Sacks	Yds	Int/Yds	PD	FF	FR
2010	Buffalo	15	4	10	13	23	2.5	13.5	0/0	0	1	0
2011	Buffalo	14	0	8	12	20	2.5	19.0	0/0	0	1	1
2012	Buffalo	14	4	13	5	18	0.0	0.0	0/0	0	0	0
2013	Buffalo	16	12	27	21	48	0.0	0.0	0/0	0	0	0
NFL Tot	tals	59	20	58	51	109	5.0	32.5	0/0	0	2	1

1 N

0.0

0.0

2.5

8.0

0.0

0.0

13.5

Career Special Teams Tackles (32): 10 in '10, 9 in '11, 7 in '12, 6 in '13.

REGULAR-SEASON SINGLE-GAME HIGHS:

11/13 at Dallas

11/20 at Miami

12/4

11/27 at N.Y. Jets

12/11 at San Diego

12/18 MIAMI

12/24 DENVER

12/19 at Miami

SEASON TOTALS

12/26 NEW ENGLAND

at N.Y. Jets

TENNESSEE

Total Tackles: 8, vs. Carolina, 9/15/13; Solo Tackles: 7, vs. Carolina, 9/15/13; Sacks: 1, four times, last at New England, 1/1/12; Sack Yards: 1, at New England, 1/1/12; Forced Fumbles: 1, twice, last vs. Denver, 12/24/11; Fumble Recoveries: 1, vs. Miami, 12/18/11.



DAN MOLLS LB

HEIGHT: 6-0 WEIGHT: 238 COLLEGE: Toledo BORN: Feb. 12, 1991 BIRTHPLACE: North Royalton, Ohio HOW ACQUIRED: FA-'14 NFL EXPERIENCE: 1st year

[0-0/0-0]: Signed a Reserve/Future contract with the Steelers on January 6, 2014...released by the San Diego Chargers on August 30, 2013...originally signed with the Chargers as an undrafted rookie free agent April 27, 2013.

2012

(0-0): Not on an NFL roster.

Appeared in 45 games in his four seasons at Toledo...registered 422 career tackles [173 solo], 30 TFLs, nine sacks (six solo), seven interceptions, seven fumble recoveries and one forced fumble...returned two fumbles for touchdowns...twotime All-MAC selection (2010, '12)...first-team Academic All-America selection in 2012 and a three-time academic All-MAC selection (2010-12)...exercise science major. 2012: Started 12 games for the Rockets... led the nation with 166 tackles, earning him first-team All-MAC honors...first-team Academic All-America selection...earned the Jim Nicholson Award as the team's outstanding player...invited to participate in the Texas vs. Nation All-Star Game following the season...Capital One Academic All-American and Academic All-District 5...Academic All-MAC selection...registered doubledigit tackles in 10 games, recording at least 13 tackles in each of those contests...set a career high with 18 tackles against Eastern Michigan and also registered an interception...finished with 14 tackles, one sack and a pass defensed against Coastal Carolina...registered 14 tackles, one sack and returned a fumble 13 yards for a touchdown at Buffalo...recorded 16 tackles and an interception in consecutive games against Ball State and Northern Illinois. 2011: Started all seven games in which he played, missing six contests due to a leg injury...finished third on the team with 70 tackles and averaged 10.0 tackles per game, which ranked third in the conference...averaged 12.0 tackles per game over the final five games of the season...Academic All-MAC selection...led the team with 12 tackles

vs. Air Force in the Military Bowl despite leaving the game with an injury...registered a season-high 17 tackles against Northern Illinois...finished with 11 stops and two fumble recoveries vs. Western Michigan, returning one of those fumbles 24 yards for a score. 2010: Started all 13 games in which he played...third-team All-MAC selection...recorded 143 tackles, which ranked second on the team and in the conference and 10th nationally...tied for the team lead with three interceptions...Academic All-MAC selection...registered 11 tackles, two interceptions and a sack vs. Ohio, which earned him MAC West Defensive Player of the Week honors...also named honorable mention Linebacker of the Week by College Football Performance Awards and MAC Player of the Week by Rivals.com...registered 10 tackles and one sack vs. Florida International in the Little Caesars Pizza Bowl...recorded a career-high 19 tackles against Northern Illinois...finished with 17 tackles vs. Wyoming...registered 14 tackles and a pair of passes defensed against Central Michigan...finished with 13 tackles and 1.5 TFL against Bowling Green... led all players with 13 tackles vs. Eastern Michigan... finished with six tackles, one sack, one forced fumble, an interception and a pass defensed against Western Michigan. 2009: Played in 12 games and finished sixth on the team with 43 tackles...also registered an interception...finished with a season-high seven stops against Temple.

FERSONAL Graduate of Padua Franciscan High School (Parma, Ohio)...two-time Division II first-team all-state selection as a junior and a senior and a three-time all-district selection...named the district Division II Co-Defensive Player of the Year as a junior after averaging more than 14 tackles per game...rated as the eighth-best inside linebacker in Ohio by Rivals.com...son of Andrew and Linda Molls... his father played defensive back at Kentucky in the early 1980's...Full name: Daniel Francis Molls.



KASHIF MOORE WR

HEIGHT: 5-9 WEIGHT: 180 COLLEGE: Connecticut BORN: Nov. 21, 1988 BIRTHPLACE: Burlington, N.J. HOW ACQUIRED: FA-'13 NFL EXPERIENCE: 1st Year

(0-0/0-0): Signed a Reserve/Future contract with the Steelers on December 31, 2013... signed to the Steelers' practice squad on September 3, 2013...released by the Steelers on August 31, 2013... signed a Reserve/Future contract with the Steelers on January 28, 2013...signed to the Houston Texans' practice squad on January 8, 2013...signed to the San Diego Chargers' practice squad on December 19, 2012... released from the Chargers' practice squad on December 12, 2012...signed to the Chargers' practice squad on October 22, 2012...released by the Indianapolis Colts on September 11, 2012...signed to the Colts' practice squad on September 1, 2012...released by the Colts on August 31, 2012...acquired by the Colts off waivers from the Cincinnati Bengals on August 28, 2012...released by the Bengals on August 27, 2012... originally signed with the Bengals as an undrafted rookie free agent on May 2, 2012.

2013

(0-0): Spent the entire season on the Steelers' practice squad.

2012

(0-0): Spent time on the Texans', Chargers' and Colts' practice squads.

GOLLEGE

Saw action in 50 games for the Huskies... finished with 126 receptions for 1,699 yards and 13 touchdowns...also carried the ball 20 times for 71 yards and a touchdown...won a Big East Conference Championship in two different sports in back-to-back years (2010 football and 2011 outdoor track and field)...was a part of the champion 4x100 meter relay team...majored in economics. 2011: Led the team with 604 receiving yards and five touchdown receptions...finished second on the team with 41 receptions...had three 100-yard receiving performances on the season and two multi-touchdown performances on the season...registered career-highs with eight

catches for 112 yards and two touchdowns against Western Michigan...hauled-in six catches for 106 yards and a touchdown against Pittsburgh...caught seven balls for 110 yards and a touchdown against Louisville...added his first-career rushing touchdown against the Cardinals. 2010: Finished the season as the team's second-leading receiver...recorded 36 catches for 452 yards and four touchdowns...registered at least two receptions in the team's first 10 games...also returned eight kickoffs for 169 yards...registered five catches twice on the season (9/25 vs. Buffalo and 10/9 at Rutgers). 2009: Played in all 13 games for the Huskies, starting three...finished the season with 370 receiving yards on 22 catches, three of which went for scores... caught four passes for 62 yards and a touchdown at West Virginia...had four catches for a season-high 77 yards against Cincinnati...registered two receptions in win at Notre Dame, one of which was a touchdown in the first of two overtimes. 2008: Appeared in all but one contest as a redshirt freshman...finished the season with a team-high 27 receptions for 273 yards... had at least three receptions in five separate games on the season...hauled-in his first career touchdown vs. Rutgers (10/18) on a 46-yard reception. 2007: Redshirted...received Scout Team Player of the Week honors prior to the Cincinnati game on 11/10.

PERSONAL

second-team all-state as a senior...a two-time all-conference and all-county selection...caught 34 passes for 586 yards and three touchdowns as a junior and his team qualified for the South Group 2 state playoffs...member of the 4x100 and the 4x400 relay teams that qualified for the Junior Olympics with the Willingboro track club...son of Jeffrey and Milagros Moore...Full Name: Kashif Hakeem Moore.

Graduate of Burlington Township High



LANCE MOORE WR

HEIGHT - 5-9 WEIGHT - 190 COLLEGE - Toledo BORN - Aug. 31, 1983 BIRTHPLACE - Columbus, Ohio HOW ACQUIRED - FA-'14 NFL EXPERIENCE - 9th year

CAREER HIGHLIGHTS

- Named the New Orleans Saints' Walter Payton Man of the Year in 2012.
- Named to the USA Today's All-Joe Team in 2012.
- From 2005-2013, he recorded the fifth most receptions (346) in the NFL for an undrafted wide receiver.
- Entering the 2014 season, his 346 receptions ranked fourth in Saints' history and were also the most in team history for an undrafted wide receiver.
- Entering the 2014 season, his 4,281 receiving yards were good for sixth-most in Saints' history and his 38 receiving touchdowns rank fifth in team history.
- Recorded a touchdown reception in five consecutive games in 2009 (10/26-11/30), which is tied for the second-longest streak in Saints' history.
- Member of the Saints' Super Bowl XLIV Championship squad, where he scored on a two-point conversion late in the fourth quarter to put the Saints up seven points.
- Entering the 2014 season, he has eight career 100-yard receiving games and seven multitouchdown games.

[101-30/6-1]: Signed a two-year contract with the Steelers on March 21, 2014...re-signed with the Saints on March 7, 2014...re-signed with the Saints on July 29, 2011...re-signed his restricted free agent tender with the Saints on June 19, 2010... re-signed his restricted free agent tender with the Saints on April 22, 2009...signed a Reserve/Future contract with the Saints on January 26, 2007...signed to the Saints' practice squad on October 30, 2006...released by the Saints on October 29, 2006...allocated to the Berlin Thunder of NFL Europe on January 27, 2006...

signed to the Saints' offseason roster on January 3, 2006...signed to the Saints' practice squad on December 15, 2005...released by the Saints on December 12, 2005...signed to the Saints' active roster on November 16, 2005...signed to the Saints' practice squad on September 26, 2005...released by the Cleveland Browns on August 29, 2005...originally signed with the Browns as an undrafted rookie free agent on April 29, 2005.

- [13-5/2-0](N.O.): Played in 13 games, making five starts in the regular season...inactive for three games (Weeks 3-5) due to a hand injury... totaled 37 receptions for 457 yards with two receiving touchdowns in the regular season...saw action in both postseason contests, recording four receptions for 51 yards and his first career postseason receiving touchdown.
- 10/27 at Buffalo: Recorded his first receiving touchdown of the season, a 15-yarder in the first quarter... marked his 37th career receiving touchdown, which put him in a tie for sixth place on the Saints' all-time receiving touchdowns list.
- 11/3 at N.Y. Jets: Totaled a season-high six receptions for 70 yards.
- 12/15 at St. Louis: Tied his season-high with six receptions for a season-best 78 yards.
- 12/29 vs. Tampa Bay: Registered a season-long 44-yard touchdown reception in the first quarter... marked his second receiving touchdown of the season and the 38th of his career...moved into fifth place on the Saints' all-time receiving touchdowns list.
- NFC Wild Card Game 1/4 at Philadelphia: Recorded his first career postseason receiving touchdown, a 24-yarder, which was also the longest postseason reception of his career.

2012 [15-7](N.O.): Saw action in 15 games with seven starts...inactive 10/7 vs. San Diego due to a hamstring injury...recorded 65 receptions for a career-high 1,041 yards with six receiving touch-downs...marked his first career 1,000-yard receiving season...totaled four 100-yard receiving games,

LANCE MOORE

a career-high for a single season...in all four of those contests, he registered 120 or more receiving yards...ranked first on the team with a 16.0 yards per catch average...along with Marques Colston, became just the second duo in team history to each record 1,000 receiving yards in a single season.

- 9/9 vs. Washington: Tied for the team-high with six receptions, led the team with 120 receiving yards and recorded one receiving touchdown...marked his fifth career 100-yard receiving game...his 33-yard touchdown reception gave the Saints the lead midway through the fourth quarter.
- 9/23 vs. Kansas City: Led the team with 70 receiving yards on four receptions...added a nine-yard receiving touchdown in the first quarter.
- 10/21 at Tampa Bay: Led the team and tied a careerhigh with nine receptions for 121 yards...marked his sixth career 100-yard receiving game.
- 11/11 vs. Atlanta: Tied for the team lead with seven receptions for 91 yards.
- 11/18 at Oakland: Recorded two receiving touchdowns (38 yards and 15 yards)...marked his seventh career multi-touchdown game.
- 11/25 vs. San Francisco: Recorded a season-long 43-yard reception.
- 11/29 at Atlanta: Totaled a season-high 123 receiving yards on seven receptions...marked his seventh career 100-yard receiving game.
- 12/16 vs. Tampa Bay: Registered a seven-yard touchdown reception with less than 10 seconds remaining in the first half.
- 12/23 at Dallas: Recorded a six-yard touchdown prior to halftime...marked his sixth receiving touchdown of the season.
- 12/30 vs. Carolina: Totaled 121 yards on four receptions...marked his eighth career 100-yard receiving game...eclipsed the 1,000 receiving yard mark in a single season for the first time in his career.
- 2011 [14-7](N.O.): Played in 14 games with seven starts...missed the season opener (groin) and the season finale (hamstring) due to injury...recorded 52 receptions for 627 yards with eight receiving touchdowns.
- 9/25 vs. Houston: Set a career-high with nine receptions for 88 yards with one touchdown...added a two-point conversion late in the game to help the team to victory.

- 10/30 vs. St. Louis: Led all receivers with seven receptions for 74 yards and one touchdown.
- 11/6 vs. Tampa Bay: Recorded a three-yard touchdown reception.
- 11/28 at N.Y. Giants: Registered two receiving touchdowns (four yards and 10 yards)...marked his fifth career multi-touchdown game.
- 12/4 vs. Detroit: Scored on a 20-yard receiving touchdown late in the first half.
- 12/18 at Minnesota: Recorded his second multitouchdown game of the season and the sixth of his career...added a season-high 91 receiving yards... scored on touchdown receptions of five and 47 yards...marked his seventh and eighth receiving touchdowns on the year.
- 12/26 vs. Atlanta: Totaled two receptions for 53 yards...left the game with a hamstring injury and did not return.
- (16-1/1-0) (N.O.): Saw action in all 16 games with one start...finished second on the team in receptions (66) and receiving yards (763)...led the team with eight receiving touchdowns...also led the team with 21 receptions on third-down, which was tied for eighth in the NFC and 13th in the NFL... added 11 punt returns for 112 yards...recorded at least five receptions in 10 games...in the lone post-season contest, he registered career postseason highs in receptions (4) and receiving yards (49).
- 9/26 vs. Atlanta: Recorded a career-high 149 receiving yards on six receptions with two receiving touch-downs...marked his fourth career 100-yard receiving game and his fourth career multi-touchdown game... his first touchdown reception of 80 yards in the first quarter marked the longest reception of his career...added a 16-yard touchdown reception late in the third quarter...added a career-long 72-yard punt return.
- 10/17 at Tampa Bay: Registered a 41-yard touchdown reception in the first quarter.
- 10/31 vs. Pittsburgh: Totaled a season-best seven receptions for 54 yards, including an eight-yard touchdown reception in the fourth quarter.
- 11/7 at Carolina: Led the team with 77 receiving yards on six receptions...scored on a 36-yard reception in the second quarter.
- 11/25 at Dallas: Registered a 12-yard touchdown reception with less than two minutes remaining in the contest.

LANCE MOORE

- 12/12 vs. St. Louis: Had a game-high 70 receiving yards, including a 31-yard touchdown reception in the third quarter.
- 12/19 at Baltimore: Registered his eighth receiving touchdown of the season, a 15-yarder in the back of the endzone off a tipped pass.
- NFC Wild Card Game 1/8 at Seattle: Recorded postseason highs in receptions (4) and receiving yards (49).

[7-0/3-1](N.O.): Played in seven games... missed nine games [Week 3, Weeks 9-14, Weeks 16-17] due to hamstring and ankle injuries... totaled 14 receptions for 153 yards with two receiving touchdowns...saw action in all three postseason games with one start...registered five receptions for 32 yards and converted a two-point conversion on a reception.

- 10/18 vs. N.Y. Giants: Recorded season highs in receptions (6) and receiving yards (78)...added a 12-yard touchdown reception in the second quarter.
- 12/19 vs. Dallas: Scored on a 12-yard touchdown reception, his second receiving touchdown of the season.
- NFC Divisional Game 1/16 vs. Arizona: Made his postseason debut, recording the first two receptions of his postseason career.
- NFC Championship Game 1/24 vs. Minnesota: Made his first career postseason start.
- Super Bowl XLIV 2/7 vs. Indianapolis: Totaled two receptions for 21 yards...scored on a two-point conversion reception to extend the Saints' lead to 24-17.

2008 [16-6] [N.O.]: Saw action in all 16 games with six starts...registered team-highs in receptions (79), receiving yards (928) and receiving touchdowns (10)...the 79 receptions and 10 receiving touchdowns are also career highs...set a then club record by recorded a receiving touchdown in five straight games (10/26-11/30)...recorded three 100-yard receiving games...posted a career-high three multi-touchdown games...recorded at least five receptions in 10 of the final 14 games.

- 9/28 vs. San Francisco: Recorded his first career 100-yard receiving game (101 yards) and first career multi-touchdown game...scored on touchdown receptions of five and 33 yards.
- 10/26 vs. San Diego: Started his five game receiving touchdown streak with a 30-yard touchdown reception.

- 11/9 at Atlanta: Recorded a 32-yard touchdown reception.
- 11/16 at Kansas City: Registered his second career 100-yard receiving game...had a season-high eight receptions for 102 yards...recorded a 47-yard touchdown reception.
- ◆ 11/24 vs. Green Bay: Recorded back-to-back 100yard receiving games for the first time in his career... recorded his third career 100-yard receiving game... totaled a season-high 115 receiving yards...registered his second career multi-touchdown game... recorded a season-long 70-yard touchdown reception in the first quarter and a 14-yard touchdown reception in the second quarter.
- 11/30 at Tampa Bay: Registered a 13-yard touchdown reception in the second quarter to extend his streak to five straight games with at least one touchdown reception, a then team record.
- 12/28 vs. Carolina: Tied a season-high with eight receptions for 91 yards and two fourth quarter receiving touchdowns...marked his third career multi-touchdown game...scored on touchdown receptions of nine and 13 yards.

[16-4](N.O.): Played in all 16 games for the first time in his career, making four starts... totaled 32 receptions for 302 yards with two touchdowns...led the team with 20 punt returns for 185 yards...ranked 11th in the NFL with a 9.8 yards per punt return average.

- 9/24 vs. Tennessee: Recorded season highs in receptions (6) and receiving yards (54).
- 10/14 at Seattle: Scored his first career touchdown on a seven-yard rush.
- 10/21 vs. Atlanta: Had a season-long 48-yard punt
- 11/4 vs. Jacksonville: Recorded his first career receiving touchdown, an eight-yarder in the second quarter.
- 11/25 at Carolina: Registered his second receiving touchdown of the season, a one-yarder in the second quarter.

2006 (4-0)(N.O.): Saw action in four games (Weeks 2-5)...released on October 29, 2006...signed to the Saint's practice squad on October 30, 2006 and remained there for the rest of the season.

10/1 at Carolina: Recorded his first career reception, a 10-yarder.

LANCE MOORE

2005 (0-0): Spent time on and off the Saints' active roster and practice squad...did not see any action in a game.

Saw action in 50 games...named first-team All-MAC in 2003 and 2004...finished career with 4,146 all-purpose yards and set school records with 222 receptions for 2,776 yards with 25 receiving touchdowns...added 42 kickoff returns for 902 yards and 399 yards and two touchdowns on punt returns...is the only player in school history to gain more than 1,000 receiving yards twice...set a school record with 14 receiving touchdowns as a senior... majored in business.

PERSONAL Attended Westerville South High School (Westerville, Ohio)...set state high school records for receptions (103) and touchdown

receptions (24) as a senior...inducted into the University of Toledo's Athletic Hall of Fame in 2011...brother, Nick, also played wide receiver at Toledo and currently plays for the Winnipeg Blue Bombers of the CFL, and also spent time with the CFL's British Columbia Lions, the Minnesota Vikings, New England Patriots and St. Louis Rams...has partnered with the United Way and several of his past Saints teammates to have several homes in New Orleans built for families in need...has hosted charity softball events in recent years to benefit his foundation, and in 2013 participated with his teammates in a Thanksgiving turkey giveaway at the Dryades YMCA and a team Christmas bike and toy giveaway with the Marines at the Saints' practice facility...has participated in the Saints' "Random Acts of Kindness" tour, handing out gift cards and prizes at Chevron, Verizon, McDonalds and local schools...son of Debra and Roderick Moore...Full name: Lance Andrew Moore.

				RE	CEIVING					RL	JSHING		
Date	Opponent	GP	GS	Att	Yds	Avg	Lg	TD	No	Yds	Avg	Lg	
9/8	ATLANTA	1	1	2	23	11.5	16	0	0	0	0.0	0	
9/15	at Tampa Bay	1	1	1	15	15.0	15	0	0	0	0.0	0	
9/22	ARIZONA	1	0	1	6	6.0	6	0	0	0	0.0	0	
9/30	MIAMI						I N	ACTIVE					
10/6	at Chicago						IN.	ACTIVE					
10/13	at New England						I N	ACTIVE					
10/27	BUFFALO	1	0	3	34	11.3	15t	1	0	0	0.0	0	
1/3	at N.Y. Jets	1	0	6	70	11.3	25	0	0	0	0.0	0	
1/10	DALLAS	1	0	1	14	14.0	14	0	0	0	0.0	0	
1/17	SAN FRANCISCO	1	0	3	23	7.7	16	0	0	0	0.0	0	
1/21	at Atlanta	1	0	2	22	11.0	17	0	0	0	0.0	0	
2/2	at Seattle	1	1	2	12	6.0	7	0	0	0	0.0	0	
2/8	CAROLINA	1	1	3	40	13.3	21	0	0	0	0.0	0	
2/15	at St. Louis	1	0	6	78	13.0	30	0	0	0	0.0	0	
2/22	at Carolina	1	1	3	47	15.7	21	0	0	0	0.0	0	
12/29	TAMPA BAY	1	0	4	73	18.9	44t	1	0	0	0.0	0	
EASO	N TOTALS	13	5	37	457	12.4	44t	2	0	0	0.0	0	i
POST	SEASON												Ī
1/4	at Philadelphia	1	0	2	31	15.5	24t	1	0	0	0.0	0	-
L/11	at Seattle	1	0	2	20	10.0	11	0	0	0	0.0	0	
	EASON TOTALS	2	0	4	51	12.8	24t	1	0	0	0.0	0	
00.0	LASON TOTALS						L-74	=					_
			FC	Yds	NT RETU	KNS Lg	TD		No	Yds	CKOFF RE Avg	Lg Lg	
late	Oppopent	Nο									0.0	0	
	Opponent	No n				n	Λ		n	n		U	
9/8-9/	15	0	0	0	0.0	0	0		0	0		n	
9/8-9/ 9/22	15 ARIZONA					0	0	ACTIVE	0	0	0.0	0	
9/8-9/ 9/22 9/30	15 ARIZONA MIAMI	0	0	0	0.0	-	0 IN	ACTIVE	_	-		0	
9/8-9/ 9/22 9/30 10/6	ARIZONA MIAMI at Chicago	0	0	0	0.0	-	O IN	ACTIVE	_	-		0	
9/8-9/ 9/22 9/30 10/6 10/13	ARIZONA MIAMI at Chicago at New England	0	0	0	0.0	0	0 IN: IN:		0	0	0.0		
Date 9/8-9/ 9/22 9/30 10/6 10/13 10/27	ARIZONA MIAMI at Chicago at New England BUFFALO	0 0	0 0	0 0	0.0	0	0 IN: IN: O	ACTIVE	0	0	0.0	0	
3/8-9/ 3/22 3/30 10/6 10/13 10/27	ARIZONA MIAMI at Chicago at New England BUFFALO at N.Y. Jets	0 0	0 0 0 3	0 0	0.0 0.0 0.0	0 0	0 IN IN IN	ACTIVE	0 0	0	0.0	0	
9/8-9/ 9/22 9/30 10/6 10/13 10/27 11/3	ARIZONA MIAMI at Chicago at New England BUFFALO at N.Y. Jets DALLAS	0 0 0 0 0 0	0 0 0 3 0	0 0 0 0 0 0	0.0 0.0 0.0 0.0 0.0	0 0 0	0 IN IN IN 0 0	ACTIVE	0 0 0	0 0 0	0.0 0.0 0.0 0.0	0 0 0	
9/8-9/ 9/22 9/30 10/6 10/13 10/27 11/3 11/10	ARIZONA MIAMI at Chicago at New England BUFFALO at N.Y. Jets	0 0	0 0 0 3	0 0	0.0 0.0 0.0	0 0	0 IN IN IN	ACTIVE	0 0	0	0.0	0	

LANCE MOORE

Mod	re's 2013 GAM	E-BY-0	GAME ST	TATISTICS	S (Continue	ed)						
POSTS	SEASON											
				PU		KI	CKOFF RE	TURNS				
Date	Opponent	FC	No	Yds	Avg	Lg	TD					
1/4	at Philadelphia	0	0	0	0.0	0	0	0	0	0.0	0	0
1/11	at Seattle	0	0	0	0.0	0	0	0	0	0.0	0	0
POSTS	EASON TOTALS	0	0	0	0.0	0	0	0	0	0.0	0	0

				R	ECEIVING					RI	JSHING		
Date	Opponent	GP	GS	Att	Yds	Avg	Lg	TD	No	Yds	Avg	Lg	TD
9/9	WASHINGTON	1	1	6	120	20.0	33t	1	0	0	0.0	0	0
9/16	at Carolina	1	1	2	30	15.0	17	0	0	0	0.0	0	0
9/23	KANSAS CITY	1	1	4	70	17.5	34	1	0	0	0.0	0	0
9/30	at Green Bay	1	0	7	67	9.6	19	0	0	0	0.0	0	0
10/7	SAN DIEGO						IN	ACTIVE					
10/21	at Tampa Bay	1	0	9	121	13.4	35	0	0	0	0.0	0	0
10/28	at Denver	1	1	3	25	8.3	12	0	0	0	0.0	0	0
11/5	PHILADELPHIA	1	0	2	61	30.5	38	0	0	0	0.0	0	0
11/11	ATLANTA	1	1	7	91	16.3	29	0	0	0	0.0	0	0
11/18	at Oakland	1	0	2	53	26.5	38t	2	0	0	0.0	0	0
11/25	SAN FRANCISCO	1	0	3	61	20.3	43	0	0	0	0.0	0	0
11/29	at Atlanta	1	0	7	123	17.6	32	0	0	0	0.0	0	0
12/9	at N.Y. Giants	1	0	1	26	26.0	26	0	0	0	0.0	0	0
12/16	TAMPA BAY	1	1	4	42	10.5	16	1	0	0	0.0	0	0
12/23	at Dallas	1	0	4	30	7.5	11	1	0	0	0.0	0	0
12/30	CAROLINA	1	1	4	121	30.3	51	0	0	0	0.0	0	0
SEASON	I TOTALS	15	7	65	1,041	16.0	51	6	0	0	0.0	0	0
				P	UNT RETU	RNS				KI	CKOFF RE	TURNS	
Date	Opponent	No	FC	Yds	Avg	Lg	TD		No	Yds	Avg	Lg	TD
9/9-9/3	80	0	0	0	0.0	0	0		0	0	0.0	0	0
10/7	SAN DIEGO						IN	ACTIVE					
10/21-1	10/28	0	0	0	0.0	0	0		0	0	0.0	0	0
11/5	PHILADELPHIA	1	1	5	5.0	5	0		0	0	0.0	0	0
11/11	ATLANTA	0	2	0	0.0	0	0		0	0	0.0	0	0
11/18-	12/30	0	0	0	0.0	0	0		0	0	0.0	0	0
	I TOTALS	1	3	5	5.0	5	0		0	0	0.0	0	0

				RE	CEIVING					RI	JSHING		
Date	Opponent	GP	GS	Att	Yds	Avg	Lg	TD	No	Yds	Avg	Lg	TD
9/8	at Green Bay						IN.	ACTIVE					
9/18	CHICAGO	1	1	1	6	6.0	6	0	0	0	0.0	0	0
9/25	HOUSTON	1	0	9	88	9.8	16t	1	0	0	0.0	0	0
10/2	at Jacksonville	1	1	5	50	10.0	21	0	0	0	0.0	0	0
10/9	at Carolina	1	1	3	30	10.0	13	0	0	0	0.0	0	0
10/16	at Tampa Bay	1	1	2	46	23.0	40	0	0	0	0.0	0	0
10/23	INDIANAPOLIS	1	0	3	44	14.7	26	0	0	0	0.0	0	0
10/30	at St. Louis	1	0	7	74	10.6	17	1	0	0	0.0	0	0
11/6	TAMPA BAY	1	0	3	20	6.7	11	1	0	0	0.0	0	0
11/13	at Atlanta	1	0	1	28	28.0	28	0	0	0	0.0	0	0
11/28	N.Y. GIANTS	1	1	5	54	10.8	20	2	0	0	0.0	0	0
12/4	DETROIT	1	0	2	23	11.5	20t	1	0	0	0.0	0	0
12/11	at Tennessee	1	1	4	20	5.0	7	0	0	0	0.0	0	0
12/18	at Minnesota	1	0	5	91	18.2	47t	2	0	0	0.0	0	0
12/26	ATLANTA	1	1	2	53	26.5	38	0	0	0	0.0	0	0
1/1	CAROLINA						IN	ACTIVE					
SEASO	N TOTALS	14	7	52	627	12.1	47t	8	0	0	0.0	0	0

LANCE MOORE

Mod	ore's 2011 GAME	-BY-	GAME S										
	0	No	FC	P Yds	UNT RETU		TD		No	KII Yds	CKOFF RE		
)ate 1/8	Opponent at Green Bay	NO	rt.	ius	Avg	Lg		ACTIVE	NU	ius	Avg	Lg	
// 0 1/18-1	J	0	0	0	0.0	0	0	MCIIVE	0	0	0.0	0	
/10-1	CAROLINA	Ü	U	Ū	0.0	Ü		ACTIVE	U	U	0.0	Ü	
	N TOTALS	0	0	0	0.0	0	0	ACTIVE	0	0	0.0	0	
	ore's 2010 GAME	DV	CAME C.	TATICTIO									
WUL	ITE S ZUTU GAME	-101-	UAMES		ECEIVING					PI	JSHING		
ate	Opponent	GP	GS	Att	Yds	Avg	Lg	TD	No	Yds	Avg	Lg	
/9	MINNESOTA	1	0	3	23	7.7	12	0	0	0	0.0	0	
/20	at San Francisco		0	0	0	0.0	0	0	0	0	0.0	0	
3/26	ATLANTA	1	0	6	149	24.8	80t	2	0	0	0.0	0	
.0/3	CAROLINA	1	0	5	37	7.4	11	1	0	0	0.0	0	
0/10		1	0	1	8	8.0	8	0	0	0	0.0	0	
0/17	at Tampa Bay	1	0	2	57	28.5	41t	1	0	0	0.0	0	
.0/24		1	0	5	43	8.6	14	0	0	0	0.0	0	
.0/24		1	0	7	54	7.7	18	1	0	0	0.0	0	
LU/31 L1/7	at Carolina	1	0	6	77	12.8	36	0	0	0	0.0	0	
			0										
1/21		1		3	43	14.3	29	0	0	0	0.0	0	
11/25		1	0	5	39	7.8	12t	1	0	0	0.0	0	
12/5	at Cincinnati	1	1	6	36	6.0	9	0	0	0	0.0	0	
12/12		1	0	5	70	14.0	31t	1	0	0	0.0	0	
12/19		1	0	2	26	13.0	15t	1	0	0	0.0	0	
12/27		1	0	4	48	12.0	18	0	0	0	0.0	0	
1/2	TAMPA BAY	1	0	6	53	8.8	21	0	0	0	0.0	0	
EASO	N TOTALS	16	1	66	763	11.6	80t	8	0	0	0.0	0	
	SEASON												
L/8	at Seattle	1	0	4	49	12.3	18	0	0	0	0.0	0	
POSTS	EASON TOTALS	1	0	4	49	12.3	18	0	0	0	0.0	0	
					UNT RETU						CKOFF RE		
Date		No	FC	Yds	Avg	Lg	TD		No	Yds	Avg	Lg	
9/9-9/		0	0	0	0.0	0	0		0	0	0.0	0	
9/26	ATLANTA	1	3	72	72.0	72	0		0	0	0.0	0	
10/3	CAROLINA	3	1	12	4.0	10	0		0	0	0.0	0	
10/10	at Arizona	0	2	0	0.0	0	0		0	0	0.0	0	
10/17	at Tampa Bay	1	0	(-3)	(-3.0)	(-3)	0		0	0	0.0	0	
10/24	CLEVELAND	2	1	(-1)	(-1.0)	5	0		0	0	0.0	0	
0/31	PITTSBURGH	1	3	17	17.0	17	0		0	0	0.0	0	
11/7	at Carolina	3	2	15	5.0	11	0		0	0	0.0	0	
11/21	SEATTLE	0	2	0	0.0	0	0		0	0	0.0	0	
11/25	-12/19	0	0	0	0.0	0	0		0	0	0.0	0	
12/27	at Atlanta	0	2	0	0.0	0	0		0	0	0.0	0	
1/2	TAMPA BAY	0	0	0	0.0	0	0		0	0	0.0	0	
EASO	N TOTALS	11	16	112	10.2	72	0		0	0	0.0	0	
	SEASON												
L/8	at Seattle	2	2	11	5.5	8	0		0	0	0.0	0	
OSTS	EASON TOTALS	2	2	11	5.5	8	0		0	0	0.0	0	
Mod	re's 2009 GAME	-BY-	GAME S	TATISTIC	CS								Į
				R	ECEIVING						JSHING		
Date	Opponent	GP	GS	Att	Yds	Avg	Lg	TD	No	Yds	Avg	Lg	
9/13	DETROIT	1	0	2	38	19.0	20	0	0	0	0.0	Ō	
	at Philadelphia	1	0	0	0	0.0	0	0	0	0	0.0	0	
3/20								ACTIVE					
3/27	at Buffalo	1	Ω	1	1	1.0			0	0	0.0	0	
9/27 L0/4	at Buffalo N.Y. JETS	1	0	1	1 78	1.0 13.0	1	0	0		0.0		
9/27 L0/4 L0/18	at Buffalo N.Y. JETS N.Y. GIANTS	1	0	6	78	13.0	1 22	0 1	0	0	0.0	0	
9/20 9/27 10/4 10/18 10/25 11/2	at Buffalo N.Y. JETS N.Y. GIANTS						1	0					

INACTIVE

11/8 CAROLINA

FOOTBALL STAFF

Date

9/7

9/14

9/21

9/28

10/6

Opponent

TAMPA BAY

at Denver

MINNESOTA

10/12 OAKLAND

at Washington

SAN FRANCISCO

No FC

1 2

0

0 0

0 1

0 1

0 1

0

Yds

10 10.0

0 0.0

0 0.0

0 0.0

0 0.0

0 0.0

Avg

Lg 10

0

0

0

0

0

TD

0

0

0

0

0

0

No

0

1

0

0

0

0

Yds

0

36

0

0

0

0

Avg

0.0

36.0

0.0

0.0

0.0

0.0

Lg 0 TD

36

0 0

0 0

0 0

0

0 0

0

LANCE MOORE

	re's 2009 GAME									-	ICHINC		
Date	0	GP	GS		CEIVING	A		TD	N-	Yds	JSHING		TE
11/15	Opponent at St. Louis	GP	65	Att	tas	Avg	Lg	ACTIVE	No	tas	Avg	Lg	11
11/22	at Tampa Bay							ACTIVE					
11/22	NEW ENGLAND							ACTIVE					
12/6	at Washington							ACTIVE					
12/13			_		_			ACTIVE					
12/19		1	0	1	7	7.0	7t	1	0	0	0.0	0	(
	TAMPA BAY							ACTIVE					
1/3	at Carolina							ACTIVE	_				
SEASO	N TOTALS	7	0	14	153	10.9	22	2	0	0	0.0	0	(
POSTS	EASON												
1/16	ARIZONA	1	0	2	6	3.0	7	0	0	0	0.0	0	(
1/24	MINNESOTA	1	1	1	5	5.0	5	0	0	0	0.0	0	- (
2/7	vs. Indianapolis	1	0	2	21	10.5	21	0	0	0	0.0	0	(
POSTSI	EASON TOTALS	3	1	5	32	6.4	21	0	0	0	0.0	0	- (
				D.	NIT DETI	DUC				1/1	OVOEE DE	TUDNO	
Data	0	No	FC	Yds	INT RETU		TD		No	Yds	CKOFF RE		TI
Date 9/13-9	Opponent	NO	0	1 as	Avg O	Lg 0.0	0	0	NO 0	1 as	Avg 0.0	Lg O	11
			U	U	U	0.0	-	_	U	U	U.U	U	·
9/27	at Buffalo	^	0	0	0.0	0	0	ACTIVE	•	•	0.0	0	,
10/4-1		0	0	0	0.0	0	-		0	0	0.0	0	(
	at Miami	0	1	0	0.0	0	0		0	0	0.0	0	- 1
11/2	ATLANTA	0	1	0	0.0	0	0		0	0	0.0	0	(
11/8	CAROLINA	0	0	0	0.0	0	0		0	0	0.0	0	(
11/15-								ACTIVE					
	DALLAS	1	0	0	0.0	0	0		0	0	0.0	0	(
12/27-								ACTIVE					
SEASO	N TOTALS	1	2	0	0.0	0	0		0	0	0.0	0	(
POSTS	EASON												
1/16-2			0	0	0	0.0	0	0	0	0	0.0	0	(
POSTSI	EASON TOTALS	0	0	0	0.0	0	0		0	0	0.0	0	(
Moo	re's 2008 GAME	-BY-	GAME S	TATISTIC	S								
				DE	CEIVING					DI	JSHING		
Date	Opponent	GP	GS	Att	Yds	Avg	Lg	TD	No	Yds	Avg	Lg	TI
9/7	TAMPA BAY	1	0	2	17	8.5	- g	0	0	0	0.0	0 -8	(
9/14	at Washington	1	0	1	7	7.0	7	0	0	0	0.0	0	
	at Washington at Denver	1	0	7	78	7.U 11.1	18	0	0	0	0.0	0	
		1	1	7	101	11.1	18 33t	2	0	0	0.0	0	
9/28	SAN FRANCISCO												
9/28 10/6	MINNESOTA	1	1	5	31	6.2	12	0	0	0	0.0	0	(
9/21 9/28 10/6 10/12 10/19	MINNESOTA OAKLAND												(

				RE	CEIVING					RL	JSHING		
Date	Opponent	GP	GS	Att	Yds	Avg	Lg	TD	No	Yds	Avg	Lg	TD
9/7	TAMPA BAY	1	0	2	17	8.5	9	0	0	0	0.0	0	0
9/14	at Washington	1	0	1	7	7.0	7	0	0	0	0.0	0	0
9/21	at Denver	1	0	7	78	11.1	18	0	0	0	0.0	0	0
9/28	SAN FRANCISCO	1	1	7	101	14.4	33t	2	0	0	0.0	0	0
10/6	MINNESOTA	1	1	5	31	6.2	12	0	0	0	0.0	0	0
10/12	OAKLAND	1	1	7	97	13.9	27	0	0	0	0.0	0	0
10/19	at Carolina	1	1	3	10	3.3	4	0	0	0	0.0	0	0
10/26	SAN DIEGO	1	1	6	90	15.0	31	1	0	0	0.0	0	0
11/9	at Atlanta	1	0	6	76	12.7	32t	1	0	0	0.0	0	0
11/16	at Kansas City	1	1	8	102	12.8	47t	1	0	0	0.0	0	0
11/24	GREEN BAY	1	0	5	115	23.0	70t	2	0	0	0.0	0	0
11/30	at Tampa Bay	1	0	2	15	7.5	13t	1	0	0	0.0	0	0
12/7	ATLANTA	1	0	3	35	11.7	15	0	0	0	0.0	0	0
12/11	at Chicago	1	0	5	27	5.4	9	0	0	0	0.0	0	0
12/21	at Detroit	1	0	4	36	9.0	17	0	0	0	0.0	0	0
12/28	CAROLINA	1	0	8	91	11.4	20	2	0	0	0.0	0	0
SEASON	N TOTALS	16	6	79	928	11.7	70t	10	0	0	0.0	0	0
				PU	NT RETU	RNS				KI	KOFF RE	URNS	

LANCE MOORE

Moo	re's 2008 GAM	E-BY-	GAME S	TATISTIC	S (Continu	ied)						
				PL	JNT RETU	RNS			К	ICKOFF RE	TURNS	
Date	Opponent	No	FC	Yds	Avg	Lg	TD	No	Yds	Avg	Lg	TD
10/19	at Carolina	1	0	11	11.0	11	0	0	0	0.0	0	0
10/26	SAN DIEGO	0	2	0	0.0	0	0	0	0	0.0	0	0
11/9	at Atlanta	0	3	0	0.0	0	0	0	0	0.0	0	0
11/16	at Kansas City	0	2	0	0.0	0	0	0	0	0.0	0	0
11/24	GREEN BAY	1	0	11	11.0	11	0	0	0	0.0	0	0
11/30	at Tampa Bay	0	0	0	0.0	0	0	0	0	0.0	0	0
12/7	ATLANTA	0	0	0	0.0	0	0	0	0	0.0	0	0
12/11	at Chicago	1	0	2	2.0	2	0	0	0	0.0	0	0
12/21	at Detroit	2	1	6	3.0	6	0	0	0	0.0	0	0
12/28	CAROLINA	0	0	0	0.0	0	0	0	0	0.0	0	0
SEASON	N TOTALS	6	13	40	6.7	11	0	1	36	36.0	36	0
Moo	re's 2007 GAM	E-BY-	GAME S	TATISTIC	S							

				RE	CEIVING					R	USHING		
Date	Opponent	GP	GS	Att	Yds	Avg	Lg	TD	No	Yds	Avg	Lg	TD
9/6	at Indianapolis	1	0	0	0	0.0	0	0	0	0	0.0	0	0
9/16	at Tampa Bay	1	0	3	46	15.3	22	0	0	0	0.0	0	0
9/24	TENNESSEE	1	0	6	54	9.0	17	0	0	0	0.0	0	0
10/7	CAROLINA	1	0	3	32	10.7	16	0	0	0	0.0	0	0
10/14	at Seattle	1	1	3	35	11.7	20	0	0	0	0.0	0	0
10/21	ATLANTA	1	0	1	10	10.0	10	0	0	0	0.0	0	0
10/28	at San Francisco	1	0	1	10	10.0	10	0	0	0	0.0	0	0
11/4	JACKSONVILLE	1	0	3	26	8.7	13	1	0	0	0.0	0	0
11/11	ST. LOUIS	1	0	1	12	12.0	12	0	0	0	0.0	0	0
11/18	at Houston	1	1	0	0	0.0	0	0	0	0	0.0	0	0
11/25	at Carolina	1	1	3	16	5.3	10	1	0	0	0.0	0	0
12/2	TAMPA BAY	1	0	2	18	9.0	14	0	0	0	0.0	0	0
12/10	at Atlanta	1	0	2	14	7.0	7	0	0	0	0.0	0	0
12/16	ARIZONA	1	1	0	0	0.0	0	0	0	0	0.0	0	0
12/23	PHILADELPHIA	1	0	3	28	9.3	12	0	0	0	0.0	0	0
12/30	at Chicago	1	0	1	1	1.0	1	0	0	0	0.0	0	0
SEASON	N TOTALS	16	4	32	302	9.4	22	2	0	0	0.0	0	0

		PUNT RETURNS							K	ICKOFF RE	TURNS	
Date	Opponent	No	FC	Yds	Avg	Lg	TD	No	Yds	Avg	Lg	TD
9/6	at Indianapolis	1	1	30	30.0	30	0	3	65	21.7	30	0
9/16	at Tampa Bay	0	2	0	0.0	0	0	3	50	16.7	21	0
9/24	TENNESSEE	0	1	0	0.0	0	0	3	54	18.0	25	0
10/7	CAROLINA	2	1	11	5.5	8	0	0	0	0.0	0	0
10/14	at Seattle	0	2	0	0.0	0	0	0	0	0.0	0	0
10/21	ATLANTA	2	3	55	27.5	48	0	0	0	0.0	0	0
10/28	at San Francisco	4	1	25	6.3	18	0	0	0	0.0	0	0
11/4	JACKSONVILLE	2	0	11	5.5	7	0	0	0	0.0	0	0
11/11	ST. LOUIS	1	0	8	8.0	8	0	0	0	0.0	0	0
11/18	at Houston	1	0	9	9.0	9	0	0	0	0.0	0	0
11/25	at Carolina	2	1	12	6.0	7	0	0	0	0.0	0	0
12/2	TAMPA BAY	0	1	0	0.0	0	0	5	83	16.6	32	0
12/10	at Atlanta	1	2	0	0.0	0	0	0	0	0.0	0	0
12/16	ARIZONA	1	0	0	0.0	0	0	0	0	0.0	0	0
12/23	PHILADELPHIA	1	0	8	8.0	8	0	3	66	22.0	31	0
12/30	at Chicago	2	0	16	8.0	16	0	0	0	0.0	0	0
SEASON	N TOTALS	20	15	185	9.3	48	0	17	318	18.7	32	0

Mod	Moore's 2006 GAME-BY-GAME STATISTICS													
				RE	CEIVING					RI	JSHING			
Date	Opponent	GP	GS	Att	Yds	Avg	Lg	TD	No	Yds	Avg	Lg	TD	
9/10	at Cleveland						IN	ACTIVE						
9/17	at Green Bay	1	0	0	0	0.0	0	0	0	0	0.0	0	0	
9/25	ATLANTA	1	0	0	0	0.0	0	0	0	0	0.0	0	0	
10/1	at Carolina	1	0	1	10	10.0	10	0	0	0	0.0	0	0	

FOOTBALL STAFF

LANCE MOORE

				RE	CEIVING				F	RUSHING		
Date	Opponent	GP	GS	Att	Yds	Avg	Lg T	D No	Yds	Avg	Lg	TD
10/8	TAMPA BAY	1	0	0	0	0.0	0	0 0	0	0.0	0	0
10/15	PHILADELPHIA						INACT	IVE				
10/29-	12/31						PRACTICE	SQUAD				
SEASO	N TOTALS	4	0	1	10	10.0	10	0 0	0	0.0	0	0
					к	ICKOFF RE	TURNS					
Date	Opponent	No	FC	Yds	Avg	Lg	TD	No	Yds	Avg	Lg	TD
9/10	at Cleveland						INACT	IVE				
9/17	at Green Bay	2	0	28	14.0	25	0	C	0	0.0	0	0
9/25	ATLANTA	1	1	11	11.0	11	0	C	0	0.0	0	0
10/1	at Carolina	2	1	3	1.5	4	0	C	0	0.0	0	0
	TAMPA BAY	1	0	3	3.0	3	0	C	0	0.0	0	0
10/8							INACT	IVE				
10/8 10/15	PHILADELPHIA											
							PRACTICE	SQUAD				

IVIUU	re's 2005 GAM	-0.)0	IAME 9	AIISIIG)								
				RE	CEIVING					RL	JSHING		
Date	Opponent	GP	GS	Att	Yds	Avg	Lg	TD	No	Yds	Avg	Lg	TD
9/26-1	1/16						PRACTI	CE SQUAD					
11/20	at New England						INA	CTIVE					
11/27	at N.Y. Jets						INA	CTIVE					
12/4	TAMPA BAY						INA	CTIVE					
12/15-	15-1/1						PRACTI	CE SQUAD					
SEASO	ASON TOTALS 0 0 0 0.0					0.0	0	0	0	0	0.0	0	0
				PU	NT RETUR	RNS				KI	CKOFF RE	TURNS	
Date	Opponent	No	FC	Yds	Avg	Lg	TD		No	Yds	Avg	Lg	TD
9/26-1	1/16				_	_	PRACTI	CE SQUAD			_	_	
11/20	at New England						INA	CTIVE					
11/27	at N.Y. Jets INACTIVE												
12/4 TAMPA BAY							INA	CTIVE					
12/15-	1/1						PRACTI	CE SQUAD					
	N TOTALS	0	0	0	0.0	0	0		0	0	0.0	0	0

Moore's CAREER TOTALS

REGULAR SEASON

				R		RU	JSHING						
Year	Team	GP	GS	Rec	Yds	Avg	Lg	TD	No	Yds	Avg	Lg	TD
2005	New Orleans	0	0	0	0	0.0	0	0	0	0	0.0	0	0
2006	New Orleans	4	0	1	10	10.0	10	0	0	0	0.0	0	0
2007	New Orleans	16	4	32	302	9.4	22	2	0	0	0.0	0	0
2008	New Orleans	16	6	79	928	11.7	70t	10	0	0	0.0	0	0
2009	New Orleans	7	0	14	153	10.9	22	2	0	0	0.0	0	0
2010	New Orleans	16	1	66	763	11.6	80t	8	0	0	0.0	0	0
2011	New Orleans	14	7	52	627	12.1	47t	8	0	0	0.0	0	0
2012	New Orleans	15	7	65	1,041	16.0	51	6	0	0	0.0	0	0
2013	New Orleans	13	5	37	457	12.4	44t	2	0	0	0.0	0	0
NFL To	tals	101	30	346	4,281	12.4	80t	38	0	0	0.0	0	0

					K	ICKOFF RE	TURNS					
Date	Opponent	No	FC	Yds	Avg	Lg	TD	No	Yds	Avg	Lg	TD
2005	New Orleans	0	0	0	0.0	0	0	0	0	0.0	0	0
2006	New Orleans	6	2	45	7.5	25	0	0	0	0.0	0	0
2007	New Orleans	20	15	185	9.3	48	0	17	318	18.7	32	0
2008	New Orleans	6	13	40	6.7	11	0	1	36	36.0	36	0
2009	New Orleans	1	2	0	0.0	0	0	0	0	0.0	0	0
2010	New Orleans	11	16	112	10.2	72	0	0	0	0.0	0	0
2011	New Orleans	0	0	0	0.0	0	0	0	0	0.0	0	0
2012	New Orleans	1	3	5	5.0	5	0	0	0	0.0	0	0
2013	New Orleans	2	3	0	0.0	0	0	0	0	0.0	0	0
NFL To	NFL Totals		54	387	8.2	72	0	18	354	19.7	36	0

LANCE MOORE

Moore's CAREER TOTALS (Continued)

Additional Statistics: Has two career rushing attempts for seven yards and one touchdown; carried one time for seven yards and one touchdown at Seattle on 10/14/07; carried once for no gain at Houston on 11/18/07...threw an interception on his only career pass attempt vs. Green Bay on 11/24/08...has two career two-point conversions, both of which came on 9/25/11 vs. Houston.

POSTSEASON

				RE	CEIVING					RI	JSHING		
Year	Team	GP	GS	Rec	Yds	Avg	Lg	TD	No	Yds	Avg	Lg	TD
2009	New Orleans	3	1	5	32	6.4	21	0	0	0	0.0	0	0
2010	New Orleans	1	0	4	49	12.3	18	0	0	0	0.0	0	0
2013	New Orleans	2	0	4	51	12.8	24t	1	0	0	0.0	0	0
NFL To	NFL Totals 6 1 13 132 10.2 24t 1									0	0.0	0	0
			VI	LKUEE DE.	TUDNE								

	PUNT RETURNS								KI	CKOFF RE	TURNS	
Date	Opponent	No	FC	Yds	Avg	Lg	TD	No	Yds	Avg	Lg	TD
2009	New Orleans	0	0	0	0.0	0	0	0	0	0.0	0	0
2010	New Orleans	2	2	11	5.5	8	0	0	0	0.0	0	0
2013	New Orleans	0	0	0	0.0	0	0	0	0	0.0	0	0
NFL To	NFL Totals		2	11	5.5	8	0	0	0	0.0	0	0

REGULAR-SEASON SINGLE-GAME HIGHS:

Receptions: 9, twice, last at Tampa Bay, 10/21/12; Receiving Yards: 149, vs. Atlanta, 9/26/10; Receiving Avg. [Min. 4 Rec.]: 30.3, vs. Carolina, 12/30/12; Receiving Long: 80t, vs. Atlanta, 9/26/10; Receiving Touchdowns: 2, seven times, last at 0akland, 11/18/12; 25+ Yard Receptions: two, four times, last vs. Carolina, 12/30/12; Rushing Attempts: 1, twice, last at Houston, 12/18/07; Rushing Yards: 7, at Seattle, 10/14/07; Rushing Long: 7t, at Seattle, 10/14/07; Rushing Touchdowns: 1, at Seattle, 10/14/07.



DEREK MOYE WR

HEIGHT: 6-5
WEIGHT: 210
COLLEGE: Penn State
BORN: August 12, 1988

BIRTHPLACE: Rochester, Pa. HOW ACQUIRED: FA-'12 NFL EXPERIENCE: 2nd year

(7-0/0-0): Signed a Reserve/Future contract with the Steelers on January 2, 2013...signed to the Steelers' practice squad on December 12, 2012... released by the Steelers on December 4, 2012...signed to the Steelers' practice squad on November 7, 2012... released by the New Orleans Saints on August 27, 2012...acquired by the Saints off waivers from the Miami Dolphins on June 13, 2012...released by the Dolphins on June 12, 2012...originally signed with the Dolphins as undrafted rookie free agent on May 4, 2012.

2013 (7-0): Saw action in seven games and was inactive for nine contests...made his NFL debut 9/8 vs. Tennessee.

 9/16 at Cincinnati: Recorded his first career reception and receiving touchdown, a one-yarder from QB Ben Roethlisberger that tied the game 10-10 in the second quarter. 10/20 vs. Baltimore: Recorded a career-long 19-yard reception.

2012

(0-0): Spent time on the Steelers' practice squad.

Enjoyed a standout career as a three-year starter at Penn State...three-time honorable mention All-Big Ten performer...finished career with nearly 2,400 receiving yards on 144 receptions... hauled in 18 career receiving touchdowns...started every game but two in his final three seasons...majored in park and tourism management. 2011: Started 10 of 11 games...led the team with 40 catches for 654 yards and three touchdowns...also returned four punts for 64 yards...caught a season-high seven passes for 112 yards in victory at Temple...made a pair of touchdown grabs against Eastern Michigan to go along with 6 catches for 65 yards...finished with a game-high 158

DEREK MOYE

yards receiving on six catches, including a touchdown at Indiana...the 158 yards were also a season-high for Penn State receivers. 2010: Started all 13 games... finished the season with 53 receptions for 885 yards and eight touchdowns...also recorded two carries for 38 yards...had at least one touchdown catch in seven of the final eight contests...finished second in the conference with a 16.7 yards per catch average...an honorable mention All-Big Ten selection...hauled in three passes for 106 yards and a touchdown against Illinois... caught three passes for a game-high 72 yards in win over Michigan...totaled a team-high six receptions for 90 yards and a score against Indiana...caught five balls for 65 yards and one touchdown in Michigan State contest and also forced and recovered the first fumble of his career on special teams...nabbed a game-high five passes for 79 yards and one touchdown in the Outback Bowl against Florida. 2009: Started all 13 games...led the team with 48 catches for 785 yards and six touchdowns...his 16 receptions of at least 20 yards was also tops on the team...finished second in the conference averaging 16.4 yards per reception... made first career start in season opener against Akron... hauled in six passes for 138 yards and a score, including four catches of at least 20 yards...led the team with six catches for 120 yards and one touchdown in a win over Minnesota...went over the 100-yard mark in receiving yards versus Northwestern with 123 yards on six grabs...marked his third straight game with at least six catches and his third 100-yard receiving game of the season...grabbed three passes for 53 yards, including a 37-yard TD catch in the Capitol One Bowl win over LSU. 2008: Saw action in 10 games...caught three passes for 71 yards and a touchdown...his first career touchdown came on a 33-yard catch-and-run at Syracuse. 2007: Redshirted.

Graduate of Rochester High School **PERSONAL** (Rochester, Pa.) ... a three-time firstteam all-state selection during prep career...earned 2005 WPIAL Class-A Player of the Year honors...led Rochester to the state championship game in 2004... participated in the "Big 33" All-Star Game and was twotime conference MVP...as a senior, carried 158 times for 1,205 yards and 20 touchdowns and caught 16 passes for 430 and five scores...also registered three touchdowns on returns and intercepted three passes on defense...was also the Class-AA State track champion in the 200-meter and 400-meter dash...earned first-team all-section honors in basketball and baseball during high school days...son of Jeramie and Diane Moye...older brother, Jermaine, played college football at West Virginia University and California University (Pa.)...Full Name: Derek Robert Moye.

				RE	CEIVING					RI	JSHING		
Date	Opponent	GP	GS	Rec	Yds	Avg	Lg	TD	No	Yds	Avg	Lg	TD
9/8	TENNESSEE	1	0	0	0	0.0	0	0	0	0	0.0	0	0
9/16	at Cincinnati	1	0	1	1	1.0	1	1	0	0	0.0	0	0
9/22	CHICAGO						IN.	ACTIVE					
9/29	vs. Minnesota						IN.	ACTIVE					
10/13	at N.Y. Jets	1	0	0	0	0.0	0	0	0	0	0.0	0	0
10/20	BALTIMORE	1	0	1	19	19.0	19	0	0	0	0.0	0	0
10/27	at Oakland	1	0	0	0	0.0	0	0	0	0	0.0	0	0
11/3	at New England	1	0	0	0	0.0	0	0	0	0	0.0	0	0
11/10	BUFFALO						IN.	ACTIVE					
11/17	DETROIT						IN	ACTIVE					
11/24	at Cleveland						IN.	ACTIVE					
11/28	at Baltimore						IN.	ACTIVE					
12/8	MIAMI	MIAMI INACTIVE											
12/15	CINCINNATI						IN.	ACTIVE					
12/22	at Green Bay						IN.	ACTIVE					
12/29	Cleveland	1	0	0	0	0.0	0	0	0	0	0.0	0	0
SEASO	N TOTALS	7	0	2	20	10.0	19	1	0	0	0.0	0	0



MICHAEL PALMER TE

HEIGHT: 6-5 WEIGHT: 252 COLLEGE: Clemson BORN: Jan. 18, 1988 BIRTHPLACE: Stone Mountain, Ga. HOW ACQUIRED: W-'13 (from Seattle) NFL EXPERIENCE: 5th year

(59-5/3-1): Re-signed a one-year contract with the Steelers on March 21, 2014...claimed by the Steelers off waivers (from Seattle) on August 8, 2013...released by the Seahawks on August 6, 2013...signed by the Seahawks on July 23, 2013... released by the New York Giants on May 29, 2013... signed with the Giants as an unrestricted free agent (from Atlanta) on May 12, 2013...declared a free agent on March 12, 2013...re-signed an exclusive rights tender with the Falcons on March 6, 2012...originally signed with the Falcons as an undrafted rookie free agent on April 26, 2010.

[16-0](Pit): Saw action in all 16 games... recorded his first reception as a Steeler, an eight-yarder...also totaled two special teams tackles.

- 10/13 vs. N.Y. Jets: Registered his first career special teams tackle.
- 11/10 vs. Buffalo: Recorded his first reception as a Steeler, an eight-yarder.
- 12/29 vs. Cleveland: Recorded one special teams tackle.

[13-2/2-1](Atl): Played in 13 regular-season games, making two starts [9/9 at Kansas City and 9/17 vs. Denver]...also played in both postseason games, starting one...caught six passes for 22 yards with one touchdown in the regular season... had one special teams tackle in the postseason.

- 11/4 vs. Dallas: Finished with one reception, a fiveyard touchdown, the third of his career.
- NFC Divisional Game 1/13 vs. Seattle: Started at TE...recorded one special teams tackle.

2011 [16-2/1-0](Atl): Played in all 16 games, making two starts [9/11 at Chicago and 11/27 vs. Minnesota]...also played in the lone postseason contest...finished the regular season with a careerhigh 10 receptions for a career-high 72 yards with one touchdown...added three special teams tackles in the postseason.

- 11/27 vs. Minnesota: Tied his career high with two receptions for eight yards with one touchdown... marked the second receiving touchdown of his career.
- 12/26 at New Orleans: Recorded a career-high 19 receiving yards and tied his career high with two receptions.
- NFC Wild Card Game 1/8 at N.Y. Giants: Led the team with three special teams tackles.

2010 [14-1/0-0](Atl]: Played in 14 games and made one start (did not play 11/21 at St. Louis and was inactive 11/28 vs. Green Bay)...finished the season with five receptions for 29 yards with one receiving touchdown...was inactive for the lone postseason contest.

 11/7 vs. Tampa Bay: Made his first career start at tight end...finished with a career-high two receptions for 11 yards with his first career receiving touchdown.

Played in 49 games...finished with 73 receptions for 825 yards with eight receiving touchdowns...his 73 receptions are secondmost for a tight end in school history...as a senior, set career-highs and a school record for tight ends with 43 receptions for 507 yards, to go along with four receiving touchdowns...also set a record with at least one reception in each of his last 11 games at Clemson, the longest such streak for a tight end in school history...a first-team All-ACC selection by the ACC Media and *The Sporting News*...became the first tight end to earn first-team All-ACC honors at Clemson since 1986.

PERSONAL Attended Parkview High School (Lilburn, Ga.)...named Class 5A all-state by the Atlanta Journal-Constitution...recorded 21 receptions for 385 yards and five touchdowns as a senior...also a three-year starter in basketball...son of Robin and Glenn Palmer...married to Niki...Full name: Michael Glenn Palmer.

POSTSEASON 1/13

1/20

SEATTLE

POSTSEASON TOTALS

SAN FRANCISCO

MICHAEL PALMER

Palmer's 2013 GAME-BY-GAME STATISTICS													
Date	Opponent	GP	GS	Rec	Yds	Avg	Lg	TD					
9/8	TENNESSEE	1	0	0	0	0.0	0	0					
9/16	at Cincinnati	1	0	0	0	0.0	0	0					
9/22	CHICAGO	1	0	0	0	0.0	0	0					
9/29	vs. Minnesota	1	0	0	0	0.0	0	0					
10/13	at N.Y. Jets	1	0	0	0	0.0	0	0					
10/20	BALTIMORE	1	0	0	0	0.0	0	0					
10/27	at Oakland	1	0	0	0	0.0	0	0					
11/3	at New England	1	0	0	0	0.0	0	0					
11/10	BUFFALO	1	0	1	8	8.0	8	0					
11/17	DETROIT	1	0	0	0	0.0	0	0					
11/24	at Cleveland	1	0	0	0	0.0	0	0					
11/28	at Baltimore	1	0	0	0	0.0	0	0					
12/8	MIAMI	1	0	0	0	0.0	0	0					
12/15	CINCINNATI	1	0	0	0	0.0	0	0					
12/22	at Green Bay	1	0	0	0	0.0	0	0					
12/29	Cleveland	1	0	0	0	0.0	0	0					
SEASO	N TOTALS	16	0	1	8	8.0	8	0					

rum	IEI S ZUIZ GAI	IIE-D	I-UA	IME 9	IAIIƏI	163		
Date	Opponent	GP	GS	Rec	Yds	Avg	Lg	TD
9/9	at Kansas City	1	1	1	6	6.0	6	0
9/17	DENVER	1	1	0	0	0.0	0	0
9/23	at San Diego	1	0	1	1	1.0	1	0
9/30	CAROLINA			- 11	NACTI	/ E		
10/7	at Washington			- 11	NACTI	/ E		
10/14	OAKLAND			- 11	NACTI	/E		
10/28	at Philadelphia	1	0	0	0	0.0	0	0
11/4	DALLAS	1	0	1	5	5.0	5	0
11/11	at New Orleans	1	0	1	5	5.0	5	0
11/18	ARIZONA	1	0	0	0	0.0	0	0
11/25	at Tampa Bay	1	0	0	0	0.0	0	0
11/29	NEW ORLEANS	1	0	0	0	0.0	0	0
12/9	at Carolina	1	0	1	4	4.0	4	0
12/16	N.Y. GIANTS	1	0	0	0	0.0	0	0
12/22	at Detroit	1	0	1	1	1.0	1	1
12/30	TAMPA BAY	1	0	0	0	0.0	0	0
SEASO	N TOTALS	13	2	6	22	3.7	6	1

Palmer's 2012 GAME-RY-GAME STATISTICS

Palmer's 2011 GAME-BY-GAME STATISTICS														
Date	Opponent	GP	GS	Rec	Yds	Avg	Lg	TD						
9/11	at Chicago	1	1	0	0	0.0	0	0						
9/18	PHILADELPHIA	1	0	0	0	0.0	0	0						
9/25	at Tampa Bay	1	0	0	0	0.0	0	0						
10/2	at Seattle	1	0	1	2	2.0	2	0						
10/9	GREEN BAY	1	0	0	0	0.0	0	0						
10/16	CAROLINA	1	0	1	8	8.0	8	0						
10/23	at Detroit	1	0	1	8	8.0	8	0						
11/6	at Indianapolis	1	0	1	9	9.0	9	0						
11/13	NEW ORLEANS	1	0	0	0	0.0	0	0						
11/20	TENNESSEE	1	0	1	11	11.0	11	0						
11/27	MINNESOTA	1	1	2	8	4.0	5	1						
12/4	at Houston	1	0	0	0	0.0	0	0						

0 0 0.0

0 0 0.0 0 0

1 1

1

0

Paln	Palmer's 2011 GAME-BY-GAME STATISTICS (Continued)													
Date	Opponent	GP	GS	Rec	Yds	Avg	Lg	TD						
12/11	at Carolina	1	0	0	0	0.0	0	0						
12/15	JACKSONVILLE	1	0	0	0	0.0	0	0						
12/26	at New Orleans	1	0	2	19	9.5	10	0						
1/1	TAMPA BAY	1	0	1	7	7.0	7	0						
SEASOI	N TOTALS	16	2	10	72	7.2	11	1						
POSTS	EASON													
1/8	at N.Y. Giants	1	0	0	0	0.0	0	0						
POSTSE	ASON TOTALS	1	0	0	0	0.0	0	0						
Paln	ner's 2010 GAN	ΛΕ-Β'	Y-GA	ME S	TATIS	TICS								

Date	Opponent	GP	GS	Rec	Yds	Avg	Lg	TD
9/12	at Pittsburgh	1	0	0	0	0.0	0	0
9/19	ARIZONA	1	0	0	0	0.0	0	0
9/26	at New Orleans	1	0	0	0	0.0	0	0
10/3	SAN FRANCISCO	1	0	0	0	0.0	0	0
10/10	at Cleveland	1	0	1	11	11.0	11	0
10/17	at Philadelphia	1	0	1	1	1.0	1	0
10/24	CINCINNATI	1	0	0	0	0.0	0	0
11/7	TAMPA BAY	1	1	2	11	5.5	6	1
11/11	BALTIMORE	1	0	1	6	6.0	6	0
11/21	at St. Louis				ID NO	T PLAY		
11/28	GREEN BAY			I	NACTI	VE		
12/5	at Tampa Bay	1	0	0	0	0.0	0	0
12/12	at Carolina	1	0	0	0	0.0	0	0
12/19	at Seattle	1	0	0	0	0.0	0	0
12/27	NEW ORLEANS	1	0	0	0	0.0	0	0
1/2	CAROLINA	1	0	0	0	0.0	0	0
SEASON	I TOTALS	14	1	5	29	5.8	11	1
POSTS	EASON							
1/15	GREEN BAY			- 1	NACTI	VE		
POSTSE	ASON TOTALS	0	0	0	0	0.0	0	0

Pain	ner's Cakeek	IUIA	F2							
REGU	LAR SEASON									
Year	Team	GP	GS	Rec	Yds	Avg	Lg	TD		
2010	Atlanta	14	1	5	29	5.8	11	1		
2011	Atlanta	16	2	10	72	7.2	11	1		
2012	Atlanta	13	2	6	22	3.7	6	1		
2013	Pittsburgh	16	0	1	8	8.0	8	0		
NFL To	tals	59	5	22	131	6.0	11	3		
Steelers Totals 16 0 1 8 8.0 8										

Career Special Teams Tackles (2): 2 in '13.

Additional Statistic: Returned one kickoff for five yards at N.Y. Jets on 10/13/13.

PUSI	SEASUN	
Year	Team	

0

0 0

0

0.0

Year	Team	GP	GS	Rec	Yds	Avg	Lg	TD
2010	Atlanta			- 1	NACTI	VE		
2011	Atlanta	1	0	0	0	0.0	0	0
2012	Atlanta	2	1	0	0	0.0	0	0
NFL To	tals	3	1	0	0	0.0	0	0
			_					

Career Postseason Special Teams Tackles [4]: 3 in '11 and 1 in '12.

REGULAR-SEASON SINGLE-GAME HIGHS:

Receptions: 2, three times, last at New Orleans, 12/26/11; Yards: 19, at New Orleans, 12/26/11; Long: 11 yards, twice, last vs. Tennessee, 11/20/11; Touchdowns: 1, three times, last at Detroit, 12/22/12.



DAVID PAULSON TE

HEIGHT: 6-4 WEIGHT: 246 COLLEGE: Oregon BORN: Feb. 22, 1989 BIRTHPLACE: Auburn, Wash. HOW ACQUIRED: D7b-'12 (#240) NFL EXPERIENCE: 3rd year

(32-9/0-0): Drafted by the Steelers as their second of four seventh-round picks (240th overall) in the 2012 NFL Draft.

[16-4]: Played in all 16 games, making four starts...totaled a career-high 102 receiving yards and a career-long 34-yard reception.

- 9/16 at Cincinnati: Recorded career highs in receptions (3), receiving yards (49) and receiving long (34).
- ◆ 10/20 vs. Baltimore: Hauled in a 17-yard reception.
- 12/22 at Green Bay: Recorded a 30-yard reception from P Mat McBriar on a fake punt.

2012 (16-5): Saw action in all 16 games, making five starts...totaled a career-high seven receptions for 51 yards during his rookie season...added four special teams tackles.

- 9/9 at Denver: Saw action at TE and on special teams in his first career game.
- 9/16 vs. N.Y. Jets: Recorded his first career special teams tackle.
- 10/7 vs. Philadelphia: Recorded his first career reception, an eight-yarder on the Steelers' gamewinning drive.
- 10/11 at Tennessee: Hauled in an eight-yard reception on the Steelers first drive of the third quarter.
- ◆ 10/21 at Cincinnati: Had one special teams stop.
- ◆ 11/4 at N.Y. Giants: Hauled in a seven-yard reception.
- 11/12 vs. Kansas City: Totaled season-highs in receptions (2) and receiving yards (15)...added one special teams tackle.
- ◆ 11/18 vs. Baltimore: Had one special teams tackle.

Played in 41 games, starting 26-of-27 games in his final two years...registered 67 receptions for 1,041 yards with 10 receiving touch-downs...earned All-Pac-12 second team (Pac-12 coaches, Phil Steele), Capital One academic all-district 8 and Pac-12 all-academic first team as a senior...as a junior was named Honorable Mention All-America (Sl.com),

first-team all-Pac 10 (Pac-10 Coaches, Scout.com), second-team all-Pac 10 (Phil Steele) and first-team Pac-10 all-Academic...majored in business. 2011: All-Pac-12 second team (Pac-12 coaches, Phil Steele) selection...Capital One academic all-district 8 and Pac-12 all-academic first-team selection...selected to play in the East-West Shrine Game for the West...appeared in 14 games, starting 13...team's third-leading receiver with 31 catches, for 438 yards with six receiving touchdowns. 2010: Honorable mention All-America selection by Sl.com...first-team All-Pac-10 according to the conference coaches and Scout.com, and a second-team choice by Phil Steele...Pac-10 All-Academic first team...one of just four conference players to be named first-team all-Pac-10 and All-Academic Pac-10...finished third on the team in receiving yards with 418 and second among receivers/tight ends with four receiving touchdowns... led all players who made at least 13 catches, averaging 17.4 yards per reception...started every game at tight end and logged the second-most plays on the team... caught three passes for 48 yards in the BCS National Championship Game vs. Auburn. 2009: Emerged as a dependable option coming off the bench and one of the Ducks' most improved contributors, both as a receiver as well as on the line of scrimmage...11 of his 12 receptions resulted in first downs, while 11 receptions contributed to Oregon scoring drives...totaled 12 catches for 185 yards for a team-best 15.4-yard average... selected as a Pac-10 Conference first-team academic all-league choice. 2008: Saw his first game action as a collegian in win over Utah State. 2007: Made the most of his redshirt season, earning scout team player of the week honors for his work leading up to wins vs. Houston, at Stanford and vs. Washington State.

PERSONAL

Attended Riverside High School (Chattaroy, Wash.)...considered among the

top prospects in the state as evidenced by his No. 4 selection on the *Tacoma News Tribune's* Northwest Nuggets list...also ranked 16th on SuperPrep's Northwest Hot 100 ledger...the first-team 3A all-state line-backer (Associated Press) was tabbed as one of the nation's top 50 tight ends after hauling in 18 catches for 182 yards his senior season...played 0B for the

DAVID PAULSON

Ravens in his senior season...still attracted SPSL 3A league defensive back of the year acclaim as well as second-team all-conference attention at quarterback... received pre-season All-America attention by SuperPrep prior to his final prep campaign after catching 35 passes for 375 yards and seven touchdowns in 2005 as the second-team all-state tight end...son of Scott and Kristi Paulson...Full name: David Joshua Paulson.

Paul	son's 2013 GA	ME-I	BY-G	AME	STATIS	STICS		
Date	Opponent	GP	GS	Rec	Yds	Avg	Lg	TD
9/8	TENNESSEE	1	1	0	0	0.0	0	0
9/16	at Cincinnati	1	1	3	49	16.3	34	0
9/22	CHICAGO	1	0	1	6	6.0	6	0
9/29	vs. Minnesota	1	0	0	0	0.0	0	0
10/13	at N.Y. Jets	1	1	0	0	0.0	0	0
10/20	BALTIMORE	1	0	1	17	17.0	17	0
10/27	at Oakland	1	1	0	0	0.0	0	0
11/3	at New England	1	0	0	0	0.0	0	0
11/10	BUFFALO	1	0	0	0	0.0	0	0
11/17	DETROIT	1	0	0	0	0.0	0	0
11/24	at Cleveland	1	0	0	0	0.0	0	0
11/28	at Baltimore	1	0	0	0	0.0	0	0
12/8	MIAMI	1	0	0	0	0.0	0	0
12/15	CINCINNATI	1	0	0	0	0.0	0	0
12/22	at Green Bay	1	0	1	30	30.0	30	0
12/29	Cleveland	1	0	0	0	0.0	0	0
SEASO	N TOTALS	16	4	6	102	17.0	34	0

Paul	Paulson's 2012 GAME-BY-GAME STATISTICS												
Date	Opponent	GP	GS	Rec	Yds	Avg	Lg	TD					
9/9	Denver	1	0	0	0	0.0	0	0					
9/16	N.Y. JETS	1	0	0	0	0.0	0	0					
9/23	at Oakland	1	1	0	0	0.0	0	0					
10/7	PHILADELPHIA	1	1	1	8	8.0	8	0					
10/11	at Tennessee	1	0	1	8	8.0	8	0					
10/21	at Cincinnati	1	0	1	7	7.0	7	0					
10/28	WASHINGTON	1	0	0	0	0.0	0	0					
11/4	at N.Y. Giants	1	1	1	7	7.0	7	0					
11/12	KANSAS CITY	1	0	2	15	7.5	9	0					
11/18	BALTIMORE	1	0	1	6	6.0	6	0					
11/25	at Cleveland	1	0	0	0	0.0	0	0					
12/2	at Baltimore	1	0	0	0	0.0	0	0					
12/9	SAN DIEGO	1	0	0	0	0.0	0	0					
12/16	at Dallas	1	1	0	0	0.0	0	0					
12/23	Cincinnati	1	0	0	0	0.0	0	0					
12/30	Cleveland	1	1	0	0	0.0	0	0					
SEASOI	N TOTALS	16	5	7	51	7.3	9	0					

Paul	lson's CARE	ER TOT	ALS					
Year	Team	GP	GS	Rec	Yds	Avg	Lg	TD
2012	Pittsburgh	16	5	7	51	7.3	9	0
2013	Pittsburgh	16	4	6	102	17.0	34	0
NFL To	tals	32	9	13	153	11.8	34	0

Career Special Teams Tackles (4): 4 in '12.

Additional Statistic: Returned one kickoff for 16 yards at Dallas on 12/16/12.



ADAM PODLESH P

HEIGHT: 5-11 WEIGHT: 200 College: Maryland Born: August 11, 1983 BIRTHPLACE: Pittsford, N.Y. HOW ACQUIRED: FA-'14 NFL EXPERIENCE: 8th year

CAREER HIGHLIGHTS

- His career 42.3 gross punting average as a member of the Chicago Bears ranks second in team history.
- Holds the Bears' top-two single-season records for net punting average (40.4 in 2011 and 39.4 in 2012).
- In 2012, helped the Bears to a franchise record for lowest punt return average by an opponent in a single season (3.4).

- At the time, his 39.2 net punting average for the Jacksonville Jaguars in 2010 was a franchise best for a single season.
- From 2007-2013 opponents had the lowest punt return average (5.9) and the least number of punt return yards (1,124) coming off of his punts (minimum 75 games played).

PRO (107-0/2-0): Signed a one-year contract with the Steelers on April 15, 2014...released by the Chicago Bears on March 5, 2014...signed a five-year

ADAM PODLESH

contract with the Bears as an unrestricted free agent (from Jacksonville) on July 29, 2011...placed on the Jaguars' Reserve/Injured List with a knee injury on November 25, 2008...originally drafted by the Jaguars in the fourth round (101st overall) of the 2007 NFL Draft.

(16-0) [Chi]: Punted in all 16 contests for the fifth consecutive season...averaged 40.6 yards per punt (68 for 2,763 yards) with a long punt of 65 yards...landed 27 punts inside the opponent's 20-yard line which are the second-most in a single season in his career and were tied for 13th in the NFL...added one special teams tackle 9/29 at Detroit.

- 9/22 at Pittsburgh: Totaled a season-high 282 punting yards on six punts (47.0 avg.).
- 10/20 at Washington: Booted a season-long 65-yard punt...added single-game season highs for gross punting average (49.0) and net punting average (49.0).
- 12/1 at Minnesota: Had a season-high seven punts... also landed a season-high and tied his career high with four punts inside the Vikings' 20-yard line.

2012 (16-0)(Chi): Punted in all 16 games...suffered a hip injury in the preseason but did not miss any action in the regular season...recorded a gross punting average of 42.0 and a net punting average of 39.4, which was the second-best total in Bears' history for a single season...helped the punt coverage unit set a franchise record for lowest punt return average by an opponent in a single season, 3.4 yards per return...that figure was also an NFL best in 2012...landed 34 punts inside the opponent's 20-yard line, which was a career high and was fourth-best in the NFL...ran in a fake extra point for a two-point conversion 12/9 at Minnesota...added one special teams tackle 11/4 at Tennessee.

- 9/13 at Green Bay: Averaged a season-best 46.8 yards per punt on six punts.
- 10/28 vs. Carolina: Had a season-best 44.8 net punting average.
- 12/9 at Minnesota: Landed a season-high (and tied his career high) four punts inside the Vikings'
 20-yard line...also scored on a two-point conversion off of a fake extra point.
- 12/23 at Arizona: Registered a season-long 64-yard punt...added a season-high 394 punting yards.
- 12/30 at Detroit: Tied his season high and his career high with four punts downed inside the Lions' 20-yard line.

2011 (16-0)(Chi): Punted in all 16 games...set the Bears' franchise record with a 40.4 net punting average, which was good for sixth in the NFL...set career highs in punts (89), punting yards (3,903) and gross punting average (43.9)... landed 21 punts inside the opponent's 20-yard line...forced 27 fair catches, which was tied for the third-most in the NFL...helped the Bears' coverage unit allow the second-lowest yards per return average by opponents in the NFL (5.4)... added two special teams tackles (one, 12/4 vs. Kansas City and 12/18 vs. Seattle).

- 9/11 vs. Atlanta: Averaged season highs in gross punting average (48.0) and net punting average (46.3).
- 11/13 vs. Detroit: Recorded a season-long punt of 70 yards.
- 12/11 at Denver: Registered season highs and career highs in punts (11) and punting yards (526)...also had a season-high and tied his career high with four punts downed inside the opponent's 20-yard line.

2010 [16-0] (Jax): Punted in all 16 contests...at the time, set the Jaguars' single-season team record with a 39.2 net punting average...that total was also tied for fourth in the NFL...also allowed an NFL-low 19 punt returns, which were also the fewest in Jaguars history for an opponent in a single season...added 26 punts downed inside the opponent's 20-yard line.

- 9/26 vs. Philadelphia: Recorded season highs in punts (8), punting yards (384), gross punting average (48.0), punting long (63) and punts downed inside the Eagles' 20-yard line (3).
- 12/12 vs. Oakland: Tied his season high with three punts downed inside the Raiders' 20-yard line.
- 12/19 at Indianapolis: Tied his season high with a 48.0 gross punting average, and recorded a seasonhigh 47.3 net punting average.
- [16-0](Jax): Punted in all 16 games...registered a 41.9 gross punting average and a 38.3 net punting average...also landed 23 punts inside the opponent's 20-yard line...at the time, his 38.3 net punting average was the fourth-best mark in a single season in Jaguars' history.
- 10/11 at Seattle: Recorded season highs in punts (8), punting yards (371) and net punting average (45.5).

ADAM PODLESH

- 11/1 at Tennessee: Registered a season-best 64-yard punt.
- 11/22 vs. Buffalo: Landed a season-high three punts inside the opponent's 20-yard line.
- 12/6 vs. Houston: Had a season-best 49.3 gross punting average.

[11-0](Jax): Punted in 11 games before suffering a knee injury 11/23 vs. Minnesota...
placed on the Jaguars' Reserve/Injured List on
November 25 with a knee injury and missed the
remainder of the season...recorded a 43.2 gross
punting average and a 36.6 net punting average...
landed 12 punts inside the opponent's 20-yard line...
added five special teams tackles (two, 9/14 vs.
Buffalo, and one, 9/28 vs. Houston, 10/12 at Denver
and 10/26 vs. Cleveland).

- 9/7 at Tennessee: Recorded a season-high and a career-high with four punts landed inside the Titans' 20-yard line.
- 9/21 at Indianapolis: His only punt was a seasonlong 60-yarder.
- 11/16 vs. Tennessee: Had season highs in punts (10) and punting yards (409).
- 11/25: Placed on Reserve/Injured List with a knee injury.

2007 (16-0/2-0)(Jax): Played in all 16 games and both postseason contests as a rookie... recorded 54 punts for a 41.6 gross punting average and a 36.9 net punting average in the regular season...had a career-long 76-yard punt 10/28 at Tampa Bay...recorded a 41.6 net punting average in the postseason on five punts.

- 10/7 at Kansas City: Posted a season-best 45.0 net punting average on four punts...added a season-best three punts downed inside the Chiefs' 20-uard line.
- 10/28 at Tampa Bay: Recorded season highs in punts (8), punting yards (364) and a career-long 76-yard punt.
- 12/16 at Pittsburgh: Tied his season high with three punts landed inside the Steelers' 20-yard line.
- AFC Wild Card Game 1/5 at Pittsburgh: Averaged 50.0 yards on four punts.
- AFC Divisional Game 1/12 at New England: Had one punt for 50 yards.

COLLEGE

Played in all 48 games...became the only four-time All-ACC selection in school his-

tory (2003-2006)...was a two-time Ray Guy Award semifinalist...also earned honorable mention All-America honors as a senior...was a four-time Academic All-ACC selection...averaged between 42-44 yards per punt in each season...ranked fourth in school history with 216 punts and second with 9,314 punting yards...his 43.1 punting average was second-best in school history and ninth-best in ACC history...83 of his punts were downed inside the opponent's 20-yard line, with 35 of them downed inside the opponent's 10-yard line...had a career net average of 38.4...not one of his punts was blocked in his college career...received the team's Terrapin Club Award, given to the player that gave the greatest career contribution to football...was a semifinalist for the Draddy Award, which is given to the top student athlete in the nation...played in the 2007 Senior Bowl...graduated with a degree in marketing. 2006: Punted in all 13 games...named to the preseason and midseason watch list for the Ray Guy Award...an honorable mention All-America choice by Pro Football Weekly...named secondteam All-ACC...ranked second in the ACC in gross punting average (42.9)...23 of his 56 punts landed inside the opponent's 20-yard line...won the Terrapin Club Award, given to a teammate for the greatest career contribution to football...was named a semifinalist for the Draddy Award, given to the nation's top student athlete. 2005: Punted in all 11 games...named secondteam All-ACC...was an Academic All-ACC selection... ranked second in the ACC and 13th in the nation in gross punting average (43.6). 2004: Punted in all 11 games... named second-team All-ACC...named a Ray Guy Award semifinalist...ranked seventh in the nation with a 39.4 net punting average...finished second in the ACC and 10th in the nation with a gross punting average of 43.8. 2003: Punted in all 13 games...named second-team All-ACC...named a semifinalist for the Ray Guy Award... finished the season second in the ACC with a 42.3 gross punting average...marked the best gross punting average in team history for a freshman. 2002: Redshirted.

PERSONAL

Attended Pittsford Sutherland High School (Pittsford, N.Y.)...was a three-year letterman in football as a punter, fullback and linebacker...named first-team all-state as a scholar athlete by the New York Coaches' Association and earned all-region honors from Super Prep...earned first-team all-state honors as a senior punter from the New York State Writers Association, and selected first team All-Greater Rochester by the Rochester Democrat & Chronicle and first team All-Monroe County as a senior... averaged 40.7 yards per punt his senior season...com-

ADAM PODLESH

peted in track, posting the fastest 200-meter (21.58) and 400-meter times (50.5) in the state as a junior...

12/11 at Denver

12/18 SEATTLE

SEASON TOTALS

12/25 at Green Bay

at Minnesota

11 526

6 238

3,903

47.8

39.7

49.0

47.9

43.9

39.4

32.3

45.0

45.0

40.4

Fame in June of 2008...son of Jack and Jean Podlesh... married to Miranda, and they have one daughter, Addison. Full name: Adam Raileu Podlesh

	ducted into the				-									
	esh's 2013 GAI					0.								
Date	Opponent	GP	No No	Yds	Avg	Ret	Yds	Net	TB	In 20	Lg	BI		
9/8	CINCINNATI	1	5	232	46.4	1	13	39.8	1	3	54			
9/15	MINNESOTA	1	3	111	37.0	0	0	37.0	0	1	48			
9/22	at Pittsburgh	1	6	282	47.0	2	4	46.3	0	2	59			
9/29	at Detroit	1	5	201	40.2	1	57	28.8	0	1	52			
10/6	NEW ORLEANS	1	4	181	45.3	1	2	44.8	0	1	54			
	N.Y. GIANTS	1	3	110	36.7	0	0	36.7	0	3	38			
10/20	at Washington	1	3	147	49.0	0	0	49.0	0	2	65			
11/4	at Green Bay	1	5	210	42.0	2	12	33.0	0	2	45			
11/10	DETROIT	1	5	213	42.6	0	0	42.6	0	0	50			
11/17	BALTIMORE	1	6	232	38.7	2	7	37.5	0	2	51			
11/24	at St. Louis	1	3	121	40.3	1	1	40.0	0	2	44			
12/1	at Minnesota	1	7	249	35.6	2	13	33.7	0	4	48			
12/9	DALLAS	1	0	0	0.0	0	0	0.0	0	0	0			
12/15	at Cleveland	1	3	110	36.7	0	0	36.7	0	1	43			
12/22	at Philadelphia	1	6	227	37.8	2	2	37.5	0	2	50			
12/29	•	1	4	137	34.3	1	0	29.3	1	1	39			
	N TOTALS	16	68	2,763	40.6	15	111	37.9	2	27	65			
LAJUI	TIOIALS	10	00	2,1 03	40.0	13		31.3		LI	03			
Podl	esh's 2012 GAI	ME-BY-	GAME S	TATISTIC	S									
Date	Opponent	GP	No	Yds	Avg	Ret	Yds	Net	TB	In 20	Lg	В		
9/9	INDIANAPOLIS	1	5	208	41.6	2	12	35.2	1	0	50			
9/13	at Green Bay	1	6	281	46.8	2	16	40.8	1	1	54			
9/23	ST. LOUIS	1	4	165	41.3	2	20	36.3	0	2	55			
10/1	at Dallas	1	3	120	40.0	0	0	40.0	0	2	52			
10/7	at Jacksonville	1	3	122	40.7	0	0	34.0	1	1	43			
10/22	DETROIT	1	8	324	40.5	6	7	39.6	0	2	53			
10/28	CAROLINA	1	4	179	44.8	0	0	44.8	0	3	49			
11/4	at Tennessee	1	3	115	38.3	0	0	31.7	1	1	43			
11/11	HOUSTON	1	5	194	38.8	0	0	38.8	0	2	43			
11/19	at San Francisco	1	5	234	46.8	4	19	43.0	0	1	53			
11/25	MINNESOTA	1	4	173	43.3	1	0	43.3	0	2	50			
12/2	SEATTLE	1	5	207	41.4	2	1	41.2	0	3	45			
12/9	at Minnesota	1	6	225	37.5	0	0	37.5	0	4	48			
12/16	GREEN BAY	1	6	239	39.8	3	(-2)	40.2	0	3	47			
12/23	at Arizona	1	9	394	43.8	2	11	40.3	1	3	64			
12/30	at Detroit	1	5	219	43.8	1	0	39.8	1	4	54			
	N TOTALS	16	81	3,399	42.0	25	84	39.4	6	34	64			
		ue ov												
	esh's 2011 GAI													
Date	Opponent	GP	No	Yds	Avg	Ret	Yds	Net	TB	In 20	Lg	В		
9/11	ATLANTA	1	6	288	48.0	3	10	46.3	0	1	57			
9/18	at New Orleans	1	8	350	43.8	2	1	43.6	0	2	51			
9/25	GREEN BAY	1	7	298	42.6	5	39	37.0	0	0	49			
10/2	CAROLINA	1	4	157	39.3	2	7	32.5	1	2	51			
10/10	at Detroit	1	5	221	44.2	4	26	39.0	0	1	55			
10/16	MINNESOTA	1	3	115	38.3	1	0	38.3	0	2	51			
10/23	at Tampa Bay	1	6	228	38.0	3	8	36.7	0	2	45			
11/7	at Philadelphia	1	3	103	34.3	1	(-9)	37.3	0	1	50			
11/13	DETROIT	1	6	280	46.7	3	2	43.0	1	0	70			
11/20	SAN DIEGO	1	3	137	45.7	0	0	45.7	0	1	55			
11/27	at Oakland	1	5	225	45.0	1	1	44.8	0	0	52			
12/4	KANSAS CITY	1	7	304	43.4	5	13	41.6	0	3	54			

FOOTBALL STAFF

STEELERS HISTORY

ADAM PODLESH

Date	Opponent	GP	No	Yds	Avg	Ret	Yds	Net	TB	In 20	Lg	BII
9/12	DENVER	1	4	165	41.3	1	4	40.3	0	2	56	(
9/19	at San Diego	1	0	0	0.0	0	0	0.0	0	0	0	- 1
9/26	PHILADELPHIA	1	8	384	48.0	3	31	39.1	2	3	63	-
10/3	INDIANAPOLIS	1	4	170	42.5	2	14	39.0	0	2	47	- 1
10/10	at Buffalo	1	0	0	0.0	0	0	0.0	0	0	0	
10/18	TENNESSEE	1	3	112	37.3	1	9	34.3	0	2	46	-
10/24	at Kansas City	1	3	115	38.3	0	0	38.3	0	2	55	
10/31	at Dallas	1	5	242	48.4	1	12	38.0	2	1	57	-
11/14	HOUSTON	1	3	131	43.7	0	0	37.0	1	2	59	
11/21	CLEVELAND	1	2	67	33.5	0	0	33.5	0	1	38	-
11/28	at N.Y. Giants	1	3	130	43.3	0	0	43.3	0	2	51	-
12/5	at Tennessee	1	2	86	43.0	1	4	31.0	1	1	46	-
12/12	OAKLAND	1	5	207	41.4	3	9	39.6	0	3	47	-
12/19	at Indianapolis	1	4	192	48.0	1	3	47.3	0	2	61	-
12/26	WASHINGTON	1	7	318	45.4	3	11	41.0	1	2	52	- 1
1/2	at Houston	1	4	177	44.3	3	26	37.8	0	1	51	-
SEASOI	N TOTALS	16	57	2,496	43.8	19	123	39.2	7	26	63	

Podl	l esh's 2009 GAI	NE-BY	-GAME S	TATISTIC	CS							
Date	Opponent	GP	No	Yds	Avg	Ret	Yds	Net	TB	In 20	Lg	Blk
9/13	at Indianapolis	1	5	189	37.8	1	5	36.8	0	2	57	0
9/20	ARIZONA	1	4	181	45.3	2	0	45.3	0	1	61	0
9/27	at Houston	1	3	106	35.3	1	13	31.0	0	1	38	0
10/4	TENNESSEE	1	3	111	37.0	1	8	27.7	1	1	49	0
10/11	at Seattle	1	8	371	46.4	6	7	45.5	0	2	54	0
10/18	ST. LOUIS	1	4	145	36.3	1	11	28.5	1	1	48	0
11/1	at Tennessee	1	7	309	44.1	5	15	42.0	0	2	64	0
11/8	KANSAS CITY	1	4	177	44.3	1	2	33.8	2	0	54	0
11/15	at N.Y. Jets	1	4	147	36.8	2	5	35.5	0	1	44	0
11/22	BUFFALO	1	5	224	44.8	2	0	40.8	1	3	53	0
11/29	at San Francisco	1	4	173	43.3	3	19	38.5	0	2	48	0
12/6	HOUSTON	1	3	148	49.3	3	13	45.0	0	2	54	0
12/13	MIAMI	1	7	302	43.1	4	26	39.4	0	2	62	0
12/17	INDIANAPOLIS	1	3	134	44.7	2	8	42.0	0	0	52	0
12/27	at New England	1	4	155	38.8	1	9	36.5	0	2	47	0
1/3	at Cleveland	1	4	145	36.3	3	18	31.8	0	1	43	0
SEASOI	N TOTALS	16	72	3,017	41.9	38	159	38.3	5	23	64	0

Pod	l <mark>esh's</mark> 2008 GA	ME-BY	-GAME S	TATISTIC	25							
Date	Opponent	GP	No	Yds	Avg	Ret	Yds	Net	TB	In 20	Lg	Blk
9/7	at Tennessee	1	6	222	37.0	2	15	31.2	1	4	50	0
9/14	BUFFALO	1	4	202	50.5	3	38	36.0	1	0	52	0
9/21	at Indianapolis	1	1	60	60.0	1	0	60.0	0	1	60	0
9/28	HOUSTON	1	2	93	46.5	2	23	35.0	0	1	56	0
10/5	PITTSBURGH	1	5	233	46.6	3	15	39.6	1	1	55	0
10/12	at Denver	1	4	160	40.0	3	47	28.3	0	0	46	0
10/26	CLEVELAND	1	3	140	46.7	1	5	38.3	1	0	59	0
11/2	at Cincinnati	1	6	270	45.0	4	22	41.3	0	2	52	0
11/9	at Detroit	1	2	77	38.5	1	8	34.5	0	2	50	0
11/16	TENNESSEE	1	10	409	40.9	3	14	39.5	0	1	51	0
11/23	MINNESOTA	1	3	123	41.0	1	19	28.0	1	0	50	0
12/1-1	2/28					RESER	VE/INJUR	ED LIST				
SEASO	N TOTALS	11	46	1,989	43.2	24	206	36.6	5	12	60	0

Podlesh's 2007 GAME-BY-GAME STATISTICS												
Date	Opponent	GP	No	Yds	Avg	Ret	Yds	Net	TB	In 20	Lg	Blk
9/9	TENNESSEE	1	5	211	42.2	3	27	36.8	0	0	49	0
9/16	ATLANTA	1	4	134	33.5	1	3	32.8	0	1	43	0
9/23	at Denver	1	2	80	40.0	1	14	33.0	0	0	44	0
10/2	at Kaneae Citu	1	1	120	45 N	n	n	45 N	n	3	56	Π

ADAM PODLESH

D-4-	0	GP	No	V.1.	A	D-4	V-1-	Nes	TB	I- 20	1	DII.
Date	Opponent			Yds	Avg	Ret	Yds	Net		In 20	Lg	Blk
10/14	HOUSTON	1	0	0	0.0	0	0	0.0	0	0	0	0
10/22	INDIANAPOLIS	1	1	47	47.0	0	0	47.0	0	0	47	0
10/28	at Tampa Bay	1	8	364	45.5	5	46	37.3	1	1	76	0
11/4	at New Orleans	1	5	193	38.6	3	11	36.4	0	0	47	0
11/11	at Tennessee	1	5	215	43.0	4	24	34.2	1	1	49	0
11/18	SAN DIEGO	1	5	203	40.6	3	17	37.2	0	1	49	0
11/25	BUFFALO	1	1	51	51.0	1	12	39.0	0	0	51	0
12/2	at Indianapolis	1	0	0	0.0	0	0	0.0	0	0	0	0
12/9	CAROLINA	1	1	26	26.0	0	0	26.0	0	1	26	0
12/16	at Pittsburgh	1	5	145	29.0	1	12	26.6	0	3	44	0
12/23	OAKLAND	1	4	201	50.3	2	2	49.8	0	2	57	0
12/30	at Houston	1	4	199	49.8	4	50	37.3	0	1	54	0
SEASOI	N TOTALS	16	54	2,249	41.6	28	218	36.9	2	14	76	0
POSTS	EASON											
1/5	at Pittsburgh	1	4	200	50.0	1	8	43.0	1	1	54	0
1/12	at New England	1	1	50	50.0	1	14	36.0	0	0	50	0
POSTSE	EASON TOTALS	2	5	250	50.0	2	22	41.6	1	1	54	0

Pod	Podlesh's Career Totals												
REGUI	REGULAR SEASON												
Date	Opponent	GP	No	Yds	Avg	Ret	Yds	Net	TB	In 20	Lg	Blk	
2007	Jacksonville	16	54	2,249	41.6	28	218	36.9	2	14	76	0	
2008	Jacksonville	11	46	1,989	43.2	24	206	36.6	5	12	60	0	
2009	Jacksonville	16	72	3,017	41.9	38	159	38.3	5	23	64	0	
2010	Jacksonville	16	57	2,496	43.8	19	123	39.2	7	26	63	0	
2011	Chicago	16	89	3,903	43.9	41	223	40.4	4	21	70	0	
2012	Chicago	16	81	3,399	42.0	25	84	39.4	6	34	64	0	
2013	Chicago	16	68	2,763	40.6	15	111	37.9	2	27	65	1	
NFL To	tals	107	467	19,816	42.4	190	1,124	38.6	31	157	76	1	

Additional Statistics: Has two career rushing attempts for [-2] yards, both came on 11/11/07 at Tennessee...attempted one career pass on 11/20/11 vs. San Diego, which fell incomplete...has five career kickoffs [4 in '07 and 1 in '09].

Career Special Teams Tackles (9): 5 in '08, 2 in '11, 1 in '12, 1 in '13.

POSTSEASON

Date	Opponent	GP	No	Yds	Avg	Ret	Yds	Net	TB	In 20	Lg	Blk
2007	Jacksonville	2	5	250	50.0	2	22	41.6	1	1	54	0
NFL Totals		2	5	250	50.0	2	22	41.6	1	1	54	0

REGULAR-SEASON SINGLE-GAME HIGHS:

No. of Punts: 11, at Denver, 12/11/11; Total Yards: 526, at Denver, 12/11/11; Average (min. 2 punts): 50.5, vs. Buffalo, 9/14/08; Net (min. 2 punts): 49.8, vs. Oakland, 12/23/07; Touchbacks: 2, three times, last at Dallas, 10/31/10; Inside 20: 4, five times, last at Minnesota, 12/1/13; Long: 76, at Tampa Bay, 10/28/07.



TROY POLAMALU 5

HEIGHT: 5-10 WEIGHT: 207 COLLEGE: Southern California BORN: April 19, 1981 BIRTHPLACE: Santa Ana, Calif. HOW ACQUIRED: D1-'03 (#16) NFL EXPERIENCE: 12th year

CAREER HIGHLIGHTS

- Selected to the Pro Bowl eight times (2004-08, 2010-11, '13).
- Named AP first-team All-Pro four times (2005, 2008, 2010-2011) and second-team two times (2004, 2007).
- Named to Pro Football Weekly's and Professional Football Writers of America's All-NFL Team four times (2005, 2008, 2010-2011).
- Selected to the 2000's NFL All-Decade Team.
- Tied for the second-most defensive touchdowns during the regular season in franchise history with five.
- Named AP NFL Defensive Player of the Year and NFL 101 AFC Defensive Player of the Year (2010).
- Named the Steelers' MVP and Walter Payton Man of the Year (2010).
 - Named Sporting News' All-Pro Defense twice [2008, 2010].
- Named Sports Illustrated All-Pro twice (2008, 2010).
- Named to *Pro Football Weekly's* Midseason All-Pro Team three times (2008, 2010-11).
- Earned AFC Defensive Player of the Week seven times (Week 12, 2013 / Week 17, 2011 / Weeks 13-14, 2010 / Week 2, 2008 / Week 6, 2006 / Week 10, 2004).
- Earned the Joe Greene Great Performance Award, given annually to the Steelers' top rookie, in 2003.

(146-130/14-14): Re-signed to a new threeyear contract on March 5, 2014...re-signed a four-year extension on September 10, 2011...re-signed a four-year extension on July 23, 2007...originally selected by the Steelers in the first round (16th overall) of the 2003 NFL Draft.

(16-16): Started at SS for all 16 games...named 2013 to the Pro Bowl for the eighth time...finished the season with a career-high 85 tackles (third-most on the team), two sacks (tied for second-most in his career), two interceptions, five forced fumbles (career high), 12 passes defensed (tied for secondmost in his career), one fumble recovery and one defensive touchdown...recorded at least one sack, one interception, one forced fumble and one fumble recovery in the same regular season for the third time in his career (2010 and 2005)...has 398 interception return yards in his career, the ninth-most in team history...is tied with Darren Perry and Jack Ham (32) for the seventh-most interceptions in franchise history...registered his third interception return for a touchdown during the regular season to tie Dwayne Woodruff, Carnell Lake, Deshea Townsend and Compagno for the fourth-most in team history...recorded his fifth career defensive touchdown to tie Lake, Woodruff and Jack Butler for the second-most defensive touchdowns in team history...named AFC Defensive Player of the Week (Week 12 at Cleveland).

- 9/16 at Cincinnati: Finished second on the team with nine tackles...added a team-high two pass breakups.
- 9/22 vs. Chicago: Blocked the Bears' PAT late in the fourth quarter...marked the first blocked PAT by a Steeler since Ziggy Hood (10/28/12 vs. Washington).
- 9/29 vs. Minnesota (London): Tied for second on the team in tackles (7).
- 10/27 at Oakland: Intercepted QB Terrelle Pryor on third-and-seven late in the first quarter and returned it 17 yards to the Oakland 48-yard line...recorded his first sack of the season, a five-yard loss on Pryor.
- 11/3 at New England: Forced a fumble on RB Stevan Ridley on the first possession of the third quarter that was recovered by LB LaMarr Woodley...the

TROY POLAMALU

ensuing drive resulted in a touchdown...on fourthand-goal from the Pittsburgh one-yard line, tackled Ridley for no gain in the first quarter...led the defensive backs with a season-high 10 tackles.

- ◆ 11/24 at Cleveland: Named AFC Defensive Player of the Week for his Week 12 performance...recorded one sack, one fumble recovery and a career-high two forced fumbles...forced and recovered a fumble of RB Chris Ogbonnaya...forced a fumble on a sack of QB Brandon Weeden in the fourth quarter that was recovered by DE Cameron Heyward...marked his third forced fumble of the season and 10th of his career...now has six career fumble recoveries...tied Lee Flowers (12.0) for the fourth-most career sacks by a Steelers' defensive back since sacks became an official statistic in 1982 (Carnell Lake-21.5 / Deshea Townsend-15.5 / Rod Woodson-13.5).
- 12/8 vs. Miami: Returned an interception 19 yards for a touchdown in the third quarter...marked his third career interception return for a touchdown and fifth career defensive touchdown.
- 12/15 vs. Cincinnati: Forced a fumble that DE Ziggy Hood recovered.
- 12/22 at Green Bay: Forced a fumble on QB Matt Flynn that DE Brett Keisel recovered late in the fourth quarter...RB Le'Veon Bell scored the gamewinning touchdown on the ensuing drive...marked career best fifth forced fumble of the season.

2012 [7-7]: Started seven games at SS...missed nine games due to a calf injury...became the fifth defensive back in team history to record 10.0 career sacks since sacks became an official statistic in 1982...recorded his 30th career interception to become just the ninth player in team history to record 30 career interceptions.

- 9/9 at Denver: Started at SS and posted nine tackles...inactive due to a calf injury for the next two contests (vs. N.Y. Jets and at Oakland).
- 10/7 vs. Philadelphia: Made his return to the starting lineup...reinjured his calf late in the first quarter and did not return. Was inactive for the next seven games due to a calf injury (10/11 at Tennessee 11/25 at Cleveland).
- 12/2 at Baltimore: Returned to the starting lineup after missing the previous seven games due to a calf injury...was part of a secondary that held the Ravens to 177 net passing yards.

- 12/9 vs. San Diego: Tied for the most tackles (7) for the defensive backs.
- 12/23 vs. Cincinnati: Led the defensive backs with eight tackles...recorded a six-yard sack of QB Andy Dalton, giving him 10.0 career sacks.
- 12/30 vs. Cleveland: Recorded an interception at the Pittsburgh 16-yard line in the first quarter...marked his 30th career interception...the Steelers improved to 25-3 in the regular season when he records an interception.

[16-16/1-1]: Started all 16 regular-season games and the lone postseason contest at SS...named to *Pro Football Weekly's* Midseason All-Pro Team...named to *Pro Football Weekly's* and Professional Football Writers of America's 2011 All-NFL Team...named an AFC Pro Bowl Starter... named AP first-team All-Pro...finished second on the team with 90 tackles...had one sack, two interceptions, 13 pass breakups and one fumble recovery that was returned for a touchdown...passed Jack Lambert [28] for the ninth-most interceptions in franchise history.

- 9/18 vs. Seattle: Recorded a team-high nine tackles and one pass breakup...recorded his first sack of the season and ninth of his career.
- 9/25 at Indianapolis: Returned a fumble that was forced by LB James Harrison 16 yards for a touchdown.
- 10/2 at Houston: Finished with a team-high 10 tackles.
- 10/9 vs. Tennessee: Recorded eight tackles and three pass breakups...surpassed 600 tackles for his career.
- 10/16 vs. Jacksonville: Registered four tackles and one QB pressure...was part of a defense that held the Jaguars to 109 yards passing.
- 11/6 vs. Baltimore: Made his 100th career start at SS.
- 11/13 at Cincinnati: Registered a team-high 10 tackles and one pass breakup.
- 11/27 at Kansas City: Left the game in the first quarter with concussion-like symptoms and did not return.
- 12/8 vs. Cleveland: Recorded an interception early in the second quarter and returned it 33 yards...it was his sixth career interception versus the Browns, the most against any opponent.

TROY POLAMALU

- 12/19 at San Francisco: Finished with a team-best seven tackles.
- 1/1 at Cleveland: Registered his 29th career interception, passing Jack Lambert (28) for the ninth most in franchise history.
- AFC Wild Card Game 1/8 at Denver: Tied a team high with seven tackles...added one pass breakup.
- [14-14/3-3]: Started 14 games at free safety, 2010 missing two games because of an Achilles injury...earned numerous accolades for his 2010 season...named AP NFL Defensive Player of the Year and NFL 101 AFC Defensive Player of the Year... named AP All-Pro first-team...was named the Steelers' MVP and Walter Payton Man of the Year...named to Pro Football Weekly's Midseason All-Pro Team... named Sporting News' All-Pro Defense, Sports Illustrated All-Pro and to PFW/PFWA All-NFL Team...also was named AFC Defensive Player of the Week in back-to-back weeks, 13 and 14...finished the season with 82 tackles, seven pass breakups, one sack, one forced fumble and one fumble recovery...was second in the NFL with seven interceptions despite missing two games...his 101 interception return yards were the most in his career and his interception return for a touchdown against Cincinnati in Week 14 was the second of his career...picked off two passes in that game, marking his second career multi-interception game...started all three postseason contests, including Super Bowl XLV.
- 9/12 vs. Atlanta: Returned to the starting free safety position after missing 11 games in 2009 with a knee injury...picked off QB Matt Ryan late in the fourth quarter for his first interception of the season.
- 9/19 at Tennessee: Had seven tackles, one sack and one interception...also had two tackles for a loss.
- 10/17 vs. Cleveland: Recorded 10 tackles.
- 10/31 at New Orleans: Played in his 100th career game and finished with eight tackles.
- 11/21 vs. Oakland: Had eight tackles...posted his team-leading third interception of the season and returned it 38 yards.
- 11/28 at Buffalo: Finished with four tackles, one interception, one fumble recovery and two pass breakups.
- 12/5 at Baltimore: Named AFC Defensive Player of the Week for his Week 13 performance...posted his first sack of the year and forced a fumble of Ravens' QB Joe Flacco that set up the eventual game-winning

- touchdown for Pittsburgh...added six tackles and two pass breakups.
- ◆ 12/12 vs. Cincinnati: Named AFC Defensive Player of the Week for his Week 14 performance...had two tackles...returned an interception 45 yards for a touchdown in the second quarter, his second career interception returned for a touchdown in the regular season...added his sixth interception of the season in the fourth quarter, marking his second career multi-interception game...had two pass breakups.
- 1/2 at Cleveland: Returned to the starting lineup after missing two games with an ankle injury...picked off his career-best (tied, 2008) seventh pass of the season on the Browns' first drive of the game.
- AFC Divisional Game 1/15 vs. Baltimore: Tallied seven tackles...was part of a defense that held the Ravens to 125 yards passing and forced three turnovers.
- AFC Championship Game 1/23 vs. N.Y. Jets: Had seven tackles...was part of a defense that held the Jets to less than 300 total yards.
- Super Bowl XLV 2/6 vs. Green Bay: Recorded three tackles.
- **2009** (5-5): Left season opener in the second quarter with a knee injury...missed the next four games...returned in Week 6 vs. Cleveland...reinjured his knee in Week 10 and missed the final seven games of the season...tied the team lead with three interceptions.
- 9/10 vs. Tennessee: Finished with five solo tackles, one interception and one pass defensed...left the game in the second quarter with a knee injury.
- 10/18 vs. Cleveland: Returned from a knee injury to make his second start this season...recorded three solo tackles, one pressure and one interception.
- 11/9 at Denver: Recorded three solo tackles, two pass breakups and one interception.
- 11/15 vs. Cincinnati: Registered one solo tackle before leaving the game early due to a knee injury.
- (16-16/3-3): Started all 16 regular-season games for the first time in three seasons...

 named an AP All-Pro first-team, AFC Pro Bowl starter and AFC Defensive Player of the Week and GMC Sierra Defensive Player of the Week in Week 2 after registering six tackles (four solo), one interception and one pass defense in a victory at Cleveland...

 PFW/PFWA All-NFL and All-AFC...The Sporting News All-Pro...Sports Illustrated All-Pro...Pro Football

TROY POLAMALU

Weekly Midseason All-Pro...finished fourth on the team with 87 tackles (61 solo) and had 11 pass defenses...led the team and finished second (tied) in the AFC with a career-high seven interceptions... established a career high by intercepting a pass in four consecutive games from Weeks 11-14...started all three postseason games...his 40-yard interception return for a score against the Ravens in the AFC Championship Game was the first of his postseason career and the first postseason interception return for a touchdown in team history.

- 9/7 vs. Houston: Recorded his 11th career interception, and his first since October 26, 2006, when he picked off Matt Schaub in the second quarter, leading to a Hines Ward touchdown reception and a 21-0 Steelers lead.
- 9/14 at Cleveland: Recorded an interception as time ran out in the second quarter to end a potential Browns scoring drive and returned it for 12 yards.
- 9/21 at Philadelphia: Third quarter interception marked his third consecutive game with an interception, the longest streak of his career.
- 10/19 at Cincinnati: Finished with five solo tackles...
 left the game early due to a head injury.
- 11/16 vs. San Diego: Recorded his fourth interception of the season on the game's opening drive and returned it four yards.
- 11/20 vs. Cincinnati: Finished with eight tackles (six solo) and one interception, which he returned for 19 yards late in the fourth quarter to secure the victoru.
- 11/30 at New England: Finished with six tackles (four solo) and had a team-high three passes defensed...picked off a Matt Cassel pass in the fourth quarter and returned it 23 yards.
- 12/7 vs. Dallas: Finished with a season-high 10 tackles (seven solo) and one interception...extended his streak to a career-high four consecutive games with an interception.
- ◆ 12/14 at Baltimore: Made his 70th career start at SS.
- 12/21 at Tennessee: Finished with nine tackles (four solo).
- AFC Divisional Game 1/11 vs. San Diego: Recorded four tackles (three solo) and had one QB pressure.
- AFC Championship Game 1/18 vs. Baltimore: Finished with five tackles (four solo) and two passes defensed...had a 40-yard interception return for a touchdown in the fourth quarter...was his third

- career postseason interception, and his first for a score...was the longest postseason interception return in team history and also the first postseason interception return for a touchdown in team history.
- Super Bowl XLIII 2/1 vs. Arizona: Made his 10th consecutive postseason start...finished with two assisted tackles and one pass defensed.

(11-11/1-1): Started 11 games and the playoff game against Jacksonville...missed the
Seattle game in Week 5 due to a rib injury...missed
Weeks 12-14 with a knee injury...earned his fourth
straight trip to the Pro Bowl (missed game due to
injury)...named AP All-Pro second-team...finished
fifth on the team with 74 tackles...finished third on
the team with 12 passes defensed...tied for second
with a career-high three forced fumbles while also
recording a fumble recovery.

- 9/23 vs. San Francisco: Led the team with seven solo tackles...also had one quarterback hit.
- 9/30 at Arizona: Started at SS, but only saw action on 30 snaps due to an abdominal injury...still managed to log two solo tackles and three passes defensed... also caused Edgerrin James fumble and had a recovery on a Larry Fitzgerald fumble.
- 10/21 at Denver: Returned to his starting role at SS and made his 50th career start...logged 56 defensive snaps...led the team with nine solo tackles.
- 10/28 at Cincinnati: Tied for first on the team with nine solo tackles.
- 11/5 vs. Baltimore: Finished second on the team with seven solo tackles...forced his second fumble of the season that led to a Pittsburgh TD...part of a defensive unit that allowed the Ravens only 104 total yards and five first downs.
- 11/18 at N.Y. Jets: Led the team in solo tackles with seven.
- 12/16 vs. Jacksonville: Returned to action after missing three games due to a knee injury...finished the game with a team-high (tied) 10 tackles (seven solo) and had one pass defensed.
- 12/20 at St. Louis: Finished the game with a teamhigh 11 solo tackles, one pass defensed and one forced fumble on Rams' RB Steven Jackson.
- AFC Wild Card Game 1/5 vs. Jacksonville: Registered his 7th consecutive postseason start at SS...finished the game with two tackles.

TROY POLAMALU

- (13-13): Played and started 13 games at strong safety...earned his third straight trip to the Pro Bowl, including his second consecutive start...finished the season with 82 tackles, third on the team...added one sack and a team-high (tied) three interceptions...also forced one fumble...named AFC Defensive Player of the Week for Week 6.
- 9/7 vs. Miami: Recorded a team-high 10 tackles (seven solo)...also recorded a pass defensed and a forced fumble...sealed the game with a late fourthquarter interception of Daunte Culpepper.
- 10/15 vs. Kansas City: Recorded a team-high nine solo tackles and one pass defensed...grabbed his second interception of the season, returning it 49 yards...was recognized as the AFC Defensive Player of the Week for his efforts.
- 10/22 at Atlanta: Recorded a team-high nine tackles (seven solo) and a pass defensed...recorded an interception off a Michael Vick pass.
- 10/29 at Oakland: Recorded eight tackles (six solo), including two tackles for loss...held the Raiders to 17 yards passing.
- 11/12 vs. New Orleans: Logged only 14 snaps before suffering a concussion...did not return.
- ◆ 11/19 at Cleveland: Recorded seven tackles (six solo), one sack and two passes defensed...almost single handedly got the Steelers the ball back trailing 20-17 with 4:10 left after forcing Cleveland to punt following a three-and-out...sacked Cleveland QB Charlie Frye on first down, recorded a tackle on Jason Wright on second down and recorded a pass defensed on a pass intended for Kellen Winslow on third down...the Steelers got the ball back and scored the game-winning touchdown.
- 11/26 at Baltimore: Had a team-high 10 tackles (tied) and eight solo before leaving the game with a sprained knee in the fourth quarter...added one quarterback hurry/pressure.
- 12/3 vs. Tampa Bay: Was inactive due to a knee injury, missing the first game of his career.
- 12/24 vs. Baltimore: Started at SS after missing the three previous games with a knee injury...had a game-high (tied) eight tackles (five solo).

(16-16/4-4): Was a first-team AP All-Pro selection...named to his second straight Pro Bowl, earning his first start...finished with a personal-best 100 tackles to rank third on the team...had three sacks, three fumble recoveries and two intercep-

- tions...tied an NFL record for safeties by posting three sacks at Houston in Week 2...tied for the team high with 24 postseason tackles...had one interception in the playoffs (AFC Wild Card Game)...had four games with 10 tackles.
- 9/11 vs. Tennessee: Recorded three solo tackles, one interception and one fumble recovery.
- 9/18 at Houston: Tied an NFL record and set a team record with three sacks in a game from the safety position...added three solo tackles, defensed one pass and recorded one quarterback pressure.
- 9/25 vs. New England: Recorded four tackles (three solo), registered two quarterback hurries/pressures and a pass defensed.
- ◆ 10/10 at San Diego: Led the team with 10 tackles (nine solo).
- 10/16 vs. Jacksonville: Recorded seven tackles (six solo)...also had two quarterback hurries/pressures and a pass defensed.
- 10/31 vs. Baltimore: Finished with a game-high 10 tackles, including six solo.
- 11/6 at Green Bay: Recorded seven tackles (six solo)...also recovered two fumbles, one he returned 77 yards for his second career touchdown.
- 11/13 vs. Cleveland: Had six tackles (five solo) and a quarterback hurry/pressure in which he hit Trent Dilfer, causing Dilfer's pass to be intercepted by LB Joey Porter.
- 11/20 at Baltimore: Had a game-high 10 tackles (nine solo)...logged one quarterback pressure/hurry.
- 11/28 at Indianapolis: Tied a game high with nine tackles (seven solo) and his second interception of the season...returned the interception 36 yards to set up the team's only touchdown of the game.
- 1/1 vs. Detroit: Led team with 10 solo tackles while logging 60 plays...defended one pass and forced one fumble.
- ◆ AFC Wild Card Game 1/8 at Cincinnati: Recorded six tackles (four solo), one tackle for a loss, one-half sack, one interception and one defensed pass... interception was second of his career in the postseason and was returned four yards and then pitched to FS Chris Hope who ran an additional five yards before being tackled.
- AFC Divisional Game 1/15 at Indianapolis: Recorded seven tackles (two solo) and two passes defensed... had an interception overturned following a contro-

TROY POLAMALU

versial replay challenge...teamed with Clark Haggans to tackle Edgerrin James at the two-yard line to prevent a Colts touchdown.

- ◆ AFC Championship Game 1/22 at Denver: Tied for second on the team with six tackles (five solo).
- Super Bowl XL 2/5 vs. Seattle: Started at SS and recorded five tackles (four solo).

[16-16/2-2]: Named to his first career Pro 2004 Bowl...finished tied for second on the team (Chris Hope) during the regular season with 97 total tackles (66 solo).

- 9/9 at Baltimore: Led the team with 14 tackles [10] solo).
- 9/26 at Miami: Recorded his first pro interception and returned it 10 yards...finished with six total tackles (four solo).
- ◆ 10/3 vs. Cincinnati: Scored the first touchdown of his pro career on a dramatic interception, which he returned 26 yards to seal the Steelers' victory...his second interception in as many weeks.
- ◆ 10/10 vs. Cleveland: Finished with four total tackles (two solo)...also was credited with one quarterback hurry/pressure and one pass defensed.
- ♦ 11/7 vs. Philadelphia: Led the team with six total tackles, all solo.
- ◆ 11/14 at Cleveland: Produced the first multiple interception game of his career...finished with two interceptions...also recorded five total tackles (four solo).
- ◆ 12/12 vs. N.Y. Jets: Recorded a first-quarter pick that set up the Steelers' first score of the game... returned the interception 22 yards...finished with nine tackles (five solo) and a pass defensed.
- ◆ 12/18 at N.Y. Giants: Registered six total tackles (four solo)...was credited with two passes defensed and two special teams tackles (one solo).
- 12/26 vs. Baltimore: Collected four total tackles (two solo)...also was credited with a quarterback hurry/pressure.
- ◆ 1/2 at Buffalo: Registered his first sack of the season (for seven yards), the third of his career, in 12 defensive snaps.
- ◆ AFC Divisional Playoff 1/15 vs. N.Y. Jets: Registered the first postseason interception of his career...returned it 14 yards...finished with seven total tackles (four solo)...also was credited with a pass defensed.

- AFC Championship Game 1/23 vs. New England: Finished with seven total tackles, including six solo stops.
- [16-0]: Came on strong at the end of the 2003 season...earned his way into the Steelers' pass defense and emerged as a top special teams player...led the team with 25 special teams tackles [14 solo]...finished with 29 total tackles [16 solo] and two sacks...also was credited with three passes defensed and one forced fumble.
- ◆ 10/26 vs. St. Louis: Finished with four total tackles (three solo)...also was credited with a quarterback hurry/pressure and one pass defensed...played 41 defensive snaps.
- 11/23 at Cleveland: Finished with four total tackles (two solo)...also was credited with a team-high four special teams tackles (three solo) and three quarterback hurries/pressures.
- 11/3 vs. Cincinnati: Plaued 54 defensive snaps... registered his first career sack...played 29 defensive snaps...finished with four total tackles (all solo).
- 12/21 vs. San Diego: Registered his second career sack and first career forced fumble that was recovered by Deshea Townsend and led to a Steelers' TD... finished with two total tackles (one solo)...also was credited with one pass defense and three special teams assists.

Was a three-year starter who became the COLLEGE Trojans' first two-time All-American since

Tony Boselli (1992, 1994)...was one of three finalists for the 2002 Jim Thorpe Award, given to the nation's top defensive back...recorded 278 tackles with 29 stops behind the line of scrimmage, six interceptions (returned three for touchdowns), 13 pass deflections, two fumble recoveries and four blocked punts during his career... earned a bachelor's degree in history. 2002: Voted All-American first-team selection by The NFL Draft Report, Associated Press, Walter Camp, Football News, CBS Sportsline and ESPN, earning second-team honors from The Sporting News during his senior season...was one of three finalists for the Jim Thorpe Award...All-PAC-10 Conference first-team choice...was a team captain and recipient of the team's Most Inspirational Player Award and Co-Lifter Award...started every game except against California...finished third on the team with 68 tackles (53 solo), including three sacks and nine stops for losses...intercepted one pass and deflected four others. 2001: Was a Football Writers Association, The NFL Draft

TROY POLAMALU

Report and College & Pro Football News-Weekly All-American first-team selection, adding second-team by the Associated Press and third-team recognition from Football News...also was an All-Pac-10 Conference firstteam pick...was a team captain and USC's first All-American safety since Mark Carrier in 1989...also won USC's MVP Award...led team with 118 tackles (79 solo), including 13 for losses (with a 2-yard sack) and six passes defensed...had a team-best three interceptions, including two run back for touchdowns...also had two forced fumbles, a fumble recovery (to set up a touchdown), three blocked punts and three punt returns for 27 yards (9.0 avg.)...his 118 tackles were the most by a Trojan safety since Tim McDonald had 140 in 1986. 2000: Received All-Pac-10 honorable mention honors as a sophomore...started all 12 games at strong safety... finished second on the team in tackles with 83 (including 5 for losses), plus he tied for the team lead in both pass deflections (7) and interceptions (2). 1999: Played regularly as a backup safety and linebacker as a freshman...appeared in eight games, making 12 tackles, including two sacks for 28 yards, forced two fumbles, broke up a pass and blocked a punt.

PERSONAL

Attended Douglas High School (Winston, Ore.)...named to 1998 Super Prep All-

Northwest, Tacoma News Tribune Western 100 and All-Far West League second team as a senior...played running back and defensive back...averaged six touchdowns a season...was an all-state center fielder and two-time All-League basketball player...brother, Kaio Aumua, played football at UTEP...is the nephew of former USC fullback Kennedy Pola (1982-85)...has another uncle, Al Pola, who played football at Penn State...has a cousin, Nicky Sualua, who was a running back with the Cincinnati Bengals and the Dallas Cowboys and attended Ohio State...is also the cousin of Leie Sualua, who was a defensive lineman at Oregon; cousin of Joe Polamalu, who played for Oregon State in 1987 and 1988...is the son of Suila Polamalu...has one brother, Sakio Aumua, and three sisters, Tria Aumua, Sheila Aumua and Lupe Aumua...grew up with cousins Joe Polamalu, Darren Polamalu and Brandon Polamalu...is married to Theodora and they have two sons, Paisios and Ephram...Full name: Troy Aumua Polamalu.

Pola	malu's 2013 (AME-B	Y-GAME S	TATISTI	es							
Date	Opponent	GP	GS	T	AT	TOT	Sacks	Yds	Int/Yds	PD	FF	FR
9/8	TENNESSEE	1	1	5	1	6	0.0	0.0	0/0	0	0	0
9/16	at Cincinnati	1	1	6	3	9	0.0	0.0	0/0	2	0	0
9/22	CHICAGO	1	1	4	1	5	0.0	0.0	0/0	0	0	0
9/29	vs. Minnesota	1	1	4	3	7	0.0	0.0	0/0	0	0	0
10/13	at N.Y. Jets	1	1	6	1	7	0.0	0.0	0/0	0	0	0
10/20	BALTIMORE	1	1	5	2	7	0.0	0.0	0/0	1	0	0
10/27	at Oakland	1	1	2	1	3	1.0	5.0	1/17	1	0	0
11/3	at New England	1	1	8	2	10	0.0	0.0	0/0	0	1	0
11/10	BUFFAL0	1	1	3	0	3	0.0	0.0	0/0	2	0	0
11/17	DETROIT	1	1	3	2	5	0.0	0.0	0/0	0	0	0
11/24	at Cleveland	1	1	3	1	4	1.0	0.0	0/0	1	2	1
11/28	at Baltimore	1	1	3	0	3	0.0	0.0	0/0	0	0	0
12/8	MIAMI	1	1	2	1	3	0.0	0.0	1/19t	2	0	0
12/15	CINCINNATI	1	1	4	1	5	0.0	0.0	0/0	2	1	0
12/22	at Green Bay	1	1	3	1	4	0.0	0.0	0/0	1	1	0
12/29	Cleveland	1	1	3	1	4	0.0	0.0	0/0	0	0	0
SEASON	N TOTALS	16	16	64	21	85	2.0	5.0	2/36	10	5	1

Polo	ı <mark>malu's</mark> 2012	GAME-B	Y-GAME S	TATISTI	CS							
Date	Opponent	GP	GS	T	AT	TOT	Sacks	Yds	Int/Yds	PD	FF	FR
9/9	at Denver	1	1	5	4	9	0.0	0.0	0/0	0	0	0
9/16	N.Y. JETS						INACTIVE					
9/23	at Oakland						INACTIVE					
10/7	PHILADELPHIA	1	1	2	0	2	0.0	0.0	0/0	0	0	0
10/11	at Tennessee						INACTIVE					
10/21	at Cincinnati						INACTIVE					
10/28	WASHINGTON						INACTIVE					
11/4	at N.Y. Giants						INACTIVE					
11/12	KANSAS CITY						INACTIVE					
11/18	BALTIMORE						INACTIVE					

TROY POLAMALU

Polamalu's 2012 GAME-BY-GAME STATISTICS (Continued)												
Date	Opponent	GP	GS	T	AT	TOT	Sacks	Yds	Int/Yds	PD	FF	FR
11/25	at Cleveland						INACTIVE					
12/2	at Baltimore	1	1	2	0	2	0.0	0.0	0/0	0	0	0
12/9	SAN DIEGO	1	1	5	2	7	0.0	0.0	0/0	1	0	0
12/16	at Dallas	1	1	6	0	6	0.0	0.0	0/0	0	0	0
12/23	CINCINNATI	1	1	7	1	8	1.0	6.0	0/0	1	0	0
12/30	CLEVELAND	1	1	7	1	8	0.0	0.0	1/1	2	0	0
SEASO	N TOTALS	7	7	34	8	42	1.0	6.0	1/1	4	0	0

Pola	ımalu's 2011 G	AME-I	BY-GAME S	TATISTI	CS							
Date	Opponent	GP	GS	T	AT	TOT	Sacks	Yds	Int/Yds	PD	FF	FR
9/11	at Baltimore	1	1	2	2	4	0.0	0.0	0/0	0	0	0
9/18	SEATTLE	1	1	7	2	9	1.0	0.0	0/0	1	0	0
9/25	at Indianapolis	1	1	3	3	6	0.0	0.0	0/0	2	0	1
10/2	at Houston	1	1	9	1	10	0.0	0.0	0/0	0	0	0
10/9	TENNESSEE	1	1	8	0	8	0.0	0.0	0/0	3	0	0
10/16	JACKSONVILLE	1	1	4	0	4	0.0	0.0	0/0	0	0	0
10/23	at Arizona	1	1	1	2	3	0.0	0.0	0/0	0	0	0
10/30	NEW ENGLAND	1	1	4	0	4	0.0	0.0	0/0	0	0	0
11/6	BALTIMORE	1	1	5	0	5	0.0	0.0	0/0	0	0	0
11/13	at Cincinnati	1	1	7	3	10	0.0	0.0	0/0	1	0	0
11/27	at Kansas City	1	1	2	0	2	0.0	0.0	0/0	0	0	0
12/4	CINCINNATI	1	1	4	0	4	0.0	0.0	0/0	1	0	0
12/8	CLEVELAND	1	1	6	1	7	0.0	0.0	1/33	0	0	0
12/19	at San Francisco	1	1	7	0	7	0.0	0.0	0/0	0	0	0
12/24	ST. LOUIS	1	1	4	1	5	0.0	0.0	0/0	2	0	0
1/1	at Cleveland	1	1	2	0	2	0.0	0.0	1/0	3	0	0
SEASOI	N TOTALS	16	16	75	15	90	1.0	0.0	2/33	13	0	1
POSTS	EASON											
1/8	at Denver	1	1	5	2	7	0.0	0.0	0/0	1	0	0
POSTSE	EASON TOTALS	1	1	5	2	7	0.0	0.0	0/0	1	0	0

9/12 ATLANTA 1 1 4 2 6 0.0 0.0 1/0 0 0 9/19 at Tennessee 1 1 3 4 7 0.0 0.0 1/0 0 0 9/19 at Tennessee 1 1 3 4 7 0.0 0.0 1/0 0 0 9/26 at Tampa Bay 1 1 4 4 1 5 0.0 0.0 0.0 0/0 0 0 10/3 BALTIMORE 1 1 1 4 0 4 0.0 0.0 0/0 0/0 0 0 10/17 CLEVELAND 1 1 5 5 10 0.0 0.0 0/0 0 0 10/24 at Miami 1 1 5 4 9 0.0 0.0 0/0 0 0 10/24 at Miami 1 1 5 4 9 0.0 0.0 0/0 0 0 10/31 at New Orleans 1 1 6 2 8 0.0 0.0 0/0 0 0 11/8 at Cincinnati 1 1 7 0 7 0.0 0.0 0/0 0 0 11/14 NEW ENGLAND 1 1 3 2 5 0.0 0.0 0/0 0 0 11/21 OAKLAND 1 1 6 2 8 0.0 0.0 0/0 0 0 11/22 ATLAND 1 1 6 2 8 0.0 0.0 0/0 0 0 11/23 ATLAND 1 1 1 6 2 8 0.0 0.0 1/39 1 0 11/25 at Baltimore 1 1 4 0 4 0.0 0.0 1/39 1 0 11/27 at Clincinnati 1 1 1 2 0 1 0.0 0.0 0/0 2 1 12/19 NY. JETS INACTIVE 12/23 CAROLINA INACTIVE 12/23 CAROLINA INACTIVE 12/24 at Cleveland 1 1 1 1 0 1 0.0 0.0 1/0 0 0 SEASON TOTALS 14 14 58 24 82 1.0 15.0 7/101 7 1 POSTSEASON 1/15 BALTIMORE 1 1 2 5 7 0.0 0.0 0/0 0 0 2/6 vs. Green Bay 1 1 3 3 0 3 0.0 0.0 0/0 0.0 0/0 0	Polo	<mark>amalu's</mark> 2010 (GAME-B	Y-GAME S	STATISTI	CS							
9/19 at Tennessee 1 1 3 4 7 0.0 0.0 1/0 0 0 9/26 at Tampa Bay 1 1 4 1 5 0.0 0.0 0.0 0/0 0 0 10/3 BALTIMORE 1 1 4 0 4 0.0 0.0 0.0 0/0 0 0 10/3 BALTIMORE 1 1 5 5 10 0.0 0.0 0/0 0 0 10/24 at Miami 1 1 5 4 9 0.0 0.0 0/0 0 0 10/24 at Miami 1 1 6 2 8 0.0 0.0 0/0 0 0 10/31 at New Orleans 1 1 6 2 8 0.0 0.0 0/0 0 0 11/8 at Cincinnati 1 1 7 0 7 0.0 0.0 0/0 0 0 11/8 at Cincinnati 1 1 7 0 7 0.0 0.0 0/0 0 0 11/24 NEW ENGLAND 1 1 3 2 5 0.0 0.0 0/0 0 0 11/25 at Buffalo 1 1 4 0 4 0.0 0.0 1/39 1 0 11/25 at Buffalo 1 1 4 0 4 0.0 0.0 1/39 1 0 11/27 at Cleveland 1 1 1 1 2 0 0 0.0 0/0 0 2 12/19 NY, JETS INACTIVE 12/23 CAROLINA INACTIVE 1/2 at Cleveland 1 1 1 0 1 0.0 0.0 1/0 0 0 SEASON TOTALS 14 14 58 24 82 1.0 15.0 7/101 7 1 POSTEEASON 1/15 BALTIMORE 1 1 2 5 7 0.0 0.0 0/0 0/0 0 2/6 vs. Green Bay 1 1 3 3 4 7 0.0 0.0 0/0 0/0 0 0 0	Date	Opponent	GP	GS	T	AT	TOT	Sacks	Yds	Int/Yds	PD	FF	FR
9/26 at Tampa Bay 1 1 4 4 1 5 0.0 0.0 0.0 0/0 0 0 10/3 BALTIMORE 1 1 1 4 0 4 0.0 0.0 0.0 0/0 0 0 10/17 CLEVELAND 1 1 5 5 10 0.0 0.0 0/0 0 0 10/24 at Miami 1 1 5 4 9 0.0 0.0 0/0 0 0 10/24 at New Orleans 1 1 6 6 2 8 0.0 0.0 0/0 0 0 11/8 at Cincinnati 1 1 7 0 7 0.0 0.0 0/0 0 0 11/14 NEW ENGLAND 1 1 3 2 5 7 0.0 0.0 0/0 0 0 11/12 0AKLAND 1 1 6 2 8 0.0 0.0 1/39 1 0 11/12 0AKLAND 1 1 6 2 8 0.0 0.0 1/39 1 0 11/12 at Buffalo 1 1 4 0 4 0.0 0.0 1/39 1 0 11/25 at Baltimore 1 1 5 1 6 1.0 15.0 0/0 2 1 12/19 NY. JETS INACTIVE 12/19 NY. JETS INACTIVE 12/19 TATUBE INACTIVE 12/23 CAROLINA INACTIVE 12/24 at Cleveland 1 1 1 0 1 0.0 0.0 1/0 0 0 SEASON TOTALS 14 14 58 24 82 1.0 15.0 7/101 7 1	9/12	ATLANTA	1	1	4	2	6	0.0	0.0	1/0	0	0	0
10/3 BALTIMORE 1 1 4 4 0 4 0.0 0.0 0.0 0/0 0 0 10/17 CLEVELAND 1 1 5 5 10 0.0 0.0 0/0 0 0 10/24 at Miami 1 1 5 4 9 0.0 0.0 0/0 0 0 10/24 at Miami 1 1 5 4 9 0.0 0.0 0/0 0 0 11/23 At New Orleans 1 1 6 2 8 0.0 0.0 0/0 0 0 11/24 at Cincinnati 1 1 7 0 7 0.0 0.0 0/0 0 0 11/24 NEW ENGLAND 1 1 3 2 5 0.0 0.0 0/0 0 0 11/24 DAKLAND 1 1 6 2 8 0.0 0.0 0/0 0 0 11/24 DAKLAND 1 1 6 2 8 0.0 0.0 1/39 1 0 11/28 at Buffalo 1 1 4 0 4 0.0 0.0 1/39 1 0 11/28 at Buffalo 1 1 1 5 1 6 1.0 15.0 0/0 2 1 12/12 CINCINNATI 1 1 1 1 2 0.0 0.0 2/57 2 0 12/19 NY. JETS INACTIVE 12/23 CAROLINA INACTIVE 12/24 CIEVEIAND 1 1 1 0 1 0.0 0.0 1/0 0 0 SEASON TOTALS 14 14 58 24 82 1.0 15.0 7/101 7 1 POSTSEASON 1/15 BALTIMORE 1 1 2 5 7 0.0 0.0 0/0 0 0 2/6 vs. Green Bay 1 1 3 0 3 0.0 0.0 0/0 0/0 0 0	9/19	at Tennessee	1	1	3	4	7	0.0	0.0	1/0	0	0	0
10/17 CLEVELAND 1 1 1 5 5 10 0.0 0.0 0/0 0 0 0 10/24 at Miami 1 1 5 4 9 0.0 0.0 0/0 0 0 10/31 at New Orleans 1 1 6 2 8 0.0 0.0 0/0 0 0 11/31 at New Orleans 1 1 7 0 7 0.0 0.0 0/0 0 0 11/4 NEW ENGLAND 1 1 3 2 5 0.0 0.0 0/0 0 0 11/21 OAKLAND 1 1 6 2 8 0.0 0.0 0/0 0 0 11/22 at Buffalo 1 1 4 0 4 0.0 0.0 1/39 1 0 11/28 at Buffalo 1 1 4 0 4 0.0 0.0 1/5 2 0 12/5 at Baltimore 1 1 5 1 6 1.0 15.0 0/0 2 1 12/12 (INCINNATI 1 1 1 1 1 2 0.0 0.0 2/57 2 0 12/19 NY. JETS INACTIVE 12/23 CAROLINA 1/2 at Cleveland 1 1 1 0 1 0.0 0.0 1/0 0 0 SEASON TOTALS 14 14 58 24 82 1.0 15.0 7/101 7 1 POSTSEASON 1/15 BALTIMORE 1 1 2 5 7 0.0 0.0 0/0 0/0 0 2/6 vs. Green Bay 1 1 3 3 0 3 0.0 0.0 0/0 0/0 0/0 0	9/26	at Tampa Bay	1	1	4	1	5	0.0	0.0	0/0	0	0	0
10/24 at Miami 1 1 5 4 9 0.0 0.0 0/0 0 0 10/31 at New Orleans 1 1 6 2 8 0.0 0.0 0/0 0 0 11/8 at Cincinnati 1 1 7 0 7 0.0 0.0 0/0 0 0 11/14 NEW ENGLAND 1 1 3 2 5 0.0 0.0 0/0 0 0 11/21 OAKLAND 1 1 6 2 8 0.0 0.0 1/39 1 0 11/28 at Buffalo 1 1 4 0 4 0.0 0.0 1/5 2 0 12/12 CINCINNATI 1 1 1 1 1 2 0.0 0.0 2/57 2 0 12/19 NY, JETS INACTIVE 12/23 CAROLINA INACTIVE 1/2 at Cleveland 1 1	10/3	BALTIMORE	1	1	4	0	4	0.0	0.0	0/0	0	0	0
10/31 at New Orleans 1 1 6 2 8 0.0 0.0 0/0 0 0 11/8 at Cincinnati 1 1 7 0 7 0.0 0.0 0/0 0 0 11/14 NEW ENGLAND 1 1 3 2 5 0.0 0.0 0/0 0 0 11/21 OAKLAND 1 1 6 2 8 0.0 0.0 1/39 1 0 11/28 at Baltimore 1 1 4 0 4 0.0 0.0 1/5 2 0 12/5 at Baltimore 1 1 1 1 2 0.0 0.0 2/57 2 0 12/12 CINCINNATI 1 1 1 1 2 0.0 0.0 2/57 2 0 12/19 NY. JETS 1 1 1 0 1 0.0 <td>10/17</td> <td>CLEVELAND</td> <td>1</td> <td>1</td> <td>5</td> <td>5</td> <td>10</td> <td>0.0</td> <td>0.0</td> <td>0/0</td> <td>0</td> <td>0</td> <td>0</td>	10/17	CLEVELAND	1	1	5	5	10	0.0	0.0	0/0	0	0	0
11/8 at Cincinnati 1 1 7 0 7 0.0 0.0 0/0 0 0 11/14 NEW ENGLAND 1 1 3 2 5 0.0 0.0 0/0 0 0 11/21 OAKLAND 1 1 6 2 8 0.0 0.0 1/39 1 0 11/28 at Buffalo 1 1 4 0 4 0.0 0.0 1/5 2 0 12/5 at Baltimore 1 1 5 1 6 1.0 15.0 0/0 2 1 12/5 at Baltimore 1 1 1 1 2 0.0 0.0 2/57 2 0 12/12 CINCINNATI 1 1 1 1 2 0.0 0.0 2/57 2 0 12/19 NY. JETS 1 1 1 0 1 0.0	10/24	at Miami	1	1	5	4	9	0.0	0.0	0/0	0	0	0
11/14 NEW ENGLAND 1 1 3 2 5 0.0 0.0 0/0 0 0 11/21 OAKLAND 1 1 1 6 2 8 0.0 0.0 1/39 1 0 11/28 at Buffalo 1 1 4 0 4 0.0 0.0 1/5 2 0 12/5 at Baltimore 1 1 5 1 6 1.0 15.0 0/0 2 1 12/12 CINCINNATI 1 1 1 1 2 0.0 0.0 2/57 2 0 12/19 N.Y. JETS INACTIVE 12/23 CAROLINA 1/2 at Cleveland 1 1 1 1 0 1 0.0 0.0 1/0 0 0 SEASON TOTALS 14 14 58 24 82 1.0 15.0 7/101 7 1 POSTSEASON 1/15 BALTIMORE 1 1 2 5 7 0.0 0.0 0/0 0 0 1/23 N.Y. JETS 1 3 4 7 0.0 0.0 0/0 0 0 1/23 N.Y. JETS 1 1 3 4 7 0.0 0.0 0/0 0 0 1/26 vs. Green Bay 1 1 3 0 3 0.0 0.0 0/0 0/0 0	10/31	at New Orleans	1	1	6	2	8	0.0	0.0	0/0	0	0	0
11/21 OAKLAND 1 1 6 2 8 0.0 0.0 1/39 1 0 11/28 at Buffalo 1 1 4 0 4 0.0 0.0 1/5 2 0 12/5 at Baltimore 1 1 5 1 6 1.0 15.0 0/0 2 1 12/5 at Baltimore 1 1 1 2 0.0 0.0 2/57 2 0 12/12 CINCINNATI 1 1 1 1 2 0.0 0.0 2/57 2 0 12/19 N.Y. JETS INACTIVE 12/23 CAROLINA INACTIVE 12/23 CAROLINA INACTIVE 1/2 at Cleveland 1 1 1 1 0 1 0.0 0.0 1/0 0 0 SEASON TOTALS 14 14 58 24 82 1.0 15.0 7/101 7 1 POSTSEASON 1/15 BALTIMORE 1 1 2 5 7 0.0 0.0 0/0 0 0 1/23 N.Y. JETS 1 1 3 4 7 0.0 0.0 0/0 0 0 2/6 vs. Green Bay 1 1 3 0 3 0.0 0.0 0/0 0/0 0	11/8	at Cincinnati	1	1	7	0	7	0.0	0.0	0/0	0	0	0
11/28 at Buffalo 1 1 4 0 4 0.0 0.0 1/5 2 0 12/5 at Baltimore 1 1 5 1 6 1.0 15.0 0/0 2 1 12/12 CINCINNATI 1 1 1 1 2 0.0 0.0 2/57 2 0 12/19 NY. JETS INACTIVE 12/23 CAROLINA INACTIVE 1/2 at Cleveland 1 1 0 1 0.0 0.0 1/0 0 0 0 SEASON TOTALS 14 14 58 24 82 1.0 15.0 7/101 7 1 POSTSEASON 1/15 BALTIMORE 1 1 2 5 7 0.0 0.0 0/0 0 0 0 1/23 NY. JETS 1 1 3 4 7 0.0 0.0 0/0 0 0 0 0	11/14	NEW ENGLAND	1	1	3	2	5	0.0	0.0	0/0	0	0	0
12/5 at Baltimore 1 1 5 1 6 1.0 15.0 0/0 2 1 12/12 CINCINNATI 1 1 1 1 2 0.0 0.0 2/57 2 0 12/19 N.Y. JETS INACTIVE 12/23 CAROLINA INACTIVE 1/2 at Cleveland 1 1 0 1 0.0 0.0 1/0 0 0 SEASON TOTALS 14 14 58 24 82 1.0 15.0 7/101 7 1 POSTSEASON 1/15 BALTIMORE 1 1 2 5 7 0.0 0.0 0/0 0 0 0 1/23 N.Y. JETS 1 1 3 4 7 0.0 0.0 0/0 0 0 0 2/6 vs. Green Bay 1 1 3 0 3 0.0 0.0 0/0 0 0	11/21	OAKLAND	1	1	6	2	8	0.0	0.0	1/39	1	0	0
12/12 CINCINNATI 1 1 1 1 1 2 0.0 0.0 2/57 2 0 12/19 N.Y. JETS 12/23 CAROLINA 1/2 at Cleveland 1 1 1 0 1 0.0 1.0 1.0 0 0 0 SEASON TOTALS 1/4 14 58 24 82 1.0 15.0 7/101 7 1 POSTSEASON 1/15 BALTIMORE 1 1 2 5 7 0.0 0.0 0/0 0 0 1/23 N.Y. JETS 1 1 3 4 7 0.0 0.0 0/0 0/0 0 2/6 vs. Green Bay 1 1 3 0 3 0.0 0.0 0/0 0/0 0	11/28	at Buffalo	1	1	4	0	4	0.0	0.0	1/5	2	0	1
12/19 N.Y. JETS INACTIVE INACTIVE	12/5	at Baltimore	1	1	5	1	6	1.0	15.0	0/0	2	1	0
12/23 CAROLINA INACTIVE 1/2 at Cleveland 1 1 1 0 1 0.0 0.0 1/0 0 0 SEASON TOTALS 14 14 58 24 82 1.0 15.0 7/101 7 1 POSTSEASON 1/15 BALTIMORE 1 1 2 5 7 0.0 0.0 0/0 0 0 1/23 NY, JETS 1 1 3 4 7 0.0 0.0 0/0 0 0 2/6 vs. Green Bay 1 1 3 0 3 0.0 0.0 0/0 0 0	12/12	CINCINNATI	1	1	1	1	2	0.0	0.0	2/57	2	0	0
1/2 at Cleveland 1 1 1 0 1 0.0 0.0 1/0 0 0 SEASON TOTALS 14 14 58 24 82 1.0 15.0 7/101 7 1 POSTSEASON 1/15 BALTIMORE 1 1 2 5 7 0.0 0.0 0/0 0 0 1/23 NY. JETS 1 1 3 4 7 0.0 0.0 0/0 0 0 2/6 vs. Green Bay 1 1 3 0 3 0.0 0.0 0/0 0 0	12/19	N.Y. JETS						INACTIVE					
SEASON TOTALS 14 14 58 24 82 1.0 15.0 7/101 7 1 POSTSEASON 1/15 BALTIMORE 1 1 2 5 7 0.0 0.0 0/0 0 0 0 1/23 N.Y. JETS 1 1 3 4 7 0.0 0.0 0/0 0 0 2/6 vs. Green Bay 1 1 3 0 3 0.0 0.0 0/0 0 0	12/23	CAROLINA						INACTIVE					
POSTSEASON 1/15 BALTIMORE 1 1 2 5 7 0.0 0.0 0/0 0 0 0 1 1 1 3 4 7 0.0 0.0 0/0 0 </td <td>1/2</td> <td>at Cleveland</td> <td>1</td> <td>1</td> <td>1</td> <td>0</td> <td>1</td> <td>0.0</td> <td>0.0</td> <td>1/0</td> <td>0</td> <td>0</td> <td>0</td>	1/2	at Cleveland	1	1	1	0	1	0.0	0.0	1/0	0	0	0
1/15 BALTIMORE 1 1 2 5 7 0.0 0.0 0/0 0 0 1/23 NX. JETS 1 1 3 4 7 0.0 0.0 0/0 0 0 2/6 vs. Green Bay 1 1 3 0 3 0.0 0.0 0/0 0 0	SEASO	N TOTALS	14	14	58	24	82	1.0	15.0	7/101	7	1	1
1/23 NY. JETS 1 1 3 4 7 0.0 0.0 0/0 0 0 2/6 vs. Green Bay 1 1 3 0 3 0.0 0.0 0/0 0 0	POSTS	SEASON											
2/6 vs. Green Bay 1 1 3 0 3 0.0 0.0 0/0 0 0	1/15	BALTIMORE	1	1	2	5	7	0.0	0.0	0/0	0	0	0
J	1/23	N.Y. JETS	1	1	3	4	7	0.0	0.0	0/0	0	0	0
POSTSEASON TOTALS 3 3 8 9 17 0.0 0.0 0/0 0 0	2/6	vs. Green Bay	1	1	3	0	3	0.0	0.0	0/0	0	0	0
	POSTS	EASON TOTALS	3	3	8	9	17	0.0	0.0	0/0	0	0	0

FOOTBALL STAFF

TROY POLAMALU

	ımalu's 2009 (
Date	Opponent	GP	GS	T	AT 0	TOT	Sacks	Yds	Int/Yds	PD	FF	FR
9/10 9/20	TENNESSEE at Chicago	1	1	5	U	5	0.0 Inactive	0.0	1/16	1	0	0
9/27	at Cincago at Cincinnati						INACTIVE					
10/4	SAN DIEGO						INACTIVE					
10/11							INACTIVE					
10/18		1	1	3	0	3	0.0	0.0	1/3	0	0	0
10/25	MINNESOTA	1	1	8	0	8	0.0	0.0	0/0	2	0	0
11/9	at Denver	1	1	3	0	3	0.0	0.0	1/-2	2	0	0
11/15	CINCINNATI	1	1	1	0	1	0.0	0.0	0/0	0	0	0
11/22	at Kansas City						INACTIVE					
11/29	at Baltimore						INACTIVE					
12/6	OAKLAND						INACTIVE					
12/10	at Cleveland						INACTIVE					
12/20	GREEN BAY						INACTIVE					
	BALTIMORE						INACTIVE					
1/3	at Miami						INACTIVE					
SEASO	N TOTALS	5	5	20	0	20	0.0	0.0	3/17	5	0	0
Polo	ımalu's 2008 (AME-B	Y-GAME S	STATISTI	CS							
Date	Opponent	GP	GS	T	AT	TOT	Sacks	Yds	Int/Yds	PD	FF	FR
9/7	HOUSTON	1	1	4	0	4	0.0	0.0	1/0	0	0	0
9/14	at Cleveland	1	1	4	2	6	0.0	0.0	1/12	1	0	0
9/21	at Philadelphia	1	1	4	1	5	0.0	0.0	1/0	0	0	0
9/29	BALTIMORE	1	1	7	1	8	0.0	0.0	0/0	1	0	0
10/5	at Jacksonville	1	1	2	4	6	0.0	0.0	0/0	0	0	0
10/19	at Cincinnati	1	1	5	0	5	0.0	0.0	0/0	0	0	0
10/26	N.Y. GIANTS	1	1	2	2	4	0.0	0.0	0/0	1	0	0
11/3	at Washington	1	1	2	1	3	0.0	0.0	0/0	2	0	0
11/9	INDIANAPOLIS	1	1	4	1	5	0.0	0.0	0/0	1	0	0
11/16		1	1	3	0	3	0.0	0.0	1/4	0	0	0
11/20	CINCINNATI	1	1	6	2	8	0.0	0.0	1/19	0	0	0
11/30		1	1	4	2	6	0.0	0.0	1/23	3	0	0
12/7	DALLAS	1	1	7	3	10	0.0	0.0	1/1	0	0	0
12/14		1	1	1	1	2	0.0	0.0	0/0	1	0	0
12/21		1	1	4	5	9	0.0	0.0	0/0	0	0	0
12/28	CLEVELAND N TOTALS	1 16	1 16	2 61	1 26	3 87	0.0 0.0	0.0	0/0 7/59	1 11	0 0	0 0
		10	10	91	20	or	0.0	0.0	7/39	11	U	U
POSTS Date	Opponent	GP	GS	Т	AT	TOT	Sacks	Yds	Int/Yds	PD	FF	FR
1/11	SAN DIEGO	1	1	3	1	4	0.0	0.0	0/0	0	0	0
1/11	BALTIMORE	1	1	4	1	5	0.0	0.0	1/40t	1	0	0
2/1	vs. Arizona	1	1	0	2	2	0.0	0.0	0/0	1	0	0
	EASON TOTALS	3	3	7	4	11	0.0	0.0	1/40t	2	0	0
			V 0445									
	ı <mark>malu's</mark> 2007 (
Date	Opponent	GP	GS	T	AT	TOT	Sacks	Yds	Int/Yds	PD	FF	FR
9/9	at Cleveland	1	1	2	0	2	0.0	0.0	0/0	3	0	0
9/16	BUFFALO	1	1	4	0	4	0.0	0.0	0/0	0	0	0
9/23	SAN FRANCISCO	1	1	7	0	7	0.0	0.0	0/0	1	0	0
9/30	at Arizona	1	1	2	0	2	0.0	0.0	0/0	3	1	1
10/7	SEATTLE at Denver	1		9	0	0	INACTIVE	0.0	0/0	0	0	0
	at Denver at Cincinnati	1	1	9	0	9	0.0	0.0	0/0	1	0	0
11/5	BALTIMORE	1	1	7	0	7	0.0	0.0	0/0	0	1	0
	CLEVELAND	1	1	6	0	6	0.0	0.0	0/0	2	0	0
	at N.Y. Jets	1	1	7	0	7	0.0	0.0	0/0	0	0	0
	MIAMI	1	1	ſ	U	r	INACTIVE	0.0	0/0	U	U	U
12/2	CINCINATTI						INACTIVE					
12/9							INACTIVE					
	JACKSONVILLE	1	1	7	3	10	0.0	0.0	0/0	1	0	0
		-	-	•	ŭ		0.0	0.0	5, 5	-	·	

TROY POLAMALU

	mula S 2007 C	BAME-B	Y-GAME	STATISTI	CS (Contin	nued)						
Date	Opponent	GP	GS	T	AT	TOT	Sacks	Yds	Int/Yds	PD	FF	FF
12/20	at St. Louis	1	1	11	0	11	0.0	0.0	0/0	1	1	C
12/30	at Baltimore		- 44	74	_	74	INACTIVE	0.0	0.70	40	•	
SEASUI	N TOTALS	11	11	71	3	74	0.0	0.0	0/0	12	3	1
POSTS	EASON											
1/8	JACKSONVILLE	1	1	0	2	2	0.0	0.0	0	0	0	C
POSTSE	EASON TOTALS	1	1	0	2	2	0.0	0.0	0	0	0	0
Pola	ımalu's 2006 (GAME-B	Y-GAME	STATISTI	CS							
Date	Opponent	GP	GS	T	AT	TOT	Sacks	Yds	Int/Yds	PD	FF	FR
9/7	MIAMI	1	1	7	3	10	0.0	0.0	1/0	1	1	C
9/18	at Jacksonville	1	1	2	1	3	0.0	0.0	0/0	1	0	C
9/24	CINCINNATI	1	1	4	1	5	0.0	0.0	0/0	0	0	0
10/8	at San Diego	1	1	4	1	5	0.0	0.0	0/0	0	0	0
10/15	KANSAS CITY	1	1	9	0	9	0.0	0.0	1/49	1	0	(
10/22 10/29	at Atlanta at Oakland	1	1	7 6	2	9	0.0	0.0	1/2 0/0	1	0	0
11/5	DENVER	1	1	ь 1	0	1	0.0	0.0	0/0	0	0	(
11/12	NEW ORLEANS	1	1	2	0	2	0.0	0.0	0/0	0	0	
11/19	at Cleveland	1	1	6	1	7	1.0	0.0	0/0	2	0	0
11/26	at Baltimore	1	1	8	2	10	0.0	0.0	0/0	0	0	0
12/3	TAMPA BAY	=	_	-	_		INACTIVE			-	-	
12/7	CLEVELAND						INACTIVE					
12/17	at Carolina						INACTIVE					
12/24	BALTIMORE	1	1	5	3	8	0.0	0.0	0/0	0	0	C
12/31	at Cincinnati	1	1	4	1	5	0.0	0.0	0/0	0	0	0
SEASOI	N TOTALS	13	13	65	17	82	1.0	0.0	3/51	6	1	0
Pola	ımalu's 2005 (GAME-B	Y-GAME	STATISTI	CS							
Date	Opponent	GP	GS	T	ΑT	TOT	Sacks	Yds	Int/Yds	PD	FF	FR
9/11	TENNESSEE	1	1	3	0	3	0.0	0.0	1/6	1	0	0
9/18	at Houston	1	1	3	0	3	3.0	33.0	0/0	1	0	0
9/25	NEW ENGLAND	1	1	3	1	4	0.0	0.0	0/0	1	0	0
10/10	at San Diego	1	1	9	1	10	0.0	0.0	0/0	0	0	0
10/16	JACKSONVILLE	1	1	6	1	7	0.0	0.0	0/0	1	0	0
10/23	at Cincinnati	1	1	5	0	5	0.0	0.0	0/0	1	0	0
10/31	BALTIMORE	1	1	6	4	10	0.0	0.0	0/0	0	0	0
11/6	at Green Bay	1	1	6	1	7	0.0	0.0	0/0	0	0	2
	CLEVELAND	1	1	5	1	6 10	0.0 0.0	0.0	0/0 0/0	0	0	
11/13	- 4 D - Isi										U	
11/20	at Baltimore	1	1	9	1			0.0			n	
11/20 11/28	at Indianapolis	1	1	7	2	9	0.0	0.0	1/36	1	0	
11/20 11/28 12/4	at Indianapolis CINCINNATI	1	1 1	7 3	2 0	9	0.0 0.0	0.0	1/36 0/0	1 2	0	C
11/20 11/28 12/4 12/11	at Indianapolis CINCINNATI CHICAGO	1 1 1	1 1 1	7 3 1	2 0 2	9 3	0.0 0.0 0.0	0.0 0.0 0.0	1/36 0/0 0/0	1 2 1	0	0
11/13 11/20 11/28 12/4 12/11 12/18 12/24	at Indianapolis CINCINNATI	1	1 1	7 3	2 0	9	0.0 0.0	0.0	1/36 0/0	1 2	0	0
11/20 11/28 12/4 12/11 12/18	at Indianapolis CINCINNATI CHICAGO at Minnesota	1 1 1	1 1 1	7 3 1 4	2 0 2 1	9 3 3 5	0.0 0.0 0.0 0.0	0.0 0.0 0.0 0.0	1/36 0/0 0/0 0/0	1 2 1 0	0 0	0 0
11/20 11/28 12/4 12/11 12/18 12/24 1/1	at Indianapolis CINCINNATI CHICAGO at Minnesota at Cleveland	1 1 1 1	1 1 1 1	7 3 1 4 4	2 0 2 1	9 3 3 5 5	0.0 0.0 0.0 0.0 0.0	0.0 0.0 0.0 0.0 0.0	1/36 0/0 0/0 0/0 0/0 0/0	1 2 1 0	0 0 0	0
11/20 11/28 12/4 12/11 12/18 12/24 1/1	at Indianapolis CINCINNATI CHICAGO at Minnesota at Cleveland DETROIT	1 1 1 1 1	1 1 1 1 1	7 3 1 4 4 10	2 0 2 1 1	9 3 3 5 5	0.0 0.0 0.0 0.0 0.0 0.0	0.0 0.0 0.0 0.0 0.0 0.0	1/36 0/0 0/0 0/0 0/0 0/0 0/0	1 2 1 0 1	0 0 0 0	0
11/20 11/28 12/4 12/11 12/18 12/24 1/1	at Indianapolis CINCINNATI CHICAGO at Minnesota at Cleveland DETROIT	1 1 1 1 1	1 1 1 1 1	7 3 1 4 4 10	2 0 2 1 1	9 3 3 5 5	0.0 0.0 0.0 0.0 0.0 0.0	0.0 0.0 0.0 0.0 0.0 0.0	1/36 0/0 0/0 0/0 0/0 0/0 0/0	1 2 1 0 1	0 0 0 0	0 0 0 0 0 0 0 0 0 0 0 0 0 0 0 0 0 0 0 0
11/20 11/28 12/4 12/11 12/18 12/24 1/1 Seasor POSTS	at Indianapolis CINCINNATI CHICAGO at Minnesota at Cleveland DETROIT Totals	1 1 1 1 1 1 16	1 1 1 1 1 1	7 3 1 4 4 10 84	2 0 2 1 1 0	9 3 3 5 5 10	0.0 0.0 0.0 0.0 0.0 0.0 0.0	0.0 0.0 0.0 0.0 0.0 0.0 33.0	1/36 0/0 0/0 0/0 0/0 0/0 0/0 2/42	1 2 1 0 1 1	0 0 0 0 0 1	0 0 0 0 0 0 0 0 0 0 0 0 0 0 0 0 0 0 0 0
11/20 11/28 12/4 12/11 12/18 12/24 1/1 Seasor	at Indianapolis CINCINNATI CHICAGO at Minnesota at Cleveland DETROIT Totals EASON at Cincinnati	1 1 1 1 1 1 16	1 1 1 1 1 1 16	7 3 1 4 4 10 84	2 0 2 1 1 0 16	9 3 3 5 5 10 100	0.0 0.0 0.0 0.0 0.0 0.0 0.0 3.0	0.0 0.0 0.0 0.0 0.0 0.0 33.0	1/36 0/0 0/0 0/0 0/0 0/0 0/0 2/42	1 2 1 0 1 1 11	0 0 0 0 0 1 1	0
11/20 11/28 12/4 12/11 12/18 12/24 1/1 Seasor POSTS 1/8	at Indianapolis CINCINNATI CHICAGO at Minnesota at Cleveland DETROIT Totals EASON at Cincinnati at Indianapolis	1 1 1 1 1 1 16	1 1 1 1 1 1 16	7 3 1 4 4 10 84	2 0 2 1 1 0 16	9 3 3 5 5 10 100	0.0 0.0 0.0 0.0 0.0 0.0 3.0	0.0 0.0 0.0 0.0 0.0 0.0 33.0	1/36 0/0 0/0 0/0 0/0 0/0 0/0 2/42	1 2 1 0 1 1 11	0 0 0 0 0 1 1	0 0 0 0 0 0 0 0 0 0 0 0 0 0 0 0 0 0 0 0

Date

9/12

9/19

9/26

10/3

Opponent

OAKLAND

at Miami

CINCINNATI

at Baltimore

GP

1

1

1

1

GS

1

1

1

1

Т

4

10

4

5

ΑT

3

4

2

1

TOT

7

14

6

6

Sacks

0.0

0.0

0.0

0.0

Yds

0.0

0.0

0.0

0.0

Int/Yds

0/0

0/0

1/10

1/26t

PD

0

0

1

2

FF

0

0

0

0

FR

0

0

0

0

TROY POLAMALU

Date	Opponent	GP	GS	T	AT	TOT	Sacks	Yds	Int/Yds	PD	FF	FR
10/10	CLEVELAND	1	1	2	2	4	0.0	0.0	0/0	1	0	0
10/17	at Dallas	1	1	6	1	7	0.0	0.0	0/0	2	0	0
10/31	NEW ENGLAND	1	1	2	1	3	0.0	0.0	0/0	1	0	0
11/7	PHILADELPHIA	1	1	6	0	6	0.0	0.0	0/0	0	0	0
11/14	at Cleveland	1	1	4	1	5	0.0	0.0	2/0	0	0	0
11/21	at Cincinnati	1	1	2	3	5	0.0	0.0	0/0	1	0	0
11/28	WASHINGTON	1	1	6	1	7	0.0	0.0	0/0	0	0	0
12/5	at Jacksonville	1	1	4	2	6	0.0	0.0	0/0	1	0	0
12/12	N.Y. JETS	1	1	5	4	9	0.0	0.0	1/22	1	0	0
12/18	at N.Y. Giants	1	1	4	2	6	0.0	0.0	0/0	2	0	0
12/26	BALTIMORE	1	1	2	2	4	0.0	0.0	0/0	0	0	0
1/2	at Buffalo	1	1	2	0	2	1.0	7.0	0/0	0	0	0
SEASO	N TOTALS	16	16	68	29	97	1.0	7.0	5/58	12	0	0
POSTS	EASON											
1/15	N.Y. JETS	1	1	4	3	7	0.0	0.0	1/14	1	0	0
1/23	NEW ENGLAND	1	1	6	1	7	0.0	0.0	0/0	0	0	0
POSTSE	ASON TOTALS	2	2	10	4	14	0.0	0.0	1/14	1	0	0

Pola	ı malu's 2003 G	AME-B	Y-GAME S	TATISTI	CS							
Date	Opponent	GP	GS	Т	AT	TOT	Sacks	Yds	Int/Yds	PD	FF	FR
9/7	BALTIMORE	1	0	0	0	0	0.0	0.0	0/0	0	0	0
9/14	at Kansas City	1	0	1	1	2	0.0	0.0	0/0	0	0	0
9/21	at Cincinnati	1	0	0	3	3	0.0	0.0	0/0	0	0	0
9/28	TENNESSEE	1	0	0	2	2	0.0	0.0	0/0	0	0	0
10/5	CLEVELAND	1	0	1	0	1	0.0	0.0	0/0	0	0	0
10/12	at Denver	1	0	1	0	1	0.0	0.0	0/0	0	0	0
10/26	ST. LOUIS	1	0	3	1	4	0.0	0.0	0/0	1	0	0
11/2	at Seattle	1	0	0	0	0	0.0	0.0	0/0	0	0	0
11/9	ARIZONA	1	0	1	0	1	0.0	0.0	0/0	0	0	0
11/17	at San Francisco	1	0	2	0	2	0.0	0.0	0/0	0	0	0
11/23	at Cleveland	1	0	2	2	4	0.0	0.0	0/0	0	0	0
11/30	CINCINNATI	1	0	4	0	4	1.0	5.0	0/0	0	0	0
12/7	OAKLAND	1	0	0	1	1	0.0	0.0	0/0	1	0	0
12/14	at N.Y. Jets	1	0	0	1	1	0.0	0.0	0/0	0	0	0
12/21	SAN DIEGO	1	0	1	1	2	1.0	5.0	0/0	1	1	0
12/28	at Baltimore	1	0	0	1	1	0.0	0.0	0/0	0	0	0
SEASON	N TOTALS	16	0	16	13	29	2.0	10.0	0/0	3	1	0

Polo	Polamalu's CAREER TOTALS													
REGUI	LAR SEASON													
Year	Team	GP	GS	T	AT	TOT	Sacks	Yds	Int/Yds	PD	FF	FR		
2003	Pittsburgh	16	0	16	13	29	2.0	10.0	0/0	3	1	0		
2004	Pittsburgh	16	16	68	29	97	1.0	7.0	5/58	12	0	0		
2005	Pittsburgh	16	16	84	16	100	3.0	33.0	2/42	11	1	2		
2006	Pittsburgh	13	13	65	17	82	1.0	0.0	3/51	6	1	0		
2007	Pittsburgh	11	11	71	3	74	0.0	0.0	0/0	12	3	1		
2008	Pittsburgh	16	16	61	26	87	0.0	0.0	7/59	11	0	0		
2009	Pittsburgh	5	5	20	0	20	0.0	0.0	3/17	5	0	0		
2010	Pittsburgh	14	14	58	24	82	1.0	15.0	7/101	7	1	1		
2011	Pittsburgh	16	16	75	15	90	1.0	0.0	2/33	13	0	1		
2012	Pittsburgh	7	7	34	8	42	1.0	6.0	1/1	4	0	0		
2013	Pittsburgh	16	16	64	21	85	2.0	5.0	2/36	10	5	1		
NFL To	tals	146	130	616	172	788	12.0	76.0	32/398	94	12	6		

Career Special Teams Tackles (29): 25 in '03 and 4 in '04.

Additional Statistics: Has returned two fumbles for touchdowns, one at Green Bay on 11/6/05 and one at Indianapolis on 9/25/11. Has three interception returns for touchdowns, one vs. Cincinnati on 10/3/04, one vs. Cincinnati on 12/12/10 and one vs. Miami on 12/8/13. Has one career forced fumble on special teams, which took place on 10/31/04 vs. New England.

TROY POLAMALU

POSTS	POSTSEASON													
Year	Team	GP	GS	T	AT	TOT	Sacks	Yds	Int/Yds	PD	FF	FR		
2004	Pittsburgh	2	2	10	4	14	0.0	0.0	1/14	1	0	0		
2005	Pittsburgh	4	4	15	9	24	0.5	2.5	1/4	3	0	0		
2007	Pittsburgh	1	1	0	2	2	0.0	0.0	0/0	0	0	0		
2008	Pittsburgh	3	3	7	4	11	0.0	0.0	1/40t	2	0	0		
2010	Pittsburgh	3	3	8	9	17	0.0	0.0	0/0	0	0	0		
2011	Pittsburgh	1	1	5	2	7	0.0	0.0	0/0	1	0	0		
NFL To	tals	14	14	45	30	75	0.5	2.5	3/58	7	0	0		

REGULAR-SEASON SINGLE-GAME HIGHS:

Total Tackles: 14, at Baltimore, 9/19/04; Solo Tackles: 11, at St. Louis, 12/20/07; Sacks: 3.0, at Houston, 9/18/05; Sack Yards: 33.0, at Houston, 9/18/05; Interceptions: 2, twice, last vs. Cincinnati, 12/12/10; Interception Yards: 57; vs. Cincinnati, 12/12/10; Passes Defensed: 3, five times, last at Cleveland, 1/1/12; Forced Fumbles: 1, seven times, last at Baltimore, 12/5/10; Fumble Recoveries: 2, at Green Bay, 11/6/05.



TAUREN POOLE RB

HEIGHT: 5-10 WEIGHT: 210 COLLEGE: Tennessee BORN: Oct. 19, 1989 BIRTHPLACE: Toccoa, Ga. How acquired: FA-'14 NFL EXPERIENCE: 2nd year

[0-0/0-0]: Signed a Reserve/Future contract with the Steelers on January 27, 2014...signed to the Indianapolis Colts' practice squad on December 26, 2013...released from the Carolina Panthers' practice squad on October 2, 2013...added to the Panthers' practice squad on September 1, 2013...released by the Panthers on August 31, 2013...placed on the Panthers' Reserve/Injured List on September 2, 2012... waived/injured by the Panthers on August 31, 2012... originally signed with the Panthers as an undrafted rookie free agent on April 30, 2012.

2013 (0-0): Spent time on the Panthers' and Colts' practice squads after being released by the Panthers prior to the start of the regular season.

2012 (0-0): Spent the entire season on the Reserve/Injured List after suffering a rib injury during the preseason.

Played in 50 games and made 25 starts in his four seasons at Tennessee...rushed for 1,994 yards and 16 touchdowns on 423 carries, averaging 4.7 yards per carry...finished his career with nine 100-yard rushing performances...also caught 45 passes for 343 yards and one touchdown...selected

to play in the 2012 East-West Shrine Game where he earned the Pat Tillman Award which is "presented to a player who best exemplifies character, intelligence, sportsmanship and service"...three-time academic All-SEC selection (2008-10)...sports management major. 2011: Started all 12 games...led Tennessee with 693 rushing yards and five rushing touchdowns...turned in three 100-yard rushing performances on the season. 2010: Started all 13 games and earned honorable mention All-SEC honors from the AP...named to the All-SEC third team by Phil Steele...led the Vols with 1,034 yards and 11 touchdowns on 204 carries...tied for the SEC lead with six 100-yard rushing games...also caught 22 passes for 171 yards and one touchdown and caught at least three passes in four contests...12 total touchdowns led the team...his 79.5 rushing yards per game ranked eighth in the SEC...rushed for a career-high 162 yards against Oregon in his second career start, including 140 first half yards...rushed for 110 yards and two touchdowns in his first career start against UT Martin. 2009: Appeared in all 13 games, contributing on offense and special teams...carried 10 times on the season for 86 yards. 2008: Played in 12 games and saw action mainly on special teams and as a backup tailback...carried 22 times for 87 yards and recorded four special teams tackles on the season.

TAUREN POOLE

Graduated from Stephens County HS (Toccoa, Ga.)...Anderson (S.C.) Independent-Mail Player of the Year in 2007...set a pair of school records with 5,519 career rushing yards and 79 touchdowns...rushed for 5,413 yards over his final

three high school seasons, including 2,138 yards as a senior...helped his team to three consecutive region titles...academic all-state selection...son of Nina Poole and Todd Rucker...Full name: Tauren Chasmaine Poole... first name is pronounced Tour-in.



MAURKICE POUNCEY C

HEIGHT: 6-4 WEIGHT: 304 COLLEGE: Florida BORN: July 24, 1989 BIRTHPLACE: Lakeland, Fla. HOW ACQUIRED: D1-'10 (#18) NFL EXPERIENCE: 5th year

CAREER HIGHLIGHTS

- Is the first center in NFL history to be selected to the Pro Bowl in each of his first three seasons.
- Named first-team AP All-Pro and to Pro Football Weekly/Professional Football Writers of America's All-NFL Team in 2011.
- Earned second-team AP All-Pro honors twice [2010, 2012].
- Named to Sporting News' All-Rookie Team and PFW/PFWA All-Rookie Team in 2010.
- Selected to Pro Football Weekly's Midseason All-Pro Team as a rookie.
- Won the Joe Greene Great Performance Award, given annually to the Steelers' top rookie, in 2010 after becoming the first Steelers' rookie lineman to start his first NFL game since 2000 (Marvel Smith).

(46-46/2-2): Signed a five-year contract exten-PRO sion on June 12, 2014, to remain with the Steelers through 2019...orginally drafted by the Steelers in the first round (18th overall) of the 2010 NFL Draft.

[1-1]: Started at C for the season opener 9/8 2013 vs. Tennessee...left the game in the first quarter with a right knee injury and did not return. Placed on the team's Reserve/Injured List with a right knee injury on September 9, 2013.

2012

(15-15): Started 15 games on the offensive line (14 at C and 1 at LG)...missed one game (at Cincinnati) due to a right knee injury...played both the center and left guard position in the latter part of the season due to injured linemen...named to the Pro Bowl for the third straight season...became the first center in NFL history to be selected to the Pro Bowl in each of his first three seasons...named a secondteam AP All-Pro and Sporting News All-Pro...also named to the 2012 USA Football All-Fundamentals Team.

- ♦ 9/9 at Denver: Started at C for the third consecutive season opener.
- 9/16 vs. N.Y. Jets: Started at C for the third consecutive home opener.
- ♦ 9/23 at Oakland: Helped block for a Steelers offense that scored on two touchdown drives of 80+ yards (81 and 85).
- ◆ 10/7 vs. Philadelphia: Helped block for a Steelers' offense that controlled the football for 33:31.
- ◆ 10/11 at Tennessee: Left the game in the first guarter with a right leg injury and did not return.
- 10/28 vs. Washington: Returned to the starting lineup at C after missing one a game due to a right knee injury...was part of an offensive line that did not allow a quarterback sack.
- ◆ 11/4 at N.Y. Giants: Helped block for the Steelers' rushing attack to gain 158 yards on the ground.
- ◆ 11/18 vs. Baltimore: Served as a team captain, filling in for injured QB Ben Roethlisberger...helped block for a Steelers' offense that controlled the ball for 32:51.
- ◆ 11/25 at Cleveland: Served as a team captain, filling in for the injured Roethlisberger.

MAURKICE POUNCEY

- 12/2 at Baltimore: Made his first career start at LG, filling in for injured LG Willie Colon...served as a team captain, filling in for the injured Roethlisberger...was part of an offensive line that helped the Steelers' gain 366 total net yards.
- 12/9 vs. San Diego: Started at C but moved to LG due to an injury to Colon.
- 12/16 at Dallas: Helped block for Roethlisberger to throw for 339 yards and two touchdowns.
- 12/30 vs. Cleveland: Made his 45th career start on the offensive line...started at C but moved to LG due to injuries to G David DeCastro and RT Kelvin Beachum.

20II [14-14/0-0]: Started 14 games at C...missed two regular season games (Weeks 15-16) and the lone postseason contest with an ankle injury...named an AFC Pro Bowl Starter, a first-team AP All-Pro and named to Pro Football Weekly/Professional Football Writers of America's 2011 All-NFL Team...helped block for the Steelers' offense to gain 372.3 total net yards per game and for QB Ben Roethlisberger to throw for 4,077 yards.

- 9/18 vs. Seattle: Helped block for the Steelers' offense to gain 421 total yards.
- 9/25 at Indianapolis: Helped block for Roethlisberger to throw for 364 yards and one touchdown.
- 10/2 at Houston: Part of line that led the way for Steelers' rushers to gain 118 yards on the ground.
- 10/9 vs. Tennessee: Helped block for Steelers' rushers to gain 174 yards on the ground and for Roethlisberger to throw for five touchdowns.
- 10/16 vs. Jacksonville: Assisted in clearing the way for Steelers' rushers to gain 185 yards, including RB Rashard Mendenhall's 146 yards and one touchdown.
- 10/23 at Arizona: Part of line that gave Roethlisberger time to throw for 361 yards and three touchdowns... over the next two weeks helped block for Roethlisberger to throw for a season-high 365 yards (10/30 vs. New England) and 330 yards (11/6 vs. Baltimore).
- 11/27 at Kansas City: Left the game in the second quarter with an illness and did not return.
- 12/4 vs. Cincinnati: Part of line that helped the Steelers rush for 136 yards on 33 carries (4.1 avg.).
- 12/8 vs. Cleveland: Forced to leave the game in the second quarter with an ankle injury and did not return.
- 12/19 at San Francisco: Was inactive due to an ankle injury, snapping a streak of 29 consecutive regular-season starts at C.
- ◆ 1/1 at Cleveland: Started at C after missing two

- games due to an ankle injury...helped block for the Steelers' offense to gain 360 total yards.
- AFC Wild Card Game 1/8 at Denver: Missed game due to an ankle injury.

[16-16/2-2]: Started all 16 regular-season games 2010 at center, earning numerous accolades in his rookie season...became the first Steelers' rookie lineman to start his first NFL game since 2000 (Marvel Smith)... named to his first Pro Bowl as a reserve...won the Joe Greene Great Performance Award, given annually to the Steelers' top rookie...was named to Sporting News' All-Rookie Team and to Pro Football Weekly's Midseason All-Pro Team...named a PFW/PFWA All-Rookie...paved the way for RB Rashard Mendenhall to rush for a career-high 1,273 yards and a career-high 13 rushing touchdowns... started the first two postseason contests...left the game prior to halftime in the AFC Championship Game on January 23, 2011 with an ankle injury and did not return...was placed on the Reserve/Injured List on February 5, 2011 and missed Super Bowl XLV.

- 9/12 vs. Atlanta: Became the first Steelers' rookie lineman to start in his first NFL game since 2000 [Marvel Smith]...helped pave the way for Mendenhall to rush for 120 yards including the game winning 50-yard run for a touchdown in overtime.
- 9/19 at Tennessee: Helped Steelers' rushers gain 106 yards on the ground...was not flagged for any penalties.
- 9/26 at Tampa Bay: Helped block for a Steelers' rushing attack that gained 201 yards on the ground, including 143 by Mendenhall...was part of an offensive line that did not commit any penalties or allow a sack.
- 10/17 vs. Cleveland: Part of an offensive line that did not allow a sack for the second time all season.
- ◆ 10/24 at Miami: Helped give Roethlisberger time to throw for 302 yards and two touchdowns.
- 11/8 at Cincinnati: Left the game in the second quarter with a leg injury but returned to the game.
- 11/14 vs. New England: Helped block for Roethlisberger to throw for a season-high 387 yards and three touchdowns.
- 11/21 vs. Oakland: Helped block for Steelers' rushers to gain 162 yards on the ground, for Roethlisberger to throw for 275 yards and three touchdowns, and for the Steelers' offense to gain 431 yards of total offense.
- 11/28 at Buffalo: Helped clear the way for Mendenhall to gain a season-high 151 yards rushing... helped block for Steelers' rushers to gain a seasonhigh 206 yards rushing.

MAURKICE POUNCEY

- 12/12 vs. Cincinnati: Helped block for Steelers' rushers to gain 123 yards on the ground.
- 12/23 vs. Carolina: Helped block for the Steelers' offense to gain 408 yards of total offense...helped block for Steelers' rushers to gain 115 yards on the ground and for Roethlisberger to throw for 320 yards.
- 1/2 at Cleveland: Helped block for the Steelers' offense to gain 418 total yards.
- AFC Divisional Game 1/15 vs. Baltimore: Started his first career postseason game at center...helped block for Roethlisberger to throw for 226 yards and two touchdowns.
- AFC Championship Game 1/23 vs. N.Y. Jets: Left the game late in the first quarter with an ankle injury and did not return.

COLLEGE Started 39-of-41 games that he appeared in for Florida...in 2009 as a junior, became the first player in school history to capture the Rimington Trophy, given annually to the nation's best center...prior to the 2010 Sugar Bowl, spent five-plus hours at a local hospital because of kidney stones...received a CT scan that showed no kidney obstruction, got some IV fluid and played in the game, holding the Cincinnati defensive line to no tackles...enrolled at Florida early as a freshman in January 2007...social & behavioral sciences major. 2009: Played and started in all 14 games...All-America first-team selection by The NFL Draft Report, Football Writers Association and Walter Camp, adding second-team honors from the Associated Press...became the first Gator to receive the Rimington Trophy, given annually to the best center in college football...unanimous All-Southeastern Conference first-team choice...started all 14 games at center... led the nation's interior linemen with a 91.57% grade for blocking consistency, producing 119 key blocks/knockdowns that included 20 touchdown-resulting blocks and seven more blocks downfield...did not allow a guarterback sack or pressure, nor was he penalized on any of the team's 919 offensive snaps...provided huge holes for a running attack that ranked 10th in the nation, averaging 221.79 yards per game...named SEC Offensive Lineman of the Week vs. Tennessee and Louisiana State (entire front wall awarded vs. LSU)...graded at least 90% for blocking consistency in 11 contests and registered at least one touchdown resulting block in all but one game (Alabama). 2008: Starting center in all 14 games, including the 2008 SEC and FedEx BCS National Championship Game victories... All-Southeastern Conference first-team selection by The NFL Draft Report in his first season as the Gators' center... College Football News Sophomore All-America pick...was named the SEC's Offensive Lineman of the Week for his performance vs. Arkansas and was one of five UF Offensive Players of the Week after the front wall's dominance of the Tigers in the Louisiana State clash...led the Gators with 115 knockdowns/key blocks, as he collected 16 touchdown-resulting blocks...allowed just one quarterback sack on 329 pass plays, helping Florida lead the conference and rank 15th nationally with an average of 445.07 yards of total offense per game. 2007: Played in all 13 games and started in 11 at right guard (all except Ole Miss and Florida Atlantic)...also took snaps at center...named firstteam Freshman All-America by College Football News and Rivals.com and was a member of the Freshman All-Southeastern Conference squads selected by the league's coaches and Associated Press...graded no lower than 83% for blocking consistency in any of his 11 starting assignments...became the seventh true freshman in school history to start a season opener for the Gators.

PERSONAL

Attended Lakeland High School (Lakeland, Fla.)...rated among the nation's top offen-

sive guard recruits according to Scout.com (15th) and Rivals. com (15th)...one of 16 offensive linemen named to the Atlanta Journal-Constitution's Super Southern 100 squad... also a two-time All-State selection...as a senior, he and his twin brother, Mike, helped lead Lakeland to its 45th consecutive victory, third-consecutive Class 5A State Championship and second-straight USA Today National Championship in 2006...they were part of an offensive line that blocked for a 4,000-yard rushing team that season...graduated with a 3.0 grade point average...Maurkice and Mike (offensive lineman) were also teammates at Florida...Mike was drafted in the 1st round by the Miami Dolphins in the 2011 NFL Draft....son of Lisa and Rob Webster...has one daughter, Jayda...Full name: LaShawn Maurkice Pouncey.

Pouncey's CAREER TOTALS

REGUI	LAR SEASON							
Year	Team	GP	GS					
2010	Pittsburgh	16	16					
2011	Pittsburgh	14	14					
2012	Pittsburgh	15	15					
2013	Pittsburgh	1	1					
NFL To	NFL Totals 46							

POSTS	EASON			
Year	Team		GP	GS
2010	Pittsburgh		2	2
2011	Pittsburgh	INACTIVE		
NFL To	tals		2	2



HEIGHT: 6-5 WEIGHT: 241 COLLEGE: Miami (Ohio) BORN: March 2, 1982 BIRTHPLACE: Cory Rawson, Ohio HOW ACQUIRED: D1-'04 (#11) NFL EXPERIENCE: 11th year

CAREER HIGHLIGHTS

- In 10 seasons he has led the Steelers to four division titles, three AFC Championships and two Super Bowl victories, becoming the secondyoungest quarterback to win his second Super Bowl (Tom Brady).
- Holds the career franchise records in numerous passing categories, including passing touchdowns (219), passing yards (34,105), passer rating (92.6), completions (2,749), pass attempts (4,346), completion percentage (63.3), yards per attempt (7.8), most 300-yard passing games (30) and most 3,000-yard passing seasons (8).
- Owns two franchise records for career postseason passing, which are completion percentage (61.3) and passer rating (84.5).
- Holds many of the single-season passing records for the Steelers including completions (375 in '13), attempts (584 in '13), touchdown passes (32 in '07), passer rating (104.1 in '07), completion percentage (66.6 in '09) and passing yards (4,328 in '09). He owns the five highest completion percentages for a single season, has completed four of the five most passes in a single season and has registered four of the five most passing yards in a single season in franchise history.
- Holds the Steelers single-game records for most passing yards (503, 12/20/09 vs. G.B.), completions (38, 11/5/06 vs. Den.), completion percentage (85.7, 11/26/07 vs. Mia.) and is tied for the most touchdown passes (5), which he has done twice in his career (11/5/07 vs. Bal. and 10/9/11 vs. Ten.).
- Named the Steelers' 2013 Walter Payton Man of the Year, an award that recognizes a player's off-the-field community service as well as his playing excellence.
- Earned two trips to the Pro Bowl (after the 2007 and 2011 seasons).

- Became just the fourth quarterback who began their career in the Super Bowl era to reach 80 wins in 113 or fewer starts.
 - Is the first QB in franchise history to throw for more than 300 yards in three consecutive games (Weeks 7-9 in 2011).
 - Reached 25,000 passing yards in 3,109 passes, which is the second-fastest in NFL history (Kurt Warner, 3,076).
- Surpassed 250 completions in a franchise record six seasons (2006-09, 11-12).
- Is only the second quarterback in team history (Terry Bradshaw, 111) to reach 75 career regularseason wins.
- Named the AFC Player of the Month for November, 2013.
- Has been named AFC Offensive Player of the Week nine times in his career (Week 11 in '13, Weeks 5 and 8 in '11, Week 17 in '10, Week 15 in '09, Week 5 in '08, Weeks 10 and 16 in '07 and Week 6 in '04) while being voted the FedEx Air Player of the Week five times (Week 8 in '11, Week 5 in '08, Weeks 9 and 16 in '07, Week 5 in '06). Earned Sunday ESPN NFL Primetime Game Ball honors for the Wild Card, Divisional and AFC Championship Games in 2005.
- Earned "The Chief Award" from the Pittsburgh Chapter of the Pro Football Writers' Association in 2010.
- Named Offensive Rookie of the Year by the AP, Sports Illustrated, Sporting News, Pro Football Weekly, the Pro Football Writers Association, Football Digest and Pepsi, won the Joe Greene Great Performance Award given annually to the Steelers' top rookie, named to Pro Football Weekly's and the Pro Football Writers Association All-Rookie Team, named Pepsi NFL Rookie of the Week (Weeks 3-6, 8, 9, 11, 13, 16), NFL Rookie of the Month (October) and AFC Offensive Player of the Week (Week 6) all in 2004.

(143-142/14-14): Signed an eight-year contract during the 2008 offseason to keep him with the team through 2015...originally drafted by the Steelers in the first round (11th overall) of the 2004 NFL Draft.

(16-16): Started all 16 games at QB for the 2013 second time of his career (2008)...totaled 28 touchdown passes, the second-most in franchise history in any regular season...registered the second-most passing yards (4,261) in team history in any regular season...recorded the most completions (375) and the most pass attempts (584) in a single season in team history...tied Terry Bradshaw (212) on 11/28 at Baltimore and passed Bradshaw for the most passing touchdowns (219) during the regular season in franchise history on 12/8 vs. Miami... became the 35th QB in NFL history to surpass 30,000 passing yards 9/8 vs. Tennessee...out of the 35 other QBs, is just the sixth to win multiple Super Bowls, joining Joe Montana (4), Tom Brady (3), Troy Aikman (3), John Elway (2) and Eli Manning (2)...is one of 21 quarterbacks in league history to throw for at least 30,000 yards and rush for at least 1,000 yards...passed Bradshaw (3,901) for the most pass attempts in franchise history 9/29 vs. Minnesota (London)...matched his franchise best record of throwing for at least 375 yards in three games during the same regular season (2009)...joined Bradshaw, John Elway, Joe Montana, Tom Brady and Eli Manning as the only QBs in NFL history to have at least 200 touchdown passes and win at least two Super Bowls...recorded his 90th win during the regular season in his 135th start and his 100th career victory (including postseason) 11/10 vs. Buffalo, becoming the fifth-fastest quarterback in the Super Bowl era to reach 90 regular-season wins as a starter...recorded a first-half passer rating of 100.0+ eight times (9/16 at Cincinnati, 103.6, 10/13 at N.Y. Jets, 102.5, 10/20 vs. Baltimore, 123.6, 11/3 at New England, 105.7, 11/17 vs. Detroit, 125.6, 11/24 at Cleveland, 105.5, 12/8 vs. Miami, 111.7 and 12/15 vs. Cincinnati, 115.4)...threw for 300 or more yards in five games (9/22 vs. Chicago, 9/29 vs. Minnesota [London], 11/3 vs. New England, 11/17 vs. Detroit and 12/8 vs. Miami), with two of those games (vs. Chicago and at New England) going for 400 or more...recorded a passer rating of 100.0+ five times (10/13 at N.Y. Jets, 10/20 at Baltimore, 11/17 vs. Detroit, 11/24 at Cleveland and 12/8 vs. Miami)...threw for four touchdowns twice (11/3 vs. New England and 11/17 vs. Detroit)...extended his streak of at least one touchdown pass to 29 regular-season games he has played in, which is a career-best streak and a franchise record...his streak is second-longest active streak in the NFL and is the sixth-longest streak in since 1960...named AFC Offensive Player of the Month (November) and AFC Offensive Player of the Week (Week 11 vs. Detroit).

- 9/8 vs. Tennessee: With one passing touchdown, he has thrown for at least one touchdown in every season opener he has started...has a total of 13 passing touchdowns in seven career season openers.
- 9/22 vs. Chicago: Finished 26-of-41 for 406 yards with two touchdowns and two interceptions for a passer rating of 92.1...marked the fourth-most passing yards of his career and the sixth-most in franchise history.
- 9/29 vs. Minnesota (London): Finished with 383 yards on 36-of-51 passing with one touchdown, one interception and a passer rating of 90.6...threw for more than 375 yards in back-to-back games for the first time in his career...the 51 pass attempts were the second-most he has thrown in a single game in his career (54, vs. Denver, 11/5/06).
- 10/13 at N.Y. Jets: Finished 23-of-30 for 264 yards with one touchdown for a passer rating of 113.8.
- ◆ 10/20 vs. Baltimore: Finished 17-of-23 for 160 yards with one touchdown and zero interceptions for a passer rating of 107.2...led the Steelers on a seven-play, 39-yard drive to set up K Shaun Suisham's game-winning 42-yard field goal...recorded a completion percentage (73.9) of at least 70% in three straight games for the fourth time in his career (Games 6-8, '12, Games 3-5, '09 and Games 5-7, '04)...added a season-high 25 rushing yards.
- ◆ 11/3 at New England: Completed 28-of-48 passes for 400 yards with four touchdowns, two interceptions for a passer rating of 95.8...recorded at least 300 passing yards for the third straight game against the Patriots...registered a passer rating of 90.0+ against New England for the fifth time during the regular season...recorded the fourth 400-yard game in the regular season...with 2,330 passing yards, he totaled the most passing yards by a Steeler in the team's first eight games since 1960.
- 11/17 vs. Detroit: Named AFC Offensive Player of the Week for his Week 11 performance...recorded four touchdown passes for the seventh time in his career...marked the 29th time he led the Steelers

BEN ROETHLISBERGER

back from a fourth quarter deficit or tie to win during the regular season...recorded touchdown passes on both of the Steelers drives in the first quarter... recorded a perfect passer rating of 158.3 in the first quarter for the sixth time in his career and first since 12/8/11 vs. Cleveland...threw for 222 yards in the first half, marking the 18th time he has thrown for at least 200 yards in the first half of a regular-season game and first since 10/11/12 at Tennessee [221].

- 11/24 at Cleveland: Recorded his 11th career 100.0+ passer rating game vs. Cleveland...reached 3,000 passing yards for the eighth time in his career (2006-13)...added a 28-yard punt that was downed at the Cleveland one-yard line.
- 11/28 at Baltimore: Completed 28-of-44 passes for 257 yards with two touchdowns for a passer rating of 94.6...tied Terry Bradshaw (212) for the most passing touchdowns in franchise history in the regular season...became the first quarterback in team history to record at least 20 touchdown passes during the regular season five times (2007, 2009-13).
- ◆ 12/8 vs. Miami: Finished with 349 yards on 23-of-39 passing with three touchdowns for a passer rating of 114.2...threw for 300+ yards in a single game for the 28th time during the regular season...recorded a passer rating of 100.0+ for the 56th time in his career during the regular season...on the final play of the game, was credited with five receiving yards on a lateral.
- 12/15 vs. Cincinnati: Finished 20-of-25 for 191 yards with one touchdown and one interception for a passer rating of 95.2...marked the 10th time in his career that he completed 80% of his passes in a single game and first time since 9/7/08 vs. Houston...team is 10-0 when he completes at least 80% of his passes...opened the game by completing 12 straight passes, which ties for the third-longest streak of his career and the fifth-longest in franchise history during the regular season...attempted 18 passes before throwing an interception, which gave him 207 pass attempts without an interception, the longest streak of his career (including postseason)... recorded his 26th career passer rating of 100.0+ in the first half during the regular season...improved to 14-6 against the Bengals, passing Terry Bradshaw [13-9] and Warren Moon [13-7] for the most wins by a quarterback against Cincinnati during the regular season, dating back to 1968.

- ◆ 12/22 at Green Bay: Finished 16-of-28 for 167 yards with two touchdowns and one interception for a passer rating of 83.5...added a 13-yard touchdown run...now has 15 rushing touchdowns during the regular season, which are the third-most by a Steelers' quarterback in team history...reached 4,000 passing yards in the regular season for the third time in his career (and in franchise history).
- 12/29 vs. Cleveland: Improved to 17-1 all-time versus Cleveland and won his seventh straight game against the Browns.

(13-13): Started 13 games at quarterback, 2012 missing three contests due to a shoulder injury...finished the season 284-of-449 [63.3%] for 3,265 yards with 26 touchdowns and only eight interceptions...marked the fifth straight season he recorded at least 3,200 passing yards...tied for the third most passing touchdowns in team history [26] and the second most of his career at the time...threw at least 20 touchdowns in back-to-back seasons for the first time in his career and tied Hall of Famer Terry Bradshaw (4) for the most seasons with at least 20 touchdown passes...finished with the second-fewest interceptions (8) in a single season for his career...completed the fourth most passes in a single season in franchise history (284) at the time...registered a passer rating of at least 120.0 four times, one shy of tying his career high (five in 2009)...recorded at least one touchdown pass in all 13 games he played, marking the first time in his career that he threw at least one touchdown in each game he played in the regular season...tied for the fifth highest QB rating (97.0) in a single season in team history.

- 9/16 vs. N.Y. Jets: Improved to 6-0 in home openers as a starting QB...finished 24-of-31 for 275 yards with two touchdowns for a passer rating of 125.1... marked the 47th time in his career that he posted a 100.0+ passer rating in the regular season and recorded the highest passer rating for a Jets' opponent since Patriots' QB Tom Brady recorded a rating of 148.9 on 12/6/10...eclipsed 27,000 career passing yards to join Bradshaw (27,989) as the only Steelers to reach 27,000 passing yards...became just the 52nd player in NFL history to reach the 27,000-yard passing mark.
- 9/23 at Oakland: Completed 36-of-49 passes for a season-high 384 yards and four touchdowns...the 384 yards were the seventh-most of his career and ninth-most in team history in a single game...the

49 attempts tied for the third-most of his career in a single game...marked his 21st 300-yard passing game in the regular season...registered four touchdown passes for the fifth time in his career...with 173 touchdowns, joined Terry Bradshaw (212) as the only 0Bs in team history to throw for at least 170 touchdowns...for the second straight week, completed passes to 10-of-12 eligible receivers [RB, FB, TE, WR].

- 10/7 vs. Philadelphia: Registered his 25th career fourth quarter/overtime game-winning drive in the regular season and first since 9/25/11 at Indianapolis...was 4-of-5 for 50 yards on the game-winning drive.
- 10/11 at Tennessee: With 363 passing yards, passed Terry Bradshaw (27,989) for the most passing yards in franchise history (28,066)...connected on an 82-yard touchdown with WR Mike Wallace to put the Steelers up 10-3...marked the fourth-longest passing play of his career.
- 10/21 at Cincinnati: Improved to 13-4 against the Bengals, tying Terry Bradshaw (13-9) and Warren Moon (13-7) for the most wins by a quarterback against Cincinnati, dating back to 1968...went 5-of-5 for 54 yards on a game winning drive in the fourth quarter.
- ◆ 10/28 vs. Washington: Registered a passer rating of 121.0, including a quarterback rating of 120.4 in the first half, marking the fourth time in 2012 he recorded a rating of 100.0+ in the first half...threw three touchdowns for the second time this season... threw for at least 150 yards in the first half for the fourth time in the last five games.
- ◆ 11/4 at N.Y. Giants: Recorded his 27th career fourth quarter/OT game-winning drive in the regular season...recorded a 98.4 QB rating in the first half, and has recorded a QB rating of at least 90.0 in sevenof-eight first halves this season...connected with Wallace on a 51-yard touchdown pass early in the fourth quarter...including the postseason, became just the second QB (Bradshaw) in franchise history to record 200 total passing touchdowns...16 touchdown passes on the season were the second-most he has thrown in the first eight games of any season in his career...also threw the fewest interceptions (4) in the first eight games of any season in his career.
- 11/12 vs. Kansas City: Improved to 9-3 on Monday Night Football...completed 9-of-18 passes for 84 yards and one touchdown before leaving the game

early in the third quarter due to a shoulder injury... recorded at least one passing touchdown in the first nine games of a season for the third time in his career (2005, 2007, 2012)...with 14 rushing yards (1,002), became the third Steelers' quarterback to reach 1,000 career rushing yards (Kordell Stewart, 2,561 and Terry Bradshaw, 2,257)...was inactive due to a right shoulder injury for the next three games (vs. Baltimore, at Cleveland and at Baltimore).

- 12/9 vs. San Diego: Returned to the starting lineup... threw for 285 uards and three touchdowns...became the 25th quarterback in NFL history to throw for at least 29,000 yards (29,151) and rush for at least 1,000 yards (1,033) during the regular season... reached 20 touchdown passes on the season, marking the fourth time in his career that he threw for at least 20 touchdowns during the regular season and the first time he did it in back-to-back seasons... connected with Wallace on a 40-yard touchdown late in the third quarter...marked the 14th time he and Wallace connected for a touchdown of at least 40 yards, extending their franchise record...for the second time in his career he recorded at least one passing touchdown in the first 10 regular season games he has played in (2007, 10 games)...recorded a season-high 31 rushing yards.
- 12/16 at Dallas: Threw for 339 yards, marking the 23rd time he has thrown for 300+ yards in a regularseason game.
- 12/23 vs. Cincinnati: Finished 14-of-28 for 220 yards with one touchdown and two interceptions... with 3,131 passing yards in 12 games played this season, he surpassed 3,000 passing yards for the seventh straight season.
- ◆ 12/30 vs. Cleveland: Finished 12-of-23 for 134 yards with three touchdowns for a passer rating of 120.3...registered at least three touchdown passes for the 24th time in his career and the fourth time on the season, marking the second-most times he has thrown at least three touchdown passes in a single game in one season (5 in 2009 and 2007)... registered a passer rating of 120.0+ for the fourth time this season...recorded a first-half quarterback rating of at least 100.0 (104.9) for the fifth time this season.

2011 (15-15/1-1): Started 15 regular-season games and the lone postseason contest at 0B...named to his second Pro Bowl...named AFC Offensive Player of the Week in Weeks Five and Eight...named the

FedEx Air Player of the Week for his Week Eight performance...finished 324-of-513 for 4,077 yards with 21 touchdowns and 14 interceptions for a QB rating of 90.1...his 4,077 passing yards marked the secondhighest single season total in franchise history behind the 4,328 yards he passed for in 2009...his completion percentage of 63.2 was the fourth-best in team history for a single season...reached 25,000 career passing yards in 3,109 passes, the secondfastest in NFL history (Kurt Warner, 3,076)...won his 80th career game, becoming just the fourth quarterback who began their career in the Super Bowl era to reach 80 wins in 113 or fewer starts...recorded five 300-yard passing games, giving him 20 for his career...became the first QB in franchise history to throw for more than 300 yards in three consecutive games (7-9)...passed Terry Bradshaw (2,025) for the most completions in franchise history...threw for at least 200 yards in 14-of-16 games...had a QB rating of 100.0+ in five games...became just the second quarterback in team history to throw for more than 150 touchdowns (Bradshaw).

- 9/11 at Baltimore: Played in his 100th career game at 0B.
- 9/18 vs. Seattle: Started his 100th career game at QB and improved to 5-0 in home openers.
- 9/25 at Indianapolis: Completed 25-of-37 pass attempts for 364 yards with one touchdown and one interception...the 364 yards marked the eighth-most passing yards in a single game for his career...led the team on a 10-play, 60-yard drive to set up K Shaun Suisham's game-winning 38-yard field goal... it marked the 24th game-winning/overtime drive of his career in the regular season...set a careerhigh with 171 yards passing in the first quarter, the most passing yards by any Steelers' QB dating back to 1991.
- 10/9 vs. Tennessee: Named AFC Offensive Player of the Week for the seventh time in his career...finished 24-of-34 for 228 yards with five touchdown passes and one interception for a passer rating of 116.2... marked the second time in his career that he threw five touchdowns in a game (11/5/07 vs. Baltimore).
- 10/16 vs. Jacksonville: Finished with 200 yards, marking the second time in his career that he opened the season by throwing for 200 or more yards in each of the first six games (2009).
- 10/23 at Arizona: Completed 26-of-39 passes for 361 yards, with three touchdowns and a passer

rating of 121.8...completed a 95-yard touchdown pass to Wallace, marking the longest pass play and the second-longest offensive play from scrimmage in team history...threw three touchdown passes for the 20th time in his career and the second time in 2011...registered at least 200 yards passing in each of the first seven games of the season for the first time in his career...reached 3,000 pass attempts for his career, becoming only the second quarterback in team history to do so (Bradshaw, 3,901).

- 10/30 vs. New England: Named AFC Offensive Plauer of the Week for the second time this season and eighth time in his career...named FedEx Air & Ground Player of the Week...finished 36-of-50 for 365 yards with two touchdowns and one interception...36 completions were the second most of his career (38, 11/5/06 vs. Denver) and his 50 attempts were the second most of his career [54, 11/5/06 vs. Denver]... totaled 30+ completions for the sixth time in his career...improved to 22-7 as a starting quarterback in the month of October...improved to 75-31 as a starter, becoming the second quarterback in team history (Terry Bradshaw, 111) to reach 75 career regular-season wins...was 9-of-12 on third downs for 104 yards and two touchdowns...set career highs with 23 completions and 32 attempts in the first half.
- ▶ 11/6 vs. Baltimore: Started at QB...finished 20-of-37 for 330 yards with one touchdown and one interception...recorded his 19th 300-yard passing game of his career and fourth of 2011 [364 at Ind. 9/25/11, 361 at Ariz. 10/23/11, 365 vs. NE 10/30/11]... became the first QB in franchise history to throw for more than 300 yards in three consecutive games... reached 25,000 passing yards in 3,109 passes, which was the second-fastest in NFL history (Kurt Warner, 3,076).
- 11/13 at Cincinnati: Finished 21-of-33 for 245 yards with one touchdown and one interception...marked a career-best 18th straight regular-season game that he has thrown for at least 200 yards in the air.
- 12/4 vs. Cincinnati: Finished 15-of-23 for 176 yards with two touchdowns [117.3 passer rating]...reached 2,026 career completions to pass Terry Bradshaw [2,025] for the most in franchise history...surpassed 250 completions on the season, extending his franchise record of seasons with 250+ completions to five [2006-09, 11].
- 12/8 vs. Cleveland: Recorded a passer rating of 129.6, his highest since 1/2/11 at Cleveland

[141.3]...marked the ninth consecutive game he has thrown at least two touchdowns, including 12 of 13 games this season...posted his fifth 100+ passer rating of the season and 46th of his career.

- 12/19 at San Francisco: Started at QB and finished with 330 yards passing, his fifth 300-yard passing game of the season...fell to 21-9 as a starter in regular season primetime games.
- 1/1 at Cleveland: Won his 80th career game... became just the fourth quarterback who began their career in the Super Bowl era to reach 80 wins in 113 or fewer starts...improved to 14-1 against Cleveland...improved to 33-9 against AFC North opponents in the regular season.
- AFC Wild Card Game 1/8 at Denver: Totaled 289 yards on 22-of-40 passing with one touchdown and one interception...recorded the second-most passing yards in his postseason career (337 vs. Jacksonville, 1/5/08)...became the second player in franchise history and 13th in NFL history to throw for at least 3,000 yards in the postseason (3,150).
- [12-12/3-3]: Started the final 12 games of 2010 the regular season at QB after serving a fourgame suspension for violating the NFL's personal conduct policy...led the team to a 9-3 record in those 12 starts...finished the season 240-for-389 with 3,200 yards passing, his team-record fifth season with at least 3,000 yards passing...added 17 touchdowns and only five interceptions for a QB rating of 97.0, which was good for fifth in the NFL...was third in the NFL with an 8.23 yards-per-attempt average...finished the season with 34 carries for 176 rushing yards, which was the second-highest total in a single season for his career...recorded the longest run of his career (31 yards)...added two rushing touchdowns...was the only Steeler other than RB Rashard Mendenhall to have a rushing touchdown...was named AFC Offensive Player of the Week for his Week 17 performance at Cleveland...started all three postseason contests, helping lead the team to Super Bowl XLV.
- 10/17 vs. Cleveland: Made his first start of the season after serving his four-game suspension... finished 16-of-27 for 257 yards with three touchdowns and one interception...tossed a 14-yard touchdown strike to TE Heath Miller with less than two minutes remaining in the game in the fourth quarter...recorded a passer rating of 112.7.
- ◆ 10/24 at Miami: Finished 19-of-27 for 302 yards

- with two touchdowns and a passer rating of 132.0... marked his 13th career game [first of the season] with at least 300 yards passing, extending his team record...marked his 21st career fourth-quarter/overtime come-from-behind victory and first of 2010.
- 10/31 at New Orleans: Finished with 195 yards passing to surpass 20,000 career passing yards.
- 11/14 vs. New England: Finished 30-of-49 for 387 yards with three touchdowns and one interception... threw all three touchdowns in the fourth quarter.
- ◆ 11/21 vs. Oakland: Finished 18-of-29 for 275 yards with three touchdowns...scored on a 16-yard touchdown run in the second quarter, his first rushing touchdown of the season and 11th of his career in the regular season...had a career-long 31-yard run in the fourth quarter...finished the game with a careerhigh 55 yards rushing, breaking his previous high of 49 yards rushing (11/11/07 vs. Cleveland)...found RB Isaac Redman for a 16-yard touchdown with less than two minutes remaining in the game...marked his 16th career regular-season game, and third in 2010, with at least three touchdowns.
- 11/28 at Buffalo: Recorded an 18-yard run in the fourth quarter on a third-and-16 play...had one punt for 35 yards.
- 12/5 at Baltimore: Finished 22-of-38 for 253 yards, one touchdown and one interception...tossed a nineyard touchdown pass to Redman with less than three minutes remaining in the game...marked his third fourth quarter/overtime game-winning drive of the year (23rd of his career).
- ◆ 12/23 vs. Carolina: Finished 22-of-32 for 320 yards with one touchdown and no interceptions...tossed a 43-yard touchdown to Wallace in the second quarter, marking the seventh time in team history that the tandem had combined for a touchdown of at least 40 yards, tying the team record held by Bubby Brister and Louis Lipps...finished the first half with 259 yards passing, the most yards passing in the first half of his career, surpassing previous first-half best of 239 yards (0ct. 18, 2009 vs. Cleveland and 0ct. 5, 2008 at Jacksonville)...posted his 15th career game passing for at least 300 yards and third of the season...scored a one-yard rushing touchdown with five minutes remaining in the first half.
- 1/2 at Cleveland: Named AFC Offensive Player of the Week for this Week 17 performance...finished 15-of-22 for 280 yards with two touchdowns and no interceptions for a season-high 141.3 passer

BEN ROETHLISBERGER

rating, marking the fifth time this season and the 41st time in his career (team record), he recorded a passer rating of 100.0+...has thrown a personal-best 158 consecutive passes without an interception, the longest streak for the Steelers since QB Kordell Stewart had a streak of 159 consecutive passes without an interception in 2001...tossed a 56-yard touchdown pass to Wallace on the Steelers' first offensive play of the game, marking the eighth time the duo posted a touchdown of at least 40 yards [most in team history]...hit Miller for a four-yard touchdown late in the first half.

- AFC Divisional Game 1/15 vs. Baltimore: Finished 19-of-32 for 226 yards with two touchdowns and no interceptions...marked his sixth career multitouchdown game of his postseason career.
- ◆ AFC Championship Game 1/23 vs. N.Y. Jets: Became the eighth quarterback to start four Conference Championship games in his first seven seasons... tallied a two-yard rushing touchdown in the second quarter, his third career postseason rushing touchdown...finished with a postseason career-high 11 rushes for 21 yards...team improved to 3-0 when he had a rushing touchdown in the postseason.
- Super Bowl XLV 2/6 vs. Green Bay: Started in his third Super Bowl in his first eight seasons in the NFL...finished 25-of-40 for 263 yards and two touchdowns...fell to 10-3 all-time in the postseason and 2-1 in Super Bowls.

2009 (15-15): Set the franchise single-season records for yards (4,328), completions (337) and for the most 300-yard passing games (5)...broke the single-game passing record with 503 yards... the 503 yards were the 10th highest total in league history...also set the Steelers record for highest completion percentage in a single-season (66.6)... named AFC Offensive Player of the Week for his Week 15 performance...missed one game due to head injury (11/29 at Bal.).

9/10 vs. Tennessee: Completed 33-of-43 passes (76.7 pct.) for 363 yards with one touchdown and two interceptions for a passer rating of 89.6...was the eighth 300-yard passing performance of his career (first of the season) and his second straight versus Tennessee...posted his 18th career comefrom-behind victory...his 363 passing yards were the most for a Steeler in a season opener (since 1970), surpassing Terry Bradshaw's 319 passing yards against Kansas City on Sept. 6, 1981...became just

- the second QB in team history to reach 15,000 passing yards [15,337]...moved into second place on the team's all-time list for pass completions [1,222] ahead of Kordell Stewart [1,190].
- 9/27 at Cincinnati: Rushed twice for three yards [1.5 avg.] with one touchdown...was his 12th career rushing touchdown and his second in as many games.
- 10/18 vs. Cleveland: Completed 23-of-35 passes [65.7 avg.] for 417 yards with two touchdowns and one interception for a passer rating of 113.6... marked his second highest career passing yardage total behind 433 vs. Denver on 11/5/06.
- 10/25 vs. Minnesota: Threw one touchdown to WR Mike Wallace for 40 yards.
- 11/9 at Denver: Completed 21-of-29 passes (72.4 avg.) for 233 yards with three touchdowns for a passer rating of 116.0...marked his 32nd career game with a 100-plus passer rating game breaking the record previously held by Hall of Fame QB Terry Bradshaw.
- 11/22 at Kansas City: Completed 32-of-42 passes for 398 yards (76.2 avg.) with three touchdowns for a passer rating of 109.0.
- 11/29 at Baltimore: Was inactive due to a head injury...ended streak of consecutive regular season starts at 26, the second longest of his career (30, 2006-07).
- 12/6 vs. Oakland: Completed 18-of-24 passes (75.0 pct.) for 278 yards with two touchdowns...surpassed 3,000 yards for the fourth straight season, the most in team history.
- ◆ 12/20 vs. Green Bay: Completed 29-of-46 passes (63.0 pct.) for a career-high and club-record of 503 yards along with three touchdowns...joined Pro Hall of Famers Y.A. Tittle and Warren Moon as the only quarterbacks in the NFL to throw for at least 500 yards with three touchdowns and without an interception...recorded 3,849 passing yards on the season, eclipsing the team's single-season record of passing yards previously held by Hall of Famer Terry Bradshaw...broke the single-season completions mark by Tommy Maddox (298)...became the 10th player in NFL history with 500 yards of passing...marked his fifth 300-yard passing game of the season and the 12th of his career, both are team records.
- 12/27 vs. Baltimore: Completed 17-of-33 passes (51.5 pct.) for 259 yards with one touchdown...

became the first quarterback in team history to eclipse the 4,000-yard passing mark in a single season...posted his second consecutive fourth quarter/overtime game-winning drive, giving him three for the season and 20 for his career in the regular season.

1/3 at Miami: Guided the Steelers to their third consecutive win by six points or less...completed 18-of-27 passes (66.6 pct.) for 220 yards and three touchdowns for a passer rating of 128.6...improved to 19-10 in the regular season (4-5 this season) in games decided by six points or less.

2008 (16-16/3-3): Started all 16 regular-season games for the first time in his career...with

3,301 passing yards, became the first quarterback in franchise history to top 3,000 yards in three consecutive seasons...with a win in the regular-season finale against Cleveland, improved to 51-20 (.718 pct.) as a starter, the most wins in NFL history by a quarterback in his first five seasons...named AFC Offensive Player of the Week and FedEx Air Player of the Week after completing 26-of-41 passes (63.4 pct.) for 309 yards with three touchdowns and one interception in a Week 5 victory at Jacksonville... surpassed 1,000 career completions (1,189) during the October 19th win at Cincinnati...moved into second place on the team's all-time passing yardage list (14,974), passing Kordell Stewart (13,328) in Week 10 against the Colts...second-quarter touchdown pass to Santonio Holmes at Tennessee on December 21st was his 100th career touchdown pass...his 329 passing yards December 21st at Tennessee gave him his franchise-best seventh career 300-yard passing performance...started all three postseason games...his 65-yard touchdown pass to Holmes in the AFC Championship Game was his postseason career long...tossed the game-winning touchdown strike to Holmes with 35 seconds remaining in Super Bowl XLIII...joined Tom Brady as the only active quarterbacks with multiple Super Bowl wins... his eight playoff wins during his first five seasons trailed only Brady (9) all-time.

9/7 vs. Houston: Completed 13-of-14 passes for 137 yards with two touchdowns for a passer rating of 147.0...his 92.9 completion percentage was the highest single-game mark of his career...had thrown for multiple touchdowns in three straight games dating back to last season...marked the third straight season opener he started where he threw for multiple touchdowns.

- 9/21 at Philadelphia: Threw for 131 yards to become the 4th quarterback in team history (Terry Bradshaw, Kordell Stewart and Neil O'Donnell) to surpass 12,000 career passing yards (12,120).
- ◆ 10/5 at Jacksonville: Finished 26-of-41 for 309 yards with a season-high three touchdowns and one interception for a passer rating of 100.6...hit Hines Ward for the game-winning touchdown pass with under two minutes remaining in the game...posted his first 300-yard passing game of the season and the fifth of his career, tying him for second on the team's all-time list with 0'Donnell...marked 10th career game (only time in 2008) where he threw for at least three touchdowns...named AFC Offensive Player of the Week.
- ◆ 10/19 at Cincinnati: Finished 17-of-28 (60.7 pct.) passing for 216 yards with two touchdowns and a passer rating of 108.6...was his 31st career game (fourth of 2008) with a passer rating of over 100, which was second in team history behind Terry Bradshaw's 37...the Steelers improved to 29-2 in games (4-0 this season) when he has a 100-plus passer rating...surpassed 1,000 career completions (1,004) when he hit Heath Miller for a seven-yard gain in the third quarter...threw a 50-yard touchdown pass to Nate Washington in the fourth quarter.
- 10/26 vs. N.Y. Giants: Recorded a season-long 65-yard touchdown pass to Washington in the third quarter...with his 10-yard completion to Ward with 6:42 remaining in the third quarter, he surpassed 0'Donnell for third place on the team's all-time passing list (13,025 yards)...four interceptions tied a career high first established on 10/29/06 at Oakland.
- 11/3 at Washington: Recorded one rush for one yard and his first rushing touchdown of the season... improved to 10-4 as a starter in primetime games, including a 5-2 record on Monday Night Football... left the game at halftime with a shoulder injury.
- 11/9 vs. Indianapolis: Recorded a long pass of 41 yards to Hines Ward on a flea flicker in the second quarter, setting up a one-yard touchdown run by Mewelde Moore...moved into second place on the team's all-time passing yardage list with 13,355 yards, passing Kordell Stewart (13,328).
- 11/16 vs. San Diego: Finished 31-for-41 (75.6 pct.) for 308 yards and a passer rating of 96.4...marked his sixth career 300-yard passing performance, which tied him with Tommy Maddox for second on the team's all-time list...engineered his 15th

BEN ROETHLISBERGER

career fourth-quarter come-from-behind victory in the regular-season...was a perfect 6-for-6 for 62 yards on the game-winning drive.

- ◆ 11/20 vs. Cincinnati: Finished 17-of-30 [56.7 pct.] for 243 yards passing with one touchdown and no interceptions for a passer rating of 94.2...had an eight-yard touchdown run in the fourth quarter to cap the scoring...was his second rushing touchdown of the season and the 10th of his career...improved the Steelers' record to 10-0 in the regular season when he records a rushing touchdown.
- 11/30 at New England: Improved to 48-19 (.716) as a starting quarterback, tying him with Otto Graham, Dan Marino and Tom Brady for the most wins in NFL history by a starting quarterback in his first five seasons in the league (since 1950)...surpassed 14,000 career passing yards (14,085).
- 12/7 vs. Dallas: Tossed a game-tying, six-yard touchdown pass to Miller with just over two minutes remaining in the game...was the 16th fourth-quarter come-from-behind victory of his career...improved to 49-19 (.721 pct.) all-time as a starting quarterback, breaking the NFL record for wins by a starting quarterback in his first five seasons in the NFL.
- ◆ 12/14 at Baltimore: Finished 22-of-40 for 246 yards with one touchdown and a passer rating of 81.9... engineered his 17th career regular-season (fifth of this season), fourth-quarter come-from-behind victory with a 12-play drive that ended with a four-yard touchdown pass to WR Santonio Holmes with 43 seconds left in the game...was 7-for-11 for 89 yards and the touchdown on the game-winning drive... became the first quarterback in NFL history to win 50 games in his first five seasons (50-19, .725 pct.).
- ◆ 12/21 at Tennessee: Finished 25-for-39 for a season-high 329 yards passing with two touchdowns and two interceptions for a passer rating of 86.4...had three rushes for 14 yards (4.7 avg.) with a long of nine yards...surpassed 3,000 passing yards (3,191) for the third consecutive season, becoming the first quarterback in team history to accomplish that feat... touchdown pass to Holmes was the 100th passing score of his career, making him the second quarterback in team history (Bradshaw) to eclipse that mark...his 329 yards marked the seventh 300-yard passing game of his career, breaking the team record of six, which he previously shared with Maddox.
- 12/28 vs. Cleveland: Left the game in the second quarter with a concussion.

- AFC Divisional Game 1/11 vs. San Diego: Started his eighth consecutive postseason game at QB... had a 25-yard punt on the first drive of the game, his third career punt.
- AFC Championship Game 1/18 vs. Baltimore: Finished 16-of-33 for 255 yards with one touchdown for a passer rating of 84.8...hit Holmes for a 65-yard touchdown in the second quarter, the longest pass for him in his postseason career...recorded seventh postseason win, the second-most playoff wins by a quarterback in the first five seasons of their career, surpassing Hall of Famer Troy Aikman (6) and trailing only Tom Brady (9).
- Super Bowl XLIII 2/1 vs. Arizona: Finished 21-of-30 for 256 yards with one touchdown and one interception for a passer rating of 93.2...tossed the gamewinning six-yard touchdown pass to Holmes with 35 seconds left in regulation...at the time he joined Tom Brady as the only active quarterbacks with multiple Super Bowl wins...completed 5-of-7 passes for 84 yards on the game-winning drive...surpassed 2,000 career postseason passing yards (2,239)...his eight playoff wins (8-2) during his first five seasons trail only Brady (9) all-time.

(15-15/1-1): Started the first 15 games and 2007 the AFC Wild Card Game against Jacksonville... inactive for the Week 17 loss at Baltimore...named to his first Pro Bowl...was FedEx Air Player of the Week in Weeks 9 and 16...named AFC Offensive Player of the Week in Weeks 10 and 16...completed 264-of-404 passes for 3,154 yards and a teamrecord 32 touchdown passes...passer rating of 104.1 was a team-record and was second in the NFL behind Tom Brady...set a team record with touchdown passes in 15 straight games...with a 39-16 career record (.709 pct.), he ranked second behind Tom Brady in winning percentage among active quarterbacks...tossed a career-high five touchdown passes in the Week 9 win over Baltimore, also had a perfect 158.3 passer rating in that game (second perfect passer rating of his career)...had his third career perfect passer rating and second of the season in the Week 16 win over St. Louis...broke the single-game completion percentage mark of 85.7% [18 of 21] in the Week 12 win over the Dolphins... tied a team-record by passing for over 3,000 yards for the second consecutive year...set a career high and finished second in the league behind Vince Young with 204 rushing yards on 35 attempts (5.8 avg.)...ran for two touchdowns...his 30-yard touch-

down run in a Week 10 win over Cleveland was a career-long...17 of his 35 rushes went for first downs...set postseason career highs with 29 completions, 42 attempts and 337 yards in the loss to Jacksonville...his 337 yards and 29 completions were both the third-highest marks in team postseason history.

- 9/9 at Cleveland: Completed 12-of-23 passes for 161 yards, with a then career-high four touchdowns...finished the game with a QB Rating of 114.3...posted his 19th regular-season 100+ QB rating game (first of the season)...his four touchdowns gave him sole possession of fifth place among the Steelers' all-time touchdown passes leaders, surpassing Jim Finks (55).
- 9/23 vs. San Francisco: Passed Bobby Layne (8,983) for the fifth position on the Steelers' alltime career passing yardage list, with 9,082...tied Mark Malone for fifth place on the Steelers all-time completions list with 690...his 1,109 passing attempts surpassed Tommy Maddox (1,036) on the Steelers all-time passing attempts leaders and ranks him at eighth.
- 9/30 at Arizona: Passed for 242 yards and two touchdowns...also rushed four times for 26 yards with a long of 16 yards late in the game...both of his touchdown passes were to Santonio Holmes with one being a 7-yard pass, which came with 1:49 left in the game, bringing the Steelers within a touchdown of the Cardinals...took sole possession of the fifth position on the Steelers all-time completions leaders list with 707 completions.
- 10/7 vs. Seattle: Completed 18-of-22 passes for 206 yards (11.4 avg.) and one touchdown...finished the game with his highest QB rating of the season at 120.8...passed Bobby Layne (1,156) on the all-time passing attempts list with 1,163 career attempts... went 9-of-9 passing in the second half and connected on his last 13 passes of the game.
- 10/21 at Denver: Completed 24-of-35 of his passes for a season-high 290 yards [12.1 avg.], four touchdowns and a passer rating of 108.0...marked the first time in his career he lost a game after registering a passer rating of 100.0+ after previously winning 21 in a row.
- 10/28 at Cincinnati: Went 19-of-26 passing for 230 yards (12.1 avg.) including a 42-yard long to Holmes...also finished the day with two touchdown passes, both to Hines Ward...eclipsed 1,500 passing

- yards for the season (1,533) and 10,000 (10,052) career passing yards...had a QB rating of 109.5, giving him five games with a 100+ QB rating, matching his season totals from 2005 and 2006.
- ◆ 11/5 vs. Baltimore: Finished 13-of-16 passing for 209 yards with a career-high five touchdown passes for a perfect passer rating of 158.3...it marked his second career perfect passer rating...his five touchdown passes tied a Monday Night Football record for most touchdown passes...with 72 career touchdown passes, eclipsed Kordell Stewart (70) for second place on the team's all-time list...moved into fourth place on the team's all-time completions list ahead of Bubby Brister (776), with 781 completions...moved into fourth place on the team's all-time passing yardage list ahead of Brister (10,104), with 10,261 career passing yards.
- ▶ 11/11 vs. Cleveland: Finished 23-of-34 for 278 yards passing with two touchdowns and one interception (99.9 passer rating)...added 49 yards rushing on five attempts (9.8 avg.) with a career-long 30-yard touchdown run in the fourth quarter that gave Pittsburgh a 24-21 lead...reached a then career-high 22 touchdowns on the year, tying him for fourth on the Steelers' single-season touchdown list with Terry Bradshaw...led the team to a fourth-quarter, game-winning drive for the 10th time in his career and the first time this season.
- ◆ 11/26 vs. Miami: Finished 18-of-21 for 165 yards with one interception (79.6 passer rating), ending his streak of 15 consecutive games with at least one passing touchdown...his 85.7 completion percentage broke the single-game record for the Steelers, previously held by Kordell Stewart (84.6%)...he completed 15 passes in a row at one point in the game, tying Bubby Brister's 1989 team record for consecutive completions...completed passes to eight different receivers.
- 12/2 vs. Cincinnati: Finished 21-of-32 for 184 yards passing with two touchdowns and two interceptions (75.5 passer rating)...also had six rushes for 13 yards and a touchdown, his second rushing touchdown of the season and the eighth of his career.
- 12/9 at New England: Made his 28th consecutive start and finished 19-of-32 passing for 187 yards with one touchdown (86.3 passer rating)...moved into fifth place on the team's all-time passing attempts list (1,384) ahead of Jim Finks (1,382).
- ▶ 12/16 vs. Jacksonville: Threw three touchdowns and

BEN ROETHLISBERGER

completed passes to seven different receivers in the game...rushed two times for 15 yards (7.5 avg.), both of which resulted in a Steelers' first down...his three touchdown passes allowed him to surpass Terry Bradshaw for the most touchdown passes in a single season in team history with 29.

- 12/20 at St. Louis: Made his 55th career and 30th consecutive start at QB...finished 16-of-20 for 261 yards with three touchdowns and no interceptions, which gave him the third perfect (158.3) passer rating of his career and tied Peyton Manning and Kurt Warner for the most games with a perfect passer rating...also had two rushes for 11 yards (5.5 avg.), including a long of nine yards.
- AFC Wild Card Game 1/5 vs. Jacksonville: Made his seventh postseason start at QB...finished 29-of-42 for 337 yards passing with two touchdowns and three interceptions (79.2 pass rating)...his 29 completions, 42 attempts and 337 yards passing were all postseason career highs.

2006 (15-15): Started every game except the season opener (missed after having appendectomy)...broke the team single-game record for completions as he posted 38 against Denver...his 433 yards passing against Denver were the second-highest total in team history at the time...finished the season with a then career-best 3,513 passing yards with 18 touchdowns and 23 interceptions.

- 9/18 at Jacksonville: Started in his first game of the season, just 15 days after undergoing surgery.
- 10/15 vs. Kansas City: Completed 16-of-19 passes [84.2%] for 238 yards and two touchdowns...had a perfect passer rating [158.3] in the first half after completing 13-of-15 passes for 224 yards and two touchdowns...84.2 completion percentage would have ranked as the second highest single-game percentage in Steelers history, but he came one attempt shy of the minimum 20 needed.
- ◆ 10/22 at Atlanta: Had an incredible start before leaving the game after suffering a blow to the head by Chauncey Davis...had completed 16-of-22 passes (72.7%) for 238 yards with three touchdowns and a 147.3 passer rating...passed Ed Brown (5,821) for 10th place on the Steelers all-time passing list with 6,051 career yards...first half numbers were all career highs at the time, completing 15-of-20 passes for 235 yards and three touchdowns... passed Mike Tomczak (37) for ninth on the Steelers all-time touchdown passes list.

- 10/29 at Oakland: Recorded his third career 300yard passing game, finishing with 301 yards on 25-of-37 pass attempts with one touchdown... passed Ed Brown (736) for 10th place on the Steelers' all-time list with 743 career attempts.
- ◆ 11/5 vs. Denver: Set new career highs in attempts [54], completions [38] and yards [433]...38 completions marked a new Steelers' single-game high, surpassing Neil O'Donnell's 34 at Chicago [11/5/95]...433 yards was the second-highest single-game total in Steelers' history (Tommy Maddox, 473, 11/10/02) and marked his first career 400-yard passing game...54 attempts marked the third-most in Steelers' history...tied Terry Bradshaw with four career 300-yard passing games for third on the Steelers' all-time list.
 - 11/12 vs. New Orleans: Completed 17-of-28 [60.7%] attempts for 264 yards [9.4-yards per attempt], three touchdowns, no interceptions and a 127.7 passer rating...surpassed 7,000 career passing yards, becoming only the ninth quarterback to accomplish that feat for the Steelers.
 - ▶ 11/19 at Cleveland: Rallied the Steelers for 21 points, including two touchdown passes in the fourth quarter to defeat Cleveland, 24-20...completed 25-of-44 passes for 272 yards, two touchdowns and a 61.9 passer rating...found Santonio Holmes after scrambling for a 20-yard touchdown, and hit Willie Parker for the game winning score from four yards out...passed Tommy Maddox (7,139) for eighth place on the Steelers all-time passing list with 7,321 yards...had a passer-rating of 109.0 in the fourth quarter after completing 18-of-29 passes (62.1%) for 224 yards, two touchdowns and no interceptions to lead the team back from a 10-point deficit.
- 11/26 at Baltimore: Completed 21-of-41 passes for 214 yards and a long of 27...with 577 career completions, passed Bobby Layne (569) for eighth place on the Steelers all-time list.
- ◆ 12/17 at Carolina: Completed 10-of-17 passes for 125 yards (58.8%), one touchdown and a quarterback rating of 101.3...hit Najeh Davenport for a 13-yard touchdown (his 50th career touchdown pass)...had five rushes for 12 yards (2.4 avg.), one touchdown and a long of eight...surpassed 3,000 yards passing on the season for the first time in his career...reached 3,077 yards on the season, passing Kordell Stewart (3,020, 1997) for sixth place in

Steelers' single-season history...410 pass attempts passed Mike Tomczak (401, 1996) for 10th place in Steelers' single season-history...tied Mike Tomczak (973) for ninth place on the Steelers' all-time pass attempts list...246 pass completions tied Neil O'Donnell (1995) for sixth place in Steelers' single-season history...passed Tommy Maddox (603) on the Steelers' all-time completions list with 610.

- ◆ 12/24 vs. Baltimore: Completed 15-of-31 passes for 156 yards and one touchdown, with a long of 31 yards...moved into fifth place on the Steelers' single-season passing yards list, passing Kordell Stewart, (3,109, 2001)...passed Mike Tomczak (973) for ninth place on the Steelers' all-time pass attempts list with 1,004...moved into sixth place on the Steelers' all-time single-season pass attempts list with 441...took over fourth place on the Steelers' all-time single-season pass completion list with 261.
- ◆ 12/31 at Cincinnati: Completed 19-of-28 passes for 280 yards, one touchdown and a 97.3 quarterback rating...hit Santonio Holmes on a game-winning 67-yard touchdown in overtime...passed Tommy Maddox (3,414, 2003) for second place on the Steelers' all-time single-season passing yardage list with 3,513...passed Kordell Stewart (458, 1998) for fourth place on the team's all-time single-season attempts list with 469...surpassed Neil 0'Donnell (270, 1993) for second place on the Steelers' all-time single-season completions list with 280... surpassed Bubby Brister (51) for seventh place on the Steelers' all-time touchdown list...passed Bubby Brister (28) for wins by a Steelers' starting quarterback with 29.
- [12-12/4-4]: Became the youngest starting quarterback in NFL history to win a Super Bowl (23 years old)...guided the Steelers to their first Super Bowl victory in 26 years...became the first quarterback in league history to lead his team to the conference championship game in each of his first two seasons...finished third in the regular season in passer-rating with a 98.6 mark...had 17 touchdown passes and just nine interceptions.
- 9/11 vs. Tennessee: Threw for a perfect (158.3) passer-rating for the first time in his career and for the first time in the NFL since 2003 (Kansas City's Trent Green)...completed 9-of-11 passes for 218 yards and two TDs...11 pass attempts in a game were the fewest by a Steelers' team since Oct. 17, 1977 vs. Cincinnati...rushed three times for five yards.

- 9/18 at Houston: Completed 14-of-21 passes for 254 yards, two TDs and a 139.8 passer-rating...completed passes for 36, 54 and 40 yards...improved his record as a starter to 15-0 in the regular season.
- 9/25 vs. New England: Suffered first career regular season loss...came back from a shoulder injury to complete 12-of-28 passes for 216 yards and two touchdowns and a 93.8 passer-rating...led the team on a late nine-play, 51-yard drive that ended when he connected with Hines Ward for a touchdown to tie the game at 20-20.
- ◆ 10/10 at San Diego: Completed 17-of-26 passes for 225 yards, one TD and a 105.4 passer-rating...posted a passer-rating of greater than 100.0 for the third time in four games...did not throw an interception for the fourth consecutive game...injured his left knee late in the game and was replaced by Charlie Batch.
- 10/23 at Cincinnati: Returned to action after missing the previous game (10/16 vs. Jacksonville) with a hyper-extended knee...complete 9-of-14 passes for 93 yards and two touchdowns...threw his first interception of the season snapping a streak of 94-consecutive attempts without an interception.
- ◆ 10/31 vs. Baltimore: Finished 18-of-30 for 177 yards with two touchdowns and an interception...marked the fifth time in six games in 2005 he threw for two touchdowns in a game...his 30 pass attempts were the most in a game in his two seasons...he had been the first QB since Terry Hanratty to have gone 18 starts into his NFL career without ever throwing 30 passes in a game...engineered the drive that set up K Jeff Reed's 37-yard game-winning field goal.
- Missed the next three games (11/6 at Green Bay, 11/13 vs. Cleveland, 11/20 at Baltimore) following arthroscopic surgery for a torn meniscus in his right knee.
- 11/28 at Indianapolis: Returned to action and finished 17-of-26 for 133 yards with one touchdown and two interceptions...also had 21 yards rushing on three carries.
- 12/4 vs. Cincinnati: Set then career-highs in attempts (41), completions (29), yards (386) and touchdown passes (3)...also threw three interceptions...completed passes to nine different receivers.
- 12/18 at Minnesota: Completed 10-of-15 passes for 149 yards (9.9 yards per attempt) with a long of 50...scored on a three-yard run by diving into the end zone for the game's only touchdown.

BEN ROETHLISBERGER

- 12/24 at Cleveland: Completed 13-of-20 passes for 226 yards (11.3 yards-per-attempt) and a touchdown...had a long of 46 and a passer-rating of 120.0, marking the ninth time in his 11 games played that he finished with a rating in the 90s or above...connected for a seven-yard touchdown pass to Hines Ward to give the Steelers an early 14-0 lead.
- 1/1 vs. Detroit: Registered a seven-yard touchdown run...improved his record to 22-3 as a starting quarterback...surpassed 5,000 passing yards in his career (5,006).
- ◆ AFC Wild Card Game 1/8 at Cincinnati: Had the best playoff performance of his young career...completed 14-of-19 passes for 208 yards, three touchdowns and a 148.7 passer-rating...did not throw an interception...three touchdowns set a new career high in the postseason...completed a 54-yard pass to WR Cedrick Wilson for the longest postseason completion of his career.
- ◆ AFC Divisional Game 1/15 at Indianapolis: Led the Steelers to a 14-3 halftime lead by completing 12-of-19 passes for 172 yards, two touchdowns, one interception and a QB rating of 105.6 in the first half, outdueling Peyton Manning who registered 91 passing yards and a QB rating of 71.8 through two quarters...made a game-saving tackle on Nick Harper after he returned a fumble to the Colts' 42-yard line.
- AFC Championship Game 1/22 at Denver: Completed 21-of-29 passes for 275 yards, two touchdowns and a 124.9 passer-rating...recorded his first career postseason rushing touchdown...21 completions and 275 yards were both career highs in the postseason at the time.
- Super Bowl XL 2/5 vs. Seattle: Went 9-for-21 for 123 yards and a long of 37...scrambled and threw a 37-yard pass to Hines Ward to the Seattle three-yard line on 3rd-and-28...followed that by rushing for a one-yard touchdown to give the Steelers a 7-3 lead...also threw a key block on Antwaan Randle El's 43-yard touchdown strike to Ward...rushed seven times for 25 yards (3.6 avg.) with a long of 10.

[14-13/2-2]: Was named the Associated Press
NFL Offensive Rookie of the Year and The
Sporting News Rookie of the Year...was selected the
AFC Offensive Rookie of the Month for October...was
selected as the 2004 Joe Greene Award recipient,
given to the Steelers rookie of the year and voted
on by the Pittsburgh chapter of the Pro Football

- Writers of America...broke Dan Marino's NFL records for a rookie quarterback for completion percentage [66.4] and passer-rating (98.1)...also set new team highs with his completion percentage and passer rating...became the first quarterback in NFL history to compile a 13-0 record during the regular season.
- 9/19 at Baltimore: Made his Steelers' debut, replacing the injured Tommy Maddox in the third quarter...completed 12-of-20 passes for 176 yards, two touchdowns and two interceptions for an 82.5 passer-rating.
- 9/26 at Miami: In first start, overcame the weather and poor field conditions to lead the Steelers on a gameclinching touchdown drive late in the fourth quarter.
- 10/3 vs. Cincinnati: In first career start at Heinz Field he led the team from behind once again in the fourth quarter...completed 17-of-25 passes for 174 yards and one touchdown without an interception... compiled an impressive 101.1 quarterback rating, the first 100+ QB rating of his career.
 - 10/10 vs. Cleveland: Recovered from an early interception that was returned for a touchdown... completed 16-of-21 passes (76.2%) for 231 yards and one touchdown...compiled an impressive 107.4 passer-rating...also ran for his first career touchdown, finishing with 13 yards on six carries and a long of nine yards.
 - 10/17 at Dallas: Rallied the team from a 10-point, fourth-quarter deficit...was selected as the AFC Offensive Player of the Week for his performance... joined James Farrior (Defensive Player) as Steelers became the first team since 1994 to have both an AFC offensive and defensive player of the week for the same week...completed 21-of-25 passes (84%) for 193 yards, two touchdowns and a 125.5 quarterback rating...his 84 percent completion percentage tied for the second highest single-game percentage in Steelers history (Kordell Stewart, 84.6 vs. Cincinnati 11/24/02)...completed his final 11 passes for 88 yards to lead the Steelers on two touchdown drives.
 - ▶ 10/31 vs. New England: Helped snap the Patriots NFL record 18-game winning streak...registered a 126.4 quarterback rating by completing 18-of-24 passes (75%) for 196 yards and two touchdowns without an interception.
- 11/7 vs. Philadelphia: Tied the NFL record (Mike Kruczek, 1976) for most wins to start a career with

six...completed 11-of-18 passes for 183 yards with two touchdowns and an interception...threw first interception in his last 98 attempts.

- 11/14 at Cleveland: Set a new NFL record for most wins by a quarterback at the start of a career (7)... marked first game without a touchdown pass since taking over as the starter...rushed for 38 yards on seven carries (5.4 avg.), including a long of 20 yards.
- 11/21 at Cincinnati: Was sacked a season-high seven times but recorded a 104.9 quarterback rating...completed 15-of-21 passes for 138 yards and one touchdown.
- 12/5 at Jacksonville: Compiled a near-perfect passer rating of 158.0 (158.3 is perfect)...completed 3-of-3 passes for 39 yards on the game-winning field-goal drive...finished the game by completing 14-of-17 passes (82.5%) for 221 yards and two touchdowns without an interception...also ran for 40 yards on three carries.
- 12/12 vs. N.Y. Jets: Engineered a game-clinching scoring drive that was capped by Jerome Bettis'
 12-yard touchdown run...connected with Lee Mays on a 46-yard pass that was a key play on the drive.
- 12/18 at N.Y. Giants: Helped orchestrate another come-from-behind victory...completed 18-of-28 passes (64.3%) for 316 yards, the first 300-yard passing performance of his career...threw one touchdown with two interceptions, compiling an 84.8 quarterback rating.
- 12/26 vs. Baltimore: Left the game late in the third quarter when he injured his ribs on the Steelers' final touchdown drive...completed 73.7 percent of his passes (14-for-19) for 221 yards and two touchdowns with one interception...produced a 125.1 quarterback rating.
- AFC Divisional Playoff Game 1/15 vs. N.Y. Jets: Made his first postseason appearance...led the Steelers on a game-winning field goal scoring drive in overtime... completed 17-of-30 passes for 181 yards and one touchdown with two interceptions...also ran four times for 30 yards, including a long of 20.
- AFC Championship Game 1/23 vs. New England: Completed 14-of-24 passes (58.3%) for 226 yards and two touchdowns with three interceptions, one of which was returned 87 yards for a touchdown... compiled a 78.1 passer-rating...also rushed for 45 yards on five carries, including a long of 13 yards.

Was a three-year starter at Miami (Ohio)... re-wrote virtually every school passing record in just 38 games...completed 854-of-1,304 passes (65.5%) for 10,829 yards, 84 touchdowns and 34 interceptions...set another RedHawks' career record with 11,075 yards in total offense...became only the third player in Mid-American Conference history to throw for over 3,000 yards in three seasons and was the 10th passer in conference annals to throw for over 10,000 yards in a career...became only the eighth player in school history to earn All-American honors...could also handle punting chores, kicking 24 times for 963 yards (40.1 avg.), with 17 attempts downed inside the 20-yard line. 2003: Was an All-American first-team selection by The NFL Draft Report, earning third-team honors from the Associated Press...was a semifinalist for the Davey O'Brien Award, given to the nation's top passer...earned All-Mid American Conference first-team honors and named the conference's Most Valuable Player and Offensive Player of the Year...guided the team to its first bowl appearance since 1986 and its first postseason victory in 28 seasons...led an offense that established conference season records with 553 points scored and 7,016 yards in total offense...in 14 games, he completed 342-of-495 passes (69.1%) for 4,486 yards, 37 touchdowns and only 10 interceptions, breaking his own 2002 school season records (attempts, completions, yards, touchdowns)...gained 111 yards with three scores on 67 carries (1.7 avg.)...totaled 4,597 yards in offense, breaking his own 2001 record of 3,294 yards... earned a bachelor's degree in education. 2002: Earned All-American honorable mention honors and was an All-MAC second-team pick by The NFL Draft Report, adding second-team All-MAC honors from the league's media...completed 271-of-428 passes (63.3%) for 3,238 yards and 22 touchdowns...scored once on 82 carries... also had 11 punts for 482 yards (43.8 avg.), with nine kicks downed inside the 20-yard line. 2001: Was the nation's premier first-year quarterback, earning firstteam Football Writer's Association of America Freshman All-America honors...was the first RedHawk to earn MAC Freshman of the Year since Deland McCullough in 1992... named second-team All-MAC...was the first freshman in the program's history to be nominated for the MAC's Vern Smith MVP award...ranked second in the conference in passing yards (258.8 ypg.), total offense (274.5 ypg.), pass efficiency (146.5) and touchdowns (25)... re-wrote the Miami single-season record book for passing yards (3,105), completions (241), touchdown passes (25), completion percentage (66.3) and total

BEN ROETHLISBERGER

offense (3,294)...his passing yards, touchdown passes and total offense were tops in the nation among freshman signal-callers...set MAC freshman records for passing yards and touchdown passes...threw touchdown passes in his first nine collegiate games after starting just twelve games in high school at quarterback...earned MAC Eastern Division Offensive Player of the Week against Cincinnati, Buffalo and Akron...named USA Today MAC Player of the Week three times. 2000: Redshirted.

PERSONAL

Attended Findlay High School (Findlay, Ohio)...started at quarterback for varsity only as a senior...played wide receiver for varsity as a junior...played quarterback for junior varsity team as a freshman and sophomore...earned Ohio's Division I Offensive Player of the Year as a senior in 1999...was runner-up for 1999 Mr. Football honors in Ohio...set state records by throwing for 4,041 yards and 54 touchdowns during his senior campaign and also ran for seven scores...named League, District and Toledo Blade Player of the Year...helped the team compile a 23-9 record, which included two league championships and a state playoff appearance...played in Ohio North-South and Ohio-Pennsylvania Big 33 All-Star games... was an All-League and All-District performer in baseball and basketball...was a team captain in all three sports... is the son of Ken and Brenda Roethlisberger...married to Ashley and they have one son, Benjamin Todd Jr., and one daughter, Baylee Marie...Full name: Benjamin Todd Roethlisberger.

Roet	thlisberger'	's 201	13 GAM	IE-BY-G	AME STA	TISTICS								
Date	Opponent	GP	GS	Att	Cmp	Pct	Yds	Yds/Att	TD	Int	Lg	Sk	Lst	Rtg
9/8	TENNESSEE	1	1	33	21	63.6	191	5.8	1	1	22	5	28	76.7
9/16	at Cincinnati	1	1	37	20	54.1	251	6.8	1	1	43	2	17	73.1
9/22	CHICAGO	1	1	41	26	63.4	406	9.9	2	2	45	3	27	92.1
9/29	vs. Minnesota	1	1	51	36	70.6	383	7.5	1	1	36	5	26	90.6
10/13	at N.Y. Jets	1	1	30	23	76.7	264	8.8	1	0	55t	3	17	113.8
10/20	BALTIMORE	1	1	23	17	73.9	160	6.9	1	0	19	3	15	107.2
10/27	at Oakland	1	1	45	29	64.4	275	6.1	1	2	33	5	34	70.1
11/3	at New England	1	1	48	28	58.3	400	8.3	4	2	42	5	29	95.8
11/10	BUFFALO	1	1	30	18	60.0	204	6.8	1	1	40	4	40	77.6
11/17	DETROIT	1	1	45	29	64.4	367	8.2	4	0	47t	1	9	119.4
11/24	at Cleveland	1	1	34	22	64.7	217	6.4	2	0	41t	0	0	102.2
11/28	at Baltimore	1	1	44	28	63.6	257	5.8	2	0	29	0	0	94.6
12/8	MIAMI	1	1	39	23	59.0	349	8.9	3	0	67	3	21	114.2
12/15	CINCINNATI	1	1	25	20	80.0	191	7.6	1	1	21	1	7	95.2
12/22	at Green Bay	1	1	28	16	57.1	167	6.0	2	1	36	1	5	83.5
12/29	Cleveland	1	1	31	19	61.3	179	5.8	1	2	24	1	7	61.1
SEASOI	N TOTALS	16	16	584	375	64.2	4,261	7.4	28	14	67	42	282	92.0

Roet	thlisberger	's 201	12 GAN	IE-BY-G	AME STA	ATISTICS								
Date	Opponent	GP	GS	Att	Cmp	Pct	Yds	Yds/Att	TD	Int	Lg	Sk	Lst	Rtg
9/9	at Denver	1	1	40	22	55.0	245	6.1	2	1	27	5	36	79.7
9/16	N.Y. JETS	1	1	31	24	77.4	275	8.9	2	0	37t	3	10	125.1
9/23	at Oakland	1	1	49	36	73.5	384	7.8	4	0	22t	1	5	123.2
10/7	PHILADELPHIA	1	1	38	22	57.9	220	5.8	1	0	20	0	0	83.2
10/11	at Tennessee	1	1	40	24	60.0	363	9.1	1	1	82t	1	7	87.8
10/21	at Cincinnati	1	1	37	27	73.0	278	7.5	1	1	31	3	14	91.9
10/28	WASHINGTON	1	1	33	24	72.7	222	6.7	3	0	27	0	0	121.0
11/4	at N.Y. Giants	1	1	30	21	70.0	216	7.2	2	1	51t	4	25	98.8
11/12	KANSAS CITY	1	1	18	9	50.0	84	4.7	1	0	20	1	3	81.7
11/18	BALTIMORE						INA	CTIVE						
11/25	at Cleveland						INA	CTIVE						
12/2	at Baltimore						INA	CTIVE						
12/9	SAN DIEGO	1	1	42	22	52.4	285	6.8	3	1	40t	2	14	87.9
12/16	at Dallas	1	1	40	24	60.0	339	8.5	2	1	60	4	20	93.6
12/23	CINCINNATI	1	1	28	14	50.0	220	7.9	1	2	60t	4	35	58.6
12/30	CLEVELAND	1	1	23	15	65.2	134	5.8	3	0	16	2	13	120.3
SEASO	N TOTALS	13	13	449	284	63.3	3,265	7.3	26	8	82t	30	182	97.0

FOOTBALL STAFF

	thlisberger'													
Date	Opponent	GP	GS	Att	Cmp	Pct	Yds	Yds/Att	TD	Int	Lg	Sk	Lst	Rtg
9/11	at Baltimore	1	1	41	22	53.7	280	6.8	1	3	31	4	34	52.9
9/18	SEATTLE	1	1	30	22	73.3	298	9.9	1	0	53	2	16	115.7
9/25	at Indianapolis	1	1	37	25	67.6	364	9.8	1	1	81t	3	23	97.:
10/2	at Houston TENNESSEE	1	1	30 34	16 24	53.3	206	6.9	0 5	1	40 40t	5 1	28 4	61.3
10/9 10/16		1	1	23	12	70.6 52.2	228 200	6.7 8.7	1	0	401	3	15	116.i
10/23		1	1	39	26	66.7	361	9.3	3	0	95t	2	7	121.
10/23		1	1	50	36	72.0	365	7.3	2	1	26	5	36	97.
11/6	BALTIMORE	1	1	37	20	54.1	330	8.9	1	1	32	1	8	82.
11/13		1	1	33	21	63.6	245	7.4	1	1	26	5	22	83.
11/27	at Kansas City	1	1	31	21	67.7	193	6.2	1	1	34	1	11	81.
12/4	CINCINNATI	1	1	23	15	65.2	176	7.7	2	0	45	2	13	117.
12/8	CLEVELAND	1	1	21	16	76.2	280	13.3	2	1	79t	1	5	129.
12/19			1	44	25	56.8	330	7.5	0	3	39	3	25	52.
12/24		, -	-			30.0		NOT PLAY	Ŭ	,	33	,	LJ	JL.
1/1	at Cleveland	1	1	40	23	57.5	221	5.5	0	0	40	2	22	73.
	N TOTALS	15	15	513	324	63.2	4,077	8.0	21	14	95t	40	269	90.
PUSTS	SEASON													
1/8	at Denver	1	1	40	22	55.0	289	7.2	1	1	33	5	45	75.
	EASON TOTALS	1	1	40	22	55.0	289	7.2	1	1	33	5	45	75.
Roe	thlisberger'	5 20°	10 GAN	IE-BY-G	AME STA	TISTICS								
Date	Opponent	GP	GS	Att	Cmp	Pct	Yds	Yds/Att	TD	Int	Lg	Sk	Lst	Rt
9/12	ATLANTA							NDED (NFL)						
9/19	at Tennessee						SUSPE	NDED (NFL)						
9/26	at Tampa Bay							NDED (NFL)						
10/3	BALTIMORE							NDED (NFL)						
10/17		1	1	27	16	59.3	257	9.5	3	1	50	0	0	112.
10/24		1	1	27	19	70.3	302	11.1	2	0	53t	3	12	132.
10/31		1	1	28	17	60.7	195	7.0	0	1	25	3	24	66.
11/8	at Cincinnati	1	1	27	17	63.0	163	6.0	1	1	35	1	9	76.
11/14		1	1	49	30	61.2	387	7.9	3	1	33t	5	38	97.
11/21		1	1	29	18	62.1	275	9.5	3	0	52t	2	6	127.
11/28		1	1	33	20	60.6	246	7.5	0	0	26	5	26	83.
12/5	at Baltimore	1	1	38	22	57.9	253	6.7	1	1	28	3	19	75.
12/12		1	1	33	21	63.3	258	7.8	0	0	33	4	27	87.
12/19		1	1	44	23	52.2	264	6.0	1	0	29	3	32	78.
1/2	CAROLINA at Cleveland	1	1	32 22	22 15	69.0 68.2	320 280	10.0 12.7	1 2	0	43t 56t	3	27 0	111. 141.
	N TOTALS	12	12	389	240	61.7	3,200	8.2	17	5	56t	32	220	97.
Date	Opponent	GP	GS	Att	Cmp	Pct	Yds	Yds/Att	TD	Int	Lg	Sk	Lst	Rt
1/15	BALTIMORE	1	1	32	19	59.4	226	7.1	2	0	58	6	34	101.
1/23	N.Y. JETS	1	1	19	10	52.6	133	7.0	0	2	24	2	12	35.
2/6	vs. Green Bay	1	1	40	25	62.5	263	6.6	2	2	37	1	2	77.
	EASON TOTALS	3	3	91	54	59.3	622	6.8	4	4	58	9	48	76.
	thlisberger'													
Date	Opponent	GP	GS	Att	Cmp	Pct	Yds	Yds/Att	TD	Int	Lg	Sk	Lst	Rt
	TENNESSEE	1	1	43	33	76.7	363	8.4	1	2	34t	4	42	89.
	at Chicago	1	1	35	23	65.7	221	6.3	1	1	24	2	18	80.
9/20				31	22	71.0	276	8.9	1 2	1	51	1	5	95.
9/20 9/27	at Cincinnati	1				70.0	222				2 -	2	40	120
9/20 9/27 10/4	at Cincinnati SAN DIEGO	1	1	33	26	79.0	333	10.1		0	35	3	19	
	at Cincinnati SAN DIEGO at Detroit	1	1 1	33	26 23	76.6	277	9.2	3	1	47t	3	15	128. 123.
9/20 9/27 10/4 10/11 10/18	at Cincinnati SAN DIEGO at Detroit CLEVELAND	1 1 1	1 1 1	33 30 35	26 23 23	76.6 65.7	277 417	9.2 11.9	3 2	1 1	47t 52t	3	15 14	123. 113.
9/20 9/27 10/4 10/11 10/18 10/25	at Cincinnati SAN DIEGO at Detroit CLEVELAND MINNESOTA	1 1 1	1 1 1	33 30 35 26	26 23 23 14	76.6 65.7 53.8	277 417 175	9.2 11.9 6.7	3 2 1	1 1 0	47t 52t 45	3 3 4	15 14 23	123. 113. 87.
9/20 9/27 10/4 10/11 10/18 10/25 11/9	at Cincinnati SAN DIEGO at Detroit CLEVELAND MINNESOTA at Denver	1 1 1 1	1 1 1 1	33 30 35 26 29	26 23 23 14 21	76.6 65.7 53.8 72.4	277 417 175 233	9.2 11.9 6.7 8.0	3 2 1 3	1 1 0 1	47t 52t 45 35	3 3 4 3	15 14 23 31	123. 113. 87. 116.
9/20 9/27 10/4 10/11 10/18 10/25 11/9	at Cincinnati SAN DIEGO at Detroit CLEVELAND MINNESOTA at Denver CINCINNATI	1 1 1 1 1	1 1 1 1 1	33 30 35 26 29 40	26 23 23 14 21 20	76.6 65.7 53.8 72.4 50.0	277 417 175 233 174	9.2 11.9 6.7 8.0 4.4	3 2 1 3 0	1 1 0 1	47t 52t 45 35 21	3 3 4 3 4	15 14 23 31 28	123. 113. 87. 116. 51.
9/20 9/27 10/4 10/11 10/18 10/25 11/9 11/15	at Cincinnati SAN DIEGO at Detroit CLEVELAND MINNESOTA at Denver CINCINNATI at Kansas City	1 1 1 1	1 1 1 1	33 30 35 26 29	26 23 23 14 21	76.6 65.7 53.8 72.4	277 417 175 233 174 398	9.2 11.9 6.7 8.0 4.4 9.5	3 2 1 3	1 1 0 1	47t 52t 45 35	3 3 4 3	15 14 23 31	123. 113. 87. 116.
9/20 9/27 10/4 10/11 10/18 10/25 11/9 11/15	at Cincinnati SAN DIEGO at Detroit CLEVELAND MINNESOTA at Denver CINCINNATI	1 1 1 1 1	1 1 1 1 1	33 30 35 26 29 40	26 23 23 14 21 20	76.6 65.7 53.8 72.4 50.0	277 417 175 233 174 398	9.2 11.9 6.7 8.0 4.4	3 2 1 3 0	1 1 0 1	47t 52t 45 35 21	3 3 4 3 4	15 14 23 31 28	123 113 87 116 51

Roet	thlisberger'	5 200	19 GAN	IE-BY-G	AME STA	ATISTICS (Continued)							
Date	Opponent	GP	GS	Att	Cmp	Pct	Yds	Yds/Att	TD	Int	Lg	Sk	Lst	R
12/10	at Cleveland	1	1	32	18	56.3	201	6.3	0	0	24	8	60	75
12/20	GREEN BAY	1	1	46	29	63.0	503	10.9	3	0	60t	5	31	121
2/27	BALTIMORE	1	1	17	33	51.5	259	7.8	1	1	45	4	21	75
L/3	at Miami	1	1	27	18	66.6	220	8.1	3	0	54t	3	19	128
	N TOTALS	15	15	506	337	66.6	4,328	8.6	26	12	60t	50	348	100
Roe	thlisberger'	5 200	18 GAN	IE-BY-G	AME STA	ATISTICS								
Date	Opponent	GP	GS	Att	Cmp	Pct	Yds	Yds/Att	TD	Int	Lg	Sk	Lst	R
9/7	HOUSTON	1	1	14	13	92.9	137	9.8	2	0	29	2	15	147
9/14	at Cleveland	1	1	20	13	65.0	179	9.0	1	0	48	2	15	110
9/21	at Philadelphia	1	1	25	13	52.0	131	5.2	0	1	16	8	35	50
9/29	BALTIMORE	1	1	24	14	58.3	191	8.0	1	1	49	3	23	80
LO/5	at Jacksonville	1	1	41	26	63.4	309	7.5	3	1	48t	3	23	100
.0/19	at Cincinnati	1	1	28	17	60.7	216	7.7	2	0	50t	0	0	108
.0/26	N.Y. GIANTS	1	1	29	13	44.8	189	6.5	1	4	65t	5	35	38
1/3	at Washington	1	1	17	5	29.4	50	2.9	0	1	14	3	6	15
1/9	INDIANAPOLIS	1	1	41	29	70.7	280	6.8	0	3	41	2	13	59
1/16		1	1	41	31	75.6	308	7.5	0	0	30	4	22	96
1/20	CINCINNATI	1	1	30	17	56.7	243	8.1	1	0	37	0	0	94
1/30	at New England	1	1	33	17	51.5	179	5.4	2	1	21	1	7	7!
12/7	DALLAS	1	1	33	17	51.5	204	6.2	1	0	47	5	36	80
12/14	at Baltimore	1	1	40	22	55.0	246	6.2	1	0	30	3	26	8:
12/21	at Tennessee	1	1	39	25	64.1	329	8.4	2	2	31	5	28	86
12/28	CLEVELAND	1	1	14	9	64.3	110	7.9	0	1	24	0	0	58
EASO	N TOTALS	16	16	469	281	59.9	3,301	7.0	17	15	65t	46	284	80
POSTS	SEASON													
/11	SAN DIEGO	1	1	26	17	65.4	181	7.0	1	0	41	1	4	98
1/18	BALTIMORE	1	1	33	16	48.5	255	7.7	1	0	65	4	32	84
2/1	vs. Arizona	1	1	30	21	70.0	256	8.5	1	1	40	2	22	93
OSTSE	EASON TOTALS	3	3	89	54	60.7	692	7.8	3	1	65	7	58	91
Roei	thlisberger'	<u>-</u> 200	17 GAN	IF_RY_G	AMF STA	ZITZIT								
Date	Opponent	GP	GS	Att							_			
9/9							Vde	Vde/Att		Int		Cr.	let	
					Cmp	Pct 52.2	Yds 161	Yds/Att	TD 4	Int O	Lg 40t	Sk 1	Lst	
1/16	at Cleveland	1	1	23	12	52.2	161	7.0	4	0	40t	1	2	114
	BUFFAL0	1	1 1	23 34	12 21	52.2 61.8	161 242	7.0 7.1	4 1	0 1	40t 30	1	2 6	114 80
9/23	BUFFALO SAN FRANCISCO	1 1 1	1 1 1	23 34 20	12 21 13	52.2 61.8 65.0	161 242 160	7.0 7.1 8.0	4 1 1	0 1 0	40t 30 29	1 1 2	2 6 15	114 80 108
9/23 9/30	BUFFALO SAN FRANCISCO at Arizona	1	1 1 1	23 34 20 32	12 21 13 17	52.2 61.8 65.0 53.1	161 242 160 244	7.0 7.1 8.0 7.6	4 1 1 2	0 1 0 2	40t 30 29 43t	1 1 2 4	2 6	114 80 106 72
9/23 9/30 LO/7	BUFFALO SAN FRANCISCO at Arizona SEATTLE	1 1 1 1	1 1 1 1	23 34 20 32 22	12 21 13 17 18	52.2 61.8 65.0 53.1 81.8	161 242 160 244 206	7.0 7.1 8.0 7.6 9.4	4 1 1 2 1	0 1 0 2 0	40t 30 29 43t 25	1 1 2 4 3	2 6 15 39 27	114 80 106 72 120
9/23 9/30 10/7 10/21	BUFFALO SAN FRANCISCO at Arizona SEATTLE at Denver	1 1 1 1 1	1 1 1 1 1	23 34 20 32 22 35	12 21 13 17 18 24	52.2 61.8 65.0 53.1 81.8 68.6	161 242 160 244 206 290	7.0 7.1 8.0 7.6 9.4 8.3	4 1 1 2 1 4	0 1 0 2 0 2	40t 30 29 43t 25 40	1 1 2 4 3 4	2 6 15 39 27 30	114 80 106 72 120 108
9/23 9/30 10/7 10/21 10/28	BUFFALO SAN FRANCISCO at Arizona SEATTLE at Denver at Cincinnati	1 1 1 1 1 1	1 1 1 1 1 1	23 34 20 32 22 35 26	12 21 13 17 18 24	52.2 61.8 65.0 53.1 81.8 68.6 73.1	161 242 160 244 206 290 230	7.0 7.1 8.0 7.6 9.4 8.3 8.9	4 1 1 2 1 4 2	0 1 0 2 0 2	40t 30 29 43t 25 40 42	1 1 2 4 3 4	2 6 15 39 27 30 0	114 80 106 72 120 108 109
9/23 9/30 10/7 10/21 10/28 11/5	BUFFALO SAN FRANCISCO at Arizona SEATTLE at Denver at Cincinnati BALTIMORE	1 1 1 1 1	1 1 1 1 1	23 34 20 32 22 35	12 21 13 17 18 24	52.2 61.8 65.0 53.1 81.8 68.6 73.1 81.3	161 242 160 244 206 290	7.0 7.1 8.0 7.6 9.4 8.3	4 1 1 2 1 4	0 1 0 2 0 2	40t 30 29 43t 25 40	1 1 2 4 3 4	2 6 15 39 27 30	114 80 106 72 120 108 109 158
9/23 9/30 10/7 10/21 10/28 11/5	BUFFALO SAN FRANCISCO at Arizona SEATTLE at Denver at Cincinnati BALTIMORE CLEVELAND	1 1 1 1 1 1 1 1 1	1 1 1 1 1 1 1 1	23 34 20 32 22 35 26 16 34	12 21 13 17 18 24 19 13 23	52.2 61.8 65.0 53.1 81.8 68.6 73.1 81.3 67.6	161 242 160 244 206 290 230 209 278	7.0 7.1 8.0 7.6 9.4 8.3 8.9 13.0 8.1	4 1 1 2 1 4 2 5	0 1 0 2 0 2 1 0	40t 30 29 43t 25 40 42 45 22	1 1 2 4 3 4 1 3 4	2 6 15 39 27 30 0 22 36	114 80 108 72 120 108 109 158
0/23 0/30 .0/7 .0/21 .0/28 .1/5 .1/11	BUFFALO SAN FRANCISCO at Arizona SEATTLE at Denver at Cincinnati BALTIMORE CLEVELAND at N.Y. Jets	1 1 1 1 1 1 1 1 1	1 1 1 1 1 1 1 1 1	23 34 20 32 22 35 26 16 34 25	12 21 13 17 18 24 19 13 23	52.2 61.8 65.0 53.1 81.8 68.6 73.1 81.3 67.6 60.0	161 242 160 244 206 290 230 209 278 195	7.0 7.1 8.0 7.6 9.4 8.3 8.9 13.0 8.1 7.8	4 1 1 2 1 4 2 5 2	0 1 0 2 0 2 1 0	40t 30 29 43t 25 40 42 45 22 27	1 1 2 4 3 4 1 3 4 7	2 6 15 39 27 30 0 22 36 44	114 80 106 72 120 108 158 99 83
0/23 0/30 .0/7 .0/21 .0/28 .1/5 .1/11 .1/18	BUFFALO SAN FRANCISCO at Arizona SEATTLE at Denver at Cincinnati BALTIMORE CLEVELAND at N.Y. Jets MIAMI	1 1 1 1 1 1 1 1 1 1 1	1 1 1 1 1 1 1 1 1 1	23 34 20 32 22 35 26 16 34 25 21	12 21 13 17 18 24 19 13 23 15	52.2 61.8 65.0 53.1 81.8 68.6 73.1 81.3 67.6 60.0 85.7	161 242 160 244 206 290 230 209 278 195 165	7.0 7.1 8.0 7.6 9.4 8.3 8.9 13.0 8.1 7.8	4 1 1 2 1 4 2 5 2 1 0	0 1 0 2 0 2 1 0 1 1	40t 30 29 43t 25 40 42 45 22 27 21	1 1 2 4 3 4 1 3 4 7 5	2 6 15 39 27 30 0 22 36 44 33	114 80 108 72 120 108 158 99 82
0/23 0/30 .0/7 .0/21 .0/28 .1/5 .1/11 .1/18 .1/26	BUFFALO SAN FRANCISCO at Arizona SEATTLE at Denver at Cincinnati BALTIMORE CLEVELAND at NY. Jets MIAMI CINCINNATI	1 1 1 1 1 1 1 1 1 1 1 1	1 1 1 1 1 1 1 1 1	23 34 20 32 22 35 26 16 34 25 21 32	12 21 13 17 18 24 19 13 23	52.2 61.8 65.0 53.1 81.8 68.6 73.1 81.3 67.6 60.0 85.7 65.6	161 242 160 244 206 290 230 209 278 195 165 184	7.0 7.1 8.0 7.6 9.4 8.3 8.9 13.0 8.1 7.8 7.9 5.8	4 1 1 2 1 4 2 5 2 1 0 2	0 1 0 2 0 2 1 0	40t 30 29 43t 25 40 42 45 22 27 21	1 1 2 4 3 4 1 3 4 7 5	2 6 15 39 27 30 0 22 36 44	114 80 106 72 120 108 109 158 99 81 79
0/23 0/30 .0/7 .0/21 .0/28 .1/5 .1/11 .1/18 .1/26	BUFFALO SAN FRANCISCO at Arizona SEATTLE at Denver at Cincinnati BALTIMORE CLEVELAND at N.Y. Jets MIAMI CINCINNATI at New England	1 1 1 1 1 1 1 1 1 1 1	1 1 1 1 1 1 1 1 1 1 1	23 34 20 32 22 35 26 16 34 25 21	12 21 13 17 18 24 19 13 23 15 18 21	52.2 61.8 65.0 53.1 81.8 68.6 73.1 81.3 67.6 60.0 85.7	161 242 160 244 206 290 230 209 278 195 165	7.0 7.1 8.0 7.6 9.4 8.3 8.9 13.0 8.1 7.8	4 1 1 2 1 4 2 5 2 1 0	0 1 0 2 0 2 1 0 1 1 1	40t 30 29 43t 25 40 42 45 22 27 21	1 1 2 4 3 4 1 3 4 7 5	2 6 15 39 27 30 0 22 36 44 33 0	114 80 106 72 120 108 109 158 99 81 79 75
0/23 0/30 0/7 0/21 0/28 1/5 1/11 1/18 1/26 2/2 2/9 2/16	BUFFALO SAN FRANCISCO at Arizona SEATTLE at Denver at Cincinnati BALTIMORE CLEVELAND at NY. Jets MIAMI CINCINNATI	1 1 1 1 1 1 1 1 1 1 1 1 1 1	1 1 1 1 1 1 1 1 1 1 1 1	23 34 20 32 22 35 26 16 34 25 21 32	12 21 13 17 18 24 19 13 23 15 18 21	52.2 61.8 65.0 53.1 81.8 68.6 73.1 81.3 67.6 60.0 85.7 65.6 59.4	161 242 160 244 206 290 230 209 278 195 165 184	7.0 7.1 8.0 7.6 9.4 8.3 8.9 13.0 8.1 7.8 7.9 5.8	4 1 1 2 1 4 2 5 2 1 0 2	0 1 0 2 0 2 1 0 1 1 1 2	40t 30 29 43t 25 40 42 45 22 27 21 19 32t	1 1 2 4 3 4 1 3 4 7 5 0	2 6 15 39 27 30 0 22 36 44 33 0	114 80 106 72 120 108 109 158 99 81 79 86 90
0/23 0/30 .0/7 .0/21 .0/28 .1/5 .1/11 .1/18 .1/26 .2/2 .2/9 .2/16	BUFFALO SAN FRANCISCO at Arizona SEATTLE at Denver at Cincinnati BALTIMORE CLEVELAND at N.Y. Jets MIAMI CINCINNATI at New England JACKSONVILLE	1 1 1 1 1 1 1 1 1 1 1 1 1 1 1 1 1 1 1	1 1 1 1 1 1 1 1 1 1 1 1 1 1	23 34 20 32 22 35 26 16 34 25 21 32 32	12 21 13 17 18 24 19 13 23 15 18 21 19	52.2 61.8 65.0 53.1 81.8 68.6 73.1 81.3 67.6 60.0 85.7 65.6 59.4 46.9	161 242 160 244 206 290 230 209 278 195 165 184 187 142 261	7.0 7.1 8.0 7.6 9.4 8.3 8.9 13.0 8.1 7.8 7.9 5.8 4.4	4 1 1 2 1 4 2 5 2 1 0 2 1 3	0 1 0 2 0 2 1 0 1 1 1 2 0	40t 30 29 43t 25 40 42 45 22 27 21 19 32t 30t	1 1 2 4 3 4 1 3 4 7 5 0 3 5	2 6 15 39 27 30 0 22 36 44 33 0 19	114 80 106 72 120 108 109 158 99 81 79 86 90
0/23 0/30 .0/7 .0/21 .0/28 .1/5 .1/11 .1/18 .1/26 .2/2 .2/9 .2/16 .2/20	BUFFALO SAN FRANCISCO at Arizona SEATTLE at Denver at Cincinnati BALTIMORE CLEVELAND at N.Y. Jets MIAMI CINCINNATI at New England JACKSONVILLE at St. Louis	1 1 1 1 1 1 1 1 1 1 1 1 1 1 1 1 1 1 1	1 1 1 1 1 1 1 1 1 1 1 1 1 1	23 34 20 32 22 35 26 16 34 25 21 32 32	12 21 13 17 18 24 19 13 23 15 18 21 19	52.2 61.8 65.0 53.1 81.8 68.6 73.1 81.3 67.6 60.0 85.7 65.6 59.4 46.9	161 242 160 244 206 290 230 209 278 195 165 184 187 142 261	7.0 7.1 8.0 7.6 9.4 8.3 8.9 13.0 8.1 7.8 7.9 5.8 4.4	4 1 1 2 1 4 2 5 2 1 0 2 1 3	0 1 0 2 0 2 1 0 1 1 1 2 0	40t 30 29 43t 25 40 42 45 22 27 21 19 32t 30t	1 1 2 4 3 4 1 3 4 7 5 0 3 5	2 6 15 39 27 30 0 22 36 44 33 0 19	1144 80 1000 72 120 109 158 99 81 79 79 88 90 158
0/23 0/30 0/7 0/21 0/28 1/5 1/11 1/18 1/26 2/2 2/9 2/16 2/20 2/30 EASOI	BUFFALO SAN FRANCISCO at Arizona SEATTLE at Denver at Cincinnati BALTIMORE CLEVELAND at NY. Jets MIAMI CINCINNATI at New England JACKSONVILLE at St. Louis at Baltimore	1 1 1 1 1 1 1 1 1 1 1 1 1 1 1 1 1 1 1	1 1 1 1 1 1 1 1 1 1 1 1 1 1 1 1 1 1 1	23 34 20 32 22 35 26 16 34 25 21 32 32 32	12 21 13 17 18 24 19 13 23 15 18 21 19 15	52.2 61.8 65.0 53.1 81.8 68.6 73.1 81.3 67.6 60.0 85.7 65.6 59.4 46.9 80.0	161 242 160 244 206 290 230 209 278 195 165 184 187 142 261	7.0 7.1 8.0 7.6 9.4 8.3 8.9 13.0 8.1 7.8 7.9 5.8 5.8 4.4 13.1	4 1 1 2 1 4 2 5 2 1 0 2 1 3 3	0 1 0 2 0 2 1 0 1 1 1 2 0 0	40t 30 29 43t 25 40 42 45 22 27 21 19 32t 30t 83	1 1 2 4 3 4 1 3 4 7 5 0 3 5	2 6 15 39 27 30 0 22 36 44 33 0 19 40	1144 80 1000 72 120 109 158 99 81 79 79 88 90 158
0/23 0/30 0/7 0/21 0/28 1/5 1/11 1/18 1/26 2/2 2/9 2/16 2/20 2/30 EASOI	BUFFALO SAN FRANCISCO at Arizona SEATTLE at Denver at Cincinnati BALTIMORE CLEVELAND at N.Y. Jets MIAMI CINCINNATI at New England JACKSONVILLE at St. Louis at Baltimore N TOTALS	1 1 1 1 1 1 1 1 1 1 1 1 1 1 1 1 1 1 1	1 1 1 1 1 1 1 1 1 1 1 1 1 1 1 1 1 1 1	23 34 20 32 22 35 26 16 34 25 21 32 32 32	12 21 13 17 18 24 19 13 23 15 18 21 19 15	52.2 61.8 65.0 53.1 81.8 68.6 73.1 81.3 67.6 60.0 85.7 65.6 59.4 46.9 80.0	161 242 160 244 206 290 230 209 278 195 165 184 187 142 261	7.0 7.1 8.0 7.6 9.4 8.3 8.9 13.0 8.1 7.8 7.9 5.8 5.8 4.4 13.1	4 1 1 2 1 4 2 5 2 1 0 2 1 3 3	0 1 0 2 0 2 1 0 1 1 1 2 0 0	40t 30 29 43t 25 40 42 45 22 27 21 19 32t 30t 83	1 1 2 4 3 4 1 3 4 7 5 0 3 5	2 6 15 39 27 30 0 22 36 44 33 0 19 40	114 80 100 72 120 108 109 158 99 81 79 75 80 90 158
0/23 0/30 0/7 0/21 0/28 1/5 1/11 1/18 1/26 2/2 2/9 2/16 2/20 2/30 EEASOI	BUFFALO SAN FRANCISCO at Arizona SEATTLE at Denver at Cincinnati BALTIMORE CLEVELAND at NY. Jets MIAMI CINCINNATI at New England JACKSONVILLE at St. Louis at Baltimore N TOTALS	1 1 1 1 1 1 1 1 1 1 1 1 1 1 1 1 1 1 1	1 1 1 1 1 1 1 1 1 1 1 1 1 1 1 1 1 1 1	23 34 20 32 22 35 26 16 34 25 21 32 32 32 20	12 21 13 17 18 24 19 13 23 15 18 21 19 15 16	52.2 61.8 65.0 53.1 81.8 68.6 73.1 81.3 67.6 60.0 85.7 65.6 59.4 46.9 80.0	161 242 160 244 206 290 230 209 278 195 165 184 187 142 261 IN.	7.0 7.1 8.0 7.6 9.4 8.3 8.9 13.0 8.1 7.8 7.9 5.8 4.4 1.1 ACTIVE 7.8	4 1 1 2 1 4 2 5 2 1 0 2 1 3 3	0 1 0 2 0 2 1 0 1 1 1 1 2 0 0	40t 30 29 43t 25 40 42 45 22 27 21 19 32t 30t 83	1 1 2 4 3 4 1 3 4 7 5 0 3 5 4	2 6 15 39 27 30 0 22 36 44 33 0 19 40 34	114 80 100 72 120 108 109 158 81 79 99 90 158
7/23 7/30 0/7 0/21 0/28 1/5 1/11 1/18 1/26 2/2 2/16 2/20 2/30 EASOI 0STS	BUFFALO SAN FRANCISCO at Arizona SEATTLE at Denver at Cincinnati BALTIMORE CLEVELAND at N.Y. Jets MIAMI CINCINNATI at New England JACKSONVILLE at St. Louis at Baltimore N TOTALS SEASON JACKSONVILLE EASON TOTALS	1 1 1 1 1 1 1 1 1 1 1 1 1 1 1 1 1 1 1	1 1 1 1 1 1 1 1 1 1 1 1 1 1 1 1 1 1 1	23 34 20 32 22 25 56 61 63 34 25 21 32 32 20 404	12 21 13 17 18 24 19 13 23 15 18 21 19 15 16	52.2 61.8 65.0 53.1 81.8 68.6 73.1 81.3 67.6 60.0 85.7 65.6 99.0 65.3	161 242 160 244 206 290 230 278 195 165 184 187 142 261 IN.	7.0 7.1 8.0 7.6 9.4 8.3 8.9 13.0 8.1 7.8 7.9 5.8 4.4 14 ACTIVE 7.8	4 1 1 2 1 4 2 5 2 1 0 2 1 3 3 3	0 1 0 2 0 2 1 0 1 1 1 2 0 0 0	40t 30 29 43t 25 40 42 45 22 27 21 19 32t 30t 83	1 1 2 4 3 4 1 3 4 7 5 0 3 5 4	2 6 15 39 27 30 0 22 36 44 33 0 19 40 34	114 80 100 77 120 100 158 99 83 79 71 86 90 158
0/23 0/30 0/7 0/21 0/28 1/5 1/11 1/18 1/26 2/2 2/16 2/20 2/30 EASOI POSTSE	BUFFALO SAN FRANCISCO at Arizona SEATTLE at Denver at Cincinnati BALTIMORE CLEVELAND at N.Y. Jets MIAMI CINCINNATI at New England JACKSONVILLE at St. Louis at Baltimore N TOTALS SEASON JACKSONVILLE EASON TOTALS	1 1 1 1 1 1 1 1 1 1 1 1 1 1 1 1 1 1 1	1 1 1 1 1 1 1 1 1 1 1 1 1 1 1 1 1 1 1	23 34 20 32 22 25 56 16 34 25 21 32 32 20 404	12 21 13 17 18 24 19 13 23 15 18 21 19 15 16 264	52.2 61.8 65.0 53.1 81.8 68.6 73.1 81.3 67.6 60.0 85.7 65.6 59.4 46.9 80.0 65.3	161 242 160 244 206 290 230 209 278 195 165 184 187 142 261 IN. 3,154	7.0 7.1 8.0 7.6 9.4 8.3 8.9 13.0 8.1 7.8 7.9 5.8 4.4 13.1 ACTIVE 7.8 8.0 8.0	4 1 1 2 1 4 2 5 2 1 0 2 1 3 3 3	0 1 0 2 0 2 1 0 1 1 1 1 2 0 0 0 0 0	40t 30 29 43t 25 40 42 45 22 27 21 19 32t 83 83	1 1 2 4 3 4 1 3 4 7 5 0 3 5 4	2 6 15 39 27 30 0 22 36 44 33 0 19 40 34 34 40	114 80 100 77 120 108 109 158 99 83 79 79 158 104
0/23 0/30 0/7 0/21 0/28 1/5 1/11 1/18 1/26 2/2 2/9 2/16 2/20 2/30 EASO FOSTSE	BUFFALO SAN FRANCISCO at Arizona SEATTLE at Denver at Cincinnati BALTIMORE CLEVELAND at N.Y. Jets MIAMI CINCINNATI at New England JACKSONVILLE at St. Louis at Baltimore N TOTALS SEASON JACKSONVILLE EASON TOTALS thlisberger*	1 1 1 1 1 1 1 1 1 1 1 1 1 1 1 1 1 1 1	1 1 1 1 1 1 1 1 1 1 1 1 1 1 1 1 1 1 1	23 34 20 32 22 25 56 61 63 42 25 21 32 32 20 404	12 21 13 17 18 24 19 13 23 15 18 21 19 15 16	52.2 61.8 65.0 53.1 81.8 68.6 73.1 81.3 67.6 60.0 85.7 65.6 99.0 65.3	161 242 160 244 206 290 230 209 278 195 165 184 187 142 261 IN. 3,154	7.0 7.1 8.0 7.6 9.4 8.3 8.9 13.0 8.1 7.8 7.9 5.8 5.8 4.4 13.1 ACTIVE 7.8 8.0 8.0	4 1 1 2 1 4 2 5 2 1 0 2 1 3 3 3	0 1 0 2 0 2 1 0 1 1 1 2 0 0 0	40t 30 29 43t 25 40 42 45 22 27 21 19 32t 30t 83	1 1 2 4 3 4 1 3 4 7 5 0 3 5 4	2 6 15 39 27 30 0 22 36 44 33 0 19 40 34	114 80 106 72 120 108 109 158 99 81 79 75 86 90 158
0/23 0/30 0/7 0/21 0/28 1/5 1/11 1/18 1/26 2/2 2/9 2/16 2/20 2/30 0/5 0/5 0/5 0/5 0/5 0/7 0/7 0/7	BUFFALO SAN FRANCISCO at Arizona SEATTLE at Denver at Cincinnati BALTIMORE CLEVELAND at N.Y. Jets MIAMI CINCINNATI at New England JACKSONVILLE at St. Louis at Baltimore N TOTALS SEASON JACKSONVILLE EASON TOTALS CINCINSPERS	1 1 1 1 1 1 1 1 1 1 1 1 1 1 1 1 1 1 1	1 1 1 1 1 1 1 1 1 1 1 1 1 1 1 1 1 1 1	23 34 20 32 22 35 26 16 32 32 32 32 20 404 42 42 42 42 42	12 21 13 17 18 24 19 13 23 15 18 21 19 15 16 264 29 29	52.2 61.8 65.0 53.1 81.8 68.6 73.1 81.3 67.6 60.0 85.7 65.6 59.4 46.9 80.0 65.3	161 242 160 244 206 290 230 278 195 165 184 187 142 261 IN. 3,154	7.0 7.1 8.0 7.6 9.4 8.3 8.9 13.0 8.1 7.8 7.9 5.8 4.4 1.4 ACTIVE 7.8 8.0 8.0 Yds/Att	4 1 1 2 1 4 2 5 5 2 1 1 0 0 2 1 1 3 3 3 3 3 3 2	0 1 0 2 0 2 1 1 0 1 1 1 2 0 0 2 1 1 1 1	40t 300 29 43t 25 400 42 45 22 27 21 19 32t 30t 83 83	1 1 2 4 3 4 1 3 4 7 5 0 3 5 4 4 7 8 6 6 6	2 6 15 39 27 30 0 22 33 0 19 40 34 40 40 40 40	114 80 100 72 120 100 109 158 81 79 79 90 158 104
POSTS 1/5 Postse	BUFFALO SAN FRANCISCO at Arizona SEATTLE at Denver at Cincinnati BALTIMORE CLEVELAND at N.Y. Jets MIAMI CINCINNATI at New England JACKSONVILLE at St. Louis at Baltimore N TOTALS SEASON JACKSONVILLE EASON TOTALS thlisberger*	1 1 1 1 1 1 1 1 1 1 1 1 1 1 1 1 1 1 1	1 1 1 1 1 1 1 1 1 1 1 1 1 1 1 1 1 1 1	23 34 20 32 22 25 56 16 34 25 21 32 32 20 404	12 21 13 17 18 24 19 13 23 15 18 21 19 15 16 264	52.2 61.8 65.0 53.1 81.8 68.6 73.1 81.3 67.6 60.0 85.7 65.6 59.4 46.9 80.0 65.3	161 242 160 244 206 290 230 209 278 195 165 184 187 142 261 IN. 3,154	7.0 7.1 8.0 7.6 9.4 8.3 8.9 13.0 8.1 7.8 7.9 5.8 5.8 4.4 13.1 ACTIVE 7.8 8.0 8.0	4 1 1 2 1 4 2 5 2 1 0 2 1 3 3 3	0 1 0 2 0 2 1 0 1 1 1 1 2 0 0 0 0 0	40t 30 29 43t 25 40 42 45 22 27 21 19 32t 83 83	1 1 2 4 3 4 1 3 4 7 5 0 3 5 4	2 6 15 39 27 30 0 22 36 44 33 0 19 40 34 34 40	114 80 106 72 120 108 109 158 99 81 79 75 86 90 158 104

	t hlisberger' Opponent	GP	GS	Att	Cmp	Pct	Yds	Yds/Att	TD	Int	Lg	Sk	Lst	Rt
Date 10/15	KANSAS CITY	1	1	19	16	84.2	238	12.5	2	0	50	3K 1	LSt 6	153.
10/22	at Atlanta	1	1	22	16	72.7	238	10.8	3	0	36	3	15	147
0/29	at Oakland	1	1	37	25	67.6	301	8.1	1	4	49	5	30	61
1/5	DENVER	1	1	54	38	70.4	433	8.0	1	3	63	4	30	77
1/12	NEW ORLEANS	1	1	28	17	60.7	264	9.4	3	0	46	2	14	127
1/19	at Cleveland	1	1	44	25	56.8	272	6.2	2	3	23	2	11	61
1/26	at Baltimore	1	1	41	21	51.2	214	5.2	0	2	27	9	73	46
2/3	TAMPA BAY	1	1	25	12	48.0	198	7.9	2	1	36	1	7	85
.2/7	CLEVELAND	1	1	21	11	52.0	225	10.7	1	0	49t	0	0	106
12/17	at Carolina	1	1	17	10	58.8	125	7.4	1	0	21	3	22	101
12/24	BALTIMORE	1	1	31	15	48.4	156	5.0	1	2	31	5	17	47.
12/31	at Cincinnati	1	1	28	19	67.9	280	10.0	1	1	67t	1	5	97
SEASOI	N TOTALS	15	15	469	280	59.7	3,513	7.5	18	23	67t	46	280	75.
Roet	thlisberger'	s 200	D5 GAN	IE-BY-0	AME STA	TISTICS								
Date	Opponent	GP	GS	Att	Cmp	Pct	Yds	Yds/Att	TD	Int	Lg	Sk	Lst	Rt
9/11	TENNESSEE	1	1	11	9	81.8	218	19.8	2	0	63t	0	0	158.
9/18	at Houston	1	1	21	14	66.7	254	12.1	2	0	54	1	1	139.
9/25	NEW ENGLAND	1	1	28	12	42.9	216	7.7	2	0	85t	4	26	93.
10/10	at San Diego	1	1	26	17	65.4	225	8.7	1	0	33	3	18	105
10/16	JACKSONVILLE						I N	ACTIVE						
10/23	at Cincinnati	1	1	14	9	64.3	93	6.6	2	1	21	1	10	93.
10/31	BALTIMORE	1	1	30	18	60.0	177	5.9	2	1	23	2	17	85.
11/6	at Green Bay							ACTIVE						
11/13	CLEVELAND							ACTIVE						
1/20	at Baltimore							ACTIVE						
11/28	at Indianapolis	1	1	26	17	65.4	133	5.1	1	2	35	3	22	58.
2/4	CINCINNATI	1	1	41	29	70.7	386	9.4	3	3	41	2	7	94.
12/11	CHICAGO	1	1	20	13	65.0	173	8.7	1	0	45	0	0	109.
12/18	at Minnesota	1	1	15	10	66.7	149	9.9	0	0	50	4	16	99.
12/24	at Cleveland	1	1	20	13	65.0	226	11.3	1	0	46	2	9	120.
L/1 SEASOI	DETROIT N TOTALS	1	1	16 268	7 168	43.8 62.7	135 2.385	8.4 8.9	0 17	2 9	43 85 t	1 23	3 129	34. 98 .
	EASON				200	02	2,000	0.0						
1/8	at Cincinnati	1	1	19	14	73.7	208	10.9	3	0	54	1	6	148.
1/15	at Indianapolis	1	1	24	14	58.3	197	8.2	2	1	45	2	14	95.
1/22	at Denver	1	1	29	21	72.4	275	9.5	2	0	30	2	7	124
2/5	vs. Seattle	1	1	21	9	42.9	123	5.9	0	2	37	1	8	22.
POSTSE	EASON TOTALS	4	4	93	58	62.4	803	8.6	7	3	54	6	35	101.
Roet	thlisberger'	s 200	04 GAN	NE-BY-0	AME STA	TISTICS								
Date	Opponent	GP	GS	Att	Cmp	Pct	Yds	Yds/Att	TD	Int	Lg	Sk	Lst	Rt
9/12	OAKLAND				•		DID	NOT PLAY						
9/19	at Baltimore	1	0	20	12	60.0	176	8.8	2	2	58	2	16	82.
9/26	at Miami	1	1	22	12	54.5	163	7.4	1	1	42	1	2	74.
10/3	CINCINNATI	1	1	25	17	68.0	174	7.0	1	0	30	1	6	101
10/10	CLEVELAND	1	1	21	16	76.2	231	11.0	1	1	48	0	0	107.
10/17	at Dallas	1	1	25	21	84.0	193	7.7	2	0	32	3	21	125
10/31	NEW ENGLAND	1	1	24	18	75.0	196	8.2	2	0	47t	0	0	126.
11/7	PHILADELPHIA	1	1	18	11	61.1	183	10.2	2	1	47	2	15	109
11/14	at Cleveland	1	1	16	10	62.5	134	8.4	0	1	22	2	14	63
11/21	at Cincinnati	1	1	21	15	71.4	138	6.6	1	0	26	7	54	104
11/28	WASHINGTON	1	1	20	9	45.0	131	6.6	0	0	27	4	31	66
12/5	at Jacksonville	1	1	17	14	82.5	221	13.0	2	0	37t	3	25	158.
	N.Y. JETS	1	1	19	9	47.6	144	7.6	0	2	46	2	12	33
12/12		1	1	28	18	64.3	316	11.3	1	2	40	3	17	84.
	at N.Y. Giants			20							70	J		
12/18	at N.Y. Giants BALTIMORE	1	1	19	14	73.7	221	11.6	2	1	36t	0	0	125.
12/12 12/18 12/26 1/2							221							

BEN ROETHLISBERGER

Roe	thlisberger'	's 200	14 GAM	E-BY-6	AME STA	TISTICS (Continued)							
POST:	POSTSEASON													
Date	Opponent	GP	GS	Att	Cmp	Pct	Yds	Yds/Att	TD	Int	Lg	Sk	Lst	Rtg
1/15	N.Y. JETS	1	1	30	17	56.7	181	6.3	1	2	21	1	10	57.8
1/23	NEW ENGLAND	1	1	24	14	78.1	226	9.4	2	3	34	1	1	78.1
POSTS	EASON TOTALS	2	2	54	31	61.3	407	7.5	3	5	34	2	11	61.3
Doo	thlichorgor	- CAI	DEEDT	OTALC										

KOE	tnuspergi	ers ca	KEEK	IUIALS										
REGU	LAR SEASON													
Year	Team	GP	GS	Att	Cmp	Pct	Yds	Yds/Att	TD	Int	Lg	Sk	Lst	Rtg
2004	Pittsburgh	14	13	295	196	66.4	2,621	8.8	17	11	58	30	213	98.1
2005	Pittsburgh	12	12	268	168	62.7	2,385	8.9	17	9	85t	23	129	98.6
2006	Pittsburgh	15	15	469	280	59.7	3,513	7.5	18	23	67t	46	280	75.4
2007	Pittsburgh	15	15	404	264	65.3	3,154	7.8	32	11	83	47	347	104.1
2008	Pittsburgh	16	16	469	281	59.9	3,301	7.0	17	15	65t	46	284	80.1
2009	Pittsburgh	15	15	506	337	66.6	4,328	8.6	26	12	60t	50	348	100.5
2010	Pittsburgh	12	12	389	240	61.7	3,200	8.2	17	5	56t	32	220	97.0
2011	Pittsburgh	15	15	513	324	63.2	4,077	8.0	21	14	95t	40	269	90.1
2012	Pittsburgh	13	13	449	284	63.3	3,265	7.3	26	8	82t	30	182	97.0
2013	Pittsburgh	16	16	584	375	64.2	4,261	7.4	28	14	67	42	282	92.0
NFL To	tals	143	142	4,346	2,749	63.3	34,105	7.8	219	122	95t	386	2,554	92.6

Career Record as a Starter: 95-47 (.669): 13-0 (1.000) in 2004, 9-3 (.750) in '05, 7-8 (.467) in '06, 10-5 (.667) in '07, 12-4 (.750) in '08, 9-6 (.600) in '09, 9-3 (.750) in '10, 11-4 (.733) in '11, 7-6 (.538) in '12, 8-8 (.500) in '13.

Additional Statistics: Has one career reception for minus-7 yards on 9/14/08 at Cleveland.

POSTSEASON

Year	Team	GP	GS	Att	Cmp	Pct	Yds	Yds/Att	TD	Int	Lg	Sk	Lst	Rtg
2004	Pittsburgh	2	2	54	31	61.3	407	7.5	3	5	34	2	11	61.3
2005	Pittsburgh	4	4	93	58	62.4	803	8.6	7	3	54	6	35	101.7
2007	Pittsburgh	1	1	42	29	69.0	337	8.0	2	3	37	6	40	79.2
2008	Pittsburgh	3	3	89	54	60.7	692	7.8	3	1	65t	7	58	91.6
2010	Pittsburgh	3	3	91	54	59.3	622	6.8	4	4	58	9	48	76.4
2011	Pittsburgh	1	1	40	22	55.0	289	7.2	1	1	33	5	45	75.9
NFL To	tals	14	14	409	248	60.6	3,150	7.7	20	17	65t	36	237	83.7

Career Record as a Starter 10-4 (.714): 1-1 (.500) in '04, 4-0 (1.000) in '05, 0-1 (.000) in '07, 3-0 (1.000) in '08, 2-1 (.667) in '10, and 0-1 (.000) in '11.

Roethlisberger	r's CAR	EER RUS	HING TO	TALS
REGULAR SEASON				

REGU	LAR SEASON					
Year	Team	Att	Yds	Avg	Lg	TD
2004	Pittsburgh	56	144	2.6	20	1
2005	Pittsburgh	31	69	2.2	13	3
2006	Pittsburgh	32	98	3.1	20	2
2007	Pittsburgh	35	204	5.8	30	2
2008	Pittsburgh	34	101	3.0	17	2
2009	Pittsburgh	40	82	2.1	15	2
2010	Pittsburgh	34	176	5.2	31	2
2011	Pittsburgh	31	70	2.3	11	0
2012	Pittsburgh	26	92	3.5	14	0
2013	Pittsburgh	27	99	3.7	19	1
NFL To	tals	346	1,135	3.3	31	15

Year	Team	Att	Yds	Avg	Lg	TD
2004		9	75	8.3	20	0
	Pittsburgh	-				
2005	Pittsburgh	19	37	1.9	10	2
2007	Pittsburgh	4	13	3.3	6	0
2008	Pittsburgh	6	0	0.0	4	0
2010	Pittsburgh	21	63	3.0	18	1
2011	Pittsburgh	3	15	5.0	9	0
NFL To	tals	61	203	3.3	20	3

Roethlisberger's CAREER 300-YARD PASSING GAMES (29)

REGULAR	SEASON — 28									
Date	Opponent	Att	Comp	Yds	Pct	TD	Int	Lg	Rating	Result
12/18/04	at N.Y. Giants	28	18	316	64.3	1	2	40	84.8	W, 33-30
12/4/05	CINCINNATI	41	29	386	70.7	3	3	41	94.2	L, 38-31
10/29/06	at Oakland	37	25	301	67.6	1	4	49	61.7	L, 20-13
11/5/06	DENVER	54	38	433	70.4	1	3	63	77.2	L, 31-20
10/5/08	at Jacksonville	41	26	309	63.4	3	1	48	100.6	W, 26-21
11/16/08	SAN DIEGO	41	31	308	75.6	0	0	30	96.4	W, 11-10
12/21/08	at Tennessee	39	25	329	64.1	2	2	31	86.4	L, 31-14
9/10/09	TENNESSEE	43	33	363	76.7	1	2	34t	89.6	W, 13-10

FOOTBALL STAFF

BEN ROETHLISBERGER

Roeth	isberger's C	AREE	R 300-YARD PA	SSING GAM	IES (29) (Conti	nued)				
REGULAR	SEASON — 28									
Date	Opponent	Att	Comp	Yds	Pct	TD	Int	Lg	Rating	Result
10/4/09	SAN DIEGO	33	26	333	79.0	2	0	35	128.9	W, 38-28
10/18/09	CLEVELAND	35	23	417	65.7	2	1	52t	113.6	W, 28-14
11/22/09	at Kansas City	42	32	398	76.2	3	2	41	109.0	L, 27-24 (OT)
12/20/09	GREEN BAY	46	29	503	63.0	3	0	60t	121.9	W, 37-36
10/24/10	at Miami	27	19	302	70.4	2	0	53t	132.0	W, 23-22
11/14/10	NEW ENGLAND	49	30	387	61.2	3	1	33t	97.9	L, 39-26
12/23/10	CAROLINA	32	22	320	68.8	1	0	43t	111.5	W, 27-3
9/25/11	at Indianapolis	37	25	364	67.6	1	1	81t	97.1	W, 23-20
10/23/11	at Arizona	39	26	361	66.7	3	0	95t	121.8	W, 32-20
10/30/11	NEW ENGLAND	50	36	365	72.0	2	1	26	97.5	W, 25-17
11/6/11	BALTIMORE	37	20	330	54.1	1	1	32	82.0	L, 23-20
12/19/11	at San Francisco	44	25	330	56.8	0	3	39	52.3	L, 20-3
9/23/12	at Oakland	49	36	384	73.5	4	0	22	123.2	L, 34-31
10/11/12	at Tennessee	40	24	363	60.0	1	1	82t	87.8	L, 26-23
12/16/12	at Dallas	40	24	339	60.0	2	1	60	93.6	L, 26-24 (OT)
9/22/13	CHICAGO	41	26	406	63.4	2	2	45	92.1	L, 40-23
9/29/13	VS. MINNESOTA	51	36	383	70.6	1	1	36	90.6	L, 34-27
11/3/13	AT NEW ENGLAND	48	28	400	58.3	4	2	42	95.8	L, 55-31
11/17/13	DETROIT	45	29	367	64.4	4	0	47t	119.4	W, 37-27
12/8/13	MIAMI	39	23	349	58.9	3	0	67	114.2	L, 34-28
POSTSEA	SON — 1									
1/5/08	JACKSONVILLE	42	29	337	69.0	2	3	37	79.5	L, 29-31

Roethlisberger's FOURTH QUARTER & OVERTIME GAME-WINNING DRIVES (33)

(Victories in which Roethlisberger has rallied the Steelers from a fourth-quarter deficit or tie to win.)

Date	Opponent	Down	Won	Go-Ahead Score	Drive	Clock at end	Passing
10/3/04	CINCINNATI	14-17	28-17	Bettis 1-yd. run	13-89; 6:41	9:03	2-3, 17 yds.
10/17/04	at Dallas	10-20	24-20	Bettis 2-yd. run	5-24; 1:50	0:30	2-2, 17 yds.
12/5/04	at Jacksonville	14-16	17-16	Reed 37-yd. FG	6-56; 1:37	0:18	3-3, 39 yds.
12/12/04	N.Y. JETS	3-3 (tied)	17-6	Tuman 10-yd. pass from Bettis	8-80; 2:09	12:51	2-2, 47 yds.
12/18/04	at N.Y. Giants	26-30	33-30	Bettis 1-yd. run	7-67; 3:20	4:57	4-4, 69 yds.
10/10/05	at San Diego	21-22	24-22	Reed 40-yd. FG	11-40; 4:36	0:06	3-3, 19 yds.
10/31/05	BALTIMORE	17-19	20-19	Reed 37-yd. FG	8-60; 1:45	1:36	2-2, 37 yds.
11/12/06	NEW ORLEANS	24-24 (tied)	38-31	Parker 3-yd. run	6-78; 3:34	14:55	0-0, 0 yds.
11/19/06	at Cleveland	10-20	24-20	Parker 4-yd. pass from Roethlisberger	11-77; 2:34	0:32	6-9, 72 yds.
12/31/06	at Cincinnati 📍	14-17	23-17 (OT)	Holmes 67-yd. pass from Roethlisberger	3-78; 1:33	13:27	1-1, 67 yds.
11/11/07	CLEVELAND	21-16	31-28	Roethlisberger 30-yd. run	7-66; 3:15	11:32	2-4, 34 yds.
11/26/07	MIAMI	0-0 (tied)	3-0	Reed 24-yd. FG	9-36; 3:56	0:17	4-5, 44 yds.
9/29/08	BALTIMORE •	20-20 (tied)	23-20 (OT	Reed 46-yd. FG	7-29; 3:56	8:55	2-3, 31 yds.
10/5/08	at Jacksonville	20-21	26-21	Ward 8-yd. pass from Roethlisberger	11-80; 4:40	1:53	6-8, 61 yds.
11/16/08	SAN DIEGO	8-10	11-10	Reed 32-yd. FG	13-73; 6:30	0:11	6-6, 61 yds.
12/7/08	DALLAS	3-13	20-13	Townsend 25-yd. INT	-;-	1:40	_
12/14/08	BALTIMORE	6-9	13-9	Holmes 4-yd. pass from Roethlisberger	12-92; 2:53	0:43	7-11, 89 yds.
9/10/09	TENNESSEE •	10-10(tied)	13-10 (OT	Reed 33-yd. FG	10-63;4:32	0:00	5-7, 60 yds
12/20/09	GREEN BAY	30-36	37-36	Wallace 19-yd. pass from Roethlisberger	11-86;2:06	0:00	6-11, 90 yds
12/27/09	BALTIMORE	20-20(tied)	23-20	Reed 38-yd. FG	8-44;3:38	5:25	5-7, 44 yds
10/24/10	at Miami	20-22	23-22	Reed 18-yd. FG	8-47; 2:51	2:26	2-2, 31 yds.
11/28/10	at Buffalo 🔍	16-16 (tied)	19-16 (OT	Suisham 41-yd. FG	13-58; 7:06	0:00	1-3, 17 yds.
12/5/10	at Baltimore	6-10	13-10	Redman 9-yd. pass from Roethlisberger	3-9; 0:22	2:51	1-3, 9 yds.
9/25/11	at Indianapolis	20-20 (tied)	23-20	Suisham 38-yd. FG	10-60; 2:05	0:04	3-4, 39 yds.
10/7/12	PHILADELPHIA	13-14	16-14	Suisham 34-yd. FG	14-64; 6:33	0:00	4-5, 50 yds.
10/21/12	at Cincinnati	17-17 (tied)	24-17	Rainey 11-yd. run	8-67; 4:42	14:16	5-5, 54 yds.
11/4/12	at N.Y. Giants	17-20	24-20	Redman 1-yd. run	9-51; 4:53	4:02	2-4, 26 yds.
10/20/13	BALTIMORE	16-16 (tied)	19-16	Suisham 42-yd. FG	7-39; 1:58	0:00	3-4, 31 yds.
11/17/13	DETROIT	23-27	37-27 V	l. Johnson 1-yd. pass from Roethlisberge	r16-97; 8:03	4:46	7-10, 82 yds.
12/22/13	at Green Bay	31-31 (tied)	38-31	Bell 1-yd. run	5-17; 0:26	1:25	1-2, 5 yds.
POSTSEAS	SON — 3						
1/15/05	N.Y. JETS (OT)	10-17	20-17	Reed 33-yd. FG	14-72; 8:19	3:56	3-4, 32 yds.
2/1/09	vs. Arizona	20-23	27-23	Holmes 6-yd. pass from Roethlisberger	8-78; 2:02	0:35	5-7, 84 yds.
1/15/11	vs. Baltimore	24-24 (tied)	31-24	Mendenhall 1-yd. run	11-65; 2:21	1:31	2-6, 70 yds.

Roethl	isberger's 3+ TOUCH	IDOWN 6	AMES (27)							
(Roethlisberg	er has a 17-10 record when thi	rowing 3+	Touchdowns.)							
Date	Opponent	Att	Comp	Yds	Pct	TD	Int	LG	Rating	Result
12/4/05	CINCINNATI	41	29	386	70.7	3	3	41	94.2	L, 38-31
1/8/06	at Cincinnati •	19	14	208	73.7	3	0	54	148.7	W, 31-17
10/22/06	at Atlanta	22	16	238	72.7	3	0	36	147.3	L, 41-38 (OT)
11/12/06	NEW ORLEANS	28	17	264	60.7	3	0	46	127.7	W, 38-31
9/9/07	at Cleveland	23	12	161	52.2	4	0	40	114.3	W, 34-7
10/21/07	at Denver	35	24	290	68.6	4	2	40	108.0	L, 31-28
11/5/07	BALTIMORE	16	13	209	81.3	5	0	45	158.3	W, 38-7
12/16/07	JACKSONVILLE	32	15	142	46.9	3	0	30	90.9	L, 29-22
12/20/07	at St. Louis	20	16	261	80.0	3	0	83	158.3	W, 41-24
10/5/08	at Jacksonville	41	26	309	63.4	3	1	48	100.6	W, 26-21
10/11/09	at Detroit	30	23	277	76.6	3	1	47t	123.9	W, 28-20
11/9/09	at Denver	29	21	233	72.4	3	1	35	116.0	W, 28-10
11/22/09	at Kansas City	42	32	398	76.2	3	2	41	109.0	L, 27-24
12/20/09	GREEN BAY	46	29	503	63.0	3	0	60t	121.9	W, 37-36
1/3/10	at Miami	27	18	220	66.6	3	0	54t	128.6	W, 30-24
10/17/10	CLEVELAND	27	16	257	59.3	3	1	50	112.7	W, 28-10
11/14/10	NEW ENGLAND	49	30	387	61.2	3	1	33t	97.9	L, 39-26
11/21/10	OAKLAND	29	18	275	62.1	3	0	52t	127.8	W, 35-3
10/9/11	TENNESSEE	34	24	228	70.6	5	1	40t	116.2	W, 38-17
10/23/11	at Arizona	39	26	361	66.7	3	0	95t	121.8	W, 32-20
9/23/12	at Oakland	49	36	384	73.5	4	0	22	123.2	L, 34-31
10/28/12	WASHINGTON	33	24	222	72.7	3	0	27	121.0	W, 27-12
12/9/12	SAN DIEGO	42	22	285	52.4	3	1	40t	87.9	L, 34-24
12/30/12	CLEVELAND	23	15	134	65.2	3	0	16	120.3	W, 24-10
11/3/13	at New England	48	28	400	58.3	4	2	42	95.8	L, 55-31
11/17/13	DETROIT	45	29	367	64.4	4	0	47t	119.4	W, 37-27
12/8/13	MIAMI	39	23	349	58.9	3	0	67	114.2	L, 34-28
 AFC Wild (Card Game									

Roethl	isberger's 100+	PASSER RAT	ING GAMES	5 (59)						
	SEASON — 59 (53									
Date	Opponent	Att	Comp	Yds	Pct	TD	Int	LG	Rating	Resul
12/20/07	at St. Louis	20	16	261	80.0	3	0	83	158.3	W, 41-2
11/5/07	BALTIMORE	16	13	209	81.3	5	0	45	158.3	W, 38-
9/11/05	TENNESSEE	11	9	218	81.8	2	0	63t	158.3	W, 34-
12/5/04	at Jacksonville	17	14	221	82.5	2	0	37t	158.0	W, 17-10
10/15/06	KANSAS CITY	19	16	238	84.2	2	0	50	153.8	W, 45-
10/22/06	at Atlanta	22	16	238	72.7	3	0	36	147.3	L, 41-38
9/7/08	HOUSTON	14	13	137	92.9	2	0	29	147.0	W, 38-17
1/2/11	at Cleveland	22	15	280	68.2	2	0	56t	141.3	W, 41-9
9/18/05	at Houston	21	14	254	66.7	2	0	54	139.8	W, 27-7
10/24/10	at Miami	27	19	302	70.4	2	0	53t	132.0	W, 23-22
12/8/11	CLEVELAND	21	16	280	76.2	2	1	79t	129.6	W, 14-3
10/4/09	SAN DIEGO	33	26	333	79.0	2	0	35	128.9	W, 38-2
1/3/10	at Miami	27	18	220	66.6	3	0	54t	128.6	W, 30-24
11/21/10	OAKLAND	29	18	275	62.1	3	0	52t	127.8	W, 35-3
11/12/06	NEW ORLEANS	28	17	264	60.7	3	0	46	127.7	W, 38-3:
10/31/04	NEW ENGLAND	24	18	196	75.0	2	0	47t	126.4	W, 34-20
10/17/04	at Dallas	25	21	193	84.0	2	0	32	125.5	W, 24-21
9/16/12	N.Y. JETS	31	24	275	77.4	2	0	37t	125.1	W. 27-10
12/26/04	BALTIMORE	19	14	221	73.7	2	1	36t	125.1	W, 20-7
10/11/09	at Detroit	30	23	277	76.6	3	1	47t	123.9	W, 28-20
12/6/09	OAKLAND	24	18	278	75.0	2	1	57	123.3	L, 27-2
9/23/12	at Oakland	49	36	384	73.5	4	0	22	123.2	L, 34-3
12/20/09	GREEN BAY	46	29	503	63.0	3	0	60t	121.9	W, 37-3
10/23/11	at Arizona	39	26	361	66.7	3	0	95t	121.8	W, 32-20
10/28/12	WASHINGTON	33	24	222	72.7	3	0	27	121.0	W, 27-1
10/7/07	SEATTLE	22	18	206	81.8	1	0	25	120.8	W, 21-
12/30/12	CLEVELAND	23	15	134	65.2	3	0	16	120.3	W, 24-10
12/24/05	at Cleveland	20	13	226	65.0	1	0	46	120.0	W, 41-0
11/17/13	DETROIT	45	29	367	64.4	4	0	47t	119.4	W, 37-27
12/4/11	CINCINNATI	23	15	176	65.2	2	0	45	117.3	W, 35-7

FOOTBALL STAFF

BEN ROETHLISBERGER

REGUL A	lisberger's 100 R SEASON — 59 (!									
Date	Opponent	Att	Comp	Yds	Pct	TD	Int	LG	Rating	Resul
10/9/11	TENNESSEE	34	24	228	70.6	5	1	40t	116.2	W, 38-17
11/9/09	at Denver	29	21	233	72.4	3	1	35	116.0	W, 28-1
9/18/11	SEATTLE	30	22	298	73.3	1	0	53	115.7	W, 24-
9/9/07	at Cleveland	23	12	161	52.2	4	0	40	114.3	W, 34-
12/8/13	MIAMI	39	23	349	58.9	3	0	62	114.2	L, 34-2
10/13/13	at N.Y. Jets	30	23	264	76.7	1	0	55t	113.8	W, 19-
10/18/09	CLEVELAND	35	23	417	65.7	2	1	52t	113.6	W, 28-1
10/17/10	CLEVELAND	27	16	257	59.3	3	1	50	112.7	W, 28-10
12/23/10	CAROLINA	32	22	320	68.8	1	0	43t	111.5	W, 27-
9/14/08	at Cleveland	20	13	179	65.0	1	0	48	110.2	W, 10-
10/28/07	at Cincinnati	26	19	230	73.1	2	1	42	109.5	W, 24-1
11/7/04	PHILADELPHIA	18	11	183	61.1	2	1	47	109.3	W, 27-
12/11/05	CHICAGO	20	13	173	65.0	1	0	45	109.0	W, 21-
11/22/09	at Kansas City	42	32	398	76.2	3	2	41	109.0	L, 27-2
10/19/08	at Cincinnati	28	17	216	60.7	2	0	50t	108.6	W, 38-10
10/21/07	at Denver	35	24	290	68.6	4	2	40	108.0	L, 31-2
10/10/04	CLEVELAND	21	16	231	76.2	1	1	48	107.4	W, 34-2
10/20/13	BALTIMORE	23	17	160	73.9	1	0	19	107.2	W, 19-1
9/23/07	SAN FRANCISCO	20	13	160	65.0	1	0	29	106.2	W, 37-1
12/7/06	CLEVELAND	21	11	225	52.0	1	0	49t	106.2	W, 27-
10/2/05	at San Diego	26	17	225	65.4	1	0	33	105.4	W, 24-2
11/21/04	at Cincinnati	21	15	138	71.4	1	0	26	104.9	W, 19-1
11/24/13	at Cleveland	34	22 10	217	64.7	2	0	41t	102.2	W, 27-1
12/17/06	at Carolina	17 25	17	125 174	58.8	1	0	21 30	101.3	W, 37-
10/3/04 10/5/08	CINCINNATI	41	26	309	68.0	1	1	48t	101.1	W, 28-1
	at Jacksonville	41	20	303	63.4	J	1	401	100.6	W, 26-2
	SON — 3 (3-0)									
1/8/06	at Cincinnati	19	14	208	73.7	3	0	54	148.7	W, 31-1
1/22/06	at Denver	29	21	275	72.4	2	0	30	124.9	W, 34-17
1/15/11	BALTIMORE	32	19	226	59.4	2	0	58	101.8	W, 31-2
Roeth	l <mark>isberger</mark> IN CLO	ISE GAMES (In	cluding Post	season)						
Date	Opponent	Score	Result	Margin	Date	Oppor	nent	Sc	ore Resul	t Margin
10/17/04	at Dallas	24-20	W	+4	12/6/09	OAKLA	AND	27	'-24 L	-3
11/21/04	at Cincinnati	19-14	W	+5	12/20/09	GREEN	N BAY	27	² -26 W	+1
12/5/04	at Jacksonville	17-16	W	+1	12/27/09	BALTIN	MORE	23	3-20 W	+3
12/18/05	at N.Y. Giants	33-30	W	+3	10/24/10	at Mia	mi	23	3-22 W	+1
1/15/05	N.Y. JETS ••	20-17	W	+3	11/8/10	at Cind	cinnati	27	?-21 W	+6
9/25/05	NEW ENGLAND	23-20	L	-3	11/28/10	at Buf	falo	19-1	6 (OT) W	+3
10/10/05	at San Diego	24-22	W	+2	12/5/10	at Balt	timore	13	3-10 W	+3
10/31/05	BALTIMORE	20-19	W	+1	12/19/10	N.Y. JE			2-17 L	-5
1/15/06	at Indianapolis 🎈	21-18	W	+3	1/23/11	N.Y. JE			l-19 W	+5
10/22/06	at Atlanta	41-38 (OT)	L	-3	2/5/11		een Bay 🎈		l-25 L	-6
11/19/06	at Cleveland	24-20	W	+4	9/25/11		ianapolis		3-20 W	+3
12/31/06	at Cincinnati	23-17 (OT)	W	+6	10/16/11		ONVILLE		7-13 W	+4
10/21/07	at Denver	31-28	L	-3	11/6/11	BALTIN			3-20 L	-3
11/11/07	CLEVELAND	31-28	W	+3	11/27/11		sas City		3-9 W	+4
11/18/07	at N.Y. Jets	19-16 (OT)	L	-3	1/1/12	at Cle			3-9 W	+4
11/26/07	MIAMI	3-0	W	+3	1/8/12	at Den			3 (OT) L	-6
1/5/08	JACKSONVILLE •	31-29	L	-2	9/23/12	at 0ak			l-31 L	-3
9/14/08	at Cleveland	10-6	W	+4	10/7/12		DELPHIA		5-14 W	+2
	BALTIMORE •	23-20 (OT)	W	+3	10/11/12		nessee		5-23 L	-3
	at Jacksonville	26-21	W	+5	11/4/12		Giants		I-20 W	+4
10/5/08		24-20	L	-4	11/12/12		AS CITY •		3 (OT) W	+3
.0/5/08	INDIANAPOLIS		***							
10/5/08 11/9/08 11/16/08	SAN DIEGO	11-10	W	+1	12/16/12	at Dall			4 (OT) L	
10/5/08 11/9/08 11/16/08 12/14/08	SAN DIEGO at Baltimore	11-10 13-9	W	+4	12/23/12	CINCIN	ITAN	13	3-10 L	-3
10/5/08 11/9/08 11/16/08 12/14/08 2/1/08	SAN DIEGO at Baltimore vs. Arizona	11-10 13-9 27-23	W	+4	12/23/12 10/20/13	CINCIN	NNATI MORE	13 19	3-10 L 3-16 W	-3 +3
10/5/08 11/9/08 11/16/08 12/14/08 2/1/08 9/10/09	SAN DIEGO at Baltimore vs. Arizona • TENNESSEE	11-10 13-9 27-23 13-10 (OT)	W W	+4 +4 +3	12/23/12 10/20/13 10/27/13	CINCIN BALTIN at Oak	NNATI MORE :land	13 19 21	3-10 L 3-16 W 1-18 L	-3 +3 -3
9/29/08 10/5/08 11/9/08 11/16/08 12/14/08 2/1/08 9/10/09 9/20/09 9/27/09	SAN DIEGO at Baltimore vs. Arizona	11-10 13-9 27-23	W	+4	12/23/12 10/20/13	CINCIN	NNATI MORE Iland timore	13 19 21 22	3-10 L 3-16 W	-3

27-24

L

-3

11/22/09 at Kansas City
Overtime Postseason

BEN ROETHLISBERGER

Roethlisberger's MISCELLANEOUS CAREER STATISTICS

Roethlisberger's Career Touchdown Passes (By Target): (239 Total)

REGULAR SEASON - 219

Hines Ward (40); Heath Miller (36); Mike Wallace (29); Santonio Holmes (18); Antonio Brown (15); Jerricho Cotchery (12); Emmanuel Sanders (11); Nate Washington (11); Plaxico Burress (6); Matt Spaeth (6); Mewelde Moore (4); Willie Parker (4); Jerame Tuman (4); Najeh Davenport (3); Antwaan Randle El (3); Will Johnson (2); Rashard Mendenhall (2); Leonard Pope (2); Isaac Redman (2); Jay Riemersma (2); Verron Haynes (1); David Johnson (1); Dan Kreider (1); Quincy Morgan (1); Derek Moye (1); Weslye Saunders (1); Cedrick Wilson (1).

POSTSEASON - 20

Hines Ward [6]; Heath Miller (4); Santonio Holmes (3); Cedrick Wilson (2); Plaxico Burress (1); Jerricho Cotchery (1); Willie Parker (1); Antwaan Randle El (1); Mike Wallace (1).

Roethlisberger's Career Rushing Touchdowns: [18 Total]

Date	Opponent	Play	Result
10/10/04	CLEVELAND	Roethlisberger 6-yd. run	W, 34-23
10/10/05	at San Diego	Roethlisberger 7-yd. run	W, 24-22
12/18/05	at Minnesota	Roethlisberger 3-yd. run	W, 18-3
1/1/06	DETROIT	Roethlisberger 7-yd. run	W, 35-21
12/7/06	CLEVELAND	Roethlisberger 2-yd. run	W, 27-7
12/17/06	at Carolina	Roethlisberger 1-yd. run	W, 37-3
11/11/07	CLEVELAND	Roethlisberger 30-yd. run	W, 31-28
12/2/07	CINCINNATI	Roethlisberger 6-yd. run	W, 24-10
11/3/08	at Washington	Roethlisberger 1-yd. run	W, 23-6
11/20/08	CINCINNATI	Roethlisberger 8-yd. run	W, 27-10
9/20/09	at Chicago	Roethlisberger 2-yd. run	L, 17-14
9/27/09	at Cincinnati	Roethlisberger 1-yd. run	L, 23-20
11/21/10	OAKLAND	Roethlisberger 16-yd. run	W, 35-3
12/23/10	CAROLINA	Roethlisberger 1-yd. run	W, 27-3
12/22/13	at Green Bay	Roethlisberger 13-yd. run	W, 38-31

POSTSEASON - 3

Date	Opponent	Play	Result
1/2/06	at Denver	Roethlisberger 4-yd. run	W, 34-17
2/5/06	vs. Seattle	Roethlisberger 1-yd. run	W, 21-10
1/23/11	N.Y. JETS	Roethlisberger 2-yd. run	W, 24-19

REGULAR-SEASON SINGLE-GAME HIGHS:

Attempts: 54, at Denver, 11/5/06; Completions: 38, at Denver, 11/5/06; Completion Percentage [Min. 15 Att.]: 85.7, vs. Miami, 11/26/07; Passing Yards: 503, vs. Green Bay, 12/20/09; Yards/Attempt [Min. 10 Att.]: 19.8, vs. Tennessee, 9/11/05; Touchdowns: 5, twice, last vs. Tennessee, 10/9/11; Interceptions: 4, twice, last vs. N.Y. Giants, 10/26/08; Long: 95t, at Arizona, 10/23/11; 0B Rating: 158.3, three times, last at St. Louis, 12/20/07; Rushing Attempts: 9, at Cincinnati, 12/21/04; Rushing Yards: 55, vs. 0akland, 11/21/10; Rushing Long: 31, vs. 0akland, 11/21/10; Rushing Touchdowns: 1, 15 times, last at Green Bay, 12/22/13.



LANEAR SAMPSON WR

HEIGHT: 5-11 WEIGHT: 205 COLLEGE: Baylor BORN: July 17, 1990 BIRTHPLACE: Dallas, Texas HOW ACQUIRED: FA-'14 NFL EXPERIENCE: 1st Year

(0-0/0-0): Signed a Reserve/Future contract with the Steelers on January 7, 2014...added to the Dallas Cowboys practice squad on October 23, 2013...released by the Indianapolis Colts on August 31, 2013...originally signed with the Colts as an undrafted rookie free agent on April 30, 2013.

2013

(0-0): Spent time on the Cowboys' practice squad.

COLLEGE Played 51 games in four seasons at Baylor, making 44 starts...finished his career with 165 receptions for 1,905 yards and 11 touch-

LANEAR SAMPSON

downs...165 career receptions ranked fifth in school history and 1,905 receiving yards ranked 10th...caught at least one pass in 43 consecutive games to finish his career, spanning each game of his sophomore, junior and senior seasons...member of a senior class that played in three straight bowl games for the first time in school history and won back-to-back bowl games for the first time since 1985-86...selected to participate in the Texas vs. The Nation All-Star Game... traveled to Kenya for a mission trip with Baylor studentathletes in May 2010 and May 2011...graduated from Baylor in May 2012 with a speech communication degree. 2012: Played in all 13 games and made 12 starts...finished the season with 646 yards on 52 receptions and six touchdowns, all of which ranked third on the team...earned honorable mention All-Big 12 honors from the league's coaches...tied a career high with nine receptions for 93 yards against Louisiana-Monroe... registered a career-high 109 yards on four receptions, including a career-long 67-yard reception against West Virginia. 2011: Started 11 of the 13 games in which he played...finished the season with 42 catches for 572 yards and three touchdowns, all of which ranked fourth on the team...recorded one touchdown catch in each of the first three games of the season...became the 21st player in school history to register 1,000 career receiving yards after recording 82 receiving yards against Oklahoma State. 2010: Played in all 13 games, starting 10...finished the season with 42 receptions for 390 yards...also returned five kickoffs for 87 yards... registered a career-high nine receptions vs. Kansas. 2009: Played in all 12 games and made 11 starts... named to the *Rivals.com* All-Big 12 Freshman team... registered 29 receptions for 297 yards and two touchdowns...29 receptions were fourth-most on the team... first-team Academic All-Big 12 honoree...registered a touchdown on his first career catch, a 33-yard reception against Wake Forest. 2008: Redshirted...named to the Big 12 Commissioner's Honor Roll for the fall of 2008 and spring of 2009.

Graduate of North Mesquite High School (Mesquite, Texas)...caught 49 passes for 886 yards and six touchdowns as a senior...earned honorable-mention 2007 Class 5A all-state honors from both the Associated Press and Texas Sports Writers Association...earned second-team District 12-5A honors as a senior...ranked 50th nationally among all wide receivers by Rivals.com...registered 24 catches for 425 yards and four touchdowns as a junior, earning first-team District 12-5A recognition...son of Bryan and Debra Sampson...Full name: Emmanuel Lanear Sampson...First name pronounced Luh-NEER.



DEVIN SMITH CB

HEIGHT: 5-11 WEIGHT: 186 COLLEGE: Wisconsin BORN: Aug. 8, 1990 BIRTHPLACE: Coppell, Texas HOW ACQUIRED: FA-'13 NFL EXPERIENCE: 1st year

(0-0/0-0): Signed a Reserve/Future contract with the Steelers on January 6, 2013...released by the Steelers on December 3, 2013...signed to the Steelers' practice squad on November 26, 2013... released from the Steelers' practice squad on November 7, 2013...signed to the Steelers' practice squad on October 30, 2013...released from the Steelers' practice squad on October 7, 2013...signed to the Steelers' practice squad on October 7, 2013...signed to the Steelers' practice squad on September 18, 2013...released from the Miami Dolphins' practice squad on September 17, 2013...signed to the Dolphins' practice squad on September 10, 2013...released from the Steelers' practice squad on September 4, 2013...signed to the Steelers'

practice squad on September 1, 2013...released by the Steelers on August 31, 2013...signed with the Steelers on August 7, 2013...released by the Dallas Cowboys on August 2, 2013...originally signed with the Cowboys as an undrafted rookie free agent on May 10, 2013.

2013

(0-0): Spent time on both the Steelers' and Dolphins' practice squads.

COLLEGE Played four years at the University of Wisconsin...appeared in 53 games and made 30 starts...finished his career with 155 tackles,

DEVIN SMITH

3.5 TFLs and two sacks...registered seven interceptions and 31 passes defensed to go along with a pair of fumble recoveries...majored in business with a focus in management and human resources. 2012: Started all 14 games...second-team All-Big Ten selection by the media and honorable mention All-Big Ten selection by the coaches...set career highs in nearly every category with 57 tackles, four interceptions and 17 passes defensed...also had one sack...his four interceptions led the team and tied for fifth in the Big Ten, and his 17 pass defenses were also tops on the team... became the first player in school history to block a PAT attempt and return it for two points, accomplishing the feat against UTEP...named Academic All-Big Ten for the third time. 2011: Started the first two games of the season before suffering a season-ending leg injury. 2010: Appeared in 13 games and made one start... recorded 30 tackles, one interception and a pair of passes defensed...named Academic All-Big Ten honoree for the second consecutive year. 2009: Started all 13 games...finished the season with 55 tackles and one sack...also registered a pair of interceptions, 11

passes defensed and one fumble recovery...his 11 passes defensed were tops on the team and his 55 tackles ranked fourth...Academic All-Big Ten selection.

2008: Played in 11 games as a freshman, mostly on special teams...finished with six tackles and one fumble recovery.

Texas)...registered 17 career interceptions, 155 tackles, four forced fumbles and three fumble recoveries...recorded five interceptions and 40 tackles his senior season...first-team all-state, all-area and all-district selection as a senior...Team MVP and team captain as a senior...second-team all-state and all-area and first-team all-district as a junior...second-team all-area as a sophomore...also an Academic All-District honoree...lettered in basketball and track, as well as football...son of Stephen and Debra Smith...his father played football at Memphis and his uncle, Jack Eckwood, played professionally for the Tampa Bay Buccaneers...Full name: Devin Terrell Smith.



DAVID SNOW C/G

HEIGHT: 6-4 WEIGHT: 303 COLLEGE: Texas BORN: Nov. 9, 1989 BIRTHPLACE: Longview, Texas HOW ACQUIRED: FA-'13 NFL EXPERIENCE: 2nd year

[5-2/0-0]: Signed with the Steelers on December 3, 2013...released by the Buffalo Bills on August 30, 2013...added to the Bills' active roster on October 19, 2012...added to the Bills' practice squad on October 16, 2012...released by the Bills on October 15, 2012...added to the Bills' active roster on October 13, 2012...added to the Bills' practice squad on September 2, 2012...released by the Bills on August 31, 2012...originally signed with the Bills as an undrafted rookie free agent on April 30, 2012.

[0-0]: Spent four weeks on the Steelers' active roster but was inactive for all four contests [12/8 vs. Miami, 12/15 vs. Cincinnati, 12/22 at Green Bay and 12/29 vs. Cleveland).

(5-2)(Buf): Played in five games, making two starts at center...dressed but did not play (10/4 at Arizona, 10/21 vs. Tennessee, 11/4 at Houston,

11/11 at New England, 11/15 vs. Miami and 11/25 at Indianapolis.

- 12/2 vs. Jacksonville: Saw action in his first career game.
- 12/9 vs. St. Louis: Started his first career game at center.
- 12/16 vs. Seattle: Started at center...saw action on special teams (12/23 at Miami and 12/30 vs. N.Y. Jets).

Played in all 52 games with 32 starts... graduated in 2011 with a degree in corporate communications. 2011: Started all 13 games at left guard...named first-team All-Big 12 by the Houston Chronicle and the San Antonio Express-News...a second-team All-Big 12 selection by the Associated Press and the Fort Worth Star-Telegram...an All-Big 12

DAVID SNOW

academic second-team selection...helped block for an offense that finished 21st in the nation in rushing yards per game (202.6). 2010: Started all 12 games at center...earned the Boss Hog Award, twice given to the team's most productive offensive linemen in a game... helped Texas average 382.5 total yards per game. 2009: Saw action in all 14 games, making five starts... named first-team Academic All-Big 12. 2008: Saw action in 13 games, making two starts.

PERSONAL

Attended Gilmer High School (Gilmer, Texas)...played in the 2008 U.S. Army

All-American Bowl...was a four-time 15 3-A All-District and All-East Texas performer...son of Todd and Carmen Snow...Full name: David Neil Snow.

Sno	w's career totals		
Year	Team	GP	GS
2012	Buffalo	5	2
2013	Pittsburgh	0	0
NFL To	tals	5	2



VIC SO'OTO LB

HEIGHT: 6-3 WEIGHT: 263 COLLEGE: Brigham Young BORN: August 19, 1987 BIRTHPLACE: Oceanside, Calif. HOW ACQUIRED: FA-'14 NFL EXPERIENCE: 3rd year

[13-0/0-0]: Signed a Reserve/Future contract with the Steelers on January 27, 2014...signed to the New Orleans Saints' practice squad on January 7, 2014...released by the Arizona Cardinals on October 14, 2013 after reaching an injury settlement...placed on the Cardinals' Reserve/Injured List on October 2, 2013...signed by the Cardinals on September 24, 2013...released by the Washington Redskins on August 31, 2013...signed to the Redskins' active roster from the Green Bay Packers' practice squad on December 19, 2012...signed to the Packers' practice squad on December 13, 2012...released by the Packers on December 11, 2013....signed by the Packers on November 11, 2012...released by the Oakland Raiders on November 6, 2012... signed by the Raiders on September 25, 2012...released by the Packers on September 10, 2012...originally signed with the Packers as an undrafted rookie free agent on July 28, 2011.

2013 (1-0)(Car): Appeared in one game for the Arizona Cardinals (9/29 at Tampa Bay) before being placed on the Reserve/Injured List with a chest injury on October 2...released by the Cardinals on October 14, 2013 after reaching an injury settlement...signed to the New Orleans Saints' practice squad on January 7, 2014.

[5-0/0-0](Was/G.B./Oak): Appeared in four games with the Oakland Raiders [10/14-11/4] and one game with the Green Bay Packers [11/18]... saw action mainly on special teams...recorded one

special teams tackle on 10/28 at Kansas City... signed to the Redskins active roster from Green Bay's practice squad on December 19...inactive for the final two games of the regular season and Redskins' lone postseason contest.

(7-0/0-0)(G.B.): Played in seven games with Green Bay after being inactive for the first three games of the season...finished the season with six tackles, one sack and one special teams tackle... inactive for the team's lone postseason game.

- 11/14 at Minnesota: Recorded one solo tackle on defense and one assisted tackle on special teams.
- 11/20 vs. Tampa Bay: Registered one tackle on defense.
- 12/25 vs. Chicago: Saw action on defense and registered a career-high two tackles.
- 1/1 vs. Detroit: Recorded his first career sack for a loss of 11 yards...tied a career high with two tackles.

Appeared in 49 career games at BYU, 24 at tight end and 25 on the defensive line... spent his first three years as a tight end, catching 12 passes for 124 yards...converted to defense prior to the start of the 2008 season...finished his defensive career with 55 tackles, 15 TFL, six sacks and one interception... suffered two season-ending injuries during his collegiate career and was granted a sixth year of eligibility by the NCAA...earned a degree in geography. 2010: Started all

VIC SO'OTO

13 games at defensive end, earning first-team All-MWC honors...finished the season with 45 tackles and five sacks...his 11.5 TFL were the most on the team...also intercepted one pass and forced one fumble...set a career high with 11 tackles against Air Force. 2009: Saw action in 10 contests on the defensive line, totaling 10 tackles. 2008: Played in two games and registered five tackles and a forced fumble before missing the remainder of the season with an injury. 2007: Played in all 13 games at tight end and on special teams...finished the season with 12 catches for 124 yards. 2006: Redshirted. 2005: Played in 11 contests and made one start... saw time on special teams and at tight end.

PERSONAL

Graduate of Carlsbad High School (Carlsbad, Calif.)...San Diego Union Tribune first-team All-San Diego selection at linebacker as a senior...first-team All-CIF selection at tight end...also earned All-Avocado League first-team honors and was first-team All-North County selection...finished his senior season with 80 tackles and three forced fumbles at linebacker, and caught 18 passes for 400 yards and two touchdowns as a tight end...named team MVP...threeyear letterwinner who also lettered in volleyball...son of Vitale and Sili So'oto...married to his wife, Ashley, with

two children, Asofiafia and Ave...Full name: Vitale Ta'aga

Magauli So'oto...last name is pronounced Soh-OH-toe.

So'o	to's 2013 GAM	E-BY-G	AME STAT	ISTICS (A	rizona 9/2	4-10/14)						
Date	Opponent	GP	GS	T	AT	TOT	Sacks	Yds	Int/Yds	PD	FF	FR
9/29	at Tampa Bay	1	0	0	0	0	0.0	0.0	0/0	0	0	0
10/6	CAROLINA					RESE	RVE/INJUREI	LIST				
10/13	at San Francisco	1				RESE	RVE/INJUREI	LIST				
SEASO	N TOTALS	1	0	0	0	0	0.0	0.0	0/0	0	0	0
So'o	to's 2012 GAMI	E-BY-GA	ME STATI	STICS (0	akland 9/2	25-11/6; Gr	een Bay 11/12-12	/11; Washin	ngton 12/19-End	of Season)		
Date	Opponent	GP	GS	Т	AT	TOT	Sacks	Yds	Int/Yds	PD	FF	FR
9/30	at Denver					DII	D NOT PLAY					
10/14	at Atlanta	1	0	0	0	0	0.0	0.0	0/0	0	0	0
10/21	JACKSONVILLE	1	0	0	0	0	0.0	0.0	0/0	0	0	0
10/28	at Kansas City	1	0	0	0	0	0.0	0.0	0/0	0	0	0
11/4	TAMPA BAY	1	0	0	0	0	0.0	0.0	0/0	0	0	0
11/18	at Detroit	1	0	0	0	0	0.0	0.0	0/0	0	0	0
11/25	at N.Y. Giants						INACTIVE					
12/2	MINNESOTA						DID NOT PLAY	1				
12/9	DETROIT					J	DID NOT PLAY	1				
12/23	at Philadelphia						INACTIVE					
12/30	DALLAS						INACTIVE					
SEASO	N TOTALS	5	0	0	0	0	0.0	0.0	0/0	0	0	0
POSTS	EASON											
1/6	SEATTLE						INACTIVE					
DUCTO												
FUSISI	EASON TOTALS	0	0	0	0	0	0.0	0.0	0/0	0	0	0
						0	0.0	0.0	0/0	0	0	0
So'o	to's 2011 GAMI	E-BY-GA	ME STATI	STICS (G	reen Bay)							
So'o Date	to's 2011 GAMI Opponent					ТОТ	Sacks	0.0 Yds	0/0 Int/Yds	O PD	0 FF	0 FR
So'o Date 9/8	to's 2011 GAM Opponent NEW ORLEANS	E-BY-GA	ME STATI	STICS (G	reen Bay)		Sacks INACTIVE					
So'o Date 9/8 9/18	to's 2011 GAME Opponent NEW ORLEANS at Carolina	E-BY-GA	ME STATI	STICS (G	reen Bay)		Sacks INACTIVE INACTIVE					
So'o Date 9/8 9/18 9/25	Opponent NEW ORLEANS at Carolina at Chicago	E-BY-GA GP	ME STATI GS	STICS (6	reen Bay) AT	тот	Sacks Inactive Inactive Inactive	Yds	Int/Yds	PD	FF	FR
So'o Date 9/8 9/18 9/25 10/2	Opponent NEW ORLEANS at Carolina at Chicago DENVER	E-BY-GA	ME STATI	STICS (G	reen Bay)		Sacks INACTIVE INACTIVE INACTIVE 0.0					
Date 9/8 9/18 9/25 10/2 10/9	Opponent NEW ORLEANS at Carolina at Chicago DENVER at Atlanta	E-BY-GA GP	ME STATI GS	STICS (6	reen Bay) AT	тот	Sacks INACTIVE INACTIVE INACTIVE 0.0 INACTIVE	Yds	Int/Yds	PD	FF	FR
Date 9/8 9/18 9/25 10/2 10/9 10/16	Opponent NEW ORLEANS at Carolina at Chicago DENVER at Atlanta ST. LOUIS	E-BY-GA GP 1	ME STATI GS	STICS (6	AT	TOT	Sacks INACTIVE INACTIVE INACTIVE 0.0 INACTIVE INACTIVE	Yds	Int/Yds 0/0	PD	FF 0	FR 0
Date 9/8 9/18 9/25 10/2 10/9 10/16 10/23	Opponent NEW ORLEANS at Carolina at Chicago DENVER at Atlanta ST. LOUIS at Minnesota	E-BY-GA GP	ME STATI GS	STICS (6	reen Bay) AT	тот	Sacks INACTIVE INACTIVE INACTIVE 0.0 INACTIVE INACTIVE 0.0	Yds	Int/Yds	PD	FF	FR
Date 9/8 9/18 9/25 10/2 10/9 10/16 10/23 11/6	Opponent NEW ORLEANS at Carolina at Chicago DENVER at Atlanta ST. LOUIS at Minnesota at San Diego	E-BY-GA GP 1	ME STATI GS 0	STICS (G	AT O	TOT 0	Sacks INACTIVE INACTIVE INACTIVE 0.0 INACTIVE 0.0 INACTIVE	Yds 0.0 0.0	0/0 0/0	PD 0	FF 0	FR 0
Date 9/8 9/18 9/25 10/2 10/9 10/16 10/23 11/6 11/14	Opponent NEW ORLEANS at Carolina at Chicago DENVER at Atlanta ST. LOUIS at Minnesota at San Diego MINNESOTA	GP 1 1	ME STATI	STICS (G	гееп Вау) AT О О	TOT 0 0 1	Sacks INACTIVE INACTIVE INACTIVE 0.0 INACTIVE 0.0 INACTIVE 0.0 INACTIVE 0.0	Yds 0.0 0.0 0.0	0/0 0/0 0/0	PD 0 0 0 0	FF 0 0 0 0	FR 0 0 0 0
Date 9/8 9/18 9/25 10/2 10/9 10/16 10/23 11/6 11/14 11/20	Opponent NEW ORLEANS at Carolina at Chicago DENVER at Atlanta ST. LOUIS at Minnesota at San Diego MINNESOTA TAMPA BAY	E-BY-GA GP 1	ME STATI GS 0	STICS (G	AT O	TOT 0	Sacks INACTIVE INACTIVE INACTIVE 0.0 INACTIVE INACTIVE 0.0 INACTIVE 0.0 O.0	Yds 0.0 0.0	0/0 0/0	PD 0	FF 0	FR 0
Date 9/8 9/18 9/25 10/2 10/9 10/16 10/23 11/6 11/14 11/20 11/24	Opponent NEW ORLEANS at Carolina at Chicago DENVER at Atlanta ST. LOUIS at Minnesota at San Diego MINNESOTA TAMPA BAY at Detroit	GP 1 1 1 1	GS O O O	STICS (6) T 0 1 1	O 0 0 0 0	0 0 1 1	Sacks INACTIVE INACTIVE INACTIVE 0.0 INACTIVE INACTIVE 0.0 INACTIVE 0.0 INACTIVE	0.0 0.0 0.0 0.0	0/0 0/0 0/0 0/0 0/0	PD 0 0 0 0 0 0	FF 0 0 0 0	FR 0 0 0 0 0 0
Date 9/8 9/18 9/25 10/2 10/9 10/16 10/23 11/6 11/14 11/20 11/24 12/4	Opponent NEW ORLEANS at Carolina at Chicago DENVER at Atlanta ST. LOUIS at Minnesota at San Diego MINNESOTA TAMPA BAY at Detroit at N.Y. Giants	GP 1 1	ME STATI	STICS (G	гееп Вау) AT О О	TOT 0 0 1	Sacks INACTIVE INACTIVE INACTIVE O.0 INACTIVE O.0 INACTIVE O.0 INACTIVE O.0 INACTIVE O.0	Yds 0.0 0.0 0.0	0/0 0/0 0/0	PD 0 0 0 0	FF 0 0 0 0	FR 0 0 0 0
Date 9/8 9/18 9/25 10/2 10/9 10/16 10/23 11/6 11/14 11/20 11/24 12/4 12/11	Opponent NEW ORLEANS at Carolina at Chicago DENVER at Atlanta ST. LOUIS at Minnesota at San Diego MINNESOTA TAMPA BAY at Detroit at N.Y. Giants OAKLAND	GP 1 1 1 1	GS O O O	STICS (6) T 0 1 1	O 0 0 0 0	0 0 1 1	Sacks INACTIVE INACTIVE 0.0 INACTIVE 0.0 INACTIVE 0.0 INACTIVE 0.0 INACTIVE 0.0 INACTIVE 0.0	0.0 0.0 0.0 0.0	0/0 0/0 0/0 0/0 0/0	PD 0 0 0 0 0 0	FF 0 0 0 0 0 0	FR 0 0 0 0 0 0
Date 9/8 9/18 9/25 10/2 10/9 10/16 10/23 11/6 11/14 11/20 11/24 12/4 12/11 12/18	Opponent NEW ORLEANS at Carolina at Chicago DENVER at Atlanta ST. LOUIS at Minnesota at San Diego MINNESOTA TAMPA BAY at Detroit at N.Y. Giants OAKLAND at Kansas City	E-BY-GA GP 1 1 1 1 1	GS O O O O O	STICS (6) T 0 0 1 1	O 0 0 0 0	0 0 1 1	Sacks INACTIVE INACTIVE INACTIVE 0.0 INACTIVE 0.0 INACTIVE 0.0 INACTIVE 0.0 INACTIVE	0.0 0.0 0.0 0.0 0.0	0/0 0/0 0/0 0/0 0/0 0/0 0/0	PD 0 0 0 0 0 0 0	FF 0 0 0 0 0 0 0 0	FR 0 0 0 0 0 0 0 0
Date 9/8 9/18 9/25 10/2 10/9 10/16 10/23 11/6 11/14 11/20 11/24 12/4 12/11 12/18 12/25	Opponent NEW ORLEANS at Carolina at Chicago DENVER at Atlanta ST. LOUIS at Minnesota at San Diego MINNESOTA TAMPA BAY at Detroit at N.Y. Giants OAKLAND at Kansas City CHICAGO	E-BY-GA GP 1 1 1 1 1 1	ME STATI GS 0 0 0 0 0	STICS (6) T 0 0 1 1 0	0 0 0 0 0 0 0 0 0 0 0 0 0 0 0 0 0 0 0	0 0 1 1 0 0 2	Sacks INACTIVE INACTIVE O.0	Yds 0.0 0.0 0.0 0.0 0.0 0.0 0.0	0/0 0/0 0/0 0/0 0/0 0/0 0/0 0/0	PD 0 0 0 0 0 0 0 0 0 0 0 0 0 0 0 0 0 0 0	FF 0 0 0 0 0 0 0 0 0 0 0 0 0 0 0 0 0 0	FR 0 0 0 0 0 0 0 0 0
Date 9/8 9/18 9/25 10/2 10/9 10/16 10/23 11/6 11/14 11/20 11/24 12/41 12/18 12/25 1/1	Opponent NEW ORLEANS at Carolina at Chicago DENVER at Atlanta ST. LOUIS at Minnesota at San Diego MINNESOTA TAMPA BAY at Detroit at N.Y. Giants OAKLAND at Kansas City	E-BY-GA GP 1 1 1 1 1	GS O O O O O	STICS (6) T 0 0 1 1	O 0 0 0 0	0 0 1 1	Sacks INACTIVE INACTIVE INACTIVE 0.0 INACTIVE 0.0 INACTIVE 0.0 INACTIVE 0.0 INACTIVE	0.0 0.0 0.0 0.0 0.0	0/0 0/0 0/0 0/0 0/0 0/0 0/0	PD 0 0 0 0 0 0 0	FF 0 0 0 0 0 0 0 0	FR 0 0 0 0 0 0 0 0

VIC SO'OTO

So'c	Carata's 2011 GAME-BY-GAME STATISTICS (Green Bay) (Continued)												
POSTS	SEASON												
Date	Opponent	GP	GS	T	AT	TOT	Sacks	Yds	Int/Yds	PD	FF	FR	
1/15	N.Y. GIANTS						INACTIVE						
POSTS	EASON TOTALS	0	0	0	0	0	0.0	0.0	0/0	0	0	0	

So'oto's CAREER TOTALS												
Year	Team	GP	GS	T	AT	TOT	Sacks	Yds	Int/Yds	PD	FF	FR
2011	Green Bay	7	0	6	0	6	1.0	11.0	0/0	0	0	0
2012	G.B./Oak/Was	5	0	0	0	0	0.0	0.0	0/0	0	0	0
2013	Arizona	1	0	0	0	0	0.0	0.0	0/0	0	0	0
NFL TO	TALS	13	0	6	0	6	1.0	11.0	0/0	0	0	0

Career Special Teams Tackles (2): 1 in '12, 1 in '11.

REGULAR-SEASON SINGLE-GAME HIGHS:

Total Tackles: 2, twice, last vs. Detroit, 1/1/12; Solo Tackles: 2, twice, last vs. Detroit, 1/1/12; Sacks: 1, vs. Detroit, 1/1/12; Sack yards: 11.5. vs. Detroit, 1/1/12.



MATT SPAETH TE

HEIGHT: 6-7 WEIGHT: 260 COLLEGE: Minnesota BORN: Nov. 24, 1983

receptions.

BIRTHPLACE: St. Michael, Minn. HOW ACQUIRED: FA-'13 NFL EXPERIENCE: 8th year

[95-58/7-6]: Activated from the team's Reserve/Injured; Designated for Return List on December 7, 2013...placed on the team's Reserve/Injured; Designated for Return List due to a foot injury on September 3, 2013...signed a two-year contract with the Steelers on March 18, 2013...released by the Chicago Bears on March 13, 2013...signed a three-year contract as an unrestricted free agent with the Bears on July 29, 2011...signed his one-year restricted free agent tender with the Steelers on April 15, 2010... originally drafted by the Steelers in the third round [77th overall] of the 2007 NFL Draft.

2013 (4-2)(Pit): Played in four games with two starts... saw action in his first game of the season 12/8 vs. Miami...recorded one reception on the season, an 11-yard touchdown on 12/22 at Green Bay...activated from the team's Reserve/Injured; Designated for Return List on December 7, 2013...placed on the team's Reserve/Injured; Designated for Return List due to a foot injury on September 3, 2013.

 12/22 at Green Bay: Recorded an 11-yard touchdown reception late in the third quarter, his first and only reception of the season. 2012 (16-8)(Chi): Saw action in all 16 games with eight starts...finished the season with six receptions for 28 yards and one touchdown.

- receptions for 28 yards and one touchdown.
 11/11 vs. Houston: Recorded a season-high three
- 11/25 vs. Minnesota: Recorded a 13-yard receiving touchdown on his only reception of the game.

[15-8](Chi): Played in 15 games, making eight starts...recorded seven receptions for 50 yards and two touchdowns.

- 9/11 vs. Atlanta: Recorded two receptions for seven yards in his Bears' debut, including a one-yard touchdown reception.
- 11/7 at Philadelphia: Had two receptions for 13 yards...recorded a five-yard touchdown reception, his second of the season.
- 11/20 vs. San Diego: Tied a season-high with 13 receiving yards.

2010 [14-13/3-2](Pit): Saw action in 14 regularseason games, making 13 starts...inactive two games because of a concussion (11/28 at Buffalo and 12/5 at Baltimore)...recorded nine receptions for 80 yards with one receiving touchdown...started two-of-

MATT SPAETH

three postseason contests, one of those being Super Bowl XLV, where he recorded a nine-yard reception.

- 9/26 at Tampa Bay: Started his third game of the season at fullback...helped block for a Steelers' rushing attack that gained 201 yards...helped block for RB Rashard Mendenhall to have 143 yards rushing.
- 10/31 at New Orleans: Caught his first two passes of the season for 21 yards.
- 11/21 vs. Oakland: Had two receptions for 16 yards... helped block for the Steelers' offense to gain a season-high 431 yards of total offense.
- 12/12 vs. Cincinnati: Started in place of injured TE Heath Miller...had one catch for four yards.
- 12/19 vs. N.Y. Jets: Started at TE in place of the injured Miller...had a season-high three catches for 27 yards with one receiving touchdown, a nine-yard strike from QB Ben Roethlisberger midway through the second quarter.
- ◆ 1/2 at Cleveland: Recorded one special teams tackle.
- Super Bowl XLV 2/6 vs. Green Bay: Made his sixth career postseason start at TE...caught one pass for nine yards.

2009 (16-8)(Pit): Saw action in all 16 games, making eight starts...recorded five receptions for 25 yards with one touchdown.

- 9/20 at Chicago: Caught two passes for 10 yards with one touchdown...caught a one-yard touchdown in the first quarter to give the Steelers a 7-0 lead.
- 9/27 at Cincinnati: Had one reception for seven yards.
- ◆ 11/15 vs. Cincinnati: Caught one pass for one-yard.
- 11/22 at Kansas City: Recorded one reception for seven yards.

2008 [16-13/3-3] (Pit): Played in all 16 games, making a career-high 13 starts...set career-highs in receptions (17) and receiving yards (136)... started all three postseason contests.

- 9/7 vs. Houston: Caught one pass for six yards.
- 9/29 vs. Baltimore: Recorded one special teams tackle.
- 10/19 at Cincinnati: Registered one reception for six yards.
- ◆ 11/3 at Washington: Caught one pass for six yards.
- 11/9 vs. Indianapolis: Set a career-high in receptions [6] for 53 yards...added a season-long 13-yard reception.

- 11/16 vs. San Diego: Tied his career high with six receptions...posted a career-high 55 receiving yards.
- 11/30 at New England: Caught one pass for four yards.
- 12/7 vs. Dallas: Recorded one reception for six yards.
- Super Bowl XLIII 2/1 vs. Arizona: Started at TE as part of a two tight end formation...caught one pass for six yards.

2007 [14-6/1-1] (Pit): Saw action in 14 games, making six starts as a rookie...inactive due to a thigh injury for two games (9/23 vs. San Francisco and 9/30 at Arizona)...recorded five receptions for 34 yards with a career-high three receiving touchdowns...started the lone postseason contest.

- 9/9 at Cleveland: Saw action in his first NFL game... his first career catch was a five-yard touchdown.
- 9/16 vs. Buffalo: Started his first career game...registered his second career touchdown, a one-yarder.
- 10/21 at Denver: Saw extensive action at tight end... caught a 13-yard touchdown pass, his third of the season.
- AFC Wild Card Game 1/5 vs. Jacksonville: Made his first career postseason start...finished with one catch for seven yards.

Saw action in 47 games with 44 starts... COLLEGE won the 2006 John Mackey Award, given annually to the nation's top tight end...holds school records for tight ends with 109 receptions for 1,291 yards...added 12 receiving touchdowns...majored in marketing. 2006: An All-Big Ten Conference first-team selection and was honored by the league as the recipient of the Sportsmanship Award...won the team's Bronko Nagurski MVP Award...started 11 games, missing one due to a shoulder injury...finished second on the team with 47 receptions for 564 yards and four touchdowns... was not called for any penalties the entire season...22of-47 receptions went for first downs and had eight receptions of 20+ yards. 2005: An All-Big Ten Conference first-team selection...winner of the school's scholar athlete award...started all 12 games...finished third on the team with 26 receptions for 333 yards and four touchdowns. 2004: Named Academic All-Big Ten Conference and added honorable mention All-Big Ten accolades...named Minnesota's Scholar-Athlete... started 11-of-12 games...finished third on the team with 24 receptions for 298 yards and four touchdowns.

MATT SPAETH

2003: Named Academic All-Big Ten Conference selection and Minnesota's Scholar-Athlete...earned All-Big Ten Conference Freshman Team honors from *The Sporting News...*saw action in 12 games, making 10 starts... had 12 receptions for 96 yards. 2002: Redshirted.

Attended St. Michael-Albertville High PERSONAL School (Albertville, Minn.)...first-team All-Metro pick by the Minnesota High School Coaches Association, the Minneapolis Star Tribune and KARE 11-TV as a senior...twice earned all-county and allconference accolades...named the defensive MVP of the 1999 3-A state championship game and was also named defensive MVP of his conference...made 22 receptions for 294 yards and three touchdowns his senior season...registered 203 tackles, eight interceptions and five forced fumbles on defense...earned three letters as a center on the basketball team and named all-conference three times...averaged 30 points and 13 rebounds per game his senior season...son of Terri and Ken Spaeth...father was a tight end at Nebraska (1975-77) and was chosen in the fifth round of the 1978 NFL Draft by the Buffalo Bills...Full name: Matt Spaeth.

	Spaeti	h's 2013	GAME-BY-G/	AME STATISTICS
--	--------	----------	------------	----------------

Date	Opponent	GP	GS	Rec	Yds	Avg	Lg	TD
9/8-11/	28 RESERVE	/INJU	RED;	DES	IGNAT	ED FOR	RET	JRN
12/8	MIAMI	1	0	0	0	0.0	0	0
12/15	CINCINNATI	1	1	0	0	0.0	0	0
12/22	at Green Bay	1	1	1	11	11.0	11t	1
12/29	CLEVELAND	1	0	0	0	0.0	0	0
SEASON	N TOTALS	4	2	1	11	11.0	11t	1

Spaeth's 2012 GAME-BY-GAME STATISTICS

Date	Opponent	GP	GS	Rec	Yds	Avg	Lg	TD
9/9	INDIANAPOLIS	1	0	0	0	0.0	0	0
9/13	at Green Bay	1	1	1	4	4.0	4	0
9/23	ST. LOUIS	1	1	0	0	0.0	0	0
10/1	at Dallas	1	1	0	0	0.0	0	0
10/7	at Jacksonville	1	1	0	0	0.0	0	0
10/22	DETROIT	1	1	0	0	0.0	0	0
10/28	CAROLINA	1	1	0	0	0.0	0	0
11/4	at Tennessee	1	0	0	0	0.0	0	0
11/11	HOUSTON	1	0	3	4	1.3	5	0
11/19	at San Francisco	1	0	0	0	0.0	0	0
11/25	MINNESOTA	1	0	1	13	13.0	13t	1
12/2	SEATTLE	1	1	0	0	0.0	0	0
12/9	at Minnesota	1	0	0	0	0.0	0	0
12/16	GREEN BAY	1	0	0	0	0.0	0	0
12/23	at Arizona	1	0	0	0	0.0	0	0
12/30	at Detroit	1	1	1	7	7.0	7	0
CEACU	2 IATOT I	16	Ω	c	20	17	12+	- 1

Spa	eth's 2011 GAN	ΛΕ-Β	Y-GA	ME S	TATIST	ICS		
Date	Opponent	GP	GS	Rec	Yds	Avg	Lg	TD
9/11	ATLANTA	1	1	3	7	3.5	6	1
9/18	at New Orleans	1	1	0	0	0.0	0	0
9/25	GREEN BAY	1	0	0	0	0.0	0	0
10/2	CAROLINA			I	NACTI	VE		
10/10	at Detroit	1	0	1	8	8.0	8	0
10/16	MINNESOTA	1	1	0	0	0.0	0	0
10/23	at Tampa Bay	1	0	0	0	0.0	0	0
11/7	at Philadelphia	1	0	2	13	6.5	8	1
11/13	DETROIT	1	1	0	0	0.0	0	0
11/20	SAN DIEGO	1	1	1	13	13.0	13	0
11/27	at Oakland	1	1	1	9	9.0	9	0
12/4	KANSAS CITY	1	0	0	0	0.0	0	0
12/11	at Denver	1	0	0	0	0.0	0	0
12/18	SEATTLE	1	1	0	0	0.0	0	0
12/25	at Green Bay	1	0	0	0	0.0	0	0
1/1	at Minnesota	1	1	0	0	0.0	0	0
SEASOI	N TOTALS	15	8	7	50	7.1	13	2

Spac	eth's 2010 GAN	ME-B	Y-GA	ME S	TATIS	TICS		
Date	Opponent	GP	GS	Rec	Yds	Avg	Lg	TD
9/12	ATLANTA	1	1	0	0	0.0	0	0
9/19	at Tennessee	1	1	0	0	0.0	0	0
9/26	at Tampa Bay	1	1	0	0	0.0	0	0
10/3	BALTIMORE	1	1	0	0	0.0	0	0
10/17	CLEVELAND	1	1	0	0	0.0	0	0
10/24	at Miami	1	1	0	0	0.0	0	0
10/31	at New Orleans	1	1	2	21	10.5	12	0
11/8	at Cincinnati	1	1	1	12	12.0	12	0
11/14	NEW ENGLAND	1	1	0	0	0.0	0	0
11/21	OAKLAND	1	1	2	16	8.0	8	0
11/28	at Buffalo			- 1	NACT	IVE		
12/5	at Baltimore			- 1	NACT	IVE		
12/12	CINCINNATI	1	1	1	4	4.0	4	0
12/19	N.Y. JETS	1	1	3	27	9.0	13	1
12/23	CAROLINA	1	1	0	0	0.0	0	0
1/2	at Cleveland	1	0	0	0	0.0	0	0

POSTS	SEASON							
1/15	BALTIMORE	1	0	0	0	0.0	0	0
1/23	N.Y. JETS	1	1	0	0	0.0	0	0
2/6	vs. Green Bay	1	1	1	9	9.0	9	0
POSTS	EASON TOTALS	3	2	1	9	9.0	9	0

TD 0

14 13 9 80 8.9 13 1

SEASON TOTALS

Spai	etn's 2009 G/	(ME-R)	-U/	IME 2	IAII9I	102	
Date	Opponent	GP	GS	Rec	Yds	Avg	L
9/10	TENNESSEE	1	1	0	0	0.0	- (
9/20	at Chicago	1	0	2	10	5.0	
9/27	at Cincinnati	1	0	1	7	7.0	- 7
10/4	SAN DIEGO	1	1	0	0	0.0	- (
10/11	at Detroit	1	1	Π	n	nη	- 1

9/27	at Cincinnati	1	0	1	7	7.0	7	0
10/4	SAN DIEGO	1	1	0	0	0.0	0	0
10/11	at Detroit	1	1	0	0	0.0	0	0
10/18	CLEVELAND	1	0	0	0	0.0	0	0
10/25	MINNESOTA	1	0	0	0	0.0	0	0
11/9	at Denver	1	1	0	0	0.0	0	0
11/15	CINCINNATI	1	1	1	1	1.0	1	0
11/22	at Kansas City	1	1	1	7	7.0	7	0
11/29	at Baltimore	1	0	0	0	0.0	0	0
12/6	OAKLAND	1	1	0	0	0.0	0	0

MATT SPAETH

Spa	eth's 2009 G/	ME-B	Y-GA	ME S	TATIST	ICS (Con	tinue	1)
Date	Opponent	GP	GS	Rec	Yds	Avg	Lg	TD
12/10	at Cleveland	1	1	0	0	0.0	0	0
12/20	GREEN BAY	1	0	0	0	0.0	0	0
12/27	BALTIMORE	1	0	0	0	0.0	0	0
1/3	at Miami	1	0	0	0	0.0	0	0
SEASO	N TOTALS	16	8	5	25	5.0	9	1
Spat	Spaeth's 2008 GAME-BY-GAME STATISTICS							

Opul	ZUUU UNI	IL D	un	III C	IAIIOI	100		
Date	Opponent	GP	GS	Rec	Yds	Avg	Lg	TD
9/7	HOUSTON	1	0	1	6	6.0	6	0
9/14	at Cleveland	1	1	0	0	0.0	0	0
9/21	at Philadelphia	1	1	0	0	0.0	0	0
9/29	BALTIMORE	1	1	0	0	0.0	0	0
10/5	at Jacksonville	1	1	0	0	0.0	0	0
10/19	at Cincinnati	1	0	1	6	6.0	6	0
10/26	N.Y. GIANTS	1	1	0	0	0.0	0	0
11/3	at Washington	1	0	1	6	6.0	6	0
11/9	INDIANAPOLIS	1	1	6	53	8.8	13	0
11/16	SAN DIEGO	1	1	6	55	9.2	11	0
11/20	CINCINNATI	1	1	0	0	0.0	0	0
11/30	at New England	1	1	1	4	4.0	4	0
12/7	DALLAS	1	1	1	6	6.0	6	0
12/14	at Baltimore	1	1	0	0	0.0	0	0
12/21	at Tennessee	1	1	0	0	0.0	0	0
12/28	CLEVELAND	1	1	0	0	0.0	0	0
SEASO	N TOTALS	16	13	17	136	8.0	13	0

POSTS	SEASON							
1/11	SAN DIEGO	1	1	0	0	0.0	0	0
1/18	BALTIMORE	1	1	0	0	0.0	0	0
2/1	vs. Arizona	1	1	1	6	6.0	6	0
POSTS	EASON TOTALS	3	3	1	6	6.0	6	0

Spai	eth's 2007 GAN	AE-B	Y-G <i>i</i>	AME S	TATIS	TICS		
Date	Opponent	GP	GS	Rec	Yds	Avg	Lg	TD
9/9	at Cleveland	1	0	1	5	5.0	5	1
9/16	BUFFALO	1	1	2	10	5.0	9	1
9/23	SAN FRANCISCO			I	NACT	IVE		
9/30	at Arizona			ı	NACT	IVE		
10/7	SEATTLE	1	0	0	0	0.0	0	0
10/21	at Denver	1	0	1	13	13.0	13t	1

Spa	e th's 2007 GAN	IE-B'	Y-GA	ME S	TATIST	ICS (Coi	ntinued	1)
Date	Opponent	GP	GS	Rec	Yds	Avg	Lg	TD
10/28	at Cincinnati	1	0	0	0	0.0	0	0
11/5	BALTIMORE	1	0	0	0	0.0	0	0
11/11	CLEVELAND	1	1	0	0	0.0	0	0
11/18	at N.Y. Jets	1	1	1	6	6.0	6	0
11/26	MIAMI	1	0	0	0	0.0	0	0
12/2	CINCINNATI	1	1	0	0	0.0	0	0
12/9	at New England	1	1	0	0	0.0	0	0
12/16	JACKSONVILLE	1	0	0	0	0.0	0	0
12/20	at St. Louis	1	0	0	0	0.0	0	0
12/30	at Baltimore	1	1	0	0	0.0	0	0
SEASON	N TOTALS	14	6	5	34	6.8	13t	3

	AR SEASON			_	V. I.			
Year	Team	GP	65	Rec	Yds	Avg	Lg	TD
2007	Pittsburgh	14	6	5	34	6.8	13t	3
2008	Pittsburgh	16	13	17	136	8.0	13	0
2009	Pittsburgh	16	8	5	25	5.0	9	1
2010	Pittsburgh	14	13	9	80	8.9	13	1
2011	Chicago	15	8	7	50	7.1	13	2
2012	Chicago	16	8	6	28	4.7	13t	1
2013	Pittsburgh	4	2	1	11	11.0	11t	1
NFL To	tals	95	58	50	364	7.3	13t	9
Steele	rs Totals	64	42	37	286	7.7	13t	6

Spaeth's CAREER TOTALS

Career Special Teams Tackles (2): 1 in '08 and 1 in '10.

Additional Statistics: Recovered one fumble on special teams 11/15/09 vs. Cincinnati and one 1/1/12 at Minnesota.

POSTS	EASON							
2007	Pittsburgh	1	1	1	7	7.0	7	0
2008	Pittsburgh	3	3	1	6	6.0	6	0
2010	Pittsburgh	3	2	1	9	9.0	9	0
NFL To	tals	7	6	3	22	7.3	9	0

REGULAR-SEASON SINGLE-GAME HIGHS:

Receptions: 6, twice, last vs. San Diego, 11/16/08; Yards: 55, vs. San Diego, 11/16/08; Avg. {Min. 4 Rec.}: 9.2, vs. San Diego, 11/16/08; Long: 13, five times, last vs. Minnesota, 11/25/12; Touchdowns: 1, nine times, last at Green Bay, 12/22/13.



SEAN SPENCE LB

HEIGHT: 5-11 WEIGHT: 231 COLLEGE: Miami BORN: June 7, 1990 BIRTHPLACE: Miami, Fla. HOW ACQUIRED: D3-'12 (#86) NFL EXPERIENCE: 3rd year

(0-0/0-0): Placed on the team's Physically Unable to Perform (PUP) List on August 25, 2013 and missed the entire 2013 season...placed on the team's Reserve/Injured List on August 31, 2012 with a knee injury and missed the entire 2012 season... drafted by the Steelers in the third round (86th overall) of the 2012 NFL Draft.

Started 40-of-47 games at Miami, 39 at weak-side outside linebacker and the 2011 Georgia Tech contest at middle linebacker...ranks 11th in school history with 318 tackles (170 solo) that included 10.5 sacks for minus-87 yards and 47.0 stops for losses totaling 164 yards...caused four fumbles, recovered another, deflected nine passes and had a seven-uard interception return for a touchdown...became the first Hurricane to record 100 tackles in consecutive seasons (111 in 2010 and 106 in 2011) since 2003 [Jonathan Vilma made 133 stops in 2002 and 127 in 2003)...is just one of six Hurricanes to ever record 100 tackles at least twice in a career...majored in general studies. 2011: Earned All-American fourth-team honors from Phil Steele, as the Butkus Award semifinalist was the recipient of the team's Captain's Award and Jack Hardin Most Outstanding Player Award...earned All-Atlantic Coast Conference first-team honors from the Atlantic Coast Sports Media Association...started the team's final 11 games, including 10 at weak-side outside linebacker and at middle linebacker vs. Georgia Tech... led the team with 106 tackles (54 solo), three sacks for minus 23 yards and a team-high 14 stops for losses of 39 yards, as that total ranked second in the league and tied for 30th in the nation...finished fourth in the ACC with an average of 9.64 tackles per game...also caused a fumble and deflected one pass...registered at least 10 tackles in six games. 2010: The team's Most Valuable Player earned second-team All-ACC honors from the Atlantic Coast Sports Media Association...one of seven Hurricanes to start all 13 games, the junior weak-side linebacker finished second on the team and fifth in the conference with a career-high 111 tackles (59 solo) that included 2.5 sacks for minus 21 yards...paced the Hurricanes and ranked fourth in the league with a career-high

17.0 stops for losses of 61 yards for a team that ranked 22nd in the nation in total defense (323.31 ypg)...caused two fumbles, recovered another and deflected six passes. 2009: Started seven of the ten games he appeared in...finished with 36 tackles (19 solo)...credited with three sacks for minus 28 yards, 6.5 stops for losses of 33 yards and a quarterback pressure. 2008: A Freshman All-American selection by The Sporting News and College Football News...named the Atlantic Coast Conference Defensive Rookie of the Year by the Atlantic Coast Sports Media Association...started the last nine games, finishing third on the team with 65 tackles (38 solo) that included two sacks and a team-high 9.5 stops for losses of 31 yards...also caused a fumble and deflected a pass, scoring on a seven-yard interception return during his first career start, vs. Florida State, adding 10 tackles vs. the Seminoles...caused a fumble in the final moments of regulation vs. Virginia.

Attended Northwestern High School PERSONAL (Miami, Fla.)...was a four-star prospect, rated 13th among the nation's outside linebackers by Rivals.com, as that recruiting service placed him on their Florida Top 24 squad...Scout.com also regarded the 194-pound prep senior as a four-star recruit and rated him the fifth-best weak-side linebacker in the country...moved into the starting lineup as a sophomore, picking off a pair of passes while recording 96 tackles... during his junior campaign, the team compiled a 15-0 record, with the linebacker leading the state with 197 tackles that included 10 stops behind the line of scrimmage while picking off two more passes...in 2007, the team's national championship campaign, Spence delivered 123 tackles with two interceptions and three sacks...rated the second-best outside linebacker in the country by ESPN and earned All-American honors from Prep State...added all-state accolades from the Florida Sportswriters Association and ranked sixth on the Miami Herald South Florida Top 25...selected to the Atlanta Journal-Constitution Super Southern 100 team, he competed in the inaugural Under-Armour All-Star game...son of Crystal and Samuel Spence...has one daughter, Summer Joy...Full Name: Sean Ryan Christopher Spence.



SHAUN SUISHAM K

HEIGHT: 6-0 WEIGHT: 200 COLLEGE: Bowling Green BORN: Dec. 29, 1981 BIRTHPLACE: Wallaceburg, Ontario, Canada HOW ACQUIRED: FA-'10 NFL EXPERIENCE: 10th year

(112-0/7-0): Re-signed to a four-year contract with the Steelers on July 29, 2011...signed by the Steelers on November 16, 2010...released by the St. Louis Rams on August 17, 2010...signed by the Rams on August 13, 2010...released by the Cleveland Browns on June 17, 2010... signed by the Browns on May 18, 2010...signed by the Dallas Cowboys on December 21, 2009...released by the Washington Redskins on December 8, 2009...added to the Redskins' 53-man roster on December 2, 2006...signed to the Redskins' practice squad on November 26, 2006...released by the 49ers on October 31, 2006...signed to the San Francisco 49ers' practice squad on October 24, 2006...released from the Cowboys' practice squad on October 17, 2006... signed to the Cowboys' practice squad on October 14, 2006...released by the Cowboys on October 12, 2006... re-signed with the Cowboys on December 26, 2005... released by the Cowboys on November 19, 2005... promoted to the Cowboys' 53-man roster on October 24, 2005...re-signed to the Cowboys' practice squad on October 18, 2005...released by the Cowboys on October 11, 2005...signed to the Cowboys' practice squad on September 5, 2005...released by the Steelers on August 29, 2005...originally signed with the Steelers as an undrafted rookie free agent on April 28, 2005.

2013 (16-0)(Pit): Saw action in all 16 games...made a career-high 30 field goals, which tied for the third-most made in a single season in franchise history...his 93.8 field goal percentage was the best by a Steeler (min. 15 attempts) in any regular season...recorded two special teams tackles 11/3 at New England, 12/22 at Green Bay, and one, 10/13 at N.Y. Jets, 11/17 vs. Detroit and 12/8 vs. Miami.

- 9/29 vs. Minnesota (London): Kicked in his 100th career game...was a perfect 2-for-2 on FGs and 3-for-3 on PATs.
- 10/13 at N.Y. Jets: Connected on all four attempts [46, 33, 48, 32]...has now made 42 of his last 43 attempts under 50 yards.
- 10/20 vs. Baltimore: Named AFC Special Teams Player of the Week...connected on a 42-yard field goal with no time remaining in the fourth quarter to

give the Steelers a 19-16 win...marked the eighth game-winning field goal of his career and sixth as a Steeler...was a perfect 4-of-4 in the game and 14-of-14 on the season...the 14 consecutive makes to start the season is a personal best.

- 10/27 at Oakland: Connected on a 47-yard field goal, extending his career-best streak to 19 made field goals between 40-49 yards...made the first field goal he attempted, which marked the 16th straight field goal he made (dating back to last season) and tied for the longest streak of his career, including the postseason [16, 1/1/12 10/11/12].
- 11/10 vs. Buffalo: Connected on all three attempts (36, 37, 23) and both PATs.
- 11/17 vs. Detroit: Made all three attempts (25, 34, 21) and all four PATs.
- 12/8 vs. Miami: Forced his first career fumble on special teams.
- 12/15 vs. Cincinnati: Connected on all three attempts (25, 45, 26).
- 12/22 at Green Bay: Tied career highs with five made extra points and five extra points attempted.

2012 [16-0] (Pit): Was 28-of-31 on field goals...the 28 field goals made were the second-most of his career...his 90.3% success rate on field goals was the second-highest in team history (Min. 30 attempts) in a single season...tied a career-long with a 52-yard field goal at Tennessee...made 15 straight field goals, which tied for the longest streak of his career...made three game-winning field goals (Week 5, 10 and 13)...earned AFC Special Teams Player of the Week honors twice (Week 5 and 13)... moved into 12th place on the Steelers' all-time scoring list...added a career high with 29 touchbacks.

- 9/16 vs. N.Y. Jets: Connected on both attempts from 45 yards...made two field goals of 40+ yards for the first time since 10/23/11 at Arizona.
- 10/7 vs. Philadelphia: Named AFC Special Teams Player of the Week for his Week 5 performance and for the first time since Week 9 of the 2007 season while playing for the Washington Redskins...made all three attempts (20, 34, 34)...nailed a 34-yarder as time expired to

SHAUN SUISHAM

- give the Steelers a 16-14 victory...marked his fifth game-winning field goal and third as a Steeler...last came on 9/25/11 at Indianapolis (38 yards).
- 10/11 at Tennessee: Was three-of-four on field goal attempts, suffering his first miss of the season... made a 52-yarder in the fourth quarter to tie his career long (at St. Louis 12/24/06).
- 10/21 at Cincinnati: Made all three attempts (42, 47, 42), marking the first time that he made at least three field goals of 40+ yards in the same game since 11/28/10 at Buffalo (4-4).
- 11/4 at N.Y. Giants: Connected on his only attempt (30 yards) as the halftime whistle sounded to cut the Giants' lead to 14:10.
- ◆ 11/12 vs. Kansas City: Connected on a 23-yard field goal with 14:05 remaining in overtime to give the Steelers a 16-13 victory...marked the sixth gamewinning field goal of his career, second of this season and fourth as a member of the Steelers...connected on all three attempts (35, 31, 23)...surpassed 600 total career points...added a special teams stop.
- 12/2 at Baltimore: Named AFC Special Teams Player of the Week for his Week 13 performance...marked the second time this season that he won the award, a career first...connected on a 42-yard field goal as time expired to give the Steelers a 23-20 win... marked the seventh game-winning field goal of his career, third this season and fifth as a Steeler...connected on all three attempts, extending his streak to 13 straight field goals made.
- 12/16 at Dallas: Connected on his only attempt of the game (32 yards), which gives him 15 consecutive field goals made...tied the longest streak of his career (15, 12/28/08 thru 11/22/09 with Washington).
- 12/23 vs. Cincinnati: Connected on a 40-yard field goal in the third quarter to tie the game 10-10.
- 12/30 vs. Cleveland: Connected on his only attempt of the game (41 yards)...finished the season a perfect 19-for-19 on FGs between 30-49 yards.
- 2011 [16-0/1-0](Pit): Played in all 16 games, including the lone postseason contest...finished 23-of-31 (.742) on FGs and a perfect 36-for-36 on PATs for a total of 105 points...moved into second place for the most points scored (82) at Heinz Field.
- 9/25 at Indianapolis: Finished a perfect 2-for-2 on PATs and 3-for-4 on FGs...hit the game-winning field goal from 38 yards out with four seconds left in the

- game, marking his fourth career game-winning field goal and second with the Steelers (first of 2011)... it marked his first game-winning field goal in regulation...tied his then career-high as a member of the Steelers with a 48-yard field goal...added one special teams tackle.
- 10/2 at Houston: Made a 26-yard field goal to tie the game 10-10 in the fourth quarter.
- 10/9 vs. Tennessee: Was a perfect 5-for-5 on PATs (both career-highs) and 1-for-1 on FGs...added one special teams tackle.
- 10/16 vs. Jacksonville: Kicked in his 70th career game...finished a perfect 2-for-2 on PATs and 1-for-1 on FGs...added one special teams tackle.
- 10/23 at Arizona: Was a perfect 3-for-3 on PATs and 3-for-3 on FGs for 12 points...made field goals of 39, 41 and 42 yards...surpassed 100 career points as a Steeler.
- 11/27 at Kansas City: Was a perfect 1-for-1 on PATs and 2-for-2 on FGs...connected from 21 yards out in the second quarter and from 49 yards out as halftime expired.
- 12/4 vs. Cincinnati: Connected on five PATs to give him 73 career points at Heinz Field, tying Kris Brown (73) for the second-most points scored at Heinz Field during the regular season.
- 12/19 at San Francisco: Booted a 51-yard field goal, his longest as a Steeler at the time.
- AFC Wild Card Game 1/8 at Denver: Was a perfect 3-for-3 on FGs and 2-for-2 on PATs for a total of 11 points.
- [7-0/3-0] (Pit): Signed by the Steelers on November 16th...kicked in the final seven regular-season games and all three postseason contests...was 14-of-15 in FGs and a perfect 19-for-19 on PATs for 61 points in the regular season... finished the postseason 3-of-5 on FGs and 9-for-9 on PATs for 18 points...connected on his first 10 field goal attempts after he joined the team in November.
- 11/21 vs. Oakland: Was a perfect 5-of-5 on PATs (both career highs).
- 11/28 at Buffalo: Finished 4-for-4 on FGs and 1-for-1 on PATs for 13 points...connected on FGs from 41, 45, 46 and 48 yards...had one special teams tackle.
- 12/5 at Baltimore: Finished 2-for-2 on FGs and 1-for-1 on PATs for seven points...booted a 45-yard field goal on the Steelers' first drive of the second half... added a 19-yard field goal early in the fourth quarter...

SHAUN SUISHAM

handled the punting duties the final three quarters after P Daniel Sepulveda suffered an ACL injury... punted three times and averaged 38.3 yards per punt.

- 12/12 vs. Cincinnati: Finished a perfect 3-for-3 on FGs and 2-for-2 on PATs for 11 points...booted a 41-yard field goal in the fourth quarter.
- 12/19 vs. N.Y. Jets: Booted a 42-yard field goal late in the first half, marking his 15th straight field goal made between 40-49 yards.
- 12/23 vs. Carolina: Finished a perfect 3-for-3 on PATs and was 2-for-3 on FGs...missed from 41 yards out seconds before halftime, which snapped his streak of 15 consecutive field goals made between 40-49 yards.
- 1/2 at Cleveland: Was a perfect 5-for-5 on PATs (both career highs) and 2-for-2 on FGs.
- AFC Divisional Game 1/15 vs. Baltimore: Kicked in his fourth career playoff contest (first two were with the Washington Redskins and third was with the Dallas Cowboys)...was 1-for-2 on FGs and was a perfect 4-for-4 on PATs for seven points.
- AFC Championship Game 1/23 vs. N.Y. Jets: Was 1-for-1 on FGs and was a perfect 3-for-3 on PATs for six points.
- Super Bowl XLV 2/6 vs. Green Bay: Was 1-for-2 on FGs and was a perfect 2-for-2 on PATs for five points.

[14-0/2-0][Dal/Was]: Was 20-for-24 on FGs and 25-of-26 on PATs...played in 12 games for the Washington Redskins, going 18-for-21 before being released...played for the Cowboys in the final two regular-season games and the two postseason games...went 2-for-3 on FGs in the regular season... went 3-for-5 in the postseason.

2008 [16-0](Was): Kicked in all 16 games for the Redskins...was 26-for-36 on FGs and 25-for-25 on PATs.

2007 [16-0/1-0] [Was]: Kicked in all 16 games and in the lone postseason contest for the Redskins...was 29-for-35 on FGs and 29-for-30 on PATs... had career highs in FGs (29), FG attempts (35), PATs made (29) and PAT attempts (30).

[8-0] [Was/Dal]: Kicked in three games for the Cowboys and five for the Redskins...was 9-for-11 on FGs and 14-for-14 on PATs...was 1-for-2 and 2-for-2 on PATs for the Cowboys...was 8-for-9 on FGs and 12-for-12 on PATs for the Redskins.

(3-0)(Dal): Kicked in three games for the Cowboys...was 3-for-4 on FGs and 8-for-8 on PATs.

Left Bowling Green as the school's all-time leading scorer (361 points), while also holding the Falcons record with 45 career field goals and notching 31 touchbacks on kickoffs...earned second team All-MAC honors as a senior...finished 12th in the nation in scoring with a 9.3 points-per-game average... was a Lou Groza Award semifinalist after setting the all-time NCAA I-A record for extra points made (226-233).

PERSONAL Graduated from Wallaceburg, Ontario, Secondary School after being named the 1999 Conference Offensive MVP, setting school and Ontario field goal records...son of Wendy and Rick Suisham...married to Erin, with two daughters, Sienna and Stella...Full name: Shaun Christopher Suisham.

Suis	ham's 2013 G	AME-BY	/-GAME S	TATISTI	CS							
SCORIN	1G											
Date	Opponent	G	FG	FGA	Pct	Lg	Blk	XP	XPA	Pct	Blk	Pts
9/8	TENNESSEE	1	0	0	.000	0	0	1	1	1.00	0	1
9/16	at Cincinnati	1	1	1	1.00	44	0	1	1	1.00	0	4
9/22	CHICAGO	1	3	3	1.00	44	0	2	2	1.00	0	11
9/29	vs. Minnesota	1	2	2	1.00	28	0	3	3	1.00	0	9
10/13	at N.Y. Jets	1	4	4	1.00	48	0	1	1	1.00	0	13
10/20	BALTIMORE	1	4	4	1.00	42	0	1	1	1.00	0	13
10/27	at Oakland	1	1	3	.333	47	0	1	1	1.00	0	4
11/3	at New England	1	1	1	1.00	30	0	4	4	1.00	0	7
11/10	BUFFALO	1	3	3	1.00	37	0	2	2	1.00	0	11
11/17	DETROIT	1	3	3	1.00	34	0	4	4	1.00	0	13
11/24	at Cleveland	1	2	2	1.00	47	0	3	3	1.00	0	9
11/28	at Baltimore	1	0	0	.000	0	0	2	2	1.00	0	2
12/8	MIAMI	1	0	0	.000	0	0	4	4	1.00	0	4
12/15	CINCINNATI	1	3	3	1.00	45	0	3	3	1.00	0	12
12/22	at Green Bay	1	1	1	1.00	31	0	5	5	1.00	0	8
12/29	Cleveland	1	2	2	1.00	32	0	2	2	1.00	0	8
SEASO	N TOTALS	16	30	32	.938	48	0	39	39	1.00	0	129

SHAUN SUISHAM

11/17 DETROIT

12/8 MIAMI

11/24 at Cleveland

11/28 at Baltimore

12/15 CINCINNATI

12/22 at Green Bay

0-0 .000

0-0 .000

0-0

0-0 .000

0-0

0-0 .000

.000

.000

Suis	<mark>sham's</mark> 2013 GAME	-BY-GAME S	TATISTI	CS (Continu	ued)					
FIELD	GOALS									
Date	Opponent	1-19	Pct	20-29	Pct	30-39	Pct	40-49	Pct	50+
9/8	TENNESSEE	0-0	.000	0-0	.000	0-0	.000	0-0	.000	0-0
9/16	at Cincinnati	0-0	.000	0-0	.000	0-0	.000	1-1	1.00	0-0
9/22	CHICAGO	0-0	.000	1-1	1.00	1-1	1.00	1-1	1.00	0-0
9/29	vs. Minnesota	0-0	.000	2-2	1.00	0-0	1.00	0-0	.000	0-0
10/13	at N.Y. Jets	0-0	.000	0-0	.000	2-2	1.00	2-2	1.00	0-0
10/20	BALTIMORE	0-0	.000	1-1	1.00	2-2	1.00	1-1	1.00	0-0
10/27	at Oakland	0-0	.000	0-0	.000	0-2	.000	1-1	1.00	0-0
11/3	at New England	0-0	.000	0-0	.000	1-1	1.00	0-0	.000	0-0
11/10	BUFFALO	0-0	.000	1-1	1.00	2-2	1.00	0-0	.000	0-0

1.00

.000

.000

.000

1.00

.000

1-1

1-1

0-0

0-0

0-0

1-1

1.00

1.00

.000

.000

.000

1.00

0-0

1-1

0-0

0-0

1-1

0-0

.000

1.00

.000

.000

1.00

.000

0-0

0-0

0-0

0-0

0-0

0-0

2-2

0-0

0-0

0-0

2-2

0-0

Pct .000 .000 .000 .000 .000

.000 .000

.000

.000

.000

.000

.000

.000

12/29	Cleveland		0-0	.000	0-0	.000	2-2	1.00	0-0	.000	0-0	.000
SEASO	N TOTALS		0-0	.000	9-9	1.00	13-15	.867	8-8	1.00	0-0	.000
Suis	ham's 2012 G	AME-BY	/-GAME S	STATISTI	CS							
SCORII	NG											
Date	Opponent	G	FG	FGA	Pct	Lg	Blk	XP	XPA	Pct	Blk	Pts
9/9	at Denver	1	2	2	1.00	35	0	1	1	1.00	0	7
9/16	N.Y. JETS	1	2	2	1.00	45	0	3	3	1.00	0	9
9/23	at Oakland	1	1	1	1.00	33	0	4	4	1.00	0	7
10/7	PHILADELPHIA	1	3	3	1.00	34	0	1	1	1.00	0	10
10/11	at Tennessee	1	3	4	.750	52	0	2	2	1.00	0	11
10/21	at Cincinnati	1	3	3	1.00	47	0	1	1	1.00	0	10
10/28	WASHINGTON	1	2	2	1.00	48	0	3	3	1.00	0	9
11/4	at N.Y. Giants	1	1	1	1.00	30	0	3	3	1.00	0	6
11/12	KANSAS CITY	1	3	3	1.00	35	0	1	1	1.00	0	10
11/18	BALTIMORE	1	1	1	1.00	22	0	1	1	1.00	0	4
11/25	at Cleveland	1	0	0	.000	0	0	2	2	1.00	0	2
12/2	at Baltimore	1	3	3	1.00	46	0	2	2	1.00	0	11
12/9	SAN DIEGO	1	1	1	1.00	49	0	3	3	1.00	0	6
12/16	at Dallas	1	1	1	1.00	32	0	3	3	1.00	0	6
12/23	CINCINNATI	1	1	3	.333	40	0	1	1	1.00	0	4
	CLEVELAND	1	1	1	1.00	41	0	3	3	1.00	0	6
SEASO	N TOTALS	16	28	31	.903	52	0	34	34	1.00	0	118
FIELD	GOALS											
Date	Opponent		1-19	Pct	20-29	Pct	30-39	Pct	40-49	Pct	50+	Pct
9/9	at Denver		0-0	.000	1-1	1.00	1-1	1.00	0-0	.000	0-0	.000
9/16	N.Y. JETS		0-0	.000	0-0	.000	0-0	.000	2-2	1.00	0-0	.000
9/23	at Oakland		0-0	.000	0-0	.000	1-1	1.00	0-0	.000	0-0	.000
10/7	PHILADELPHIA		0-0	.000	1-1	1.00	2-2	1.00	0-0	.000	0-0	.000
10/11	at Tennessee		0-0	.000	2-2	1.00	0-0	.000	0-0	.000	1-2	.500
10/21	at Cincinnati		0-0	.000	0-0	.000	0-0	.000	3-3	1.00	0-0	.000
10/28	WASHINGTON		0-0	.000	1-1	1.00	0-0	.000	1-1	1.00	0-0	.000
11/4	at N.Y. Giants		0-0	.000	0-0	.000	1-1	1.00	0-0	.000	0-0	.000
11/12	KANSAS CITY		0-0	.000	1-1	1.00	2-2	1.00	0-0	.000	0-0	.000
11/18	BALTIMORE		0-0	.000	1-1	1.00	0-0	.000	0-0	.000	0-0	.000
11/25	at Cleveland		0-0	.000	0-0	.000	0-0	.000	0-0	.000	0-0	.000
12/2	at Baltimore		0-0	.000	0-0	.000	0-0	.000	3-3	1.00	0-0	.000
12/9	SAN DIEGO		0-0	.000	0-0	.000	0-0	.000	1-1	1.00	0-0	.000
12/16	at Dallas		0-0	.000	0-0	.000	1-1	1.00	0-0	.000	0-0	.000
12/23	CINCINNATI		0-0	.000	0-1	.000	0-0	.000	1-1	1.00	0-1	.000
12/30	CLEVELAND		0-0	.000	0-0	.000	0-0	.000	1-1	1.00	0-0	.000
SEASO	N TOTALS		0-0	.000	7-8	.875	8-8	1.00	12-12	1.00	1-3	.333

SHAUN SUISHAM

Suis	sham's 2011 GA	MEBY	-GAMES	HAHSTI	CS							
SCORIN												
Date	Opponent	G	FG	FGA	Pct	Lg	Blk	XP	XPA	Pct	Blk	Pt
9/11	at Baltimore	1	0	0	.000	0	0	1	1	1.00	0	
9/18	SEATTLE	1	1	2	.000	20	0	3	3	1.00	0	
9/25	at Indianapolis	1	3	4	.750	48	0	2	2	1.00	0	1
10/2	at Houston	1	1	2	.500	26	1	1	1	1.00	0	
10/9	TENNESSEE	1	1	1	1.00	19	0	5	5	1.00	0	
10/16		1	1	2	.500	21	0	2	2	1.00	0	
10/23		1	3	3	1.00	42	0	3	3	1.00	0	1
10/30		1	3	4	.750	33	0	2	2	1.00	0	1
11/6	BALTIMORE	1	2	2	1.00	36	0	2	2	1.00	0	
11/13	at Cincinnati	1	1	1	1.00	39	0	3	3	1.00	0	
11/27	at Kansas City	1	2	2	1.00	49	0	1	1	1.00	0	
12/4	CINCINNATI	1	0	1	.000	0	0	5	5	1.00	0	
12/8	CLEVELAND	1	0	0	.000	0	0	2	2	1.00	0	
12/19	at San Francisco	1	1	2	.500	51	0	0	0	.000	0	
12/24	ST. LOUIS	1	2	2	1.00	49	0	3	3	1.00	0	
1/1	at Cleveland	1	2	3	.667	29	0	1	1	1.00	0	
SEASO	N TOTALS	16	23	31	.742	51	1	36	36	1.00	0	10
POSTS	SEASON											
1/8	at Denver	1	3	3	1.00	45	0	2	2	1.00	0	1
POSTSI	EASON TOTALS	1	3	3	1.00	45	0	2	2	1.00	0	1
FIELD (GOALS											
Date	Opponent		1-19	Pct	20-29	Pct	30-39	Pct	40-49	Pct	50+	Po
9/11	at Baltimore		0-0	.000	0-0	.000	0-0	.000	0-0	.000	0-0	.00
9/18	SEATTLE		0-0	.000	1-1	1.00	0-0	.000	0-1	.000	0-0	.00
9/25	at Indianapolis		0-0	.000	0-0	.000	1-2	.500	2-2	1.00	0-0	.00
10/2	at Houston		0-0	.000	1-1	1.00	0-1	.000	0-0	.000	0-0	.00
10/9	TENNESSEE		1-1	1.00	0-0	.000	0-0	.000	0-0	.000	0-0	.00
10/16			0-0	.000	1-1	1.00	0-0	.000	0-1	.000	0-0	.00
10/23	at Arizona		0-0	.000	0-0	.000	1-1	1.00	2-2	1.00	0-0	.00
10/30			0-0	.000	2-2	1.00	1-1	1.00	0-1	.000	0-0	.00
11/6	BALTIMORE		0-0	.000	0-0	.000	2-2	1.00	0-0	.000	0-0	.00
11/13	at Cincinnati		0-0	.000	0-0	.000	1-1	1.00	0-0	.000	0-0	.00
11/27	at Kansas City		0-0	.000	1-1	1.00	0-0	.000	1-1	1.00	0-0	.00
12/4	CINCINNATI		0-0	.000	0-0	.000	0-0	.000	0-0	.000	0-1	.00
12/8	CLEVELAND		0-0	.000	0-0	.000	0-0	.000	0-0	.000	0-0	.00
12/19			0-0	.000	0-0	.000	0-0	.000	0-1	.000	1-1	1.0
12/24			0-0	.000	1-1	1.00	0-0	.000	1-1	1.00	0-0	.00
1/1	at Cleveland		1-1	1.00	1-1	1.00	0-0	.000	0-1	.000	0-0	.00
	N TOTALS		2-2	1.00	8-8	1.00	6-8	.750	6-11	.545	1-2	.50
DOCTO	SEASON											
1/8	at Denver		0-0	.000	0-0	.000	2-2	1.00	1-1	1.00	0-0	.00
	EASON TOTALS		0-0	.000	0-0	.000	2-2	1.00	1-1	1.00	0-0	.00
Suis	sham's 2010 GA	ME-BY	-GAMES	TAIIST	CS							
SCORIN												
Date	Opponent	G	FG	FGA	Pct	Lg	Blk	XP	XPA	Pct	Blk	Pt
11/21		1	0	0	.000	0	0	5	5	1.00	0	
		1	4	4	1.00	48	0	1	1	1.00	0	1
11/28		1	2	2	1.00	45	0	1	1	1.00	0	
11/28 12/5	at Baltimore	-			1.00	41	0	2	2	1.00	0	1
		1	3	3	1.00							
12/5	CINCINNATI		3 1	1	1.00	42	0	2	2	1.00	0	
12/5 12/12	CINCINNATI N.Y. JETS	1					0	2	2	1.00 1.00	0	
12/5 12/12 12/19	CINCINNATI N.Y. JETS	1 1	1	1	1.00	42						

SHAUN SUISHAM

Suis	ham's 2010 GA	ME-BY	Y-GAM <u>e</u> S	STATISTI	ICS (Continu	ued)						
	EASON											
SCORIN												
Date	Opponent	G	FG	FGA	Pct	Lg	Blk	XP	XPA	Pct	Blk	Pts
1/15	BALTIMORE	1	1	2	.500	35	0	4	4	1.00	0	7
1/23	N.Y. JETS	1	1	1	1.00	20	0	3	3	1.00	0	6
2/6	vs. Green Bay	1	1	2	.500	33	0	2	2	1.00	0	5
POSTSI	EASON TOTALS	3	3	5	.600	35	0	9	9	1.00	0	18
FIELD												
Date	Opponent		1-19	Pct	20-29	Pct	30-39	Pct	40-49	Pct	50+	Pct
11/21	OAKLAND		0-0	.000	0-0	.000	0-0	.000	0-0	.000	0-0	.000
11/28	at Buffalo		0-0	.000	0-0	.000	0-0	.000	4-4	1.00	0-0	.000
12/5	at Baltimore		1-1	1.00	0-0	.000	0-0	.000	1-1	1.00	0-0	.000
12/12	CINCINNATI		0-0	.000	1-1	1.00	1-1	1.00	1-1	1.00	0-0	.000
12/19	N.Y. JETS		0-0	.000	0-0	.000	0-0	.000	1-1	1.00	0-0	.000
12/23 1/2	CAROLINA at Cleveland		0-0 0-0	.000	2-2 1-1	1.00 1.00	0-0 0-0	.000	0-1 1-1	.000 1.00	0-0 0-0	.000
	N TOTALS		1-1	1.00	4-4	1.00	1-1	1.00	8-9	.889	0-0	.000
	EASON		1-1	1.00		1.00		1.00	0-3	.003	0-0	.000
1/15	BALTIMORE		0-0	.000	0-0	.000	1-1	1.00	0-1	.000	0-0	.000
1/23	N.Y. JETS		0-0	.000	1-1	1.00	0-0	.000	0-0	.000	0-0	.000
2/6	vs. Green Bay		0-0	.000	0-0	.000	1-1	1.00	0-0	.000	0-1	.000
	EASON TOTALS		0-0	.000	1-1	1.00	2-2	1.00	0-1	.000	0-1	.000
Suis	ham's 2009 GA	MF-R	Y-GAME	TRITATE	ICS.							
				J.I.I.I.O.I.								
SCORIN		_					Bu	VP.	VD4	ъ.,	BII	ъ.
Date	Opponent	G	FG	FGA	Pct	Lg	Blk	XP	XPA	Pct	Blk	Pts
9/13 9/20	at N.Y. Giants ST. LOUIS	1	1	1	1.00 1.00	27 28	0	2 0	2	1.00	0	5 9
9/27	at Detroit	1	0	0	.000	0	0	2	2	1.00	0	2
10/4	TAMPA BAY	1	1	1	1.00	42	0	1	2	.500	1	4
10/11	at Carolina	1	1	1	1.00	38	0	2	2	1.00	0	5
10/18	KANSAS CITY	1	2	2	1.00	40	0	0	0	.000	0	6
10/26	PHILADELPHIA	1	1	1	1.00	47	0	2	2	1.00	0	5
11/8	at Atlanta	1	1	1	1.00	48	0	2	2	1.00	0	7
11/15	DENVER	1	2	2	1.00	35	0	3	3	1.00	0	9
11/22	at Dallas	1	2	4	.500	45	0	0	0	.000	0	6
11/29	at Philadelphia	1	1	1	1.00	25	0	3	3	1.00	0	6
12/6	NEW ORLEANS	1	3	4	.750	32	0	3	3	1.00	0	12
12/27	at Washington	1	1	1	1.00	23	0	2	2	1.00	0	5
1/3	at Philadelphia	1	1	2	.500	44	0	3	3	1.00	0	4
SEASO	N TOTALS	14	20	24	.833	48	0	25	26	.962	1	85
POSTS	EASON											
1/9	PHILDADELPHIA	1	2	2	1.00	48	0	4	4	1.00	0	10
1/17	at Minnesota	1	1	3	.333	33	0	0	0	1.00	0	3
POSTS	EASON TOTALS	2	3	5	.600	48	0	4	4	1.00	0	13
FIELD (GOALS											
Date	Opponent		1-19	Pct	20-29	Pct	30-39	Pct	40-49	Pct	50+	Pct
9/13	at N.Y. Giants		0-0	.000	1-1	1.00	0-0	.000	0-0	.000	0-0	.000
9/20	ST. LOUIS		0-0	.000	3-3	1.00	0-0	.000	0-0	.000	0-0	.000
9/27	at Detroit		0-0	.000	0-0	.000	0-0	.000	0-0	.000	0-0	.000
10/4	TAMPA BAY		0-0	.000	0-0	.000	0-0	.000	1-1	1.00	0-0	.000
10/11	at Carolina		0-0	.000	0-0	.000	1-1	1.00	0-0	.000	0-0	.000
10/18	KANSAS CITY		0-0	.000	1-1	1.00	0-0	.000	1-1	1.00	0-0	.000
10/26 11/8	PHILADELPHIA at Atlanta		0-0 0-0	.000	0-0 0-0	.000	0-0 0-0	.000 .000	1-1	1.00	0-0 0-0	.000
11/8	DENVER		0-0	.000	0-0	.000	2-2	1.00	1-1 0-0	1.00	0-0	.000
11/15	at Dallas		0-0	.000	0-0	.000	1-2	.500	1-1	1.00	0-0	.000
11/22	at Philadelphia		0-0	.000	1-1	1.00	0-0	.000	0-0	.000	0-0	.000
12/6	NEW ORLEANS		0-0	.000	2-3	.667	1-1	1.00	0-0	.000	0-0	.000

STEELERS HISTORY

N 4	
VTO()	me
Stee	IGI 3)

											SHAUN SU	ЗПАМ
Quie	sham's 2009 GA	ME DV	CAME	TATICTI	CC (Contin	uad)						
		INIC-DI-	-UAINE	STATISTI	GS (GUIILIII	ueu)						
FIELD I Date	GOALS Opponent		1-19	Pct	20-29	Pct	30-39	Pct	40-49	Pct	50+	P
12/27			0-0	.000	1-1	1.00	0-0	.000	0-0	.000	0-0	.00
1/3	at Philadelphia		0-0	.000	0-0	.000	0-1	.000	1-1	1.00	0-0	.00
SEASO	IN TOTALS		0-0	.000	9-10	.900	5-7	.714	6-6	1.00	0-1	.00
PNSTS	SEASON											
1/9	PHILDADELPHIA		0-0	.000	1-1	1.00	0-0	.000	1-1	1.00	0-0	.00
1/17	at Minnesota		0-0	.000	0-0	.000	1-1	1.00	0-2	.000	0-0	.00
POSTS	EASON TOTALS		0-0	.000	1-1	1.00	1-1	1.00	1-3	.333	0-0	.00
(With W	ashington from 9/13 –	12/6, wi	th Dallas	from 12/2	?7 — Postsea	son)						
Cuic	sham's 2008 GA	ME DV	CAME	CTATICTI	ec							
		MIE-DI-	-UAME	STATISTI	63							
SCORII Date	NG Opponent	G	FG	FGA	Pct	1	Blk	XР	XPA	Pct	Blk	Pf
9/4	at N.Y. Giants	1	0	0	.000	Lg 0	0	1	1	1.00	0	-
9/14	NEW ORLEANS	1	3	5	.600	36	0	2	2	1.00	0	1
9/21	ARIZONA	1	1	2	.500	48	1	3	3	1.00	0	
9/28	at Dallas	1	4	4	1.00	33	0	2	2	1.00	0	1
10/5	at Philadelphia	1	3	3	1.00	50	0	2	2	1.00	0	1
10/12		1	1	1	1.00	38	0	2	2	1.00	0	
10/19		1	0	1	.000	0	0	2	2	1.00	0	
	at Detroit	1	4	5	.800	47	0	1	1	1.00	0	1
11/3	PITTSBURGH	1	2	2	1.00	44	0	0	0	1.00	0	
	DALLAS	1	1	2	.500	41	0	1	1	1.00	0	
11/23 11/30		1	2	3 1	.667	26	0	2 1	2	1.00	0	
12/7	N.Y. GIANTS at Baltimore	1	1	2	.000	0 43	0	1	1	1.00	0	
12/14		1	2	2	1.00	36	0	1	1	1.00	0	
12/21		1	1	2	.500	33	0	1	1	1.00	0	
12/28		1	1	1	1.00	41	0	3	3	1.00	0	
SEASO	N TOTALS	16	26	36	.722	50	0	25	25	1.00	0	10
FIELD	GOALS											
Date	Opponent		1-19	Pct	20-29	Pct	30-39	Pct	40-49	Pct	50+	Po
9/4	at N.Y. Giants		0-0	.000	0-0	.000	0-0	.000	0-0	.000	0-0	.00
9/14	NEW ORLEANS		0-0	.000	1-1	1.00	2-3	.667	0-1	.000	0-0	.00
9/21	ARIZONA		0-0	.000	0-0	.000	0-0	.000	1-1	1.00	0-1	.00
9/28	at Dallas		0-0	.000	2-2	1.00	2-2	1.00	0-0	.000	0-0	.00
10/5	at Philadelphia		0-0	.000	0-0	.000	0-0	.000	2-2	1.00	1-1	1.0
	ST. LOUIS		0-0	.000	0-0	.000	1-1	1.00	0-0	.000	0-0	.00
10/19	CLEVELAND at Detroit		0-0 0-0	.000	0-0 1-1	.000 1.00	0-1 0-0	.000	0-0 3-3	.000 1.00	0-0 0-1	.00.
11/3	PITTSBURGH		0-0	.000	0-0	.000	0-0	.000	3-3 2-2	1.00	0-0	.00
11/16			0-0	.000	0-0	.000	0-0	.000	1-2	.500	0-0	.00
11/23			0-0	.000	2-2	1.00	0-0	.000	0-1	.000	0-0	.00
11/30			0-0	.000	0-0	.000	0-0	.000	0-1	.000	0-0	.00
12/7					0-0	.000	0-0	.000	1-2	.500	0-0	.00
17/1	at Baltimore		0-0	.000	0-0	.000	0-0	.000				
			0-0 0-0	.000	1-1	1.00	1-1	1.00	0-0	.000	0-0	.00
12/14	at Cincinnati								0-0 0-0	.000	0-0 0-1	
12/14 12/21 12/28	at Cincinnati PHILADELPHIA at San Francisco		0-0 0-0 0-0	.000 .000 .000	1-1 0-0 0-0	1.00 .000 .000	1-1 1-1 0-0	1.00 1.00 .000	0-0 1-1	.000 1.00	0-1 0-0	.00.
12/14 12/21 12/28	at Cincinnati PHILADELPHIA		0-0 0-0	.000	1-1 0-0	1.00 .000	1-1 1-1	1.00 1.00	0-0	.000	0-1	.00 .00 .00
12/14 12/21 12/28 SEASO	at Cincinnati PHILADELPHIA at San Francisco N TOTALS	MF-RY-	0-0 0-0 0-0 0-0	.000 .000 .000	1-1 0-0 0-0 7-7	1.00 .000 .000	1-1 1-1 0-0	1.00 1.00 .000	0-0 1-1	.000 1.00	0-1 0-0	.00.
12/14 12/21 12/28 SEASO	at Cincinnati PHILADELPHIA at San Francisco N TOTALS sham's 2007 GA	ME-BY-	0-0 0-0 0-0 0-0	.000 .000 .000	1-1 0-0 0-0 7-7	1.00 .000 .000	1-1 1-1 0-0	1.00 1.00 .000	0-0 1-1	.000 1.00	0-1 0-0	.00.
12/14 12/21 12/28 SEASO SUIS	at Cincinnati PHILADELPHIA at San Francisco N TOTALS sham's 2007 GA		0-0 0-0 0-0 0-0	.000 .000 .000 .000	1-1 0-0 0-0 7-7	1.00 .000 .000 1.00	1-1 1-1 0-0 7-9	1.00 1.00 .000 .778	0-0 1-1 11-16	.000 1.00 .688	0-1 0-0 1-4	.00 .00 .25
12/14 12/21 12/28 SEASO SUIS SCORIN	at Cincinnati PHILADELPHIA at San Francisco N TOTALS SITUM'S 2007 GA NG Opponent	G	0-0 0-0 0-0 0-0 -GAME \$.000 .000 .000 .000 STATISTI	1-1 0-0 0-0 7-7	1.00 .000 .000 1.00	1-1 1-1 0-0 7-9	1.00 1.00 .000 .778	0-0 1-1 11-16	.000 1.00 .688	0-1 0-0 1-4	.00 .00 .25
12/14 12/21 12/28 SEASO SUIS SCORII Date 9/9	at Cincinnati PHILADELPHIA at San Francisco N TOTALS Sham's 2007 GA NG Opponent MIAMI	G 1	0-0 0-0 0-0 0-0 -GAME \$.000 .000 .000 .000 STATISTI	1-1 0-0 0-0 7-7 CS	1.00 .000 .000 1.00	1-1 1-1 0-0 7-9 Blk 0	1.00 1.00 .000 .778 XP	0-0 1-1 11-16 XPA	.000 1.00 .688 Pct 1.00	0-1 0-0 1-4 Blk 0	.00 .00 .25
12/14 12/21 12/28 SEASO SUIS SCORII Date 9/9 9/17	at Cincinnati PHILADELPHIA at San Francisco N TOTALS Sham's 2007 GA NG Opponent MIAMI at Philadelphia	G 1 1	0-0 0-0 0-0 0-0 -GAME \$.000 .000 .000 .000 STATISTI FGA 3	1-1 0-0 0-0 7-7 CS Pct 1.00 1.00	1.00 .000 .000 1.00 Lg 44 37	1-1 1-1 0-0 7-9 Bik 0	1.00 1.00 .000 .778 XP 1 2	0-0 1-1 11-16 XPA 1 2	.000 1.00 .688 Pct 1.00 1.00	0-1 0-0 1-4 Blk 0	.00 .00 .25
12/14 12/21 12/28 SEASO SUIS SCORIN Date 9/9 9/17 9/23	at Cincinnati PHILADELPHIA at San Francisco N TOTALS Sham's 2007 GA NG Opponent MIAMI at Philadelphia NY. GIANTS	G 1 1	0-0 0-0 0-0 0-0 -GAME \$.000 .000 .000 .000 STATISTI FGA 3 2 2	1-1 0-0 0-0 7-7 CS Pct 1.00 1.00 .500	1.00 .000 .000 1.00 Lg 44 37 47	1-1 1-1 0-0 7-9 Bik 0 0	1.00 1.00 .000 .778 XP 1 2 2	0-0 1-1 11-16 XPA 1 2	.000 1.00 .688 Pct 1.00 1.00	0-1 0-0 1-4 Blk 0 0	.00 .00 .25
12/14 12/21 12/28 SEASO SUIS SCORII Date 9/9 9/17 9/23 10/7	at Cincinnati PHILADELPHIA at San Francisco N TOTALS Sham's 2007 GA NG Opponent MIAMI at Philadelphia NY. GIANTS DETROIT	G 1 1	0-0 0-0 0-0 0-0 -GAME \$.000 .000 .000 .000 STATISTI FGA 3 2 2 2	1-1 0-0 0-0 7-7 CS Pct 1.00 1.00 .500	1.00 .000 .000 1.00 Lg 44 37 47 28	1-1 1-1 0-0 7-9 Bik 0	1.00 1.00 .000 .778 XP 1 2 2 3	0-0 1-1 11-16 XPA 1 2 2 3	.000 1.00 .688 Pct 1.00 1.00 1.00	0-1 0-0 1-4 Blk 0 0 0	.00.
12/14 12/21 12/28 SEASO SUIS SCORII Date 9/9 9/17 9/23 10/7 10/14	at Cincinnati PHILADELPHIA at San Francisco N TOTALS Sham's 2007 GA NG Opponent MIAMI at Philadelphia NY. GIANTS	G 1 1 1	0-0 0-0 0-0 0-0 -GAME \$ FG 3 2 1	.000 .000 .000 .000 STATISTI FGA 3 2 2	1-1 0-0 0-0 7-7 CS Pct 1.00 1.00 .500	1.00 .000 .000 1.00 Lg 44 37 47	1-1 1-1 0-0 7-9 Bik 0 0 0	1.00 1.00 .000 .778 XP 1 2 2	0-0 1-1 11-16 XPA 1 2	.000 1.00 .688 Pct 1.00 1.00	0-1 0-0 1-4 Blk 0 0	.00 .00 .25
12/14 12/21 12/28 SEASO SUIS SCORII Date 9/9 9/17 9/23 10/7 10/14	at Cincinnati PHILADELPHIA at San Francisco N TOTALS Sham's 2007 GA NG Opponent MIAMI at Philadelphia N.Y. GIANTS DETROIT at Green Bay ARIZONA	G 1 1 1 1	0-0 0-0 0-0 0-0 -GAME \$ FG 3 2 1 1	.000 .000 .000 .000 .000 STATISTI FGA 3 2 2 2	1-1 0-0 0-0 7-7 CS Pct 1.00 1.00 .500 .500	1.00 .000 .000 1.00 Lg 44 37 47 28	1-1 1-1 0-0 7-9 Bik 0 0 0	1.00 1.00 .000 .778 XP 1 2 2 3 2	0-0 1-1 11-16 XPA 1 2 2 3 2	.000 1.00 .688 Pct 1.00 1.00 1.00	0-1 0-0 1-4 Blk 0 0 0	.00 .00 .25

SHAUN SUISHAM

Suis	sham's 2007 GA	AME-B	Y-GAME S	TATISTI	CS (Continu	ied)						
SCORIN	NG											
Date	Opponent	G	FG	FGA	Pct	Lg	Blk	XP	XPA	Pct	Blk	Pt
11/11		1	2	2	1.00	23	0	1	2	.500	0	
11/18		1	3	4	.750	45	0	2	2	1.00	0	1
11/25		1	2	2	1.00	43	0	1	1	1.00	0	
12/2	BUFFALO	1	3	3	1.00	33	0	1	1	1.00	0	1
12/6	CHICAGO	1	1	3	.333	23	0	3	3	1.00	0	
12/16		1	3	3	1.00	50	0	1	1	1.00	0	1
12/23		1	1	1	1.00	23	0	3	3	1.00	0	
12/30		1	2	2	1.00	46	0	3	3	1.00	0	
	N TOTALS	16	29	35	.829	50	0	29	30	.967	0	11
SEASU	N IUIAL3	10	23	33	.023	30	U	23	30	.jur	U	- 11
POSTS	SEASON											
1/5	at Seattle	1	0	1	.000	0	0	2	2	1.00	0	
POSTS	EASON TOTALS	1	0	1	.000	0	0	2	2	1.00	0	
FIELD (_		_		_		_		_
Date	Opponent		1-19	Pct	20-29	Pct	30-39	Pct	40-49	Pct	50+	Po
9/9	MIAMI		0-0	.000	0-0	.000	2-2	1.00	1-1	1.00	0-0	.00
9/17	at Philadelphia		0-0	.000	0-0	.000	2-2	1.00	0-0	.000	0-0	.00
9/23	N.Y. GIANTS		0-0	.000	0-0	.000	0-1	.000	1-1	1.00	0-0	.00
10/7	DETROIT		0-0	.000	1-1	1.00	0-0	.000	0-1	.000	0-0	.00
10/14	at Green Bay		0-0	.000	0-0	.000	0-0	.000	0-0	.000	0-0	.00
10/21	ARIZONA		0-0	.000	0-0	.000	0-0	.000	0-1	.000	0-0	.00
10/28	at New England		0-0	.000	0-0	.000	0-0	.000	0-0	.000	0-0	.00
11/4	at N.Y. Jets		0-0	.000	1-1	1.00	0-0	.000	4-4	1.00	0-0	.00
11/11	PHILADELPHIA		0-0	.000	2-2	1.00	0-0	.000	0-0	.000	0-0	.00
11/18			0-0	.000	0-0	.000	1-1	1.00	2-2	1.00	0-1	.00
11/25			0-0	.000	0-0	.000	1-1	1.00	1-1	1.00	0-0	.00
12/2	BUFFALO		0-0	.000	2-2	1.00	1-1	1.00	0-0	.000	0-0	.00
12/6	CHICAGO		0-0	.000	1-1	1.00	0-1	.000	0-1	.000	0-0	.00
12/16			0-0	.000	1-1	1.00	1-1	1.00	0-0	.000	1-1	1.0
				.000							0-0	.00
12/23	at Minnesota		0-0		1-1	1.00	0-0	.000	0-0	.000		
12/30			0-0	.000	1-1	1.00	0-0	.000	1-1	1.00	0-0	.00
SEASU	N TOTALS		0-0	.000	10-10	1.00	8-10	.800	10-13	.769	1-2	.50
POSTS	SEASON											
1/5	at Seattle		0-0	.000	0-0	.000	0-1	.000	0-0	.000	0-0	.00
POSTSE	EASON TOTALS		0-0	.000	0-0	.000	0-1	.000	0-0	.000	0-0	.00
Suis	sham's 2006 G/	AME-B	Y-GAME S	TATISTI	CS							
SCORIN	NC.											
				FC4	D-4		DII.	VD	VDA	D-4	DII.	D.
Date	Opponent	G	FG	FGA	Pct	Lg	Blk	XP	XPA	Pct	Blk	Pt
9/10	at Jacksonville	1	1	2	.500	32	0	2	2	1.00	0	
9/17	WASHINGTON	1	0	0	.000	0	0	0	0	1.00	0	
10/8	at Philadelphia	1	0	0	.000	0	0	0	0	1.00	0	
12/3	ATLANTA	1	0	1	.000	0	0	2	2	1.00	0	
12/10	PHILADELPHIA	1	4	4	1.00	45	0	1	1	1.00	0	1
12/17	at New Orleans	1	3	3	1.00	37	0	1	1	1.00	0	1
12/24	at St. Louis	1	1	1	1.00	52	0	4	4	1.00	0	
12/30	N.Y. GIANTS	1	0	0	.000	0	0	4	4	1.00	0	
			9	11	.818	52	0	14	14	1.00	0	4
SEASO	N TOTALS	8	9									
		8	3									
FIELD (GOALS	8				_		_		_		_
FIELD (Date	GOALS Opponent	8	1-19	Pct	20-29	Pct	30-39	Pct	40-49	Pct	50+	
FIELD (Date 9/10	GOALS Opponent at Jacksonville	8	1-19 0-0	Pct .000	0-0	.000	1-2	.500	0-0	.000	0-0	.00
FIELD (Date 9/10 9/17	GOALS Opponent at Jacksonville WASHINGTON	8	1-19 0-0 0-0	Pct .000	0-0 0-0	.000	1-2 0-0	.500 .000	0-0 0-0	.000	0-0 0-0	.00.
FIELD (Date 9/10 9/17 10/8	GOALS Opponent at Jacksonville WASHINGTON at Philadelphia	8	1-19 0-0 0-0 0-0	Pct .000 .000	0-0 0-0 0-0	.000 .000 .000	1-2 0-0 0-0	.500 .000 .000	0-0 0-0 0-0	.000 .000 .000	0-0 0-0 0-0	00. 00.
FIELD (Date 9/10 9/17	GOALS Opponent at Jacksonville WASHINGTON	8	1-19 0-0 0-0	Pct .000	0-0 0-0	.000	1-2 0-0	.500 .000	0-0 0-0	.000	0-0 0-0	00. 00.
FIELD (Date 9/10 9/17 10/8 12/3	GOALS Opponent at Jacksonville WASHINGTON at Philadelphia ATLANTA	8	1-19 0-0 0-0 0-0	Pct .000 .000	0-0 0-0 0-0	.000 .000 .000	1-2 0-0 0-0	.500 .000 .000	0-0 0-0 0-0	.000 .000 .000	0-0 0-0 0-0	00. 00. 00.
FIELD (Date 9/10 9/17 10/8	GOALS Opponent at Jacksonville WASHINGTON at Philadelphia ATLANTA	8	1-19 0-0 0-0 0-0 0-0	Pct .000 .000 .000	0-0 0-0 0-0 0-0	.000 .000 .000	1-2 0-0 0-0 0-0	.500 .000 .000 .000	0-0 0-0 0-0 0-0	.000 .000 .000	0-0 0-0 0-0 0-1	.00 .00 .00 .00
FIELD (Date 9/10 9/17 10/8 12/3 12/10	GOALS Opponent at Jacksonville WASHINGTON at Philadelphia ATLANTA PHILADELPHIA at New Orleans	8	1-19 0-0 0-0 0-0 0-0 0-0	Pct .000 .000 .000 .000	0-0 0-0 0-0 0-0 0-0	.000 .000 .000 .000	1-2 0-0 0-0 0-0 3-3	.500 .000 .000 .000 .000	0-0 0-0 0-0 0-0 1-1	.000 .000 .000 .000 .000	0-0 0-0 0-0 0-1 0-0	00. 00. 00. 00.
FIELD (Date 9/10 9/17 10/8 12/3 12/10 12/17 12/24	GOALS Opponent at Jacksonville WASHINGTON at Philadelphia ATLANTA PHILADELPHIA at New Orleans	8	1-19 0-0 0-0 0-0 0-0 0-0 0-0	Pct .000 .000 .000 .000 .000	0-0 0-0 0-0 0-0 0-0 1-1	.000 .000 .000 .000 .000	1-2 0-0 0-0 0-0 3-3 2-2	.500 .000 .000 .000 1.00	0-0 0-0 0-0 0-0 1-1 0-0	.000 .000 .000 .000 1.00	0-0 0-0 0-0 0-1 0-0 0-0	00. 00. 00. 00. 00.

SHAUN SUISHAM

											Oll A Oll OO	OllAl
Cuis	hamin 2005 C	AME D	V CAME	CTATICT	201							
	sham's 2005 G	AME-R	T-GAME	STATIST	169							
SCORII												
Date	Opponent	G	FG	FGA	Pct	Lg	Blk	XP	XPA	Pct	Blk	P
10/30	ARIZONA	1	2	2	1.00	21	0	4	4	1.00	0	
	at Philadelphia	1	0	0	.000	0	0	3	3	1.00	0	
1/1	ST. LOUIS	1	1	2	.500	22	0	1	1	1.00	0	
SEASO	N TOTALS	3	3	4	.750	22	0	8	8	1.00	0	
FIELD	GOALS											
Date	Opponent		1-19	Pct	20-29	Pct	30-39	Pct	40-49	Pct	50+	F
10/30	ARIZONA		0-0	.000	2-2	1.00	0-0	.000	0-0	.000	0-0	.0
11/14	at Philadelphia		0-0	.000	0-0	.000	0-0	.000	0-0	.000	0-0	.0
1/1	ST. LOUIS		0-0	.000	1-1	1.00	0-0	.000	0-1	.000	0-0	.0
SEASO	N TOTALS		0-0	.000	3-3	1.00	0-0	.000	0-1	.000	0-0	.0
Suis	<mark>cham's</mark> CAREE	R TOTA	LS									
REGUI	LAR SEASON											
CORI												
/ear	Team	G	FG	FGA	Pct	Lg	Blk	XP	XPA	Pct	Blk	F
2005	Dallas	3	3	4	.750	22	0	8	8	1.00	0	
2006	Dal/Was	8	9	11	.818	52	0	14	14	1.00	0	
2007	Washington	16	29	35	.829	50	0	29	30	.967	0	1
2008	Washington	16	26	36	.722	50	1	25	25	1.00	0	1
2009	Was/Dal	14	20	24	.833	48	0	25	26	.962	1	
2010	Pittsburgh	7	14	15	.933	48	0	19	19	1.00	0	
2011	Pittsburgh	16	23	31	.742	51	1	36	36	1.00	0	1
2012	Pittsburgh	16	28	31	.903	52	0	34	34	1.00	0	1
2013	Pittsburgh	16	30	32	.938	48	0	39	39	1.00	0	1
NFL To	tals	112	182	219	.831	52	2	229	231	.991	1	7
Steele	rs Totals	55	95	109	.871	52	1	128	128	1.00	0	4
FIFI N	GOALS											
Year	Team		1-19	Pct	20-29	Pct	30-39	Pct	40-49	Pct	50+	F
2005	Dallas		0-0	.000	3-3	1.00	0-0	.000	0-1	.000	0-0	.0
2006	Dall/Was		0-0	.000	1-1	1.00	6-7	.857	1-1	1.00	1-2	.5
2008	Washington		0-0	.000	10-10	1.00	8-10	.800	10-13	.769	1-2	.5 .5
2008	Washington		0-0	.000	7-7	1.00	7-9	.778	11-16	.688	1-2	.2
2009	Was/Dal		0-0	.000	9-10	.900	5-7	.714	6-6	1.00	0-1	2.
2010	Pittsburgh		1-1	1.00	4-4	1.00	5-r 1-1	1.00	8-9	.889	0-0	.0
2010	Pittsburgh		2-2	1.00	8-8	1.00	6-8	.750	6-11	.545	1-2	.5
2011	i irrangili		2-2	1.00	0-0	1.00	0-0	.1 30	0-11	.545	7-5	.5

28-29 Special Teams Tackles (26): 1 in '06, 5 in '07, 4 in '08, 1 in '09, 2 in '10, 5 in '11, 1 in '12 and 7 in '13.

100.0

100.0

7-8

9-9

58-60

0-0 .000

0-0 .000

3-3

Additional Statistics: Has eight career game-winning field goals, six of them coming as a member of the Steelers: a 42-yarder as time expired vs. Baltimore on 10/20/13, a 42-yarder as time expired at Baltimore on 12/2/12, a 23-yarder in 0T vs. Kansas City on 11/12/12, a 34-yarder vs. Philadelphia on 10/7/12, a 41-yarder at Buffalo in 0T on 11/28/10 and a 38-yarder at Indianapolis on 9/25/11...had one rushing attempt on a fake field goal at New York against the Giants on 11/4/12 and was stopped for a one-yard loss...forced his first career fumble on special teams on 12/8/13 vs. Miami.

.875

1.00

.967

.966

8-8

13-15

54-65

28-32

1.00

.867

.831

.875

11-11

62-77

34-40

8-8

1.00

100.0

.805

.850

1-3

0-0

5-14

2-5

.333

.000

.357

.400

2012 Pittsburgh

2013 Pittsburgh

NFL Totals

Steelers Totals

SCURII	NG											
Year	Team	G	FG	FGA	Pct	Lg	Blk	XP	XPA	Pct	Blk	Pts
2007	Washington	1	0	1	.000	0	0	2	2	1.00	0	2
2009	Dallas	2	3	5	.600	48	0	4	4	1.00	0	13
2010	Pittsburgh	3	3	5	.600	35	0	9	9	1.00	0	18
2011	Pittsburgh	1	3	3	1.00	45	0	2	2	1.00	0	11
NFL To	tals	7	9	14	.643	48	0	17	17	1.00	0	44
Steele	rs Totals	4	6	8	.750	45	0	11	11	1.00	0	29

SHAUN SUISHAM

S	uis	ham's	CAREER TO	TALS	(Continued
---	-----	-------	-----------	------	------------

FIELD	GOALS										
Year	Team	1-19	Pct	20-29	Pct	30-39	Pct	40-49	Pct	50+	Pct
2007	Washington	0-0	.000	0-0	.000	0-1	.000	0-0	.000	0-0	.000
2009	Dallas	0-0	.000	1-1	1.00	1-1	1.00	1-3	.333	0-0	.000
2010	Pittsburgh	0-0	.000	1-1	1.00	2-2	1.00	0-1	.000	0-1	.000
2011	Pittsburgh	0-0	.000	0-0	.000	2-2	1.00	1-1	1.00	0-0	.000
NFL To	tals	0-0	.000	2-2	1.00	5-6	.750	2-5	.400	0-1	.000
Cenala	ua Tatala	0.0	000	4.4	4.00	4.4	4.00	4.2	EOO	0.4	000

REGULAR-SEASON SINGLE-GAME HIGHS:

Field Goal Attempts: 5, three times, last at Detroit, 10/16/08; Field Goals Made: 5, at N.Y. Jets, 11/4/07; Long Outdoors: 52, at Tennessee, 10/11/12; Long Indoors: 52, at St. Louis, 12/24/06; Long Grass: 52, at Tennessee, 10/11/12; Long Turf: 52, at St. Louis, 12/24/06; Long Grass: 52, at Tennessee, 10/11/12; Long Turf: 52, at St. Louis, 12/24/06; Extra Point Attempts: 5, four times, last at Green Bay, 12/22/13; Extra Points Made: 5, four times, last at Green Bay, 12/22/13; Points: 15, at N.Y. Jets, 11/4/07; FGs Made 1-19: 1, three times, last at Cleveland, 1/1/12; FGs Made 20-29: 3, vs. St. Louis, 9/20/09; FGs Made 30-39: 3, vs. Philadelphia, 12/10/06; FGs Made 40-49: 4, twice, last at Buffalo, 11/28/10; FGs Made 50-59: 1, five times, last at Tennessee, 10/11/12.



IKE TAYLOR CB

HEIGHT: 6-2 WEIGHT: 195 COLLEGE: Louisiana-Lafayette BORN: May 5, 1980 BIRTHPLACE: Gretna, La. HOW ACQUIRED: D4-'03 (#125) NFL EXPERIENCE: 12th year

CAREER HIGHLIGHTS

- In 2013, received the Pro Football Writers' "The Chief Award," which was established in honor of Steelers' founder, Arthur J. Rooney, Sr., and is presented annually to the Steeler that best exemplifies the spirit of cooperation with the media.
- Since becoming a regular starter (2005-13), the Steelers have allowed a league low 194.7 net passing yards per game.
- Including the postseason he has played in 183 of a possible 190 games in his career. He recorded a consecutive games played streak of 135 (2004-2012).
- In the 140 regular season games he has played in since 2005, the defense only allowed eight players to record double-digit receptions in a single game and only 11 300-yard passers.
- Earned AFC Defensive Player of the Week honors twice (Week 5, 2007 / Week 9, 2012).
- Has started in three Super Bowls, helping Pittsburgh win two.

[169-135/14-11]: Placed on the Reserve/
Injured List on December 26, 2012, with a right
ankle injury...signed a four-year deal with the Steelers
on July 29, 2011...signed a five-year contract extension
prior to the 2006 season...originally drafted by the
Steelers in the fourth round (125th overall) of the 2003
NFL Draft.

[16-16]: Started at right cornerback for all 16 games.

- 9/16 at Cincinnati: Primarily was matched up on WR A.J. Green...held Green to just six receptions for 41 yards on 14 targets.
- 9/22 vs. Chicago: Finished second among defensive backs in tackles (6).
- 9/29 vs. Minnesota (London): Tied for second on the team in tackles (7) and led the team with two pass breakups.
- 11/3 at New England: Left the game late in the fourth quarter with a possible concussion and did not return.
- 11/10 vs. Buffalo: Tied a season high with seven tackles.

IKE TAYLOR

- 11/17 vs. Detroit: Recorded a season-high four pass breakups.
- 11/24 at Cleveland: Tied for second on the team with five tackles.
- 11/28 at Baltimore: Led the team with two pass breakups...left the game with injured ribs but returned.
- 12/15 vs. Cincinnati: Finished second among defensive backs with six tackles...tied for the team lead with two pass breakups.

2012 (12-12): Started the first 12 games before suffering a right ankle injury at Baltimore, which sidelined him for the remainder of the season...was inactive for Weeks 14-16...placed on the Reserve/Injured list on December 26, 2012 due to a right ankle injury...before suffering the injury, he had played in 135 consecutive games...earned AFC Defensive Player of the Week honors in Week 9 for the second time in his career, a game in which he picked off QB Eli Manning and added five tackles and one pass breakup...was part of a secondary that led the NFL in pass defense, fewest yards per pass attempt (6.04) and fewest pass plays of 25+ yards (19).

- 9/16 vs. N.Y. Jets: Had a team-high two pass breakups.
- 10/7 vs. Philadelphia: Was part of a secondary that held QB Michael Vick to 175 passing yards...tied for the team high with five tackles.
- 10/21 at Cincinnati: Was part of a secondary that held A.J. Green to a season-low one reception for eight yards.
- 10/28 vs. Washington: Played in his 130th consecutive game.
- 1/4 at N.Y. Giants: Named AFC Defensive Player of the Week for his Week 9 performance...recorded an interception off of QB Eli Manning in the first quarter...marked his 14th career interception during the regular season and first since 12/4/11 vs. Cincinnati.
- 11/12 vs. Kansas City: Started his 115th career contest...was part of a secondary that allowed only 11 completions by QB Matt Cassel.
- 11/18 vs. Baltimore: Led a secondary that held WR Torrey Smith to just one reception for seven yards... tied a season high with five tackles.
- 11/25 at Cleveland: Was part of a secondary that held the Browns to 130 net passing yards.
- ◆ 12/2 at Baltimore: Extended his streak for consecu-

- tive games played at cornerback (135)...left the game in the first quarter with a right ankle injury and did not return.
- 12/9 vs. San Diego: Inactive due to a right ankle injury, snapping streak of 135 consecutive games played. Inactive for the next two games due to a right ankle injury (at Dallas and vs. Cincinnati).

2011 (16-16/1-1): Started all 16 games, including the lone postseason contest at RCB...named a Pro Bowl alternate...had 39 tackles, two interceptions and a team-high 20 pass breakups...added two special teams tackles.

- 9/11 at Baltimore: Registered his 500th career tackle.
- 9/18 vs. Seattle: Had one tackle and one pass breakup...was part of a defense that held the Seahawks to 159 yards passing.
- 9/25 at Indianapolis: Contributed to a defense that held the Colts to 153 yards passing.
- 10/2 at Houston: Had four tackles...was part of a defense that held the Texans to 138 yards passing.
- 10/16 vs. Jacksonville: Tallied two tackles and two pass breakups...part of a defense that held the Jaguars to 109 yards passing.
- 10/30 vs. New England: Had five tackles and two pass breakups.
- 11/6 vs. Baltimore: Made his 100th career start at CB...had four tackles.
- 11/13 at Cincinnati: Registered two tackles and two pass breakups...was part of a defense that held the Bengals to 170 yards passing.
- 11/27 at Kansas City: Recorded a season-high six tackles and one pass breakup...registered his first interception of the season...was part of a defense that held the Chiefs to 167 passing yards.
- 12/4 vs. Cincinnati: Posted a season-high three passes defensed and his 13th career interception... marked the first time in his career he recorded an interception in back-to-back games.
- 12/8 vs. Cleveland: Contributed to a defense that held the Browns to three points.
- 12/24 vs. St. Louis: Had three tackles and tied his season high with three pass breakups.

2010 [16-15/3-3]: Started 15 regular-season games at RCB...finished the season with 72 tackles, one sack, two interceptions, one forced fumble and

IKE TAYLOR

- 11 pass breakups...was part of a defense that had 21 interceptions...added nine special teams tackles...started all three postseason contests at CB... had 13 tackles, one sack, one forced fumble and three pass breakups...added two special teams tackles in the postseason.
- 9/12 vs. Atlanta: Had six tackles and one pass defended.
- 9/19 at Tennessee: Had eight tackles...was part of a defense that forced six Tennessee turnovers.
- 10/3 vs. Baltimore: Had nine tackles and his first interception of the season...had one pass breakup... had one special teams tackle.
- 10/24 at Miami: Had three tackles and two special teams tackles.
- 10/31 at New Orleans: Had five tackles...intercepted his second pass of the year late in the first half... had one pass breakup, which gave him 100 for his career...had one special teams tackle.
- 11/14 vs. New England: Had seven tackles and one special teams tackle.
- 11/21 vs. Oakland: Had three tackles...forced his first fumble of the season in the second quarter...part of a defense that held the Raiders to 168 yards passing.
- 12/5 at Baltimore: Had three tackles...posted an 11-yard sack in the second quarter, his first of the season...had one pass breakup.
- 12/12 vs. Cincinnati: Had six tackles...was part of a defense that held the Bengals to 190 total yards.
- 12/23 vs. Carolina: Made his 90th career start at cornerback...was part of a defense that held the Panthers to 72 yards passing and forced two turnovers.
- 1/2 at Cleveland: Had two tackles and one pass breakup...was part of a defense that forced three Browns' interceptions.
- AFC Divisional Game 1/15 vs. Baltimore: Started his ninth career postseason game...had four tackles and two pass breakups...was part of a defense that held the Ravens to 125 yards passing and forced three turnovers...had one special teams tackle.
- AFC Championship Game 1/23 vs. N.Y. Jets: Posted his first career postseason sack and forced fumble on QB Mark Sanchez in the second quarter, which led to a 19-yard fumble return for touchdown by CB William Gay.
- Super Bowl XLV 2/6 vs. Green Bay: Had four tackles...
 added one special teams tackle.

- **2009 (16-16):** Started all 16 games at CB...had 63 tackles and one sack...had one interception and defended 14 passes.
- 9/27 at Cincinnati: Finished with six solo tackles and a team-high four passes defensed.
- 10/11 at Detroit: Finished with four solo tackles, one pressure and two passes defensed.
- 10/18 vs. Cleveland: Recorded six solo tackles.
- 10/25 vs. Minnesota: Made his 40th consecutive start at CB...recorded a season-high 11 solo tackles.
- 11/29 at Baltimore: Recorded six solo tackles, one pressure and one pass breakup.
- 12/27 vs. Baltimore: Recorded two solo tackles, one fumble recovery, one pass breakup and a sack... marked the first sack of his career.
- 1/3 at Miami: Made his 48th consecutive start at CB...recorded four tackles, one pass breakup and an interception, his first of the season.
- [16-16/3-3]: Started all 16 regular-season games for the second consecutive season... finished with 75 tackles (56 solo), one interception and a team-high 14 passes defensed...had five tackles on special teams...started all three postseason games...finished with 13 tackles (11 solo) and four passes defensed...had three postseason tackles on special teams...tied his postseason high by recording seven tackles (five solo) in Super Bowl XLIII.
- 9/7 vs. Houston: Finished second (tied) on the team with eight tackles (six solo)...also had one pass defensed.
- 9/14 at Cleveland: Had seven tackles (six solo)... limited Braylon Edwards to three receptions for 32 yards (10.7 avg.).
- 9/21 at Philadelphia: Made his 20th consecutive start at CB in his 80th career game...finished with seven tackles (five solo)...added one assisted tackle on special teams.
- 10/5 at Jacksonville: Finished with five tackles (three solo) and one QB pressure.
- 10/19 at Cincinnati: Finished with five tackles (four solo) and led the team with two passes defensed.
- 11/9 vs. Indianapolis: Finished with four solo tackles and one pass defensed...had one solo tackle on special teams.
- 11/16 vs. San Diego: Recorded three solo tackles and three passes defensed.

IKE TAYLOR

- 11/30 at New England: Finished with one solo tackle, two QB pressures and one pass defensed.
- 12/7 vs. Dallas: Finished with three tackles (one solo) and recorded his first interception of the season...had one solo tackle on special teams.
- 12/21 at Tennessee: Finished with a season-high 10 tackles (eight solo) and had one pass defensed.
- AFC Divisional Game 1/11 vs. San Diego: Finished with three solo tackles and three passes defensed... had one solo tackle on special teams.
- AFC Championship Game 1/18 vs. Baltimore: Finished with three solo tackles, one pass defense and one QB pressure...had one solo tackle on special teams.
- Super Bowl XLIII 2/1 vs. Arizona: Tied for the team lead with seven tackles (five solo)...had one assisted tackle on special teams.

2007 (16-16/1-0): Started all 16 regular-season games and played in the AFC Wild Card Game... named AFC Defensive Player of the Week in a Week 5 win over Seattle...finished second on team with 90 tackles and led team with three interceptions... finished second on team with 17 passes defensed... also recorded two forced fumbles and a fumble recovery...returned an interception 51 yards for a touchdown in the Week 16 win over St. Louis, the first of his career...had one special teams tackle... had three tackles, an interception and a pass defensed in the playoff loss to Jacksonville, his third consecutive postseason game with an interception, establishing a new postseason team record.

- 9/9 at Cleveland: Tallied six tackles (five solo) while also forcing the first fumble of his career on special teams...had his first interception of the season and returned it for two yards...added one sack for a loss of 10 yards.
- 9/23 vs. San Francisco: Recorded five solo tackles, one pass defensed and one quarterback hit.
- 9/30 at Arizona: Finished the game with six solo tackles and a forced fumble on Cardinals WR Larry Fitzgerald.
- 10/7 vs. Seattle: Registered 46 defensive snaps... had six solo tackles and three passes defensed... recorded his sixth career interception, after intercepting a Matt Hasselbeck pass on the Pittsburgh goal line as time expired going into halftime...part of a defensive unit that allowed only 144 total yards,

- 38 rushing yards, 106 passing yards and only eight first downs...awarded the GMC Defensive Player of the Week for the Week 5.
- 10/28 at Cincinnati: Saw a total of 52 defensive snaps...finished the game with seven solo tackles and one pass defensed.
- 11/5 vs. Baltimore: Finished the game with four tackles (three solo) and one pass defensed...part of a defensive unit that allowed the Ravens only 104 total yards, with 64 coming on the ground and 40 yards by air...the Baltimore offense managed only five first downs all night.
- 11/11 vs. Cleveland: Logged 53 defensive snaps in his 70th career game at LCB...registered four solo tackles, one pass defensed and recovered his first fumble of the season off a Jamal Lewis fumble caused by James Harrison, which led to a Steelers' TD half way through the third quarter.
- 12/2 vs. Cincinnati: Started in his 40th career game...
 logged six solo tackles and one pass defensed.
- 12/9 at New England: Saw action on 57 defensive plays and finished the game with six solo tackles and one pass defensed.
- 12/20 at St. Louis: Registered six solo tackles, three passes defensed and had one interception, which he returned for a 51-yard TD, the first TD of his career.
- 12/30 at Baltimore: Led the team with nine solo tackles (tied)...also had one pass defensed.
- AFC WILD CARD 1/5 vs. Jacksonville: Finished with three tackles (one solo)...had his third career postseason interception in the fourth quarter, returning it 31 yards and setting up a Steelers' touchdown... was also his third consecutive postseason game with an interception.

2006 (16-11): Played in all 16 games and made 11 starts...finished with 74 tackles (64 solo) and posted two interceptions.

- 9/7 vs. Miami: Recorded a team-high three passes defensed and six solo tackles...also registered a quarterback hurry/pressure while logging 60 plays... teamed with Aaron Smith to tackle Ronnie Brown for a loss of two yards on a crucial third-and-two with 6:32 remaining in the fourth quarter and the Steelers trailing.
- 9/18 at Jacksonville: Led all Steelers' defensive backs with 10 tackles and seven solo tackles... logged 67 plays.

IKE TAYLOR

- 9/24 vs. Cincinnati: Covered Bengals all-pro WR Chad Johnson, limiting him to one catch for 11 yards... recorded five tackles (four solo) while logging 57 snaps...recorded a pass defensed and his first interception of the season, which he returned 34 yards to set up a Pittsburgh touchdown.
- 10/8 at San Diego: Recorded a game-high eight solo tackles...logged 71 snaps...recorded two passes defensed, including one in the end zone to prevent a touchdown...added one solo special teams tackle.
- 10/15 vs. Kansas City: Recorded five solo tackles in 60 plays...recovered a fumble and recorded two tackles (one solo) on special teams.
- 10/22 at Atlanta: Recorded two tackles (one solo)... played 69 defensive snaps...recorded one solo special teams tackle.
- 10/29 at Oakland: Started at LCB and recorded three solo tackles and two pass defenses in 49 plays... held All-Pro WR Randy Moss to two catches for 20 yards...held the Raiders to 17 yards passing.
- 11/5 vs. Denver: Recorded six solo tackles and a game-high (tied) four pass defenses...logged 50 plays...added one solo special teams tackle.
- ◆ 11/12 vs. New Orleans: Logged 79 plays and recorded eight tackles (seven solo).
- 11/19 at Cleveland: Logged 62 plays and recorded four tackles (three solo) and one pass defense... added two special teams stops.
- 12/3 vs. Tampa Bay: Saw action in the nickel and dime packages...collected two solo tackles and one pass defense in 30 snaps.
- 12/7 vs. Cleveland: Logged 23 plays and collected two tackles (one solo)...added one special teams tackle.
- 12/17 at Carolina: Logged 34 plays and recorded two solo tackles and one pass defensed...intercepted a fade pass in the end zone intended for Steve Smith in the fourth quarter...added one solo special teams tackle.
- 12/24 vs. Baltimore: Posted three tackles (two solo) and one pass defensed.
- 12/31 at Cincinnati: Started for the first time in six games...responded with seven tackles (six solo), one quarterback hurry/pressure and two passes defensed in 53 snaps...added one solo special teams tackle.

- 2005 [16-15/4-4]: Moved into the starting lineup and started 15 games and all four playoff contests...finished with 89 tackles (66 solo), 25 passes defensed, one interception and two forced fumbles...also had an interception in the AFC Championship Game at Denver and in Super Bowl XL.
- 9/11 vs. Tennessee: Had three tackles, recovered one fumble and defensed one pass.
- 9/18 at Houston: Led all defensive backs with eight tackles (five solo)...returned one kickoff for 19 yards.
- 9/25 vs. New England: Did not start because the Patriots opened the game in a three-TE formation... played 69 defensive snaps and recorded a careerhigh 12 total tackles (10 solo)...also had a pass defensed and two solo special teams tackles.
- ◆ 10/16 vs. Jacksonville: Finished the game with five tackles (four solo) and two passes defensed... started at left CB for the fourth time this season and covered five-time Pro Bowl receiver Jimmy Smith after Deshea Townsend was injured...limited Smith to three catches for 32 yards...made a game-saving pass defense when he deflected a Byron Leftwich pass intended for Smith in the end zone with 31 seconds remaining in the game.
- 10/23 at Cincinnati: Covered Pro Bowl receiver Chad Johnson all game and held him out of the end zone... Recorded four tackles (three solo)...also recorded a quarterback hurry/pressure and a solo special teams tackle.
- 10/31 vs. Baltimore: Finished with nine tackles (six solo) and his first interception of the season (second of career)...also had one fumble recovery... added one pass defensed and also posted a special teams tackle...logged 75 plays.
- 11/6 at Green Bay: Recorded eight tackles (four solo).
- 11/20 at Baltimore: Tied for a team high with nine solo tackles...also had two passes defensed and two special teams tackles.
- 12/4 vs. Cincinnati: Shadowed Pro Bowl receiver Chad Johnson and held him to just five catches for 54 yards and no touchdowns...logged 64 plays and recorded three solo tackles and two passes defensed...also had one solo special teams tackle.
- 12/11 vs. Chicago: Recorded five tackles (two solo) and two passes defensed...alertly returned one punt (off a fake FG try) for 19 yards.

IKE TAYLOR

- 12/18 at Minnesota: Recorded a game-high five passes defensed and three tackles (two solo)... logged 52 plays...prevented a Minnesota touchdown by knocking down a pass to Koren Robinson in the end zone.
- 1/1 vs. Detroit: Recorded four solo tackles and logged 59 defensive snaps...also had one special teams tackle.
- AFC Wild Card Game 1/8 at Cincinnati: Recorded three solo tackles and tied for the team lead with two passes defensed...replaced Quincy Morgan (injured right ankle) on kickoff returns and returned one kick for 36 yards...36-yard return was a career long in the postseason.
- AFC Divisional Game 1/15 at Indianapolis: Recorded nine tackles (seven solo) and held Pro Bowl receiver Marvin Harrison to three catches for 52 yards... returned two kickoffs for 33 yards with a long of 18...also had two special teams solo tackles.
- AFC Championship Game 1/22 at Denver: Recorded one solo tackle...registered his first career postseason interception at the end of the second quarter to set up a touchdown...returned interception one yard...returned two kickoffs for 42 yards...had a long return of 22 yards.
- Super Bowl XL 2/5 vs. Seattle: Recorded team highs in tackles (7) and solo tackles (6) and added two passes defensed...snuffed out a Seahawks' drive with an interception at the Steelers' five-yard line with the team leading 14-10...returned the interception 24 yards to set up a Steelers scoring drive.

2004 (13-1/2-0): Recorded 11 tackles (six solo), one interception and defended four passes.

- 10/17 at Dallas: Returned two kickoffs for 28 yards, a 14-yard average, when Ricardo Colclough left the game due to dehydration...logged 17 defensive plays.
- 10/31 vs. New England: Recorded his first career interception...also was credited with one tackle and two special teams tackles (one solo)...logged 18 defensive plays.
- 11/14 at Cleveland: Registered two solo tackles... also was credited with a pass defensed...played 13 defensive snaps.
- 12/5 at Jacksonville: Finished with one assisted tackle and two passes defensed...returned one kickoff for 19 yards...was credited with one solo special teams tackle...played nine defensive snaps.

- ◆ 1/2 at Buffalo: Led the team with five total tackles (three solo)...made several key plays on special teams, including recovering the Bills' on-side kick near the end of the game...forced a fumble on the Bills' first punt return that led to the Steelers' first score...finished with two special teams assists.... was credited with one pass defensed...returned two kickoffs for 34 yards.
- AFC Divisional Playoff Game 1/15 vs. N.Y. Jets: Returned three kickoffs for 58 yards, including one of 30 and one of 28 yards...also was credited with one solo special teams tackle.
- AFC Championship Game 1/23 vs. New England: Registered one solo special teams tackle...also returned three kickoffs for 29 yards, including a long of 17.
- 2003 (16-1): Led the team with 831 yards on 37 kickoff returns for a 22.5-yard average...finished with 18 solo tackles and 18 special teams tackles (11 solo).
- 9/7 vs. Baltimore: Played 12 defensive snaps in his pro debut and was credited with one pass defensed...also had one special teams tackle... returned two kickoffs for 29 yards.
- 9/14 at Kansas City: Led the team in special teams tackles (two solo)...returned two kickoffs for 43 yards.
- 9/21 at Cincinnati: Nearly broke the opening kickoff for a touchdown, returning it 40 yards.
- 9/28 vs. Tennessee: Returned two kickoffs for 28 yards...led the team with three special teams tackles (two solo).
- ▶ 10/5 Cleveland: Nearly broke two kickoff returns for touchdowns—one for a career-long 53 yards and another for 38 yards...averaged 31 yards on four returns...also downed a Josh Miller punt at the one-yard line.
- ▶ 10/26 vs. St. Louis: Had another solid day as a kick returner...averaged 24.2 yards on six returns (145 yards total)...was credited with two special teams tackles (one solo).
- 11/9 vs. Arizona: Returned three kickoffs for 56 yards (18.7 avg.), including a long of 20 yards...finished with one solo tackle...was credited with a solo special teams tackle...played 44 defensive snaps.
- 11/23 at Cleveland: Made his first career start as the Steelers lined up in their dime defense...returned one kickoff for 23 yards...finished with three tack-

IKE TAYLOR

les...also was credited with one pass defense and two special teams tackles (one solo)...logged 54 defensive plays.

 12/7 vs. Oakland: Recorded a season-high four solo tackles.

Made the transition from offense to the defensive backfield as a senior...only played two seasons of collegiate football but managed to record 49 tackles (37 solo) with eight passes defensed and two forced fumbles...added 323 yards and three touchdowns on 70 carries (4.6 avg) and 125 yards on 18 receptions (6.9 avg) on offense and gained 490 yards on 27 kickoff returns (18.1 avg.)...majored in psychology. 2002: Was a Super Sleeper Team and All-Sun Belt Conference second-team selection by The NFL Draft Report as a senior...moved into the starting lineup at right cornerback...recorded 46 tackles (34 solo) with eight pass defenses and two forced fumbles...did not allow an opponent to catch a pass in four

games...returned nine kickoffs for 210 yards (23.3 avg.). 2001: Played in every game on special teams and saw action as a tailback in nine contests...joined the team as a walk-on, earning a scholarship prior to the 2001 season...had 70 carries for 323 yards (4.6 avg.) and three touchdowns...caught 18 passes for 125 yards (6.9 avg.) and returned 18 kickoffs for 280 yards (15.6 avg.)...recorded three solo tackles. 2000: Did not play football.

PERSONAL

Attended Abramson High School (Gretna, La.)...was an All-District 9-5A first-team selection as a junior and senior...played running back, defensive end, cornerback and placekicker during his three-year career...led the team to the state playoffs in each of his three seasons with the varsity squad... lettered three times as a guard and small forward on the basketball team...earned All-District 9-5A basketball honors as a senior, as the team compiled a 25-6 record in 1998...lives in New Orleans, Louisiana...son of Cora E. Taylor...has a son, Ivan...Full name: Ivan Taylor.

Date	Opponent	GP	GS	T	AT	TOT	Sacks	Yds	Int/Yds	PD	FF	FR
9/8	TENNESSEE	1	1	3	0	3	0.0	0.0	0/0	0	0	0
9/16	at Cincinnati	1	1	4	0	4	0.0	0.0	0/0	0	0	0
9/22	CHICAGO	1	1	6	0	6	0.0	0.0	0/0	0	0	0
9/29	vs. Minnesota	1	1	3	4	7	0.0	0.0	0/0	2	0	0
10/13	at N.Y. Jets	1	1	1	2	3	0.0	0.0	0/0	0	0	0
10/20	BALTIMORE	1	1	3	0	3	0.0	0.0	0/0	0	0	0
10/27	at Oakland	1	1	3	0	3	0.0	0.0	0/0	1	0	0
11/3	at New England	1	1	3	0	3	0.0	0.0	0/0	0	0	0
11/10	BUFFAL0	1	1	4	3	7	0.0	0.0	0/0	1	0	0
11/17	DETROIT	1	1	1	0	1	0.0	0.0	0/0	4	0	0
11/24	at Cleveland	1	1	4	1	5	0.0	0.0	0/0	0	0	0
11/28	at Baltimore	1	1	3	0	3	0.0	0.0	0/0	2	0	0
12/8	MIAMI	1	1	1	1	2	0.0	0.0	0/0	0	0	0
12/15	CINCINNATI	1	1	6	0	6	0.0	0.0	0/0	2	0	0
12/22	at Green Bay	1	1	3	2	5	0.0	0.0	0/0	0	0	0
12/29	Cleveland	1	1	5	0	5	0.0	0.0	0/0	1	0	0
SEASOI	N TOTALS	16	16	53	13	66	0.0	0.0	0/0	13	0	0

Iayı	or's 2012 GAMI	-BY-GA	ME STATE	SIIUS								
Date	Opponent	GP	GS	T	AT	TOT	Sacks	Yds	Int/Yds	PD	FF	FR
9/9	at Denver	1	1	1	1	2	0.0	0.0	0/0	1	0	0
9/16	N.Y. JETS	1	1	0	0	0	0.0	0.0	0/0	2	0	0
9/23	at Oakland	1	1	4	1	5	0.0	0.0	0/0	0	0	0
10/7	PHILADELPHIA	1	1	4	1	5	0.0	0.0	0/0	0	0	0
10/11	at Tennessee	1	1	5	0	5	0.0	0.0	0/0	2	0	0
10/21	at Cincinnati	1	1	1	2	3	0.0	0.0	0/0	1	0	0
10/28	WASHINGTON	1	1	1	1	2	0.0	0.0	0/0	1	0	0
11/4	at N.Y. Giants	1	1	4	1	5	0.0	0.0	1/3	1	0	0
11/12	KANSAS CITY	1	1	1	0	1	0.0	0.0	0/0	1	0	0
11/18	BALTIMORE	1	1	4	1	5	0.0	0.0	0/0	2	0	0
11/25	at Cleveland	1	1	2	0	2	0.0	0.0	0/0	2	0	0
12/2	at Baltimore	1	1	0	0	0	0.0	0.0	0/0	1	0	0

IKE TAYLOR

Tayl	or's 2012 G/	AME-BY-GAN	ME STAT	ISTICS (C	ontinued)							
Date	Opponent	GP	GS	T	AT	TOT	Sacks	Yds	Int/Yds	PD	FF	FR
12/9	SAN DIEGO						INACTIVE					
12/16	at Dallas						INACTIVE					
12/23	Cincinnati						INACTIVE					
12/30	Cleveland					RESE	RVE/INJURE	D LIST				
SEASON	N TOTALS	12	12	27	8	35	0.0	0.0	1/3	14	0	0

Tayl	or's 2011 GAME-	BY-G/	ME STATI	STICS								
Date	Opponent	GP	GS	T	AT	TOT	Sacks	Yds	Int/Yds	PD	FF	FR
9/11	at Baltimore	1	1	1	0	1	0.0	0.0	0/0	1	0	0
9/18	SEATTLE	1	1	1	0	1	0.0	0.0	0/0	1	0	0
9/25	at Indianapolis	1	1	0	0	0	0.0	0.0	0/0	1	0	0
10/2	at Houston	1	1	2	2	4	0.0	0.0	0/0	0	0	0
10/9	TENNESSEE	1	1	1	1	2	0.0	0.0	0/0	1	0	0
10/16	JACKSONVILLE	1	1	1	1	2	0.0	0.0	0/0	2	0	0
10/23	at Arizona	1	1	2	0	2	0.0	0.0	0/0	0	0	0
10/30	NEW ENGLAND	1	1	5	0	5	0.0	0.0	0/0	2	0	0
11/6	BALTIMORE	1	1	4	0	4	0.0	0.0	0/0	0	0	0
11/13	at Cincinnati	1	1	1	1	2	0.0	0.0	0/0	2	0	0
11/27	at Kansas City	1	1	5	1	6	0.0	0.0	1/29	1	0	0
12/4	CINCINNATI	1	1	3	0	3	0.0	0.0	1/0	3	0	0
12/8	CLEVELAND	1	1	1	0	1	0.0	0.0	0/0	1	0	0
12/19	at San Francisco	1	1	2	0	2	0.0	0.0	0/0	1	0	0
12/24	ST. LOUIS	1	1	3	0	3	0.0	0.0	0/0	3	0	0
1/1	at Cleveland	1	1	1	0	1	0.0	0.0	0/0	1	0	0
SEASON	N TOTALS	16	16	33	6	39	0.0	0.0	2/29	20	0	0
POSTS	EASON											
1/8	at Denver	1	1	2	0	2	0.0	0.0	0/0	0	0	0
POSTSE	ASON TOTALS	1	1	2	0	2	0.0	0.0	0/0	0	0	0

Tayl	or's 2010 GAME	-BY-GA	ME STAT	ISTICS								
Date	Opponent	GP	GS	T	AT	TOT	Sacks	Yds	Int/Yds	PD	FF	FR
9/12	ATLANTA	1	1	5	1	6	0.0	0.0	0/0	1	0	0
9/19	at Tennessee	1	1	5	3	8	0.0	0.0	0/0	0	0	0
9/26	at Tampa Bay	1	1	3	0	3	0.0	0.0	0/0	1	0	0
10/3	BALTIMORE	1	1	5	4	9	0.0	0.0	1/0	1	0	0
10/17	CLEVELAND	1	1	1	3	4	0.0	0.0	0/0	1	0	0
10/24	at Miami	1	1	3	0	3	0.0	0.0	0/0	0	0	0
10/31	at New Orleans	1	1	5	0	5	0.0	0.0	1/9	1	0	0
11/8	at Cincinnati	1	1	1	1	2	0.0	0.0	0/0	1	0	0
11/14	NEW ENGLAND	1	1	5	2	7	0.0	0.0	0/0	0	0	0
11/21	OAKLAND	1	1	2	1	3	0.0	0.0	0/0	1	1	0
11/28	at Buffalo	1	1	2	1	3	0.0	0.0	0/0	1	0	0
12/5	at Baltimore	1	0	2	1	3	1.0	11.0	0/0	1	0	0
12/12	CINCINNATI	1	1	6	0	6	0.0	0.0	0/0	0	0	0
12/19	N.Y. JETS	1	1	3	0	3	0.0	0.0	0/0	0	0	0
12/23	CAROLINA	1	1	4	1	5	0.0	0.0	0/0	1	0	0
1/2	at Cleveland	1	1	2	0	2	0.0	0.0	0/0	1	0	0
SEASO	N TOTALS	16	15	54	18	72	1.0	11.0	2/9	11	1	0
POSTS	EASON											
1/15	BALTIMORE	1	1	4	0	4	0.0	0.0	0/0	2	0	0
1/23	N.Y. JETS	1	1	4	1	5	1.0	7.0	0/0	1	1	0
2/6	vs. Green Bay	1	1	4	0	4	0.0	0.0	0/0	0	0	0
POSTS	EASON TOTALS	3	3	12	1	13	1.0	7.0	0/0	3	0	0

Iuyi	Or'S ZUUS GAN	IE-BY-GA	ME 21411	21162								
Date	Opponent	GP	GS	Т	AT	TOT	Sacks	Yds	Int/Yds	PD	FF	FR
9/10	TENNESSEE	1	1	2	0	2	0.0	0.0	0/0	1	0	0
9/20	at Chicago	1	1	3	0	3	0.0	0.0	0/0	0	0	0
9/27	at Cincinnati	1	1	6	0	6	0.0	0.0	0/0	4	0	0
10/4	SAN DIEGO	1	1	4	0	4	0.0	0.0	0/0	2	0	0

IKE TAYLOR

Date 10/11	or's 2009 GAME											
IU/II	Opponent	GP	GS	T	AT	TOT 4	Sacks	Yds	Int/Yds	PD 2	FF	ı
10/18	at Detroit CLEVELAND	1	1	4 6	0	6	0.0	0.0	0/0 0/0	0	0	
10/18	MINNESOTA	1	1	11	0	11	0.0	0.0	0/0	0	0	
11/9	at Denver	1	1	4	0	4	0.0	0.0	0/0	0	0	
11/15	CINCINNATI	1	1	2	0	2	0.0	0.0	0/0	1	0	
11/22	at Kansas City	1	1	4	0	4	0.0	0.0	0/0	1	0	
11/29	at Baltimore	1	1	6	0	6	0.0	0.0	0/0	1	0	
12/6	OAKLAND	1	1	2	0	2	0.0	0.0	0/0	0	0	
12/10	at Cleveland	1	1	1	0	1	0.0	0.0	0/0	0	0	
12/20	GREEN BAY	1	1	2	0	2	0.0	0.0	0/0	0	0	
12/27	BALTIMORE	1	1	2	0	2	1.0	8.0	0/0	1	0	
1/3	at Miami	1	1	4	0	4	0.0	0.0	1/20	1	0	
SEASON	N TOTALS	16	16	63	0	63	1.0	8.0	1/20	14	0	
Tayl	or's 2008 GAME	-BY-GA	ME STAT	ISTICS								
Date	Opponent	GP	GS	T	AT	TOT	Sacks	Yds	Int/Yds	PD	FF	
9/7	HOUSTON	1	1	6	2	8	0.0	0.0	0/0	1	0	
9/14	at Cleveland	1	1	6	1	7	0.0	0.0	0/0	0	0	
9/21	at Philadelphia	1	1	5	2	7	0.0	0.0	0/0	0	0	
9/29	BALTIMORE	1	1	0	1	1	0.0	0.0	0/0	0	0	
0/5	at Jacksonville	1	1	3	2	5	0.0	0.0	0/0	0 2	0	
LO/19 LO/26	at Cincinnati N.Y. GIANTS	1	1	4	1	5 5	0.0	0.0	0/0 0/0	1	0	
11/3	at Washington	1	1	3	0	3	0.0	0.0	0/0	2	0	
1/3	INDIANAPOLIS	1	1	4	0	4	0.0	0.0	0/0	1	0	
1/16		1	1	3	0	3	0.0	0.0	0/0	3	0	
1/20	CINCINNATI	1	1	3	1	4	0.0	0.0	0/0	0	0	
1/30	at New England	1	1	1	0	1	0.0	0.0	0/0	1	0	
12/7	DALLAS	1	1	1	2	3	0.0	0.0	1/0	0	0	
12/14	at Baltimore	1	1	2	3	5	0.0	0.0	0/0	2	0	
12/21	at Tennessee	1	1	8	2	10	0.0	0.0	0/0	1	0	
	CLEVELAND	1	1	3	1	4	0.0	0.0	0/0	0	0	
	N TOTALS	16	16	56	19	75	0.0	0.0	1/0	14	0	
1/11	SAN DIEGO	1	1	3	0	3	0.0	0.0	0/0	3	0	
1/18	BALTIMORE	1	1	3	0	3	0.0	0.0	0/0	1	0	
2/1	vs. Arizona	1	1	5	2	7	0.0	0.0	0/0	0	0	
	ASON TOTALS	3	3	11	2	13	0.0	0.0	0/0	4	0	
Tayl	or's 2007 GAME	-BY-GA	ME STAT	ISTICS								
Date	Opponent	GP	GS	T	AT	TOT	Sacks	Yds	Int/Yds	PD	FF	
9/9	at Cleveland	1	1	5	1	6	1.0	10.0	1/2	0	1	
9/16	BUFFAL0	1	1	6	0	6	0.0	0.0	0/0	1	0	
9/23	SAN FRANCISCO	1	1	5	0	5	0.0	0.0	0/0	1	0	
9/30	at Arizona	1	1	6	0	6	0.0	0.0	0/0	0	0	
.0/7	SEATTLE	1	1	6	0	6	0.0	0.0	1/3	3	0	
10/21	at Denver	1	1	5	0	5	0.0	0.0	0/0	0	0	
.0/28	at Cincinnati	1	1	7	0	7	0.0	0.0	0/0	1	0	
1/5	BALTIMORE	1	1	3 4	1 0	4	0.0	0.0	0/0 0/0	1	0	
1/11	cleveland at N.Y. Jets	1	1	4	0	4	0.0 0.0	0.0	0/0	1	0	
		1	1	3	1	4	0.0	0.0	0/0	1	0	
	CINCINNATI	1	1	6	0	6	0.0	0.0	0/0	1	0	
1/26	at New England	1	1	6	0	6	0.0	0.0	0/0	1	0	
1/26 12/2		1	1	5	1	6	0.0	0.0	0/0	1	0	
11/26 12/2 12/9	JACKSONVILLE					6	0.0	0.0	1/51t	3	0	
11/26 12/2 12/9 12/16	JACKSONVILLE at St. Louis		1	6	U							
.1/26 .2/2 .2/9 .2/16 .2/20	JACKSONVILLE at St. Louis at Baltimore	1 1	1	6 9	0	9	0.0	0.0	0/0	1	0	
11/26 12/2 12/9 12/16 12/20 12/30	at St. Louis	1										
11/26 12/2 12/9 12/16 12/20 12/30 EASON	at St. Louis at Baltimore	1 1	1	9	0	9	0.0	0.0	0/0	1	0	

IKE TAYLOR

											IKE IA	YLUK
Taylor	' <mark>s</mark> 2006 game	-BY-GA	ME STAT	ISTICS								
Date O	pponent	GP	GS	T	AT	TOT	Sacks	Yds	Int/Yds	PD	FF	FI
9/7 M	IAMI	1	1	6	0	6	0.0	0	0/0	3	0	-
	t Jacksonville	1	1	7	3	10	0.0	0	0/0	0	0	-
	INCINNATI	1	1	4	1	5	0.0	0	1/34	1	0	
	t San Diego	1	1	8	0	8	0.0	0	0/0	2	0	
	ANSAS CITY	1	1	5	0	5	0.0	0	0/0	0	0	
	t Atlanta	1	1	1	1	2	0.0	0	0/0	0	0	
	0akland	1	1	3	0	3	0.0	0	0/0	2	0	
	ENVER	1	1	6	0	6	0.0	0	0/0	4	0	
	EW ORLEANS	1	1	7	1	8	0.0	0	0/0	0	0	
	Cleveland	1	1	3	1	4	0.0	0	0/0	1	0	
	Baltimore	1	0	1	0	1	0.0	0	0/0	0	0	
	AMPA BAY	1	0	2	0	2	0.0	0	0/0	1	0	
	LEVELAND	1	0	1	1	2	0.0	0	0/0	0	0	
	Carolina	1	0	2	0	2	0.0	0	1/0	1	0	
	ALTIMORE	1	0	2	1	3	0.0	0	0/0	1	0	
	Cincinnati	1	1	6	1	7	0.0	0	0/0	2	0	
EASON TO	DTALS	16	11	64	10	74	0.0	0	2/34	18	0	
Tavlor	's 2005 GAME	-BY-GA	ME STAT	ISTICS								
	pponent	GP	GS	T	AT	TOT	Sacks	Yds	Int/Yds	PD	FF	F
	NNESSEE	1	1	2	1	3	0.0	0.0	0/0	1	0	
	Houston	1	1	5	3	8	0.0	0.0	0/0	0	0	
9/25 NI	EW ENGLAND	1	0	10	2	12	0.0	0.0	0/0	1	0	
	San Diego	1	1	5	0	5	0.0	0.0	0/0	3	0	
	ACKSONVILLE	1	1	4	1	5	0.0	0.0	0/0	2	0	
L0/23 at	t Cincinnati	1	1	3	1	4	0.0	0.0	0/0	0	0	
10/31 B/	ALTIMORE	1	1	6	3	9	0.0	0.0	1/0	1	0	
11/6 at	Green Bay	1	1	4	4	8	0.0	0.0	0/0	0	0	
11/13 Cl	LEVELAND	1	1	3	1	4	0.0	0.0	0/0	0	0	
11/20 at	Baltimore	1	1	9	0	9	0.0	0.0	0/0	2	0	
11/28 at	Indianapolis	1	1	2	2	4	0.0	0.0	0/0	2	0	
12/4 CI	INCINNATI	1	1	3	0	3	0.0	0.0	0/0	2	0	
12/11 CH	HICAGO	1	1	2	3	5	0.0	0.0	0/0	2	0	
12/18 at	Minnesota	1	1	2	1	3	0.0	0.0	0/0	5	0	
12/24 at	Cleveland	1	1	2	1	3	0.0	0.0	0/0	3	0	- 1
L/1 DI	ETROIT	1	1	4	0	4	0.0	0.0	0/0	1	0	- 1
SEASON TO	DTALS	16	15	66	23	89	0.0	0.0	1/0	25	0	- 1
OSTSEA												
	Cincinnati	1	1	3	0	3	0.0	0.0	0/0	2	0	
	Indianapolis	1	1	7	2	9	0.0	0.0	0/0	0	0	
	Denver	1	1	1	0	1	0.0	0.0	1/1	1	0	
	s. Seattle	1	1	6	1	7	0.0	0.0	1/24	2	0	
POSTSEAS	ON TOTALS	4	4	17	3	20	0.0	0.0	2/25	5	0	
Taylor	's 2004 GAME	E-BY-GA	ME STAT	ISTICS								
	pponent	GP	GS	T	AT	TOT	Sacks	Yds	Int/Yds	PD	FF	F
	AKLAND						INACTIVE					
	Baltimore			_	_	_	INACTIVE			_	_	
	t Miami	1	0	0	0	0	0.0	0.0	0/0	0	0	
	INCINNATI	1	0	0	0	0	0.0	0.0	0/0	0	0	
	LEVELAND			_			INACTIVE					
0/17 at		1	0	0	0	0	0.0	0.0	0/0	0	0	
	EW ENGLAND	1	0	0	1	1	0.0	0.0	1/0	0	0	
	HILADELPHIA	1	0	1	0	1	0.0	0.0	0/0	0	0	
	Cleveland	1	0	2	0	2	0.0	0.0	0/0	1	0	
	Cincinnati	1	0	0	0	0	0.0	0.0	0/0	0	0	
	ASHINGTON	1	0	0	1	1	0.0	0.0	0/0	0	0	
	Jacksonville	1	1	0	1	1	0.0	0.0	0/0	2	0	
L2/12 N.		1	0	0	0	0	0.0	0.0	0/0	0	0	
.2/18 at	N.Y. Giants	1	0	0	0	0	0.0	0.0	0/0	0	0	

IKE TAYLOR

Iayl	or's 2004 GAME	-BY-GA	ME STATI	\$1105 <i>(0</i>	ontinued)							
Date	Opponent	GP	GS	T	ΑT	TOT	Sacks	Yds	Int/Yds	PD	FF	FR
12/26	BALTIMORE	1	0	0	0	0	0.0	0.0	0/0	0	0	0
1/2	at Buffalo	1	0	3	2	5	0.0	0.0	0/0	1	0	0
SEASO	N TOTALS	13	1	6	5	11	0.0	0.0	1/0	4	0	0
POSTS	EASON											
1/15	N.Y. JETS	1	0	0	0	0	0.0	0.0	0/0	0	0	0
1/23	NEW ENGLAND	1	0	0	0	0	0.0	0.0	0/0	0	0	0
POSTSE	ASON TOTALS	2	0	0	0	0	0.0	0.0	0/0	0	0	0
Tayl	or's 2003 GAME	-BY-GA	ME STATI	STICS								
Date	Opponent	GP	GS	T	ΑT	TOT	Sacks	Yds	Int/Yds	PD	FF	FR
9/7	BALTIMORE	1	0	0	0	0	0.0	0.0	0/0	1	0	0
9/14	at Kansas City	1	0	0	0	0	0.0	0.0	0/0	0	0	0
9/21	at Cincinnati	1	0	0	0	0	0.0	0.0	0/0	0	0	0
9/28	TENNESSEE	1	0	0	0	0	0.0	0.0	0/0	0	0	0
10/5	CLEVELAND	1	0	0	0	0	0.0	0.0	0/0	0	0	0
10/12	at Denver	1	0	0	0	0	0.0	0.0	0/0	0	0	0
10/26	ST. LOUIS	1	0	0	0	0	0.0	0.0	0/0	0	0	0
11/2	at Seattle	1	0	0	0	0	0.0	0.0	0/0	0	0	0
11/9	ARIZONA	1	0	1	0	1	0.0	0.0	0/0	0	0	0
11/17	at San Francisco	1	0	2	0	2	0.0	0.0	0/0	0	0	0
11/23	at Cleveland	1	1	3	0	3	0.0	0.0	0/0	1	0	0
11/30	CINCINNATI	1	0	2	0	2	0.0	0.0	0/0	0	0	0
12/7	OAKLAND	1	0	4	0	4	0.0	0.0	0/0	0	0	0
12/14	at N.Y. Jets	1	0	2	0	2	0.0	0.0	0/0	0	0	0
12/21	SAN DIEGO	1	0	3	0	3	0.0	0.0	0/0	1	0	0
12/28	at Baltimore	1	0	1	0	1	0.0	0.0	0/0	0	0	0
CEACUI	2 IATOT I	16	- 1	18	n	18	0.0	0.0	n/n	3	n	n

REGUL	LAR SEASON											
Year	Team	GP	GS	T	AT	TOT	Sacks	Yds	Int/Yds	PD	FF	FR
2003	Pittsburgh	16	1	18	0	18	0.0	0.0	0/0	3	0	0
2004	Pittsburgh	13	1	6	5	11	0.0	0.0	1/0	4	0	0
2005	Pittsburgh	16	15	66	23	89	0.0	0.0	1/0	25	0	2
2006	Pittsburgh	16	11	64	10	74	0.0	0.0	2/34	18	0	0
2007	Pittsburgh	16	16	86	4	90	1.0	10.0	3/56	17	1	1
2008	Pittsburgh	16	16	56	19	75	0.0	0.0	1/0	14	0	0
2009	Pittsburgh	16	16	63	0	63	1.0	8.0	1/20	14	0	1
2010	Pittsburgh	16	15	54	18	72	1.0	11.0	2/9	11	1	0
2011	Pittsburgh	16	16	33	6	39	0.0	0.0	2/29	20	0	0
2012	Pittsburgh	12	12	27	8	35	0.0	0.0	1/3	14	0	0

				PL	INT RETUI	RNS			к	ICKOFF RE	TURNS	
Date	Opponent	No	FC	Yds	Avg	Lg	TD	No	Yds	Avg	Lg	TD
2003	Pittsburgh	0	0	0	0.0	0	0	37	831	22.5	53	0
2004	Pittsburgh	0	0	0	0.0	0	0	11	184	16.7	22	0
2005	Pittsburgh	1	0	19	19.0	19	0	3	59	19.7	24	0
2006	Pittsburgh	1	0	0	0.0	0	0	4	72	18.0	23	0
NFL To	tals	2	0	19	9.5	19	0	55	1,146	20.8	53	0

66

632

0.0

3.0

0.0

29.0

0/0

14/151

13

153

0

0

Career Special Teams Tackles (63): 18 in '03, 8 in '04, 8 in '05, 10 in '06, 1 in '07, 5 in '08, 2 in '09, 9 in '10 and 2 in '11.

13

106

Additional Statistics: Recovered a fumble on special teams in 2006...forced a fumble on special teams in 2007...scored his first career touchdown on a 51-yard interception return at St. Louis, 12/20/07.

POSTSEASON

2013 Pittsburgh

NFL Totals

16

169

16

135

53

526

Taylor's CAREER TOTALS

Year	Team	GP	GS	T	AT	TOT	Sacks	Yds	Int/Yds	PD	FF	FR
2004	Pittsburgh	2	0	0	0	0	0.0	0.0	0/0	0	0	0
2005	Pittsburgh	4	4	17	3	20	0.0	0.0	2/25	5	0	0

IKE TAYLOR

Tayl	or's CAREER	TOTALS (C	ontinued)									
POSTS	EASON											
Year	Team	GP	GS	T	AT	TOT	Sacks	Yds	Int/Yds	PD	FF	FR
2007	Pittsburgh	1	0	1	2	3	0.0	0.0	1/31	1	0	0
2008	Pittsburgh	3	3	11	2	13	0.0	0.0	0/0	4	0	0
2010	Pittsburgh	3	3	12	1	13	1.0	7.0	0/0	3	1	0
2011	Pittsburgh	1	1	2	0	2	0.0	0.0	0/0	0	0	0
NFL To	tals	14	11	43	8	51	1.0	7.0	3/56	13	1	0

Postseason Special Teams Tackles (8): 1 in '04, 2 in '05, 3 in '08 and 2 in '10.

REGULAR-SEASON SINGLE-GAME HIGHS:

Total Tackles: 12, vs. New England, 9/25/05; Solo Tackles: 11, vs. Minnesota, 10/25/09; Sacks: 1, three times, last at Baltimore, 12/5/10; Sack Yards: 11, at Baltimore, 12/5/10; Interceptions: 1, 14 times, last at NY. Giants, 11/4/12; Interception Yards: 51, at St. Louis, 12/20/07; Passes Defensed: 5, at Minnesota, 12/18/05; Forced Fumbles: 1, twice, last vs. Oakland, 11/21/10; Fumble Recoveries: 1, four times, last vs. Baltimore, 12/27/09; Kickoff Returns: 6, vs. St. Louis, 10/23/03; Kickoff Return Yards: 145, vs. St. Louis, 10/23/03; Kickoff Return Avg. [Min. 3 Ret.]: 31.0, vs. Cleveland, 10/5/03; Kickoff Return Long: 53, vs. Cleveland, 10/5/03.



CAM THOMAS DT

HEIGHT: 6-4 WEIGHT: 330 COLLEGE: North Carolina BORN: Dec. 12, 1986 BIRTHPLACE: Cheraw, S.C. HOW ACQUIRED: UFA-'14 (from San Diego) NFL EXPERIENCE: 5th year

(54-15/2-1): Signed a two-year contract with the Steelers as an unrestricted free agent (from San Diego) on March 14, 2014...declared an unrestricted free agent on March 11, 2014...signed a four-year contract with the Chargers on July 9, 2010... originally selected by the Chargers in the fifth round (146th overall) of the 2010 NFL Draft.

[16-10/2-1)(SD): Appeared in all 16 games and both postseason contests...made a careerhigh 10 regular-season starts and started the AFC Wild Card Game at Cincinnati...matched a careerhigh with 30 tackles (2012)...has now appeared in 48 consecutive regular-season contests.

- 9/9 vs. Houston: Started at DT...recorded his first career interception on the opening play of the game...led to a Chargers touchdown on the next play...also tied a single-game and single-season career high with two passes defensed.
- 12/1 vs. Cincinnati: Tied a career-high with four tackles (two solo).
- 12/29 vs. Kansas City: Set a career high with four solo tackles...the four total tackles also tied a career high.
- ◆ AFC Wild Card Game 1/5 at Cincinnati: Started at

DT...recorded his first career postseason sack for a three-yard loss...finished with two tackles.

- AFC Divisional Game 1/12 at Denver: Saw action on the defensive line and recorded one solo tackle.
- [16-3](SD): Appeared in all 16 contests, making three starts at DT...set a new single-season career high with 30 total tackles and 20 solo stops... recorded at least two tackles in 12 games...played in all 16 regular-season games for the second consecutive season.

[16-2](SD): Played in all 16 games and made two starts...registered a career-high four sacks to go along with 26 tackles.

- 10/31 at Kansas City: Registered one sack for a loss of eight yards and two tackles.
- 11/20 at Chicago: Made his first NFL start...set a season-high and a career high with four total tackles (three solo).
- 11/27 vs. Denver: Finished with one sack and three tackles.
- 12/5 at Jacksonville: Registered his third sack of the season, this one for a loss of 11 yards...registered sacks in consecutive games for the first time in his career.

CAM THOMAS

- 12/11 vs. Buffalo: Recorded the first two passes defensed of his career.
- 12/24 at Detroit: Tallied one sack and four total tackles.
- **2010 (6-0)(SD):** Appeared in six contests as a rookie...tallied a pair of sacks to go along with eight tackles.
- 10/10 at Oakland: Made three tackles in his NFL debut.
- 11/22 vs. Denver: Registered his first career sack, dropping QB Kyle Orton for an eight-yard loss.
- 12/16 vs. San Francisco: Recorded his second sack of the season, this one for a loss of 10 yards...added a pair of tackles.

Played four seasons at UNC, appearing in 46 games...totaled 83 tackles, nine TFL and 3.5 sacks...African-American studies major. 2009: Started all 13 games...totaled 23 tackles, 2.5 TFL, three QB pressures and one blocked kick...scored his first career touchdown on a 20-yard fumble return at Boston

College...matched a career high with six tackles against Georgia Tech...blocked a field goal in a win over East Carolina. 2008: Started all 13 games...registered 34 tackles, 3.5 TFL and one sack...set a career high with six tackles against Georgia Tech while also recording one sack. 2007: Appeared in seven games, making three starts...missed five games due to an ankle injury... finished the season with eight tackles, 1.5 TFL and one sack. 2006: Played in all 12 games on the defensive line...recorded 18 tackles, 1.5 TFL and 1.5 sacks...finished with a season-high five tackles against Furman... registered his first collegiate sack against Duke.

FERSONAL Graduate of North Moore High School [Eagle Springs, N.C.]...lettered in both football and basketball...ranked the No. 19 player in North Carolina by SuperPrep...played both defensive tackle and fullback in high school...rushed for 798 yards and 12 touchdowns on 130 carries as a senior...led the team with 50 tackles as a junior...also ran for 600 yards and six touchdowns as a junior...son of Janet and Milton Person and Ronnie Thomas...Full name: Camaron Jamel Thomas.

Date	Opponent	GP	GS	T	AT	TOT	Sacks	Yds	Int/Yds	PD	FF	FR
9/9	Houston	1	1	1	2	3	0.0	0.0	1/0	2	0	0
9/15	at Philadelphia	1	0	1	0	1	0.0	0.0	0/0	0	0	0
9/22	at Tennessee	1	1	2	0	2	0.0	0.0	0/0	0	0	0
9/29	DALLAS	1	1	0	0	0	0.0	0.0	0/0	0	0	0
10/6	at Oakland	1	1	0	0	0	0.0	0.0	0/0	0	0	0
10/14	INDIANAPOLIS	1	1	0	2	2	0.0	0.0	0/0	0	0	0
10/20	at Jacksonville	1	1	0	1	1	0.0	0.0	0/0	0	0	0
11/3	at Washington	1	1	1	1	2	0.0	0.0	0/0	0	0	0
11/10	DENVER	1	0	3	0	3	0.0	0.0	0/0	0	0	0
11/17	at Miami	1	1	0	1	1	0.0	0.0	0/0	0	0	0
11/24	at Kansas City	1	1	0	1	1	0.0	0.0	0/0	0	0	0
12/1	CINCINNATI	1	1	2	2	4	0.0	0.0	0/0	0	0	0
12/8	N.Y. GIANTS	1	0	1	0	1	0.0	0.0	0/0	0	0	0
12/12	at Denver	1	0	1	1	2	0.0	0.0	0/0	0	0	0
12/22	OAKLAND	1	0	2	1	3	0.0	0.0	0/0	0	0	0
12/29	KANSAS CITY	1	0	4	0	4	0.0	0.0	0/0	0	0	0
SEASOI	N TOTALS	16	10	18	12	30	0.0	0.0	1/0	2	0	0
POSTS	EASON											
1/5	at Cincinnati	1	1	2	0	2	1.0	3.0	0/0	0	0	0
1/12	at Denver	1	0	1	0	1	0.0	0.0	0/0	0	0	0
POSTSE	EASON TOTALS	2	1	3	0	3	1.0	3.0	0/0	0	0	0

Thor	nas' 2012 GAM	E-BY-G <i>i</i>	IME STATI	STICS								
Date	Opponent	GP	GS	T	AT	TOT	Sacks	Yds	Int/Yds	PD	FF	FR
9/10	at Oakland	1	0	0	0	0	0.0	0.0	0/0	0	0	0
9/16	TENNESSEE	1	0	0	0	0	0.0	0.0	0/0	0	0	0
9/23	ATLANTA	1	0	1	1	2	0.0	0.0	0/0	0	0	0
9/30	at Kansas City	1	0	2	1	3	0.0	0.0	0/0	0	0	0
10/7	at New Orleans	1	0	1	1	2	0.0	0.0	0/0	0	0	0
10/15	DENVER	1	0	2	0	2	0.0	0.0	0/0	0	0	0
10/28	at Cleveland	1	0	1	1	2	0.0	0.0	0/0	0	0	0
11/1	KANSAS CITY	1	0	1	1	2	0.0	0.0	0/0	0	0	0

											CAM TH	UIIIAS
Thom	as' 2012 GAME	-BY-G <i>i</i>	ME STAT	ISTICS (Continued)							
ate C	Opponent	GP	GS	T	AT	TOT	Sacks	Yds	Int/Yds	PD	FF	F
	at Tampa Bay	1	0	0	0	0	0.0	0.0	0/0	0	0	
1/18 a	at Denver	1	0	2	1	3	0.0	0.0	0/0	0	0	
1/25 E	BALTIMORE	1	1	2	0	2	0.0	0.0	0/0	0	0	
2/2 0	CINCINNATI	1	0	0	0	0	0.0	0.0	0/0	0	0	
2/9 a	at Pittsburgh	1	0	2	1	3	0.0	0.0	0/0	0	0	
.2/16 0	CAROLINA	1	0	2	1	3	0.0	0.0	0/0	0	0	
.2/23 a	at N.Y. Jets	1	1	2	1	3	0.0	0.0	0/0	0	0	
.2/30 0	DAKLAND	1	1	2	1	3	0.0	0.0	0/0	0	0	
EASON 1	TOTALS	16	3	20	10	30	0.0	0.0	0/0	0	0	
Thom	as' 2011 GAME	-BY-G <i>A</i>	ME STAT	ISTICS								
Date C	Opponent	GP	GS	Т	AT	TOT	Sacks	Yds	Int/Yds	PD	FF	F
	MINNESOTA	1	0	0	0	0	0.0	0.0	0/0	0	0	
9/18 a	at New England	1	0	1	0	1	0.0	0.0	0/0	0	0	
	KANSAS CITY	1	0	2	1	3	0.0	0.0	0/0	0	0	
	MIAMI	1	0	1	0	1	0.0	0.0	0/0	0	0	
	at Denver	1	0	1	0	1	0.0	0.0	0/0	0	0	
	at N.Y. Jets	1	0	1	1	2	0.0	0.0	0/0	0	0	
	at Kansas City	1	0	2	0	2	1.0	8.0	0/0	0	0	
	GREEN BAY	1	0	0	0	0	0.0	0.0	0/0	0	0	
	DAKLAND	1	0	0	0	0	0.0	0.0	0/0	0	0	
	at Chicago	1	1	3	1	4	0.0	0.0	0/0	0	0	
	DENVER	1	0	2	1	3	1.0	2.0	0/0	0	0	
	at Jacksonville	1	0	2	0	2	1.0	11.0	0/0	0	0	
.2/11 E	BUFFALO	1	0	1	1	2	0.0	0.0	0/0	2	0	
	BALTIMORE	1	0	0	1	1	0.0	0.0	0/0	0	0	
	at Detroit	1	0	3	1	4	1.0	9.0	0/0	0	0	
L/1 a	at Oakland	1	1	0	0	0	0.0	0.0	0/0	0	0	
EASON 1		16	2	19	7	26	4.0	30.0	0/0	2	0	
Thom	as' 2010 GAME	-BY-G <i>A</i>	ME STAT	ISTICS								
Date C	Opponent	GP	GS	T	ΑT	TOT	Sacks	Yds	Int/Yds	PD	FF	F
9/13 a	at Kansas City						INACTIVE					
9/19 J	JACKSONVILLE						INACTIVE					
9/26 a	at Seattle						INACTIVE					
LO/3 A	ARIZONA						INACTIVE					
LO/10 a	at Oakland		0	2	1	2	0.0	0.0	0.40	_		
		1	0	_	1	3	0.0		0/0	0	0	
.0/17 a	at St. Louis	1	0	1	1	2	0.0	0.0	0/0	0	0	
	at St. Louis NEW ENGLAND											
LO/24 N							0.0					
LO/24 N LO/31 T	NEW ENGLAND						0.0 INACTIVE					
.0/24 N .0/31 T	NEW ENGLAND TENNESSEE at Houston						0.0 INACTIVE INACTIVE					
.0/24 N .0/31 T .1/7 a .1/22 C	NEW ENGLAND TENNESSEE at Houston	1	0	1	1	2	0.0 INACTIVE INACTIVE INACTIVE	0.0	0/0	0	0	
.0/24 M .0/31 T .1/7 a .1/22 E .1/28 a	NEW ENGLAND TENNESSEE at Houston DENVER	1	0	1	1	2	0.0 INACTIVE INACTIVE INACTIVE 1.0	0.0	0/0	0	0	
.0/24 N .0/31 T .1/7 a .1/22 C .1/28 a .2/5 C	NEW ENGLAND TENNESSEE at Houston DENVER at Indianapolis	1	0	1	1	2	0.0 INACTIVE INACTIVE INACTIVE 1.0 INACTIVE	0.0	0/0	0	0	
.0/24 N .0/31 T .1/7 a .1/22 C .1/28 a .2/5 C	NEW ENGLAND FENNESSEE at Houston DENVER at Indianapolis DAKLAND	1	0	1	0	1	0.0 INACTIVE INACTIVE INACTIVE 1.0 INACTIVE INACTIVE	8.0	0/0	0	0	
.0/24 N .0/31 T .1/7 a .1/22 C .1/28 a .2/5 C .2/12 k	NEW ENGLAND FENNESSEE at Houston DENVER at Indianapolis DAKLAND KANSAS CITY	1 1	0 0	1 0	0 0	1 0	0.0 INACTIVE INACTIVE INACTIVE 1.0 INACTIVE INACTIVE 0.0	8.0	0/0 0/0 0/0	0 0	0	
.0/24 M .0/31 T .1/7 a .1/22 C .1/28 a .2/5 C .2/12 k .2/16 S .2/26 a	NEW ENGLAND TENNESSEE at Houston DENVER at Indianapolis DAKLAND KANSAS CITY SAN FRANCISCO	1 1 1 1	0 0 0 0	1 0 1	0 0 1	1 0 2	0.0 INACTIVE INACTIVE INACTIVE 1.0 INACTIVE INACTIVE 0.0 1.0	0.0 8.0 0.0 10.0	0/0 0/0 0/0 0/0 0/0	0 0 0	0 0 0	
.0/24 M .0/31 T .1/7 a .1/22 C .1/28 a .2/5 C .2/12 M .2/16 S .2/26 a	NEW ENGLAND ITENNESSEE at Houston DENVER at Indianapolis DAKLAND KANSAS CITY SAN FRANCISCO at Cincinnati at Denver	1 1 1 1	0 0 0 0	1 0 1	0 0 1	1 0 2	INACTIVE INACTIVE INACTIVE 1.0 INACTIVE INACTIVE O.0 1.0	0.0 8.0 0.0 10.0	0/0 0/0 0/0 0/0 0/0	0 0 0	0 0 0	
0/24 N 0/31 T 1/7 a 1/22 E 1/28 a 2/5 C 2/12 k 2/16 S 2/26 a /2 a EASON I	NEW ENGLAND ITENNESSEE at Houston DENVER at Indianapolis DAKLAND KANSAS CITY SAN FRANCISCO at Cincinnati at Denver	1 1 1 1 1 6	0 0 0 0	1 1 0 1 0	0 0 1 0	1 0 2 0	0.0 INACTIVE INACTIVE INACTIVE 1.0 INACTIVE 0.0 1.0 0.0 INACTIVE	0.0 8.0 0.0 10.0 0.0	0/0 0/0 0/0 0/0 0/0 0/0	0 0 0 0	0 0 0 0	
0/24 N 0/31 T 1/7 a 1/22 C 1/28 a 2/5 C 2/12 k 2/16 S 2/26 a 2/2 a 72 a 74 a 75 a 76 a	NEW ENGLAND ITENNESSEE at Houston DEENVER at Indianapolis DAKLAND KANSAS CITY SAN FRANCISCO at Cincinnati at Denver TOTALS R SEASON	1	0 0 0 0 0	1 1 0 1 0	0 0 1 0 3	1 0 2 0	0.0 INACTIVE INACTIVE INACTIVE 1.0 INACTIVE 0.0 1.0 0.0 INACTIVE	0.0 8.0 0.0 10.0 0.0	0/0 0/0 0/0 0/0 0/0 0/0	0 0 0 0 0	0 0 0 0 0	
0/24 M 0/31 T 1/7 a 1/22 C 1/28 a 2/5 C 2/12 M 2/16 S 2/26 a 2/26 a 2/2 a EASON T	NEW ENGLAND TENNESSEE at Houston DENVER at Indianapolis DAKLAND CANSAS CITY SAN FRANCISCO at Cincinnati at Denver TOTALS CAREER TO R SEASON TEAM TEAM TEAM TEAM TEAM TEAM TEAM TEAM	1	0 0 0 0 0	1 1 0 1 0 5 T	1 0 0 1 0 3 AT	1 0 2 0 8	0.0 INACTIVE INACTIVE INACTIVE 1.0 INACTIVE INACTIVE 0.0 1.0 0.0 INACTIVE 2.0	0.0 8.0 0.0 10.0 0.0 18.0	0/0 0/0 0/0 0/0 0/0 0/0 0/0	0 0 0 0 0	0 0 0 0 0	
0/24 N 0/31 T 1/7 a 1/22 E 1/28 a 2/5 C 2/12 M 2/16 S 2/26 a 2/2 a EASON I	NEW ENGLAND TENNESSEE at Houston DENVER at Indianapolis DAKLAND KANSAS CITY SAN FRANCISCO at Cincinnati at Denver TOTALS R SEASON TENNESSEE TOTALS R SEASON TENNESSEE TOTALS	1	0 0 0 0 0	1 1 0 1 0 5 T 5	0 0 1 0 3 AT 3	1 0 2 0 8	0.0 INACTIVE INACTIVE INACTIVE 1.0 INACTIVE 0.0 1.0 0.0 INACTIVE	0.0 8.0 0.0 10.0 0.0 18.0	0/0 0/0 0/0 0/0 0/0 0/0 1nt/Yds 0/0	0 0 0 0 0	0 0 0 0 0	F
0/24 N 0/31 T 1/7 a 1/22 E 1/28 a 2/5 C 2/12 H 2/16 S 2/26 a /2 a EASON I I/IOMA EGULA ear T 010 S 011 S	NEW ENGLAND ITENNESSEE at Houston DEENVER at Indianapolis DAKLAND KANSAS CITY SAN FRANCISCO at Cincinnati at Denver TOTALS AR SEASON ITEN ITEN ITEN ITEN ITEN ITEN ITEN ITE	1	0 0 0 0 0	1	1 0 0 1 0 3 AT 3 7	1 0 2 0 8	0.0 INACTIVE INACTIVE INACTIVE 1.0 INACTIVE INACTIVE 0.0 1.0 0.0 INACTIVE 2.0	0.0 8.0 0.0 10.0 0.0 18.0 Yds 18.0 30.0	0/0 0/0 0/0 0/0 0/0 0/0 0/0 Int/Yds 0/0 0/0	0 0 0 0 0	0 0 0 0 0	F
0/24 N 0/31 T 1/7 a 1/22 E 1/28 a 2/5 C 2/12 K 2/16 S 2/26 a 6/2 a EASON I Thomas EGULA ear T 010 S 011 S 012 S	NEW ENGLAND ITENNESSEE at Houston DEENVER at Indianapolis DAKLAND KANSAS CITY SAN FRANCISCO at Cincinnati at Denver IOTALS GS* CAREER TO IEEM San Diego San Diego San Diego San Diego	1	0 0 0 0 0	1 1 0 1 0 5 T 5	1 0 0 1 0 3 AT 3 7 10	1 0 2 0 8	0.0 INACTIVE INACTIVE INACTIVE 1.0 INACTIVE 0.0 1.0 0.0 INACTIVE 2.0 Sacks 2.0	0.0 0.0 10.0 0.0 18.0 Yds 18.0 30.0 0.0	0/0 0/0 0/0 0/0 0/0 0/0 1nt/Yds 0/0	0 0 0 0 0	0 0 0 0 0	
0/24 N 0/31 T 1/7 a 1/22 E 1/28 a 2/5 C 2/12 K 2/16 S 2/26 a 6/2 a EASON I Thomas EGULA ear T 010 S 011 S 012 S	NEW ENGLAND ITENNESSEE at Houston DEENVER at Indianapolis DAKLAND KANSAS CITY SAN FRANCISCO at Cincinnati at Denver TOTALS AR SEASON ITEN ITEN ITEN ITEN ITEN ITEN ITEN ITE	1	0 0 0 0 0	1	1 0 0 1 0 3 AT 3 7	1 0 2 0 8 8 TOT 8 26	0.0 INACTIVE INACTIVE INACTIVE 1.0 INACTIVE 0.0 1.0 0.0 INACTIVE 2.0 Sacks 2.0 4.0	0.0 8.0 0.0 10.0 0.0 18.0 Yds 18.0 30.0	0/0 0/0 0/0 0/0 0/0 0/0 0/0 Int/Yds 0/0 0/0	0 0 0 0 0	0 0 0 0 0	
0/24 N 0/31 T 1/7 a 1/22 E 1/28 a 2/5 C 2/12 k 2/16 S 2/26 a 6/2 a EASON I Thomas EGULA ear T 010 S 011 S 012 S 013 S	NEW ENGLAND ITENNESSEE at Houston DENVER at Indianapolis DAKLAND (ANNAS CITY SAN FRANCISCO at Cincinnati at Denver IOTALS GS AREASON ICAN ICAN ICAN ICAN ICAN ICAN ICAN ICA	1 1 1 1 1 1 1 1 1 1 1 1 1 1 1 1 1 1 1	0 0 0 0 0	1 0 1 0 5 5 19 20	1 0 0 1 0 3 AT 3 7 10	1 0 2 0 8 8 TOT 8 26 30	0.0 INACTIVE INACTIVE INACTIVE 1.0 INACTIVE 0.0 1.0 0.0 INACTIVE 2.0 Sacks 2.0 4.0 0.0	0.0 0.0 10.0 0.0 18.0 Yds 18.0 30.0 0.0	0/0 0/0 0/0 0/0 0/0 0/0 1nt/Yds 0/0 0/0 0/0	0 0 0 0 0	0 0 0 0 0	
0/24 N 0/31 T T 1/22 C 1/22 C 2/5 C 2/26 a a c 2/22 a a a a a a a a a a a a a a a a a	NEW ENGLAND TENNESSEE at HOUSTON DENVER at Indianapolis DAKLAND KANSAS CITY SAN FRANCISCO at Cincinnati at Denver TOTALS OR SAN ERASON TO SAN DIEGO SAN DIE	1 1 1 1 1 1 1 1 1 1 1 1 1 1 1 1 1 1 1	0 0 0 0 0 0 0	1 0 1 0 5 5 19 20 18 62	1 0 0 1 0 1 0 0 3 3 4 T 3 7 1 0 1 2 3 2	1 0 2 0 8 701 8 26 30 30 94	0.0 INACTIVE INACTIVE INACTIVE 1.0 INACTIVE 0.0 1.0 0.0 INACTIVE 2.0 Sacks 2.0 4.0 0.0 0.0 6.0	0.0 8.0 10.0 0.0 18.0 Yds 18.0 30.0 0.0 48.0	0/0 0/0 0/0 0/0 0/0 0/0 1/0	0 0 0 0 0 0	0 0 0 0 0	
10/24 N 10/31 T 11/7 a 11/22 E 12/5 C 12/12 H 12/16 S 12/26 a 12/26	NEW ENGLAND ITENNESSEE at Houston DENVER at Indianapolis DAKLAND KANSAS CITY SAN FRANCISCO SAN FRANCISCO SAN FRANCISCO TOTALS OF CAREER TO RESEASON FEAM San Diego	1 1 1 1 1 1 1 1 1 1 1 1 1 1 1 1 1 1 1	0 0 0 0 0 0	1 0 1 0 5 T 5 19 20 18	1 0 0 1 0 3 AT 3 7 10 12	1 0 2 0 8 TOT 8 26 30 30	0.0 INACTIVE INACTIVE INACTIVE 1.0 INACTIVE 0.0 1.0 0.0 INACTIVE 2.0 Sacks 2.0 4.0 0.0 0.0	0.0 8.0 10.0 0.0 18.0 Yds 18.0 30.0 0.0	0/0 0/0 0/0 0/0 0/0 0/0 Int/Yds 0/0 0/0 1/0	0 0 0 0 0 0 0 0 0 0 0 0 0 0 0 0 0 0 0	0 0 0 0 0	F

CAM THOMAS

REGULAR-SEASON SINGLE-GAME HIGHS:

Total Tackles: 4, four times, last vs. Kansas City, 12/29/13; Solo Tackles: 4, vs. Kansas City, 12/29/13; Sacks: 1, six times, last at Detroit, 12/24/11; Sack Yards: 11, at Jacksonville, 12/5/11; Interceptions: 1, vs. Houston, 9/9/13; Passes Defensed: 2, twice, last vs. Houston, 9/9/13.



SHAMARKO THOMAS 5

HEIGHT: 5-9 WEIGHT: 217 COLLEGE: Syracuse BORN: Feb. 23, 1991 BIRTHPLACE: Virginia Beach, Va. HOW ACQUIRED: D4a-'13 (#111) NFL EXPERIENCE: 2nd year

[14-2/0-0]: Drafted by the Steelers with the first of two selections in the fourth round [79th overall) of the 2013 NFL Draft.

[14-2]: Saw action in 14 games, making two 2013 starts in his rookie season...inactive due to an ankle injury 11/17 vs. Detroit and 11/24 at Cleveland...totaled 22 tackles on defense and seven on special teams (two, 12/22 at Green Bay, and one, 9/8 vs. Tennessee, 9/29 vs. Minnesota, 10/20 vs. Baltimore, 11/3 at New England and 12/15 vs. Cincinnati).

- 9/8 vs. Tennessee: Made his NFL debut...recorded his first career tackle on defense and on special teams.
- 9/22 vs. Chicago: Made his first career NFL start.
- ◆ 11/3 at New England: Totaled a career-high eight
- 11/10 vs. Buffalo: Left the game in the second quarter with a left ankle injury and did not return.

Started 39-of-48 games at strong safety... COLLEGE posted 263 tackles, 16.5 TFLs and four sacks...gained 27 yards on two interception returns and deflected four other passes...forced four fumbles and recovered three others...majored in child and family studies and was enrolled in the David B. Falk College of Sport and Human Dynamics. 2012: Named All-American third-team by The NFL Draft Report and the team co-captain was a consensus All-Big East Conference first-team selection, in addition to earning Eastern College Athletic Conference Division I All-Star recognition...started all 13 games, as he led the team with a career-high 88 tackles, added a six-yard sack and 3.5 TFLs...ranked third in the league with three forced fumbles and had one fumble recovery...gained 27 yards on the first two interceptions of his career. 2011: Named All-Big East second-team by The NFL Draft Report, as he ranked third on the squad with 67 tackles...started 10 games...added three TFLs, three QB pressures and one pass breakup. 2010: Started nine of the 13 games he appeared in at strong safety... ranked fourth on the team with 67 tackles...added two sacks and 3.5 TFLs...deflected three passes and recorded one fumble recovery. 2009: A member of ESPN.com's All-Big East Conference freshman team... played in 12 games, starting seven contests...registered 41 tackles, a 10-yard sack and 6.5 TFLs...also forced one fumble and had one fumble recovery.

Attended Ocean Lakes High School PERSONAL (Virginia Beach, Va.)...was a two-sport standout, excelling in track and football...led the team with 77 tackles and five interceptions as a junior...as a senior, was named All-State, All-Region and All-Tidewater first-team, as the two-time All-District selection would go on to set school records in career tackles, interceptions and defensive touchdowns...in his final season, recorded a team-high 102 tackles, six interceptions, 11 pass deflections and one blocked field goal as a team captain...led the squad to a 12-1 record on the way to garnering squad defensive MVP honors... concluded his gridiron prep career by playing for the United States team that won the 2009 IFAF Junior World Championship...in track, earned All-State honors competing in the 100-meter dash and as the anchor of the 4 x 100 relay that placed seventh in Virginia...son of Abdul Shabazz and Ebeth Shabazz...Full name: Shamarko Lanell Thomas.

SHAMARKO THOMAS

Thor	nas' 2013 GAM	E-BY-G <i>i</i>	AME STAT	ISTICS								
Date	Opponent	GP	GS	T	AT	TOT	Sacks	Yds	Int/Yds	PD	FF	FR
9/8	TENNESSEE	1	0	1	0	1	0.0	0.0	0/0	0	0	0
9/16	at Cincinnati	1	0	2	1	3	0.0	0.0	0/0	0	0	0
9/22	CHICAGO	1	1	1	1	2	0.0	0.0	0/0	0	0	0
9/29	vs. Minnesota	1	0	0	0	0	0.0	0.0	0/0	0	0	0
10/13	at N.Y. Jets	1	1	1	1	2	0.0	0.0	0/0	0	0	0
10/20	BALTIMORE	1	0	5	1	6	0.0	0.0	0/0	0	0	0
10/27	at Oakland	1	0	0	0	0	0.0	0.0	0/0	0	0	0
11/3	at New England	1	0	6	2	8	0.0	0.0	0/0	0	0	0
11/10	BUFFALO	1	0	0	0	0	0.0	0.0	0/0	0	0	0
11/17	DETROIT						INACTIVE					
11/24	at Cleveland						INACTIVE					
11/28	at Baltimore	1	0	0	0	0	0.0	0.0	0/0	0	0	0
12/8	MIAMI	1	0	0	0	0	0.0	0.0	0/0	0	0	0
12/15	CINCINNATI	1	0	0	0	0	0.0	0.0	0/0	0	0	0
12/22	at Green Bay	1	0	0	0	0	0.0	0.0	0/0	0	0	0
12/29	Cleveland	1	0	0	0	0	0.0	0.0	0/0	0	0	0
SEASON	N TOTALS	14	2	16	6	22	0.0	0.0	0/0	0	0	0

Career Special Teams Tackles (7): 7 in '13.



LAWRENCE TIMMONS LB

HEIGHT: 6-1
WEIGHT: 234

COLLEGE: Florida State BORN: May 14, 1986 $\begin{array}{l} \textbf{BIRTHPLACE:} Florence, S.C. \\ \textbf{HOW ACQUIRED:} D1-'07 \ (\#15) \\ \textbf{NFL EXPERIENCE:} 8 th \ year \end{array}$

CAREER HIGHLIGHTS

- Recorded over 100 tackles in three of the last four seasons, including leading the team with a career-high 155 tackles in 2013 (149 in 2010 and 134 in 2012).
- Registered at least 10 tackles in 25 career games, including eight times in 2013.
- In 2012, he became the first linebacker since Joey Porter (2002) to lead the team or tie for the team lead in tackles, interceptions and sacks in the same season.
- Named a *Sports Illustrated* All-Pro twice (2010 and 2012).
- Named to *Pro Football Weekly's* Midseason All-Pro Team in 2010.
- Earned AFC Defensive Player of the Week honors (Week 6) in 2010.

 Has only missed two games in his entire career (2009) and enters the 2014 season leading the Steelers with 53 consecutive regular-season starts.

[110-78/8-4]: Signed a six-year contract extension on August 23, 2011 to keep him with the team through the 2016 season...originally drafted by the Steelers in the first round [15th overall] of the 2007 NFL Draft.

- (16-16): Started at ILB for all 16 games...led the linebackers in tackles or finished second among linebackers in tackles in every game...led the team or tied for the team lead in tackles six times (10/20 vs. Baltimore, 10/27 at 0akland, 11/24 at Cleveland, 12/15 vs. Cincinnati, 12/22 at Green Bay and 12/29 vs. Cleveland).
- 9/8 vs. Tennessee: Led the linebackers with 11 tackles.

LAWRENCE TIMMONS

- 9/22 vs. Chicago: Led the linebackers for the third straight week in tackles (10).
- 10/13 at N.Y. Jets: On a play where LB Jarvis Jones pressured QB Geno Smith, he picked off Smith's pass at the Steelers' three-yard line and returned it 26 yards...marked his eighth career interception... led the linebackers with 10 tackles...for the first time since the 2010 season, recorded double-digit tackles in three of the first five games.
- 10/20 vs. Baltimore: Recorded a career-high 20 tackles, breaking his previous mark of 17 set in 2012 (12/9/12 vs. San Diego).
- 10/27 at Oakland: Forced a fumble of WR Jacoby Ford in the fourth quarter that was recovered by DE Brett Keisel...the Steelers scored a touchdown on the ensuing drive...marked his 10th career forced fumble...became the 10th player in team history with at least 10 career forced fumbles...had a teamhigh 12 tackles.
- 11/10 vs. Buffalo: Sacked QB E.J. Manuel for a loss of four yards in the third quarter...led the linebackers with nine tackles.
- 11/24 at Cleveland: Led the team with seven tackles.
- 11/28 at Baltimore: Tied for the team lead with nine tackles.
- ◆ 12/15 vs. Cincinnati: Led the team with 10 tackles.
- 12/22 at Green Bay: Tied for the team lead with 10 tackles.
- 12/29 vs. Cleveland: Led the team with 12 tackles...picked off QB Jason Campbell with one minute remaining in the fourth quarter...marked his second interception of the season and ninth in his career.

[16-16]: Started all 16 contests at RILB...named 2012 a Sports Illustrated All-Pro...led the team in tackles (134), interceptions (3) and tied for the team lead in sacks (6.0)...became the first linebacker since Joey Porter to either lead the team or tie for the team lead in tackles, interceptions and sacks...led or tied for the team lead in tackles in nine games, including five of the final seven...registered at least 10 tackles in five games...recorded a career-high 17 tackles in Week 14 vs. San Diego, which were the most tackles by a Steeler since 2006...recorded the first defensive touchdown of his career, a 53-yard interception return at Cleveland in Week 12...registered at least one sack in three straight games for the first time in his career, and registered two sacks in each of the final two games for the first time in his career.

- ◆ 9/23 at Oakland: Led the team with nine tackles.
- 10/7 vs. Philadelphia: Tied the team and game high with two tackles for a loss...forced a fumble on QB Michael Vick that was recovered by LB Larry Foote at the Eagles' 34-yard line...marked his first forced fumble of the season, the eighth of his career and first since 1/2/11 at Cleveland.
- 10/11 at Tennessee: Intercepted QB Matt Hasselbeck in the fourth quarter and returned it four yards to the Tennessee 48-yard line, which set up a Steelers field goal...marked his fifth career interception and first of the season.
- ◆ 10/21 at Cincinnati: Had a team-high 10 tackles.
- 10/28 vs. Washington: Led the linebackers with three QB pressures.
- 11/4 at N.Y. Giants: Tied LB Larry Foote (7) for the team lead in tackles for linebackers...registered an 11-yard sack on QB Eli Manning on third down to force a punt early in the fourth quarter...marked his 18th career sack in the regular season.
- 11/12 vs. Kansas City: Intercepted QB Matt Cassel on a second-and-six and returned it 23 yards to the Chiefs' five-yard line on the Chiefs' second play in overtime to set up K Shaun Suisham's game-winning kick...marked his sixth career interception in the regular season and second of the season.
- 11/18 vs. Baltimore: Tied for the team-high with 10 tackles...was part of a defense that held the Ravens to 3-of-14 on third downs.
- ◆ 11/25 at Cleveland: On the first drive of the game, intercepted QB Brandon Weeden's pass off DE Brett Keisel's deflection and returned it 53 yards for a touchdown...now has a career-high three interceptions on the season...tied for the team high with 13 tackles with S Ryan Clark...marked the first time he recorded 10+ tackles in back-to-back weeks since 2010 (Weeks 1-4, 6).
- 12/2 at Baltimore: Led the linebackers with eight tackles and two QB pressures...was part of a defense that held the Ravens to 3-of-11 [27%] on third downs.
- 12/9 vs. San Diego: Recorded a career-high 17 tackles...marked the most tackles by a Steelers player since LB James Farrior had 17 on December 3, 2006 vs. Tampa Bay.
- 12/16 at Dallas: Registered a sack on QB Tony Romo for a 13-yard loss in the third quarter, giving him two sacks on the season and 19.0 for his career... led the linebackers with seven tackles.

LAWRENCE TIMMONS

- ◆ 12/23 vs. Cincinnati: Led the team with 10 tackles... registered two sacks on QB Andy Dalton, marking his fifth career game with at least two sacks, and first since 10/17/10 vs. Cleveland...marked his second career two-sack game against the Bengals (10/19/08 at Cincinnati)...marked the fourth time he registered at least one sack in back-to-back weeks, and the first time since Weeks 16-17 of the 2011 season.
- ◆ 12/30 vs. Cleveland: Recorded two sacks on consecutive plays with less than two minutes remaining in the game...the first was an eight-yard loss on a third-and-one...the second was a sack and forced fumble...marked his second forced fumble of the season and ninth of his career...tied for the team lead with six sacks on the season, which are the second-most sacks he recorded in any regular season...registered two or more sacks in back-to-back games for the first time in his career.

[16-16/1-1]: Started all 16 games at LB for the first time in his career, including the lone post-season contest...started 12 games at RILB and four at ROLB in place of injured LB James Harrison (Weeks 5-8)...named a Pro Bowl alternate...finished third on the team with 91 tackles...had two sacks, one interception and six pass breakups...added five special teams tackles...had six tackles in the Wild Card Game at Denver.

- ♦ 9/11 at Baltimore: Had a team-high 10 tackles.
- 9/18 vs. Seattle: Recorded seven tackles...was part
 of a defense that held the Seahawks to 164 total
 yards and had five sacks.
- 9/25 at Indianapolis: Registered four tackles and one QB pressure...added two pass breakups.
- 10/9 vs. Tennessee: Made his 35th career start, replacing injured LB James Harrison at ROLB...had five tackles and one pass breakup...was part of a defense that held the Titans to 66 yards rushing.
- 10/23 at Arizona: Recorded four tackles and two QB pressures.
- 10/30 vs. New England: Played in his 70th career game, starting his fourth consecutive game in place of the injured Harrison at ROLB...had two tackles... was part of a defense that held the Patriots to 43 yards rushing and 213 total yards.
- 11/6 vs. Baltimore: Started at RILB...had two tackles and one QB pressure.
- ♦ 11/13 at Cincinnati: Recorded his first interception

- of the season early in the fourth quarter...added five tackles and one special teams tackle.
- 11/27 at Kansas City: Totaled 10 tackles...added one special teams tackle.
- 12/8 vs. Cleveland: Tallied 10 tackles and one QB pressure...was part of a defense that held the Browns to three points.
- 12/24 vs. St. Louis: Recorded a team-high nine tackles, one QB pressure and one pass breakup... recorded his first sack of the season for minus-11 yards...added one special teams tackle.
 - 1/1 at Cleveland: Started at RILB...had five tackles and one pass breakup...recorded his second sack of the season for minus-two yards...marked the third time in his career he registered at least one sack in back-to-back games (games 5-6 and 10-11 in 2009)...added one special teams tackle...forced his first career fumble on special teams.
- AFC Wild Card Game 1/8 at Denver: Started at RILB...
 had six tackles and one QB pressure.

2010 [16-15/3-3]: Saw action at LB in all 16 regularseason games, starting 15 of them...named
AFC Defensive Player of the Week for his Week 6
performance against Cleveland...named to *Pro Football Weekly*'s Midseason All-Pro Team and a *Sports Illustrated* All-Pro...led the team with 149 tackles...
had three sacks, two forced fumbles, two fumble
recoveries and had seven pass breakups...added
four special teams tackles...was part of a defense
that held its opponents to an NFL-best and Steelers'
team-record 62.8 rushing yards per game...started
all three postseason contests...tied the team lead
in tackles with 21...added two pass breakups and
one special teams tackle.

- 9/12 vs. Atlanta: Had 11 tackles and one QB pressure...also had one special teams tackle.
- 9/19 at Tennessee: Had a then career-high 15 tackles...also forced his first fumble of the season.
- 9/26 at Tampa Bay: Finished with a team best 12 tackles...posted his first sack of the season in the second quarter.
- 10/3 vs. Baltimore: Played in his 50th career game... tied career-high with 15 tackles...recovered his first fumble of the season and third of his career...was a part of a defense that limited the Ravens to 70 yards rushing and forced two turnovers...had two special teams tackles.

LAWRENCE TIMMONS

- 10/17 vs. Cleveland: Named AFC Defensive Player
 of the Week for Week 6...tied for a team-high with
 14 tackles...had two sacks and an interception, the
 second interception of his career.
- 10/31 at New Orleans: Finished with a game-high 11 tackles...had two QB pressures.
- 11/8 at Cincinnati: Had seven tackles...recorded his second interception of the season...had two pass breakups.
- 11/21 vs. Oakland: Had four tackles and one pass breakup...recovered his second fumble of the season in the second quarter...was part of a defense that had six sacks and forced three Oakland turnovers.
- 11/28 at Buffalo: Did not start, but played at linebacker...had a team-high nine tackles.
- 12/5 at Baltimore: Logged nine tackles and one QB pressure...was a part of a defense that held the Ravens to less than 50 yards rushing and had four sacks.
- 12/12 vs. Cincinnati: Had nine tackles and one QB pressure...was part of a defense that held Cincinnati to 34 yards rushing, had three sacks and forced three turnovers.
- 1/2 at Cleveland: Started his 30th career game at LB...had a team-high 10 tackles, three QB pressures and one pass breakup...was part of a defense that held the Browns to 43 yards rushing, had four sacks and forced three Browns' interceptions.
- AFC Divisional Game 1/15 vs. Baltimore: Played in his fifth career postseason contest and made his first postseason start at LB...had a team-high nine tackles and two QB pressures...was part of a defense that held the Ravens to 35 yards rushing, had five sacks and forced three turnovers...added one special teams tackle.
- AFC Championship Game 1/23 vs. N.Y. Jets: Recorded nine tackles...recorded one QB pressure and two pass breakups.
- Super Bowl XLV 2/6 vs. Green Bay: Had three tackles...was part of a defense that held the Packers to 55 yards rushing.

[14-13]: Played in 14 games at ILB, starting 13...had 86 tackles and seven sacks...forced two fumbles...made five special teams tackles... missed two games because of a hamstring injury [9/10 vs. Tennessee and 11/9 at Denver].

- 9/20 at Chicago: Finished with two solo tackles, two passes defensed and three QB pressures as a reserve LB.
- 9/27 at Cincinnati: Made his first start of the year at ILB...finished with five tackles (three solo), one pass defensed and one QB pressure...had one solo tackle on special teams.
- 10/4 vs. San Diego: Recorded two solo tackles, one pressure and one pass break up.
- 10/11 at Detroit: Recorded seven tackles (six solo), one pressure and one sack.
- ◆ 10/18 vs. Cleveland: Registered four tackles (three solo), two sacks and two forced fumbles.
- 10/25 vs. Minnesota: Tallied eight tackles (seven solo) and one pressure...left game with an ankle injury.
- 11/15 vs. Cincinnati: Recorded 11 tackles (five solo).
- 11/22 at Kansas City: Tallied four solo tackles, three pressures and one sack.
- 11/29 at Baltimore: Registered seven solo tackles, two sacks and one forced fumble.
- 12/6 vs. Oakland: Recorded eight tackles (three solo) and one QB hit.
- 12/10 at Cleveland: Registered a season-high 13 tackles (nine solo).
- 12/20 vs. Green Bay: Recorded four solo tackles and two pressures.
- 1/3 at Miami: Recorded seven tackles (four solo), one pass breakup and one sack, his seventh of the season.

(16-2/3-0): Played in all 16 regular-season 2008 games for the second consecutive season and made his first two NFL starts...established career highs with 71 tackles (49 solo) and five sacks...recorded his first NFL interception at New England on November 30 and returned it 89 yards, the third-longest interception return in team history...had one pass defensed and one forced fumble...made seven tackles on special teams...had six tackles (four solo) against the Colts during his first NFL start on November 9...recorded a career-high 12 tackles (seven solo) during his second start in the regular-season finale...played in all three postseason games...finished with 11 postseason tackles (10 solo)...made three postseason tackles on

LAWRENCE TIMMONS

special teams...forced the first fumble of his postseason career against the Ravens in the AFC Championship Game.

- 9/21 at Philadelphia: Had three solo tackles and two QB pressures.
- 9/29 vs. Baltimore: Recorded three solo tackles, including his first career sack of Joe Flacco in overtime...also had one pass defensed and one solo tackle on special teams.
- 10/19 at Cincinnati: Played in his 22nd consecutive game as a reserve LB and as a contributor on special teams...finished with nine tackles (six solo)... registered a career-high two sacks...added one QB pressure...had one solo tackle on special teams.
- 11/3 at Washington: Finished with four tackles (three solo) and one sack.
- 11/9 vs. Indianapolis: Made his first career start at OLB in place of injured LaMarr Woodley...finished second on the team with six tackles (four solo)... had one QB pressure.
- 11/20 vs. Cincinnati: Finished with three tackles (two solo) and two QB hits.
- 11/30 at New England: Recorded five tackles (three solo) and one QB pressure...registered his first career interception, which he returned 89 yards to the Patriots' one-yard line in the fourth quarter.
- 12/7 vs. Dallas: Recorded three tackles (two solo)...
 had one assisted tackle on special teams...recovered
 one fumble on special teams.
- 12/14 at Baltimore: Made six tackles (five solo) and had one QB pressure...forced the first fumble of his career when he sacked Joe Flacco on the Ravens' next-to-last-possession, knocking them out of field goal range...had one solo tackle on special teams.
- 12/21 at Tennessee: Had three solo tackles and one QB pressure.
- 12/28 vs. Cleveland: Made his second career start at OLB in place of the injured James Harrison...recorded 12 tackles (seven solo), the most in his career to that point...had one solo tackle on special teams.
- AFC Championship Game 1/18 vs. Baltimore: Recorded five tackles (four solo) and one QB pressure...recovered the first fumble of his postseason career late in the fourth quarter...had one solo tackle on special teams.
- Super Bowl XLIII 2/1 vs. Arizona: Made four solo tackles and one solo tackle on special teams.

the playoff loss to Jacksonville as a reserve
LB and special teams contributor...made NFL debut
at Cleveland in Week 1...finished season with two
tackles and two fumble recoveries...tied for second
on team with 12 special teams tackles.

- 9/9 at Cleveland: Saw most of his action on special teams where he made one tackle...also played the last Browns' possession at LB.
- 9/16 vs. Buffalo: Saw action on special teams and logged three special teams tackles (two solo).
- 9/23 vs. San Francisco: Saw special teams action only and registered two solo tackles.
- 10/7 vs. Seattle: Saw his only action on special teams and logged one special teams tackle.
- 11/5 vs. Baltimore: Saw extensive action on special teams and recovered his first career fumble on a fumble forced by James Harrison...saw action on the last two Ravens' possessions.
- 11/18 at N.Y. Jets: Saw action on special teams only and registered one solo tackle.
- 11/26 vs. Miami: Saw extensive action on defense and special teams...recovered his first defensive fumble of the season...part of a defense that gave up only 159 total yards, including 49 rushing, 110 passing and only nine first downs.
- 12/2 vs. Cincinnati: Saw his only action on special teams and finished the game with two tackles.
- 12/16 vs. Jacksonville: Played on special teams and managed one special teams tackle, while playing in his 14th consecutive game.
- 12/20 at St. Louis: Saw action on special teams and finished with one special teams tackle.
- AFC Wild Card Game 1/5 vs. Jacksonville: Saw action in his first postseason game but did not register a tackle.

COLLEGE Named to Street & Smith's All-American preseason list in 2006...started 13 contests in 38 games at Florida State...he finished his career with 126 tackles (70 solo), eight sacks for minus-46 yards and 22.5 stops for losses of 90 yards...he was credited with eight quarterback pressures and recovered two fumbles, returning one 36 yards for a score...he had a 22-yard interception return for a touchdown and seven pass deflections...he caused two fumbles, blocked four kicks and gained 94 yards with a touchdown on three blocked punt returns (31.3 avg.)...blocked four kicks during his career...

LAWRENCE TIMMONS

blocked two extra point attempts (vs. Duke and Clemson) in 2006 that were both returned for defensive scores, marking the first time in ACC history that a team did that twice in the same season. 2006: All-American third-team and All-Atlantic Coast Conference first-team selection by The NFL Draft Report...started all 13 games at strong-side outside linebacker, ranking second on the team with 79 tackles (42 solo)...registered five sacks for minus 29 yards and two pressures...deflected six passes and blocked two kicks...scored on a 22-yard interception return, a 36-yard fumble recovery and 25 yards on a blocked punt. 2005: Played behind Ernie Sims at strong-side outside linebacker, but also excelled on the special teams coverage units...recorded 35 tackles (17 solo) with three sacks for minus 17 yards and six pressures in 13 games...recovered a fumble and caused two others...blocked two punts for 69 yards in returns and deflected one pass. 2004: One of 10 true freshmen to letter for the Seminoles, as he appeared mostly on special teams in 12 games...recorded 12 tackles (11 solo) with a stop for a two-yard loss.

PERSONAL S.C.), where he was rated the fourthbest outside linebacker in the country by Rivals.com and named to Prep Star's Top 100 team, in addition to picking up Super Prep Elite 50 honors as a senior... earned Defensive Player of the Year honors and was the top prep prospect in the state of South Carolina his final campaign...played in the 2003 Shrine Bowl of the Carolinas that pitted the high school all-stars from North Carolina and the all-stars from South Carolina...earned All-State first-team accolades in 2004 after amassing over 150 tackles and two sacks on defense and also caught 47 passes for over 800 yards and five touchdowns as a senior tight end...added All-State honors as a junior tight end with 42 grabs for 680 yards and 14 touchdowns, as he also recorded 95 tackles and

four sacks...has two sisters. Valerie Mitchell and Lak-

endra Timmons...son of Audrey and Lindsey Timmons...

Full name: Lawrence Olajuwon Timmons.

Attended Wilson High School (Florence,

Timr	nons' 2013 GA	ME-BY-	GAME ST	ATISTICS	3							
Date	Opponent	GP	GS	T	AT	TOT	Sacks	Yds	Int/Yds	PD	FF	FR
9/8	TENNESSEE	1	1	6	5	11	0.0	0.0	0/0	0	0	0
9/16	at Cincinnati	1	1	7	1	8	0.0	0.0	0/0	0	0	0
9/22	CHICAGO	1	1	7	3	10	0.0	0.0	0/0	1	0	0
9/29	vs. Minnesota	1	1	3	4	7	0.0	0.0	0/0	1	0	0
10/13	at N.Y. Jets	1	1	6	4	10	0.0	0.0	1/23	0	0	0
10/20	BALTIMORE	1	1	17	3	20	0.0	0.0	0/0	0	0	0
10/27	at Oakland	1	1	5	7	12	0.0	0.0	0/0	0	1	0
11/3	at New England	1	1	4	4	8	0.0	0.0	0/0	0	0	0
11/10	BUFFALO	1	1	8	1	9	1.0	5.0	0/0	0	0	0
11/17	DETROIT	1	1	5	1	6	0.0	0.0	0/0	0	0	1
11/24	at Cleveland	1	1	5	2	7	0.0	0.0	0/0	0	0	0
11/28	at Baltimore	1	1	6	3	9	0.0	0.0	0/0	0	0	0
12/8	MIAMI	1	1	4	2	6	0.0	0.0	0/0	0	0	0
12/15	CINCINNATI	1	1	5	5	10	0.0	0.0	0/0	0	0	0
12/22	at Green Bay	1	1	8	2	10	1.0	7.0	0/0	0	0	0
12/29	Cleveland	1	1	9	3	12	1.0	12.0	1/3	0	0	0
SEASON	N TOTALS	16	16	105	50	155	3.0	24.0	2/26	2	1	1

Timr	nons' 2012 GA	ME-BY-0	GAME STA	ATISTICS								
Date	Opponent	GP	GS	T	AT	тот	Sacks	Yds	Int/Yds	PD	FF	FR
9/9	at Denver	1	1	3	2	5	0.0	0.0	0/0	0	0	0
9/16	N.Y. JETS	1	1	5	1	6	0.0	0.0	0/0	1	0	0
9/23	at Oakland	1	1	5	4	9	0.0	0.0	0/0	0	0	0
10/7	PHILADELPHIA	1	1	5	0	5	0.0	0.0	0/0	0	1	0
10/11	at Tennessee	1	1	5	3	8	0.0	0.0	1/4	0	0	0
10/21	at Cincinnati	1	1	6	4	10	0.0	0.0	0/0	0	0	0
10/28	WASHINGTON	1	1	3	1	4	0.0	0.0	0/0	0	0	0
11/4	at N.Y. Giants	1	1	4	3	7	1.0	11.0	0/0	0	0	0
11/12	KANSAS CITY	1	1	4	3	7	0.0	0.0	1/23	2	0	0
11/18	BALTIMORE	1	1	5	5	10	0.0	0.0	0/0	0	0	0
11/25	at Cleveland	1	1	9	4	13	0.0	0.0	1/53t	0	0	0
12/2	at Baltimore	1	1	4	4	8	0.0	0.0	0/0	0	0	0
12/9	SAN DIEGO	1	1	14	3	17	0.0	0.0	0/0	0	0	0
12/16	at Dallas	1	1	6	1	7	1.0	13.0	0/0	0	0	0

LAW	REN	CE.	TIMN	IONS

Time	mons' 2012 GAN	ME BV	CAME ST	ATICTICS	(Continuo	d)						
Date	Opponent	GP	GS GS	T	AT	u) Tot	Sacks	Yds	Int/Yds	PD	FF	FR
12/23		1	1	8	2	10	2.0	11.0	0/0	0	0	0
12/30		1	1	7	1	8	2.0	16.0	0/0	0	1	1
SEASO	N TOTALS	16	16	93	41	134	6.0	51.0	3/80	3	2	1
		15 BV										
	mons' 2011 GAN											
Date	Opponent	GP	GS	T	AT	TOT	Sacks	Yds	Int/Yds	PD	FF	FR
9/11	at Baltimore	1	1	10	0	10	0.0	0.0	0/0	0	0	0
9/18 9/25	SEATTLE	1	1	5 3	2	7 4	0.0 0.0	0.0	0/0 0/0	0 2	0	0
10/2	at Indianapolis at Houston	1	1	3	2	5	0.0	0.0	0/0	1	0	0
10/2	TENNESSEE	1	1	4	1	5	0.0	0.0	0/0	1	0	0
10/16	JACKSONVILLE	1	1	0	1	1	0.0	0.0	0/0	0	0	0
10/23	at Arizona	1	1	4	0	4	0.0	0.0	0/0	0	0	0
10/30	NEW ENGLAND	1	1	2	0	2	0.0	0.0	0/0	0	0	0
11/6	BALTIMORE	1	1	1	1	2	0.0	0.0	0/0	0	0	0
11/13	at Cincinnati	1	1	4	1	5	0.0	0.0	1/0	0	0	0
11/27	at Kansas City	1	1	9	1	10	0.0	0.0	0/0	0	0	0
12/4	CINCINNATI	1	1	4	2	6	0.0	0.0	0/0	0	0	0
12/8	CLEVELAND	1	1	7	3	10	0.0	0.0	0/0	0	0	0
12/19	at San Francisco	1	1	6	0	6	0.0	0.0	0/0	0	0	0
12/24	ST. LOUIS	1	1	7	2	9	1.0	11.0	0/0	1	0	0
1/1	at Cleveland	1	1	5	0	5	1.0	2.0	0/0	1	0	0
SEASOI	N TOTALS	16	16	74	17	91	2.0	13.0	1/0	6	0	0
POSTS	EASON											
1/8	at Denver	1	1	5	1	6	0.0	0.0	0/0	0	0	0
POSTSE	EASON TOTALS	1	1	5	1	6	0.0	0.0	0/0	0	0	0
Tim												
	mons ' 2010 GAN	NE-BY-I	GAME ST	ATISTICS								
Date	Mons' 2010 GAN					TOT	Sacks	Yds	Int/Yds	PD	FF	FR
Date 9/12	Opponent	GP	GS	T	AT	TOT 11	Sacks 0.0	Yds 0.0	Int/Yds 0/0	PD O	FF O	FR 0
Date 9/12 9/19						TOT 11 15	Sacks 0.0 0.0	Yds 0.0 0.0	Int/Yds 0/0 0/0	PD 0 0	FF 0 1	FR 0
9/12	Opponent ATLANTA at Tennessee	GP 1	GS 1	T 7	AT 4	11	0.0	0.0	0/0	0	0	0
9/12 9/19	Opponent ATLANTA	GP 1 1	GS 1 1	7 13	AT 4 2	11 15	0.0	0.0 0.0	0/0 0/0	0	0 1	0
9/12 9/19 9/26	Opponent ATLANTA at Tennessee at Tampa Bay	GP 1 1	GS 1 1 1	T 7 13 5	AT 4 2 7	11 15 12	0.0 0.0 1.0	0.0 0.0 0.0	0/0 0/0 0/0	0 0 1	0 1 0	0 0 0
9/12 9/19 9/26 10/3	Opponent ATLANTA at Tennessee at Tampa Bay BALTIMORE	GP 1 1 1	6S 1 1 1	7 13 5 10	AT 4 2 7 5	11 15 12 15	0.0 0.0 1.0 0.0	0.0 0.0 0.0 0.0	0/0 0/0 0/0 0/0 0/0	0 0 1 0	0 1 0 0	0 0 0 1
9/12 9/19 9/26 10/3 10/17	Opponent ATLANTA at Tennessee at Tampa Bay BALTIMORE CLEVELAND	GP 1 1 1 1	GS 1 1 1 1 1 1 1 1	T 7 13 5 10 10	AT 4 2 7 5 4	11 15 12 15 14	0.0 0.0 1.0 0.0 2.0	0.0 0.0 0.0 0.0 10.0	0/0 0/0 0/0 0/0 0/0 1/5	0 0 1 0	0 1 0 0	0 0 0 1
9/12 9/19 9/26 10/3 10/17 10/24	Opponent ATLANTA at Tennessee at Tampa Bay BALTIMORE CLEVELAND at Miami	GP 1 1 1 1 1	GS 1 1 1 1 1 1 1 1 1 1	T 7 13 5 10 10 4	AT 4 2 7 5 4 1 2 3	11 15 12 15 14 5	0.0 0.0 1.0 0.0 2.0	0.0 0.0 0.0 0.0 10.0	0/0 0/0 0/0 0/0 0/0 1/5 0/0	0 0 1 0 0	0 1 0 0 0 0 0	0 0 0 1 0 0
9/12 9/19 9/26 10/3 10/17 10/24 10/31	Opponent ATLANTA ATLANTA at Tennessee at Tampa Bay BALTIMORE CLEVELAND at Miami at New Orleans	GP 1 1 1 1 1 1	GS 1 1 1 1 1 1 1 1 1 1 1	T 7 13 5 10 10 4 9 4 4	AT 4 2 7 5 4 1 2 3 0	11 15 12 15 14 5 11 7	0.0 0.0 1.0 0.0 2.0 0.0	0.0 0.0 0.0 0.0 10.0 0.0	0/0 0/0 0/0 0/0 0/0 1/5 0/0	0 0 1 0 0 1	0 1 0 0 0 0 0	0 0 0 1 0 0
9/12 9/19 9/26 10/3 10/17 10/24 10/31 11/8 11/14 11/21	Opponent ATLANTA at Tennessee at Tampa Bay BALTIMORE CLEVELAND at Miami at New Orleans at Cincinnati NEW ENGLAND DAKLAND	GP 1 1 1 1 1 1 1 1 1 1 1 1 1 1 1 1 1 1 1	6S 1 1 1 1 1 1 1 1 1 1 1 1 1 1 1 1 1 1 1	T 7 13 5 10 10 4 9 4 4 2	AT 4 2 7 5 4 1 2 3 0 2	11 15 12 15 14 5 11 7	0.0 0.0 1.0 0.0 2.0 0.0 0.0 0.0 0.0	0.0 0.0 0.0 0.0 10.0 0.0 0.0 0.0 0.0	0/0 0/0 0/0 0/0 1/5 0/0 0/0 1/0 0/0	0 0 1 0 0 1 0 2	0 1 0 0 0 0 0 0	0 0 0 1 0 0 0 0
9/12 9/19 9/26 10/3 10/17 10/24 10/31 11/8 11/14 11/21 11/28	Opponent ATLANTA at Tennessee at Tampa Bay BALTIMORE CLEVELAND at Miami at New Orleans at Cincinnati NEW ENGLAND OAKLAND at Buffalo	GP 1 1 1 1 1 1 1 1 1 1 1 1 1 1	6S 1 1 1 1 1 1 1 1 1 1 1 0	T 7 13 5 10 10 4 9 4 4 2 7	AT 4 2 7 5 4 1 2 3 0 2 2	11 15 12 15 14 5 11 7 4 4	0.0 0.0 1.0 0.0 2.0 0.0 0.0 0.0 0.0 0.0	0.0 0.0 0.0 0.0 10.0 0.0 0.0 0.0 0.0 0.0	0/0 0/0 0/0 0/0 1/5 0/0 0/0 1/0 0/0 0/0	0 0 1 0 0 1 0 2 1	0 1 0 0 0 0 0 0 0	0 0 0 1 0 0 0 0 0
9/12 9/19 9/26 10/3 10/17 10/24 10/31 11/8 11/14 11/21 11/28 12/5	Opponent ATLANTA at Tennessee at Tampa Bay BALTIMORE CLEVELAND at Miami at New Orleans at Cincinnati NEW ENGLAND OAKLAND at Buffalo at Baltimore	GP 1 1 1 1 1 1 1 1 1 1 1 1 1 1 1 1 1 1 1	6S 1 1 1 1 1 1 1 1 1 1 1 1 1 1 0 1 1 1 1	T 7 13 5 10 10 4 9 4 4 2 7 2	AT 4 2 7 5 4 1 2 3 0 2 2 7	11 15 12 15 14 5 11 7 4 4 9	0.0 0.0 1.0 0.0 2.0 0.0 0.0 0.0 0.0 0.0 0.0	0.0 0.0 0.0 0.0 10.0 0.0 0.0 0.0 0.0 0.0	0/0 0/0 0/0 0/0 1/5 0/0 0/0 1/0 0/0 0/0 0/0	0 0 1 0 0 1 0 2 1 1 0	0 1 0 0 0 0 0 0 0	0 0 0 1 0 0 0 0 0
9/12 9/19 9/26 10/3 10/17 10/24 10/31 11/8 11/14 11/21 11/28 12/5 12/12	Opponent ATLANTA at Tennessee at Tampa Bay BALTIMORE CLEVELAND at Miami at New Orleans at Cincinnati NEW ENGLAND OAKLAND at Buffalo at Baltimore CINCINNATI	GP 1 1 1 1 1 1 1 1 1 1 1 1 1 1 1 1 1 1 1	6S 1 1 1 1 1 1 1 1 1 1 1 1 1 1 1 1 1 1 1	T 7 13 5 10 10 4 9 4 4 2 7 2 2	AT 4 2 7 5 4 1 2 3 0 2 2 7 7	11 15 12 15 14 5 11 7 4 4 9 9	0.0 0.0 1.0 0.0 2.0 0.0 0.0 0.0 0.0 0.0 0.0	0.0 0.0 0.0 10.0 0.0 0.0 0.0 0.0 0.0 0.0	0/0 0/0 0/0 0/0 1/5 0/0 0/0 1/0 0/0 0/0 0/0 0/0	0 0 1 0 0 1 0 2 1 1 0 0	0 1 0 0 0 0 0 0 0 0	0 0 0 1 0 0 0 0 0 1 0
9/12 9/19 9/26 10/3 10/17 10/24 10/31 11/8 11/14 11/21 11/28 12/5 12/12	Opponent ATLANTA at Tennessee at Tampa Bay BALTIMORE CLEVELAND at Miami at New Orleans at Cincinnati NEW ENGLAND DAKLAND DAKLAND at Bulffalo at Baltimore CINCINNATI N.Y. JETS	GP 1 1 1 1 1 1 1 1 1 1 1 1 1 1 1 1 1 1 1	6S 1 1 1 1 1 1 1 1 1 1 1 1 1 1 1 1 1 1 1	T 7 13 5 10 10 4 9 4 4 2 7 2 2 9	AT 4 2 7 5 4 1 2 3 0 2 2 7 7 0	11 15 12 15 14 5 11 7 4 4 9 9	0.0 0.0 1.0 0.0 2.0 0.0 0.0 0.0 0.0 0.0 0.0	0.0 0.0 0.0 10.0 0.0 0.0 0.0 0.0	0/0 0/0 0/0 0/0 0/0 1/5 0/0 0/0 1/0 0/0 0/0 0/0 0/0 0/0 0/0 0/0	0 0 1 0 0 1 0 2 1 1 1 0 0	0 1 0 0 0 0 0 0 0 0 0	0 0 1 0 0 0 0 0 0
9/12 9/19 9/26 10/3 10/17 10/24 10/31 11/8 11/14 11/21 11/28 12/5 12/12 12/19 12/23	Opponent ATLANTA at Tennessee at Tampa Bay BALTIMORE CLEVELAND at Miami at New Orleans at Cincinnati NEW ENGLAND OAKLAND at Buffalo at Baltimore CINCINNATI NY. JETS CAROLINA	GP 1 1 1 1 1 1 1 1 1 1 1 1 1 1 1 1 1 1 1	GS 1 1 1 1 1 1 1 1 1 1 1 1 1 1 1 1 1 1 1	T 7 13 5 10 10 4 9 4 4 2 7 2 2 9 3	AT 4 2 7 5 4 1 2 3 0 2 2 7 7 0 2	11 15 12 15 14 5 11 7 4 4 9 9 9	0.0 0.0 1.0 0.0 2.0 0.0 0.0 0.0 0.0 0.0 0.0 0.0	0.0 0.0 0.0 10.0 0.0 0.0 0.0 0.0	0/0 0/0 0/0 0/0 0/0 1/5 0/0 0/0 1/7 0/0 0/0 0/0 0/0 0/0 0/0 0/0 0/0 0/0	0 0 1 0 0 1 0 2 1 1 0 0 0	0 1 0 0 0 0 0 0 0 0 0 0	0 0 1 0 0 0 0 0 0 0
9/12 9/19 9/26 10/3 10/17 10/24 10/31 11/8 11/14 11/21 11/28 12/5 12/12 12/19 12/23 1/2	Opponent ATLANTA at Tennessee at Tampa Bay BALTIMORE CLEVELAND at Miami at New Orleans at Cincinnati NEW ENGLAND OAKLAND at Buffalo at Baltimore CINCINNATI N.Y. JETS CAROLINA at Cleveland	GP	GS 1 1 1 1 1 1 1 1 1 1 1 1 1 1 1 1 1 1 1	T 7 13 5 10 10 4 9 4 4 2 7 2 2 9 3 9 9	AT 4 2 7 5 4 1 2 3 0 2 2 7 7 0 2 1	11 15 12 15 14 5 11 7 4 4 9 9 9 9	0.0 0.0 1.0 0.0 2.0 0.0 0.0 0.0 0.0 0.0 0.0 0.0 0	0.0 0.0 0.0 10.0 0.0 0.0 0.0 0.0 0.0 0.0	0/0 0/0 0/0 0/0 0/0 1/5 0/0 0/0 1/0 0/0 0/0 0/0 0/0 0/0 0/0 0/0	0 0 1 0 0 1 0 2 1 1 0 0 0 0 1 0 0 0 0 0	0 1 0 0 0 0 0 0 0 0 0 0	0 0 1 0 0 0 0 0 0 0 0
9/12 9/19 9/26 10/3 10/17 10/24 10/31 11/8 11/14 11/21 11/28 12/5 12/12 12/19 12/23 1/2 SEASOI	Opponent ATLANTA at Tennessee at Tampa Bay BALTIMORE CLEVELAND at Miami at New Orleans at Cincinnati NEW ENGLAND OAKLAND at Buffalo at Baltimore CINCINNATI NY. JETS CAROLINA at Cleveland	GP 1 1 1 1 1 1 1 1 1 1 1 1 1 1 1 1 1 1 1	GS 1 1 1 1 1 1 1 1 1 1 1 1 1 1 1 1 1 1 1	T 7 13 5 10 10 4 9 4 4 2 7 2 2 9 3	AT 4 2 7 5 4 1 2 3 0 2 2 7 7 0 2	11 15 12 15 14 5 11 7 4 4 9 9 9	0.0 0.0 1.0 0.0 2.0 0.0 0.0 0.0 0.0 0.0 0.0 0.0	0.0 0.0 0.0 10.0 0.0 0.0 0.0 0.0	0/0 0/0 0/0 0/0 0/0 1/5 0/0 0/0 1/7 0/0 0/0 0/0 0/0 0/0 0/0 0/0 0/0 0/0	0 0 1 0 0 1 0 2 1 1 0 0 0	0 1 0 0 0 0 0 0 0 0 0 0	0 0 1 0 0 0 0 0 0 0
9/12 9/19 9/26 10/3 10/17 10/24 10/31 11/8 11/14 11/21 11/28 12/5 12/12 12/19 12/23 1/2 SEASOI	Opponent ATLANTA at Tennessee at Tampa Bay BALTIMORE CLEVELAND at Miami at New Orleans at Cincinnati NEW ENGLAND ot Buffalo at Baltimore CINCINNATI N.Y. JETS CAROLINA at Cleveland N TOTALS	GP 1 1 1 1 1 1 1 1 1 1 1 1 1 1 1 1 1 1 1	GS 1 1 1 1 1 1 1 1 1 1 1 1 1 1 1 1 1 1 1	T 7 13 5 10 10 4 9 4 4 2 7 2 2 9 3 9 100	4 2 7 5 4 1 2 3 0 2 2 7 7 0 2 1 49	11 15 12 15 14 5 11 7 4 4 9 9 9 9 9 5 10	0.0 0.0 1.0 0.0 2.0 0.0 0.0 0.0 0.0 0.0 0.0 0.0 0	0.0 0.0 0.0 0.0 10.0 0.0 0.0 0.0 0.0 0.0	0/0 0/0 0/0 0/0 0/0 1/5 0/0 0/0 1/0 0/0 0/0 0/0 0/0 0/0 0/0 0/0	0 0 1 0 0 1 0 2 1 1 0 0 0 0 0 1 0 0 0 0	0 1 0 0 0 0 0 0 0 0 0 0 0 0 0 0 0	0 0 0 1 0 0 0 0 0 0 0 0 0 0 0 0 0 0 0 0
9/12 9/19 9/26 10/3 10/17 10/24 10/31 11/8 11/14 11/21 11/28 12/5 12/12 12/19 12/23 1/2 SEASOI POSTS 1/15	Opponent ATLANTA at Tennessee at Tampa Bay BALTIMORE CLEVELAND at Miami at New Orleans at Cincinnati NEW ENGLAND OAKLAND at Bulffalo at Baltimore CINCINNATI N.Y. JETS CAROLINA at Cleveland N TOTALS EASON BALTIMORE	GP 1 1 1 1 1 1 1 1 1 1 1 1 1 1 1 1 1 1 1	GS 1 1 1 1 1 1 1 1 1 1 1 1 1 1 1 1 1 1 1	T 7 13 5 10 10 4 9 4 4 2 7 2 2 9 3 3 9 100	4 2 7 5 4 1 2 3 0 2 2 7 7 0 2 1 49	11 15 12 15 14 5 11 7 4 4 9 9 9 9 10 149	0.0 0.0 1.0 0.0 2.0 0.0 0.0 0.0 0.0 0.0 0.0 0.0 0	0.0 0.0 0.0 0.0 10.0 0.0 0.0 0.0 0.0 0.0	0/0 0/0 0/0 0/0 0/0 1/5 0/0 0/0 1/0 0/0 0/0 0/0 0/0 0/0 0/0 0/0	0 0 1 0 0 1 0 2 1 1 0 0 0 0 1 1 0 0 0 0	0 1 0 0 0 0 0 0 0 0 0 0 0 0 0 0 0 0 0 0	0 0 0 0 0 0 0 0 0 0 0 0 0 0 0 0 0 0 0
9/12 9/19 9/26 10/3 10/17 10/24 10/31 11/8 11/14 11/21 11/28 12/5 12/12 12/19 12/23 1/2 SEASOI POSTS 1/15	Opponent ATLANTA at Tennessee at Tampa Bay BALTIMORE CLEVELAND at Miami at New Orleans at Cincinnati NEW ENGLAND DAKLAND at Buffalo at Baltimore CINCINNATI N.Y. JETS CAROLINA at Cleveland NTOTALS EASON BALTIMORE N.Y. JETS	GP 1 1 1 1 1 1 1 1 1 1 1 1 1 1 1 1 1 1 1	6S 1 1 1 1 1 1 1 1 1 1 1 1 1 1 1 1 1 1 1	T 7 13 5 10 10 10 4 9 4 4 2 7 2 9 3 9 100 6 7	4 2 7 5 4 1 2 3 0 2 2 7 7 0 2 1 49 3 2	11 15 12 15 14 5 11 7 4 4 9 9 9 9 5 10 149	0.0 0.0 1.0 0.0 2.0 0.0 0.0 0.0 0.0 0.0 0.0 0.0 0	0.0 0.0 0.0 10.0 0.0 10.0 0.0 0.0 0.0 0.	0/0 0/0 0/0 0/0 0/0 1/5 0/0 0/0 1/5 0/0 0/0 0/0 0/0 0/0 0/0 0/0 0/0 0/0 0	0 0 1 0 0 1 0 2 1 1 0 0 0 0 1 0 0 1 0 0 0 0	0 1 0 0 0 0 0 0 0 0 0 0 0 0 0 0 0 0 0 0	0 0 0 0 1 1 0 0 0 0 0 0 0 0 0 0 0 0 0 0
9/12 9/19 9/26 10/3 10/17 10/24 10/31 11/8 11/14 11/21 12/5 12/12 12/19 12/23 1/2 SEASOI POSTS 1/15 1/23 2/6	Opponent ATLANTA at Tennessee at Tampa Bay BALTIMORE CLEVELAND at Miami at New Orleans at Cincinnati NEW ENGLAND OAKLAND at Buffalo at Baltimore CINCINNATI N.Y. JETS CAROLINA at Cleveland N TOTALS EASON BALTIMORE N.Y. JETS vs. Green Bay	GP 1 1 1 1 1 1 1 1 1 1 1 1 1 1 1 1 1 1 1	6S 1 1 1 1 1 1 1 1 1 1 1 1 1 1 1 1 1 1 1	T 7 13 5 10 10 4 9 4 4 2 7 2 2 9 3 9 100	4 2 7 5 4 1 2 3 0 0 2 2 7 7 0 2 1 49 3 2 0 0	11 15 12 15 14 5 11 7 4 4 9 9 9 9 5 10 149	0.0 0.0 1.0 0.0 2.0 0.0 0.0 0.0 0.0 0.0 0	0.0 0.0 0.0 10.0 0.0 0.0 0.0 0.0 0.0 0.0	0/0 0/0 0/0 0/0 0/0 1/5 0/0 0/0 1/6 0/0 0/0 0/0 0/0 0/0 0/0 0/0 0/0 0/0 0	0 0 1 0 0 1 0 2 1 1 1 0 0 0 0 1 7	0 1 0 0 0 0 0 0 0 0 0 0 0 0 0 0 0 0 0 0	0 0 0 1 1 0 0 0 0 0 0 0 0 0 0 0 0 0 0 0
9/12 9/19 9/26 10/3 10/17 10/24 10/31 11/8 11/14 11/21 12/5 12/12 12/19 12/23 1/2 SEASOI POSTS 1/15 1/23 2/6	Opponent ATLANTA at Tennessee at Tampa Bay BALTIMORE CLEVELAND at Miami at New Orleans at Cincinnati NEW ENGLAND DAKLAND at Buffalo at Baltimore CINCINNATI N.Y. JETS CAROLINA at Cleveland NTOTALS EASON BALTIMORE N.Y. JETS	GP 1 1 1 1 1 1 1 1 1 1 1 1 1 1 1 1 1 1 1	6S 1 1 1 1 1 1 1 1 1 1 1 1 1 1 1 1 1 1 1	T 7 13 5 10 10 10 4 9 4 4 2 7 2 9 3 9 100 6 7	4 2 7 5 4 1 2 3 0 2 2 7 7 0 2 1 49 3 2	11 15 12 15 14 5 11 7 4 4 9 9 9 9 5 10 149	0.0 0.0 1.0 0.0 2.0 0.0 0.0 0.0 0.0 0.0 0.0 0.0 0	0.0 0.0 0.0 10.0 0.0 10.0 0.0 0.0 0.0 0.	0/0 0/0 0/0 0/0 0/0 1/5 0/0 0/0 1/5 0/0 0/0 0/0 0/0 0/0 0/0 0/0 0/0 0/0 0	0 0 1 0 0 1 0 2 1 1 0 0 0 0 1 0 0 1 0 0 0 0	0 1 0 0 0 0 0 0 0 0 0 0 0 0 0 0 0 0 0 0	0 0 0 1 1 0 0 0 0 0 0 0 0 0 0 0 0 0 0 0
9/12 9/19 9/26 10/3 10/17 10/24 10/31 11/8 11/14 11/21 11/21 12/5 12/12 12/12 12/23 1/2 SEASOI POSTSE	Opponent ATLANTA at Tennessee at Tampa Bay BALTIMORE CLEVELAND at Miami at New Orleans at Cincinnati NEW ENGLAND OAKLAND at Buffalo at Baltimore CINCINNATI N.Y. JETS CAROLINA at Cleveland N TOTALS EASON BALTIMORE N.Y. JETS vs. Green Bay	GP 1 1 1 1 1 1 1 1 1 1 1 1 1 1 1 1 1 1 1	6S 1 1 1 1 1 1 1 1 1 1 1 1 1 1 1 1 1 1 1	T 7 13 5 10 10 4 9 4 4 2 7 2 2 9 3 9 100 6 7 3 16	4 2 7 5 4 1 2 3 0 2 2 7 7 0 2 1 49 3 2 0 5 5	11 15 12 15 14 5 11 7 4 4 9 9 9 9 5 10 149	0.0 0.0 1.0 0.0 2.0 0.0 0.0 0.0 0.0 0.0 0	0.0 0.0 0.0 10.0 0.0 0.0 0.0 0.0 0.0 0.0	0/0 0/0 0/0 0/0 0/0 1/5 0/0 0/0 1/6 0/0 0/0 0/0 0/0 0/0 0/0 0/0 0/0 0/0 0	0 0 1 0 0 1 0 2 1 1 1 0 0 0 0 1 7	0 1 0 0 0 0 0 0 0 0 0 0 0 0 0 0 0 0 0 0	0 0 0 1 1 0 0 0 0 0 0 0 0 0 0 0 0 0 0 0

Date

9/10

9/20

9/27

10/4

Opponent

TENNESSEE

at Chicago

at Cincinnati

SAN DIEGO

GP

1

1

GS

0

1

1

Т

2

3

2

ΑT

0

2

0

TOT

2

5

2

Sacks

INACTIVE

0.0

0.0

0.0

Yds

0.0

0.0

0.0

Int/Yds

0/0

0/0

0/0

PD

2

1

2

FF

0

0

0

FR

0

0

0

SEASON TOTALS

16

0

LAWRENCE TIMMONS

LAWRE	NCE TIMMONS											
Timr	nons' 2009 GA	ME-BY-	GAME ST	ATISTICS	(Continue	d)						
Date	Opponent	GP	GS	ī	AT	TOT	Sacks	Yds	Int/Yds	PD	FF	F
10/11	at Detroit	1	1	6	1	7	1.0	13.0	0/0	0	0	
10/18	CLEVELAND	1	1	3	1	4	2.0	16.0	0/0	0	2	
10/25	MINNESOTA	1	1	7	1	8	0.0	0.0	0/0	0	0	- (
11/9	at Denver						INACTIVE					
11/15	CINCINNATI	1	1	5	6	11	0.0	0.0	0/0	0	0	(
11/22	at Kansas City	1	1	4	0	4	1.0	10.0	0/0	0	1	(
11/29	at Baltimore	1	1	7	0	7	2.0	19.0	0/0	0	1	(
12/6	OAKLAND	1	1	3	5	8	0.0	0.0	0/0	2	0	(
12/10	at Cleveland	1	1	9	4	13	0.0	0.0	0/0	0	0	(
12/20	GREEN BAY	1	1	4	0	4	0.0	0.0	0/0	0	0	(
12/27	BALTIMORE	1	1	3	1	4	0.0	0.0	0/0	1	0	C
1/3	at Miami	1	1	4	3	7	1.0	9.0	0/0	1	0	C
SEASOI	N TOTALS	14	13	62	24	86	7.0	67.0	0/0	6	4	C
Time	nons' 2008 GA	ME DV	CAME ST	ATICTICS								
Date	Opponent	GP	GS	T	AT	TOT	Sacks	Yds	Int	PD	FF	FF
9/7	HOUSTON	1	0	3	1	4	0.0	0.0	0/0	0	0	
9/14	at Cleveland	1	0	1	1	2	0.0	0.0	0/0	0	0	
9/21	at Philadelphia	1	0	3	0	3	0.0	0.0	0/0	0	0	Ċ
9/29	BALTIMORE	1	0	3	0	3	1.0	3.0	0/0	1	0	Ċ
10/5	at Jacksonville	1	0	2	1	3	0.0	0.0	0/0	0	0	
10/19	at Cincinnati	1	0	6	3	9	2.0	12.0	0/0	0	0	Ċ
10/26	N.Y. GIANTS	1	0	0	2	2	0.0	0.0	0/0	0	0	
11/3	at Washington	1	0	3	1	4	1.0	14.0	0/0	0	0	C
11/9	INDIANAPOLIS	1	1	4	2	6	0.0	0.0	0/0	0	0	C
11/16	SAN DIEGO	1	0	2	1	3	0.0	0.0	0/0	0	0	C
11/20	CINCINNATI	1	0	2	1	3	0.0	0.0	0/0	0	0	0
11/30	at New England	1	0	3	2	5	0.0	0.0	1/89	0	0	0
12/7	DALLAS	1	0	2	1	3	0.0	0.0	0/0	0	0	1
12/14	at Baltimore	1	0	5	1	6	1.0	14.0	0/0	0	1	0
12/21	at Tennessee	1	0	3	0	3	0.0	0.0	0/0	0	0	C
12/28	CLEVELAND	1	1	7	5	12	0.0	0.0	0/0	0	0	0
SEASOI	N TOTALS	16	2	49	22	71	5.0	43.0	1/89	1	1	1
	EASON											
1/11	SAN DIEGO	1	0	2	0	2	0.0	0.0	0/0	0	0	0
1/18	BALTIMORE	1	0	4	1	5	0.0	0.0	0/0	0	0	1
2/1	vs. Arizona	1	0	4	0	4	0.0	0.0	0/0	0	0	0
PUSISE	ASON TOTALS	3	0	10	1	11	0.0	0.0	0/0	0	0	1
Timi	nons' 2007 GA	ME-BY-	GAME ST	ATISTICS	:							
Date	Opponent	GP	GS	T	AT	TOT	Sacks	Yds	Int	PD	FF	FF
9/09	at Cleveland	1	0	0	0	0	0.0	0.0	0/0	0	0	C
9/16	BUFFALO	1	0	0	0	0	0.0	0.0	0/0	0	0	C
9/23	SAN FRANCISCO	1	0	0	0	0	0.0	0.0	0/0	0	0	(
9/30	at Arizona	1	0	0	0	0	0.0	0.0	0/0	0	0	C
10/7	SEATTLE	1	0	0	0	0	0.0	0.0	0/0	0	0	C
10/21	at Denver	1	0	0	0	0	0.0	0.0	0/0	0	0	C
10/28	at Cincinnati	1	0	0	0	0	0.0	0.0	0/0	0	0	C
11/5	BALTIMORE	1	0	0	0	0	0.0	0.0	0/0	0	0	(
11/11	CLEVELAND	1	0	0	0	0	0.0	0.0	0/0	0	0	(
11/18	at N.Y. Jets	1	0	0	0	0	0.0	0.0	0/0	0	0	(
11/26	MIAMI	1	0	1	1	2	0.0	0.0	0/0	0	0	1
12/2	CINCINNATI	1	0	0	0	0	0.0	0.0	0/0	0	0	C
12/9	at New England	1	0	0	0	0	0.0	0.0	0/0	0	0	C
12/16	JACKSONVILLE	1	0	0	0	0	0.0	0.0	0/0	0	0	0
12/20	at St. Louis	1	0	0	0	0	0.0	0.0	0/0	0	0	0
12/30	at Baltimore	1	0	0	0	0	0.0	0.0	0/0	0	0	0

0.0

0.0

0/0

1

0

0

LAWRENCE TIMMONS

Tim	Timmons' 2007 GAME-BY-GAME STATISTICS (Continued)											
POSTS	SEASON											
Date	Opponent	GP	GS	Т	AT	TOT	Sacks	Yds	Int	PD	FF	FR
1/8	JACKSONVILLE	1	0	0	0	0	0.0	0.0	0/0	0	0	0
POTSE	ASON TOTALS	1	0	0	0	0	0.0	0.0	0/0	0	0	0

Tim	Timmons' CAREER TOTALS											
REGU	REGULAR SEASON											
Year	Team	GP	GS	T	AT	TOT	Sacks	Yds	Int/Yds	PD	FF	FR
2007	Pittsburgh	16	0	1	1	2	0.0	0.0	0/0	0	0	1
2008	Pittsburgh	16	2	49	22	71	5.0	43.0	1/89	1	1	1
2009	Pittsburgh	14	13	62	24	86	7.0	67.0	0/0	6	4	0
2010	Pittsburgh	16	15	100	49	149	3.0	10.0	2/5	7	2	2
2011	Pittsburgh	16	16	74	17	91	2.0	13.0	1/0	6	0	0
2012	Pittsburgh	16	16	93	41	134	6.0	51.0	3/80	3	2	1
2013	Pittsburgh	16	16	105	50	155	3.0	24.0	2/26	2	1	1
NFL To	tals	110	78	484	204	688	26.0	208.0	9/200	25	10	6

Career Special Teams Tackles (33): 12 in '07, 7 in '08, 5 in '09, 4 in '10 and 5 in '11.

Additional Statistics: Recovered a fumble on special teams in 2007 and forced a fumble on special teams in 2011; returned an interception for a touchdown on 11/25/13 at Cleveland.

PO	S	۲S	E	AS	0	N
		_	_	_	_	_

NFL Tot	tals	8	4	31	7	38	0.0	0.0	0/0	2	0	1
2011	Pittsburgh	1	1	5	1	6	0.0	0.0	0/0	0	0	0
2010	Pittsburgh	3	3	16	5	21	0.0	0.0	0/0	2	0	0
2008	Pittsburgh	3	0	10	1	11	0.0	0.0	0/0	0	0	1
2007	Pittsburgh	1	0	0	0	0	0.0	0.0	0/0	0	0	0

Career Postseason Special Teams Tackles (4): 3 in '08 and 1 in '10.

REGULAR-SEASON SINGLE-GAME HIGHS:

Total Tackles: 20, vs. Baltimore, 10/20/13; Solo Tackles: 17, vs. Baltimore, 10/20/13; Sacks: 2, six times, last vs. Cleveland, 12/30/12; Sack Yards: 19.0, at Baltimore, 11/29/09; Interceptions: 1, nine times, last vs. Cleveland, 12/29/13; Interception Yards: 89, at New England, 11/30/08; Passes Defensed: 2, six times, last vs. Kansas City, 11/12/12; Forced Fumbles: 2, at Cleveland, 10/18/09; Fumble Recoveries: 1, six times, last vs. Detroit, 11/17/13.



ROSS VENTRONE 5

HEIGHT: 5-8
WEIGHT: 195
COLLEGE: Villanova
BORN: Sept. 27, 1986

BIRTHPLACE: Bridgeville, Pa. HOW ACQUIRED: FA-'13 NFL EXPERIENCE: 2nd year

(8-0/0-0): Signed a Reserve/Future contract with the Steelers on December 31, 2013...signed to the Steelers' practice squad on December 13, 2013... released by the Steelers on August 31, 2013...signed a Reserve/Future contract with the Steelers on January 2, 2013... released by the New England Patriots on August 27, 2012... signed by the Patriots to a future contract on February 7, 2012... added to the Patriots' practice squad on December 28, 2011... cut by the Patriots on December 26, 2011... signed to the Patriots' active roster from the practice squad on December 17, 2011... added to the Patriots' practice squad on November 24, 2011... released

by the Patriots on November 22, 2011...activated from the Patriots' practice squad on November 21, 2011... signed to the Patriots' practice squad on November 17, 2011...cut by the Patriots on November 15, 2011...activated from the Patriots' practice squad on November 12, 2011...added to the Patriots' practice squad on November 9, 2011...released by the Patriots on November 3, 2011... signed by the Patriots on October 19, 2011...cut by the Patriots on October 17, 2011...activated from the Patriots' practice squad October 8, 2011...added to the Patriots' practice squad on October 4, 2011...cut by the Patriots on October 1, 2011...activated from the Patriots' practice

ROSS VENTRONE

squad on September 24, 2011...added the Patriots' practice squad on September 5, 2011...released by the Patriots on September 3, 2011...signed by the Patriots on August 29, 2011...cut by the Patriots on August 9, 2011... signed by the Patriots on January 17, 2011...added to the Patriots' practice squad on October 19, 2010... released by the Patriots on September 4, 2010...signed by the Patriots on August 23, 2010 ... cut by the Patriots on August 15, 2010...originally signed with the Patriots as an undrafted rookie free agent on April 29, 2010.

2013

[0-0]: Spent time on the Steelers' practice squad.

2012

(0-0): Not on an NFL roster.

2011

[8-0] [N.E.]: Spent time on the Patriots' practice squad and active roster...recorded one tackle and one special teams tackle in eight games.

- 9/25 at Buffalo: Made his NFL debut in loss to the Bills.
- ◆ 10/9 vs. N.Y. Jets: Recorded his first career special teams tackle in the Patriots' win over the Jets.
- 12/24 vs. Miami: Registered his first career tackle in win over the Dolphins.

(0-0): Signed with the Patriots as an undraft-2010 ed rookie free agent out of Villanova University...spent the final 11 weeks of the regular season on the practice squad.

COLLEGE

starter at Villanova...transferred there from the University of Pittsburgh prior to the start of the 2007 season...finished his career with 198 tackles, 11 passes defensed and seven interceptions...also had three sacks and nine TFL's...majored in communications. 2009 (Villanova): Played in all 15 games for the FCS National Champion Wildcats...recorded 73 tackles and a pair of interceptions on the year...also registered the first three sacks of his career...returned a fumble 59 yards for a score in the season-opening win at Temple...that return was his first career fumble recovery and first career touchdown. 2008 (Villanova): Played in all 13 games... registered 61 tackles and a team-high four interceptions on the season...had his first multi-interception game of his career in a win at Delaware on 11/22. 2007 (Villanova): Appeared in all 11 games for the Wildcats...finished the season with 64 tackles, third-best on the team... also had five passes defensed and an interception. 2006 (Pittsburgh): Walk-on for the Panthers...did not see action. 2005 (Pittsburgh): Redshirted.

Enjoyed a successful career as a three-year

PERSONAL

Graduate of Chartiers Valley High School (Bridgeville, Pa.)...did not play football until his senior year of high school...also lettered in

wrestling and golf...brother, Ray, is a safety for the San Francisco 49ers and sister, Dana, ran track at the University of Buffalo...son of Ray and Denise Ventrone... Full name: Ross Anthony Ventrone.

Date	Opponent	GP	GS	T	AT	TOT	Sacks	Yds	Int/Yds	PD	FF	FR
9/12	at Miami					PF	RACTICE SQL	JAD				
9/18	SAN DIEGO					PF	RACTICE SQL	JAD				
9/25	at Buffalo	1	0	0	0	0	0.0	0.0	0/0	0	0	0
10/2	at Oakland					N	OT WITH TE	AM				
10/9	N.Y. JETS	1	0	0	0	0	0.0	0.0	0/0	0	0	C
10/16	DALLAS	1	0	0	0	0	0.0	0.0	0/0	0	0	C
10/30	at Pittsburgh	1	0	0	0	0	0.0	0.0	0/0	0	0	C
11/6	N.Y. GIANTS					N	OT WITH TE	AM				
11/13	at N.Y. Jets	1	0	0	0	0	0.0	0.0	0/0	0	0	C
11/21	KANSAS CITY	1	0	0	0	0	0.0	0.0	0/0	0	0	0
11/27	at Philadelphia					PF	RACTICE SQL	JAD				
12/4	INDIANAPOLIS					PF	RACTICE SQL	JAD				
12/11	at Washington					PF	RACTICE SQL	JAD				
12/18	at Denver	1	0	0	0	0	0.0	0.0	0/0	0	0	C
12/24	MIAMI	1	0	1	0	1	0.0	0.0	0/0	0	0	0
1/1	BUFFALO					PF	RACTICE SQL	JAD				
SEASO	N TOTALS	8	0	1	0	1	0.0	0.0	0/0	0	0	0

Ventrone's CAREER IUIALS												
Year	Team	GP	GS	T	AT	TOT	Sacks	Yds	Int/Yds	PD	FF	FR
2011	New England	8	0	1	0	1	0.0	0.0	0/0	0	0	0
NFL TO	ITALS	8	0	1	0	1	0.0	0.0	0/0	0	0	0

Career Special Teams Tackles (1): 1 in '11.



CODY WALLACE C/G

HEIGHT: 6-4 WEIGHT: 300 COLLEGE: Texas A&M BORN: Nov. 26, 1984 BIRTHPLACE: Cuero, Texas HOW ACQUIRED: FA-'13 NFL EXPERIENCE: 5th year

[18-4/0-0]: Re-signed a three-year contract with the Steelers on March 12, 2014...became an unrestricted free agent on March 11, 2014...signed with the Steelers on September 1, 2013 ... released by the Tampa Bay Buccaneers on August 31, 2013... acquired by the Buccaneers off waivers (from Houston) on September 1, 2012...released by the Texans on August 31, 2012...signed with the Texans on January 18, 2012...added to the Texans' practice squad on September 22, 2011...released by the Texans on September 3, 2011...signed by the Texans on January 4, 2011...added to the Texans' practice squad on November 11, 2010 ... released by the Detroit Lions on November 9, 2010...signed with the Lions on October 20, 2010...added to the New York Jets' practice squad on October 13, 2010...released from the Lions' practice squad on October 3, 2010...added to the Lions' practice squad on September 21, 2010...released by the San Francisco 49ers on September 3, 2010...originally drafted by the 49ers in the fourth round (107th overall) of the 2008 NFL Draft.

(9-4)(Pit): Played in nine games with four 2013 starts...inactive for the first five contests... dressed but did not see action 10/20 vs. Baltimore... saw action at RG due to injuries on the offensive line 10/27 at Oakland in his first game as a Steeler...saw action on special teams 11/3 at New England, 11/10 vs. Buffalo, 11/17 vs. Detroit and 11/24 at Cleveland... saw action on the offensive line 11/28 at Baltimore.

- 12/8 vs. Miami: Made his first career NFL start at C.
- ◆ 12/15 vs. Cincinnati: Was part of an offensive line that allowed only one sack.
- ◆ 12/22 at Green Bay: Was part of an offensive line that helped block for Steelers' rushers to gain a season-high 151 yards.
- ◆ 12/29 vs. Cleveland: Was part of an offensive line that allowed only one sack.

(8-0)(T.B.): Saw action in a career-high eight 2012 games...was inactive for six games...made Tampa Bay debut on 11/4 at Oakland and was part of an offensive line that helped block for a Buccaneers' offense that totaled 515 scrimmage yards, the second-highest total in team history.

(0-0): Spent the entire season on the Texans' 2011 practice squad.

(0-0): Spent the season on the practice squads 2010 of the Lions, Texans and Jets.

(1-0)(S.F.): Saw action in one game and was 2009 inactive for 15 contests...made his NFL debut on 12/21 vs. Detroit.

Three-year starter (2005-07) at center,

2008 (0-0)(S.F.): Inactive for all 16 games.

COLLEGE starting 37-of-42 career games played... majored in sport management. 2007: Named first-team All-Big 12 and Big 12 co-offensive lineman of the year... also named a finalist for the Rimington Trophy...started all 13 games at center, including the Alamo Bowl. 2006: Earned second-team All-Big 12 honors...started all 13 games at center...helped block for an offense that produced close to 400 yards of total offense per game. 2005: Started all 11 games at center...earned All-Big 12 honorable mention accolades. 2004: Saw action in five games as a freshman. 2003: Redshirted.

Attended Cuero High School (Cuero, PERSONAL Texas)...played center, guard and tackle on the offensive line...also played on the defensive line his senior season, recording 45 tackles... two-time Class 3A All-State selection and consensus Texas Top 100 choice...registered more than 100 knockdown blocks in each of his junior and senior seasons... also was a standout power lifter, advancing to the state finals...son of Benny and Debbie Wallace...Full name: Cody Layne Wallace.

Wall	ace's Career Totals		
Year	Team	GP	GS
2008	San Francisco	0	0
2009	San Francisco	1	0
2010	Hou/NYJ/Det	0	0
2011	Houston	0	0
2012	Tampa Bay	8	0
2013	Pittsburgh	9	4
NFL To	tals	18	4



GREG WARREN LS

HEIGHT: 6-3 WEIGHT: 252 College: North Carolina BORN: Oct. 18, 1981 BIRTHPLACE: Goldsboro, N.C. HOW ACQUIRED: FA-'05 NFL EXPERIENCE: 10th year

(133-0/9-0): Re-signed a one-year contract on March 12, 2014...re-signed a one-year contract on March 13, 2013...signed a two-year contract on August 4, 2011...signed a three-year contract during the 2008 offseason to keep him with the team through 2010...placed on the team's Reserve/Injured List on December 21, 2009 with a knee injury...placed on the team's Reserve/Injured List on October 28, 2008 with a knee injury...originally signed with the Steelers as an undrafted rookie free agent on April 25, 2005.

2013 (16-0): Saw action as the team's long-snapper for all 16 games...totaled one special teams tackle 9/8 vs. Tennessee.

2012 (16-0): Served as the long-snapper for all 16 games...named to the 2012 USA Football All-Fundamentals Team...added two special teams tackles (one, 9/16 vs. N.Y. Jets and 12/23 vs. Cincinnati).

[16-0/1-0]: Served as the team's long-snapper for all 16 regular-season games and the lone postseason contest...totaled one special teams tackle 10/9 vs. Tennessee.

2010 (16-0/3-0): Saw action as the team's long-snapper for all 16 regular-season games and all three postseason contests...totaled two special teams stops in the regular season (one, 10/3 vs. Baltimore and 11/28 at Buffalo).

[14-0]: Served as the team's long-snapper for 14 games...was placed on the team's Reserve/Injured List on December 21, 2009 with a knee injury and missed the remainder of the season.

(7-0/0-0): Served as the team's long-snapper for seven games before suffering a season-ending knee injury...was placed on the team's Reserve/Injured List on October 28, 2008...recorded two special teams tackles 10/19 at Cincinnati.

2007 (16-0/1-0): Saw action as the team's longsnapper for all 16 regular-season games and the lone postseason contest...totaled two special teams tackles in the regular season [one, 11/11 vs. Cleveland and 12/16 vs. Jacksonville] and two in the postseason [1/5 vs. Jacksonville].

2006 (16-0): Served as the team's long-snapper for all 16 regular-season games...totaled three special teams tackles (one, 10/29 at Oakland, 12/17 at Carolina and 12/24 vs. Baltimore).

2005 (16-0/4-0): Served as the team's long-snapper for all 16 regular-season games and all four postseason contests in his rookie season... totaled five special teams tackles in the regular season (one, 9/25 vs. New England, 10/16 vs. Jacksonville, 11/6 at Green Bay, 11/28 at Indianapolis and 12/11 vs. Chicago).

Dollege Joined the team as a walk-on in 2000, but was awarded a scholarship in 2003... held the UNC long jump (9'-3.5"), squat (500 lbs.), power clean (364) and bench press (360) records for specialists...majored in exercise and sports science. 2004: Handled all snapping duties for the fourth straight season...played in all 12 games...won the Athletic Director's Scholar-Athlete Award. 2003: Played in all 12 games...had four tackles on special teams. 2002: Played in all 12 games...made three special teams tackles. 2001: Played in all 13 games, including the Peach Bowl.

PERSONAL
Attended Southern Wayne High School [Dudley, N.C]...played four years of football and three years of track and field...started for two years at center and deep snapper in football...competed in the shot put in track and field...All-Conference honorable mention in football as a senior...All-Conference honorable mention in the shot put...National Honor Society member...son of Bob and Debra Warren... married to Ashley...Full name: Gregory Robert Warren.

GREG WARREN

War	ren's Career Totals							
REGUI	LAR SEASON		POSTSEASON					
Year	Team	GP	Year	Team	GP			
2005	Pittsburgh	16	2005	Pittsburgh	4			
2006	Pittsburgh	16	2007	Pittsburgh	1			
2007	Pittsburgh	16	2010	Pittsburgh	3			
2008	Pittsburgh	7	2011	Pittsburgh	1			
2009	Pittsburgh	14	NFL To	tals	9			
2010	Pittsburgh	16	Career	Special Teams Tackles (19): 5 in '05, 3 in '06, 2 in '07, 2 in			
2011	Pittsburgh	16		'10, 1 in '11, 2 in '12 and 1				
2012	Pittsburgh	16						
2013	Pittsburgh	16	Career	Postseason Special Teams	Tackles (2): 2 in '07.			

133



MARKUS WHEATON WR

HEIGHT: 5-11 WEIGHT: 182 **COLLEGE:** Oregon State BORN: Feb. 7, 1991

BIRTHPLACE: Chandler, Ariz. HOW ACQUIRED: D3-'13 (#79) NFL EXPERIENCE: 2nd year

NFL Totals

(12-1/0-0): Drafted by the Steelers in the third round (79th overall) of the 2013 NFL Draft.

[12-1]: Saw action at WR and on special teams in 12 games, making one start...inactive from 10/13 at N.Y. Jets - 11/3 at New England due to a finger injury...totaled six receptions for 64 yards with a long of 21 yards...added six special teams tackles (two, 12/15 vs. Cincinnati, and one, 9/29 vs. Minnesota [London], 11/24 at Cleveland, 11/28 at Baltimore and 12/8 vs. Miami).

- ♦ 9/8 vs. Tennessee: Made his NFL debut...had a gamehigh 37 kickoff return yards.
- 9/29 vs. Minnesota (London): Recorded the first three receptions of his career for 26 yards...added a 15-yard reception.
- ◆ 11/17 vs. Detroit: Tied a career high with three receptions for a career-high 38 yards...added a career-long 21-yard reception.

Appeared in 49 games, starting 30 con-COLLEGE secutive contests at split end...hauled in a school all-time record 227 passes, ranking third on the career chart with 2,994 yards receiving and sixth with 16 touchdown receptions...added 631 yards with five scores on 83 carries, 68 yards on three punt returns and 81 yards on four kickoff returns...scored 126 total points...

recorded two solo tackles with a fumble recovery on special teams...also tallied 3,774 all-purpose yards on 346 touches, an average of 77.02 yards per game and 10.91 yards per play...his 227 grabs rank eighth in Pac-12 Conference history and topped the previous school mark of 222 by James Rodgers...one of only three players in team history to record 200+ receptions...his 2,994 yards receiving is the third-best career total in team history...gained at least 100 yards receiving 11 times, which tied him for third in team history...his 16 touchdown receptions rank sixth on the school career-record list... his 73 receptions as a junior rank 10th on the team's season-record chart...his 91 grabs as a senior tied the school mark for most receptions in a single season...his 986 receiving yards in 2011 placed 11th on the school's annual record chart, and his 1,244 yards in 2012 placed sixth on that list...is one of only 10 players in school history to record at least 10 receptions in a game more than once, and is only one of three players with at least four 100-yard receiving games...also was a standout track athlete, excelling in the 60, 100 and 200-meter runs...majored in public health. 2012: Received All-American second-team accolades from The NFL Draft Report, in addition to being named third-team by CBS Sports and honorable mention by Sports Illustrated... named a team captain and was a Biletnikoff Award candidate...added first-team All-Pac 12 Conference recognition, as the split end started all 13 games, extending his starting streak to 30 consecutive contests...also extend-

MARKUS WHEATON

ed his streak to 36 consecutive games with at least one catch...tied a school season-record with 91 receptions, and tied Dwayne Jarrett of Southern California (2005) for ninth on the conference season-record chart...his 1,244 receiving yards ranked sixth on the team's seasonrecord list...his 11 touchdown catches were one shy of the school season record...scored two rushing touchdowns on twenty carries for 142 yards...added two solo tackles while also recovering a fumble on special teams... led the team with 1,402 all-purpose yards...ranked second in the conference with 7.0 receptions per game, third with an average of 95.69 receiving yards per game and 10th with 107.85 all-purpose yards per game...generated 473 of his 1,222 receiving yards after the catch... had at least 100 yards receiving in five contests, which tied him for fifth on the team's annual record list...had at least seven receptions in nine contests, including in each of his first four contests...recorded 10+ receptions in a single game twice...scored at least one touchdown in eight games, and produced three multiple-touchdown performances. 2011: A member of the Biletnikoff Award Watch List...received All-Pac 12 Conference honorable mention...his 73 receptions led the team and ranked ninth on the school season-record list...totaled 986 receiving yards, the 10th-best receiving yardage total in school history for a single season...had 58 first-down receptions, and converted 22 third-downs...gained at least 10 yards on 47 receptions and had 12 grabs for 20 yards or longer... gained at least 100 yards receiving four times...finished with 25 carries for 190 yards, including 11 attempts for first downs...seven of his carries gained at least 10 yards and two went for longer than 20 yards. 2010: Appeared in all 12 games, starting eight contests at split end...led the team and tied for seventh in the Pac-10 Conference with 55 receptions...ranked ninth in the league while leading the team with 675 receiving yards...35 of his receptions gained at least 10 yards and eight receptions went for 20 yards or longer...produced 40 first downs on his receptions, and converted 16 third-downs...had four receiving touchdowns...finished second on the team with 220 yards on 27 carries, and scored twice on the ground... produced 11 first-down runs, with nine gaining at least 10 yards and four going for at least 20 yards...finished

third on the team with 1,028 all-purpose yards. 2009: As a true freshman, appeared in 12 games, starting one of them...collected eight receptions for 89 yards, tallying four first downs while converting a pair of third-downs... four of his receptions gained at least 10 yards and two went for 20 yards or longer...carried 11 times for 79 yards with one touchdown.

A long-time member of the university's PERSONAL "Beavers Without Bordors" group, which consists of current and former Oregon State studentathletes who have taken trips to Guatemala (Spring Break 2011), Macedonia (Summer 2011) and Ethiopia (Summer 2012)...the group assisted in building homes for needy families...as a senior, transferred to Chandler High School (Chandler, Ariz.)...helped lead the team to an 8-4 record... rated the state of Arizona's sixth-best athlete by Super Prep, and was listed as the nation's 41st-best player by Rivals.com...the All-Fiesta League and All-Division V choice recorded 15 tackles with three pass deflections as a senior...carried the ball 29 times for 304 yards with two touchdowns, and added four receiving touchdowns on 37 receptions for 736 yards...before Chandler High School, he and his brother, Marquese, attended Mountain Pointe High School (Phoenix, Ariz.), playing wide receiver and defensive back...earned All-Region and All-Class 5A Central League selection honors as a junior...led his team with 315 rushing yards with four touchdowns on 43 carries, and had 23 receptions for 476 yards with six receiving touchdowns...also posted 49 tackles and one interception...earned All-Region honors as a sophomore...son of Katrina and Odis Wheaton...father played basketball for NAIA Division II Howard Payne University...brother, Marquese, went to Phoenix Community College, earning All-Arizona Community College Athletic Conference honors after recording 39 tackles with three interceptions in 2009...he transferred to Southern Mississippi for the 2010-11 seasons, earning All-Conference USA honors as a senior...their cousin is former University of Oregon standout defensive back, Kenny Wheaton [1994-96]... he was selected in the third round of the 1997 NFL Draft by the Dallas Cowboys, and played for them from 1997-99...Full name: Markus Levont'e Wheaton.

Whe	aton's 2013 (GAME-I	BY-GAM	E STATIS	TICS								
				RE	CEIVING					RI	JSHING		
Date	Opponent	GP	GS	Rec	Yds	Avg	Lg	TD	No	Yds	Avg	Lg	TD
9/8	TENNESSEE	1	0	0	0	0.0	0	0	0	0	0.0	0	0
9/16	at Cincinnati	1	0	0	0	0.0	0	0	0	0	0.0	0	0
9/22	CHICAGO	1	0	0	0	0.0	0	0	0	0	0.0	0	0
9/29	vs. Minnesota	1	1	3	26	8.7	15	0	0	0	0.0	0	0
10/13	at N.Y. Jets						IN.	ACTIVE					
10/20	BALTIMORE						I N	ACTIVE					

MARKUS WHEATON

10/27 at Dakland INACTIVE 11/3 at New England INACTIVE 11/10 BUFFALO														
Date Opponent GP GS Rec Yds Avg Lg TD No Yds Avg Lg TT	Whe	aton's 2013 (GAME-I	BY-GAM	E STATIS	TICS (Coi	ntinued)							
10/27 at 0akland 11NACTIVE 11/13 at New England 11/14 at New England 11/17 DETROIT 1					RE	CEIVING					RI	USHING		
10/27 at Oakland	Date	Opponent	GP	GS	Rec	Yds	Avg	Lg	TD	No	Yds	Avg	Lg	TD
11/10 BUFFALO	10/27	at Oakland							ACTIVE					
11/17 DETROIT	11/3	at New England	ı					I N	ACTIVE					
11/24 at Cleveland 1 0 0 0 0 0 0 0 0 0	11/10	BUFFALO	1	0	0	0	0.0	0	0	0	0	0.0	0	0
11/28 at Baltimore	11/17	DETROIT	1	0	3	38	12.7	21	0	0	0	0.0	0	0
12/8 MIAMI 1 0<	11/24	at Cleveland	1	0	0	0	0.0	0	0	0	0	0.0	0	0
12/15 CINCINNATI	11/28	at Baltimore	1	0	0	0	0.0	0	0	0	0	0.0	0	0
12/22 at Green Bay 1 0 0 0 0 0 0 0 0 0	12/8	MIAMI	1	0	0	0	0.0	0	0	0	0	0.0	0	0
12/29 Cleveland 1 0 0 0 0 0 0 0 0 0 0 0 0 0 0 0 0 0 0	12/15	CINCINNATI	1	0	0	0	0.0	0	0	0	0	0.0	0	0
SEASON TOTALS 12 1 6 64 10.7 21 0 0 0 0 0 0 0 0 0	12/22	at Green Bay	1	0	0	0	0.0	0	0	0	0	0.0	0	0
Punt returns Punt	12/29	Cleveland	1	0	0	0	0.0	0	0	0	0	0.0	0	0
Date Opponent No FC Yds Avg Lg TD No Yds Avg Lg TD	SEASOI	N TOTALS	12	1	6	64	10.7	21	0	0	0	0.0	0	0
9/8 TENNESSEE 0 0 0 0.0 0 0 0 0 0 0 0 0 0 0 0 0 0 0					PU	NT RETU	RNS				KI	CKOFF RE	TURNS	
9/16 at Cincinnati	Date	Opponent	No	FC	Yds	Avg	Lg	TD		No	Yds	Avg	Lg	TD
9/22 CHICAGO	9/8	TENNESSEE	0	0	0	0.0	Ō	0		2	37	18.5	25	0
9/29 vs. Minnesota 0 0 0 0 0.0 0 0 0 0 0 0.0 0 0 0 0 0 0	9/16	at Cincinnati	0	0	0	0.0	0	0		0	0	0.0	0	0
10/13 at N.Y. Jets INACTIVE 10/20 BALTIMORE INACTIVE 10/27 at Oakland INACTIVE 11/3 at New England INACTIVE 11/10 BUFFALO O O O O O O O O O O O O O O O O O O	9/22	CHICAGO	0	0	0	0.0	0	0		0	0	0.0	0	0
10/20 BALTIMORE INACTIVE 10/27 at Oakland INACTIVE 11/3 at New England INACTIVE 11/10 BUFFALO 0 0 0 0.0 0 0 0 0.0 0 0.0 0 11/17 DETROIT 0 0 0 0.0 0 0 0 0 0 0.0 0 0 11/24 at Cleveland 0 0 0 0.0 0 0 0 0 0 0.0 0 0 11/28 at Baltimore 0 0 0 0.0 0 0 0 0 0 0 0.0 0 12/28 MIAMI 0 0 0 0 0.0 0 0 0 0 0 0 0 0 0 12/28 MIAMI 0 0 0 0 0.0 0 0 0 0 0 0 0 0 12/28 degree Bay 0 0 0 0.0 0 0 0 0 0 0 0 0.0 0 12/22 degree Bay 0 0 0 0.0 0 0 0 0 0 0 0 0 0 0 12/29 Cleveland 0 0 0 0 0.0 0 0 0 0 0 0 0 0 0 0	9/29	vs. Minnesota	0	0	0	0.0	0	0		0	0	0.0	0	0
10/27 at Oakland	10/13	at N.Y. Jets						IN.	ACTIVE					
11/3 at New England INACTIVE 11/10 BUFFALO 0 <	10/20	BALTIMORE						I N	ACTIVE					
11/10 BUFFALO 0 0 0 0 0 0 0 0 0 11/17 DETROIT 0 0 0 0 0 0 0 0 0 0 11/24 at Cleveland 0 0 0 0 0 0 0 0 0 11/28 at Baltimore 0 0 0 0 0 0 0 0 0 12/8 MIAMI 0 0 0 0 0 0 0 0 0 12/15 CINCINNATI 0 0 0 0 0 0 0 0 0 12/22 at Green Bay 0 0 0 0 0 0 0 0 0 12/29 Cleveland 0 0 0 0 0 0 0 0 0	10/27	at Oakland						I N	ACTIVE					
11/17 DETROIT 0 <	11/3	at New England	l					I N	ACTIVE					
11/24 at Cleveland 0 0 0.0 0 0 0 0 0 0 0 1 0	11/10	BUFFALO	0	0	0	0.0	0	0		0	0	0.0	0	0
11/28 at Baltimore 0 0 0.0 0 0 0 0 0 12/8 MIAMI 0 0 0 0 0 0 0 0 0 12/15 CINCINNATI 0 0 0 0 0 0 0 0 0 12/22 at Green Bay 0 0 0 0 0 0 0 0 0 12/29 Cleveland 0 0 0 0 0 0 0 0 0	11/17	DETROIT	0	0	0	0.0	0	0		0	0	0.0	0	0
12/8 MIAMI 0 0 0 0 0 0 0 0 12/15 CINCINNATI 0 0 0 0 0 0 0 0 0 12/12 at Green Bay 0 0 0 0 0 0 0 0 0 12/29 Cleveland 0 0 0 0 0 0 0 0 0	11/24	at Cleveland	0	0	0	0.0	0	0		0	0	0.0	0	0
12/15 CINCINNATI 0 0 0 0 0 0 0 0 12/22 at Green Bay 0 0 0 0 0 0 0 0 12/29 Cleveland 0 0 0 0 0 0 0 0	11/28	at Baltimore	0	0	0	0.0	0	0		0	0	0.0	0	0
12/22 at Green Bay 0 0 0 0.0 0 0 0 0 0 0 0.0 0 12/29 Cleveland 0 0 0 0.0 0 0 0 0 0 0 0 0 0	12/8	MIAMI	0	0	0	0.0	0	0		0	0	0.0	0	0
12/29 Cleveland 0 0 0 0.0 0 0 0 0 0 0 0 0	12/15	CINCINNATI	0	0	0	0.0	0	0		0	0	0.0	0	0
	12/22	at Green Bay	0	0	0	0.0	0	0		0	0	0.0	0	0
SEASON TOTALS 0 0 0 0.0 0 0 2 37 18.5 25			-					-					-	0
	SEASOI	N TOTALS	0	0	0	0.0	0	0		2	37	18.5	25	0

Career Special Teams Tackles (6): 6 in '13.



GUY WHIMPER OT

HEIGHT: 6-5
WEIGHT: 315
COLLEGE: East Carolina
BORN: May 21, 1983

BIRTHPLACE: Honolulu, Hawaii HOW ACQUIRED: FA-'13 NFL EXPERIENCE: 9th year

[78-24/4-0]: Re-signed a one-year contract on March 17, 2014...signed with the Steelers on May 6, 2013...released by the Jacksonville Jaguars on February 27, 2013...re-signed to a two-year extension with the Jaguars on March 9, 2012...signed with the Jaguars on November 2, 2010...released by the New York Giants on September 4, 2010...signed a one-year restricted free agent contract with the Giants on April 12, 2010...placed on the Giants' Reserve/Injured List with a foot injury on August 30, 2008...originally drafted by the Giants in the fourth round (129th overall) of the 2006 NFL Draft.

2013

(11-2)(Pit): Saw action in 11 games with two starts.

- 9/29 vs. Minnesota (London): Saw action on special teams in his Steelers' debut.
- 10/20 vs. Baltimore: Saw significant action at RT in place of injured RT Marcus Gilbert...helped block for RB Le'Veon Bell to rush for a career-high 93 yards.
- 10/27 at Oakland: Saw action at LG in place of injured LG Ramon Foster...left the game in the third quarter with a left knee injury and did not return.

GUY WHIMPER

- 11/3 at New England: Made his first career start as a Steeler (RG).
- 11/10 vs. Buffalo: Saw increased action at RT and LG due to injuries on the offensive line.
- 11/17 vs. Detroit: Started at LG...was part of an offensive line that allowed just one sack in 45 pass attempts.

2012 (16-6)(Jax): Appeared in all 16 games and made six starts.

- 10/7 at Chicago: Started at TE in the two-TE formation.
- 10/28 at Green Bay: Saw action in the team's two-TE formation...recorded his second career reception and his first career touchdown catch from QB Blaine Gabbert on a one-yard pass in the second quarter.
- 12/2 at Buffalo: Started the game at TE in the team's two-TE formation.
- 12/9 vs. N.Y. Jets: Registered his second reception of the season and third of his career, this one a 10-yard gain.

2011 (15-15)(Jax): Started a career-best 15 games... missed one contest due to a knee injury, 12/14 at Tennessee...also saw action at tight end.

- 9/11 vs. Tennessee: Made his first career seasonopening start at RT...helped the Jaguars rush for 163 yards.
- 9/25 at Carolina: Started at RT and helped pave the way for RB Maurice Jones-Drew to rush for 122 yards.
- 10/24 vs. Baltimore: Started at RT and paved the way for 105 yards rushing by Jones-Drew.
- 11/13 at Indianapolis: Started at RT and helped Jones-Drew rush for 114 yards.
- 12/5 vs. San Diego: Caught his first career pass for 17 yards.
- 1/1 vs. Indianapolis: Started at RT and helped Jones-Drew rush for a season-high 169 yards.
- [6-1](Jax): Released by the New York Giants prior to the start of the regular season...signed with the Jacksonville Jaguars on November 2 and appeared in six games with one start...Inactive 11/14 vs. Houston and 11/21 vs. Cleveland...also saw action at tight end.
- 11/28 at N.Y. Giants: Started the first game of his career, filling in at LT in place of the injured Eugene

Monroe...helped the Jaguars' rushing attack amass 207 yards.

2009 (6-0)(NYG): Appeared in six games...inactive for the other 10 contests.

2008 (0-0)(NYG): Placed on the Giants' Reserve/
Injured List on August 30 and missed the entire season due to a foot injury.

[16-0/4-0](NYG): Played in all 16 regular season games and four postseason contests...mainly saw action on special teams and as an extra lineman in short yardage situations.

2006 (8-0/0-0)(NYG): Played in eight regularseason games on special teams.

Played in 45 games at East Carolina, starting 26...played a number of different positions, including OLB, DE, TE and both OT positions...defensively, recorded 52 tackles (eight TFL), two sacks and two fumble recoveries...as a TE, had seven catches for 122 yards...majored in communications. 2005: Became the Pirates' starting LT two games into his senior season and then switched to RT for the remainder of the year...earned secondteam All-Conference-USA honors...played 712 snaps on the season and finished with 30 knock-down blocks, 2004: Began the season as a DE before shifting to TE in the third game of the season...started the final seven contests at TE. 2003: Played in 12 games and made eight starts at DE and LB...finished the season with 27 tackles (five TFL), one sack and one fumble recovery. 2002: Appeared in 11 games as a freshman at OLB...registered 17 tackles (three TFL) and one sack...named to the Conference-USA All-Freshman Team.

PERSONAL

Born in Honolulu, Hawaii, but attended Havelock High School in North Carolina (Havelock, N.C.)...three-year letterman whose teams finished with a 27-7 record in those three years...all-conference selection at DE as a senior, registering 87 tackles and eight sacks...also had 14 receptions for 331 yards and five touchdowns as a TE...finished with nine receptions and nine touchdowns as a sophomore...also lettered in track and basketball...son of Guy and June Whimper...Full name: Guy Whimper.

GUY WHIMPER

Whimper's CAREER TOTALS												
REGULAR SEASON												
Year	Team	GP	GS									
2006	N.Y. Giants	8	0									
2007	N.Y. Giants	16	0									
2008	N.Y. Giants	RESERVE/INJURED LIST										
2009	N.Y. Giants	6	0									
2010	Jacksonville	6	1									
2011	Jacksonville	15	15									
2012	Jacksonville	16	6									
2013	Pittsburgh	11	2									
NFL To	tals	78	24									
Steele	rs Totals	11	2									

POSTS	EASON		
Year	Team	GP	GS
2006	N.Y. Giants	0	0
2007	N.Y. Giants	4	0
NFL To	tals	4	0

Additional Statistics: Has three career receptions for 28 yards and one touchdown...caught his first career pass vs. San Diego on 12/5/11, a 17-yard reception...second career reception went for a one-yard touchdown on 10/28/12 at Green Bay...had one catch for 10 yards vs. N.Y. Jets on 12/9/12.



NICK WILLIAMS DE

HEIGHT: 6-4
WEIGHT: 309
COLLEGE: Samford
BORN: Feb. 21, 1990

BIRTHPLACE: Birmingham, Ala. HOW ACQUIRED: D7-'13 (#223) NFL EXPERIENCE: 2nd year

(0-0/0-0): Placed on the Reserve/Injured List with a knee injury on August 25, 2013...selected by the Steelers in the seventh round (223rd overall) of the 2013 NFL Draft.

2013

(0-0): Spent the season on the Reserve/Injured List due to a knee injury.

Played in 40 games, starting the final 22 and recorded 66 tackles, 13 TFLs and eight sacks...named All-Southern Conference first team in 2012 after earning second-team honors in 2011... majored in public administration. 2012: Started all 11 games...recorded 31 tackles, nine TFLs, seven sacks, three quarterback pressures, three pass breakups, two forced fumbles and blocked one kick...registered at least one sack in three consecutive games, and had multiple sacks in back-to-back games (at Chattanooga and vs. Wofford)...had one sack in each of the first two games (vs. Furman and vs. West Alabama)...had a career game vs. Wofford, recording career highs in tackles [6], TFLs [3] and tying a career-high in sacks (2.0).

2011: Saw action in all 11 games...had 23 tackles, four TFLs, one sack, one forced fumble and one pass breakup...had a season-high four tackles in the season opener vs. Georgia Southern...had his first sack of the season at Furman...tied a season-high with four tackles in a win vs. Western Carolina...had three tackles and one TFL in a win at The Citadel. 2010: Saw action in all 11 games, recording nine tackles, one forced fumble and one pass breakup...recorded a season-high four tackles in a win vs. Newberry...forced his first career fumble at Chattanooga. 2009: Saw action in seven games, tallying three tackles...recorded his first career tackle in a win vs. Jacksonville. 2008: Redshirted...participated on the scout team.

Attended Minor High School (Adamsville, Ala.)...only played one year of football... played on both the offensive and defensive line... totaled 25 tackles, had two interceptions (one returned for touchdown), two pass breakups and one fumble recovery...son of Frederick and Natalie Williams...Full name: Nicholas Trent Williams.



VINCE WILLIAMS LB

HEIGHT: 6-1 WEIGHT: 250 COLLEGE: Florida State BORN: Dec. 27, 1989

BIRTHPLACE: Davenport, Fla. HOW ACQUIRED: D6b-'13 (#206) NFL EXPERIENCE: 2nd year

(15-11/0-0): Drafted by the Steelers with their second of two selections in the sixth round (206th overall) of the 2013 NFL Draft.

2013

(15-11): Played in 15 games, making 11 starts...inactive 9/8 vs. Tennessee.

- 9/16 at Cincinnati: Made his NFL debut...recorded the first five tackles of his NFL career.
- 9/29 at Minnesota (London): Made his first career start...led the team with a career-high 10 tackles.
- 11/3 at New England: Made at least five tackles for the seventh straight game...left the game in the fourth quarter with a concussion and did not return.
- 11/24 at Cleveland: Tied for second on the team with five tackles.

Played in 50 games, starting 26 games during his final two seasons...recorded 140 tackles, three sacks, 13.5 TFLs, one fumble recovery, seven passes defensed and one interception... earned All-ACC Honorable Mention, Phil Steele Postseason All-ACC second-team honors and was an Under Armour Senior Bowl selection all as a senior...majored in creative writing and sociology. 2012: Started all 14 games at middle linebacker...helped Florida State's defense lead the nation in yards allowed per play, rank second nationally in total defense and rank in the top six nationally in scoring defense, rushing defense, pass defense, pass efficiency defense and opponent three-and-outs...finished fourth on the team with 59 tackles as he eclipsed 50 tackles for the second

straight season...recorded five or more tackles in seven of his 14 games...set a career-high with 10 tackles in the Orange Bowl win over Northern Illinois, which included his first sack of the season...set a career high with 6.5 TFLs on the season, and set a new career best with two stops behind the line in the ACC Championship Game win over Georgia Tech...named one of four team captains and given the Leadership Award on defense at the team's annual banguet. 2011: Started 12-of-13 games at middle linebacker...ranked fifth on the team with 54 tackles...also added five TFLs, two sacks, one interception and three pass break-ups...received one of two awards for best attitude on the defense at the team's annual banquet. 2010: Saw his first playing time since the 2008 season, when he missed all of the 2009 season with a back injury...played in 11-of-14 games, recording 17 tackles. 2009: Granted a medical redshirt due to a back injury. 2008: Played in 12 games as a true freshman...graduated early from high school and enrolled in January 2008, which allowed him to attend spring practice.

Attended Ridge Community High School PERSONAL (Davenport, Fla.)...earned a four-star ranking as an inside linebacker as a high school senior... named Polk County Defensive Player of the Year as a junior and earned all-county honors as a sophomore... amassed almost 300 tackles with 48 TFLs and 25 sacks over three varsity seasons...earned 3A second-team All-State honors as a senior...co-MVP of the Scout.com combine in Jacksonville...son of Mark and Vel Williams... Full name: Vincenzo Jerard Williams

Willi	ams' 2013 GAN	IE-BY-G	AME STA	TISTICS								
Date	Opponent	GP	GS	T	AT	TOT	Sacks	Yds	Int/Yds	PD	FF	FR
9/8	TENNESSEE						INACTIVE					
9/16	at Cincinnati	1	0	5	0	5	0.0	0.0	0/0	0	0	0
9/22	CHICAGO	1	0	3	4	7	0.0	0.0	0/0	0	0	0
9/29	vs. Minnesota	1	1	6	4	10	0.0	0.0	0/0	0	0	0
10/13	at N.Y. Jets	1	0	3	2	5	0.0	0.0	0/0	0	0	0
10/20	BALTIMORE	1	1	3	2	5	0.0	0.0	0/0	0	0	0
10/27	at Oakland	1	1	3	2	5	0.0	0.0	0/0	0	0	0
11/3	at New England	1	1	4	1	5	0.0	0.0	0/0	0	0	0
11/10	BUFFALO	1	1	1	1	2	0.0	0.0	0/0	0	0	0
11/17	DETROIT	1	1	1	4	5	0.0	0.0	0/0	0	0	0

VINCE WILLIAMS

Willi	Williams' 2013 GAME-BY-GAME STATISTICS (Continued)													
Date	Opponent	GP	GS	T	AT	TOT	Sacks	Yds	Int/Yds	PD	FF	FR		
11/24	at Cleveland	1	1	4	1	5	0.0	0.0	0/0	0	0	0		
11/28	at Baltimore	1	1	1	0	1	0.0	0.0	0/0	0	0	0		
12/8	MIAMI	1	1	0	3	3	0.0	0.0	0/0	0	0	0		
12/15	CINCINNATI	1	1	4	0	4	0.0	0.0	0/0	0	0	0		
12/22	at Green Bay	1	0	2	0	2	0.0	0.0	0/0	0	0	0		
12/29	Cleveland	1	1	2	0	2	0.0	0.0	0/0	0	0	0		
SEASON	I TOTALS	15	11	42	24	66	0.0	0.0	0/0	0	0	0		

REGULAR-SEASON SINGLE-GAME HIGHS:

Total Tackles: 10, at Minnesota, 9/29/13; Solo Tackles: 6, at Minnesota, 9/29/13.



KION WILSON LB

HEIGHT: 6-0 WEIGHT: 230 COLLEGE: South Florida

BORN: Oct. 24, 1986

BIRTHPLACE: Jacksonville, Fla. HOW ACQUIRED: FA-'13 NFL EXPERIENCE: 4th year

[15-2/0-0]: Signed a Reserve/Future contract with the Steelers on December 31, 2013...signed to the Steelers' practice squad on December 17, 2013... released by the Steelers on December 14, 2013...signed to the Steelers' active roster on October 21, 2013... signed to the Steelers' practice squad on October 11, 2013...released by the Steelers on October 9, 2013... signed a Reserve/Future contract with the Steelers on January 7, 2013...released by the Carolina Panthers on August 31, 2012...added to the Panthers' active roster from the practice squad on November 16, 2011...signed to the Panthers' practice squad on October 4, 2011... released by the San Diego Chargers on September 3, 2011...placed on the Chargers' Reserve/Injured List on October 23, 2010 with an ankle injury...added to the Chargers' active roster from the practice squad on October 2, 2010...added to the Chargers' practice squad on September 5, 2010...released by the Chargers on September 4, 2010...originally signed with the Chargers as an undrafted rookie free agent on April 26, 2010.

- (7-2): Played in seven games and made two 2013 starts...inactive for three contests [10/27 at Oakland, 11/10 at Buffalo and 12/8 vs. Miami)... also spent four weeks (Weeks 6-7, 16-17) on the Steelers' practice squad.
- ♦ 9/8 vs. Tennessee: Saw action at ILB in place of injured ILB Larry Foote...recorded his first three career defensive tackles

- 9/16 at Cincinnati: Made his first career start at ILB... recorded a career-high three special teams tackles.
- ♦ 9/22 vs. Chicago: Had one QB pressure and added one special teams tackle.
- 11/24 at Cleveland: Recorded one special teams tackle.

2012 (0-0): Was not on an NFL roster.

(5-0)(Car): Promoted to the Panthers' active roster from the practice squad on November 16, 2011...saw action in five games...was inactive for two contests [12/11 vs. Atlanta and 12/18 at Houston)...recorded one special teams tackle on 12/24 vs. Tampa Bay.

(3-0)(SD): Saw action in three games, record-2010 ing five special teams tackles...recorded his first career special teams tackle on 10/3 vs. Arizona... registered a career-high four special teams tackles on 10/10 at 0akland and forced his first fumble on special teams when he tackled WR Jacoby Ford.

Played for the University of South Florida COLLEGE from 2008-2009 and for Pearl River Community College from 2006-2007...saw action in 25 games for the Bulls, making 23 starts...totaled 171 tackles, 12.5 TFLs, two sacks, two interceptions, two forced fumbles and three fumble recoveries while at USF...majored in communications. 2009 (USF): Started

all 12 games...served as a team captain...named first-

KION WILSON

team AII-Big East by Big East Coaches, ESPN.com, Phil Steele and Rivals.com...named Defensive Playmaker of the Year by USF coaches and named Defensive MVP by his teammates...led the team with 105 tackles...added one sack, one forced fumble, one fumble recovery and one interception...led the team in tackles seven times... recorded 12 or more tackles in four straight conference games. 2008 (USF): Played in 13 games, starting 11... totaled 66 tackles, 3.5 TFLs, one sack, one forced fumble and two fumble recoveries...totaled 10+ tackles

three times. 2007 (PRCC): Played in nine games, recording 98 tackles as a sophomore. 2006 (PRCC): Had 117 tackles, two interceptions and six sacks as a freshman.

PERSONAL Attended Raines High School (Jacksonville, Fla.)...is one of nine children (five brothers and three sisters)...uncle, Eliott Walker, played for the San Francisco 49ers...raised by Glenda Marshall...Full name: Kion Renard Wilson.

Wils Date	Opponent	GP	GS	т	AT	TOT	Sacks	Yds	Int/Yds	PD	FF	FI
9/8	TENNESSEE	1	0	2	AI 1	3	0.0	0.0	0/0	0 0	0	(
9/16	at Cincinnati	1	1	1	3	4	0.0	0.0	0/0	0	0	
9/16	CHICAGO	1	1	1	1	2	0.0	0.0	0/0	0	0	
9/22	vs. Minnesota	1	0	0	0	0	0.0	0.0	0/0	0	0	(
	at N.Y. Jets	-	U	U	U		RACTICE SOL		0/0	U	U	
	BALTIMORE						RACTICE SUI					
10/27-						FF	INACTIVE	JAU				
	DETROIT	1	0	0	0	0	0.0	0.0	0/0	0	0	(
	at Cleveland	1	0	0	0	0	0.0	0.0	0/0	0	0	(
11/28		1	0	0	0	0	0.0	0.0	0/0	0	0	
12/8	MIAMI	-			Ü	Ü	INACTIVE	0.0	0,0		· ·	·
	CINCINNATI					N	OT WITH TE	ΔМ				
	at Green Bay						RACTICE SQL					
	CLEVELAND						RACTICE SOL					
	N TOTALS	7	2	4	5	9	0.0	0.0	0/0	0	0	(
JEAJO	IT IOIALS	•	_	-	•	•	0.0	0.0	0/0	•	•	
Wils	on's 2011 GAM	E-BY-G/	AME STAT	ISTICS								
Date	Opponent	GP	GS	Т	AT	TOT	Sacks	Yds	Int/Yds	PD	FF	FF
9/11-1		<u>.</u>		•			OT WITH TE					
10/4-1							RACTICE SOL					
	at Detroit	1	0	0	0	0	0.0	0.0	0/0	0	0	(
	at Indianapolis	1	0	0	0	0	0.0	0.0	0/0	0	0	C
12/4	at Tampa Bay	1	0	0	0	0	0.0	0.0	0/0	0	0	
	ATLANTA	=	-	-	-	-	INACTIVE			-	-	
12/18	at Houston						INACTIVE					
12/24	TAMPA BAY	1	0	0	0	0	0.0	0.0	0/0	0	0	C
1/1	at New Orleans	1	0	0	0	0	0.0	0.0	0/0	0	0	(
SEASO	N TOTALS	5	0	0	0	0	0.0	0.0	0/0	0	0	0
Wils	on's 2010 GAM	E-BY-G/	AME STAT	ISTICS								
Date	Opponent	GP	GS	T	AT	TOT	Sacks	Yds	Int/Yds	PD	FF	FR
9/13-1	0/2					PF	RACTICE SQL	JAD				
10/3	ARIZONA	1	0	0	0	0	0.0	0.0	0/0	0	0	C
10/10	at Oakland	1	0	0	0	0	0.0	0.0	0/0	0	0	C
10/17	at St. Louis	1	0	0	0	0	0.0	0.0	0/0	0	0	C
10/24-	1/2					RESE	RVE/INJURE	D LIST				
SEASO	N TOTALS	3	0	0	0	0	0.0	0.0	0/0	0	0	C
Wile	on's CAREER T	OTALC										
Year	Team	GP	GS	T	AT	TOT	Sacks	Yds	Int/Yds	PD	FF	FF
2010	San Diego	3	0	0	0	0	0.0	0.0	0/0	0	0	(
2011	Carolina	5	0	0	0	0	0.0	0.0	0/0	0	0	(
2013	Pittsburgh	7	2	4	5	9	0.0	0.0	0/0	0	0	(
	rs Totals tals	7 15	2	4	5	9	0.0	0.0	0/0	0	0	0
			2	4	5	9	0.0	0.0	0/0	0	0	0

 $\textbf{Additional Statistic:} \ Forced \ his \ first \ career \ fumble \ on \ special \ teams \ at \ 0 akland \ on \ 10/10/10.$



BRAD WING P

HEIGHT: 6-3 WEIGHT: 205 COLLEGE: LSU BORN: Jan. 27, 1991 BIRTHPLACE: Melbourne, Australia HOW ACQUIRED: FA-'14 NFL EXPERIENCE: 1st year

(0-0/0-0): Signed a Reserve/Future contract with the Steelers on January 3, 2014...released by the Philadelphia Eagles on August 25, 2013... originally signed with the Eagles as an undrafted rookie free agent on April 29, 2013.

2013

(0-0): Not on an NFL roster.

Played in 23 career games at LSU and averaged a school-record 44.6 yards on 118 career punts...became just the second punter in LSU history to earn first-team All-America honors, achieving the feat in 2011...placed 48 career punts inside the 20-yard line and connected on 39 punts that traveled 50 yards or more...holds two of the top five single-season punting averages in school history... his 44.8-yard average in 2012 ranks third, while his 44.37-yard average in 2011 ranks fifth in school annals...majored in sports administration. 2012: Played in 11 games, missing the season-opener and the Chickfil-A Bowl...earned second-team All-America honors from Scout.com...averaged 44.8 yards on 59 punts, which ranked fourth in the SEC and third in school history...placed 21 punts inside the 20-yard line, which also was good for fourth place in the conference...the team's 40.7-yard net punting average ranked LSU second in the SEC and eighth nationally...helped the Tigers limit opponents to 59 punt return yards the entire season, which ranked ninth nationally...connected on a season-long 69-yard punt against Arkansas, which tied for the fifth-longest punt in school history...set career highs with 10 punts for 451 yards at Texas A&M, averaging 45.1 yards per punt with a long of 65 yards, five 50-plus yard punts and one downed inside the 20-yard line...set a career high with a 54.3-yard average against Washington, placing one punt inside the 20-yard line with a long of 62 yards. 2011: Played in 12 games for the Tigers, missing two games due to injury...earned a number of accolades...first-team All-America selection by the Associated Press, CBSSports. com, FoxSportsNext.com and SI.com...named a freshman All-American by CBSSports.com and Sporting

News...selected to the all-SEC first-team by the Associated Press and the all-SEC second-team by the league's coaches...named to the SEC Coaches' all-freshman team...named a semifinalist for the Ray Guy Award, which is presented annually to college football's top punter...earned SEC Special Teams Player of the Week honors on two occasions...the first honor came against West Virginia when he placed all six of his punts inside the 20-yard line, averaging 48.7 yards per punt with a long of 60 yards...his second STOW honor came against Auburn when he finished with a season-high 51.2-yard average and three of his four punts were downed inside the 20-yard line...averaged 44.4 yards per punt on the season, which at the time ranked first in career average in school history and fourth in a single season...his 44.4-yard average also ranked him second in the SEC and 11th nationally...helped LSU limit opponents to only 73 yards on 20 punt returns... connected on a career-high 73-yard punt against Alabama, which is the third-longest punt in LSU history... placed 27 punts inside the 20-yard line, 13 of which were downed inside the 10-yard line...finished with 20 punts of more than 50 yards while registering only five touchbacks...finished with eight punts for a 50.4 yard average against Georgia in the SEC Championship Game, including two inside the 20-yard line, a long of 67 yards and six punts that traveled more than 50 yards. 2010: Redshirted.

PERSONAL
Graduate of Parkview Baptist High School (Baton Rouge, La.)...lettered in his only season of playing football after moving to the United States as an exchange student from Melbourne, Australia...averaged 41.8 yards per punt (41.5 net) during his senior season and was a first-team all-state selection...ranked the fifth kicker in the nation by Rivals.com...grew up playing Australian Rules football in Melbourne...son of David and Kathi Wing and has one brother, Tom...his father David was an Aussie Rules football player who also tried out for the Detroit Lions in 1990 and then punted for the Scottish Claymores of NFL Europe in 1998...Full name: Brad Wing.



JASON WORILDS LB

HEIGHT: 6-2 WEIGHT: 262 COLLEGE: Virginia Tech BORN: March 3, 1988 BIRTHPLACE: Carteret, N.J. HOW ACQUIRED: D2-'10 (#52) NFL EXPERIENCE: 5th year

[57-21/2-0]: Signed his one-year transition tender on March 6, 2014...designated as the Steelers' transition player on March 3, 2014...originally drafted by the Steelers in the second round [52nd overall] of the 2010 NFL Draft.

[15-11]: Played in 15 games with 11 starts... inactive 12/29 vs. Cleveland due to an abdominal injury...led team with a career-high 8.0 sacks... also set career highs in games started (11), tackles [54] and forced fumbles (2)...finished second on the team with 29 quarterback pressures.

- 9/16 at Cincinnati: Recorded two special teams tackles
- 9/29 vs. Minnesota (London): Recorded one special teams tackle.
- 10/13 at N.Y. Jets: Registered a sack of QB Geno Smith for a loss of 10 yards, marking his 11th career sack...added one special teams tackle.
- 10/20 vs. Baltimore: Recorded a team-high three QB pressures...added one special teams tackle.
- 11/3 at New England: Recorded two sacks for the third time in his career...sacked QB Tom Brady for a loss of two yards on third-and-six, forcing the Patriots to punt on their first drive of the game... forced New England to a field goal late in the third quarter after sacking Brady for a loss of nine yards on third-and-three...added one special teams tackle.
- 11/10 vs. Buffalo: Had a team-high three QB pressures.
- 11/17 vs. Detroit: Sacked QB Matthew Stafford for an 11-yard loss early in the third quarter...has recorded three sacks in his last three games...led the linebackers with seven tackles...had three QB pressures...added one special teams tackle.
- 11/24 at Cleveland: Finished with a game-high six QB pressures...tied for second on the team with five tackles.
- 11/28 at Baltimore: Recorded his second multi-sack game of the season and the fourth of his career...with six sacks on the season, he surpassed his previous

career high (5.0 in 2012)...became the first Steelers' player since LB LaMarr Woodley (10/30/11) to register two sacks in the first half of a game... sacked QB Joe Flacco for a loss of six yards in the first quarter and sacked Flacco for an eight-yard loss in the second quarter...had a career-high nine tackles...tied for the team lead in QB pressures (2).

- 12/8 vs. Miami: Had a team-high eight tackles... registered one sack for a six-yard loss...recorded at least one sack in back-to-back games for the second time in his career (1.0, 10/7/12 vs. Philadelphia and 1.0, 10/11/12 vs. Tennessee).
- 12/22 at Green Bay: Sacked QB Matt Flynn for a loss of three yards...left the game in the third quarter with an abdominal injury but returned.

2012 (16-3): Saw action at LB and on special teams for the first 16 contests, making three starts (at Tennessee, at Baltimore and vs. San Diego)...finished third on the team with 5.0 sacks... registered two sacks in a game (at Cleveland) for the second time in his career...added four special teams tackles.

- 9/9 at Denver: Sacked Peyton Manning for an eightyard loss...added one special teams tackle.
- 9/16 vs. N.Y. Jets: Recorded one special teams tackle.
- 10/7 vs. Philadelphia: Saw increased action at OLB in place of injured LB LaMarr Woodley...on a third-and-12, sacked QB Michael Vick for a five-yard loss...marked his second sack of the season and seventh of his career...tied for the team and game high with two tackles for a loss...added one special teams stop.
- 10/11 at Tennessee: Sacked QB Matt Hasselbeck on a third-and-11 for a six-yard loss, which forced a Tennessee punt...with three sacks on the year, tied his career high that was set in 12 games in 2011... tied for the team high with two QB pressures...added one special teams tackle.
- 11/25 at Cleveland: Saw increased action at 0LB in place of the injured Woodley...recorded two sacks in a single game for the second time in his career

JASON WORILDS

[12/8/11 vs. Cleveland]...now has a career-high five sacks this season...tied a season high with five tackles.

- 12/2 at Baltimore: Started his second game of the season in place of the injured Woodley...tallied three tackles and one QB pressure...was part of a defense that held the Ravens to 3-of-11 (27%) on third downs.
- 12/9 vs. San Diego: Started at LOLB for the injured Woodley.
- 2011 [12-7/1-0]: Saw action in 12 games, making a career-high seven starts...also saw action in the lone postseason contest...set career highs in tackles [34], sacks [3] and forced his first fumble of his career.
- 9/11 at Baltimore: Saw action at LB and on special teams...had two tackles...had one special teams tackle.
- 9/18 vs. Seattle: Saw action at LB and on special teams, recording one special teams tackle.
- ♦ 9/25 at Indianapolis: Saw action on special teams.
- 10/2 at Houston: Saw action at LB and on special teams...had one tackle.
- 10/9 vs. Tennessee: Was inactive due to a quad injury.
- 10/16 vs. Jacksonville: Was inactive due to a quad injury.
- 10/23 at Arizona: Was inactive due to a quad injury.
- 10/30 vs. New England: Was inactive due to a quad injury.
- 11/6 vs. Baltimore: Started his first career game at LOLB in place of injured LB LaMarr Woodley, after missing the past four games with a quad injury... had four tackles.
- 11/13 at Cincinnati: Started at LOLB in place of the injured Woodley...had one tackle and two QB pressures.
- 11/27 at Kansas City: Started at LOLB...had eight tackles and two QB pressures...recorded his first sack of the season and the third of his career.
- 12/4 vs. Cincinnati: Saw action at LOLB filling in for the injured Woodley...added one special teams tackle.
- 12/8 vs. Cleveland: Started at LOLB...had seven tackles and one QB pressure...recorded his first multi-sack game of his career...also forced his first career fumble.

- 12/19 at San Francisco: Started at ROLB in place of the suspended James Harrison...finished with six tackles.
- 12/24 vs. St. Louis: Started at LOLB in place of the injured Woodley...had four tackles and one QB pressure.
- 1/1 at Cleveland: Started at LOLB in place of the injured Woodley...had three tackles.
- AFC Wild Card Game 1/8 at Denver: Saw action at LB and on special teams.
- [14-0/1-0]: Saw action on special teams and occasionally at linebacker in 14 regular-season games...missed two games because of knee and shoulder injuries...finished the season with two tackles and two sacks...added 16 tackles and one fumble recovery on special teams...saw action in one playoff game on special teams.
- 9/12 vs. Atlanta: Made his NFL debut on special teams...had a team-high three special teams tackles.
- 9/19 at Tennessee: Was inactive due to a shoulder injury.
- 9/26 at Tampa Bay: Saw action on special teams...
 also saw action at the outside linebacker position...
 had one tackle...recorded his first career sack in
 the fourth quarter.
- 10/3 vs. Baltimore: Saw action on special teams... had two special teams tackles.
- 10/24 at Miami: Saw action on special teams and at linebacker, filling in for injured LB LaMarr Woodley...had four QB pressures...had one special teams tackle...was part of a defense that held Miami to 64 yards rushing.
- ◆ 10/31 at New Orleans: Saw action on special teams... had one special teams tackle.
- 11/8 at Cincinnati: Saw action on special teams... had three special teams tackles...recovered his first fumble of his career during the opening kickoff.
- 11/14 vs. New England: Saw action on special teams...had one special teams tackle.
- 11/21 vs. Oakland: Saw action at linebacker and on special teams...had one tackle...posted his second career sack in the fourth quarter, a six-yarder...had one special teams tackle.
- 12/5 at Baltimore: Saw action on special teams...
 had two special teams tackles.
- 12/12 vs. Cincinnati: Saw action on special teams...
 had one special teams tackle.

JASON WORILDS

- 12/19 vs. N.Y. Jets: Saw action on special teams...
 had one special teams tackle.
- 12/23 vs. Carolina: Saw action on special teams...
 left the game prior to halftime with a knee injury and did not return.
- ◆ 1/2 at Cleveland: Was inactive due to a knee injury.
- AFC Championship Game 1/23 vs. N.Y. Jets: Saw action on special teams in his first career postseason contest.

Started 25-of-41 games, recording 133 tackles (64 solo) with 15.5 sacks for minus-113 yards, 34.5 stops for losses totaling 165 yards and 75 pressures, caused five fumbles, deflected two passes, returned a blocked punt seven yards and blocked one field goal attempt...registered 43 total tackles for loss and stopped ball carriers at the line of scrimmage 14 times, delivering 19 of those hits inside the red zone, including eight on goal line plays...his 38 QB pressures in 2009 led the major college ranks, as he joined Darryl Tapp (35 in 2005) and Chris Ellis (38 in 2007) as the only Hokies to produce 30 or more pressures in a season during the Frank Beamer era (1987-present)...majored in apparel, housing and resource management/consumer studies. 2009: All-America third-team and All-ACC first-team selection by The NFL Draft Report...earned second-team All-ACC accolades from the league's coaches and media... rated as the second-best defensive end in college football by CBS Sports...named the ACC preseason Defensive Player of the Year by various news services and football publications...made 50 tackles (16 solo) with 5.0 sacks for minus-31 yards, 11.5 stops for loss of 46 yards and led the nation with a school recordtying 38 quarterback pressures...also caused a fumble...his 38 pressures tied the Tech season-record that was first set by Chris Ellis in 2007. 2008: Played in 13 games, starting all but the Georgia Tech contest at boundary-side defensive end...recorded 64 tackles (37 solo), fourth-best on the squad...ranked third in the ACC with a team-high eight sacks for minus-66 yards, as he also paced the Hokies with 18.5 tackles for loss totaling 93 yards and 21 pressures...caused four fumbles, including two that led to Tech touchdowns...deflected one pass and blocked a field goal... two of his pressures caused interceptions...gave up just three first downs all year, one vs. the run and two vs. the pass...blocked a field goal attempt versus Boston College. 2007: Appeared in 13 contests, missing the William & Mary clash after spraining his ankle the previous week vs. Ohio University...earned the Excalibur Award, the top honor given to the best performer in Tech's strength and conditioning program...recipient of the George Preas Award as the defensive MVP of spring practice...changed his last name to Worilds... ranked fourth on the team with 14 pressures...registered 17 tackles (9 solo) with 2.5 sacks for minus-16 yards and 4.5 stops for loss totaling 26 yards. 2006: Played in the team's first two games vs. Northeastern and North Carolina before undergoing season-ending surgery...granted a medical hardship, he finished with four tackles and a pair of quarterback pressures... recovered a blocked punt that he returned seven yards versus North Carolina.

Attended Carteret High School (Cart-PERSONAL eret, N.J.)...became the first player in school history to receive all-state first-team honors in consecutive seasons...The Super Prep and Prep Star All-American selection was rated the seventh-best strong-side defensive end in the nation by Rivals.com and was ranked eighth at his position in the country by Scout.com...added Associated Press all-state honors twice as a defensive end, but also competed as a fullback and outside linebacker...competed as a sprinter and in the weight events for the school's track team... registered 107 tackles that included 10.0 sacks and 18 other stops for loss as a senior, while adding four fumble recoveries, as he forced five fumbles and came up with one interception...rushed for 468 yards on the ground as a fullback, scoring 11 touchdowns...against Perth Amboy, amassed 183 yards on 11 carries that included two touchdowns, adding two sacks, three stops for loss and caused a fumble that he recovered for another score...delivered 87 tackles, along with 12.0 sacks and 22 stops behind the line of scrimmage as a junior to garner first-team all-state accolades... also scored four times while picking up 330 yards on 61 carries that season...closed out his gridiron career with 15 touchdowns and 849 yards on the ground, recording 292 tackles with 31 sacks, 42 stops for loss, 14 forced fumbles and three interceptions...went by Jason Adjepong as a freshman but legally changed his last name to Worilds in the summer of 2007...son of Sandra Worilds...Full name: Jason Adjepong Worilds.

JASON WORILDS

Work	ilds' 2013 GAME	-BY-GA	ME STAT	STICS								
Date	Opponent	GP	GS	T	AT	TOT	Sacks	Yds	Int/Yds	PD	FF	FR
9/8	TENNESSEE	1	1	1	3	4	0.0	0.0	0/0	0	0	0
9/16	at Cincinnati	1	0	1	0	1	0.0	0.0	0/0	0	0	0
9/22 9/29	CHICAGO	1	0	0	0	0	0.0	0.0	0/0	0	0	0
10/13	vs. Minnesota at N.Y. Jets	1	0	0	1	2	0.0	0.0	0/0	0	1	0
10/13	BALTIMORE	1	1	2	1	3	1.0 0.0	10.0 0.0	0/0 0/0	0	0	0
10/27	at Oakland	1	1	2	0	2	0.0	0.0	0/0	0	0	0
11/3	at New England	1	1	4	1	5	2.0	11.0	0/0	0	0	0
11/10	BUFFALO	1	1	1	0	1	0.0	0.0	0/0	0	0	0
11/17	DETROIT	1	1	7	0	7	1.0	11.0	0/0	0	0	0
11/24	at Cleveland	1	1	3	2	5	0.0	0.0	0/0	0	0	0
11/28	at Baltimore	1	1	8	1	9	2.0	14.0	0/0	0	1	0
12/8	MIAMI	1	1	7	1	8	1.0	6.0	0/0	0	0	0
12/15	CINCINNATI	1	1	3	1	4	0.0	0.0	0/0	1	0	0
12/22	at Green Bay	1	1	3	0	3	1.0	3.0	0/0	0	0	0
12/29	CLEVELAND						INACTIVE					
SEASO	N TOTALS	15	11	43	11	54	8.0	55.0	0/0	1	2	0
Work	ilds' 2012 GAME	-BY-GA	ME STATI	STICS								
Date	Opponent	GP	GS	T	AT	TOT	Sacks	Yds	Int/Yds	PD	FF	FR
9/9	at Denver	1	0	2	0	2	1.0	8.0	0/0	0	0	0
9/16	N.Y. JETS	1	0	0	0	0	0.0	0.0	0/0	0	0	0
9/23	at Oakland	1	0	4	0	4	0.0	0.0	0/0	0	0	0
10/7	PHILADELPHIA	1	0	2	0	2	1.0	5.0	0/0	1	0	0
10/11	at Tennessee	1	1	4	1	5	1.0	6.0	0/0	0	0	0
10/21	at Cincinnati	1	0	0	0	0	0.0	0.0	0/0	0	0	0
10/28	WASHINGTON	1	0	1	0	1	0.0	0.0	0/0	0	0	0
11/4	at N.Y. Giants	1	0	0	0	0	0.0	0.0	0/0	0	0	0
11/12	KANSAS CITY	1	0	0	0	0	0.0	0.0	0/0	0	0	0
11/18	BALTIMORE	1	0	0	0	0	0.0	0.0	0/0	0	0	0
11/25	at Cleveland	1	0	4	1	5	2.0	11.0	0/0	1	0	0
12/2 12/9	at Baltimore SAN DIEGO	1	1	3	0	3	0.0	0.0	0/0	0	0	0
12/16	at Dallas	1	0	1	0	1	0.0	0.0	0/0 0/0	0	0	0
12/23	Cincinnati	1	0	0	0	0	0.0	0.0	0/0	0	0	0
12/30	Cleveland	1	0	0	0	0	0.0	0.0	0/0	0	0	0
	N TOTALS	16	3	21	5	26	5.0	30.0	0/0	2	0	0
Work	ilds' 2011 GAME	-BY-GA	ME STATI	ISTICS								
Date	Opponent	GP	GS	T	AT	TOT	Sacks	Yds	Int/Yds	PD	FF	FR
9/11	at Baltimore	1	0	2	0	2	0.0	0.0	0/0	0	0	0
9/18	SEATTLE	1	0	0	0	0	0.0	0.0	0/0	0	0	0
9/25	at Indianapolis	1	0	0	0	0	0.0	0.0	0/0	0	0	0
10/2 10/9	at Houston TENNESSEE	1	0	1	0	1	0.0	0.0	0/0	0	0	0
10/16	JACKSONVILLE						INACTIVE					
10/23	at Arizona						INACTIVE					
10/30	NEW ENGLAND						INACTIVE					
11/6	BALTIMORE	1	1	2	2	4	0.0	0.0	0/0	0	0	0
11/13	at Cincinnati	1	1	1	0	1	0.0	0.0	0/0	0	0	0
11/27	at Kansas City	1	1	3	5	8	1.0	5.0	0/0	0	0	0
12/4	CINCINNATI	1	0	0	1	1	0.0	0.0	0/0	0	0	0
	CLEVELAND	1	1	6	1	7	2.0	11.0	0/0	0	1	0
	at San Francisco		1	5	1	6	0.0	0.0	0/0	0	0	0
	ST. LOUIS	1	1	2	2	4	0.0	0.0	0/0	0	0	0
1/1	at Cleveland	1	1	2	1	3	0.0	0.0	0/0	0 0	0	0
	N TOTALS	12	7	22	12	34	3.0	16.0	0/0	U	1	0
	EASON						0.0		0.10			
1/8	at Denver	1	0	0	0	0	0.0	0.0	0/0	0	0	0
LOSISE	AJUN IUIALS	1	U	0	0	0	0.0	0.0	0/0	0	0	0

JASON WORILDS

Work	i lds' 2010 gami	-BY-GA	ME STAT	ISTICS								
Date	Opponent	GP	GS	T	AT	TOT	Sacks	Yds	Int/Yds	PD	FF	FR
9/12	ATLANTA	1	0	0	0	0	0.0	0.0	0/0	0	0	0
9/19	at Tennessee						INACTIVE					
9/26	at Tampa Bay	1	0	1	0	1	1.0	7.0	0/0	0	0	0
10/3	BALTIMORE	1	0	0	0	0	0.0	0.0	0/0	0	0	0
10/17	CLEVELAND	1	0	0	0	0	0.0	0.0	0/0	0	0	0
10/24	at Miami	1	0	0	0	0	0.0	0.0	0/0	0	0	0
10/31	at New Orleans	1	0	0	0	0	0.0	0.0	0/0	0	0	0
11/8	at Cincinnati	1	0	0	0	0	0.0	0.0	0/0	0	0	0
11/14	NEW ENGLAND	1	0	0	0	0	0.0	0.0	0/0	0	0	0
11/21	OAKLAND	1	0	1	0	1	1.0	6.0	0/0	0	0	0
11/28	at Buffalo	1	0	0	0	0	0.0	0.0	0/0	0	0	0
12/5	at Baltimore	1	0	0	0	0	0.0	0.0	0/0	0	0	0
12/12	CINCINNATI	1	0	0	0	0	0.0	0.0	0/0	0	0	0
12/19	N.Y. JETS	1	0	0	0	0	0.0	0.0	0/0	0	0	0
12/23	CAROLINA	1	0	0	0	0	0.0	0.0	0/0	0	0	0
1/2	at Cleveland						INACTIVE					
SEASO	N TOTALS	14	0	2	0	2	2.0	13.0	0/0	0	0	0
POSTS	EASON											
1/15	BALTIMORE						INACTIVE					
1/23	N.Y. JETS	1	0	0	0	0	0.0	0.0	0/0	0	0	0
2/6	vs. Green Bay						INACTIVE					
POSTSE	EASON TOTALS	1	0	0	0	0	0.0	0.0	0/0	0	0	0
Worl	ilds' CAREER TO	TALS										
Year	Team	GP	GS	T	ΑT	TOT	Sacks	Yds	Int/Yds	PD	FF	FR
2010	Pittsburgh	14	0	2	0	2	2.0	13.0	0/0	0	0	0
2011	Pittsburgh	12	7	24	13	37	3.0	16.0	0/0	0	1	0
2012	Pittsburgh	16	3	21	5	26	5.0	30.0	0/0	2	0	0
2013	Pittsburgh	15	11	43	11	54	8.0	55.0	0/0	1	2	0
NFL Tot		57	21	90	29	121	18.0	114.0	0/0	2	3	0

Career Special Teams Tackles (30): 16 in '10, 3 in '11, 4 in '12 and 7 in '13.

 $\textbf{Additional Statistics:} \ \textbf{Recovered his first career fumble on special teams at Cincinnation 11/8/10}.$

'US	SE	AS	UN	

Year	Team	GP	GS	Т	ΑT	TOT	Sacks	Yds	Int/Yds	PD	FF	FR
2010	Pittsburgh	1	0	0	0	0	0.0	0.0	0/0	0	0	0
2011	Pittsburgh	1	0	0	0	0	0.0	0.0	0/0	0	0	0
NFL To	tals	2	0	0	0	0	0.0	0.0	0/0	0	0	0

REGULAR-SEASON SINGLE-GAME HIGHS:

Total Tackles: 9, at Baltimore, 11/28/13; Solo Tackles: 8, at Baltimore, 11/28/13; Sacks: 2, four times, last at Baltimore, 11/28/13; Sack Yards: 14, at Baltimore, 11/28/13; Forced Fumbles: 1, three times, last at Baltimore, 11/28/13; Special Teams Tackles: 3, twice, last at Cincinnati, 11/8/10.



RYAN SHAZIER LB

HEIGHT: 6-1 WEIGHT: 237 COLLEGE: Ohio State BORN: Sept. 6, 1992

BIRTHPLACE: Fort Lauderdale, Fla. HOW ACQUIRED: D1-'14 (#15) NFL EXPERIENCE: Rookie

(0-0/0-0): Drafted by the Steelers in the first round (15th overall) of the 2014 NFL Draft.

Played in 39 games, starting his final 29 contests at weak-side outside linebacker... recorded 316 tackles (208 solo), posted 14.0 sacks for minus-107 yards, 44.5 TFLs totaling 172 yards and nine quarterback pressures...returned his only interception 17 yards for a touchdown and deflected 15 other passes...also forced nine fumbles...his nine forced fumbles are a school record and are tied for 10th all-time in Big Ten Conference history...his 44.5 TFLs rank sixth in school annals...finished 15th in school history with 316 total tackles...became just the sixth Buckeye to record over 200 solo tackles during a career...his 14.0 sacks are tied for 17th on the school career chart...majored in psychology with a minor in business management. 2013: Started all 13 games...named a team captain...was part of a defense that ranked seventh nationally vs. the run (102.6), 21st in scoring defense (21.3) and 29th in total defense (362.2)...named first-team All-American by The NFL Draft Report, Associated Press, ESPN, Sports Illustrated and USA Today...the Butkus Award finalist and Bednarik and Lott award semifinalist added All-Big Ten Conference first-team honors and was twice named the Lott IMPACT Trophy National Player of the Week, along with tying a Big Ten record with three conference Defensive Player of the Week honors, giving him five for his career...became the 10th Buckeye to lead the team in tackles in consecutive seasons, as his 143 tackles led the league and ranked 10th nationally...his 103 solo tackles are the third-best ever by a Buckeye in a single season, and ranked first in the Big Ten and third in the FBS...also led the Big Ten while finishing sixth in the nation with 22.5 TFLs for 77 yards, including six sacks for minus-36 yards...credited with six quarterback pressures, four pass deflections and four forced fumbles...registered at least 10 tackles in seven games and had at least one TFL in all but two games...in a fourgame stretch, he registered 62 tackles, the most in school annals over that span. 2012: Earned second-team All-American accolades from The NFL Draft Report and

honorable mention from Sports Illustrated, as the All-Big Ten Conference first-team choice started all 12 games at weak-side linebacker...led the team with 115 tackles (70 solo), ranking second in the league with an average of 9.58 hits per game...made five sacks for minus-47 yards, a team-high 17.0 TFLs for 78 yards and three quarterback pressures...his average of 1.42 stops-forloss per game led the Big Ten and ranked 17th nationally...deflected 11 passes and had one interception, which he returned 17 yards for a touchdown...produced at least 10 tackles in six contests...added three forced fumbles. 2011: Played in all 13 games as a true freshman, starting the final three contests at weak-side linebacker...finished sixth on the team with 57 tackles (37 solo), the most by a first-year Buckeye since 1996... had three sacks for minus-14 yards, five TFLs for 17 yards and two forced fumbles.

Attended Plantation High School (Pompano Beach, Fla.), playing football for head coach Steve Davis...the All-State outside linebacker was rated a four-star prospect and regarded as the 14th-best linebacker in the nation, earning the 42nd spot on the Florida Top-100 list compiled by Rivals. com...Scout.com considered him to be the fifth-best outside linebacker in the prep ranks and also took notice of his skills playing defensive end and tight end during his high school days...as a senior, registered 87 tackles, recording 19.5 sacks with four forced fumbles and four blocked kicks...named Broward County's Most Outstanding Player...ended his career as the school's recordholder with 38.5 sacks...the All-State pick ended his prep career by suiting up once more for the Under Armor All-American Game...as a junior, recorded 87 tackles that included 19.0 sacks and 28.5 TFLs...also caused two fumbles, recovered two others, including one that he returned for a touchdown, and blocked one kick... that performance earned him second-team Class 6A All-State honors, along with being named All-Broward County first-team by the Miami Herald...son of Vernon and Shawn Shazier...father is the Miami Dolphins' chaplain...Full name: Ryan Dean Shazier.



2014 DRAFT PICKS 2nd Round

STEPHON TUITT DE

HEIGHT: 6-5 WEIGHT: 303 COLLEGE: Notre Dame BORN: May 23, 1993 BIRTHPLACE: Miami, Fla. How acquired: D2-'14 (#46) NFL experience: Rookie

PRO

(0-0/0-0): Drafted by the Steelers in the second round (46th overall) of the 2014 NFL Draft.

Started 29-of-35 games, including his COLLEGE final 26 at left defensive end and his first three starting assignments at left tackle...finished with 127 tackles (59 solo), 21.5 sacks for minus-163 yards, 25.0 TFLs for 176 yards and 27 quarterback pressures...caused four fumbles and recovered another that he advanced 77 yards for a touchdown... deflected four passes, intercepted another in the end zone for a score and blocked one kick...his 21.5 sacks rank fourth in school history...ranks second on the team's single-season sack list, as he posted 12.0 sacks in 2012...his 77-yard fumble return for a touchdown vs. Navy in 2012 was the second-longest in school history...majored in anthropology. 2013: Started all 13 games at left defensive end...ranked sixth on the team with a career-high 50 tackles (24 solo), leading the team for the second consecutive year with 7.5 sacks for minus-56 yards and nine TFLs totaling 62 yards...credited with 13 quarterback pressures, as he caused one fumble, scored on an interception and deflected two passes...recipient of the Notre Dame Moose Krause Lineman of the Year...also on the watch lists for the Maxwell Award and Bednarik Award...recorded an interception return for touchdown vs. Michigan, becoming the first Irish defensive player with a fumble and interception return for touchdown in a career since Tommy Zbikowski (2004-07)... recorded the fourth multiple-sack game of his career in 2013, which ranks third in school history for most career multi-sack games. 2012: Named All-American first-team by ESPN.com, Athlon Sports, Sports Illustrated and CBS Sports, adding second-team accolades from the Walter Camp Foundation, the Associated Press and Sporting News, along with honorable mention

from Pro Football Weekly...added to the watch lists for the Maxwell Award, Bednarik Award and Ted Hendricks Award...started all 13 games at left defensive end, recording 47 tackles (24 solo), as he led the team with 12.0 sacks (second on the school season-record chart) for minus-89 yards and 13 TFLs for 93 yards...credited with nine quarterback pressures... returned a fumble recovery 77 yards for a touchdown and caused three fumbles...also deflected one pass and blocked a kick...his 77-yard fumble recovery was the second-longest in team history. 2011: Saw action in nine games, starting three...tallied 26 of 30 tackles (11 solo) over the final six games played...recorded two sacks for minus-18 yards, three TFLs for 21 yards, five QB pressures and a pass deflection.

Attended Monroe Area High School PERSONAL (Monroe, Ga.), playing football for head coach Matt Figg...rated 38th nationally on Sports Illustrated list of top players during his senior season...named Georgia Class 3A all-state first-team bu the Atlanta Journal-Constitution in 2010...one of four Georgia players to be named to All-Southern team by the Orlando Sentinel, as a defensive end, but also performed at tight end...led Monroe High to an 11-2 record and a third-round appearance in the Georgia Class AAA state playoffs during his senior season, after the team had finished a combined 0-20 the previous two seasons...received first-team all-Georgia Region 8-AAA accolades after he posted 56 tackles, 24 stops-for-loss, 10 sacks, four forced fumbles and two fumbles recovered...closed out his career by playing in U.S. Army All-American Bowl in San Antonio and in the Team USA vs. The World All-Star Game in Austin, Texas...son of Tamara Tuitt...Full name: Stephon Jakiel Tuitt.



DRI ARCHER WR/RB

HEIGHT: 5-8 WEIGHT: 173 **COLLEGE:** Kent State BORN: Aug. 9, 1991 BIRTHPLACE: Laurel, Fla. HOW ACQUIRED: D3-'14 (#97) NFL EXPERIENCE: Rookie

(0-0/0-0): Drafted by the Steelers in the third round (97th overall) of the 2014 NFL Draft.

Started 21-of-47 games: 20 at the A-back COLLEGE position and one as a tailback...caught 99 passes for 1,194 yards with 12 receiving touchdowns...gained 2,342 yards with 24 rushing touchdowns on 325 carries...returned 51 kickoffs for 1,436 yards with four touchdowns...also completed a 24-yard pass for a score, added eight yards on six punt returns, while also recording three solo tackles on special teams...generated 4,980 all-purpose yards, an average of 105.96 yards per game, as he recorded a total of 40 touchdowns and scored 240 points...his 40 total touchdowns tied P.J. Pope of Bowling Green (2002-04) for 16th place in Mid America Conference history...his kickoff return average of 28.16 yards ranks fourth in MAC annals history...ranks 10th in school history with 99 receptions, as his 12 scoring grabs tied Jurron Kelly (1998-01) for sixth on the school all-time list... his 40 total touchdowns are one shu of the school record of 41 that is held by Josh Cribbs (2001-04)... finished ninth on the team rushing record list with 2,342 yards and eighth with 24 touchdowns on the ground...his 1,436 yards gained via kickoff returns rank seventh in school annals, while his average of 28.16 yards per kickoff return is tops in school history...also set the team record with four kickoff returns for touchdowns...his 240 points scored are third-best at the school...majored in business management. 2013: Played in 10 games, starting nine contests at A-Back... recorded 327 yards with four touchdowns on 25 receptions...carried 68 times for 527 yards for six scores... returned two kickoffs for 128 yards with one touchdown...scored 66 points behind a total of 11 touchdowns, as he also recorded a pair of solo tackles on special teams and generated 982 all-purpose yards... the team offensive captain was named MAC East Special Teams Player of the Week after returning a kickoff for a 100-uard touchdown vs. Northern Illinois...named to All-MAC Third Team as both a wide receiver and a kick returner... averaged 7.8 yards per carry...led team in scoring with 66 points and 11 total touchdowns... tied for team lead in rushing touchdowns [6]...led team

with 982 all-purpose yards. 2012: Earned All-American honors from The NFL Draft Report, Associated Press, Walter Camp, ESPN.com, Sporting News and Phil Steele...named Mid-American Conference Special Teams Player of the Year and All-MAC first-team as both a running back and kick returner...one of four finalists for the Paul Hornung Award, honoring nation's most versatile player...finished the year with 1,429 rushing yards (third most in a single season in team history) on just 159 carries with 16 touchdowns, as his average of 8.99 yards per attempt topped the nation...named Dapper Dan Club of Akron's Co-Sports Person of the Year...led the team with 39 catches for 561 yards with four receiving touchdowns...returned three kickoffs for touchdowns and averaged 36.9 yards on 16 kick returns (highest in MAC history)...named to Paul Hornung Award Weekly Honor Roll three times throughout the season...earned the Joe Fogg Award, honoring national collegiate player of the year in the Midwest... named MAC East Player of the Week for his performance vs. Bowling Green, after rushing 17 times for 241 yards and two touchdowns that both went for over 70 yards in the 31-24 victory...his 241 yards broke a Doyt Perry Stadium record...recorded a career-high 350 all-purpose yards, rushing eight times for 72 yards, catching three passes for 104 yards and two scores, including a 33-yarder and returned four kickoffs for 174 yards with a 99-yard touchdown vs. Ball State. 2011: Declared academically ineligible. 2010: Appeared in 12 games at tailback, and recorded 75 yards on 16 receptions with a score and 140 yards on 40 carries that included one touchdown...gained 451 yards on 22 kickoff returns. 2009: A reserve tailback as a true freshman. finished fourth on the team with 743 all-purpose yards...was second on the squad with 246 rushing yards on 58 carries and also had 19 receptions for 231 yards...posted four total touchdowns (three receiving and one rushing)...led the team with a 24.18-yard average on 11 kick returns for 266 yards.

Attended Venice High School (Laurel, Fla.), playing football for head coach

John Peacock...named team MVP, first team all-area and second team all-conference during his senior year...

DRI ARCHER

in 2008, rushed for 1,482 yards and 17 touchdowns on just 145 carries, while adding 21 receptions for 402 yards and five scores...helped lead the team to backto-back district titles and an undefeated 2008 regular season...returned kicks, averaging 22.3 yards on both kickoffs and punts, including running back one punt for a touchdown...also lettered in track and baseball, finishing second in the 100-meter final of the state track meet in his first full season of running (ahead of third place Denard Robinson, former Michigan quarterback and present Jacksonville Jaguar) with a time of 10.49 seconds...son of Valerie Hart...Full name: Adrion Dante Archer



MARTAVIS BRYANT WR

HEIGHT: 6-4 WEIGHT: 211 COLLEGE: Clemson BORN: Dec. 20, 1991

BIRTHPLACE: Calhoun Falls, S.C. HOW ACQUIRED: D4-'14 (#118) NEL EXPERIENCE: Rookie

(0-0/0-0): Drafted by the Steelers in the fourth round (118th overall) of the 2014 NFL Draft.

Appeared in a total of 37 contests, start-COLLEGE ing 13 games...caught 61 passes for 1,354 yards with 13 touchdowns, adding 338 yards on 17 kickoff returns and 17 yards on a reverse...his receiving average of 22.20 yards topped the previous NCAA Football Bowl Subdivision and ACC record of 21.96 yards by Herman Moore of Virginia (114 for 2,504 yards; 1988-90)...also set the school career record for yards gained per reception, joining tight end Joe Blalock (20.34 ypc; 38 for 773; 1939-41) and flanker Gary Cooper (20.145 ypc; 79 for 1,592; 1985-89) as the only Tigers to average at least 20 yards per catch...his 13 scoring grabs are tied for 10th on the school career-record list...teamed with Sammy Watkins in 2013 to combine for 143 receptions for 2,292 yards [16.03 ypc] and 19 touchdowns...the only ACC tandem to register more receiving yards in the same season were North Carolina State's Torry Holt (1,604) and Chris Coleman (876), who totaled 2,480 yards in 1998... majored in community recreation, sport, & camp management. 2013: Earned All-American super Sleeper Team honors (most underrated player at each position) by The NFL Draft Report, as that scouting information service also named him All-ACC second-team, as the flanker also received honorable mention from the league's media and coaches...started 11 of the 13 games that he appeared in, finishing second on the team with a career-high 42 receptions for 828 yards (19.71 ypc) and seven touchdowns, adding 36 yards on a pair of kickoff returns...also recovered an onside

kick to seal the victory vs. Georgia...hauled in five receptions for a game-high 176 yards and a touchdown vs. Georgia Tech, earning ACC Receiver-of-the-Week honors. 2012: Appeared in 10 games as a reserve flanker...finished with 305 receiving yards, as his average of 30.5 yards was the highest in the nation for any receiver with at least 10 catches...converted four of his 10 grabs into touchdowns, as eight of his catches went for distances of 20 yards or longer...added 257 yards on 13 kickoff returns (19.77 avg.) and gained 17 yards on a reverse. 2011: Earned his first varsity letter, appearing in 14 games while earning a pair of starting assignments...caught nine passes for 221 yards, an average of 24.56 yards per catch, as he converted two tosses into touchdowns...also gained 45 yards on two kickoff returns.

Prepped at Hargrave Military Academy PERSONAL (Chatham, Va.), playing football for head coach Troy Davis...was the top receiver for an offense that was quarterbacked by Doug Williams, Jr., the son of the former Super Bowl Champion...had five catches for 174 yards and two touchdowns in his first game, including touchdown catches from Williams that were 60 and 74 yards...attended T.L. Hanna High School (Calhoun Falls, S.C.), playing football for head coach Kenya Fouch...rated the third-best player in the nation by 247Sports.com during his senior season... member of the MaxPreps.com Top 100 List...rated 43rd by ESPN on their national recruit chart and Rivals.com regarded him as the nation's 10th-best wide receiver... Scout.com ranked him ninth among the state of South Carolina's high school prospects...rated ninth in the

MARTAVIS BRYANT

state by the Charlotte Observer...had 70 receptions for 722 yards and 11 touchdowns during his final campaign...played in the Shrine Bowl and U.S. Army All-American game after receiving first-team all-state honors from The State and the High School Sports Report as a senior in 2009...recorded 44 receptions for 776 yards and six touchdowns, adding 13 kickoff

returns for 348 yards and a touchdown during his junior season...moved into the starting lineup during his sophomore season, producing 47 catches for 803 yards, eight kickoff returns for 208 yards, and eight punt returns for 107 yards...son of Roberta Bryant... Full name: Martavis Alexander Bryant.





SHAQUILLE RICHARDSON CB

HEIGHT: 6-0 WEIGHT: 194 COLLEGE: Arizona BORN: March 21, 1992 BIRTHPLACE: Carson, Calif. HOW ACQUIRED: D5a-'14 (#157) NFL EXPERIENCE: Rookie

(0-0/0-0): Drafted by the Steelers with the team's first of two fifth-round selections (157th overall) of the 2014 NFL Draft.

Started 37-of-49 games played...registered 189 tackles (142 solo), 10 interceptions for 131 yards, 30 pass breakups, 8.0 TFLs, three forced fumbles and two fumble recoveries... majored in psychology. 2013: Played in and started all 13 games at cornerback...totaled 55 tackles, including three TFLs...registered three interceptions for 34 yards, including two in Arizona's upset win over No. 5 Oregon. 2012: Played in 13 games and started 11 at cornerback...led the team in passes broken up with 14, which ranked 16th nationally...also totaled 58 tackles to go with one forced fumble and one fumble recovery...recorded one interception for 24 return yards in the win against Nevada. 2011: Played in and started 10 games with the secondary...recorded a team-high and conference-best four interceptions (73 yards)... posted 47 tackles, plus broke up five other passes and forced a fumble...recorded a career-high nine tackles at Oklahoma State...registered two interceptions in the

Oregon State game, taking one back 28 yards for a score, which earned him College Football Performance Awards Honorable Mention Defensive Back of the Week. 2010: Played in 13 games and started three as a true freshman...finished with 29 tackles, seven pass breakups, one forced fumble, one fumble recovery and two interceptions...in his debut start, recorded two interceptions, a season-high seven tackles and career-best three pass breakups to earn Pac-10 Defensive Player of the Week honors and a national nod as the Jim Thorpe Defensive Back of the Week at Washington State.

PERSONAL Attended Los Alamitos High School [Los Alamitos, Calif.]...rated as the No. 26 cornerback nationally by Scout.com...ranked as the No. 30 cornerback by Rivals.com...rated as the No. 51 player in CA/HI/NV region by SuperPrep...member of Tacoma News Tribune Western 100 ...PrepStar All-Region selection...as a senior, made 38 tackles and five interceptions on defense and 31 receptions for 540 yards and five touchdowns on offense...son of Sharon Guidry and Michael Richardson...Full name: Shaquille Nakeem Richardson.



2014 DRAFT PICKS 5th Round (b)

WESLEY JOHNSON OL

HEIGHT: 6-5 WEIGHT: 297 COLLEGE: Vanderbilt BORN: Jan. 9, 1991 BIRTHPLACE: Nashville, Tenn. HOW ACQUIRED: D5b-'14 (#173) NFL EXPERIENCE: Rookie

(0-0/0-0): Drafted by the Steelers with the team's second fifth-round selection (173rd overall) of the 2014 NFL Draft.

Started all 51 games he played, including COLLEGE a total of 39 at left tackle, three at right tackle, two at left guard and seven at center...his 51 starting assignments established a school careerrecord...registered 252 key blocks/knockdowns and was credited with fifty touchdown-resulting blocks... also produced 172 blocks that led directly to first downs...a two-time SEC Academic Honor Roll recipient... majored in history. 2013: Received All-SEC first-team honors from The NFL Draft Report and the league's coaches, adding second-team accolades from the Associated Press...named to the watch lists for the Rotary Lombardi Award and Outland Trophy...started all 13 games at left offensive tackle, delivering a teamhigh 88 key blocks/knockdowns (61), as he produced a school record 22 touchdown-resulting blocks for a team that found the end zone 34 times on the ground... helped the offense generate 4,765 yards and score 391 points...garnered SEC Jacobs Blocking Trophy consideration...played nearly every offensive snap (880) as a senior...named SEC Offensive Lineman of the Week for a team-record fourth occasion after effort in victory over nationally ranked Georgia that included four blocks that led directly to touchdowns...charged with just one of the 33 sacks given up by the front wall. 2012: Received All-SEC honorable mention from the Associated Press and was on the Outland Trophy Watch List...opened the season starting at left tackle, but closed out his junior campaign with three starting assignment on the right side...was the team's top lineman with 79 key blocks/knockdowns and 13 touchdown-resulting blocks, as he guided a young offense amassed 4,936 yards (379.69 ypg)...helped pave the way for a rushing attack that averaged 166.0 yards per game and a passing attack that averaged 214.0 yards per game...recognized as the SEC Offensive Lineman of the Week for his performance in shutout win at Kentucky, in which he and the offensive line paved the way for 227 yards on the ground and 220 yards through the air. 2011: Earned the Anchor Award as the

team's Offensive Lineman of the Year...started all 13 games, but rarely settled in at one position, playing left tackle, left guard and center...his ability to play every position was crucial to team's success culminating in the Liberty Bowl appearance, only the fifth time in the school's history that they appeared in a postseason contest...played virtually every offensive snap for the Commodores for a second consecutive season...a key member of the offensive turnaround that had the Commodores scoring 10 points more points per game than previous year...captured SEC Offensive Lineman of the Week honors for the second time in his career for his performance in a victory over Ole Miss... helped pave the way for junior running back Zac Stacy to set single season school records with 1,193 rushing yards and 14 rushing touchdowns. 2010: Put together a solid first college season at left tackle, earning All-SEC Freshman Team and Freshman All-American secondteam honors...named the league's top offensive line freshman by the SEC coaches...consistently graded among the top performers on the offensive line, despite being outweighed by virtually every opposing defensive lineman he faced...named the SEC's Offensive Player of the Week and earned his team's similar recognition after an excellent blocking performance in team's win at Ole Miss. 2010: Despite redshirting during his first year of campus, he impressed the coaches and teammates with this athleticism as an offensive line prospect...showed the staff the ability to play all three positions on the offensive line...named the team's postseason Offensive Scout of the Year award, and also was singled out for his practice contributions after the Louisiana State game...dedicated in the weight room, he added fifteen pounds of bulk during his first year on campus.

Attended Montgomery Bell Academy PERSONAL (Nashville, Tenn.), where the team's captain started in each of his last three seasons on the offensive line, twice earning Division II-AA All-State honors, including unanimous recognition in 2008... was an All-State Academic team selection and served as vice-president of the school's Fellowship of Christian Athletes organization...finalist for Division II Lineman

WESLEY JOHNSON

of the Year as a senior and named to the Nashville Tennessean's "All-Dream Team" and Division II All-State team by the Tennessee Sports Writers Association... helped the team to get to the state playoffs in 2008 and conclude a 13-0 state championship season in 2007...a standout discus thrower on the track and field squad, earning two letters in wrestling, in addition to

performing as a weightlifter, holding the team's power clean mark of 335 pounds...son of Arlene and David Johnson...father played baseball at Louisiana Tech... grandfather played football at Hofstra and briefly with the Baltimore Colts...has worked with "Backfield in Motion" camps for local youth...Full name: Wesley Vadnais Johnson.



JORDAN ZUMWALT LB

HEIGHT: 6-4 WEIGHT: 235

COLLEGE: LICL A BORN: Oct. 13, 1991 BIRTHPLACE: LaHabra, Calif. HOW ACQUIRED: D6a-'14 (#191) NFL EXPERIENCE: Rookie

(0-0/0-0): Drafted by the Steelers with the team's first of two sixth-round selections (191st overall) of the 2014 NFL Draft.

Started 30-of-50 contests...finished with 256 tackles (164 solo) that included two sacks for minus-11 yards, 22.0 TFLs for 75 yards, five forced fumbles, one fumble recovery and two blocked kicks...also advanced a blocked punt nine yards... deflected two passes and intercepted two others...also gained 12 yards on a reception...majored in general studies. 2013: Earned All-Pac 12 Conference secondteam accolades from The NFL Draft Report and received honorable mention from the league's coaches...the Butkus Award Watch List member and 2014 Senior Bowl invitee was also named co-MVP after his performance vs. Virginia Tech in the Sun Bowl...started all 13 games...finished second on the team with a career-high 93 tackles (54 solo) that included 5.5 TFLs...caused three fumbles and intercepted two passes for 46 yards...presented with the Kenneth S. Washington Award for Outstanding Senior of the Year (defense) at the team's annual banquet. 2012: Started nine of the 13 games he appeared in, ranking fourth on the team with 71 tackles (52 solo), adding two sacks for minus-11 yards and eight TFLs...also caused two fumbles and recovered another. 2011: Spent the bulk of the season at strong side outside linebacker before starting four late season games at middle linebacker... recorded 60 tackles (38 solo), ranking third on the team, with six TFLs...broke up one pass and intercepted another. 2010: Appeared in 11 games, moving late

in the season to middle linebacker, as he combined for four starts...the Defensive tri-winner of UCLA's John Boncheff, Jr. Memorial Award for Rookie of the Year, he was also named to the Freshman All-Pac 10 team, as

he totaled 32 tackles (20 solo) with three TFLs.

Attended Thomas Edison High School PERSONAL (Huntington Beach, Calif.), playing football for head coach Dave White...lettered four times on the gridiron...a four-star recruit by both Rivals.com and Scout.com, the EA Sports All-American second-team selection was rated the fourth-best inside linebacker and ranked as the 205th national overall prospect in the nation by Rivals.com... Scout.com placed him ninth among the nation's elite middle linebackers and Super Prep rated him the 38th-best player in the West...the Tacoma News Tribune Western 100 pick was named as an honorable mention for the Long Beach Press-Telegram Best in the West team...during his final season, the defender registered 164 tackles with 3.5 sacks and ten more stops behind the line of scrimmage...his performance got him selected as the GoldenStatePreps. com SoCal Defensive Player of the Year, adding Max-Preps All-California first-team honors...chosen the Orange County Register Defensive Player of the Year and CIF-SS Pac-5 Division Defensive Player of the Year following his senior year...the two-time Defensive MVP of the Sunset League also lettered two seasons in basketball and one year in wrestling...son of Nanette and Rick Zumwalt...father played football at Arizona State [1986-87]...mother was a three-sport athlete in high school...Full name: Jordan Dean Zumwalt.

2014 DRAFT PICKS 6th Round (b)



DANIEL MCCULLERS DL

HEIGHT: 6-7 WEIGHT: 352 COLLEGE: Tennessee BORN: Aug. 11, 1992 BIRTHPLACE: Raleigh, N.C. HOW ACQUIRED: D6b-'14 (#215) NFL EXPERIENCE: Rookie

(0-0/0-0): Drafted by the Steelers with the team's second sixth-round selection (215th overall) of the 2014 NFL Draft.

Started 19-of-24 games at Tennessee... COLLEGE finished with 72 tackles (41 solo) that included 1.5 sacks, 10 TFLs, six QB pressures, one fumble recovery, one forced fumble, two pass breakups and two blocked kicks...also attended Georgia Military College, starting 14-of-18 games...recorded 64 tackles (47 solo), five sacks for minus-19 yards, 16 TFLs and one forced fumble...majored in arts & sciences. 2013 [Tennessee]: Received All-SEC third-team honors from The NFL Draft Report...shifted to left defensive tackle, starting all 12 games...posted 33 tackles (21 solo), assisting on a sack while making 4.5 TFLs...credited with four quarterback pressures...also recovered a fumble, deflected a pass and blocked one kick. 2012 (Tennessee): Started seven of the 12 games he appeared in, lining up at nose guard... finished ninth on the team with a career-high 39 tackles (20 solo) that included one sack, 5.5 TFLs, two guarterback pressures and one forced fumble...also blocked a kick and deflected a pass. 2011 (Georgia Military College): Received a four-star rating from Rivals.com, as that recruiting service regarded him as the best defensive tackle and sixth-best overall junior college player in the country...247Sports.com rated him the second-best recruit in the state of Georgia and the seventh-best defensive tackle in the country...started all 10 games at nose guard, producing 37 tackles (27 solo) with two sacks for minus-4 yards and nine TFLs, while leading a Bulldog defense that held opponents to just 261 total yards per game, which ranked 14th in the nation. 2010 (Georgia Military College): Enrolled at Georgia Military College, playing football for head coach Bert Williams...started four of the eight games he played in, delivering 27 tackles (20 solo) with three sacks for minus-15 yards among his seven TFLs...also caused one fumble.

Attended Southeast Raleigh High School PERSONAL (Garner, N.C.), playing football for head coach Daniel Finn...the three-time all-conference selection helped lead the team to a 10-3 record as a senior in 2009...also earned second team all-state honors in his final prep season after recording 29 tackles and five sacks...posted a strong junior campaign in 2008 with 55 tackles and four sacks...son of Donnie McCullers...Full name: Daniel Ray McCullers-Sanders.



ROB BLANCHFLOWER TE

HEIGHT: 6-4 WEIGHT: 256 **COLLEGE:** Massachusetts BORN: June 8, 1990

BIRTHPLACE: Leominster. Mass. HOW ACQUIRED: D7-'14 (#230) NEL EXPERIENCE: Rookie

(0-0/0-0): Drafted by the Steelers in the seventh round (230th overall) of the 2014 NFL Draft.

Started 27-of-38 games for Massachu-COLLEGE setts, catching 109 passes for 1,164 yards with nine touchdowns...his 1,164 yards broke College Football Hall of Famer Milt Morin's UMass record for receiving yards by a tight end and rank 15th on the school's overall record chart...also ranks eighth on the

overall record list with 109 receptions...majored in communications. 2013: Maintained a veteran leadership role with the team during the course of the season as captain and was awarded the Vern Smith Leadership Award...a member of the Mackey Award Watch List and one of UMass' highly rated NFL draft prospects, he ranked second on the team with 27 receptions for 313 yards with three touchdowns...his 47-yard scoring grab vs. the Miami RedHawks was the longest reception of his career and pushed him over 1,000 career receiving

ROB BLANCHFLOWER

yards. 2012: Named All-MAC second-team by The NFL Draft Report during UMass' first season in the league and as an official member of the NCAA FBS ranks... started 10 games...finished second on the team with a career-high 43 receptions for 464 yards, as he reached the end zone twice...registered 10 catches for 100 yards and a touchdown vs. Central Michigan, earning him UMass Athlete of the Week honors. 2011: Appeared in 11 games, starting at tight end vs. Richmond and in seven other contests as the HBack...totaled 208 yards with a touchdown on 18 catches. 2010: Played all 11 games with four starts, had 21 receptions for 179 yards with three touchdowns. 2009: Redshirted.

[Shrewsbury, Mass.], playing football for head coach John Andreoli...lettered four times in football...the senior captain played defensive end and tight end...named to the All-State Super-26 Football Team while also earning Central Mass Division I North Defensive co-MVP and Telegram & Gazette Super Team All-Star honors as a senior...finished the 2008 season with 32 tackles and eight sacks on defense while adding two touchdowns on 110 receiving yards on offense...graduated as an honor roll student...son of Elizabeth and Robert Blanchflower...Full name: Robert James Blanchflower.

DEIC MEIGHT: SOURCE BORN: Se

DEION BELUE CB

HEIGHT: 5-11 WEIGHT: 182 COLLEGE: Alabama BORN: Sept. 3, 1992 BIRTHPLACE: Tuscumbia, Ala. HOW ACQUIRED: W-'14 (from Miami) NFLEXPERIENCE: Rookie

(0-0/0-0): Claimed by the Steelers off waivers on May 29, 2014 (from Miami)...waived by the Dolphins on May 25, 2014...originally signed by the Dolphins as a rookie free agent on May 12, 2014.

Started 24 of 25 games in two years at Alabama after transferring from Northeast Mississippi Community College...totaled 60 tackles (45 solo), 7.5 TFL, three interceptions, 10 pass breakups, one forced fumble and one fumble recovery...majored in human environmental science. 2013: Started in 10 of 11 games he played in...registered 20 tackles (17 solo), one TFL, one interception and three pass breakups...recorded two solo tackles and one interception vs. Tennessee...made four solo tackles and one pass defense vs. LSU...registered a season-high six tackles (five solo) vs. Oklahoma in the Allstate Sugar Bowl. 2012: Started all 14 games in his first season at Alabama... recorded 40 tackles (28 solo), 6.5 TFLs, two interceptions, one forced fumble, seven pass breakups and recovered a fumble for a 57-yard touchdown...made three solo tackles in his Alabama debut vs. Michigan... had three solo tackles (one TFL) and one interception vs. Western Kentucky...tallied five tackles (one TFL) and one interception vs. Mississippi...registered a season-high nine tackles (six solo) and 1.5 TFLs at LSU...recovered a fumble and returned the ball 57 yards for a touchdown vs. Western Carolina...had five tackles (two solo) vs. Georgia in the SEC title game...tallied four solo tackles, one TFL and a pass breakup in Alabama's National Championship victory over Notre Dame. 2011 (at NMCC): Recorded 24 tackles (two TFLs), one sack and one interception...named second-team NJCAA All-American. 2010 (at NMCC): Played in his first season at Northeast Mississippi Community College.

Attended Deshler High School (Tus-PERSONAL cumbia, Ala.)...rated by Tuscaloosa News as the No. 7 player in the state and ranked No. 16 in the Mobile Press-Register's Elite 18...Scout.com considered him the No. 21 cornerback and ESPNU ranked him as the No. 39 athlete...listed 12th on the Birmingham News' 2010 Super Senior rankings...honored as an Alabama Sports Writers Association 4A All-State selection two times (named as a defensive back his junior year and as an athlete his senior year)...played in the Alabama/ Mississippi High School All-State game...registered 70 tackles and four interceptions (returned two for touchdowns) as a junior...also scored on two punt returns and one kickoff return and added 800 yards receiving and five touchdowns...son of Ruby Belue and Eddie Brown... Full name: Deion Devante Belue.



2014 ROOKIE FREE AGENT

CHRIS ELKINS OL

HEIGHT: 6-4 WEIGHT: 300 COLLEGE: Youngstown State BORN: June 24, 1992 BIRTHPLACE: Beaver Falls, Pa. HOW ACQUIRED: FA-'14 NFL EXPERIENCE: Rookie

(0-0/0-0): Signed with the Steelers as an undrafted rookie free agent on May 10, 2014.

Played in 40 games, starting his final 38 games at right guard and center...the team recorded a 1,000 yard rusher in four consecutive seasons with him on the offensive line...majored in general studies. 2013: Started all 12 games at center despite having no prior experience at the position...did not allow one sack on the season and only two quarterback hurries... named second team All-American by The Associated Press and received third-team honors from The Sports Network...earned his second consecutive first-team All-Missouri Valley Football Conference honors...named team offensive lineman of the game five times. 2012: Earned first-team All-Missouri Valley Football Conference honors after starting all 11 games at right guard...was part of offensive line that allowed only eight sacks on the season (school-record)...registered a season-high seven knockdowns vs. Southern Illinois...part of a team that led the Missouri Valley Football Conference in total offense with 385.6 yards per game...received Mountain Valley Football Conference Offensive Lineman of the Week honors for his performance vs. Indiana State... named team offensive lineman of the game four times. 2011: Started all 11 games at right guard for the first time of his career...named team offensive lineman of the game three times and Missouri Valley Football Conference Offensive Lineman of the Week once...selected as team offensive player of the game vs. Valparaiso...part of an offense that averaged a school-record 458.6 total offensive yards per game. 2010: Played in six games, starting the final four games of the season at right guard...named team's offensive lineman of the game twice.

Attended Beaver Falls High School (Beaver Falls, Pa.), playing football for head coach Ryan Matsook...a three-year starter...was a second-team Class AA All-Pennsylvania selection as an offensive lineman his senior year...named a team captain as a senior while playing both ways as an offensive guard and defensive tackle/defensive end...led team to a 10-2 record on the season after losing in the WPIAL Class AA playoff semifinals...played in the East-West All Star game following his senior season...received second-team all-state honors and was a WPIAL Class AA Midwestern selection

as a junior...part of a team that reached the state title

game and finished with a 12-1 overall record...made the

WPIAL title game his sophomore year...son of Loree Wag-

oner and Chad Elkins...Full name: Christopher Gage Elkins.

2014 ROOKIE FREE AGENT C.J. HEIGHT: COLLEGE: COLLEGE:

C.J. GOODWIN WR

HEIGHT: 6-3 WEIGHT: 190 COLLEGE: California University (Pa.) BORN: Feb. 4, 1990 BIRTHPLACE: Wheeling, W.Va. HOW ACQUIRED: FA-'14 NFLEXPERIENCE: Rookie

(0-0/0-0): Signed with the Steelers as an undrafted rookie free agent on June 4, 2014.

Played two years of collegiate football, one year at Fairmont State and one at California University (Pa.)...saw action in 10 games at Fairmont State and registered 24 receptions for 440 yards with four receiving touchdowns...played in 11 games (one start) at California University (Pa.) and caught 11 passes for 131 yards with one receiving touchdown...added a 25-yard kickoff

return...majored in business administration. 2013: Played in 11 games with one start...tallied 11 receptions for 131 yards with one receiving touchdown...also recorded one kickoff return for 25 yards...had one reception for six yards with one receiving touchdown vs. Kutztown...caught three passes for 40 yards vs. Gannon...recorded a 25-yard kickoff return vs. Seton Hall...registered a season-high in receptions (four) and receiving yards (49) vs. Millersville. 2012: Saw action in 10 games and registered 24 receptions for 440 yards with four receiving touchdowns...finished the season ranked third on the team in receptions. receiv-

C.J. GOODWIN

ing yards and receiving touchdowns and ranked fifth in total yards...had a team-best 18.3 yards per reception.

W.V.), playing football for head coach

Attended the Linsly School (Wheeling, PERSONAL

B.J. Depew...also played basketball and garnered firstteam all-state honors as well as all-valley and allconference accolades as a senior...son of Yvette Goodwin...Full name: Charaun Jareé Goodwin.



ETHAN HEMER DE

HEIGHT: 6-6 WEIGHT: 285 COLLEGE: Wisconsin BORN: March 30, 1991 BIRTHPLACE: Medford, Wisc. HOW ACQUIRED: FA-14 NFL EXPERIENCE: Rookie

(0-0/0-0): Signed with the Steelers as an undrafted rookie free agent on May 10, 2014.

Played in 54 games with 42 starts...finished COLLEGE with 92 tackles (43 solo), six TFLs, two sacks, one fumble recovery and six passes defensed... majored in elementary education. 2013: Played in all 13 games with eight starts...recorded seven tackles (six solo), two TFLs, two passes defensed and recovered one fumble...registered two tackles in the Capital One Bowl vs. South Carolina...made a season-high three tackles, including one tackle for loss at lowa. 2012: Started all 14 games for the second consecutive season...finished the season with 24 tackles (14 solo), 2.5 TFLs, one sack and three passes defensed...made two tackles in the Rose Bowl against Stanford...registered one tackle, including one TFL and one sack vs. Illinois...tallied five tackles and 0.5 TFL vs. UTEP. 2011: Appeared in and started all 14 games for the first time in his career...registered two tackles in the Rose Bowl vs. Oregon...made a season-high five tackles in the Big Ten Championship game vs. Michigan State...recorded his first career sack against Michigan State in the regular season and also added one tackle...tallied four tackles against UNLV and was named Wisconsin's defensive player of the week for his effort. 2010: Played in all 13 games, starting the final six games of the season...made two tackles in the Rose Bowl vs. TCU...recorded a career-high six tackles in his first career start at Iowa and was named Wisconsin's co-defensive plauer of the week. 2009: Redshirted...named Wisconsin's defensive scout team player of the week vs. Purdue.

PERSONAL

Attended Medford High School (Medford, Wisc.), playing football for head coach

Ted Wilson...was a first-team all-state selection (WFCA, Wisconsin Preps) as a senior...garnered second-team all-state selection from The Associated Press as well as first-team all-region, all-area and all-conference honors...named conference player of the year as a senior...was a team captain whose career totals included 146 tackles, 47 TFLs and 11.0 sacks...member of the National Honor Society...son of Jeff and Kathy Hemer...Full name: Ethan John Hemer.



2014 ROOKIF FRFF AGENT

HOWARD JONES LB

HEIGHT: 6-4 WEIGHT: 238 COLLEGE: Shepherd BORN: Feb. 10, 1990 BIRTHPLACE: Woodbridge, Va. HOW ACQUIRED: FA-14 NFL EXPERIENCE: Rookie

(0-0/0-0): Signed with the Steelers as an undrafted rookie free agent on May 10, 2014.

Started all 48 games of his collegiate COLLEGE career...finished as the school's all-time leader in sacks (35.0) and TFLs (69.5)...led the team

HOWARD JONES

in TFLs each of his four seasons...recorded 139 tackles (106 solo), eight forced fumbles, three fumble recoveries, three pass breakups, one interception and four blocked kicks...majored in business. 2013: Started all 12 games...tallied 35 tackles (21 solo), a teamhigh 12.5 TFLs, eight sacks, two forced fumbles, one pass breakup and one fumble recovery, which he returned 25 yards for a touchdown...earned All-America first-team honors from the NFL Draft Report and was a finalist for the Cliff Harris Award (small college defensive player of the year)...named first-team All-MEC...garnered BSN third-team All-American and second-team Daktronics All-Region honors. 2012: Started all 11 games...registered 34 tackles (28 solo), a team-best 15.5 TFLs, nine sacks and one forced fumble...named third-team All-Region by Don Hansen's Football Gazette. 2011: Started all 11 games...recorded 31 tackles (28 solo), a team-leading 23.5 TFLs,

12.0 sacks, three forced fumbles, one interception and two blocked kicks...his 2.14 average TFLs per game ranked third in NCAA II and his 1.09 average sacks per game tied for fifth...named first-team All-WVIAC...earned first-team BSN All-American honors and selected second-team All-Region by Daktronics and Don Hansen's Football Gazette. 2010: Started all 14 games... made 39 tackles (29 solo), a team-high 18.0 TFLs, six sacks, two forced fumbles, two fumble recoveries, two passes defensed and two blocked kicks...selected second-team All-WVIAC. 2009: Did not participate. 2008: Redshirted as a true freshman.

Attended Freedom High School (Wood-PERSONAL bridge, Va.), playing football for head coach John Brown...son of Howard Jones...Full name: Howard Leon Jones-Sherred, Jr.



BRENDON KAY OB

HEIGHT: 6-4 WEIGHT: 228 COLLEGE: Cincinnati BORN: Dec. 29, 1989 BIRTHPLACE: Marine City, Mich. HOW ACQUIRED: FA-14 NFL EXPERIENCE: Rookie

Attended Marine City High School (Marine

(0-0/0-0): Signed with the Steelers as an PRO undrafted rookie free agent on May 10, 2014.

Played in 30 games, including 16 starts COLLEGE over his final two seasons...completed 354of-541 (65.4%) passes for 4,647 yards with 32 touchdowns and 14 interceptions...carried the ball 129 times for 503 yards with eight rushing touchdowns...majored in health promotions education. 2013: Appeared in 13 games, starting each of the final 11 games of the campaign...finished the season 262-of-395 (66.3%) for 3,302 yards with 22 touchdowns and 12 interceptions...threw for four touchdowns with zero interceptions in three contests...recorded two 400-plus yard passing games. 2012: Saw action in 11 games, starting each of the final five games of the season...connected on 87-of-138 passes for 10 touchdowns and two interceptions...produced 306 yards and two touchdowns on the ground...led Cincinnati to a win over Duke in the 2012 Belk Bowl after completing 17-of-25 passes for 332 yards and four touchdowns, and rushed for 76 yards on 10 carries. 2011: Played in three games and registered 22 rushing yards on three carries. 2010: Saw action in one game vs. Syracuse and completed 3-of6 passes for 20 yards, and added 14 yards on the ground on two carries. 2009: Appeared in two games and completed 2-of-2 passes for 27 yards, and ran for 24 yards on four attempts. 2008: Redshirted as a true freshman.

PERSONAL City, Mich.), playing football for head coach Tony Scarcelli...a three-year captain who compiled a 34-2 record while playing quarterback, kicker and punter...named Macomb Area Conference Gold Division MVP his junior and senior seasons...led his team to the 2007 Michigan Division 4 State Championship game... connected on 133-of-202 passes for 2,083 yards and 27 touchdowns as a senior, and added 561 yards and 15 touchdowns on the ground...selected to the Detroit Free Press Dream Team and the Lansing State Journal Catch 22 for his efforts...named a Detroit News All-Metro East honoree twice...recognized as Post Huron Times Herald Player of the Year twice...threw for 1,182 yards and 18 touchdowns, and ran for 340 yards and seven

touchdowns his junior year...selected to play in the 2008

Michigan East-West All-Star game...son of Charles Kay

and Diane Lees...Full name: Brendon Joseph Kay.



JOSH MAURO DE

HEIGHT: 6-6 WEIGHT: 282 COLLEGE: Stanford BORN: Feb. 17, 1991 BIRTHPLACE: St. Albans, England HOW ACQUIRED: FA-'14 NFL EXPERIENCE: Rookie

PRO

(0-0/0-0): Signed with the Steelers as an undrafted rookie free agent on May 10, 2014.

Played in 48 games, starting 11 games COLLEGE as a senior...recorded 81 tackles (51 solo), 21.5 TFLs. 11.0 sacks, one interception, three passes defensed, two forced fumbles and recovered one fumble in his collegiate career...majored in science, technology and society. 2013: Started 11-of-13 games played... made 51 tackles (33 solo), 12.5 TFLs, four sacks, one interception and two forced fumbles...ranked third on the team with 12.5 TFLs...recorded two tackles, one sack and returned his first career interception 25 yards vs. Arizona State...had two solo tackles, one fumble recoveru and one TFL in the Rose Bowl vs. Michigan State. 2012: Appeared in all 13 games for the second consecutive season, and finished with 19 tackles (11 solo), seven TFLs, five sacks and one fumble recoveru... recorded 1.5 sacks and two tackles (one solo) vs. Washington State...made a season-high six tackles (three solo) and one TFL in the Rose Bowl vs. Wisconsin. 2011: Saw action in all 13 games...registered four tackles (two solo), two TFLs, two sacks and one pass defensed... made first career sack at Washington State. 2010: Played in nine games...finished the season with seven tackles (five solo) and one pass defensed...made five tackles (four solo) vs. Wake Forest. 2009: Redshirted.

PERSONAL

Attended L.D. Bell High School (Hurst, Texas), playing football for head coach

Gary Olivo...played both ways as a defensive end, line-backer and quarterback...rated the nation's 31st-best weakside defensive end by *Rivals.com*...registered 80 tackles, 12 TFLs, 12.0 sacks, five forced fumbles, two fumble recoveries and one blocked kick as a senior... caught seven passes for 155 yards with one touchdown as a tight end...selected District 5-5A first-team, *Dallas Morning News* first-team all-area, Associated Press all-state, *Fort Worth Star-Telegram* Super Team second-team all-area and Texas Writers' Association all-state second-team...also lettered in basketball...son of Greg Mauro and Joy Christian...Full name: Joshua Daniel Mauro.



EMMANUEL MCCRAY OT

HEIGHT: 6-5
WEIGHT: 316
COLLEGE: Mississippi
BORN: Jan. 1, 1991

BIRTHPLACE: Jackson, Miss. How acquired: FA-'14 NFL EXPERIENCE: Rookie

(0-0/0-0): Signed by the Steelers on May 29, 2014...released by the St. Louis Rams on May 15, 2014...originally signed with the Rams as an undrafted rookie free agent on May 12, 2014.

Played in 38 games with 17 starts at left tackle...was part of an offensive line that helped block for offenses that recorded two of the top three seasons in total yardage in school history...named to SEC Fall Academic Honor Roll in 2013-14...majored in exercise science. 2013: Played in all 13 games with four starts at left tackle...was part of an offensive line that helped pave the way for the offense to record the most total yards [6,153] in school history...the school ranked

21st in the nation and fifth in the SEC in total offense [473.3 ypg]...paved the way for four different running backs to record 100-yard rushing games...started the season opener at Vanderbilt at left tackle and helped the offense register 489 yards and 39 points in the victory... helped provide protection for the offense to record a school-record 751 total yards vs. Troy. 2012: Started all 13 games at left tackle...the team's offense would score the third-most points [409] in school history and average the second-most yards per game [423.8] in school history...recorded his first career start vs. Central Arkansas as the offense tallied 565 total yards and 31 first downs... helped pave the way for the team to amass 304 rushing yards at Tulane...provided protection for the team to reg-

EMMANUEL MCCRAY

ister 527 total yards and 233 rushing yards vs. Mississippi State. **2011**: Did not see any action. **2010**: Played in all 12 games...saw his first game action vs. Jacksonville State. **2009**: Redshirted and did not see any action.

PERSONAL Attended Forest Hill High School (Jackson, Miss.), playing for head coach Mario Lane...named first team All-State by *The Clarion*-

Ledger and the Mississippi Coaches' Association his senior year...selected PrepStar and SuperPrep All-Region...Rivals.com rated him as the No. 25 player in Mississippi and the No. 84 offensive tackle in the nation...rated No. 83 offensive tackle in the nation by ESPN...selected Mississippi Coaches' Association first team All-Region as a junior and senior...son of John and Wilma McCrau,...Full name: Emmanuel Rashad McCrau,...

2014 ROOKIE FREE AGENT



ROY PHILON DT

HEIGHT: 6-3 WEIGHT: 291 COLLEGE: Louisville BORN: March 26, 1991 BIRTHPLACE: Lexington, Ky. HOW ACQUIRED: FA-'14 NFL EXPERIENCE: Rookie

PRO (0-0/0-0): Signed with the Steelers as an undrafted rookie free agent on May 10, 2014.

Played in 47 games with 30 starts...finished with 116 tackles (65 solo), 22.5 TFLs, eight sacks, one pass defensed and one forced fumble... majored in justice administration. 2013: Appeared in all 13 games for the second consecutive season, and finished with a career-high 12 starts...recorded 41 tackles (28 solo), 12.0 TFLs and four sacks...tied a career-high with seven tackles (six solo) vs. Houston and added his fourth sack of the season. 2012: Saw action in all 13 games for the first time of his career, and finished the campaign with seven starts...recorded 27 tackles (10 solo), four TFLs and 2.5 sacks...set a career-high with seven tackles (three solo) vs. Connecticut and added

one sack. 2011: Played in 12 games with six starts... finished with 36 tackles (20 solo), six TFLs, 1.5 sacks, one pass defensed and one forced fumble...registered four tackles, 2.5 TFLs and 1.5 sacks vs. Kentucky. 2010: Appeared in nine games with five starts...recorded 12 tackles (seven solo) and 0.5 TFLs...made four tackles (two solo) at Pittsburgh. 2009: Redshirted.

PERSONAL
Attended Bryan Station High School (Lexington, Ky.), playing football for coach Oliver Lucas...rated as a two-star prospect by Scout.com...selected to play in the Border Bowl, and registered eight tackles and two TFLs...honored as first-team All-State by the Courier-Journal...son of Deltoria Kincaid and Terry Philon...Full name: Roy Lewis Philon.

2014 ROOKIE FREE AGENT



WILL SIMMONS G

HEIGHT: 6-5 WEIGHT: 342 COLLEGE: East Carolina BORN: Jan. 31, 1991 BIRTHPLACE: Ahoskie, N.C. HOW ACQUIRED: FA-'14 NFL EXPERIENCE: Rookie

PRO (0-0/0-0): Signed with the Steelers as an undrafted rookie free agent on May 10, 2014.

COLLEGE Played in 42 games, starting the final 38 games of his collegiate career at right guard...majored in health fitness. **2013**: Started all 13

games...was part of an offensive line that paved the way for the offense to gain 400 or more yards in 10 games... paved the way for running back Tay Cooper's 198 rushing yards vs. Ohio in the Beef '0' Brady Bowl...helped Cooper rush for 1,193 yards and become only the second ECU player to accumulate consecutive 1,000-yard seasons...

WILL SIMMONS

member of an offensive line that was awarded Beyond Sports Network Offensive Line-of-the-Week honors for their 101-play, 603 yards of total offense at North Carolina...garnered first-team All-Conference USA honors... selected by Phil Steele Magazine as a midseason firstteam All-Conference USA honoree for the second consecutive season...named to preseason all-league (firstteam) by Phil Steele Magazine. 2012: Started all 13 games at right guard...blocked for five 100-yard rushing performances as well as four 300-yard passing performances... ECU recorded 550 or more total offensive yards in three games including 600 vs. UAB...blocked for running back Cooper, who eclipsed 1,049 rushing yards on the season... selected All-Conference USA second-team...midseason All-Conference USA first-team selection by Phil Steele Magazine...honored the Rock Roggeman Heart-of-the-Pirate Award and named ECU's offensive lineman of the year. 2011: Started all 12 games at right guard...was the only offensive lineman to start at the same position in every game...made first collegiate start in the season opener at South Carolina...part of an offense that finished the season ranked 20th nationally in passing offense (286.1 yards per game)...ECU finished second in Conference USA in passing offense and fifth in total offense (395.2 yards per game)...protected quarterback Dominique Davis as he set NCAA records for consecutive

completions (26 vs. Navy) and in a season (36 vs. Memphis and Navy)...Davis' 88.9 completion percentage was the second-best in NCAA history (min. 40 pass attempts)... was part of line that blocked for Davis' single-game record 417 passing yards against North Carolina...named ECU's offensive lineman of the year. 2010: Played in four games... was part of an offensive line that helped pave the way for the offense to set a school record with 60 total touchdowns (39 passing, 21 rushing)...ECU also set school records with 478 overall points, 346 points in C-USA games and 36.8 points per game. 2009: Redshirted.

Attended Hertford County High School PERSONAL (Ahoskie, N.C.), playing football for head coach Diego Hasty...started all four years and served as team captain as a junior and senior...received captain's award as a senior...garnered all-conference and all-state honors his final two seasons...selected as team's offensive lineman of the year as a junior...selected to the 2008 Shrine Bowl of the Carolinas All-Star Game...participated on the track team as a thrower of shot put and discus, and selected as the most outstanding athlete as a sophomore...team advanced to the conference championship in 2006-07 season...honored for his work in the classroom as a part of the HCHS Honor Roll...son of Thomas and Lorrie Simmons...Full name: William Michael Simmons.



ERIC WATERS TE

HEIGHT: 6-5 WEIGHT: 245 COLLEGE: Missouri BORN: July 29, 1991 BIRTHPLACE: Mansfield, Texas HOW ACQUIRED: FA-'14 NFL EXPERIENCE: Rookie

(0-0/0-0): Signed with the Steelers as an undrafted rookie free agent on May 10, 2014.

Played in 50 games, starting 10 contests... finished with 14 receptions for 145 yards with two receiving touchdowns...primarily utilized for his run blocking abilities...also blocked two kicks on special teams...majored in nutrition and fitness. 2013: Played in all 14 games with three starts...had career highs in receptions (8) and receiving yards (72)... recorded his second career touchdown at Vanderbilt and finished with three catches for 39 yards. 2012: Saw action in 12 games, and recorded a career-high seven starts...finished with four receptions for 27 yards...also contributed on special teams and made a 17-yard TFL on Alabama punter Cody Mandell after he bobbled a snap. 2011: Played in 11 games, and caught two passes for 46 yards with one touchdown...scored a 42-yard touchdown at Texas A&M on his first career reception...blocked a punt vs. Texas. 2010: Appeared in all 13 games, serving mostly on special teams...blocked a punt vs. Colorado...made one special teams tackle at lowa State.

Attended Summitt High School (Mansfield, PERSONAL Texas), playing football for head coach Travis Pride...ranked as the No. 27 overall tight end prospect by Rivals.com, No. 28 by ESPN.com and No. 45 by Scout. com...caught 23 passes for 361 yards with three receiving touchdowns as a senior...registered 26 receptions for 305 yards with two receiving touchdowns as a junior...also played basketball and garnered all-district honors...son of Eric and Robbie Waters...Full name: Eric Thomas Waters.

2014 STEELERS ROSTER*

	ME ama Mika	POS	HT 6-7	WT	DOB 03/10/90	AGE	EXP	COLLEGE Ohio State	HOMETOWN	HOW A
6 Ada 3 Ale	ams, Mike exander, Alvester	OT RB	5-11	323 213	10/17/90	24 23	3	Ohio State Wyoming	Farrell, PA Houston, TX	FA '
	en, Cortez	CB	6-1	196	10/29/88	25	4	The Citadel	Ocala, FL	D4'
	en, Will	S	6-1	200	06/17/82	32	11	Ohio State	Dayton, OH	FA '
3 Arc	cher, Dri V	VR/RB	5-8	173	08/09/91	22	R	Kent State	Laurel, FL	D3 '
	nfelt, Brian	DE	6-4	298	10/11/89	24	1	Northwestern	Lake Elmo, MN	FA '
	achum, Kelvin	T/G	6-3	303	06/08/89	25	3	SMU	Mexia, TX	D7d1
	II, Le'Veon	RB CB	6-1 5-11	244 182	02/18/92 09/03/92	22 21	2 R	Michigan State	Reynoldsburg, OH	D2 ' W '14 (M
	lue, Deion ake, Antwon	CB	5-11	198	08/09/90	23	3	Alabama UTEP	Tuscumbia, AL Houston, TX	W 14 (M W 13 (J
	anchflower, Rob	TE	6-4	256	06/08/90	24	R	Massachusetts	Leominster, MA	W 13 (3)
	ount, LeGarrette	RB	6-0	250	12/05/86	27	5	Oregon	Madison, FL	UFA '14 (N
	own, Antonio	WR	5-10	186	07/10/88	25	5	Central Michigan	Miami, FL	D6b '
	own, Justin	WR	6-3	209	03/10/91	23	1	Oklahoma	Wilmington, DE	D6a '
	owning, Bryant	G	6-4	325	06/26/88	25	1	Ohio State	Cleveland, OH	FA '
	yant, Martavis	WR	6-4	211	12/20/91	22	R	Clemson	Calhoun Falls, SC	D4
	rter, Chris	LB	6-1	248	04/06/89	25	4	Fresno State	Fontana, CA	D5
	ale, Danny	WR S	6-0	187	06/27/88 12/25/90	25 23	1	Virginia Tech	Lexington, VA	FA FA
	ingerfield, Jordan ivis, Bryce	TE/LS	5-11 6-3	200 245	06/06/89	25	1	Towson Central Oklahoma	Elmont, NY Duncan, OK	FA FA
	Castro, David	G	6-5	316	01/11/90	24	3	Stanford	Bellevue, WA	D1
	kins, Chris	0L	6-4	300	06/24/92	21	R	Youngstown State	Beaver Falls, PA	FA
	ngupo, Hebron	DT	6-0	324	07/19/85	28	2	Brigham Young	Orange County, CA	W'12 (S
	ster, Ramon	G	6-6	325	01/07/86	28	6	Tennessee	Henning, TN	ÈΑ
	rvin, Terence	LB	6-3	221	01/01/91	23	2	West Virginia	Baltimore, MD	FA
	ıy, William	CB	5-10	190	01/01/85	29	8	Louisville	Tallahassee, FL	FA
	bert, Marcus	OT	6-6	330	02/15/88	26	4	Florida	Fort Lauderdale, FL	D2
	Iden, Robert	S	5-11	202	09/13/90	23	3	Arizona	Fresno, CA	FA
	odwin, C.J.	WR	6-3	190	02/04/90	24	R	California University (PA)	Wheeling, WV	FA 11.2 (f
	adkowski, Bruce	QB CB	6-1 5-10	220	01/27/83 08/10/89	31	9	Toledo Fresno State	Pittsburgh, PA	UFA '13 (0 FA
	een, Isaiah emer, Ethan	DE	6-6	180 285	08/10/89	24 23	R R	Fresno State Wisconsin	Los Angeles, CA Medford, WI	FA
	yward, Cameron	DE	6-5	288	05/06/89	25	4	Ohio State	Pittsburgh, PA	D1
	yward-Bey, Darrius	WR	6-2	219	02/26/87	27	6	Maruland	Silver Spring, MD	UFA '14 (I
	ibbard, Chris	G	6-4	286	04/23/91	23	1	UAB	Columbus, GA	FA
	hnson, Wesley	0L	6-5	297	01/09/91	23	R	Vanderbilt	Nashville, TN	D5b
	hnson, Will	FB	6-2	238	11/14/89	24	3	West Virginia	Dayton, OH	FA
	nes, Howard	LB	6-4	238	02/10/90	24	R	Shepherd	Woodbridge, VA	FA
	nes, Jarvis	LB	6-2	245	10/13/89	24	2	Georgia	Richland, GA	D1
	nes, Landry	QB QB	6-3 6-4	221 228	04/04/89 12/29/89	25 24	2 R	Oklahoma Cincinnati	Artesia, NM	D4b FA
Ka	y, Brendon puaho, Al	DT	6-2	301	08/04/91	22	1	Utah State	Marine City, MI West Valley City, UT	FA FA
	auro, Josh	DE	6-6	282	02/17/91	23	R	Stanford	St. Albans, England	FA
	aysonet, Miguel	RB	5-10	210	12/13/89	24	1	Stony Brook	Bayamon, Puerto Rico	FA
	Cain, Brice	CB	5-9	187	12/10/86	27	6	Utah	Terrell, TX	FA
	Cray, Emmanuel	OT	6-5	316	01/01/91	23	R	Mississippi	Jackson, MS	FA
	Cullers, Daniel	DL	6-7	352	08/11/92	21	R	Tennessee	Raleigh, NC	D6b
	Lendon, Steve	NT	6-4	320	01/03/86	28	5	Troy	Ozark, AL	FA
	ller, Heath	TE	6-5	256	10/22/82	31	10	Virginia	Swords Creek, VA	D1
	tchell, Mike	S	6-0	210	06/10/87	27	6	Ohio	Fort Thomas, KY	UFA '14 (C
	oats, Arthur	LB LB	6-2 6-0	250 238	03/14/88 02/12/91	26 23	5 1	James Madison	Portsmouth, VA	UFA '14 (B
	olls, Dan oore, Kashif	WR	5-9	180	11/21/88	25	1	Toledo Connecticut	North Royalton, OH Burlington, NJ	FA FA
	ore, Lance	WR	5-9	190	08/31/83	30	9	Toledo	Columbus, OH	FA
	oye, Derek	WR	6-5	210	08/12/88	25	2	Penn State	Rochester, PA	FA
	lmer, Michael	TE	6-5	252	01/18/88	26	5	Clemson	Stone Mountain, GA	W '13 (S
	ulson, David	TE	6-4	246	02/22/89	25	3	Oregon	Auburn, WA	D7b
-D Phi	ilon, Roy	DT	6-3	291	03/26/91	23	R	Louisville	Lexington, KY	FA
	dlesh, Adam	Р	5-11	200	08/11/83	30	8	Maryland	Pittsford, NY	FA
	lamalu, Troy	S	5-10	207	04/19/81	33	12	Southern California	Santa Ana, CA	D1
	ole, Tauren	RB	5-10	210	10/19/89	24	2	Tennessee	Toccoa, GA	FA
	uncey, Maurkice	C CB	6-4 6-0	304 194	07/24/89 03/21/92	24 22	5 R	Florida	Lakeland, FL	D1 D5a
	chardson, Shaquille ethlisberger, Ben	QB	6-5	241	03/02/82	32	11	Arizona Miami (OH)	Carson, CA Cory Rawson, OH	D1
	mpson, Lanear	WR	5-11	205	07/17/90	23	1	Baylor	Dallas, TX	FA
	azier, Ryan	LB	6-1	237	09/06/92	21	Ř	Ohio State	Fort Lauderdale, FL	D1
	mmons, Will	G	6-5	342	01/31/91	23	R	East Carolina	Ahoskie, NC	FA
-D Sm	nith, Devin	CB	5-11	186	08/08/90	23	1	Wisconsin	Coppell, TX	F/
	iow, David	C/G	6-4	303	11/09/89	24	2	Texas	Longview, TX	FA
	oto, Vic	LB	6-3	263	08/19/87	26	3	Brigham Young	Oceanside, CA	FA
	aeth, Matt	TE	6-7	260	11/24/83	30	8	Minnesota	St. Michael, MN	FA
	ence, Sean iisham, Shaun	LB K	5-11 6-0	231 200	06/07/90 12/29/81	24 32	3 10	Miami Bowling Green	Miami, FL Wallaceburg, Ontario	D3 FA
	ylor, lke	CB	6-2	195	05/05/80	34	12	LA-Lafayette	Gretna, LA	D4
'	omas, Cam	DT	6-4	330	12/12/86	27	5	North Carolina	Cheraw, SC	UFA '14
	omas, Shamarko	S	5-9	217	02/23/91	23	2	Syracuse	Virginia Beach, VA	D4a
	nmons, Lawrence	LB	6-1	234	05/14/86	28	8	Florida State	Florence, SC	D1
Tui	itt, Stephon	DE	6-5	303	05/23/93	21	R	Notre Dame	Miami, FL	D2
Vei	ntrone, Ross	S	5-8	195	09/27/86	27	2	Villanova	Bridgeville, PA	FA
Wa	allace, Cody	C/G	6-4	300	11/26/84	29	5	Texas A&M	Cuero, TX	FA
	arren, Greg	LS	6-3	252	10/18/81	32	10	North Carolina	Goldsboro, NC	F.A
	aters, Eric	TE	6-5	245	07/29/91	22	R	Missouri	Mansfield, TX	F/
	heaton, Markus	WR	5-11	182	02/07/91	23	2	Oregon State	Chandler, AZ	D3
Wh	himper, Guy	OT	6-5	315	05/21/83	31	9	East Carolina	Honolulu, HI	FA
-D Wil	Iliams, Nick	DE	6-4	309	02/21/90	24	2	Samford Florida State	Birmingham, AL	D7
	lliams, Vince Ison, Kion	LB LB	6-1 6-0	250 230	12/27/89 10/24/86	24 27	2 4	Florida State South Florida	Davenport, FL Jacksonville, FL	D6b FA
	ng, Brad	FR	6-3	205	01/27/91	27	1	LSU LSU	Melbourne, Australia	FA FA
	orilds, Jason	LB	6-2	262	03/03/88	26	5	Virginia Tech	Carteret, NJ	D2
W C							-	UCLA	LaHabra, CA	



2013 FINAL REGULAR-SEASON

2171	ויבו	ULE		
Date	W-L	Score	Opponent	Attendance
9/8	L	16-9	Tennessee	61,585
9/16	L	20-10	at Cincinnati	64,585
9/22	L	40-23	Chicago	61,575
9/29	L	34-27	at Minnesota	83,518
10/13	W	19-6	at N.Y. Jets	76,957
10/20	W	19-16	Baltimore	62,295
10/27	L	21-18	at Oakland	52,950
11/3	L	55-31	at New England	68,756
11/10	W	23-10	Buffalo	60,406
11/17	W	37-27	Detroit	57,905
11/24	W	27-11	at Cleveland	71,513
11/28	L	22-20	at Baltimore	71,009
12/8	L	34-28	Miami	52,489
12/15	W	30-20	Cincinnati	45,873
12/22	W	38-31	at Green Bay	77,999
12/29	W	20-7	Cleveland	56,361
TEA	M S	STATIS	TICS	
			Pittsburgh	Opponent
Total Fir	st Do	wns	312	303
Rushing	2		81	106
Passing	-		207	174
Penalty			24	23
3rd Dov		ade/Att	82/216	91/230
3rd Dov			38.0%	39.6%
4th Dov			9/15	9/20
4th Dov			60.0%	45.0%
Posses	sion A	Avg.	30:53	29:07
Total Ne			5400	5402
Avg. Pei			337.5	337.6
Total Pla			1023	1036
Avg. Pei	•		5.3	5.2
Net Yard			1383	1849
Avg. Pei			86.4	115.6
Total Ru			394	433
Net Yard			4017	3553
Avg. Pei			251.1	222.1
Sacked			43/289	34/198
Gross Y			4306	3751
		mpletions	586/377	569/329
Comple		•	64.3%	57.8%
Had Int			14	10
Punts/A			76/41.1	79/43.0
Net Pur		-	35.2	35.8
Penaltie	_	0	80/677	92/798
Fumble			16/10	21/10
Touchd			41	41
Rushing			9	18
Passing			28	21
Returns			4	2
		BY PER		

SCURE BY PERIOD								
	Q1	Q2	Q 3	Q4	OT	Pts		
Steelers	78	87	106	108	0	379		
Opponents	84	108	57	121	0	370		

STATIS	TIC	S	W	on	8, L	ost	8)		
PASS	ING								
			Att		Cmp	Y	ds	Cm	ם
Roethlisbe	rger		84		375	42		64	
McBriar			1		1		30	100	
Brown			1		1		15	100	
Steelers			86		377	430		64	
Opponents	3	5	69		329	37	51	57	.8
SCOR.	ING								
	TD	Ru	Pa	Rt	PAT	FG	2Pt	Pts	
Suisham	0	0	0	0 3	9/39 3	30/32	0	129	
Cotchery	10	-	10	0	0/0	0/0	0	60	
Brown	9	0	8	1	0/0	0/0	0	54	
Bell	8	8	6	0	0/0	0/0	0	48 38	
Sanders Polamalu	1	n	П	1	0/0	0/0	U	38 6	
Roethlisberg	-	1	0	0	0/0	0/0	0	6	
Miller	1	0	1	0	0/0	0/0	0	6	
Spaeth	1	0	1	0	0/0	0/0	0	6	
Gay	1	0	0	1	0/0	0/0	0	6	
Allen	1	0	0	1	0/0	0/0	0	6	
Johnson	1	0	1	0	0/0	0/0	0	6	
Moye	1	0	1	0	0/0	0/0	0	6	
Steelers Opponents	41		28 21		9/39 3 8/39 2		1	379 370	
Sacks: Wo								3/0	
Keisel 4.0,									
Polamalu 2),	
Opponents									
2-Pt. Conv	ersio	ns: Si	teel	ers 1	-2, Opj	ponen	ts: 1	-2	
RUSH	M								
KUSH	LNO								
RUSH	LNG	Nn		Yds	Δνα	ı Inr	nø	TD	
RUSH Bell	INE	No.		Yds 860	Av ₈		ng 13	TD 8	
	4815		l			5 4			
Bell	UNIS	244	l I	860	3.5 4.0	3	13	8	
Bell Dwyer Jones Roethlisbe		244 49 48 27		860 197 184 99	3.5 4.0 3.8 3.7	3 1	13 30 14	8 0 0	
Bell Dwyer Jones Roethlisbe Sanders	rger	244 49 48 27		860 197 184 99 25	3.5 4.0 3.8 3.7 25.0	3 1 1 2	13 30 14 19	8 0 0 1	
Bell Dwyer Jones Roethlisbe Sanders Stephens-	rger	244 49 48 27 1 ng 6		860 197 184 99 25 19	3.5 4.0 3.8 3.7 25.0 3.2	3 1 2 2	13 30 14 19 25	8 0 0 1 0	
Bell Dwyer Jones Roethlisbe Sanders Stephens- Redman	rger	244 49 48 27 1 ng 6		860 197 184 99 25 19	3.5 4.0 3.8 3.7 25.0 3.2 1.2	3 1 1 2 2 2 2 2 2 2 2 2 2 2 2 2 2 2 2 2	13 30 14 19 25 5	8 0 0 1 0 0	
Bell Dwyer Jones Roethlisbe Sanders Stephens- Redman Brown	rger	244 49 48 27 1 ng 6		860 197 184 99 25 19 12	3.5 4.0 3.8 3.7 25.0 3.2 1.2	5 4 3 3 1 1 2 2 2 2	13 30 14 19 25 5 8	8 0 0 1 0 0	
Bell Dwyer Jones Roethlisbe Sanders Stephens- Redman Brown Cotchery	rger	244 49 48 27 1 ng 6		860 197 184 99 25 19 12 4	3.5 4.0 3.8 3.7 25.0 3.2 1.2 0.6	5 2 3 3 3 3 3 3 3 3 3 3 3 3 3 3 3 3 3 3	13 30 14 19 25 5 8 10	8 0 0 1 0 0	
Bell Dwyer Jones Roethlisbe Sanders Stephens- Redman Brown	rger	244 49 48 27 1 ng 6 10 7		860 197 184 99 25 19 12	3.5 4.0 3.8 3.7 25.0 3.2 1.2	5 4 3 3 1 1 2 2 2 2 2 1 3 1 4 1 5 1 6 1 7 1 7 1 7 1 7 1 7 1 7 1 7 1 7	13 30 14 19 25 5 8	8 0 0 1 0 0 0 0	
Bell Dwyer Jones Roethlisbe Sanders Stephens- Redman Brown Cotchery Suisham	rger Howli	244 49 48 27 1 10 7 10		860 197 184 99 25 19 12 4 -5	3.5 4.0 3.8 3.7 25.0 3.2 1.2 0.6 -5.0	5 4 3 3 1 1 2 2 2 2 2 1 5 1 -1 -1 -1 -1 -1 -1 -1 -1 -1 -1 -1 -1 -1 -	13 30 14 19 25 5 8 10 -5 12	8 0 0 1 0 0 0 0 0	
Bell Dwyer Jones Roethlisbe Sanders Stephens- Redman Brown Cotchery Suisham Steelers Opponents	rger Howlii	244 49 48 27 11 10 7 11 13 433		860 197 184 99 25 19 12 4 -5 -12	3.5 4.0 3.8 3.7 25.0 3.2 1.2 0.6 -5.0 3.5	5 4 3 3 1 1 2 2 2 2 2 1 5 1 -1 -1 -1 -1 -1 -1 -1 -1 -1 -1 -1 -1 -1 -	13 30 14 19 25 5 8 10 -5 12	8 0 0 1 0 0 0 0 0 0 0	
Bell Dwyer Jones Roethlisbe Sanders Stephens- Redman Brown Cotchery Suisham Steelers	rger Howlii	244 49 48 27 1 10 7 1 1 394 433		860 197 184 99 25 19 12 4 -5 -12 1383 1849	3.5 4.0 3.8 3.7 25.0 3.2 1.2 0.6 -5.0 -12.0 4.3	5 4 3 3 1 3 1 4 1 2 2 2 2 2 3 5 1 6 4 9 9	13 80 14 19 25 5 8 10 -5 12 13	8 0 0 1 0 0 0 0 0 0 9 18	
Bell Dwyer Jones Roethlisbe Sanders Stephens- Redman Brown Cotchery Suisham Steelers Opponents	rger Howlii	244 49 48 27 1 100 6 100 7 1 1 1 394 433		8600 1977 1844 999 255 199 122 44 -55 -121 13833 18499	3.5 4.0 3.8 3.7 25.0 3.2 1.2 0.6 -5.0 -12.0 4.3	5 4 3 1 2 2 2 2 3 1 5 4 9 2 9 3	13 80 14 19 25 5 8 10 -5 12 13 3t	8 0 0 1 0 0 0 0 0 0 9 18	
Bell Dwyer Jones Roethlisbe Sanders Stephens- Redman Brown Steelers Opponents REGE	rger Howlii	244 49 48 27 10 7 11 394 433		8600 197 1844 99 25 19 12 4 -5 -12 1383 1849 Yds	3.5.4.0.3.8.3.7.7.25.0.6.3.2.3.2.2.0.8.4.3.4.3.4.3.4.3.4.3.4.3.4.3.4.3.4.3.4	3 1 1 2 2 2 2 2 2 2 2 2 2 2 2 2 2 2 2 2	13 30 14 19 25 5 8 10 -5 12 13 3t	8 0 0 1 0 0 0 0 0 0 9 18	
Bell Dwyer Jones Roethlisbe Sanders Stephens- Redman Brown Cotchery Suisham Steelers Opponents Brown Sanders	rger Howlii	244 49 48 27 1 100 6 100 7 1 1 1 394 433		8600 1977 1844 999 255 199 122 4 -55-122 13833 1849 Ydss 1499 740	3.5 4.0 3.8 3.7 25.0 3.2 1.2 0.6 -5.0 -12.0 4.3	22 22 22 22 23 33 11 22 22 22 23 34 11 35 11 36 11 37	13 80 14 19 25 5 8 10 -5 12 13 3t	8 0 0 1 0 0 0 0 0 0 9 18	
Bell Dwyer Jones Roethlisbe Sanders Stephens- Redman Brown Cotchery Suisham Steelers Opponente RECI	rger Howlii	244 49 48 27 11 10 394 433 110 67		8600 197 1844 99 25 19 12 4 -5 -12 1383 1849 Yds	3.8.4.0.6 3.8.3.7.25.0.6 3.2.3.2.25.0.6 1.2.0.6 4.3.4.3 4.3.4.3	22 22 22 22 23 33 11 22 22 22 23 34 17 35 18 36 18 37 18 38 18 38 38 18 38 18 38 38 38 38 38 38 38 38 38 38 38 38 38	13 80 14 19 25 5 8 10 -5 12 13 3t	8 0 0 1 0 0 0 0 0 0 9 18	
Bell Dwyer Jones Roethlisbe Sanders Stephens- Redman Brown Cotchery Suisham Steelers Opponents Brown Sanders	rger Howlii	244 49 48 27 10 7 11 394 433 16 No.		8600 1977 1844 999 255 199 122 4 -55-12 13833 1849 Yds 1499 740 593	3.9.4.0.4.0.3.8.4.0.6.3.7.7.25.0.6.0.6.0.6.0.6.0.6.0.6.0.6.0.6.0.6.0.	3	143 143 140 150 150 150 150 150 150 150 150 150 15	8 0 0 1 0 0 0 0 0 0 0 9 18	
Bell Dwyer Jones Roethlisbe Sanders Stephens- Redman Brown Cotchery Suisham Steelers Opponents RECE Brown Sanders Miller Cotchery Bell Jones	rger Howlii	244 49 48 27 10 10 7 11 394 433 116 No. 110 67 58 46 45		860 197 184 99 25 19 12 4 -5 -12 1383 1849 Yds 593 602 399 63	3.5.4.0.4.0.3.8.4.0.6.4.0.6.4.0.6.4.0.6.4.5.4.5.4.5.4.5.4.5.4.5.4.5.4.5.4.5.4	3 Lorent St. St. St. St. St. St. St. St. St. St	13 13 14 19 19 10 10 10 10 11 13 13 14 19 19 10 10 10 10 10 10 10 10 10 10	8 0 0 1 0 0 0 0 0 0 0 9 18 TD 8 6 1 1 0 0	
Bell Dwyer Jones Roethlisbe Sanders Stephens- Redman Brown Cotchery Suisham Steelers Opponents RFECS Brown Canders Miller Cotchery Bell Jones Dwyer	rger Howlii	244 49 48 27 10 67 11 394 433 466 45 98		860 197 184 99 25 19 12- 4 -5 -12 1383 1849 Yds 593 602 399 63 64	3.5.4.0.4.0.3.8.4.0.6.4.0.6.4.0.6.4.0.6.4.0.6.4.5.4.5.4.5.4.5.4.5.4.5.4.5.4.5.4.5.4	Lorent St. 1	13 13 14 19 25 5 8 10 -5 12 13 3t 13 15 15 15 16 17 18 18 18 18 18 18 18 18 18 18	8 0 0 0 1 0 0 0 0 0 0 9 18 TD 8 6 1 1 10 0 0 0 0	
Bell Dwyer Jones Roethlisbe Sanders Stephens- Redman Brown Cotchery Suisham Steelers Opponente RECE Brown Sanders Miller Cotchery Bell Jones Dwyer Johnson	rger Howlii	244 49 48 27 10 7 11 394 433 16 No. 67 58 466 45 98 88		860 197 184 99 25 19 12 4 -5 -12 11383 1849 Yds 593 602 399 63 64 41	3.9.4.0.3.8.4.0.3.8.4.0.6.3.8.4.0.6.3.8.4.0.6.4.3.8.4.3.8.4.3.8.4.3.8.4.3.8.4.3.8.4.3.8.4.3.8.4.3.8.4.3.8.4.3.8.4.3.8.4.3.8.5.1.0.0.0.3.8.5.1.0.0.0.3.8.5.1.0.0.0.0.0.0.0.0.0.0.0.0.0.0.0.0.0.0	3 Lorent S	13 13 14 19 19 19 19 19 19 19 19 19 19	8 0 0 1 0 0 0 0 0 0 9 18 10 0 0 0 0 0 0 0 0 0 0 0 0 0 0 0 0 0	
Bell Dwyer Jones Roethlisbe Sanders Stephens- Redman Brown Cotchery Suisham Steelers Opponents REGS Brown Sanders Miller Cotchery Bell Jones Dwyer Johnson Paulson	rger Howlii	244 49 48 27 10 7 11 394 433 16 No. 67 58 46 45 98 88 86		860 197 184 99 25 19 12 4 -5 -12 1383 1849 Yds 593 602 399 63 64 41	3.9.4.0.3.8.4.0.3.8.3.7.7.0.2.0.3.9.1.2.0.3.9.1.2.0.3.9.1.2.0.3.9.1.2.0.3.9.1.2.0.3.9.1.2.0.3.9.1.2.0.3.9.1.2.0.3.9.1.2.0.3.9.9.1.2.0.3.0.3.0.3.0.3.0.3.0.3.0.3.0.0.3.0	3 Lorr 1 3 3 4 4 5 5 5 5 5 5 5 5 5 5 5 5 5 5 5 5	13 30 14 19 25 5 8 10 -5 12 13 3t 15 56 66 55 13 14 15 16 16 16 16 17 18 18 18 18 18 18 18 18 18 18 18 18 18	8 0 0 1 0 0 0 0 0 0 9 18 10 0 0 0 0 0 0 0 1 1 0 0 0 0 0 0 0 0	
Bell Dwyer Jones Roethlisbe Sanders Stephens- Redman Brown Cotchery Suisham Steelers Opponents Brown Sanders Miller Cotchery Bell Jones Dwyer Johnson Paulson	rger Howlii	244 49 48 27 11 10 394 433 16 No. 110 67 58 46 45 98 88 66		860 197 184 99 25 19 12 4 -5 -12 1383 1849 740 593 602 399 63 64 41 102 64	3.9.4.0.3.8.4.0.8.4.0.8.4.5.1.2.0.8.4.5.1.2.0.8.4.5.1.2.0.8.4.5.1.2.0.8.4.5.1.2.0.8.6.0.0.8.6.0.8.6.0.8.6.0.8.6.0.8.6.0.8.6.0.8.6.0.8.6.0.8.6.0.8.6.0.8.6.0.8.6.0.8.6.0.8.6.0.8.6.0.8.6.0.8.6.0.0.8.6.0.0.8.6.0.0.8.6.0.0.8.6.0.0.8.6.0.0.8.6.0.0.8.6.0.0.8.6.0.0.8.6.0.0.8.6.0.0.8.6.0.0.0.8.6.0.0.0.8.6.0.0.0.0	3 Lorent St. 1 1 2 2 2 2 2 2 2 2 2 2 2 2 2 2 2 2 2	13 13 14 19 25 5 8 10 -5 12 13 3t 13 13 14 15 16 17 18 18 18 18 18 18 18 18 18 18	8 0 0 1 0 0 0 0 0 0 9 18 1 1 1 0 0 0 0 0 0 1 1 1 1 1 0 0 0 0	
Bell Dwyer Jones Roethlisbe Sanders Stephens- Redman Brown Cotchery Suisham Steelers Opponents Brown Sanders Miller Jones Dwyer Johnson Paulson Wheaton Johnson	rger Howlii	244 49 48 27 11 10 394 433 16 No. 110 67 58 46 45 98 88 66 64		860 197 184 99 25 19 12 4 -5 -12 1383 1849 740 593 602 399 63 64 41 102 64 70	3.9.3.4.0.3.8.4.0.3.8.3.7.25.0.6.0.6.12.0.3.9.3.9.3.9.3.9.3.9.3.9.3.9.3.9.3.9.3	3 Lorent St. 1 1 2 2 2 2 3 3 Lorent St. 1 3 3 4 4 3 3 4 4 3 3 4 4 3 3 4 4 3 5 5 5 5	13 13 14 19 14 19 19 19 19 19 19 19 19 19 19	8 0 0 1 0 0 0 0 0 0 9 18 1 1 1 0 0 0 0 0 1 1 1 1 0 0 0 0 0 0	
Bell Dwyer Jones Roethlisbe Sanders Stephens- Redman Brown Cotchery Suisham Steelers Opponents REGS Brown Sanders Miller Cotchery Bell Jones Dwyer Johnson Paulson Wheaton Johnson Redman	rger Howlii	244 49 48 27 10 7 11 13 394 433 116 No. 110 67 58 46 45 98 88 66 64 44		860 197 184 99 25 19 12 4 -5 -12 1383 1849 Yds 593 399 63 64 41 102 64 70 14	3.9.4.0.3.8.4.0.3.8.4.0.0.0.0.0.0.0.0.0.0.0.0.0.0.0.0.0.0	3 Lorent St. 1 1 2 2 2 2 2 2 2 2 2 2 2 2 2 2 2 2 2	13 13 14 19 19 15 15 16 16 16 17 18 18 18 18 18 18 18 18 18 18	8 0 0 1 0 0 0 0 0 0 0 0 9 18 1 10 0 0 0 0 0 10 0 0 0 0 0 0 0 0 0	
Bell Dwyer Jones Roethlisbe Sanders Stephens- Redman Brown Cotchery Suisham Steelers Opponents Brown Sanders Miller Cotchery Bell Jones Dwyer Johnson Paulson Redman Moye	Howlin	244 49 48 27 10 7 11 13 394 433 16 No. 110 67 58 46 45 98 88 66 64 44 22		860 197 184 99 25 19 12 4 -5 -12 1383 1849 740 593 602 399 63 64 41 102 64 70	3.9.4.0.3.8.4.0.3.8.4.0.0.0.0.0.0.0.0.0.0.0.0.0.0.0.0.0.0	3 Lore 2 2 2 2 2 2 2 2 2 2 2 2 2 2 2 2 2 2 2	13 13 14 19 14 19 19 19 19 19 19 19 19 19 19	8 0 0 1 0 0 0 0 0 0 9 18 1 1 1 0 0 0 0 0 1 1 1 1 0 0 0 0 0 0	
Bell Dwyer Jones Roethlisbe Sanders Stephens- Redman Brown Cotchery Suisham Steelers Opponents REGS Brown Sanders Miller Cotchery Bell Jones Dwyer Johnson Paulson Wheaton Johnson Redman	Howlin	244 49 48 27 10 7 11 13 394 433 16 No. 110 67 58 46 45 98 88 66 64 44 22		860 197 184 99 25 19 12 4 -5 -12 1383 1849 Yds 593 399 63 64 41 102 64 70 14 20	3.9.4.0.0 3.8.4.0 3.8.0 3.8.0 3.8.4.0 3.8.4.0 3.8.4.0 3.8.0 3.8.0 3.8.0 3.8.0 3.8.0 3.8.0 3.8.0 3.8.0 3.8.0 3.	Lorente Market M	13 13 14 19 15 16 17 18 18 18 18 18 18 18 18 18 18	8 0 0 1 0 0 0 0 0 0 0 0 9 18 1 10 0 0 0 0 0 0 0 0 0 0 0 0 0 0 0 0	
Bell Dwyer Jones Roethlisbe Sanders Stephens- Redman Brown Cotchery Suisham Steelers Opponente Brown Sanders Miller Cotchery Bell Jones Dwyer Johnson Paulson Wheaton Johnson Redman Moye Stephens-	Howlin	244 49 48 27 11 1394 433 16 No. 110 67 58 46 45 98 88 86 66 44 42 22		860 197 184 99 25 19 12 4 4 1383 1849 740 593 602 399 63 64 41 102 64 70 14 20 11	3.5.4.0.3.8.4.0.3.8.4.0.0.0.0.0.0.0.0.0.0.0.0.0.0.0.0.0.0	Section Color Co	13 13 14 19 19 10 10 10 10 10 10 10 10 10 10	8 0 0 1 0 0 0 0 0 0 0 9 18 1 10 0 0 0 0 0 0 0 0 0 0 0 0 0 0 0 0	

0 5 0 5 0

0

377

329

0

4306 11.4 3751 11.4

0 0 0

21

81t

Roethlisberger

Gilbert

Steelers

Opponents

Cm	р%
64.	2%
100.	0%
100.	
64.: 57.:	
_	
	IN
Pts	
129	Clark
60	Allen
54 48	Polan
38	Timm
6	Allen
6	Gay Steel
6	Oppo
6	
6	PU
6	
6	McBri
379	Mesk
370	Roethl
	Steele
•	Орро
0,	PU
l-2	PU
	Brown
TD	Steel
8	Орро
0	KI
0	
1	Jones
0	Sande
0	Dwye
0	Whea
0	Stephe
0	Brown
9	Heyw
18	Palme
	Steel
TD	Орро
8	FΙ
6	17.1
1	
10	Suish
0	Steel
0	Oppo
0	Suish
0	(20G, (48G, (46G,
0	(466
0	Oppo
0	[22G,
1	(51N,
0	(286

	% TD	1			•	ack/L			Ratir	
mp' 4.2		Int 14		ong 67	5	42/2			etir 92	
0.0		0		30			0/0		118	
0.0	% 0	0		15			1/7		118	.8
1.3		14		67		43/2			92	
7.8	% 21	10		81t		34/:	198		82	.7
	INTER	CE	201	INS						
			No.	Yo		Avg	-		-	D
	Clark		NO. 2		0	25.0	D	ong 37	. '	0
	Allen		2		13	21.5		40t		1
	Polamalu		2	3	86	18.0		19t		1
	Timmons		2	2	6	13.0		23		0
	Allen		1		?7	27.0		27		0
	Gay		1		21	21.0		21t		1
	Steelers		10	20		20.3		40t		3
	Opponents		14	17	0	12.1		57		1
	PUNTI	NG								
		No.	Yds	Avg	N	let 1	ГВ	In	Lg	В
	McBriar		1652			5.0	3	13	70	1
	Mesko	34	1445	42.5	36	5.7	2	3	65	0
	Roethlisberge	er 1	28	28.0	28	3.0	0	1	28	0
	Steelers	75	3125	41.1		5.7	5	17	70	1
	Opponents	79	3397	43.0	35	5.8	8	22	61	0
	PUNT I	:14	URI	VS						
		Re			ds	Avg		Long	_	TD
	Brown				09	12.8		67	•	1
	Steelers	3	2 2	3 4	09	12.8	3	67	t	1
	Steelers Opponents				09 13	12.8		67 43		0
	Opponents	3	5 1	.6 3	13					
		3 FF	5 1	6 3 (U;1)	13 V <i>E</i>	8.9	9	43	3	0
	Opponents KICKO	3 FF N	5 1 REU o.	.6 3 (<i>U;</i> 1 Yds	13 V <i>S</i>	8.9 Avg	9	43	3	0 TD
	Opponents KICKO	3 FF N	RET 0.	.6 3 URI Yds 510	13 V <i>S</i>	8.9 Avg 2.2	9	43 ong 42	3	0 1 0 1 0 0
	Opponents KICKO Jones Sanders	3 FF N	REU o. 3 ! 0 :	.6 3 URI Yds 510 268	13 V <i>S</i>	8.9 Avg 2.2 6.8	9	43 ong 42 46	3	0 10 0 0
	Opponents KICKO Jones Sanders Dwyer	3 FF N	RET 0. :3 : 0 :4	(URI Yds 510 268 90	13 V <i>S</i>	Avg 2.2 6.8	9	43 ong 42 46 27	3	0 0 0 0
	Opponents KICKO Jones Sanders Dwyer Wheaton	3 FF N 2 1	RET 0. 3 ! 0 : 4 2	Yds 510 268 90 37	13 VS 2 2 2	Avg 2.2 6.8 2.5 8.5	9	42 46 27 25	3	0 10 0 0
	Opponents KICKO Jones Sanders Dwyer	3 FF N 2 1	RET 0. 3 ! 0 : 4 2	(URI Yds 510 268 90	13 2 2 2 1 2	Avg 2.2 6.8	9	43 ong 42 46 27	3	0 10 0 0 0
	Jones Sanders Dwyer Wheaton Stephens-Hou	3 FF N 2 1	REU o. 3 ! 0 : 4 2 1	Yds 510 268 90 37 25	13 2 2 2 1 2 1	8.9 Avg 2.2 6.8 2.5 8.5	9	43 ong 42 46 27 25 25	3	0 0 0 0 0
	Jones Sanders Dwyer Wheaton Stephens-Hot Brown	No. 22	REU O. 3 ! O 3 ! 1 1 1 1 1 1	Yds 510 268 90 37 25 16 11	13 2 2 2 1 1 1	Avg 2.2 6.8 2.5 8.5 5.0 6.0 1.0	9	43 42 46 27 25 25 16 11 5	3	0 0 0 0 0 0 0
	Opponents KICKO Jones Sanders Dwyer Wheaton Stephens-How Brown Heyward Palmer Steelers	3 FFF No. 2 1 1 1 1 1 1 1 1 1 1 1 1 1 1 1 1 1 1	RET 0. 23 1 1 1 1 1 1 1 1 1 1 1 1 1 1 1 1 1 1	Yds 510 268 90 37 25 16 11 5	13 VS 2 2 2 1 1 1	Avg 2.2.2 6.8 2.5 8.5 5.0 6.0 1.0 5.0 2.4	9	43 42 46 27 25 25 16 11 5 46	3	0 0 0 0 0 0 0 0
	Jones Sanders Dwyer Wheaton Stephens-How Brown Heyward Palmer	3 FFF No. 2 1 1 1 1 1 1 1 1 1 1 1 1 1 1 1 1 1 1	RET 0. 23 1 1 1 1 1 1 1 1 1 1 1 1 1 1 1 1 1 1	Yds 510 268 90 37 25 16 11	13 VS 2 2 2 1 1 1	Avg 2.2 6.8 2.5 8.5 5.0 6.0 1.0	9	43 42 46 27 25 25 16 11 5	3	0 0 0 0 0 0 0
	Opponents KICKO Jones Sanders Dwyer Wheaton Stephens-Hot Brown Heyward Palmer Steelers Opponents	No. 22 1 1 1 1 1 1 1 1 1 1 1 1 1 1 1 1 1 1	RET 0. 23 1 1 1 1 1 1 1 1 1 1 1 1 1 1 1 1 1 1	Yds 510 268 90 37 25 16 11 5	13 VS 2 2 2 1 1 1	Avg 2.2.2 6.8 2.5 8.5 5.0 6.0 1.0 5.0 2.4	9	43 42 46 27 25 25 16 11 5 46	3	0 0 0 0 0 0 0 0
	Opponents KICKO Jones Sanders Dwyer Wheaton Stephens-Hot Brown Heyward Palmer Steelers Opponents	3 FFF N. 2 1 1 wiling 4 5 GO 0	RET 00. 33 1 1 1 1 1 1 1 1 1 1 1 1 1 1 1 1 1 1	Yds 5510 2688 90 37 25 16 11 5	13 VS 2 2 2 2 1 1 1 1	8.9 Avg 2.2.2 66.8 2.5 8.5 5.0 6.0 1.0 5.0 2.4 2.3	Lo	43 90 ng 42 46 27 25 25 16 11 5 46 73	1	0 0 0 0 0 0 0 0 0
	Opponents KICKO Jones Sanders Dwyer Wheaton Stephens-Hot Brown Heyward Palmer Steelers Opponents	No. 22 1 1 1 1 1 1 1 1 1 1 1 1 1 1 1 1 1 1	REI REI 0	Yds 510 268 90 37 25 16 11 5	13 VS 2 2 2 2 1 1 2 2 2 2 1 1 2 2 2 2 3 1 1 1 1	8.9 Avg 2.2 2.6.8 2.5 8.5 6.0 1.0 5.0 2.4 2.3	Lo 40	43 42 46 27 25 25 16 11 5 46	5(0 0 0 0 0 0 0 0
	Opponents KTICKO Jones Sanders Dwyer Wheaton Stephens-Hou Brown Heyward Palmer Steelers Opponents FIELD	3 FFF N. 2 1 1 1 1 1 1 1 1 1 1 1 1 1 1 1 1 1 1	RET 1 1 1 1 1 1 1 1 1 1 1 1 1 1 1 1 1 1 1	Yds 5510 268 90 37 25 16 11 5 962 225	13 VS 2 2 2 2 1 1 1 1	8.9 Avg 2.2.2 6.6.8 2.5.5 8.5.0 6.0 1.0 5.0 2.4 2.3	La 40	43 42 46 27 25 25 16 11 5 46 73	500	0 0 0 0 0 0 0 0 0
	Opponents KTICKO Jones Sanders Dwyer Wheaton Stephens-Hon Brown Heyward Palmer Steelers Opponents FIELD Suisham	3 FF No. 2 1 1 1 1 1 1 1 1 1 1 1 1 1 1 1 1 1 1	RET 10	Yds 5510 268 90 37 25 16 11 5 9962 2225	13 VS 2 2 2 1 1 2 2 2 2 1 1 1 1 1 3 1 3 1 3 1	8.9 Avg (2.2 (6.8 (2.5 (8.5 (5.0) (6.0) 1.0 (5.0) 2.4 (2.3) (15 (15)	Lc 40	43 42 46 27 25 16 11 5 46 73	50 0	0 0 0 0 0 0 0 0 0 0
	Opponents KICKO Jones Sanders Dwyer Wheaton Stephens-Hov Brown Heyward Palmer Steelers Opponents FIELD Suisham Steelers Opponents Suisham: [2	33 FF No. 22 11.1 0/0.0 1.1 221G,;	RET 1 1 1 1 1 1 1 1 1 1 1 1 1 1 1 1 1 1 1	Yds 510 268 90 37 25 16 11 5 962 225 0-29 9/9 8/8 456,4	13 VS 2 2 2 2 1 2 1 1 2 2 30-13/10/55G)	8.9 Avg (2.2.2.6.6.8.2.5.8.5.5.0.6.0.1.0.5.0.2.4.2.3.39 (15.7.15.0.1.0.1.0.1.0.1.0.1.0.1.0.1.0.1.0.1.	40 8	43 ong 42 46 27 25 25 16 11 5 46 73 -49 8/8 8/8	56 0 0	0 0 0 0 0 0 0 0 0 0 0 0 0 0 0 0 0 0 0
	Opponents KICKO Jones Sanders Dwyer Wheaton Stephens-Hon Brown Heyward Palmer Steelers Opponents Suisham Steelers Opponents Suisham (206,346,3	33 FF No. 22 11 10 00 00 11 21G,;;	RET O O O O O O O O O O O O O	Yds Yds 5510 268 90 37 25 16 11 5 962 225 0-29 9/9 9/9 8/8 456,42 86,52	13 VS 2 2 2 2 1 1 2 2 30- 13/ 13/ 15G) 6,5	8.9 Avg (2.2) (6.8) (2.5) (8.5) (5.0) (6.0) (1.0) (5.0) (2.4) (2.3) (15) (15) (10) (15) (10)	40 8	43 ong 42 46 27 25 25 16 11 5 46 73 -49 8/8 8/8	56 0 0	0 0 0 0 0 0 0 0 0 0 0 0 0 0 0 0 0
	Opponents KICKO Jones Sanders Dwyer Wheaton Stephens-Hox Brown Heyward Palmer Steelers Opponents FIELD Suisham Steelers Opponents Suisham: [2 206,346,3 (486,276)[4 86,276][6 8000000000000000000000000000000000000	33 FFF N: 22 11 11 00 00 12 12 16,;;;46)((306)	RET O O O O O O O O O O O O O	Yds Yds 5510 268 90 37 25 16 11 5 962 225 9/9 9/9 8/8 456,4 86,52 316,2	13 VS 2 2 2 2 1 1 2 2 1 30- 13/ 15(6) 56(6) 56(3)	8.5 Avg (2.2 (6.8 (2.5 (8.5 (5.0 (6.0 (1.0 (5.0 (2.4 (2.3 (15 (15 (15 (10 (336)) (44)) (4 (2.6 (4) (4) (4) (4) (4) (4) (4) (4) (4) (4)	40 8 12G	43 42 46 27 25 16 11 5 46 73 -49 8/8 8/8 /10	50 0 0 1	0 0 0 0 0 0 0 0 0 0 0 0 0 0 0 0 0
	Opponents KICKO Jones Sanders Dwyer Wheaton Stephens-Hov Brown Heyward Palmer Steelers Opponents FIELD Suisham Steelers Opponents (206,346,3 (466,416,4	3 FF N. 2 1 1 1 5 60 0 0 4 6 0 1 2 1 3 0 6 0 1 3 0 6 1 3 0 6 1 3 1 3 1 3 1 3 1 3 1 3 1 3 1 3 1 3 1	RET Oo	Yds 510 268 90 37 25 16 11 5 962 225 0-29 9/9 9/9 8/8 456,4 86,52 316,2 326)(()	13 VS 2 2 2 1 1 2 2 1 30- 13/ 13/ 16/ 5G) 2(3G)	8.5 Avg (2.2 (6.8 (2.5 (8.5 (5.0) (6.0) (1.0) (5.0) (1	40 8 12G	43 42 46 27 25 16 11 5 46 73 -49 8/8 8/8 /10	50 0 0 1	0 0 0 0 0 0 0 0 0 0 0 0 0 0 0 0 0 0 0
	Opponents KICKO Jones Sanders Dwyer Wheaton Stephens-Hov Brown Heyward Palmer Steelers Opponents FIELD Suisham Steelers (206,346,3 (486,276)[(486,416,4) Opponents.	30 FF N. 22 1 1 1 1 1 1 1 1 1 1 1 1 1 1 1 1 1 1	RET O	Yds 510 268 90 37 25 16 11 5 962 225 0-29 9/9 9/9 8/8 456,4 86,52 316,2 326)(6)(32	13 VS 2 2 2 2 1 1 2 2 1 30- 13/ 10/ 5G) 5G,5 3G,4	8.5 Avg 2.2.2 6.6.8 2.2.5 8.5 6.0 1.0 5.0 2.4 2.3 (15 (15 (10 (336)) 4N)(4 (226) 4N,406,336)()	40 8 12G	43 42 46 27 25 16 11 5 46 73 -49 8/8 8/8 /10	50 0 0 1	0 0 0 0 0 0 0 0 0 0 0 0 0 0 0 0 0 0 0
	Opponents KICKO Jones Sanders Dwyer Wheaton Stephens-Hon Brown Heyward Palmer Steelers Opponents FIELD Suisham Steelers Opponents [206,346,3 [486,276][(466,416,4 Opponents (226,386,4	30 FF No. 22 11 11 11 11 11 11 11 11 11 11 11 11	RET 10. 13	Yds 510 268 90 37 25 16 11 5 8662 225 3-29 9/9 9/9 8/8 456,4 316,2 316,2 316,2 316,2 316,3 316,2 316,5 317 318 318 318 318 318 318 318 318	13 V/S 2 2 2 1 1 2 2 1 30- 13/ 13/ 5G) 5G,5 3G,4 8G,4 8G,4	8.9 Avg 2.2.2 6.6.8 2.2.5 8.5 6.0 1.0 5.0 2.4 2.3 (15 (10 (336) (44N) (4 (226) (4,406) (336) () (456)	40 8 12G)()	43 ong 42 46 27 25 25 16 11 5 46 73 -49 8/8 8/8 8/8 /10	50 0 0 1 416)	0 0 0 0 0 0 0 0 0 0 0 0 0 0 0 0 0 0 0
	Opponents KICKO Jones Sanders Dwyer Wheaton Stephens-Hox Brown Heyward Palmer Steelers Opponents Suisham Steelers Opponents Suisham: [4 206,346,3 (486,416,4 Opponents,4 51N,506,2	30 FF No. 22 11 11 11 11 11 11 11 11 11 11 11 11 1	RETURN 1	Yds 510 268 90 37 25 16 11 5 8662 225 0-29 9/9 8/8 456,4 86,5 2326)((32 86)((43 3),4 86,4	13 V/S 2 2 2 1 1 2 2 30- 13/ 10/ 5G,5 3G,4 8G,4 8G,4 8G,6 6G)((24)	8.9 Avg 2.2.2 6.6.8 6.2.5 8.5 5.0 6.0 1.0 5.0 2.4 2.3 39 (15 (10 (336)) 4N)(4 (226) 4N)(4 (226) 4N,406 (336)() 4,406 (336)() 4,56 (2.5)	40 8 126)() ,53	43 90 ng 42 46 27 25 16 11 5 46 73 -49 8/8 8/8 8/8 /10 N) (4	50 0 0 1 416)	0 0 0 0 0 0 0 0 0 0 0 0 0 0 0 0 0 0 0
	Opponents KICKO Jones Sanders Dwyer Wheaton Stephens-Hon Brown Heyward Palmer Steelers Opponents FIELD Suisham Steelers Opponents [206,346,3 [486,276][(466,416,4 Opponents (226,386,4	30FF No. 22 11 14 14 14 16 16 17 17 17 18 18 18 18 18 18 18 18 18 18 18 18 18	RETURN 1	Yds 5510 268 90 37 25 16 11 5 962 225 225 225 23 26,52 316,52	13 V/S 2 2 2 1 1 2 2 30- 13/ 10/ 5G,5 3G,4 8G,4 8G,4 8G,6 6G)((24)	8.9 Avg 2.2.2 6.6.8 6.2.5 8.5 5.0 6.0 1.0 5.0 2.4 2.3 39 (15 (10 (336)) 4N)(4 (226) 4N)(4 (226) 4N,406 (336)() 4,406 (336)() 4,56 (2.5)	40 8 126)() ,53	43 90 ng 42 46 27 25 16 11 5 46 73 -49 8/8 8/8 8/8 /10 N) (4	50 0 0 1 416)	0 0 0 0 0 0 0 0 0 0 0 0 0 0 0 0 0 0 0

2013 FINAL REGULAR-SEASON DEFENSIVE/SPECIAL TEAMS STATISTICS



					DEFEN	ISE		DEFENSE						4S	
Player	U	A	Tot	Sacks/Yds.	QP I	nt./Yards	PD	FF	FR	U	A	Tot	FF	FR	В
Timmons	105	50	155	3/24	11	2/26	2	1	1	0	0	0	0	0	(
Clark	80	22	102	0/0	0	2/50	2	0	1	0	0	0	0	0	-
Polamalu	64	21	85	2/5	0	2/36	12	5	1	0	0	0	0	0	
Gay	63	4	67	1/8	0	1/21t	9	2	0	0	0	0	0	0	
Taylor	53	13	66	0/0	0	0/0	13	0	0	0	0	0	0	0	
Williams	42	24	66	0/0	1	0/0	0	0	0	0	0	0	0	0	
Heyward	45	18	63	5/41	31	0/0	5	0	1	0	0	0	0	0	
Worilds	43	11	54	8/55	29	0/0	1	2	0	6	1	7	0	0	
C. Allen	44	7	51	0/0	0	2/43	14	0	0	2	0	2	0	0	
Jones	32	10	42	1/7	11	0/0	6	0	0	2	3	5	0	0	
W. Allen	26	7	33	0/0	0	1/27	1	1	1	2	0	2	0	0	
Woodley	28	13	41	5/29	17	0/0	2	1	1	0	0	0	0	0	
Hood	27	13	40	3/17	9	0/0	1	0	1	0	0	0	0	0	
Keisel	26	12	38	4/6	26	0/0	1	1	2	0	0	0	0	0	
McLendon	16	7	23	0/0	9	0/0	1	1	0	0	0	0	0	0	
Thomas	16	6	22	0/0	0	0/0	0	0	0	7	0	7	0	0	
Woods	15	5	20	2/6	5	0/0	1	0	0	0	0	0	0	0	
Wilson	4	5	9	0/0	1	0/0	0	0	0	3	2	5	0	0	
Foote	4	2	6	0/0	0	0/0	0	0	0	0	0	0	0	0	
Sylvester	6	1	7	0/0	0	0/0	0	0	0	1	3	4	0	0	
Golden	2	0	2	0/0	0	0/0	0	0	0	10	4	14	1	0	
Garvin	1	0	1	0/0	0	0/0	0	0	0	9	0	9	0	0	
Carter	1	0	1	0/0	1	0/0	0	0	1	3	1	4	0	0	
Cromartie-Sm	ith 1	0	1	0/0	0	0/0	0	0	0	1	0	1	0	0	
Blake	0	0	0	0/0	0	0/0	0	0	0	8	3	11	0	0	
C. Brown	0	0	0	0/0	0	0/0	0	0	0	6	1	7	0	0	
Johnson	0	0	0	0/0	0	0/0	0	0	0	6	1	7	0	0	
Suisham	0	0	0	0/0	0	0/0	0	0	0	6	1	7	1	0	
Wheaton	0	0	0	0/0	0	0/0	0	0	0	6	0	6	0	0	
Palmer	0	0	0	0/0	0	0/0	0	0	0	2	0	2	0	0	
Van Dyke	0	0	0	0/0	0	0/0	0	0	0	1	0	1	0	0	
Warren	0	0	0	0/0	0	0/0	0	0	0	0	1	1	0	0	
TOTALS	744	251	995	34/198	151	10/203	71	14	10	81	21	102	2	0	
OPPONENTS	634	300	934	43/289	64	14/170	70	12	10	66	23	89	0	2	

Steelers 2013 ATTENDANCE

ATTENDANCE AT HEINZ FIELD

The Steelers drew 458,489 fans to their eight home games during the 2013 season, averaging 57,311 per home game. Since Heinz Field opened in 2001, the Steelers have averaged at least 57,000 fans per game each season.

Pittsburgh had a season-high 62,295 fans in Week 7 versus Baltimore.

The Steelers have sold out 325 straight regular-season games at home, dating back to Nov. 5, 1972 versus Cincinnati.

Below are the Steelers' all-time home attendance figures since 1970:

ALL-TIME ATTENDANCE AT HEINZ FIELD

Year	R SEASON Games	Total Attendance	Avg.
1970	7	318,698	45,528
1971	7	323,812	46,259
1972	7	340,549	48,650
1973	8	377,351	47,169
1974	7	325,457	46,494
1975	7	341,205	48,744
1976	7	330,620	47,231
1977	7	337,156	48,165
1978	8	380,258	47,532
1979	8	391,931	48,991
1980	8	424,106	53,013
1981	8	420,964	52,621
1982	4	208,890	52,223
1983	8	462,587	57,823
1984	8	447,288	55,911
1985	8	436,069	54,509
1986	8	414,937	51,867
1987	7	353,402	50,586
1988	8	396,044	49,506
1989	8	383,494	47,937
1990	8	434,769	54,346
1991	8	406,935	50,867
1992	8	427,782	53,410
1993	8	440,927	55,116
1994	8	461,272	57,659
1995	8	455.913	56,989
1996	8	466,944	58,368
1997	8	462,532	57,817
1998	8	464,619	58,077
1999	8	416,618	52,077
2000	8	440,428	55,053
2001	8	499,191	62,399
2002	8	490,274	61,284
2003	8	477,584	59,698
2004	8	507,385	63,423
2005	8	507,434	63,429
2006	8	499,461	62,433
2007	8	496,675	62,084
2008	8	503,125	62,890
2009	8	507,882	63,458
2010	8	504,669	63,084
2011	8	504,279	63,035
2012	8	489,135	61,141
2013	8	458,489	57,311
-010	3	.55,765	31,311

BREAKDOWN OF 2013 ATTENDANCE

The Steelers drew an average of 57,311 fans to each home game in 2013. It marked the 20th time in the last 21 seasons and the 14th consecutive season that the Steelers have averaged more than 55,000 fans at each home game.

The Steelers continued to be one of the most popular road teams in 2013. Pittsburgh drew 567,283 fans on the road, an average of 70,910 fans per game.



2013 REGULAR-SEASON ATTENDANCE NUMBERS

Home	Road
1. Tennessee (61,585)	Cincinnati (64,585)
2. Chicago (61,575)	Minnesota (83,518) •
3. Baltimore (62,295)	N.Y. Jets (76,957)
4. Buffalo (60,406)	0akland (52,950)
5. Detroit (57,905)	New England (68,756)
6. Miami (52,489)	Cleveland (71,513)
7. Cincinnati (45,873)	Baltimore (71,005)
8. Cleveland (56,361)	Green Bay (77,999)

Game played at Wembley Stadium (London)

- Played four home games due to players' strike.
- Played seven home games due to players' strike.
- Inaugural season at Heinz Field.
- Team Record

Steelers

•TOP TEN

Home Crowds in Steelers History

The Steelers set the single-game home attendance record (66,662) in the 2010 AFC Championship Game against the New York Jets.

The Steelers overall attendance record at Three Rivers Stadium was 61,545 during the 1994 AFC Championship Game (Jan. 15, 1995) versus the San Diego Chargers. Pittsburgh's top regular-season attendance figure at Three Rivers was 60,808 on Dec. 18, 1994, versus the Cleveland Browns.

	Date	Opponent	Attendance
1.	Jan. 23, 2011	New York Jets	66,662
2.	Oct. 25, 2009	Minnesota	65,597
3.	Jan. 18, 2009	Baltimore*	65,350
4.	Nov. 15, 2009	Cincinnati	65,392
5.	Jan. 23, 2005	New England*	65,242
6.	Oct. 17, 2010	Cleveland	65,168
7.	Sept. 10, 2009	Tennessee	65,110
8.	Oct. 26, 2008	N.Y. Giants	64,991
9.	Nov. 21, 2010	Oakland	64,987
10.	Nov. 7, 2004	Philadelphia	64,975

^{*} Playoff Game

vs. New England* 1/23/05



vs. Cincinnati 11/15/09



vs. Baltimore* 1/18/09



vs. Minnesota 10/25/09







2





SEPTEMBER 8, 2013 HEINZ FIELD (61,585)



PITTSBURGH — The Steelers lost their 2013 home opener to the Tennessee Titans, 16-9. It marked the Steelers first home-opening loss since the 2002 season.

On the opening kickoff, Titans RB Darius Reynaud fielded the ball just outside the goal line, and then took a knee into the end zone for a safety. It marked the first time that there was a safety on the opening kickoff since September 18, 1988 (New York Giants vs. Dallas Cowboys).

Midway through the second quarter, QB Ben Roethlisberger's pass to WR Emmanuel Sanders was picked off by CB Alterraun Verner. Tennessee then went 49 yards on 12 plays on a drive that took up almost seven minutes of clock time. RB Jackie Battle scored on a three-yard run to cap off the drive and give the Titans a 7-2 lead.

Late in the third quarter, K Rob Bironas connected on a 26-yard field goal to give the Titans a 10-2 lead. Bironas made a 44-yard field goal midway through the fourth quarter to extend Tennessee's lead, 13-2. And with less than four minutes remaining in the game, Bironas connected on a 27-yard field goal to give the Titans a 16-2 lead.

Late in the game, Roethlisberger led the team on a nine-play, 75-yard drive that was capped off with a fouryard touchdown pass to WR Jerricho Cotchery. On the drive, Roethlisberger surpassed 30,000 passing yards to become just the 35th quarterback in NFL history to throw for at least 30,000 yards.

Despite the loss, the Steelers' defense held its opponent to less than 17 points for the ninth-consecutive home opener. Dating back to last season, this marked the seventh game in a row where the Steelers' defense did not allow a single touchdown in the first quarter of a game.

GAM	SAME SUMMARY											
-///		1	2	3	4	F						
Titans	[1-0]	0	7	3	6	16						
STEELE	RS (0-	-1) 2	0	0	7	9						
TEAM	Q	TIME	PLAY					DRIVE	SCORE			
PIT	1	14:57	Reynaud	tackled in e	nd zone fo	r a safety		-;-	2-0			
TEN	2	0:44	Battle 3-y	d. run (Biro	nas kick)			12-49; 6:48	2-7			
TEN	3	4:29	Bironas 2	6-yd. FG				11-37; 5:52	2-10			
TEN	4	6:01	Bironas 4	4-yd. FG				11-62; 6:19	2-13			
TEN	4	3:53	Bironas 2	7-yd. FG				4-8; 1:00	2-16			
PIT	4	1:23	Cotchery	4-yd. pass	from Roeth	lisberger (S	uisham kick)	9-75; 2:30	9-16			

	Titans	Steelers
1st Downs	17 (10-6-1)	14 (0-13-1)
3rd Downs	6-15 (40%)	4-13 (31%)
4th Downs	1-1 (100%)	1-1 (100%)
Total Net Yards	229	195
Plays-Avg.	63-3.6	53-3.7
Rushing Yards	112	32
Rush AttAvg.	42-2.7	15-2.1
Passing Yards	117	163
AttCompInt.	20-11-0	33-21-1
Sacks By	5-28	1-8
Punts-Avg.	5-41.6	7-44.1
Penalties	6-60	4-47
Fumbles-Lost	1-0	2-1
Time of Poss.	34:01	25:59

INDIVIDUAL STATISTICS

RUSHING: Ten. - C. Johnson 25-70; Battle 8-21, 1 TD; Greene 4-18; Locker 5-3. Pit. - Stephens-Howling 6-19; Redman 8-9;

A. Brown 1-4.

PASSING: Ten. - Locker 20-11-0, 125. Pit. - Roethlisberger 33-21-1, 191, 1 TD.

RECEIVING: Ten. - Washington 4-46; Walker 3-40; Wright 2-11; Britt 1-15; Williams 1-13. Pit. - Sanders 7-57; A. Brown 5-71; Cotchery 4-34, 1 TD; Stephens-Howling 2-11; Redman 2-7; D. Johnson 1-11.

STEELERS HISTORY

Game 2







CINCINNATI — The Steelers lost their AFC North opener, 20-10, to the Cincinnati Bengals at Paul Brown Stadium.

Pittsburgh scored on their second drive of the game, thanks in large part to WR Antonio Brown's 40-yard punt return, which set the Steelers up in Bengals' territory. K Shaun Suisham connected on a 44-yard field goal to give Pittsburgh a 3-0 lead.

Midway through the first quarter, the Steelers marched into Bengals' territory. QB Ben Roethlisberger found TE David Paulson for a 34-yard completion but Paulson fumbled the football before he was down. Cincinnati then took over and QB Andy Dalton led the team on a five-play, 87-yard drive that was capped off by RB Giovani Bernard's seven-yard touchdown run.

Early in the second quarter, Cincinnati extended their lead, 10-3, on K Mike Nugent's 41-yard field goal. Later in the quarter, WR Emmanuel Sanders had a 43-yard reception that went to the Bengals' one-yard line. On the very next play, Roethlisberger found WR Derek Moye for a one-yard score. It marked Moye's first career reception. The teams went into halftime tied 10-10.

Early in the third quarter, Dalton connected with Bernard on a 27-yard touchdown to give the Bengals a 17-10 lead. Dalton finished with a game-high 280 passing yards. Early in the fourth quarter, Nugent connected on a 25-yard field goal to give Cincinnati the decisive 20-10 victory.

For the 16th straight game (including postseason), Roethlisberger has thrown at least one touchdown pass, which is a career-best.

GAME	GAME SUMMARY											
		1	2	3	4	F						
STEELER	RS (0-	2) 3	7	0	0	10						
Bengals	s (1-1)	7	3	7	3	20						
TEAM	Q	TIME	PLAY					DRIVE	SCORE			
PIT	1	10:42	Suisham	44-yd. FG				4-8; 1:26	3-0			
CIN	1	0:57	Bernard 7	-yd. run (N	gent kick)			5-87; 2:25	3-7			
CIN	2	13:16	Nugent 4	1-yd. FG				8-35; 1:45	3-10			
PIT	2	1:54	Moye 1-y	d. pass fron	n Roethlisb	erger (Sui	sham kick)	5-65; 2:19	10-10			
CIN	3	6:08	Bernard 2	?7-yd. pass	from Dalto	n (Nugent	kick)	8-78; 5:08	10-17			
CIN	4	7:51	Nugent 2	5-yd. FG				14-57; 6:51	10-20			

TEAM STATISTICS		
	Steelers	Bengals
1st Downs	14 (2-11-1)	22 (8-12-2)
3rd Downs	3-12 (25%)	7-17 (41%)
4th Downs	0-0 (0%)	0-1 (0%)
Total Net Yards	278	407
Plays-Avg.	55-5.1	79-5.2
Rushing Yards	44	127
Rush AttAvg.	16-2.8	34-3.7
Passing Yards	234	280
AttCompInt.	37-20-1	45-25-0
Sacks By	0-0	2-17
Punts-Avg.	7-46.6	7-46.6
Penalties	3-29	9-84
Fumbles-Lost	1-1	0-0
Time of Poss.	24:26	35:34

INDIVIDUAL STATISTICS

RUSHING: Pit. - F. Jones 10-37; Roethlisberger 1-6; Redman 3-4; Dwyer 1-2; Cotchery 1-(-5). Cin. - Green-Ellis 22-75; Bernard 8-38, 1 TD; Dalton 3-10; Sanu 1-4.

PASSING: Pit. - Roethlisberger 37-20-1, 251, 1 TD. Cin. - Dalton 45-25-0, 280, 1 TD.

RECEIVING: Pit. - Brown 6-57; Sanders 5-78; Cotchery 3-59; Paulson 3-49; Redman 2-7; Moye 1-1, 1 TD. Cin. - Gresham 6-66; Green 6-41; Sanu 5-40; Eifert 3-66; M. Jones 3-35; Bernard 1-27, 1 TD; Green-Ellis 1-5.





SEPTEMBER 22, 2013 HEINZ FIELD (61,575)



PITTSBURGH — The Steelers could not overcome a 21-point first-half deficit and lost to the Chicago Bears, 40-23, at Heinz Field.

Chicago raced out to a 17-0 lead by the end of the first quarter. K Robbie Gould connected on a 47-yarder on the Bears' opening drive of the game. On the Steelers' first possession, QB Ben Roethlisberger was sacked and stripped by LB D.J. Williams and the Bears took over at the Steelers' 17-yard line. Four plays later, RB Matt Forte scored on a five-yard run to increase Chicago's lead, 10-0. After forcing Pittsburgh to punt, Forte had a 55-yard run to the Steelers' five-yard line. Five plays later, RB Michael Bush scored on a one-yard run to increase the Bears lead, 17-0.

K Shaun Suisham connected on a 27-yard field goal early in the second quarter to cut the lead 17-3. But on the Steelers' next drive, Roethlisberger was picked off by CB Major Wright, who returned it 38 yards for a touchdown to give the Bears a 24-3 lead. Pittsburgh cut the lead to 14 heading into the half after Roethlisberger found WR Antonio Brown for a 33-yard touchdown midway through the second quarter.

Gould connected on a 32-yard field goal early in the third quarter to increase the Bears' lead 27-10. The Steelers then scored 13 unanswered points. Suisham connected on a 36-yard field goal midway through the third quarter, and Brown recorded his second receiving touchdown on the night, a 21-yarder, to pull the team within a touchdown, 27-20.

Early in the fourth quarter, Suisham nailed a 44-yarder to cut the lead 27-23. But it would be the closest the Steelers would get. QB Jay Cutler found WR Earl Bennett for a 17-yard touchdown to give the Bears a 34-23 lead. And with less than four minutes in the game, DE Julius Peppers caught a Roethlisberger fumble and returned it 42 yards for a score to give Chicago the decisive 40-23 victory.

		1	2	3	4	F			
Bears (3-0)	17	7	3	13	40			
STEELE	RS (0-	-3) 0	10	10	3	23			
TEAM	Q	TIME	PLAY					DRIVE	SCORE
CHI	1	8:02	Gould 47	-yd. FG				13-51; 6:58	0-3
CHI	1	5:05	Forte 5-y	d. run (Gou	ld kick)			4-17; 1:37	0-10
CHI	1	2:01	Bush 1-y	d. run (Gou	ld kick)			5-60; 1:56	0-17
PIT	2	13:36	Suisham	27-yd. FG				9-71; 3:25	3-17
CHI	2	8:57	Wright 38	3-yd. INT ret	urn (Gould	kick)		-;-	3-24
PIT	2	6:27	Brown 33	3-yd. pass f	rom Roethl	isberger (Su	isham kick)	6-75; 2:30	10-24
CHI	3	10:54	Gould 32	-yd. FG				6-14; 3:23	10-27
PIT	3	5:38	Suisham	36-yd. FG				10-62; 5:16	13-27
PIT	3	1:50	Brown 33	3-yd. pass f	rom Roethl	isberger (Su	isham kick)	3-69; 1:30	20-27
PIT	4	10:38	Suisham	44-yd. FG				11-52; 4:31	23-27
CHI	4	5:48	Bennett	17-yd. pass	from Cutle	r (Gould kicl]	9-74; 4:50	23-34
CHI	4	3:57	Peppers	42-yd. fuml	ole return (kick blocked)	-;-	23-40

TEAM STATISTICS		
	Bears	Steelers
1st Downs	15 (6-7-2)	21 (5-15-1)
3rd Downs	5-15 (33%)	3-11 (27%)
4th Downs	1-1 (100%)	0-1 (0%)
Total Net Yards	258	459
Plays-Avg.	60-4.3	65-7.1
Rushing Yards	107	80
Rush AttAvg.	28-3.8	21-3.8
Passing Yards	154	379
AttCompInt.	30-20-0	41-26-2
Sacks By	3-27	2-8
Punts-Avg.	6-47.0	2-29.5
Penalties	3-25	6-59
Fumbles-Lost	1-0	4-3
Time of Poss.	31:36	28:24

INDIVIDUAL STATISTICS

RUSHING: Chi. - Forte 16-87, 1 TD; Cutler 4-11; Bush 8-9, 1 TD. Pit. - Dwyer 12-39; F. Jones 7-34; Roethlisberger 2-7.

PASSING: Chi. - Cutler 30-20-0, 159, 1 TD

Pit. - Roethlisberger 41-26-2,406, 2 TD.

RECEIVING: Chi. - Jeffery 7-51; Marshall 5-52; Forte 4-24;

E. Bennett 2-22, 1 TD; M. Bennett 2-10. Pit. - Brown 9-196, 2 TD; Sanders 4-39; Cotchery 3-52; Miller 3-35; D. Johnson 2-51; F. Jones 2-13; Dwyer 1-9;

Paulson 1-6; W. Johnson 1-5.









LONDON - Pittsburgh fell short in its attempt to rally from a 17-point second-half deficit and lost to the Minnesota Vikings, 34-27, at Wembley Stadium.

The Vikings scored 10 points in the first seven minutes of the game. K Blair Walsh connected on a 54-yard field goal to give Minnesota a 3-0 lead, and on the Vikings next drive, QB Matt Cassel found WR Greg Jennings for a 70-yard touchdown pass to extend the lead, 10-0.

On the Steelers' ensuing drive, QB Ben Roethlisberger led the team on an eight-play, 75-yard drive that was capped off by an eight-yard rushing touchdown by rookie RB Le'Veon Bell. On the Vikings' next drive, RB Adrian Peterson scored on a 60-yard touchdown run to extend Minnesota's lead to 17-7.

K Shaun Suisham made a 26-yard field goal late in the second quarter to cut the lead, 17-10. Walsh made a 37-yarder with less than 40 seconds remaining in the half to give Minnesota a 20-10 lead at halftime.

Early in the third quarter, Bell scored on a one-yard run to cut the lead, 20-17. Peterson, though, would score again, this time on a seven-yard run, to give the Vikings a 10-point advantage, 27-17.

Roethlisberger was picked off by LB Chad Greenway midway through the third quarter which set the Vikings up in Steelers' territory. Two plays later, Cassel found Jennings again for a touchdown to give the Vikings a 17-point lead, 34-17.

Early in the fourth quarter, Roethlisberger connected with WR Jerricho Cotchery for a 15-yard touchdown to cut the lead, 34-24. Suisham made a 28-yarder with less than four minutes to play to cut the lead 34-27.

Pittsburgh had one final chance to tie the game. Roethlisberger led the team to the Vikings' six yard line but was sacked and stripped on third-and-goal, which sealed the game for Minnesota.

GAM	E SUN	IMARY							
		1	2	3	4	F			
STEELE	STEELERS (0-4) 7		3	7	10	27			
Vikings	(1-3)	10	10	14	0	34			
TEAM	Q	TIME	PLAY					DRIVE	SCORE
MIN	1	12:08	Walsh 54	-yd. FG				9-47; 2:52	0-3
MIN	1	8:06	Jennings	70-yd. pas	s from Cass	sel (Wals	sh kick)	3-76; 0:56	0-10
PIT	1	4:02	Bell 8-yd	. run (Suish	am kick)			8-75; 4:04	7-10
MIN	2	12:42	Peterson	60-yd. run	(Walsh kick	()		1-60; 0:10	7-17
PIT	2	3:39	Suisham	26-yd. FG				15-78; 9:03	10-17
MIN	2	0:39	Walsh 37	-yd. FG				8-47; 3:00	10-20
PIT	3	11:28	Bell 1-yd	run (Suish	am kick)			6-80; 3:32	17-20
MIN	3	7:52	Peterson	7-yd. run (\	Valsh kick)			6-75; 3:36	17-27
MIN	3	5:11	Jennings	16-yd. pas	s from Cass	sel (Wals	sh kick)	2-37; 0:27	17-34
PIT	4	12:42	Cotchery	15-yd. pas	s from Roet	thlisberg	er (Suisham kick)	9-77; 3:13	24-34
PIT	4	3:37	Suisham	28-yd. FG				9-54; 3:12	27-34

TEAM STATISTICS		
	Steelers	Vikings
1st Downs	29 (5-21-3)	16 (7-7-2)
3rd Downs	8-15 (53%)	4-11 (36%)
4th Downs	0-0 (0%)	0-0 (0%)
Total Net Yards	434	393
Plays-Avg.	77-5.6	51-7.7
Rushing Yards	77	145
Rush AttAvg.	21-3.7	25-5.8
Passing Yards	357	248
AttCompInt.	51-36-1	25-15-0
Sacks By	1-0	5-26
Punts-Avg.	4-35.8	4-41.8
Penalties	4-50	5-89
Fumbles-Lost	1-1	1-0
Time of Poss.	36:27	23:33

INDIVIDUAL STATISTICS

RUSHING: Pit. - Bell 16-57, 2 TD; A. Brown 1-10; Dwyer 2-7; F. Jones 2-3.

Min. - Peterson 23-140, 2 TD; Cassel 2-5.

PASSING: Pit. - Roethlisberger 51-36-1, 383, 1 TD. Min. - Cassel 25-16-0, 248, 2 TD.

RECEIVING: Pit. - A. Brown 12-88; Miller 6-70; Cotchery 5-103, 1 TD; Sanders 4-57; Bell 4-27; Wheaton 3-26; D. Johnson 1-8; F. Jones 1-4.

Min. - Simpson 7-124; Jennings 3-92, 2 TD; Rudolph 2-6; Patterson 1-9; Gerhart 1-7; Wright 1-6; Carlson 1-4.





OCTOBER 13, 2013 METLIFE STADIUM (76,957)



EAST RUTHERFORD, N.J. — The Steelers beat the New York Jets. 19-6, at MetLife Stadium for the franchise's 600th win. The Steelers became just the fourth team in NFL history, and first AFC team, to accomplish that milestone.

K Nick Folk gave the Jets a 3-0 lead late in the first quarter when he connected on a 25-yard field goal. Pittsburgh, though, would score on its next three possessions with help from K Shaun Suisham. Suisham nailed a 46-yarder, a 33-yarder and then a 48-yarder with less than a minute remaining in the half to give the Steelers a 9-3 lead. Folk responded with his 39-yarder with two seconds left in the second quarter. The Steelers went into halftime with a 9-6 lead.

On Pittsburgh's first drive of the second half, the team faced a third-and-one at its 45-yard line. QB Ben Roethlisberger's play action fake froze the Jets' defense, and WR Emmanuel Sanders was wide open in the middle of the field. Sanders hauled in a 55-yard touchdown, his longest career reception, and the Steelers extended their lead to 16-6.

New York drove to the Steelers' 23-yard line on their ensuing possession, but QB Geno Smith's throw was intercepted by S Ryan Clark. It marked Clark's 14th career interception. Suisham connected on his fourth field goal of the game, this one from 32 yards out to give the Steelers the decisive 19-6 win. The Jets drove into Steelers' territory late in the game, but Smith was intercepted near the goal line by LB Lawrence Timmons.

The Steelers' defense recorded season highs in sacks (3) and takeaways (2). The defense also held the Jets to 3-of-11 (27%) on third-down conversions.

GAM	E SUI	MMARY							
		1	2	3	4	F			
STEELE	RS (1-	4) 0	9	7	3	19			
Jets (3	-3)	3	3	0	0	6			
TEAM	Q	TIME	PLAY					DRIVE	SCORE
NYJ	1	3:25	Folk 25-y	d. FG				9-38; 5:39	0-3
PIT	2	12:07	Suisham	46-yd. FG				10-52; 6:18	3-3
PIT	2	5:25	Suisham	33-yd. FG				9-67; 4:43	6-3
PIT	2	0:45	Suisham	48-yd. FG				8-35; 3:18	9-3
NYJ	2	0:02	Folk 39-y	d. FG				7-51; 0:43	9-6
PIT	3	12:30	Sanders 5	55-yd. pass	from Roet	hlisberge	(Suisham kick)	3-64; 1:31	16-6
PIT	4	12:09	Suisham	32-yd. FG				12-65; 7:02	19-6

TEAM STATISTICS		
	Steelers	Jets
1st Downs	16 (3-11-2)	18 (4-14-0)
3rd Downs	6-16 (38%)	3-11 (27%)
4th Downs	0-0 (0%)	0-0 (0%)
Total Net Yards	328	267
Plays-Avg.	61-5.4	57-4.7
Rushing Yards	73	83
Rush AttAvg.	26-2.8	20-4.2
Passing Yards	255	184
AttCompInt.	31-24-0	34-19-2
Sacks By	3-17	4-24
Punts-Avg.	6-45.5	7-44.6
Penalties	7-49	5-60
Fumbles-Lost	1-0	1-0
Time of Poss.	35:49	24:11

INDIVIDUAL STATISTICS

RUSHING: Pit. - Bell 16-34; F. Jones 5-18; Roethlisberger 2-11; Dwyer 3-10.

> NYJ - Powell 9-30; Goodson 4-29; Ivory 4-16; Smith 3-8.

PASSING: Pit. - Roethlisberger 30-23-0, 264, 1 TD; A. Brown 1-1-0, 15.

NYJ - Smith 34-19-2, 201.

RECEIVING: Pit. - A. Brown 9-86; Miller 6-84; Sanders 3-70, 1 TD; Bell 3-22; W. Johnson 2-2; F. Jones 1-15.

NYJ - Gates 5-36; Cumberland 4-59; Hill 3-46; Powell 3-20; Kerley 2-19; Nelson 1-11; Goodson 1-10.





OCTOBER 20, 2013 HEINZ FIELD (62,295)



PITTSBURGH — K Shaun Suisham connected on a 42-yard field goal as time expired to give the Steelers a 19-16 victory over division rival, the Baltimore Ravens.

Pittsburgh scored first midway through the first guarter. QB Ben Roethlisberger led the team on a 10-play, 60-yard drive that was capped off by a three-yard shovel pass to TE Heath Miller. The touchdown was the 40th in Miller's career, as he became just the fifth player in team history to record at least 40 receiving touchdowns.

Baltimore's K Justin Tucker made a 46-yard field goal near the end of the first quarter to cut the lead, 7-3. Suisham connected on his first field goal of the game, a 34-yarder, early in the second quarter to increase

Pittsburgh's lead, 10-3. Right before halftime, Tucker connected from 38 yards out, and the Steelers went into halftime with a 10-6 lead.

The only points in the third quarter came from Suisham, as he made a 28-yard field goal late in the period to increase the Steelers lead, 13-6. Both teams exchanged field goals, as Tucker made a 32-yarder early in the fourth quarter and then Suisham followed it up with a 38-yarder.

With Pittsburgh leading 16-9, the Ravens started at their own 27-yard line. QB Joe Flacco led the team on a 16-play, 73-yard drive that took up eight minutes of clock time. Flacco found TE Dallas Clark for a one-yard score to tie the game, 16-16.

But Roethlisberger had more than enough time to lead his team down the field. Roethlisberger led the group 39 yards to set up Suisham's game-winning kick. It marked the 28th time during the regular season that Roethlisberger led the team to victory when facing a fourth-quarter deficit or tie.

GAM	E SUI	UMARY							
		1	2	3	4	F			
Ravens	(3-4)	3	3	0	10	16			
STEELE	RS (2-	4) 7	3	3	6	19			
TEAM	Q	TIME	PLAY					DRIVE	SCORE
PIT	1	5:24	Miller 3-y	ıd. pass fror	n Roethlisl	erger (Su	uisham kick)	10-60; 6:05	7-0
BAL	1	0:05	Tucker 46	S-yd. FG				10-49; 5:19	7-3
PIT	2	9:59	Suisham	34-yd. FG				9-44; 5:06	10-3
BAL	2	0:08	Tucker 38	3-yd. FG				5-18; 0:31	10-6
PIT	3	2:56	Suisham	28-yd. FG				13-70; 8:03	13-6
BAL	4	13:04	Tucker 32	2-yd. FG				12-66; 4:52	13-9
PIT	4	9:59	Suisham	38-yd. FG				6-18; 3:05	16-9
BAL	4	1:58	Clark 1-ye	d. pass from	n Flacco (Tu	ıcker kick	()	16-73; 8:01	16-16
PIT	4	0:00	Suisham	42-ud. FG				7-39: 1:58	19-16

TEAM STATISTICS		
	Ravens	Steelers
1st Downs	19 (7-10-2)	17 (7-7-3)
3rd Downs	7-14 (50%)	7-12 (58%)
4th Downs	1-1 (100%)	0-0 (0%)
Total Net Yards	287	286
Plays-Avg.	61-4.7	55-5.2
Rushing Yards	82	141
Rush AttAvg.	26-3.2	29-4.9
Passing Yards	205	145
AttCompInt.	34-24-0	23-17-0
Sacks By	3-15	1-10
Punts-Avg.	3-42.0	1-36.0
Penalties	9-67	7-50
Fumbles-Lost	1-0	1-1
Time of Poss.	28:59	31:01

INDIVIDUAL STATISTICS

RUSHING: Bal. - Rice 15-45; Flacco 2-14; Pierce 6-13; Leach 3-10

> Pit. - Bell 19-93; Roethlisberger 3-25; F. Jones 5-16; Dwyer 1-4; A. Brown 1-3.

PASSING: Bal. - 34-24-0, 215, 1 TD.

Pit. - Roethlisberger 23-17-0, 160, 1 TD.

RECEIVING: Bal. - J. Jones 4-32; Rice 4-27; M. Brown 4-22; T. Smith 3-61; Clark 3-9, 1 TD; Doss 2-35; Dickson 2-17; Pierce 1-9; Leach 1-3.

Pit. - A. Brown 6-50; Cotchery 4-41; Miller 2-17, 1 TD; Moye 1-19; Paulson 1-17; Sanders 1-7; Bell 1-6; F. Jones 1-3.





OCTOBER 27, 2013 0.C0 COLISEUM (52,950)



OAKLAND - The Steelers could not erase an 18-point first-half deficit and lost to the Oakland Raiders, 21-18, at the O.co Coliseum.

On the Raiders first play of the game, QB Terrelle Pryor faked a handoff to RB Darren McFadden, and then ran 93 yards for a touchdown to give Oakland an early 7-0 lead. P Zoltan Mesko's attempt was blocked midway through the first quarter, which set Oakland up at the Steelers' 26-yard line. Five plays later, McFadden scored on a seven-yard run to give the Raiders a 14-0 lead.

Late in the first quarter, S Troy Polamalu picked off Pryor and returned it to the Raiders' 48-yard line. K Shaun Suisham capped off the ensuing drive with a 47-yard

field goal to cut the lead, 14-3. The Raiders scored their final points of the game after the two-minute warning when McFadden scored on a four-yard run to give the Raiders a 21-3 lead at halftime.

Neither team scored in the third quarter. Early in the fourth quarter, DE Brett Keisel recovered an Oakland fumble that was forced by LB Lawrence Timmons, and three plays later QB Ben Roethlisberger found WR Emmanuel Sanders for a nine-yard touchdown to cut the lead, 21-10.

With 1:27 left in the game, RB Le'Veon Bell scored on a two-yard run, and Sanders scored on a two-point conversion to cut the lead, 21-18. The Steelers attempted an onside kick but it was recovered by the Raiders.

Despite the loss, the Steelers defense forced a season-high three turnovers and held their opponents to a season-low 82 net passing yards.

GAM	GAME SUMMARY									
		1	2	3	4	F				
STEELE	RS (2-	5) 0	3	0	15	18				
Raiders	(3-4	14	7	0	0	21				
TEAM	Q	TIME	PLAY					DRIVE	SCORE	
OAK	1	14:41	Pryor 93-	yd. run (Ja	nikowski ki	ick)		1-93; 0:19	0-7	
OAK	1	7:28	McFaddei	n 7-yd. run	(Janikowsl	ki kick)		5-26; 6:36	0-14	
PIT	2	14:14	Suisham	47-yd. FG				5-19; 2:44	3-14	
OAK	2	1:55	McFadde	n 4-yd. run	(Janikows	ki kick)		11-72; 6:05	3-21	
PIT	4	12:11	Sanders 9	-yd. pass	from Roeth	lisberger	(Suisham kick)	3-11; 0:55	10-21	
PIT	4	1:24	Bell 2-yd.	run (Sand	ers run)			12-83; 2:58	18-21	

TEAM STATISTICS	6	
	Steelers	Raiders
1st Downs	20 (5-13-1)	13 (8-5-0)
3rd Downs	4-15 (27%)	5-14 (36%)
4th Downs	0-0 (0%)	0-0 (0%)
Total Net Yards	276	279
Plays-Avg.	69-4.0	59-4.7
Rushing Yards	35	197
Rush AttAvg.	19-1.8	38-5.2
Passing Yards	241	82
AttCompInt.	45-29-2	19-10-2
Sacks By	2-6	5-34
Punts-Avg.	7-42.7	8-46.5
Penalties	3-12	6-39
Fumbles-Lost	0-0	2-1
Time of Poss.	29:59	30:01

INDIVIDUAL STATISTICS

RUSHING: Pit. - Bell 13-24, 1 TD; Dwyer 3-9; A. Brown 1-2; Roethlisberger 1-1; F. Jones 1-(-1).

Oak. - Pryor 9-106, 1 TD; McFadden 24-73, 2 TD; Reece 3-10; Jennings 2-8.

PASSING: Pit. - Roethlisberger 45-29-2, 275, 1 TD. Oak. - Pryor 19-10-2, 88.

RECEIVING: Pit. - A. Brown 9-82; Sanders 7-88, 1 TD; Bell 5-27; Cotcheru 3-39: Miller 3-19: F. Jones 2-20.

Oak. - Streater 4-45; Moore 2-32; McFadden 2-5; Mastrud 1-9; Ford 1-(-3)





NOVEMBER 3, 2013 GILLETTE STADIUM (68,756)



FOXBOROUGH, Mass. — The Steelers fell to the New England Patriots, 55-31, at Gillette Stadium.

New England scored the first 14 points of the contest, with both touchdowns coming on passes. Late in the first quarter, QB Tom Brady found WR Danny Amendola for a 34-yard score, and early in the second quarter, he found TE Rob Gronkowski for a 19-yard touchdown.

K Shaun Suisham's 30-yard field goal midway through the second quarter gave the Steelers their first three points of the game. Late in the second quarter, K Stephen Gostkowski's 20-yard field goal extended the Patriots' lead, 17-3.

Right after the two-minute warning, QB Ben Roethlisberger found WR Antonio Brown for a 27-yard touchdown pass to pull within a touchdown, 17-10. But New England marched 77 yards on nine plays on their ensuing drive to extend their lead to 24-10 at halftime.

Pittsburgh scored 14 straight points after halftime. The first score was set up when S Troy Polamalu forced a fumble that was recovered by LB LaMarr Woodley. Five plays later, Roethlisberger found WR Jerricho Cotchery for a 20-yard score. And early in the third quarter, Roethlisberger and Cotchery hooked up again for an eight-yard touchdown to tie the game, 24-24.

New England would outscore the Steelers 31-7 the rest of the game. Gostkowski made a 32-yard field goal, Brady and WR Aaron Dobson connected on a 17-yard touchdown and RB Stevan Ridley scored on a five-yard run to extend the lead, 41-24. Roethlisberger and Cotchery connected again for a six-yard score to cut the lead, 41-31, but it would be the closest the Steelers would get.

Brady and Dobson connected for an 81-yard touchdown pass, and RB LaGarrette Blount scored on a five-yard run to give New England the 55-31 victory.

GAM	E SUN	IMARY								
		1	2	3	4	F				
STEELE	RS (2-6	6) 0	10	14	7	31				
Patriots	s (7-2)	7	17	3	28	55				
TEAM	Q	TIME	PLAY						DRIVE	SCORE
NE	1	4:00	Amedno	la 34-yd. pa	ss from Bra	idy (Gostko	wski kick)		1-34; 0:06	0-7
NE	2	10:30	Gronkow	/ski 19-yd.	oass from B	rady (Gostl	(owski kick)		6-67; 2:06	0-14
PIT	2	7:36	Suisham	30-yd. FG		_			7-68; 2:54	3-14
NE	2	3:51	Gostkow	Gostkowski 20-yd. FG					8-77; 3:45	3-17
PIT	2	1:55	Brown 2	Brown 27-yd. pass from Roethlisberger (Suisham kick)					4-71; 1:56	10-17
NE	2	0:10	Ridley 1	yd. run (Go	stkowski ki	ck)			9-77; 1:45	10-24
PIT	3	11:02	Cotcher	j 20-yd. pas	s from Roet	thlisberger	(Suisham kick	:)	5-36; 1:54	17-24
PIT	3	7:10	Cotcher	8-yd. pass	from Roeth	lisberger (Suisham kick)		5-46; 2:18	24-24
NE	3	2:39	Gostkow	ski 32-yd. l	-G				11-60; 4:31	24-27
NE	4	13:46	Dobson	17-yd. pass	from Brady	(Gostkows	ki kick)		5-34; 1:38	24-34
NE	4	9:16	Ridley 5	-yd. run (Go	stkowski ki	ck)			8-61; 3:28	24-41
PIT	4	6:15	Cotcher	g 6-yd. pass	from Roeth	lisberger (Suisham kick)		10-80; 3:01	31-41
NE	4	5:15	Dobson	81-yd. pass	from Brady	(Gostkows	ski kick)		2-93; 1:00	31-48
NE	4	2:41	Blount 5	-yd. run (Go	stkowski ki	ick)			2-28; 0:38	31-55

TEAM STATISTICS		
	Steelers	Patriots
1st Downs	24 (6-18-0)	33 (13-17-3)
3rd Downs	5-13 (38%)	7-12 (58%)
4th Downs	1-3 (33%)	0-1 (0%)
Total Net Yards	479	610
Plays-Avg.	73-6.6	71-8.6
Rushing Yards	108	197
Rush AttAvg.	20-5.4	35-5.6
Passing Yards	371	413
AttCompInt.	48-28-2	33-23-0
Sacks By	3-19	5-29
Punts-Avg.	3-46.7	2-50.5
Penalties	8-96	3-30
Fumbles-Lost	1-1	1-1
Time of Poss.	31:12	28:48

INDIVIDUAL STATISTICS

RUSHING: Pit. - Bell 16-74; Dwyer 1-30; F. Jones 1-5; Roethlisberger 2-(-1).

N.E. - Ridley 26-115, 2 TD; Blount 5-47, 1 TD; Bolden 3-36; Brady 1-(-1).

PASSING: Pit. - Roethlisberger 48-28-2, 400, 4 TD. N.E. - Brady 33-23-0, 432, 4 TD.

RECEIVING: Pit. - Cotchery 7-96, 3 TD; Sanders 6-98; A. Brown 5-71, 1 TD; Bell 4-65; Miller 4-43; Dwyer 1-23; F.

N.E. - Gronkowski 9-143. 1 TD: Dobson 5-130. 2 TD: Amendola 4-122, 1 TD; Ridley 3-9; Hoomanawanui 1-17; Edelman 1-11.





NOVEMBER 10, 2013 HEINZ FIELD (60,406)



PITTSBURGH — The Steelers used a balanced attack on offense and a stingy defense to beat the Buffalo Bills, 23-10, at Heinz Field.

On Pittsburgh's first drive of the game, S Jairus Byrd picked off QB Ben Roethlisberger and returned it to the Steelers' 36-yard line. K Dan Carpenter made a 20-yard field goal to give Buffalo a 3-0 lead.

But it would be the last points Buffalo would score until late in the fourth quarter. On the Bills' next 10 possessions, Pittsburgh either forced Buffalo to punt or caused a turnover.

Midway through the second quarter, K Shaun Suisham tied the game, 3-3, with a 36-yard field goal. After the two-minute warning, Roethlisberger connected with WR Jerricho Cotchery on a five-yard touchdown to extend the lead, 10-3.

Late in the third quarter, WR Antonio Brown returned a punt 24 yards, and on the next play, Roethlisberger and Brown connected on a 40-yard pass. Six plays later, RB Le'Veon Bell scored on a four-yard run to extend Pittsburgh's lead, 17-3.

S Ryan Clark intercepted QB E.J. Manuel midway through the fourth quarter. Three plays later, Suisham made a 37-yarder to increase the Steelers' lead, 20-3. Suisham added a 23-yarder late in the fourth quarter to give Pittsburgh a 23-3 lead.

Pittsburgh's defense allowed a season-low 227 total net yards and tied a season high with three sacks.

GAM	GAME SUMMARY										
		1	2	3	4	F					
Bills (3	-7)	3	0	0	7	13					
STEELE	RS (3-	6) 0	10	7	6	23					
TEAM	Q	TIME	PLAY					DRIVE	SCORE		
BUF	1	6:16	Carpenter	20-yd. FG				9-28; 3:59	0-3		
PIT	2	8:47	Suisham	36-yd. FG				13-58; 6:46	3-3		
PIT	2	1:55	Cotchery	5-yd. pass	from Roeth	lisberge	r (Suisham kick)	9-86; 4:48	10-3		
PIT	3	3:02	Bell 4-yd.	run (Suisha	am kick)			6-58; 3:03	17-3		
PIT	4	8:00	Suisham	37-yd. FG				4-(-5); 1:31	20-3		
PIT	4	4:34	Suisham	23-yd. FG				4-6; 1:36	23-3		
BUF	4	0:03	Gragg 2-y	d. pass fror	n Manuel (Carpente	er kick)	15-80; 4:31	23-10		

TEAM STATISTICS	5	
	Bills	Steelers
1st Downs	16 (4-9-3)	19 (8-9-2)
3rd Downs	3-14 (21%)	8-17 (47%)
4th Downs	1-1 (100%)	0-0 (0%)
Total Net Yards	227	300
Plays-Avg.	64-3.5	67-4.5
Rushing Yards	95	136
Rush AttAvg.	22-4.3	33-4.1
Passing Yards	132	164
AttCompInt.	39-22-1	30-18-1
Sacks By	4-40	3-23
Punts-Avg.	9-36.9	5-39.0
Penalties	4-30	6-42
Fumbles-Lost	1-0	1-0
Time of Poss.	24:44	35:16

INDIVIDUAL STATISTICS

RUSHING: Buf. - Jackson 12-55; Spiller 8-23; Manuel 2-17. Pit. - Bell 22-57, 1 TD; Dwyer 6-38; Sanders 1-25; F. Jones 4-16.

PASSING: Buf. - Manuel 39-22-1, 155, 1 TD. Pit. - Roethlisberger 30-18-1, 204, 1 TD.

RECEIVING: Buf. - Gragg 4-25, 1 TD; Johnson 3-48; Chandler 3-21; Spiller 3-11; Jackson 3-7; Easley 2-13; Goodwin 2-9; Hogan 1-16; Graham 1-5.

Pit. - A. Brown 6-104; Sanders 4-13; Bell 3-39; Cotchery 2-31, 1 TD; Palmer 1-8; Miller 1-6; Dwyer 1-3.





NOVEMBER 17, 2013 HEINZ FIELD (57,905)



PITTSBURGH — Trailing 27-20 at halftime, the Steelers defense clamped down and shut out the Detroit offense in the second half, and QB Ben Roethlisberger threw two touchdowns in the fourth quarter to help lead Pittsburgh to a 37-27 victory.

Roethlisberger and WR Antonio Brown connected on touchdown passes of 34 and 47 yards in the first quarter to give the Steelers an early 14-0 lead. K David Akers made a 35-yard field goal early in the second quarter to cut the lead, 14-3. On the Lions next possession, S Will Allen forced a fumble on RB Reggie Bush that was recovered by LB Lawrence Timmons. On the ensuing drive, K Shaun Suisham made a 25-yard field goal to give the Steelers a 17-3 lead.

Detroit responded as QB Matthew Stafford and WR Calvin Johnson connected on a 79-yard touchdown to

cut the lead 17-10. Suisham made a 34-yard field goal to extend the lead, 20-10.

The Lions then scored 17 unanswered points as Stafford and Johnson connected on a 19-yard touchdown, RB Joique Bell scored on a two-yard run and K David Akers made a 19-yard field goal to give Detroit a 27-20 lead at half

The second half belonged to the Steelers. Suisham made a 21-yard field goal midway through the third quarter to cut the lead, 27-23. Early in the fourth quarter, the Lions faced a fourth-and-five on the Steelers' 10-yard line. But they faked the field goal attempt and fumbled the football that was recovered by **S Ryan Clark**.

Roethlisberger then led Pittsburgh on a 16-play, 97-yard drive that was capped off by his touchdown pass to FB Will Johnson. Clinging to a 30-27 lead, the Steelers defense stepped up once again, as Allen recorded an interception and returned it to the Detroit 34-yard line.

Roethlisberger hit **WR Jerricho Cotchery** running down the sideline for a 20-yard touchdown pass, his fourth of the afternoon, to give Pittsburgh the decisive 37-27 victory.

GAMI	E SUI	MARY							
		1	2	3	4	F			
Lions (6-4)	0	27	0	0	27			
STEELE	RS (4-	6) 14	6	3	14	37			
TEAM	Q	TIME	PLAY					DRIVE	SCORE
PIT	1	6:20	Brown 34	-yd. pass fi	rom Roethli	sberge	r (Suisham kick)	8-68; 3:58	7-0
PIT	1	3:58	Brown 47	yd. pass fr	om Roethli	sberge	r (Suisham kick)	4-63; 1:19	14-0
DET	2	14:05	Akers 35-	yd. FG				10-50; 4:53	14-3
PIT	2	10:31	Suisham	25-yd. FG				7-25; 2:00	17-3
DET	2	10:13	Johnson	79-yd. pas	s from Staff	ord (Ak	ers kick)	1-79; 0:18	17-10
PIT	2	7:19	Suisham	34-yd. FG				7-64; 2:54	20-10
DET	2	3:52	Johnson	19-yd. pas	s from Staff	ord (Ak	ers kick)	5-74; 3:27	20-17
DET	2	1:42	Bell 2-yd.	run (Akers	kick)			5-62; 0:49	20-24
DET	2	0:04	Akers 19-	yd. FG				10-50; 0:58	20-27
PIT	3	5:14	Suisham	21-yd. FG				10-42; 5:11	23-27
PIT	4	4:46	W. Johnso	n 1-yd. pas	ss from Roe	thlisbe	rger (Suisham kick)	16-97; 8:03	30-27
PIT	4	2:29	Cotchery	20-yd. pas	s from Roet	thlisber	ger (Suisham kick)	5-34; 1:42	37-27

TEAM STATISTICS		
	Lions	Steelers
1st Downs	21 (6-14-1)	24 (4-18-2)
3rd Downs	6-16 (38%)	6-16 (38%)
4th Downs	1-4 (25%)	1-1 (100%)
Total Net Yards	451	398
Plays-Avg.	73-6.2	73-5.5
Rushing Yards	107	40
Rush AttAvg.	25-4.3	27-1.5
Passing Yards	344	358
AttCompInt.	46-19-1	45-29-0
Sacks By	1-9	2-18
Punts-Avg.	3-50.7	5-43.8
Penalties	8-45	4-23
Fumbles-Lost	2-2	0-0
Time of Poss.	27:44	32:16

INDIVIDUAL STATISTICS

RUSHING: Det. – Bell 9-49, 1 TD; Bush 12-31; Stafford 3-24; Martin 1-3.

Pit. – Bell 18-36; Roethlisberger 6-12; F. Jones 1-0; Dwyer 1-0; A. Brown 1-(-8).

PASSING: Det. – Stafford 46-19-1, 362, 2 TD. **Pit.** – Roethlisberger 45-29-0, 367, 4 TD.

RECEIVING: Det. – Johnson 6-179, 2 TD; Bell 3-48; Durham 3-42; Pettigrew 3-37; Bush 2-23; Ross 1-19; Fauria 1-14. Pit. – Miller 8-67; A. Brown 7-147, 2 TD; Bell 4-52; Cotchery 3-48, 1 TD; Wheaton 3-38; Dwyer 2-12; Sanders 1-2; W. Johnson 1-1, 1 TD.





CLEVELAND 11

NOVEMBER 24, 2013 FIRSTENERGY STADIUM (71,513)



CLEVELAND - The Steelers' defense forced a seasonhigh four turnovers and QB Ben Roethlisberger threw for 217 yards and two touchdowns to beat the Browns, 27-11, at FirstEnergy Stadium.

Pittsburgh took its opening possession 45 yards on nine plays, which ended in a field goal. K Shaun Suisham nailed a 47-yard field goal to give the Steelers a 3-0 lead. Cleveland responded on its ensuing drive, going 34 yards on seven plays. K Billy Cundiff connected on a 49-yard field goal to tie the game, 3-3. But it would be the last points the Browns would score until late in the fourth quarter.

With less than three minutes remaining in the second quarter, Roethlisberger and WR Antonio Brown connected on a 41-yard touchdown to extend the Steelers

lead, 10-3. On Cleveland's next drive, S Troy Polamalu forced a fumble of Browns' RB Chris Ogbonnaya, and Polamalu recovered the football. Pittsburgh's ensuing drive resulted in a field goal, as Suisham connected from 32 yards out to give the Steelers a 13-3 halftime lead.

Midway through the third quarter, CB William Gay sacked and forced a fumble of QB Jason Campbell that was recovered by S Will Allen. Allen returned the fumble 49 yards to the Browns' four-yard line. On the very next play, Roethlisberger threw a four-yard touchdown to WR Emmanuel Sanders to increase the lead, 20-3.

The Steelers' defense forced two turnovers late in the fourth guarter, as Polamalu forced his second fumble of the game that was recovered by DE Cameron Heyward, and Gay picked off QB Brandon Weeden and returned it 21 yards for a touchdown to give Pittsburgh a 27-3 lead.

Weeden and WR Josh Gordon connected on a one-yard touchdown late in the fourth quarter and the Browns converted the two-point attempt for their final score of the contest.

GAMI	E SUI	MARY							
		1	2	3	4	F			
STEELE	RS (5-	6) 3	10	7	7	27			
Browns	(4-7)	3	0	0	8	11			
TEAM	Q	TIME	PLAY					DRIVE	SCORE
PIT	1	10:03	Suisham	47-yd. FG				9-45; 4:57	3-0
CLE	1	7:21	Cundiff 49	9-yd. FG				7-34; 2:42	3-3
PIT	2	2:33	A. Brown	41-yd. pass	from Roet	hlisberg	er (Suisham kick)	2-52; 0:44	10-3
PIT	2	0:07	Suisham	32-yd. FG				8-40; 1:36	13-3
PIT	3	7:43	Sanders 4	1-yd. pass f	rom Roethl	lisberger	(Suisham kick)	1-4; 0:03	20-3
PIT	4	4:27	Gay 21-y	d. intercepti	ion return (Suishan	n kick)	-;-	27-3
CLE	4	3:13	Gordon 1-	yd. pass fro	m Weeder	n (Weede	n-Bess pass)	6-78; 1:14	27-11

	Steelers	Browns
1st Downs	19 (7-12-0)	19 (4-15-0)
3rd Downs	4-14 (29%)	6-17 (35%)
4th Downs	0-1 (0%)	1-2 (50%)
Total Net Yards	302	367
Plays-Avg.	68-4.4	73-5.0
Rushing Yards	85	55
Rush AttAvg.	34-2.5	16-3.4
Passing Yards	217	317
AttCompInt.	34-22-0	52-27-
Sacks By	5-21	0-0
Punts-Avg.	7-36.9	5-39.0
Penalties	2-8	2-10
Fumbles-Lost	0-0	3-3
Time of Poss.	33:39	26:2:

INDIVIDUAL STATISTICS

RUSHING: Pit. - Bell 23-80; F. Jones 2-9; Dwyer 6-7; Roethlisberger 2-(-3); A. Brown 1-(-8)

> Cle. - Ogbonnaya 4-26; Whittaker 6-16; McGahee 4-12; Weeden 1-2; Campbell 1-(-1).

PASSING: Pit. - Roethlisberger 34-22-0, 217, 2 TD.

Cle. - Weeden 30-13-1, 209, 1 TD; Campbell 22-14-0,

RECEIVING: Pit. - A. Brown 6-92, 1 TD: Sanders 6-52, 1 TD: Miller 5-41; Bell 2-18; W. Johnson 1-9; F. Jones 1-4;

Dwyer 1-1.

Cle. - Gordon 14-237, 1 TD; Bess 5-27; Cameron 2-32; Little 2-17; Ogbonnaya 2-15; Whittaker 1-5.





NOVEMBER 28, 2013 M&T BANK STADIUM (71,005)



BALTIMORE — With less than two minutes remaining, the Steelers failed to convert a two-point attempt and did not recover the ensuing onside kick, and lost to the Baltimore Ravens, 22-20, at M&T Bank Stadium.

On Baltimore's first drive, QB Joe Flacco and WR Torrey Smith connected on a 54-yard pass and then on a seven-yard touchdown to give the Ravens an early 7-0 lead. Midway through the second quarter, K Justin Tucker connected on a 43-yard field goal to increase Baltimore's lead, 10-0.

Tucker nailed a 34-yarder on the Ravens' first drive of the second half to give Baltimore a 13-0 lead. On the Steelers' ensuing drive, QB Ben Roethlisberger led the team on a seven-play, 80-yard drive that was capped off by an eight-yard touchdown pass to WR Emmanuel Sanders to cut the lead, 13-7.

But on the Ravens' next drive, WR Jacoby Jones returned the kickoff 73 yards. Five plays later, Tucker made a 38-yard field goal to give Baltimore a 16-7 lead. Tucker added a 45-yard field goal early in the fourth quarter to increase Baltimore's lead, 19-7.

Pittsburgh then marched 60 yards in 10 plays and scored on a one-yard run by RB Le'Veon Bell. Baltimore responded on its next drive as Tucker made his fifth field goal of the game, a 48-yarder, to give Baltimore a 22-14 lead.

Roethlisberger then led the Steelers on a 13-play, 79-yard drive that ended with a one-yard touchdown pass to WR Jerricho Cotchery. Trailing 22-20, the Steelers attempted to tie the game with a two-point conversion, but Roethlisberger's pass to Sanders fell incomplete.

GAME SUMMARY											
		1	2	3	4	F					
STEELE	RS (5-	7) 0	0	7	13	20					
Ravens	(6-6)	7	3	6	6	22					
TEAM	Q	TIME	PLAY					DRIVE	SCORE		
BAL	1	9:18	Smith 7-y	d. pass fro	m Flacco (T	ucker kick	()	8-71; 3:06	0-7		
BAL	2	3:01	Tucker 43	-yd. FG				9-31; 4:18	0-10		
BAL	3	9:21	Tucker 34	-yd. FG				13-52; 5:39	0-13		
PIT	3	6:26	Sanders 8	3-yd. pass t	rom Roethl	lisberger (Suisham kick)	7-80; 2:55	7-13		
BAL	3	3:49	Tucker 38	-yd. FG				5-7; 2:37	7-16		
BAL	4	13:59	Tucker 45	-yd. FG				7-37; 3:00	7-19		
PIT	4	9:32	Bell 1-yd.	run (Suish	am kick)			10-60; 4:27	14-19		
BAL	4	5:37	Tucker 48	-yd. FG				7-36; 3:55	14-22		
PIT	4	1:03	Cotchery	1-yd. pass	from Roeth	lisberger	(pass failed)	13-79; 4:34	20-22		

TEAM STATISTICS		
	Steelers	Ravens
1st Downs	22 (5-15-2)	16 (4-11-1)
3rd Downs	7-13 (54%)	10-17 (59%)
4th Downs	1-2 (50%)	0-0 (0%)
Total Net Yards	329	311
Plays-Avg.	62-5.3	62-5.0
Rushing Yards	72	74
Rush AttAvg.	18-4.0	25-3.0
Passing Yards	257	237
AttCompInt.	44-28-0	35-24-0
Sacks By	2-14	0-0
Punts-Avg.	4-43.5	1-26.0
Penalties	4-51	9-55
Fumbles-Lost	0-0	1-0
Time of Poss.	30:04	29:56

INDIVIDUAL STATISTICS

RUSHING: Pit. - 16-73, 1 TD; Roethlisberger 1-11; Suisham 1-(-12). Bal. - Pierce 9-35; Rice 12-32; Flacco 4-7.

PASSING: Pit. - Roethlisberger 44-28-0, 257, 2 TD. Bal. - Flacco 35-24-0, 251, 1 TD.

RECEIVING: Pit. - Miller 8-86; Bell 7-63; Sanders 6-43, 1 TD; A. Brown 5-59; Cotchery 2-6, 1 TD. Bal. - Smith 6-93, 1 TD; Rice 6-38; Jones 4-53; Pierce 3-4; Stokley 2-27; Dickson 1-16; Brown 1-12; Clark 1-8.





DECEMEBER 8, 2013 HEINZ FIELD (52,489)



PITTSBURGH — The Steelers' last second attempt to score a touchdown ended when WR Antonio Brown stepped out of bounds, and Pittsburgh lost, 34-28, to the Miami Dolphins at Heinz Field. On the Steelers' final play, there were numerous laterals and it appeared Brown scored a touchdown, but he stepped out of bounds at the Dolphins' 12-yard line.

QB Ben Roethlisberger and WR Emmanuel Sanders connected on a five-yard touchdown pass late in the first quarter to give Pittsburgh the early 7-0 lead. On the play, Roethlisberger passed Terry Bradshaw (212) for the most passing touchdowns in franchise history during the regular season.

The Dolphins then scored 17 unanswered points. K Caleb Sturgis made a 30-yard field goal, QB Ryan Tannehill threw a six-yard pass to TE Charles Clay and RB Daniel Thomas scored on a four-yard run to give Miami a 17-7 lead early in the third quarter.

But the Steelers quickly took a 21-17 lead, scoring twice in less than one minute. Roethlisberger and Brown connected on a 43-yard touchdown, and S Troy Polamalu picked off Tannehill and returned it 19 yards for a score.

Miami scored on its ensuing possession when Tannehill threw a four-yard touchdown pass to WR Brian Hartline to give the Dolphins a 24-21 lead. Pittsburgh responded on its next drive, going 78 yards on 11 plays. Roethlisberger capped off the drive with a 16-yard touchdown pass to WR Jerricho Cotchery to give Pittsburgh a 28-24 lead.

The Dolphins marched 80 yards in just four plays on their final drive. Thomas had a 55-yard run to the Steelers' 16-yard line, and two plays later Tannehill and Clay connected on a 12-yard touchdown to give the Dolphins the decisive 34-28 victory.

GAMI	E SUI	MMARY							
		1	2	3	4	F			
Dolphir	ns (7-6	3	7	14	14	34			
STEELE	RS (5-	-8) 7	0	14	7	28			
TEAM	Q	TIME	PLAY					DRIVE	SCORE
PIT	1	4:20	Sanders	5-yd. pass	from Roeth	lisberge	r (Suisham kick)	12-74; 7:05	7-0
MIA	1	0:40	Sturgis 3	0-yd. FG				8-64; 3:40	3-7
MIA	2	8:15	Clay 6-yo	l. pass from	Tannehill	(Sturgis	kick)	5-31; 2:29	7-10
MIA	3	10:50	Thomas 4	1-yd. run (S	turgis kick))		9-80; 4:10	7-17
PIT	3	8:58	A. Brown	43-yd. pas	s from Roet	thlisberg	er (Suisham kick)	4-83; 1:52	14-17
PIT	3	8:05	Polamalu	19-yd. inte	erception re	eturn (Su	iisham kick)	-;-	21-17
MIA	3	4:52	Hartline 4	4-yd. pass f	rom Tannel	hill (Stur	gis kick)	7-71; 3:13	21-24
PIT	4	14:56	Cotchery	16-yd. pas	s from Roe	thlisberg	ger (Suisham kick)	11-78; 4:56	28-24
MIA	4	2:53	Clay 12-ų	Jd. pass fro	m Tannehil	l (Sturgi	kick)	4-80; 1:38	28-31
MIA	4	1:08	Sturgis 2	7-yd. FG				4-0; 1:15	28-34

TEAM STATISTICS		
	Dolphins	Steelers
1st Downs	18 (5-12-1)	16 (4-12-1)
3rd Downs	6-14 (43%)	8-17 (47%)
4th Downs	0-0 (0%)	1-2 (50%)
Total Net Yards	367	412
Plays-Avg.	60-6.1	63-6.5
Rushing Yards	181	84
Rush AttAvg.	25-7.2	21-4.0
Passing Yards	186	328
AttCompInt.	33-20-1	39-23-0
Sacks By	3-21	2-14
Punts-Avg.	5-46.4	5-46.8
Penalties	5-36	9-63
Fumbles-Lost	2-0	1-1
Time of Poss.	28:55	31:05

INDIVIDUAL STATISTICS

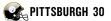
RUSHING: Mia. - Thomas 16-105, 1 TD; Tannehill 3-56; Miller

Pit. - Bell 15-61; Dwyer 3-8; Roethlisberger 1-8; Jones 2-7.

PASSING: Mia. - Tannehill 33-20-1, 200, 3 TD. Pit. - Roethlisberger 39-23-0, 349, 3 TD.

RECEIVING: Mia. - Clay 7-97, 2 TD; Hartline 5-51, 1 TD; Wallace 2-19; Miller 2-13; Sims 1-7; Matthews 1-5; Thomas 1-4; Thigpen 1-4.

Pit. - A. Brown 5-138, 1 TD; Cotchery 5-57, 1 TD; Bell 5-19; Sanders 4-65, 1 TD; Miller 3-56; W. Johnson 1-9.





DECEMEBER 15, 2013 HEINZ FIELD (45,873)



PITTSBURGH — The Steelers raced to a 21-0 lead at the end of the first quarter and defeated the Bengals, 30-20, on Sunday Night Football at Heinz Field.

After Pittsburgh's defense forced a three-and-out on Cincinnati's first possession, Bengals' P Kevin Huber fumbled the snap and was tackled at the one-yard line by S Will Allen. RB Le'Veon Bell scored on a one-yard run two plays later to give Pittsburgh a 7-0 lead.

QB Ben Roethlisberger and **WR Antonio Brown** connected on a 12-yard touchdown to give the Steelers a 14-0 lead late in the first quarter. Pittsburgh's defense forced another Bengals' three-and-out and Brown made a

splash play in the return game. Brown returned the punt 67 yards for a score to give the team a commanding 21-0 lead. It marked Brown's longest career punt return.

K Shaun Suisham nailed a 25-yard field goal to put Pittsburgh up, 24-0, early in the second quarter. Cincinnati RB Giovani Bernard scored on a one-yard run midway through the second quarter to cut the lead, 24-7. But with less than two minutes remaining in the first half, Suisham made a 45-yarder to increase Pittsburgh's lead, 27-7, at halftime.

Suisham added a 26-yard field goal midway through the third for the Steelers' final points of the contest. The Bengals tried to mount a comeback, scoring twice in the fourth quarter. QB Andy Dalton's one-yard pass to TE Tyler Eifert and Dalton's 13-yard pass to WR Marvin Jones got the Bengals within 10 points, 30-20, but the Steelers' offense picked up a key first down to run out the clock.

GAM	E SUN	IMARY							
		1	2	3	4	F			
Bengal	s (9-5)	0	7	0	13	20			
STEELE	RS (6-8	3) 21	6	3	0	30			
TEAM	Q	TIME	PLAY					DRIVE	SCORE
PIT	1	9:58	Bell 1-yd.	run (Suish	am kick)			2-1; 0:42	7-0
PIT	1	2:16	A. Brown	12-yd. pass	from Roet	hlisberger	(Suisham kick)	8-47; 4:20	14-0
PIT	1	1:12	A. Brown	67-yd. punt	return (Su	isham kick)	;	21-0
PIT	2	9:36	Suisham	25-yd. FG				11-60; 4:55	24-0
CIN	2	5:14	Bernard 1	-yd. run (N	ugent kick)			9-47; 4:22	24-7
PIT	2	1:14	Suisham	45-yd. FG				10-46; 4:00	27-7
PIT	3	6:18	Suisham	26-yd. FG				9-55; 4:19	30-7
CIN	4	14:09	Eifert 1-ye	d. pass fron	n Dalton (N	ugent kick		13-63; 7:09	30-14
CIN	4	5:46	Jones 13	-yd. pass fr	om Dalton	(pass faile	d)	10-75; 4:26	30-20

TEAM STATISTICS		
	Bengals	Steelers
1st Downs	19 (5-13-1)	19 (6-11-2)
3rd Downs	4-14 (29%)	2-10 (20%)
4th Downs	3-5 (60%)	2-2 (100%)
Total Net Yards	279	290
Plays-Avg.	67-4.2	62-4.7
Rushing Yards	57	106
Rush AttAvg.	22-2.6	36-2.9
Passing Yards	222	184
AttCompInt.	44-25-0	25-20-1
Sacks By	1-7	1-8
Punts-Avg.	4-41.5	3-38.3
Penalties	6-50	4-25
Fumbles-Lost	2-1	0-0
Time of Poss.	28:24	31:36

INDIVIDUAL STATISTICS

RUSHING: Cin. - Bernard 13-33, 1 TD; Dalton 4-20;

Green-Ellis 4-4; Huber 1-0.

Pit. – Bell 24-57, 1 TD; Dwyer 6-26; Jones 5-22; A. Brown 1-1.

PASSING: Cin. – Dalton 44-25-0, 230, 2 TD.

Pit. – Roethlisberger 25-20-1, 191, 1 TD.

RECEIVING: Cin. – Green 9-93; Jones 5-48, 1 TD; Eifert 3-33,

1 TD; Gresham 3-23; Joines 5-46, 1 TD; Ellert 3-53, 1 TD; Gresham 3-23; Sanu 3-20; Bernard 2-13. Pit. – A. Brown 5-66, 1 TD; Bell 5-50; Sanders 5-38; Miller 4-35; Cotchery 1-2.





DECEMEBER 22, 2013 LAMBEAU FIELD (77,999)



GREEN BAY, Wisc. — The Steelers' defense stopped the Packers' last-second attempt to tie the game and defeated Green Bay, 38-31, at Lambeau Field.

The Packers struck first, taking a 7-0 lead on QB Matt Flynn's five-yard touchdown pass to WR Jarrett Boykin. Pittsburgh tied the game, 7-7, at the end of the first quarter when QB Ben Roethlisberger threw a one-yard touchdown to WR Emmanuel Sanders.

RB Eddie Lacy's 14-yard touchdown run gave Green Bay a 14-7 lead late in the second quarter. **K Shaun Suisham** connected on a 31-yard field goal right before halftime to cut the lead to 14-10 at the break.

Roethlisberger scored on a 13-yard run to give Pittsburgh a 17-14 lead early in the third quarter. The Packers responded as Lacy scored on a two-yard run to give Green Bay a 21-17 advantage. But Pittsburgh scored 14 straight points to take a 31-21 lead.

TE Matt Spaeth and Roethlisberger connected on an 11-yard touchdown and on Green Bay's ensuing possession, **CB Cortez Allen** picked off Flynn and returned it 40 yards for a touchdown.

The Packers then scored 10 straight points to tie the game, 31-31. K Mason Crosby made a 22-yard field goal and FB John Kuhn scored on a one-yard run to even up the score.

On the first play after the two-minute warning, S Troy Polamalu forced a fumble on Flynn and DE Brett Keisel recovered it. On Pittsburgh's ensuing possession, RB Le'Veon Bell scored on a one-yard run to give Pittsburgh a 38-31 lead.

CB Micah Hyde then returned a kickoff 70 yards to set the Packers up in Steelers' territory. But as time expired, Flynn's pass fell incomplete.

GAMI	E SUI	MMARY							
		1	2	3	4	F			
STEELE	RS (7-	8) 7	3	21	7	38			
Packers	s (7-7-:	1) 7	7	7	10	31			
TEAM	Q	TIME	PLAY					DRIVE	SCORE
GB	1	4:02	Boykin 5	-yd. pass fr	om Flynn (I	Crosby kic	k)	13-87; 5:19	0-7
PIT	1	0:01	Sanders	1-yd. pass f	rom Roethl	isberger (S	Suisham kick)	7-73; 4:01	7-7
GB	2	1:53	Lacy 14-	yd. run (Cro	sby kick)			7-71; 2:49	7-14
PIT	2	0:02	Suisham	31-yd. FG				8-32; 1:51	10-14
PIT	3	11:51	Roethlish	erger 13-y	d. run (Suis	ham kick)		6-75; 3:09	17-14
GB	3	5:19	Lacy 2-yd. run (Crosby kick)					4-3; 1:07	17-21
PIT	3	1:55	Spaeth 1	1-yd. pass	from Roeth	lisberger (Suisham kick)	6-68; 3:24	24-21
PIT	3	1:37	C. Allen 4	0-yd. interd	eption retu	ırn (Suisha	ım kick)	-;-	31-21
GB	4	12:04	Crosby 2	2-yd. FG				6-19; 2:56	31-24
GB	4	7:14	Kuhn 1-y	d. run (Cros	by kick)			6-58; 3:13	31-31
PIT	4	1:25	Bell 1-yd	. run (Suish	am kick)			5-17; 0:26	38-31

TEAM STATISTICS		
	Steelers	Packers
1st Downs	21 (8-10-3)	26 (11-12-3)
3rd Downs	2-10 (20%)	6-14 (43%)
4th Downs	2-2 (100%)	0-0 (0%)
Total Net Yards	343	370
Plays-Avg.	59-5.8	72-5.1
Rushing Yards	151	151
Rush AttAvg.	29-5.2	30-5.0
Passing Yards	192	219
AttCompInt.	29-17-1	39-21-1
Sacks By	3-13	1-5
Punts-Avg.	5-35.6	5-41.6
Penalties	7-58	9-90
Fumbles-Lost	2-1	1-1
Time of Poss.	26:40	33:20

INDIVIDUAL STATISTICS

RUSHING: Pit. – Bell 26-124, 1 TD; Roethlisberger 1-13, 1 TD; Jones 1-7; Dwyer 1-7.

G.B. – Lacy 15-84, 2 TD; Starks 10-47; Kuhn 3-12, 1 TD; Flynn 2-8.

PASSING: Pit. – Roethlisberger 28-16-1, 167, 2 TD; McBriar 1-1-0, 30. G.B. – Flynn 39-21-1, 232, 1 TD.

RECEIVING: Pit. – A. Brown 6-105; Miller 3-17; Sanders 2-7, 1 TD; Paulson 1-30; Spaeth 1-11, 1 TD; Cotchery 1-9; Dwyer 1-7; W. Johnson 1-6; Bell 1-5. G.B. – Jones 9-84; Boykin 5-54, 1 TD; Nelson 3-46; Lacy 2-6; Starks 1-23; Quarless 1-19.





DECEMEBER 29, 2013 HEINZ FIELD (56,361)



PITTSBURGH — Pittsburgh ended its 2013 campaign with three straight wins, including a 20-7 victory over the Cleveland Browns in the season finale at Heinz Field. With the win, the Steelers recorded at least eight victories for the 10th straight regular season.

On the Steelers' first drive, **QB Ben Roethlisberger** and **WR Jerricho Cotchery** connected on two straight plays. First, Roethlisberger and Cotchery converted a third-and-10 with a 12-yard pass, and on the very next play, Roethlisberger threw a nine-yard touchdown pass to Cotchery. It marked Cotchery's team-leading 10th receiving touchdown of the season.

Late in the second quarter, RB Le'Veon Bell scored on a five-yard run to give the Steelers a 14-0 advantage.

Bell finished the game with 96 yards from scrimmage to give him 1,259 on the season, passing Franco Harris [1,235] for the most yards from scrimmage by a rookie in a single-season in team history.

K Shaun Suisham made a 30-yard field goal in the third quarter and a 32-yarder in the fourth quarter to give Pittsburgh a 20-0 lead. Suisham finished the season 30-of-32 on field goals, which are the third-most made field goals in a single-season in franchise history. His FG percentage of 93.8 was a franchise best (min. 15 att.) in the regular season.

Cleveland RB Fozzy Whittaker scored on a 35-yard touchdown pass from QB Jason Campbell late in the contest to prevent the Pittsburgh shutout.

WR Antonio Brown finished with game-highs in receptions (9) and receiving yards (87). Brown became the first player in NFL history to record at least five receptions and 50 receiving yards in all 16 regular-season contests.

GAM	SUL	MARY							
		1	2	3	4	F			
Browns	(4-12) 0	0	0	7	7			
STEELE	RS (8-	8) 7	7	3	3	20			
TEAM	Q	TIME	PLAY					DRIVE	SCORE
PIT 1 9:53 Cotchery 9-yd. pass from Roethlisberger (Suisham kick)						uisham kick)	9-62; 3:36	7-0	
PIT	PIT 2 4:22 Bell 5-yd. run (Suisham kick)							14-67; 8:17	14-0
PIT	3	3:50	Suisham	30-yd. FG				11-54; 5:13	17-0
PIT	4	8:26	Suisham	32-yd. FG				4-8; 2:06	20-0
CLE	4	2:46	Whittaker	35-yd. pas	s from Can	npbell (Cund	iff kick)	9-70; 2:52	20-7

TEAM STATISTIC	S	
•	Browns	Steelers
1st Downs	15 (4-10-1)	17 (6-11-0)
3rd Downs	6-15 (40%)	5-12 (42%)
4th Downs	0-3 (0%)	0-0 (0%)
Total Net Yards	300	292
Plays-Avg.	64-4.7	61-4.8
Rushing Yards	79	120
Rush AttAvg.	20-4.0	29-4.1
Passing Yards	221	172
AttCompInt.	41-23-1	31-19-2
Sacks By	1-7	3-19
Punts-Avg.	5-38.4	4-41.8
Penalties	3-30	2-15
Fumbles-Lost	1-1	1-0
Time of Poss.	29:43	30:17

INDIVIDUAL STATISTICS

RUSHING: Cle. – Baker 18-69; Campbell 1-6; Gray 1-4.

Pit. – Bell 20-90, 1 TD; Jones 2-11; Dwyer 3-10;
Roethlisberger 4-9.

PASSING: Cle. – Campbell 41-23-1, 240, 1 TD.
Pit. – Roethlisberger 31-19-2, 179, 1 TD.

RECEIVING: Cle. – Gordon 7-82; Cameron 5-69; Cooper 5-34; Whittaker 2-38, 1 TD; Baker 2-{-1}; Little 1-9; Ogbonnaya 1-9. Pit. – A. Brown 9-87; Cotchery 3-25, 1 TD; Sanders 2-26;

Miller 2-17; W. Johnson 1-9; Dwyer 1-9; Bell 1-6.

2013 REGULAR-SEASON OFFENSE STARTING LINEUPS



Opponent	WR	11	PC	C	RG	RT	TE	WR	90	RB	FB
TENNESSEE (9/8)	Sanders	Adams	Foster	Pouncey	DeCastro	Gilbert	Paulson	A. Brown	Roethlisberger	Redman	Beachum (TE)
at Cincinnati (9/16)	Sanders	Adams	Foster	Velasco	DeCastro	Gilbert	Paulson	A. Brown	Roethlisberger	F. Jones	Cotchery (WR)
CHICAGO (9/22)	Sanders	Adams	Foster	Velasco	DeCastro	Gilbert	Miller	A. Brown	Roethlisberger	F. Jones	W. Johnson
at Minne sota (9/29) •	Wheaton	Adams	Foster	Velasco	DeCastro	Gilbert	Miller	D. Johnson	Roethlisberger	Bell	W. Johnson
at N.Y. Jets [10/13]	D. Johnson (TE)	Beachum	Foster	Velasco	DeCastro	Gilbert	Miller	A. Brown	Roethlisberger	Bell	Paulson (TE)
BALTIMORE (10/20)	Adams (TE)	Beachum	Foster	Velasco	DeCastro	Gilbert	Miller	A. Brown	Roethlisberger	Bell	W. Johnson
at Oakland [10/27]	Sanders	Beachum	Foster	Velasco	DeCastro	Gilbert	Miller	A. Brown	Roethlisberger	Bell	Paulson (TE)
at New England [11/3]	Sanders	Beachum	Foster	Velasco	Whimper	Gilbert	Miller	A. Brown	Roethlisberger	Bell	Adams (TE)
BUFFALO (11/10)	Adams (TE)	Beachum	Foster	Velasco	DeCastro	Gilbert	Miller	A. Brown	Roethlisberger	Bell	W. Johnson
DETROIT (11/17)	Sanders	Beachum	Whimper	Velasco	DeCastro	Gilbert	Miller	A. Brown	Roethlisberger	Bell	Cotchery (WR)
at Cleveland [11/24]	Sanders	Beachum	Foster	Velasco	DeCastro	Gilbert	Miller	A. Brown	Roethlisberger	Bell	Adams (TE)
at Baltimore (11/28)	Adams (TE)	Beachum	Foster	Velasco	DeCastro	Gilbert	Miller	Cotchery	Roethlisberger	Bell	W. Johnson
MIAMI (12/8)	Sanders	Adams	Foster	Wallace	DeCastro	Gilbert	Miller	A. Brown	Roethlisberger	Bell	Cotchery (WR)
CINCINNATI (12/15)	Cotchery	Beachum	Foster	Wallace	DeCastro	Gilbert	Miller	A. Brown	Roethlisberger	Bell	Spaeth (TE)
at Green Bay (12/22)	Sanders	Beachum	Foster	Wallace	DeCastro	Gilbert	Miller	A. Brown	Roethlisberger	Bell	Spaeth (TE)
CLEVELAND (12/29)	Sanders	Beachum	Foster	Wallace	DeCastro	Gilbert	Miller	A. Brown	Roethlisberger	Bell	Cotchery (WR)

2013 REGULAR-SEASON DEFENSE STARTING LINEUPS

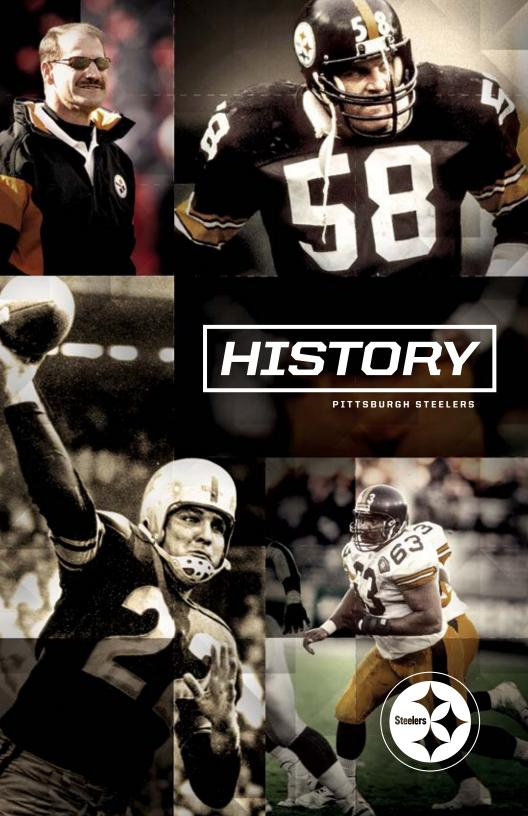


3	IN	Æ	FOLB	ann Bann	RILB	ROLB	RCB	FCB	SS	æ
PooH	McLendon	Keisel	Woodley	Foote	Timmons	Worilds	C. Allen	Taylor	Polamalu	Clark
Hood	McLendon	Keisel	Woodley	Wilson	Timmons	J. Jones	Gay	Taylor	Polamalu	Clark
Heyward	1 Thomas (DB)	Keisel	Woodley	Wilson	Timmons	J. Jones	Gay	Taylor	Polamalu	Clark
Hood	McLendon	Keisel	Woodley	Williams	Timmons	J. Jones	C. Allen	Taylor	Polamalu	Clark
Heyward	1 Thomas (S)	Keisel	Woodley	Gay (CB)	Timmons	J. Jones	C. Allen	Taylor	Polamalu	Clark
Heyward	d McLendon	Keisel	Woodley	Williams	Immons	Worlds	Gay	Taylor	Polamalu	Clark
Heyward	1 McLendon	Keisel	Woodley	Williams	Timmons	Worllds	Gay	Taylor	Polamalu	Clark
Heyward	d McLendon	Keisel	Woodley	Williams	Timmons	Worlds	Gay	Taylor	Polamalu	Clark
Heyward	1 McLendon	Keisel	Woodley	Williams	Timmons	Worllds	Gay	Taylor	Polamalu	Clark
Heyward	Hood	C. Allen (CB)	Worilds	Williams	Immons	J. Jones	Gay	Taylor	Polamalu	Clark
Heyward	1 McLendon	Hood	Worilds	Williams	Timmons	J. Jones	Gay	Taylor	Polamalu	Clark
Heyward	Woods	Keisel	Worilds	Williams	Timmons	J. Jones	Gay	Taylor	Polamalu	Clark
Heyward	1 McLendon	Hood	Worilds	Williams	Timmons	Woodley	C. Allen	Taylor	Polamalu	Clark
Heyward		Hood	Worllds	Williams	Timmons	Woodley	C. Allen	Taylor	Polamalu	Clark
Heyward	d Gay (CB)	Keisel	Worilds	Garvin	Timmons	Carter	C. Allen	Taylor	Polamalu	Clark
Heyward	d McLendon	Keisel	Sylvester	Williams	Timmons	J. Jones	C. Allen	Taylor	Polamalu	Clark

2013 TOP REGULAR-SEASON INDIVIDUAL PERFORMANCES

OPPONENT				STEE	LERS	
			RUSHING			
at N.E. (11/3)	Stevan Ridley	26	Rushes	26	Le'Veon Bell	at G.B. (12/2
t Min (9/29)	Adrian Peterson	140	Yards	124	Le'Veon Bell	at G.B. (12/2
t Oak (10/27)	Terrelle Pryor	93t	Long	43	Le'Veon Bell	at Bal (11/2
t Min (9/29)	Adrian Peterson	2	TDs	2	Le'Veon Bell	at Min (9/29
t Oak (10/27)	Darren McFadden	2				
t N.E. (11/3)	Stevan Ridley	2				
t G.B. (12/22)	Eddie Lacy	2				
• Clo (11/24)	losh Gordon	14	RECEIVING	12	Antonio Brown	at Min (9/29
t Cle (11/24) t Cle (11/24)	Josh Gordon	237	Receptions Yards	196	Antonio Brown	vs. Chi (9/2
t N.E. (11/3)	Aaron Dobson	81t	Long	56	Antonio Brown	vs. Mia (12/
t Min (9/29)	Greg Jennings	2	TDs	3	Jerricho Cotchery	vs. Mid (12/
t N.E. [11/3]	Aaron Dobson		IDS	3	Jerricho Cotchery	at N.E. (11/
s. Det (11/17)	Calvin Johnson	2				
s. Mia (12/8)	Charles Clay	2				
	·		PASSING			
s. Det (11/17)	Matthew Stafford	46	Attempts	51	Ben Roethlisberger	at Min (9/29
t Cin (9/16)	Andy Dalton	25	Completions	36	Ben Roethlisberger	at Min (9/29
s. Cin (12/15)	Andy Dalton	25			_	
t N.E. (11/3)	Tom Brady	432	Yards	406	Ben Roethlisberger	vs. Chi (9/2)
t N.E. (11/3) t N.E. (11/3)	Tom Brady	81t	Long	67	Ben Roethlisberger	vs. Mia (12/
t N.E. (11/3)	Tom Brady	4	TDs	4	Ben Roethlisberger	at N.E. (11/
	•			4	Ben Roethlisberger	vs. Det (11/
t NYJ (10/13)	Geno Smith	2	INTs	2	Ben Roethlisberger	vs. Chi (9/2
t Oak (10/27)	Terrelle Pryor	2		2	Ben Roethlisberger	at 0ak (10/
	-			2	Ben Roethlisberger	at N.E. (11/
				2	Ben Roethlisberger	vs. Cle (12/
			PUNT RETURNS		-	
s. Ten (9/8)	Darius Reynaud	5	Returns	5	Antonio Brown	vs. Mia [12/
s. Ten (9/8)	Darius Reynaud	58	Yards	78	Antonio Brown	vs. Cin (12/
t N.E. (11/3)	Julian Edelman	43	Long	67t	Antonio Brown	vs. Cin (12/
· · · · · · · · · · · · · · · · · · ·	None		TDs	1	Antonio Brown	vs. Cin (12/
			KICKOFF RETURNS			
t Min [9/29]	Cordarrelle Patterson	5	Returns	5	Emmanuel Sanders	vs. Mia (12/
t Cle (11/24)	Fozzy Whittaker	5				
t G.B. (12/22)	Micah Hyde	5				
t G.B. (12/22)	Micah Hyde	167	Yards	103	Emmanuel Sanders	vs. Mia (12/
t G.B. (12/22)	Micah Hyde	70	Long	46	Emmanuel Sanders	at G.B. (12/
	None		155		None	
s. Buf (11/10)	Brian Moorman	9	PUNTS Punts	7	Zoltan Mesko	vs. Ten (9/8
5. Dui (11/10)	Brian Moorman	3	Tuits		Zoltan Mesko	at Cin (9/16
				7	Zoltan Mesko	at 0ak (10/
t Oak (10/27)	Marquette King	372	Yards	326	Zoltan Mesko	at Cin (9/16
s. Det [11/17]	Sam Martin	50.7	Avg.	46.7	Mat McBriar	at N.E. [11/:
s. Chi (9/22)	Adam Podlesh	46.3	Avg. Net	42.7	Zoltan Mesko	at Cin (9/16
S. LNI (9/22)	Kevin Huber			70	Mat McBriar	
t Cin (9/16)		61	Long			vs. Det (11/
s. Ten (9/8) s. Buf (11/10)	Brett Kern Brian Moorman	4 2	In 20 Touchbacks	4 2	Mat McBriar Zoltan Mesko	at Cle (11/2 at Oak (10/2
5. Bul (11/10)	Dilaii Mooiillaii	L		L	ZUITAIT MESKU	at bak (10/
o Ton (0/0)	Alternation V		INTERCEPTIONS	1	Duan Clark	ot NVI (4 0 /
s. Ten (9/8) t Cin (9/16)	Alterraun Verner Reggie Nelson	1	Interceptions	1	Ryan Clark Lawrence Timmons	at NYJ (10/: at NYJ (10/:
		1				
s. Chi (9/22)	Chris Conte	1		1	Troy Polamalu	at 0ak (10/
s. Chi (9/22)	Major Wright	1		1	Cortez Allen	at 0ak (10/
t Min (9/29) • t Oak (10/27)	Chad Greenway	1		1	Ryan Clark Will Allen	vs. Buf (11/ vs. Det (11/
t Dak (10/27)	Tracy Porter Mike Jenkins	1		1	Will Allen William Gay	vs. Det (11/
t Oak (10/27) t N.E. (11/3)	Mike Jenkins Duron Harmon	1		1	William bay	at Cle (11/2
LN.E. [11/3]				-	Troy Polamalu	vs. Mia (12/
t N.E. (11/3)	Devin McCourty	1		1	Cortez Allen	at G.B. (12/
s. Buf (11/10)	Jairus Byrd	1		1	Lawrence Timmons	vs. Cle (12/
s. Cin (12/15)	Adam Jones	1				
t G.B. (12/22)	A.J. Hawk	1				
s. Cle (12/29) s. Cle (12/29)	Craig Robertson Tashaun Gipson	1				
s. Cie (12/29) s. Buf (11/10)		57	Long Poturn	40t	Cortoz Allon	at C D (43/
s. Chi (9/22)	Jairus Byrd Major Wright	1	Long Return TDs	40t	Cortez Allen William Gay	at G.B. (12/2 at Cle (11/2
5. CIII (3/CC)	major wright	1	IDS	1	Troy Polamalu	vs. Mia (12/
				1	Cortez Allen	at G.B. (12/
			TACKLES			
s. Mia (12/8)	Chris Clemons	13	Total	20	Lawrence Timmons	vs. Bal (10/
t Min (9/29)	Josh Robinson	12	Solo	17	Lawrence Timmons	vs. Bal (10/
t Cle (11/24)	D'Qwell Jackson	6	Assisted	7	Lawrence Timmons	at 0ak (10/
t Bal 11/28)	James Ihedigbo	6				
s. Mia (12/8)	Chris Clemons	6				
s. Cin (12/15)	Vontaze Burfict	6				
s. Cle (12/29)	T.J. Ward	6				
t Min (9/29)	Jared Allen	2.5	Sacks	2	Jason Worilds	at N.E. [11/
CMIII (3/23)				2	Al Woods	at Cle (11/2

[•] Game played at Wembley Stadium in London



The fifth-oldest franchise in the NFL, the Steelers were founded on July 8, 1933, by Arthur Joseph Rooney. Originally named the Pittsburgh Pirates, they were a member of the Eastern Division of the 10-team NFL. The other four current NFL teams in existence at that time were the Chicago (Arizona) Cardinals, Green Bay Packers, Chicago Bears and New York Giants.

One of the great pioneers of the sports world, Art Rooney passed away on August 25, 1988, following a stroke at the age of 87. "The Chief", as he was affectionately known, is enshrined in the Pro Football Hall of Fame and is remembered as one of Pittsburgh's great people.

Born on January 27, 1901, in Coultersville, Pa., Art Rooney was the oldest of Daniel and Margaret Rooney's nine children. He grew up in Old Allegheny, now known as Pittsburgh's North Side, and until his death he lived on the North Side, just a short distance from Three Rivers Stadium

Rooney attended St. Peter's Parochial School and Duquesne University Prep School. He studied collegiately at Indiana (Pa.) Normal, which is now Indiana University of Pennsylvania, as well as at Georgetown and Duquesne.

An exceptional all-around athlete, Rooney held middleweight and welterweight titles from the AAU Boxing Championships and was named to the U.S. Olympic Boxing Team in 1920, although he did not participate in the Olympic Games. He played minor league baseball from 1920-25 before a promising career was cut short by an arm injury. Rooney continued playing football for several semi-pro teams in the Pittsburgh area. He was married on June 11, 1931, to Kathleen McNulty, and the couple had five sons — Daniel, Art Jr., Tim, John and Pat. In 1964, Rooney was inducted into the Pro Football Hall of Fame for his contributions to the growth of the NFL and the Pittsburgh Steelers.

By the mid-1960s, Rooney had begun to turn over much of the operation of the Steelers to his oldest son, Dan. After having worked in every area of the organization since 1955, Daniel M. Rooney was named president of the Steelers in 1975. In 2000, Dan Rooney was inducted into the Pro Football Hall of Fame. He joined his his father Art to form only the second father-son tandem to be inducted into the Hall of Fame. The late New York Giants owners Wellington Mara and his father Tim were the first.

Dan Rooney spent 54 consecutive years with the organization before being named U.S. Ambassador to Ireland in 2009 by President Barack Obama. Rooney was required to move to Ireland in 2009 to fulfill his duties as ambassador.

As an NFL owner, Dan Rooney was widely recognized as one of the league's most influential executives and one of Pittsburgh's leading contributors to civic affairs. Among his community activities, Dan Rooney is a board member for The American Ireland Fund, The Pittsburgh History and Landmarks Foundation and The Heinz History Center.

Dan Rooney has been a member of several NFL committees over the past 30-plus years. He has served on the board of directors for the NFL Trust Fund, NFL Films and the Scheduling Committee. He was appointed chairman of the Expansion Committee in 1973, which considered new franchise locations and directed the addition of Seattle and Tampa Bay as expansion teams in 1976.

In 1976, Rooney was also named chairman of the Negotiating Committee, and in 1982 he contributed to the negotiations for the Collective Bargaining Agreement for the NFL and the Players' Association. He again played a key role in the labor agreement reached between NFL owners and players in 1993. Rooney was also largely responsible for developing the realignment plan and scheduling format that the NFL adopted prior to the 2002 season. In October 2002, he was named chairman of the NFL's Diversity in the Workplace Committee. Rooney is also Chairman of the Hall of Fame Committee. In February 1999, he was named the recipient of the Philadelphia Maxwell Football Club's Francis J. "Reds" Bagnell Award for outstanding contributions to the game of football.

Daniel M. Rooney was born on Pittsburgh's North Side on July 20, 1932. He is a 1950 graduate of North Catholic High School, where he played quarterback on the varsity football team. He went on to graduate from Duquesne University in 1955 with a bachelor of arts degree in accounting. Rooney and his wife Patricia live on the North Side. The Rooneys have nine children and 17 grandchildren.

Dan Rooney was named Steelers' Chairman Emeritus in July 2009 after he was named United States Ambassador to Ireland. Rooney served as United States Ambassador until late 2012. He returned to the Steelers and currently serves as chairman.

In 2003, Dan Rooney officially turned over the title of Steelers' team president to his oldest son, Art Rooney II, who had previously served as the team's vice presdent and general counsel. Art II also previously served as Chairman of the Board of Klett Rooney Lieber & Schorling (now Buchanon Ingersoll), Attorneys at Law. A 1978 graduate of the University of Pittsburgh where he majored in political science, Art II received his law degree from Duquesne University School of Law in 1982. He currently serves as Chairman of the NFL's Stadium Committee, and serves on numerous NFL boards, including the Legislative Committee, the Management Council Executive Committee, the International Committee, the NFL Foundation and the Digital Media Committee. His many charitable contributions include sitting on the boards of the Children's Museum of Pittsburgh, the Pittsburgh Public Theater, the Extra Mile Education Foundation, the United Way of America (Allegheny County, Pennsylvania) and numerous other ventures. He and his wife Greta have four children.



TANT

January 27 – Arthur J. Rooney Sr. is born in Coultersville, Pa. He would eventually be affectionately known as "The Chief."



July 8 – The Pittsburgh Pirates are founded by Art Rooney.



Ray Kemp becomes the first African-American to play for the Steelers.



1932

July 20 – Dan Rooney is born on Pittsburgh's North Side.


After founding the Pirates in 1933, Art Rooney watched his club struggle through its first seven seasons with just 22 wins and five different head coaches. While home games were played at Forbes Field, Rooney often took his team to such cities as Johnstown, Latrobe, Youngstown, New Orleans, and Louisville in the 1930s due to competition with baseball and college football.

In 1938 Rooney signed Colorado All-America Byron "Whizzer" White to a \$15,800 contract, making White the first "big money" player in the NFL. White led the league in rushing that year and became one of the NFL's most illustrious alumni. He served 31 years as a Justice of the United States Supreme Court before retiring in 1993.

1943 STEAGLES PLAYERS



In 1940 Rooney changed the team name to the Pittsburgh Steelers, representing the heritage of Pittsburgh. The first winning record in the organization's history came in 1942 when head coach Walt Kiesling led the Steelers to a 7-4 finish with the league-leading rushing of rookie Bill Dudley. But the next year Dudley joined the Armed Forces along with many other NFL players as the nation went to war. With rosters depleted, Rooney merged the Steelers with the Philadelphia Eagles in 1943 (Phil-Pitt "Steagles") and with the Chicago Cardinals (Card-Pitt) in 1944.



Rooney hired legendary Pitt coach Jock Sutherland in 1946, and Dudley returned from the war to earn NFL MVP honors, leading the league in rushing, interceptions, and punt returns. Today, Dudley is a member of the Pro Football Hall of Fame.

Sutherland led the 1947 Steelers to an 8-4 record and a share of the Eastern division title, but they lost their firstever postseason game, 21-0, to Philadelphia. Sutherland died suddenly the following spring while on a scouting trip.

1950s

Succeeding Sutherland, John Michelosen was head coach for the 1948-51 seasons, compiling

a 20-26-2 record. In 1952 Joe Bach returned for his second stint with the Steelers, having coached the team previously in 1935-36. The Steelers became the last team to abandon the single wing for the T-formation in 1952.

Bach resigned for health reasons following the 1954 season and was replaced by assistant coach Walt Kiesling, who had been the Steelers' head coach twice previously. Kiesling's three stints covered the 1939-40, 1941-44, and 1954-56 campaigns.



1957

Lowell Perry becomes the NFL's first African-American assistant coach.



Byron Whizzer" White paid an

1938

unheard-of \$15,800 to play one season for the Steelers.



The Pittsburgh Pirates are officially renamed the Pittsburgh Steelers



November 22 - The Steelers defeat the Chicago Cards 19-3 to clinch their first winning season in team history.



1943 The Pittsburgh

Steelers merge with the Philadelphia Eagles to form the "Steagles" as many rosters were depleted due to World War II.

1947

December 21 – The Steelers play their first postseason game, a 21-0 setback to the Philadelphia Eagles in the Eastern Division Playoffs.

1944

The Pittsburgh Steelers merge with the Chicago Cardinals (Card-Pitt) as many rosters were still depleted due to World War II.

Buddy Parker was named head coach in 1957 and over the next eight years he led the Steel-

ers to five non-losing seasons. Hall of Fame quarterback Bobby Layne quarterbacked the team through three of those campaigns, leading the Steelers to a 9-5 mark and a playoff game versus Detroit in 1962, which the Steelers lost 17-10. Parker completed his tenure with a 51-48-6 record and ranks fourth among all-time Steelers coaches for career wins.

On October 25, 1964, the Steelers made team history when they retired jersey No. 70 in honor of former defensive tackle Ernie Stautner. Stautner, who was inducted into the Pro Football Hall of Fame in 1969, remains the only Steelers player to have his jersey retired.

Brief head coaching stints by Mike Nixon in 1965 and Bill Austin from 1966-68 preceded the hiring of 37-yearold Chuck Noll on January 27, 1969. Noll began to rebuild the Steelers through the draft, starting with the defense when he selected defensive tackle Joe Greene with his first choice in 1969. Today, Greene is a member of the Pro Football Hall of Fame.

A 1-13 record in 1969 gave the Steelers the first overall choice in the 1970 draft, with which

Noll addressed the offense by selecting quarterback Terry Bradshaw, another Hall of Famer, after the Steelers won the first selection by winning a coin toss with the Chicago Bears. Cornerback Mel Blount was added in the third round that year, followed by linebacker Jack Ham in 1971 and running back Franco Harris in 1972. In all, Noll drafted 10 players who are now enshrined in the Hall of Fame including three in his first 20 picks and four of his first 38.



Two significant changes took place in 1970. The Steelers moved from the NFL Century Division to the AFC Central with the merger of the American Football League and the NFL. The Steelers also moved into a new home as Three Rivers Stadium opened. Previously, the Steelers had played home games at Forbes Field from 1933-57 and at both Forbes Field and Pitt Stadium from 1958-63. From 1964-69 the Steelers played at Pitt Stadium until Three Rivers opened in 1970.

Gradual improvement in the early 1970s resulted in the team's first division title in 1972 with an 11-3 record. In the first playoff game at Three Rivers the Steelers defeated the Oakland Raiders, 13-7, with Franco Harris' "Immaculate Reception" in the final minute. Despite a 21-17 loss the following week to the undefeated Miami Dolphins, the Steelers had reached a new plateau.



1970

August 28 -Pittsburgh defeats the New York Giants, 21-6. in the first preseason game at Three Rivers Stadium.



1969

January 27 - Chuck Noll is named head coach of the Steelers.



1969

January 28 - "Mean" Joe Greene is selected by the Steelers in the first round of the NFL Draft.



The Pittsburgh Steelers move from the NFL **Century Division** to the AFC Central with the merger of the American Football League and the NFL.

1970

September 20 - The Steelers fall to the Houston Oilers, 19-7, in their first regularseason game at Three Rivers Stadium.



December 23 - The Steelers win their first playoff game in dramatic fashion with a 13-7 victory over the Oakland Raiders on Franco Harris' 'Immaculate Reception."



SUPER BOWL X, Steelers 21, Cowboys 17

It took 40 years for the Steelers to finally win their first division title, but over the next decade they achieved a level of success unprecedented in professional football.

In 1973 the Steelers won a wild card playoff berth with a 10-4 record. Oakland avenged their loss from the previous year, however, with a 33-14 defeat of the Steelers in the playoffs.

The Steelers won their first of six consecutive AFC Central titles in 1974 and marched past Buffalo (32-14) and Oakland [24-13] en route to their first Super Bowl appearance in Super Bowl IX. The fierce Pittsburgh defense led the way to a 16-6 victory over the Minnesota Vikings, and Art Rooney was presented the Vince Lombardi Trophy for the first time.

In 1975 the Steelers won 11 straight games to finish 12-2 and claim their second consecutive division crown. After defeating Baltimore (28-10) and Oakland (16-10) in the playoffs, the Steelers became the third team in NFL history, joining Green Bay and Miami, to win back-to-back Super Bowls with a 21-17 defeat of the Dallas Cowboys in Super Bowl X.

1974

January 29, 1974 - The Steelers select future Hall of Famers Lynn Swann (first round), Jack Lambert (second), John Stallworth (fourth) and Mike Webster (fifth) in the NFL Draft. Many consider it the best draft in NFL history. Following the draft, the Steelers also signed free agent Donnie Shell, who went on to become one of the team's all-time best safeties.



Lynn Swann



John Stallworth



Jack Lambert



1975



1979

January 21 - Pittsburgh defeats the Dallas Cowboys, 35-31, in Super Bowl XIII in Miami, Fla., becoming the first team to win three Super Bowls.

January 18 - The Steelers win their second consecutive league championship with a 21-17 victory over the Dallas Cowboys in Super Bowl X in Miami, Fla.

The 1976 Steelers struggled to a 1-4 start before reeling off nine straight victories, including five shutouts, to win the division with a 10-4 mark. They defeated Baltimore 40-14 in the playoffs, but lost to Oakland, 24-7, after both starting running backs, Franco Harris and Rocky Bleier, were injured. The following year the Steelers dropped a 34-21 decision to Denver in the first round of the playoffs after posting a 9-5 regular-season record.

In 1978 the Steelers made history after a league-best 14-2 regular season and playoff wins versus Denver (33-10) and Houston (34-5). Their 35-31 Super Bowl XIII win versus Dallas made the Steelers the first team to win three Super Bowls.

Yet another standard was set the following year when the 1979 Steelers defeated the Los Angeles Rams, 31-19, in Super Bowl XIV to make them the first team in history to win four Super Bowls and the only team to win back-to-back Super Bowls twice. The Super Bowl victory followed a 12-4 regular season and plauoff wins versus Miami (34-14) and Houston (27-13). With six consecutive AFC Central crowns, eight straight years of playoff appearances and four Super Bowl championships, the Steelers were tagged the "Team of the Decade" for the 1970s.

The 1970's Steelers were tagged "Team of the Decade."









1975

January 12 -Pittsburgh defeats the Minnesota Vikings, 16-6, to capture the team's first Super Bowl victory in Super Bowl IX in New Orleans' Tulane Stadium.







As the 1980s opened the Steelers stumbled, failing to make the playoffs in 1980 and 1981 with records of 9-7 and 8-8.

In 1982 the Steelers celebrated the team's 50th anniversary by qualifying for the playoffs with a 6-3 finish in a strike-interrupted season. During the season an anniversary banquet was held to commemorate the team's first 50 seasons and to honor the Steelers' alltime team as selected by fan voting. Thousands of fans were attracted to Pittsburgh for a week of activities and exhibits before the anniversary season was ended by San Diego's 31-28 win in the playoffs. This would be the last playoff game at Three Rivers until the 1992 season, a span of 10 years.

The 1983 Steelers won their eighth division title with a 10-6 record, but fell in the postseason, 38-10, to the Los Angeles Raiders. The following year the Steelers won their ninth division crown and the team advanced to the AFC Championship game with a 24-17 playoff win at Denver. A 45-28 loss to Miami in the AFC Championship game prevented the Steelers from a fifth Super Bowl appearance.

The Steelers' streak of 13 consecutive non-losing seasons came to an end in 1985 with a 7-9 finish, followed by a 6-10 record in 1986. Playoff hopes remained alive in 1987 until the Steelers lost their last two games to finish 8-7 during the strike-shortened season.

In 1988 the team suffered through its worst campaign in 19 years with a 5-11 record. The next season got off to a similar start with losses of 51-0 and 41-10 in the first two games as the offense failed to score in the first month of the season. But the young team fought back to finish 9-7 and earn a wild card playoff berth on the season's final weekend. An exciting 26-23 overtime playoff win in Houston was followed by a heartbreaking 24-23 divisional playoff loss at Denver in which the Steelers led until the final minutes.



RAMS

1990s

A 9-7 finish in 1990 left the Steelers in a threeway tie for the AFC Central lead, but they were eliminated from playoff contention by a 2-4 division record. The 1991 team finished second in the division despite a 7-9 record, winning the last two games under Noll at home against the Cincinnati Bengals and Cleveland Browns.

On December 26, 1991 Noll announced his retirement from football after 39 consecutive seasons, the last 23 as the Steelers' head coach, which made him one of only four men to coach the same team for 23 consecutive years. He left as the fifth-winningest coach in NFL history with an overall record of 209-156-1, and as the only coach to win four Super Bowls. Noll was rewarded in 1993 with his election to the Hall of Fame in his first year of eligibility.

A new era began in 1992 with the retirement of Noll and the arrival of 34-year-old Bill Cowher, the National Football League's youngest head coach at the time he assumed control. In the first season of the new era, the Steelers won the AFC Central division crown for the first time since 1984 with an 11-5 record. While the team enjoyed new-found success, Cowher was recognized by the Associated Press as the NFL's Coach of the Year and six Steelers played in the Pro Bowl, the most in more than a decade.

Under Cowher the Steelers became the first AFC team since the 1970 merger to claim its 10th division title. Their 11-5 record equaled the best in the conference and gave the Steelers home field advantage throughout the playoffs. However, in the first postseason game at Three Rivers in exactly 10 years, the Steelers were defeated by eventual AFC champion Buffalo, 24-3.



1980

January 6 - The Steelers "weather" the Pittsburgh elements as they defeat the **Houston Oilers** at a rain-soaked Three Rivers Stadium to advance to Super Bowl XIV.



1980


January 20 - The Steelers win their fourth Super Bowl championship by defeating the Los Angeles Rams, 31-19, in Super Bowl XIV in Pasadena, Calif. They would be named the Team of the Decade of the 1970s.

1984

Tony Dungy is named defensive coordinator for the Steelers, becoming the NFL's first African-American coordinator.

1987

August 8 - "Mean" Joe Greene becomes the first player of the 1970s Steelers' teams to be inducted into the Pro Football Hall of Fame.



Steelers History

In 1992, 34-year-old Bill Cowher became the National Football League's youngest head coach at the time. In his first season, the Steelers won the AFC Central division crown for the first time since 1984.

In 1993, the Steelers earned a wild card playoff berth, marking their first consecutive playoff appearances since the 1983-84 seasons. A 9-7 record was good for second place in the division, but the season ended in a 27-24 overtime loss at Kansas City in the AFC Wild Card game.

The 1994 Steelers won seven of their final eight regularseason games for their strongest finish since 1978. They captured their second division title in three years with an AFC-best 12-4 record. After a 29-9 victory over the Cleveland Browns in the first round of the playoffs, Pittsburgh hosted it's first AFC Championship game since 1979. The game went down to the wire and the Steelers lost to the San Diego Chargers, 17-13.



1995 AFC Championship, Steelers 20, Colts 16

At 38, Bill Cowher became the youngest head coach to lead his team to a Super Bowl in 1995. Along the way, Cowher's team captured their third AFC Central division title in four years, made their fourth straight playoff appearance and won the Steelers' first AFC title since 1979. After a first-round bye, they defeated the Buffalo Bills (40-21) and the Indianapolis Colts (20-16), before losing to the Dallas Cowboys, 27-17, in Super Bowl XXX in Tempe, Ariz.

In 1996, the Steelers finished 10-6 and earned their fifth consecutive trip to the playoffs. Cowher ended the season with 57 career victories, ranking him as the second winningest coach in team history, behind his predecessor Noll.

The Steelers captured their fourth consecutive AFC Central title in 1997 while posting an 11-5 record. They were one play away from earning their sixth Super Bowl appearance but lost to Denver, 24-21, in the AFC Championship game.

In 1998, the Steelers finished a disappointing 7-9, losing their last five regular-season games and missing the playoffs for the first time under Bill Cowher.

The Steelers suffered their second consecutive losing season in 1999, when their record fell to 6-10.





August 25 - Art Rooney Sr. passes away at the age of 87 following a stroke.

1991

December 26 – Chuck Noll announces his retirement.



1992

January 21 – Bill Cowher is named head coach of the Pittsburgh Steelers.

1996

January 28 – The Steelers fall to the Dallas Cowboys, 27-17, in Super Bowl XXX in Phoenix, Ariz.

Pictured: Neil O'Donnell

After starting the 2000 season with a 0-3 record, the Steelers rebounded to finish the year at 9-7 and barely missed the playoffs.

However, 2000 will be remembered most for being the final season for the Steelers at Three Rivers Stadium. The Steelers were 4-4 during their final season at Three Rivers Stadium, including victories in four of their final six home games. The Steelers won their final game at Three Rivers, 24-3, against the Washington Redskins on Dec. 16.

The Steelers finished 31 seasons at Three Rivers Stadium (1970-2000) with a 182-73 home record, including the postseason. The Steelers recorded their largest regularseason home attendance figures (440,428) since 1998 in the final season, including a season-high 58,183 fans during the final game in stadium history.


The Steelers began a new era in team history in 2001 with the opening of their new stadium, Heinz Field. The Steelers posted an AFC-best 13-3 regular-season record, including a 7-1 mark at home, and advanced to the AFC Championship Game.

The inaugural game at Heinz Field was originally scheduled to be a nationally televised Sunday Night game on Sept. 16. However, the September 11 terrorist attacks on America forced the NFL to postpone all games that weekend — which were eventually rescheduled for the end of the season. As a result, the Steelers opened Heinz Field on Sunday, Oct. 7 with a 16-7 win against the Cincinnati Bengals.

The Steelers defeated the defending Super Bowl Champion Baltimore Ravens, 27-10, in the AFC Divisional Playoffs, in the first-ever postseason game played at Heinz Field. However, they suffered a disappointing 24-17 loss at home in the AFC Championship Game to the eventual Super Bowl-champion New England Patriots.

After a 0-2 start in 2002, the Steelers rallied to make the playoffs for the second consecutive season. However, the team's Super Bowl hopes ended when they lost, 34-31, in overtime to the Tennessee Titans on the road.

The Steelers began the 2003 season with a 34-15 victoru against AFC North rival Baltimore Ravens. However, the team never regained that magic and finished the season with a 6-10 record and missed the playoffs for the first time in three years.



The Steelers set a team record in 2004 by becoming the first AFC team to win 15 games (15-1) in the regular season. They ultimately advanced to the AFC Championship Game where they lost to the New England Patriots, 41-27. Nine Steelers were selected to play in the AFC-NFC Pro Bowl, the team's most since the 1979 season.

Pittsburgh found itself sitting at 7-5 after 12 games in 2005, but it rallied to win its final four regular-season games to earn the AFC's sixth seed in the playoffs. The Steelers then won an unprecedented three straight road playoff games to gain a berth in Super Bowl XL in Detroit versus the Seattle Seahawks.



Art Rooney II was named President of the Pittsburgh Steelers in 2003.



2000

July 29 - Dan Rooney is inducted into the Pro Football Hall of Fame.

2000 December 16 -

The Steelers defeat the Washington Redskins. 24-3. in the final game at Three Rivers Stadium.



2001

August 25 - Pittsburgh defeats the Detroit Lions, 20-7, in its first preseason game at Heinz Field.

2003

October 26 - The Steelers host the St. Louis Rams at Heinz Field, marking the 1,000th game in team history.

MEDIA INFORMATION



MIKE TOMLIN was hired on January 22, 2007.

The Steelers captured their fifth Super Bowl title with a 21-10 victory over the Seahawks as wide receiver Hines Ward was named MVP, finishing with five receptions for 123 yards. Ward also hauled in a game-clinching 43-yard TD pass from Antwaan Randle El on a gadget play midway through the fourth quarter.

The 2006 season saw the Bill Cowher era come to an end with the Steelers finishing the season winning six of their final eight games to post an 8-8 record on the year.

On January 5, 2006, Bill Cowher resigned as Steelers head coach with a 161-99-1 overall record, second-best in team history.

The Steelers hired 34-year old Mike Tomlin as the team's coach. Tomlin was the NFL's youngest head coach at the time he was hired on Jan. 22, 2007.

Tomlin became the second first-year coach in team history to make the playoffs. The Steelers finished with a 10-6 overall record and won the AFC North division title.

Mike Tomlin became the first coach in franchise historu to win a division title in each of his first two seasons when the Steelers captured their second consecutive AFC North division title with a 12-4 record. They went on to defeat the San Diego Chargers and Baltimore Ravens to gain a berth in Super Bowl XLIII in Tampa, Florida versus the Arizona Cardinals.

The Steelers became the first NFL franchise to capture six Super Bowl titles when they defeated the Cardinals, 27-23. With the victory, Head Coach Mike Tomlin became the youngest coach to win a Super Bowl in NFL history. Wide receiver Santonio Holmes was named MVP after hauling in the game-winning six-yard touchdown pass from Ben Roethlisberger with 35 seconds remaining in regulation.

The Steelers added to their legacy, making it all the way to Super Bowl XLV after a 12-4 record during the 2010 season. The Steelers though could not overcome an early 18-point deficit and fell to the Green Bay Packers 31-25. Despite the loss, the Steelers still hold the NFL record for most Super Bowl victories with six.



February 5 - The Pittsburgh Steelers win their fifth Super Bowl title with a 21-10 victory over the Seattle Seahawks in Super Bowl XL in Detroit.







Steelers History

James Harrison's interception return for a touchdown is the longest play in Super Bowl history and helped the Steelers earn their sixth title.

2007

January 5 -**Bill Cowher** steps down as head coach of the Pittsburgh Steelers.

January 22 -Mike Tomlin is named head coach of the Pittsburgh Steelers.



2009

February 1 - The Steelers establish an NFL record by winning their sixth Super Bowl title with a 27-23 victory over the Arizona Cardinals in Super Bowl XLIII in Tampa, Florida.

2011

February 6 - The Steelers fall short in their quest for their seventh Super Bowl, losing 31-25 to the Green Bay Packers in Super Bowl XLV.

2011

January 23 - The Steelers host the N.Y. Jets in the AFC Championship Game in front of Heinz Fieldrecord crowd of 66,662.



2012

The Steelers celebrated their 5 80th season in the NFL.









JANUARY 12, 1975 TULANE STADIUM (80,997)



NEW ORLEANS — The Steelers made their first appearance in the Super Bowl and captured their first NFL Championship with a 16-6 victory.

The veteran Vikings, meanwhile, had been to the Super Bowl twice before. The Vikings had a savvy leader in QB Fran Tarkenton. The Steelers had a strong defense but their quarterback, Terry Bradshaw, was unproven.

The first half was dominated by defense. Pittsburgh concentrated on the middle of the Minnesota offensive line. One defensive tackle, Ernie Holmes, played over Vikings' C Mick Tingelhoff, while the other tackle, Joe Greene, lined up at an angle pointed directly at Tingelhoff. Holmes sometimes took on the Vikings' center directly, allowing Greene to knife through and pursue Tarkenton. At other times, Greene would smash into Tingelhoff while Holmes looped behind him.

The only score in the first half was a safety registered by the Pittsburgh Steelers. Fran Tarkenton fumbled a handoff to Dave Osborn, scrambled to recover the ball in the end zone, and was downed by Pittsburgh DE Dwight White.

Leading 2-0, Pittsburgh kicked to Minnesota to open the second half and the Vikings' Bill Brown fumbled and Marv Kellum recovered for Pittsburgh at the Minnesota 30. The Steelers took four plays to go the distance, with Franco Harris taking the ball in from the nine.

Harris was named game MVP. He ran for 158 yards on 34 tries, while Rocky Bleier added 65 yards on 17 carries. Minnesota, meanwhile, managed only 17 yards rushing.

Denied on the ground, the Vikings weren't much better in the air. Tarkenton, under constant pressure from Greene, Holmes, White, and L.C. Greenwood, completed only 11-of-26 attempts for 102 yards—an average of fewer than four yards per pass.

Despite their dominance, Pittsburgh's 9-0 lead was far from safe, and it narrowed to 9-6 in the final quarter when Matt Blair blocked Bobby Walden's punt, and Terry Brown recovered it in the end zone.

After that touchdown, Pittsburgh put the game on ice with a drive that began on its 34. The big play of the drive was a 30-yard toss from Bradshaw to Larry Brown, who later scored the final TD.

Soon after the ensuing kickoff, Pittsburgh's Mike Wagner intercepted a Tarkenton pass, and the Steelers held possession until the game was nearly over.

GAME	SUI	MMARY							
		1	2	3	4	F			
STEELE	RS	0	2	7	7	16			
Vikings		0	0	0	6	6			
TEAM	Q	TIME	PLAY				D	RIVE SCI	ORE
PIT	2	7:51	Safety (W	hite downe	d Tarkento	n in end zor	e) –	-;-	2-0
PIT	3	13:25	Harris 9 y	d. run (Ger	ela kick)		4-30;	1:24	9-0
MIN	4	10:33	Brown red	overed blo	cked punt	(Kick failed)	_	-;-	9-6
PIT	4	3:31	Brown 4 ų	ıd. pass fro	m Bradsha	w (Gerela ki	ck) 11-66;	6:47 1	16-6

TEAM STATISTICS		
	Steelers	Vikings
First Downs	17 (11-5-1)	9 (2-5-2)
Third Downs	7-18 (39%)	5-12 (42%)
Fourth Downs	0-0 (0%)	0-0 (0%)
Total Net Yards	333	119
Plays-Avg.	73-4.6	47-2.5
Rushing Yards	249	17
AttAvg.	57-4.4	21-0.8
Passing Yards	84	102
Sacked by	2-12	0-0
PassAttComp.	14-9-0	26-11-3
Punts-Avg.	7-34.7	6-37.2
Penalties	8-122	4-18
Fumbles-Lost	4-2	3-2
Time of Poss.	30:36	29:24

INDIVIDUAL STATISTICS

RUSHING: Pit. – Harris 34-158, 1 TD; Bleier 17-65; Bradshaw 5-33; Swann 1-[-7]. Min. – Foreman 12-18; Tarkenton 1-0; Osborn 8-[-1].

PASSING: Pit. – Bradshaw 14-9-0, 96, 1 TD. Min. – Tarkenton 26-11-3, 102.

RECEIVING: Pit. – Brown 3-49, 1 TD; Stallworth 3-24; Bleier 2-11; Lewis 1-12. Min. – Foreman 5-50; Voigt 2-31; Osborn 2-7; Gilliam 1-16; Reed 1-[-2].

2013 IN REVIEW







JANUARY 18, 1976 MIAMI ORANGE BOWL (80,197)



MIAMI — What were, at the time, the two most popular teams in the NFL met in Super Bowl X, and the contrast between their styles was as great as the hue of their jerseys.

The glitzy, white-clad Dallas Cowboys—"America's Team"—combined a high-tech offense and a state-of-the-art Flex Defense to put on a dazzling show each Sunday. They were easy to like, and for once, they even had something of an underdog aura, having reached the Super Bowl as a Wild Card team. The black-clad Pittsburgh Steelers, out to defend their Super Bowl victory of the year before, lived by a Steel-hard defense occasionally spelled by a grind-it-out running attack that would have been at home in the NFL of the 1930s.

The Cowboys struck first when Roger Staubach zeroed in on Drew Pearson for a 29-yard touchdown pass.

Before the end of the quarter, Pittsburgh evened the score on a seven-yard pass from Terry Bradshaw to TE Randy Grossman. Setting up the score was a 32-yard pass to Lynn Swann, whose health was questionable because of a concussion he had suffered in the AFC Championship Game. Swann outleaped a Dallas defender, then magically kept both feet inside the sideline to make the catch.

Dallas reclaimed the lead at 10-7 only 15 seconds into the second quarter when Toni Fritsch booted a 36-yard field goal.

Later, Pittsburgh's Roy Gerela, playing at less than 100 percent because of a cracked rib he suffered making a tackle on the opening kickoff, shanked a field-goal try and Dallas went to the locker room with a 10-7 lead. Defense continued to dominate in the scoreless third quarter. Pittsburgh sacked Staubach seven times during the game and forced him to scramble on numerous occasions. Moreover, they pressured him into an uncharacteristic three interceptions.

One of the interceptions set up another field-goal try by Gerela, but he pulled it left from 33 yards. Dallas S Cliff Harris mockingly patted him on the helmet, only to be unceremoniously dumped on his hip pads by irate Pittsburgh LB Jack Lambert. The inspired Steelers dominated after that.

In the fourth quarter, Steelers' reserve FB Reggie Harrison blocked Mitch Hoopes's punt. The ball rolled through the end zone for a safety to cut the Cowboys' lead to 10-9. Gerela, who'd donned a corset to protect his ribs, regained his kicking touch with field goals of 36 and 18 yards to put the Steelers in front 15-10.

With 3:02 left in the game, Bradshaw lofted a long pass to game MVP Swann, who caught the ball at the five and took it over the goal line to complete a 64-yard lightning strike. Swann finished the day with 161 yards on four catches, a 40.3 average-per-catch. Gerela missed the extra point.

It took Staubach only 1:14 to get the touchdown back, completing a drive with a 34-yard bulls-eye to Percy Howard—the only pass Howard caught during his entire career.

Terry Hanratty replaced Bradshaw, still woozy from the hit suffered after his touchdown pass to Swann, but the Steelers were stalled on a fourth-and-9 at the Dallas 41 with almost a minute and a half to go. Coach Noll feared a blocked kick and called for a Rocky Bleier run that gained only two yards. Noll was gambling that his defense could stop the Cowboys.

Trailing only 21-17, Staubach had the ball back with more time than he usually needed to negotiate 61 yards. The Cowboys reached Pittsburgh's 38. With five seconds left, Staubach launched his final pass into the end zone. Steelers' S Mike Wagner batted the ball, which was intercepted by S Glen Edwards and the Steelers had their second consecutive Super Bowl victory.

		1	2	3	4	F			
Cowbo	Js	7	3	0	7	17			
STEELE	RS	7	0	0	14	21			
TEAM	Q	TIME	PLAY					DRIVE	SCORE
DAL	1	10:24	D. Pearso	n 29 yd. pa	ss from Sta	ubach (Frits	sch kick)	1-24; 0:08	0-7
PIT	1	5:57	Grossmai	n 7 yd. pas:	s from Brac	shaw (Gerel	la kick)	8-67; 4:16	7-7
DAL	2	14:45	Fritsch 36	S yd. FG				11-46; 6:01	7-10
PIT	4	11:28	Safety (Harrison blocks kick)					—;—	9-10
PIT	4	8:41	Gerela 36 yd. FG					7-25; 2:36	12-10
PIT	4	6:37	Gerela 18	yd. FG				4-6; 1:45	15-10
PIT	4	3:06	Swann 64	4 yd. pass f	rom Bradsl	naw (Kick fai	iled)	3-70; 1:23	21-10
DAL	4	1:48	Howard 3	4 yd. pass	from Staub	ach (Fritsch	kick)	5-80; 1:06	21-17

TEAM STATISTICS		
	Cowboys	Steelers
First Downs	14 (6-8-0)	13 (7-6-0)
Third Downs	4-15 (27%)	8-21 (38%)
Total Net Yards	270	339
Plays-Avg.	62-4.4	67-5.1
Rushing Yards	108	149
AttAvg.	31-3.5	46-3.2
Passing Yards	162	190
PassAttComp.	24-15-3	19-9-0
Punts-Avg.	7-35	4-39.8
Fumbles-Lost	4-0	4-0
Penalties-Yds.	2-20	0-0

INDIVIDUAL STATISTICS

RUSHING: Dal. – Newhouse 16-56; Staubach 5-22; Dennison 5-16; Pearson 5-14. Pit. – Harris 27-82; Bleier 15-51; Bradshaw 4-16.

PASSING: Dal. – Staubach 24-15-3, 204, 2 TDs. Pit. – Bradshaw 19-9-0, 209, 2 TDs.

RECEIVING: Dal. – P. Pearson 5-53; Young 3-31, 1 TD; D. Pearson 2-59, 1 TD; Newhouse 2-12; Howard 1-34, 1 TD; Fugett 1-9; Dennison 1-6. Pit. – Swann 4-161, 1 TD; Stallworth 2-8; Harris 1-26; Grossman 1-7, 1 TD; Brown 1-7.







JANUARY 21, 1979 MIAMI ORANGE BOWL (78,656)



MIAMI — This was more than just the first rematch in Super Bowl history: It re-staged what many still consider the most enjoyable and dramatic Super Bowl battle to that point. Opportunity—recognizing it and capitalizing on it—was the theme. Failure to embrace it would play a hand too. It was the Steelers, though, who managed a 35-31 victory.

Dallas had its chances. The Cowboys took a 14-7 lead in the second quarter when linebacker Mike Hegman simply took the ball away from Steelers' OB Terry Bradshaw and ran 37 yards to score. But Bradshaw countered immediately with a 75-yard touchdown strike to John Stallworth.

In the third quarter, trailing 21-14, Dallas marched from its 42 to the Steelers' 10. On third-and-three, Cowboys' QB Roger Staubach saw TE Jackie Smith alone in the end zone. Smith slipped and fell reaching for Staubach's pass and Dallas settled for a 27-yard field goal.

Pittsburgh scored two touchdowns early in the fourth quarter—a 22-yard run by Franco Harris and an 18-yard pass from Bradshaw to Swann. Harris' score followed a pass-interference call against Dallas CB Benny Barnes, who was covering Swann. The mistake cost the Cowboys 33 yards. Dallas did score touchdowns with 2:27 and 22 seconds to play, on passes from Staubach to TE Billy Joe Dupree and Butch Johnson, but Pittsburgh held on to win, 35-31. The two teams set a Super Bowl record for points scored.

With the victory, the Steelers became the first team to win three Super Bowls.

		1	2	3	4	F		
STEELERS Cowboys		7	14	0	14	35		
		7	7	3	14	31		
TEAM	Q	TIME	PLAY				DRIVE	SCORE
PIT	1	9:47	Stallworth	n 28 yd. pa	ss from Bra	7-35; 3:12	7-0	
DAL	1	0:00	Hill 39 yd. pass from Staubach (Septien kick)				3-41; 1:00	7-7
DAL	2	12:08	Hegman 37 yd. fumble recovery return (Septian kick)				-;-	7-14
PIT	2	10:25	Stallworth 75 yd. pass from Bradshaw (Gerela kick)				3-75; 1:43	14-14
PIT	2	0:26	Bleier 7 yd. pass from Bradshaw (Gerela kick)				5-56; 1:15	21-14
DAL	3	2:56	Septien 2	7 yd. FG		10-32; 4:52	21-17	
PIT	4	7:10	Harris 22	yd. run (Ge	rela kick)	8-88; 4:58	28-17	
PIT	4	6:51	Swann 18	3 yd. pass f	rom Bradsh	1-18; 0:07	35-17	
DAL	4	2:23	DuPree 7 yd. pass from Staubach (Septien kick)				8-89; 4:24	35-24
DAL	4	0:22	Johnson 4 yd. pass from Staubach (Septien kick)			9-52: 2:05	35-31	

TEAM STATISTICS						
	Steelers	Cowboys				
First Downs	19 (2-15-2)	20 (6-13-1)				
Third Downs	9-15 (60%)	9-16 (56%)				
Total Net Yards	357	317				
Plays-Avg.	58-6.2	67-4.7				
Rushing Yards	66	141				
AttAvg.	24-2.8	32-4.4				
Passing Yards	291	176				
PassAttComp.	30-17-1	30-17-1				
Punts-Avg.	3-43.0	5-39.6				
Fumbles-Lost	2-2	3-2				
Penalties-Yds.	5-35	9-89				

INDIVIDUAL STATISTICS

RUSHING: Pit. – Harris 20-68, 1 TD; Bleier 2-3; Bradshaw 2-(-5).

Dal. – Dorsett 15-96; Newhouse 8-3; Pearson 1-(-13);
Staubach 4-37; Pearson 1-6; Laidlaw 3-12.

PASSING: Pit. – Bradshaw 30-17-1, 318, 4 TDs. **Dal.** – Staubach 30-17-1, 228, 3 TDs.

RECEIVING: Pit. – Swann 7-154, 1 TD; Stallworth 3-115, 2 TDs; Grossman 3-29; Harris 1-22; Bleier 1-7, 1 TD; Bell 2-21. Dal. – Dorsett 5-44; Pearson 4-73; Hill 2-49, 1 TD; Johnson 2-30, 1 TD; Dupree 2-17, 1 TD; P. Pearson 2-15.







JANUARY 20, 1980 ROSE BOWL STADIUM (103,985)



PASADENA, Calif. — There was a moment of heroism and self-sacrifice when an old warrior, Los Angeles Rams' DE Jack Youngblood, announced his intention to play in his team's first Super Bowl despite a fractured leg.

There was a rush of "What if?" euphoria as the underdog Rams took a 19-17 lead into the fourth quarter.

And there was cold reality: Pittsburgh, a team with as much patience as talent, struck quickly and surely for two touchdowns in the fourth quarter and it was over. The 31-19 victory was the Steelers' fourth in the Super Bowl in only six seasons.

The signature image of Super Bowl XIV is of Steelers WR John Stallworth at the Rams' 32, looking back over his head for a lofty Terry Bradshaw pass, catching it in stride just over the outstretched arms of Rams' CB Rod Perry, and continuing into the end zone for a 73-yard touchdown.

The Steelers had taken the lead and then surrendered it in the third quarter. Bradshaw hit WR Lynn Swann over the middle for a 47-yard score. The Rams came back with a 24-yard halfback pass from Lawrence McCutcheon to Ron Smith that made it 19-17 before Bradshaw-to-Stallworth put Pittsburgh ahead for good.

Los Angeles intercepted Bradshaw three times, but it was the Steelers' lone interception-by Jack Lambertthat punctuated the ending. With the score 24-19 and the Rams driving, Lambert intercepted a pass from QB Vince Ferragamo at the Pittsburgh 14.

For the second year in a row, Bradshaw was named the game's most valuable player after passing for 309 yards and two touchdowns.

GAME SUMMARY									
		1	2	3	4	F			
Rams		7	6	6	0	19			
STEELERS		3	7	7	14	31			
TEAM	Q	TIME	PLAY					DRIVE	SCORE
PIT	1	7:31	Bahr 41 y	ıd. FG				11-55; 5:05	3-0
LA	1	2:44	Bryant 1 yd. run (Corral kick)					8-59; 4:41	3-7
PIT	2	12:52	Harris 1 y	d. run (Bah	r kick)			9-53; 4:40	10-7
LA	2	7:21	Corral 31 yd. FG				11-67; 5:23	10-10	
LA	2	0:14	Corral 45 yd. FG					9-12; 2:51	10-13
PIT	3	12:12	Swann 47 yd. pass from Bradshaw (Bahr kick)					5-61; 2:48	17-13
LA	3	10:15	Smith 24 yd. pass from McCutcheon (Kick failed)					4-77; 1:49	17-19
PIT	4	12:04	Stallworth 73 yd.pass from Bradshaw (Bahr kick)				hr kick)	3-75; 0:55	24-19
PIT	4	1:49	Harris 1 yd. run (Bahr kick)				7-70; 3:35	31-19	

TEAM STATISTICS						
	Rams	Steelers				
First Downs	16 (6-9-1)	19 (8-10-1)				
Third Downs	6-16 (38%)	9-14 (64%)				
Total Net Yards	301	393				
Plays-Avg.	59-5.1	58-6.8				
Rushing Yards	107	84				
AttAvg.	29-3.7	37-2.3				
Passing Yards	194	309				
PassAttComp.	26-16-1	21-14-3				
Punts-Avg.	5-44.0	2-42.5				
Fumbles-Lost	0-0	0-0				
Penalties-Yds.	2-26	6-65				

INDIVIDUAL STATISTICS

RUSHING: L.A. - Tyler 17-60; Bryant 6-30, 1 TD; McCutcheon 5-10: Ferragamo 1-7. Pit. - Harris 20-46, 2 TDs: Bleier 10-25; Bradshaw 3-9; Thornton 4-4.

PASSING: L.A. - Ferragamo 25-15-1, 212; McCutcheon 1-1-0, 24, 1 TD. Pit. - Bradshaw 21-14-3, 309, 2 TDs.

RECEIVING: L.A. - Waddy 3-75; Bryant 3-21; Tyler 3-20; Dennard 2-32; Nelson 2-20; Hill 1-28; Smith 1-24, 1 TD; McCutcheon 1-16. Pit. -Swann 5-79, 1 TD; Stallworth 3-121, 1 TD; Harris 3-66; Cunningham 2-21; Thornton









JANUARY 28, 1996 SUN DEVIL STADIUM (76,347)



TEMPE, Ariz. — After producing 10 lopsided outcomes in its last 12 editions, the Super Bowl was due for some drama. Pittsburgh was up to the task and made a game of it, but the game turned on two interceptions by the game's Most Valuable Player, Dallas CB Larry Brown as the Steelers fell to the Cowbous, 27-17.

The first of Brown's interceptions came midway through the third quarter. No Steelers receiver was within 10 yards when Brown accepted Neil O'Donnell's misfired pass at the Cowboys' 38 and returned it 44 yards to the Steelers' 18. Troy Aikman's pass to Michael Irvin took Dallas to the one, and Emmitt Smith scored to give the Cowboys a 20-7 lead.

The Steelers made it 20-10 with Norm Johnson's 46-yard field goal, and then recovered an onside kick. They reduced the gap to 20-17 when Bam Morris scored from the one with 6:36 to play. With 4:15 left, Pittsburgh had the ball again at its 32 after forcing Dallas to punt.

Two plays later, Brown intercepted O'Donnell at the Steelers' 39 and returned it to the six. Smith scored from the four yard-line two plays later, and the Cowboys had locked up their record-tying fifth Super Bowl. The Steelers never led, and Dallas scored on its first three possessions— a three-yard pass from Aikman to tight end Jay Novacek and two field goals by Chris Boniol-for a 13-0 lead. Shortly before halftime, the Steelers made it 13-7 when O'Donnell threw a six-yard touchdown pass to Yancey Thigpen.

The statistical irony of the day was that O'Donnell entered the game as the NFL's career leader in fewest interceptions per pass attempt. On the game's final play, he was intercepted for the third time.

GAM	GAME SUMMARY									
		1	2	3	4	F				
Cowbo	ys	10	3	7	7	27				
STEELE	RS	0	7	0	10	17				
TEAM	Q	TIME	PLAY					DRIVE	SCORE	
DAL	1	12:05	Boniol 42	gd. FG				7-47; 2:55	0-3	
DAL	1	5:03	Novacek 3 yd. pass from Aikman (Boniol kick)					8-75; 4:35	0-10	
DAL	2	6:03	Boniol 35	yd. FG				14-62; 8:44	0-13	
PIT	2	0:13	Thigpen 6	yd. pass fi	om O'Donr	nell		13-54; 3:39	7-13	
DAL	3	6:42	Smith 1 y	Smith 1 yd. run (Boniol kick)				2-18; 0:36	7-20	
PIT	4	11:20	Johnson	46 yd. FG				11-52; 4:13	10-20	
PIT	4	6:36	Morris 1 u	ıd. run (Joh	nson kick)			9-52; 4:44	17-20	
DAL	4	5:43	Smith 4 y	d. run (Bon	iol kick)			2-6; 0:18	17-27	

Cowboys	Steelers
15 (5-10-0)	25 (9-15-1)
2-10 (20%)	9-19 (47%)
1-1 (100%)	2-4 (50%)
254	310
50-5.1	84-3.7
56	103
25-2.2	31-3.3
198	207
23-15-0	49-28-3
4-32	2-11
5-38.2	4-44.8
0-0	2-0
5-25	2-15
	15 (5-10-0) 2-10 (20%) 1-1 (100%) 254 50-5.1 56 25-2.2 198 23-15-0 4-32 5-38.2 0-0

INDIVIDUAL STATISTICS

RUSHING: Dal. - Smith 18-49, 2 TDs; Johnston 2-8; Williams 1-2; Aikman 4-(-3). Pit. - Morris 19-73, 1 TD; Pegram 6-15; Stewart 4-15; O'Donnell 1-0; Williams 1-0.

PASSING: Dal. - Aikman 23-15-0, 209, 1 TD. Pit. - 0'Donnell 49-28-3, 239, 1 TD.

RECEIVING: Dal. - Irvin 5-76; Novacek 5-50-1 TD; Williams 2-29; Sanders 1-47; Johnston 1-4; Smith 1-3.

Pit. - Hastings 10-98; Mills 8-78; Thigpen 3-19, 1 TD; Morris 3-18; Holliday 2-19; Williams 2-7.







FEBRUARY 5, 2006 FORD FIELD (68,206)



DETROIT - Pittsburgh won its fifth Super Bowl title as it captured a 21-10 victory over the Seattle Seahawks at Ford Field. The Steelers' fifth title matched the most in NFL history (S.F. 49ers and Dallas Cowboys).

Backed by a predominantly Pittsburgh crowd, the Steelers were led by Super Bowl MVP Hines Ward, who finished with a game-high 123 receiving yards on five catches (24.6 avg.) with one touchdown.

Pittsburgh struggled offensively in the first quarter as it failed to gain a first down, but found itself down only 3-0 after Seattle's Josh Brown booted a 47-yard field goal with 22 seconds remaining in the opening period.

The Steelers' offense came to life briefly on their first drive of the second quarter, but it was stalled as QB Ben Roethlisberger was picked off by the Seahawks' S Michael Boulware.

Pittsburgh's defense continued to buckle down and halt any Seattle chances of extending its lead throughout the second quarter.

The Steelers finally got on the board late in the half as Roethlisberger dove into the end zone for a one-yard touchdown run, giving Pittsburgh a 7-3 halftime lead. It was his second postseason rushing touchdown and the first-ever by a Steelers' quarterback in a Super Bowl.

Pittsburgh stretched its lead to 14-3 on the second play of the second half as RB Willie Parker darted 75 yards for a score. The 75-yard run was the longest in Super Bowl history, surpassing L.A. Raider Marcus Allen's 74-yard run against Washington in Super Bowl XVIII.

After a missed field goal by Brown on Seattle's first drive of the second half, the Steelers appeared on the verge of breaking the game open by driving to the Seahawks' seven-yard line on the ensuing drive. However, Roethlisberger threw an interception at the four-yard line to Kelly Herndon, which he returned 76 yards to the Pittsburgh 20. Three plays later Seattle scored on a 16-yard pass from QB Matt Hasselbeck to TE Jerramy Stephens to cut the lead to 14-10.

The Seahawks had an opportunity to take the lead early in the fourth quarter before Hasselbeck was picked off by CB Ike Taylor at the Steelers' five-yard line. Taylor finished with a team-best seven tackles.

Pittsburgh all but sealed the game on a gadget play. WR Antwaan Randle El took a reverse handoff and threw a 43-yard strike to Ward, pushing the Pittsburgh lead to 21-10 with 8:56 left in the game. Randle El's touchdown pass was the first by a wide receiver in Super Bowl history.

The Steelers' defense clamped down on the final two Seattle possessions to post the victory. Pittsburgh's defense racked up three sacks.

Roethlisberger became the youngest starting quarterback to win a Super Bowl and finished 9-of-21 for 123 yards. Parker finished with a team-high 93 yards on 10 carries, while RB Jerome Bettis added 43 yards on 14 rushes.

GAM	GAME SUMMARY									
		1	2	3	4	F				
Seahav	/ks	3	0	7	0	10				
STEELE	RS	0	7	7	7	21				
TEAM	Q	TIME	PLAY					DRIVE	SCORE	
SEA	1	0:22	Brown 47	yd. FG			7-2	22; 3:39	0-3	
PIT	2	1:55	Roethlisb	erger 1 yd.	run (Reed	kick)	11-9	59; 6:20	7-3	
PIT	3	14:38	Parker 75	yd. run (Re	ed kick)		2-7	75; 0:22	14-3	
SEA	3	6:45	Stevens 1	6 yd. pass	from Hass	elbeck (Br	own kick) 3-2	20; 0:53	14-10	

Ward 43 yd. pass from Randle El (Reed kick)

TEAM STATISTICS		
	Seahawks	Steelers
First Downs	20 (5-15-0)	14 (6-8-0)
Third Downs	5-17 (29%)	8-15 (53%)
Fourth Downs	1-2 (50%)	0-0 (0%)
Total Net Yards	396	339
Plays-Avg.	77-5.1	56-6.1
Rushing Yards	137	181
Rush AttAvg.	25-5.5	33-5.5
Passing Yards	259	158
Sacks	1-8	3-14
AttCompInt.	49-26-1	22-10-2
Punts-Avg.	6-50.2	6-48.7
Penalties	7-70	3-20
Fumbles-Lost	0-0	0-0
Time of Poss.	33:02	26:58

8:56

INDIVIDUAL STATISTICS

RUSHING: Sea. - Alexander 20-95; Hasselbeck 3-35; Strong 2-7. Pit. - Parker 10-93, 1 TD; Bettis 14-43; Roethlisberger 7-25, 1 TD; Ward 1-18; Haynes 1-2.

4-56; 1:50

21-10

PASSING: Sea. - Hasselbeck 49-26-1, 273, 1 TD.

Pit. - Roethlisberger 21-9-2, 123; Randle El 1-1-0, 43, 1 TD. RECEIVING: Sea. - Engram 6-70; Jurevicius 5-93; Jackson 5-50; Stevens 3-25, 1 TD; Strong 2-15; Hannam 2-12; Alexander 2-2; Morris 1-6. Pit. - Ward 5-123, 1 TD; Randle El 3-22; Wilson 1-20; Parker 1-1.











TAMPA — Trailing by three points with only 2:30 left in the fourth quarter, QB Ben Roethlisberger led the Steelers on an eight-play, 78-yard scoring drive, punctuated by a six-yard touchdown pass to WR Santonio Holmes to clinch their NFL-record sixth Lombardi Trophy with a 27-23 victory over the Arizona Cardinals in Super Bowl XLIII.

Pittsburgh, which led most of the evening, struck first after Arizona deferred the opening kick. K Jeff Reed booted an 18-yard field goal on the opening drive to make it 3-0.

RB Gary Russell increased that lead to 10-0 when he plunged in from one-yard out early in the second quarter. Arizona answered that score as QB Kurt Warner hit TE Ben Patrick in the back of the end zone on a one-yard scoring strike to cut the Pittsburgh lead to 10-7.

Arizona appeared as if they were going to take their first lead late in the first half, but LB James Harrison intercepted Warner at the goal-line, raced 100 uards and dove into the end zone with two Cardinals on his back for the longest play in Super Bowl history, and a 17-7 advantage at the half.

A 21-uard field goal by Reed in the third guarter upped the lead to 20-7.

Arizona got back onto the scoreboard midway through the fourth guarter as Warner tossed another one-yard score, this time to WR Larry Fitzgerald, cutting the Steelers' lead to 20-14. A costly holding penalty in the end zone against Steelers' C Justin Hartwig gave the Cardinals a safety, further decreasing the Steelers' advantage to 20-16.

On the second play following the ensuing free kick, Warner found Fitzgerald on a 64-yard scoring strike through the middle of the Steelers' defense to give Arizona its first lead of the night, 23-20.

The Steelers were backed up to their own 12-yard line on the next drive, but Roethlisberger promptly completed four-of-six passes, three to Holmes, including a 40-yarder that moved the ball to the Arizona six. On second-and-goal, Roethlisberger threaded a perfect pass through three defenders and Holmes kept his toes in bounds for a sixyard touchdown reception and a 27-23 Steelers' lead with 35 seconds left.

Arizona had one more chance, but LB LaMarr Woodley sacked Warner, forcing a fumble to essentially end the game.

Holmes was named the game's MVP after catching nine passes for 131 yards [14.6 avg.] with one touchdown. Roethlisberger finished 21-of-30 for 256 yards with one touchdown and one interception.

Defensively, Woodley recorded both Steelers' sacks, giving him two sacks in each of his four postseason games, an NFL record.

GAM	GAME SUMMARY									
		1	2	3	4	F				
STEELE	RS	3	14	3	7	27				
Cardina	ıls	0	7	0	16	23				
TEAM	Q	TIME	PLAY				DRIVE	SCORE		
PIT	1	9:45	Reed 18 ų	Jd. FG			9-71; 5:15	3-0		
PIT	2	14:01	Russell 1	yd. run (Re	ed kick)	11-69; 7:12	10-0			
ARI	2	8:34	Patrick 1 yd. pass from Warner (Rackers kick)				9-83; 5:27	10-7		
PIT	2	0:00	Harrison :	100 yd. int	erception re	eturn (Reed kick)	-;-	17-7		
PIT	3	2:11	Reed 21 ų	Jd. FG		16-79; 8:39	20-7			
ARI	4	7:33	Fitzgerald	l 1 yd. pass	from Warn	8-87; 3:57	20-14			
ARI	4	2:58	Safety (H	artwig hold	ling in end :	-;-	20-16			
ARI	4	2:37	Fitzgerald	l 64 yd. pas	ss from War	2-64; 0:21	20-23			
PIT	4	0:35	Holmes 6	yd. pass fi	om Roethli	sberger (Reed kick)	8-78; 2:02	27-23		

TEAM STATISTIC	S	
	Steelers	Cardinals
First Downs	20 (4-12-4)	23 (2-20-1)
Third Downs	4-10 (40%)	3-8 (38%)
Fourth Downs	0-0 (0%)	0-0 (0%)
Total Net Yards	292	407
Plays-Avg.	58-5.0	57-7.1
Rushing Yards	58	33
Rush AttAvg.	26-2.2	12-2.8
Passing Yards	234	374
Sacks	2-3	2-22
AttCompInt.	30-21-1	43-31-1
Punts-Avg.	3-46.3	5-36.0
Penalties	7-56	11-106
Fumbles-Lost	0-0	2-1
Time of Poss.	33:01	26:59

INDIVIDUAL STATISTICS

RUSHING: Pit. - Parker 19-53; Moore 1-6; Roethlisberger 4-2; Russell 2-(-3), 1 TD. Ari. - James 9-33; Warner 1-0; Hightower 1-0; Arrington 1-0.

PASSING: Pit. - Roethlisberger 30-21-1, 256, 1 TD. Ari. - Warner 43-31-1, 377, 3 TDs.

RECEIVING: Pit. - Holmes 9-131, 1 TD; Miller 5-57; Ward 2-43; Washington 1-11; Davis 1-6; Spaeth 1-6; Moore 1-4; Parker 1-(-2). Ari. - Boldin 8-84; Fitzgerald 7-127, 2 TDs; Breaston 6-71; James 4-28; Arrington 2-35; Hightower 2-13; Urban 1-18; Patrick 1-1, 1 TD.







FEBRUARY 6, 2011 COWBOYS STADIUM (103,219)



ARLINGTON, Texas — The Steelers could not overcome an early 18-point deficit and fell short in their quest for their seventh Super Bowl victory, losing to the Green Bay Packers 31-25 in Super Bowl XLV.

The Packers struck first when QB Aaron Rodgers found WR Jordy Nelson for a 29-yard touchdown pass late in the first guarter to give Green Bay a 7-0 lead. Only 24 seconds later, Steelers' QB Ben Roethlisberger was picked off by S Nick Collins, who returned it 37 yards for a touchdown to give the Packers a 14-0 lead at the end of the first guarter.

The Steelers scored early in the second quarter when K Shaun Suisham connected from 33 yards to cut the Packers' lead to 14-3. On the Steelers' next possession, Roethlisberger was picked off again, and on the Packers' ensuing drive, Rodgers found WR Greg Jennings for a 21-yard touchdown to put Green Bay ahead 21-3.

The Steelers would cut the lead to 21-10 when WR Hines Ward caught an eight-yard touchdown pass from Roethlisberger late in the first half. Ward finished the game with seven catches for 78 yards and one touchdown.

Pittsburgh cut the lead to 21-17 in the third quarter when RB Rashard Mendenhall scored from eight yards out. Mendenhall finished with a game-high 63 yards rushing and one touchdown.

The Steelers' defense forced the Packers to punt on every third-quarter possession, and the offense looked to take the lead. However, on the first play of the fourth quarter, Mendenhall fumbled and Green Bay recovered. The Packers marched down the field and Rodgers found Jennings again, this time for an eight-yard score, increasing their lead to 28-17. Rodgers finished the game with 304 yards passing with three touchdowns and no interceptions.

With 7:34 left in the fourth quarter, Roethlisberger found WR Mike Wallace for a 25-yard touchdown pass, and with a two-point conversion, the Steelers were only down 28-25.

On the Packers' next drive, K Mason Crosby connected from 23 yards out to give Green Bay a six-point lead. The Steelers still had time, taking over with two minutes left in the game, but they failed to convert a fourth-and-five from their own 33-yard line, allowing Green Bay to win their fourth Super Bowl.

GAME	GAME SUMMARY								
		1	2	3	4	F			
STEELE	RS	0	10	7	8	25			
Packers	3	14	7	0	10	31			
TEAM	Q	TIME	PLAY					DRIVE	SCORE
GB	1	3:44	Nelson 29	9 yd. pass	from Rodge	oy kick)	9-80; 4:33	0-7	
GB	1	3:20	Collins 37	yd. interc	eption retu	y kick)	—; —	0-14	
PIT	2	11:08	Suisham	Suisham 33 yd. FG				13-49; 7:12	3-14
GB	2	2:24	Jennings	21 yd. pas	s from Rod	gers (Cro	sby kick)	4-53; 2:04	3-21
PIT	2	0:39	Ward 8 yo	d. pass fror	n Roethlisb	erger (Si	uisham kick)	7-77; 1:45	10-21
PIT	3	10:19	Mendenh	all 8 yd. ru	n (Suisham		5-50; 2:20	17-21	
GB	4	11:57	Jennings	8 yd. pass	from Rodge	by kick)	8-55; 2:53	17-28	
PIT	4	7:34	Wallace 2	5 yd. pass	from Roeth	r (Suisham kick)	7-66; 4:23	25-28	
GB	4	2:07	Crosby 23	3 yd. FG				10-70; 5:27	25-31

TEAM STATISTICS		
	Steelers	Packers
First Downs	15 (4-11-0)	19 (8-11-0)
Third Downs	6-13 (46%)	7-13 (54%)
Fourth Downs	0-0 (0%)	0-1 (0%)
Total Net Yards	338	387
Plays-Avg.	55-6.1	64-6.0
Rushing Yards	50	126
Rush AttAvg.	13-3.8	23-5.5
Passing Yards	288	261
AttCompInt.	39-24-0	40-25-2
Sacks By	1-2	3-16
Punts-Avg.	6-40.5	3-51.0
Penalties	7-67	6-55
Fumbles-Lost	1-0	1-1
Time of Poss.	26:35	33:25

INDIVIDUAL STATISTICS

RUSHING: Pit. - Mendenhall 14-63, 1 TD; Roethlisberger 4-31; Redman 2-19; Moore 3-13. G.B. - Starks 11-52; Rodgers 2-(-1).

PASSING: Pit. - Roethlisberger 40-25-2, 263, 2 TDs. G.B. - Rodgers 39-24-0, 304, 3 TDs.

RECEIVING: Pit. - Wallace 9-89, 1 TD; Ward 7-78, 1 TD; Randle El 2-50; Sanders 2-17; Miller 2-12; Spaeth 1-9; Mendenhall 1-7; Brown 1-1. G.B. - Nelson 9-140, 1 TD; Jones 5-50; Jennings 4-64, 2 TDs; Driver 2-28; Jackson 1-14; Quarless 1-5; Hall 1-2; Crabtree 1-1.

STEELERS in the Hall of Fame



Arthur J. Rooney Sr.

Founder, President, Chairman of the Board (1933-'88) ELECTED: 1964

Born on January 27, 1901, in Coulterville, Pa, Art Rooney was one of the most influential personalities in the sport of football. Mr. Rooney, who was affectionately referred to as "The Chief", founded the Steelers organization on July 8, 1933, with a \$2,500 purchase. Mr. Rooney helped orchestrate the NFL-AFL merger and kept the Steelers franchise afloat during the depression, World War II, many losing seasons and financial problems. Mr. Rooney won his first of four Super Bowl championships in 1974.



Daniel M. Rooney

President and Chairman (1955-Present) **ELECTED:** 2000

Born on July 20, 1932, in Pittsburgh's North Side, Daniel M. Rooney is one of NFL's most influential owners. Mr. Rooney contributed to the labor negotiations between the League and Players Association in 1982 and 1993 and is largely responsible for the NFL's current realignment and scheduling format. Mr. Rooney, who is entering his 54th season with the organization, was named the Steelers' president in 1975, a title he held until passing it to his oldest son Art Rooney III in 2003.



Bert Bell

Co-owner (1940-'45) ELECTED: 1963

Bert Bell was an owner of the Philadelphia Eagles (1933-'40) and co-owner of the Pittsburgh Steelers (1940-'45). Bell was named the NFL commissioner (1946-'59) and helped set up the league's television and anti-gambling policies. He also oversaw the merger of the NFL and All-American Football League in 1949. Bell died on October 11, 1959, while watching a football game between his two former teams: Pittsburgh and Philadelphia.



John 'Blood' McNally

Player (1934, 1937-39), Coach (1937-39) ELECTED: 1963

John "Blood" McNally played 14 seasons in the NFL with five different teams, including two stints with the Pittsburgh Pirates. He served as both a player and coach from 1937-39 for the Pirates and was considered possibly the best receiver in the NFL during his playing days.



Bill Dudley

Halfback (1942, 1945-46) ELECTED: 1966

Bill Dudley, nicknamed "Bullet Bill", was a first-round draft pick of the Steelers in 1942 and finished his rookie season as the league's leading rusher with 696 yards, earning him all-league honors. In 1946, he became the NFL's first player to lead the league in four distinctly different statistical categories, including rushing, punt returns, interceptions and lateral passes attempted. That same year he was named the NFL's Most Valuable Player. Dudley was a two-time All-NFL selection during his nine-year career.



Walt Kiesling

Player (1937-'39), Coach (1939-'44, 1949-'61) ELECTED: 1966

Walt Kiesling spent 34 years in the NFL as a player, assistant coach and head coach. In 1939, Kiesling got his first head coaching job with Pittsburgh. He led the Steelers to their first winning season in franchise history in 1942. Kiesling left coaching in 1944, but returned in 1954 with the Steelers. His teams earned a reputation for playing rugged, hard-hitting football.



Bobby Layne

Quarterback (1958-62) ELECTED: 1967

Bobby Layne played five of his 15 NFL seasons with the Pittsburgh Steelers. He helped provide the Steelers with some of their finest seasons up to that point. Prior to Pittsburgh, Layne was a two-time All-NFL selection and was the league's scoring champion in 1956. His last-second touchdown pass won the 1953 NFL title game for the Detroit Lions.



Ernie Stautner

Defensive Tackle (1950-63) ELECTED: 1969

Emie Stautner, considered one of the toughest players in league history by his teammates and opponents, was a nine-time Pro Bowl selection as he anchored Pittsburgh's defense for 14 seasons. He captured the NFL's Best Lineman Award in 1957 and was named all-league four times. Showing his gritty and hard-working attitude, Stautner missed just six games during his 14-year career despite having numerous broken ribs, shoulders, hands and a nose. The Steelers honored him by retiring his No. 70 jersey in 1964 following his retirement, and he remains the only Steeler to have received that honor.



Joe Greene

Defensive Tackle (1969-81) ELECTED: 1987

The leader of the "Steel Curtain" defense during the 1970s, Joe Greene dominated the NFL during that decade and helped the Steelers to four Super Bowl victories. The team's No. 1 draft pick in 1969, Greene quickly became a presence in the league as he was named the NFL's Rookie of the Year and received the first of his 10 Pro Bowl invitations. He earned All-NFL honors five times and all-conference 11 straight years to begin his career. Greene was twice the league's Defensive Player of the Year and played a critical role in the Steelers' Super Bowl IX victory over the Minnesota Vikings with a pass interception and a fumble recovery.



John Henry Johnson

Fullback (1960-65) ELECTED: 1987

Originally drafted by the Pittsburgh Steelers in 1953, John Henry Johnson spent his first eight years in the NFL outside of the Steel City, However, Johnson enjoyed his finest seasons with the Steelers. In both 1962 and 1964, Johnson became the first Steeler to eclipse the 1,000-yard rushing barrier. After retiring in 1966 from the Houston Oilers, Johnson's 6,803 career rushing yards ranked him fourth at the time among the NFL's all-time top ground gainers behind only Jim Brown, Jim Taylor and Joe Perry.



Jack Ham

Linebacker (1971-82) **ELECTED**: 1988

Playing all 12 seasons of his NFL career with the Pittsburgh Steelers, Jack Ham earned All-Pro or All-AFC honors in seven consecutive seasons (1973-79). He also was selected to play in eight straight Pro Bowls and was named the Football News Defensive Player of the Year in 1975. Ham won the starting linebacker job as a rookie and never looked back, playing in five AFC Championship games and three Super Bowls (sat out Super Bowl XIV due to injuries). His interception return against Oakland in the 1974 AFC Championship game that set up the Steelers' go-ahead touchdown, giving the team its first ever championship victory and a berth in Super Bowl IX.

STEELERS in the Hall of Fame



Mel Blount

Cornerback (1970-'83) ELECTED: 1989

Melvin Cornell Blount, the Steelers' third-round pick in 1970, had superior size, speed, strength and intelligence. His physical style of play is widely credited for changing NFL pass defense rules. Blount played 14 seasons and 200 regular-season games in Pittsburgh and his 57 interceptions remain a Steelers record. Blount played in five Pro Bowls and was named an All-Pro four times and the NFL defensive MVP in 1975.



Terry Bradshaw

Quarterback (1970-'83) ELECTED: 1989

Terry Paxton Bradshaw was the top-overall pick in the 1970 NFL Draft. Bradshaw led the Steelers to eight AFC Central division and four Super Bowl titles while calling his own plays. Bradshaw was named MVP in Super Bowls XIII and XIV and NFL MVP in 1978. Bradshaw finished his career with 27,989 yards passing and 212 TDs.



Franco Harris

Running Back (1972-'83) ELECTED: 1990

Franco Harris is the Steelers' all-time leading rusher with 11,950 yards and all-time leader in rushing touchdowns [91]. Harris, the Steelers' first-round pick in 1972, was a big-power back who was on the receiving end of the "Immaculate Reception", which is widely recognized as the greatest play in NFL history. Harris was named Super Bowl IX MVP, after rushing for a then-record 158 yards and a touchdown.



Jack Lambert

Linebacker (1974-'84) ELECTED: 1990

John Harold Lambert was a two-time NFL Defensive Player of the Year, eight-time All-Pro and nine-time Pro-Bowler. He led the team in tackles in every season except his last, when he missed extensive action due to a severe toe injury that forced him to retire. Lambert, the Steelers' second-round draft pick in 1974, was noted for his vicious tackling and is recognized as the premier linebacker of his era.



Chuck Noll

Coach (1969-'91) ELECTED: 1993

Charles Henry Noll is the only NFL head coach to win four Super Bowls. Noll won a team record 209 games in 23 seasons with the Steelers. He led the Steelers to their first ever postseason victories and was responsible for drafting 11 Pro Football Hall of Fame players.



Mike Webster

Center (1974-'88) ELECTED: 1997

Michael Lewis Webster spent his first 15 NFL seasons in a Steelers uniform. Webster was the leader of one of the most dominant offensive lines of his era. Webster was very durable, missing only six games in his first 16 seasons while playing in 150 consecutive games. Webster was a seven-time All-Pro and played in nine Pro Bowls.



Lynn Swann

Wide Receiver (1974-'82) ELECTED: 2001

Lynn Curtis Swann was the Steelers' first-round draft pick in 1974. Swann filled the highlight reels with his graceful moves and leaping ability. Swann was at his best in the team's biggest games, and earned MVP honors for his performance in Super Bowl X when he caught four passes for 161 yards and a TD. Swann finished his career with 336 receptions for 5,462 yards and 51 TDs.



John Stallworth

Wide Receiver (1974-'87) ELECTED: 2002

Johnny Lee Stallworth was the Steelers' fourth-round draft pick in 1974. He had 12 postseason touchdown catches and 17-consecutive postseason games with a reception. Stallworth set Super Bowl records for career average-per-catch [24.4 yards] and for single-game average [40.3], set in Super Bowl XIV. A two-time team MVP, Stallworth retired as the Steelers' all-time leader in receptions [537] yards [8,723] 100-yards receiving games [25] and receiving IDs [63].



Rod Woodson

Cornerback (1987-'96) ELECTED: 2009

Roderick Kevin Woodson was the Steelers' first-round draft pick in 1987. He was the 1993 NFL Defensive Player of the Year and a member of the NFL's 75th anniversary team. A three-time team MVP, Woodson ranks fourth in team history with 38 interceptions. Woodson was selected to seven Pro Bowls, six AP All-Pro teams and was named to the 1990s All-Decade team. He returned five interceptions, two punts and two kickoffs for scores.



Jack Butler

Cornerback (1951-59) ELECTED: 2012

John Bradshaw Butler played in 103 games as a cornerback for the Pittsburgh Steelers and was selected to the NFL's All-Decade Team of the 1950s. When he retired, Butler ranked as the NFL's second all-time leader with 52 career interceptions. The Pittsburgh native registered 827 return yards on interceptions, returning four for touchdowns. Butler also returned one fumble for a touchdown. Despite recording 25 interceptions in his first four seasons, Butler was not selected to his first of four career Pro Bowls until 1955. A season later he was named second-team All-NFL and would go on to earn first-team All-NFL honors in each of the following three seasons.



Dermontti Dawson

Center (1988-2000) ELECTED: 2012

Dermontti Fara Dawson was a secondround draft pick by the Steelers in 1988 and played guard as a rookie before replacing Hall of Famer Mike Webster at center in 1989. Dawson started for the majority of a 13-year career that saw him play in 184 games during the regular season, including 170 consecutive, the third longest streak in franchise history. He was named to seven consecutive Pro Bowls (1993-99), was a first team All-Pro for six straight years (1993-98) and was named to the NFL's All-Decade Team of the 1990s. During Dawson's 13-year career, which ties for the third-most seasons played in franchise history, he helped the Steelers win five division titles, appear in three AFC Championships and one Super Bowl, and record a winning record nine times.

2013 IN REVIEW

STEELERS All-Time Uniforms





2 games

1 game

(6)

(2)

FOOTBALL STAFF

STEELERS Postseason Experience

Steelers	with	Postseason Experience as Steelers (17)					
14 games	(3)	S Troy Polamalu, QB Ben Roethlisberger, CB Ike Taylor					
12 games	[1]	TE Heath Miller					
9 games	[1]	LS Greg Warren					
8 games	(2)	CB William Gay, LB Lawrence Timmons					
7 games	[1]	TE Matt Spaeth					
4 games	(3)	WR Antonio Brown, G Ramon Foster, K Shaun Suisham					
3 games	[1]	S Will Allen					
2 games	(2)	C Maurkice Pouncey, LB Jason Worilds					
1 game	(3)	OT Marcus Gilbert, DE Cameron Heyward, NT Steve McLendon					
Steelers	Steelers with Postseason Experience on other NFL Teams (11)						
6 games	[1]	WR Lance Moore (New Orleans)					
5 games	[1]	OL Guy Whimper (N.Y. Giants)					
3 games	[1]	TE Michael Palmer (Atlanta)					

S Will Allen (Tampa Bay), RB LeGarrette Blount (New England), CB Brice McCain (Houston),

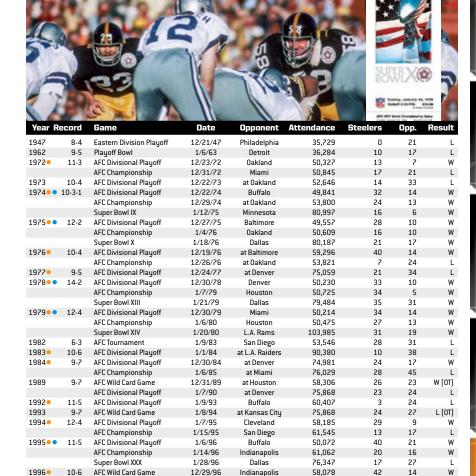
WR Darrius Heyward-Bey (Indianapolis), S Mike Mitchell (Carolina)

P Adam Podlesh (Jacksonville), K Shaun Suisham (Washington/Dallas), DT Cam Thomas (San Diego)

Notes: LB Jason Worilds (knee) missed the 2010 AFC Divisional Game...S Will Allen (knee) missed the 2010 AFC Championship Game...C Maurkice Pouncey (ankle) missed Super Bowl XLV...CB Cortex Allen (shoulder) missed the 2011 AFC Wild Card Game.

Steelers

STEELERS in the Postseason (33-22)



60,188

61.228

61,382

63,976

64.704

62.595

68.809

64.915

65,242

65,870

57,449

76,174

68,206

63.629

63,899

65,350

70,774

64.879

66,662

103.219

75.970

28

24

10

24

33

34

17

41

17

18

17

10

31

24

14

23

24

19

31

6

L

W

ī

W

1

W

W

w

W

w

1

W

W

w

W

W

L (OT)

L (OT)

W (OT)

3

7

21

27

17

36

31

20

27

31

21

34

21

29

35

23

27

31

24

25

23

AFC Divisional Playoff

AFC Divisional Playoff

AFC Divisional Playoff

AFC Championship

AFC Championship

AFC Wild Card Game

AFC Divisional Playoff

AFC Divisional Plauoff

AFC Championship

AFC Wild Card Game

AFC Championship

AFC Wild Card Game

AFC Divisional Game

AFC Divisional Plauoff

Super Bowl XLIII

Super Bowl XLV

AFC Championship Game

AFC Championship Game

Super Rowl XI

AFC Divisional Plauoff

1997

2001

2002

2004

2005

2007

2008

2010

2011

11-5

13-3

10-5-1

15-1

11-5

10-6

12-4

12-4

12-4

1/5/97

1/3/98

1/11/98

1/20/02

1/27/02

1/5/03

1/11/03

1/15/05

1/23/05

1/8/06

1/15/06

1/22/06

2/5/06

1/5/08

1/11/09

1/18/09

2/1/09

1/15/11

1/23/11

2/6/11

1/8/12

at New England

New England

Denver

Baltimore

New England

Cleveland

at Tennessee

NY lets

New England

at Cincinnati

at Indianapolis

at Denver

Seattle

lacksonville

San Diego

Baltimore

Arizona

Baltimore

N.Y. Jets

Green Bay

at Denver

AFC Wild Card Game AFC Central Champion
 AFC Champion
 AFC North Champion

STEELERS Longest Plays

Longest Runs From Scrimmage

- 97t Bobby Gage (12/4/49 at Chicago Bears)
- 87t John Henry Johnson (12/11/60 vs. Philadelphia)
- 85t John Fuqua (12/20/70 at Philadelphia)
- 80t Willie Parker (12/24/05 at Cleveland)
- 80t Kordell Stewart (12/22/96 at Carolina)
- 77t Dick Hoak (10/20/68 vs. New Orleans)
- 76 Jonathan Dwyer (10/9/11 vs. Tennessee)
- 76 Willie Parker (11/12/06 vs. New Orleans)
- 75t* Willie Parker (2/5/06 vs. Seattle)
- 75t Franco Harris (11/19/72 at Cleveland)
- 75 Sidney Thornton (9/23/79 vs. Baltimore)
- 75 Buist Warren (11/11/45 vs. Chicago Cardinals)

Longest Pass Plays

95t Ben Roethlisberger to Mike Wallace (10/23/11 at Arizona)

- 90t Kordell Stewart to Bobby Shaw (12/16/01 at Baltimore)
- 90 Bubby Brister to Dwight Stone (10/14/90 at Denver)
- 90t Terry Bradshaw to Mark Malone (11/8/81 at Seattle) 89t Neil O'Donnell to Dwight Stone (9/1/91 vs. San Diego)
- 89t Bubby Brister to Louis Lipps (11/13/88 vs. Philadelphia)
- 88t Rudy Bukich to Buddy Dial (10/22/61 vs. Cleveland)
- 87t Charlie Batch to Heath Miller (9/7/06 vs. Miami)
- 87t Terry Bradshaw to Dave Smith (12/6/70 vs. Green Bay)
- 87t Bill Nelsen to Gary Ballman (11/28/65 vs. Cleveland)
- 85t Ben Roethlisberger to Hines Ward (9/25/05 vs. New England)
- 84t Mike Tomczak to Charles Johnson (12/24/94 at San Diego)
- 84t Ron Smith to Roy Jefferson (9/18/66 vs. Detroit)
- 83 Ben Roethlisberger to Santonio Holmes (12/20/07 at St. Louis)
- 82t Ben Roethlisberger to Mike Wallace (10/11/12 at Tennessee)
- 81t Ben Roethlisberger to Mike Wallace (9/25/11 at Indianapolis)
- 81t Josh Miller to Chris Hope (12/28/03 at Baltimore)
- 81t Terry Bradshaw to Ron Shanklin (11/29/70 vs. Cleveland)
 80t Rubbu Bristerto Louis Linns (12/4/88 at Houston)
- 80t Bubby Brister to Louis Lipps (12/4/88 at Houston)
 80t Bubby Brister to Louis Lipps (9/11/88 at Washington)
- 80t David Woodley to Louis Lipps (9/2/84 vs. Kansas City)
- 80t Merlyn Condit to Bill Dudley (10/27/46 at Boston)

Longest Punts

- 82 Joe Geri (11/20/49 at Green Bay)
- 79 Drew Butler (12/9/12 vs. San Diego)
- 75 Bobby Joe Green (1960)
 - Josh Miller (12/2/99 at Jacksonville)
- 74 Craig Colquitt (12/7/81 at Oakland) Bob Cifers (1947)
- 73 Josh Miller (9/20/98 at Miami)
- 72 Josh Miller (11/30/03 vs. Cincinnati) Josh Miller (10/26/97 vs. Jacksonville)

Longest Punt Returns

- 90 Brady Keys (9/20/64 vs. N.Y. Giants)
- 84t Antwaan Randle El (10/26/03 vs. St. Louis)
- 82 Brady Keys (9/22/63 vs. N.Y. Giants)
- 81t Antwaan Randle El (1/1/06 vs. Detroit)
- 80t Rod Woodson (10/25/92 at Kansas City)
- 80t Roy Jefferson (11/10/68 at St. Louis) 76t Louis Lipps (11/19/84 at New Orleans
- 76t Louis Lipps (11/19/84 at New Orleans)
 72 Antwaan Randle El (12/18/05 at Minnesota)
- 72t Antwaan Randle El (10/16/05 vs. Jacksonville)
- 72t Andre Hastings (9/10/95 at Houston)
- * Playoff Game

Longest Kickoff Returns

- 101t Don McCall (11/23/69 at Minnesota)
- 99t Antwaan Randle El (10/13/02 at Cincinnati)
- 98t Allen Rossum (9/23/07 vs. San Francisco)
- 98t Will Blackwell (12/24/00 at San Diego)
- 97t Will Blackwell (10/5/97 at Baltimore)
- 96t Billy Wells (10/13/57 vs. Chicago Cardinals)
- 95t Larry Anderson (10/15/78 at Cleveland)
- 94t Mike Collier (10/26/75 at Green Bay)
- 93t Jim Butler (10/30/66 at Dallas)
- 93t Lynn Chandnois (10/3/53 vs. N.Y. Giants)
- 93t Lynn Chandnois (10/12/52 at Philadelphia)

Longest Interception Returns

- 100t* James Harrison (2/1/09 vs. Arizona)
- 99t Martin Kottler (9/27/33 vs. Chicago Cardinals)
- 91 Jack Hinkle (10/9/43 vs. N.Y. Giants)
- 89 Lawrence Timmons (11/30/08 at New England)
- 86t Glen Edwards (9/30/73 at Houston)
- 84 Joey Porter (9/15/02 vs. Oakland)
- 82t Keyaron Fox (10/25/09 vs. Minnesota)
- 82t Jim Bradshaw (10/24/65 at Philadelphia)
- 82t Tony Compagno (11/7/48 vs. Green Bay)
- 81t Russ Craft (10/17/54 vs. Cleveland)
- 80t Bill Dudley (11/3/46 vs. Washington)

Longest Field Goals

- 55 Kris Brown (10/14/01 at Kansas City)
- 55 Gary Anderson (11/25/84 vs. San Diego)
- 54 Gary Anderson (12/8/91 at Houston)
- 53 Jeff Reed (11/8/10 at Cincinnati)
- Jeff Reed (9/21/08 at Philadelphia)
 Gary Anderson (10/21/84 at Indianapolis)
- 52 Shaun Suisham (10/11/12 at Tennessee)
- Jeff Reed (9/12/10 vs. Atlanta)
 - Kris Brown (9/30/01 at Buffalo)
 - Kris Brown (12/11/00 vs. Philadelphia)
 - Norm Johnson (11/9/97 vs. Baltimore)
 - Gary Anderson (11/13/88 vs. Philadelphia)
 - Gary Anderson (11/22/87 at Cincinnati)
 - Gary Anderson (11/17/85 at Houston)

Longest Fumble Returns

- 102t Travis Davis (12/26/99 vs. Carolina)
- 94t Greg Best (10/16/83 vs. Cleveland)

Longest Blocked Kick Returns

83t Dale Dodrill (12/14/52 at L.A. Rams)





9/25/11 at Indianapolis

STEELERS OPPONENT Longest Plays

Longest Runs From Scrimmage

- 0.J. Simpson (10/29/72 at Buffalo)
- 93t Terrelle Pryor [10/27/13 at Oakland]
- 88t O.J. Simpson (9/28/75 vs. Buffalo)
- 88t Parker Hall (10/29/39 vs. Cleveland Rams) 82t Derrick Alexander (12/18/99 vs. Kansas Citu)
- 79t Ollie Matson (11/25/56 vs. Chicago Cardinals)
- 78t Kevan Barlow (11/17/03 at San Francisco)
- 78t* Curtis Martin (1/5/97 at New England)
- 77t Greg Bell (12/15/85 vs. Buffalo)
- 72t Javon Walker (11/5/06 vs. Denver) James Brooks (10/8/89 vs. Cincinnati) 65t
- 65 Joe Morris (12/21/85 at N.Y. Giants)

Longest Pass Plays

- Frank Filchock to Andy Farkas [10/15/39 vs. Washington Redskins]
- 98t Earl Morrall to Homer Jones (9/11/66 vs. N.Y. Giants)
- 96t Frank Ryan to Ollie Matson (10/1/61 vs. Cleveland Rams)
- 88t Steve Beuerlein to Patrick Jeffers (12/26/99 vs. Carolina)
- 88t Dave Ryan to John Greene [11/10/46 at Detroit]
- Norm Snead to Timmy Brown (10/4/64 at Philadelphia) 87t
- Drew Bledsoe to Terry Glenn (12/6/98 vs. New England) 86t
- 86t Boomer Esiason to Eddie Brown (11/6/88 at Cincinnati)
- 86t Bob Griese to Paul Warfield (11/14/71 at Miami)
- 84t Greg Landry to Ron Jessie (9/16/73 vs. Detroit)
- 83* Kelly Holcomb to Kevin Johnson [1/5/03 vs. Cleveland]
- 83t Aaron Rodgers to Greg Lewis (12/30/09 vs. Green Bay)
- 82t Len Dawson to Otis Taylor (10/18/71 at Kansas City)
- 81t Jack Trudeau to Jessie Hester (11/22/92 vs. Indianapolis)
- 81t Tom Brady to Aaron Dobson (11/3/13 at New England)
- RΠt Tim Tebow to Demaryius Thomas (1/8/12 at Denver)
- 80t Peyton Manning to Marvin Harrison (11/28/05 at Indianapolis) 80t Todd Bouman to Michael Bennett (12/2/01 vs. Minnesota)

Longest Punts

- 84 Harry Newsome (12/20/92 vs. Minnesota)
- 78 Craig Hentrich (1/2/00 vs. Tennessee)
- 71 Todd Sauerbrun (9/13/98 vs. Chicago)
- 69 Greg Coleman (9/21/86 at Minnesota)
- Dan Pastorini (11/9/75 vs. Houston) 68
- 67 Kevin Huber (12/12/10 vs. Cincinnati) Kyle Larson (9/24/06 vs. Cincinnati)
- 66 Brandon Fields (10/24/10 at Miami) Andu Lee (9/23/07 vs. San Francisco)
- Darren Bennett (10/1/95 vs. San Diego)
- 65 Bryan Barker (10/1/00 at Jacksonville)
- Louie Aguiar (9/13/92 vs. N.Y. Jets) Lee Johnson (11/17/85 at Houston) Jerrel Wilson (11/12/72 vs. Kansas City)

Longest Punt Returns

- 96t Bill Dudley (12/3/50 vs. Washington)
- 94t Charlie Rogers (9/26/99 vs. Seattle)
- 91t Eric Metcalf (10/24/93 at Cleveland)
- 90t Bob Hayes (12/8/68 at Dallas)
- 87t Dennis Northcutt (11/2/02 at Cleveland)
- 87t Tommy Vigorito (9/10/81 at Miami)
- 87t Rick Upchurch (11/6/77 at Denver) Robbie Martin (11/24/83 at Detroit) 81t
- Santana Moss (1/15/05 vs. N.Y. Jets)

Longest Kickoff Returns

- 103t Gayle Sayers (9/17/67 vs. Chicago)
- 100t Joshua Cribbs (11/11/07 vs. Cleveland)
- 100t Dante Hall (9/14/03 at Kansas City)
- 100t Gerald McNeil (10/5/86 vs. Cleveland)
- 100t Larru Krause (12/6/70 vs. Green Bau)
- Gaston Green (10/29/90 vs. L.A. Rams)
- 98t Joshua Cribbs (10/18/09 vs. Cleveland)
- 98t Ned Mathews [11/21/43 vs. Detroit]
- 97t Brad Smith (12/19/10 vs. N.Y. Jets) 97t Jamaal Charles (11/22/09 at Kansas Citu)
- Brian Mitchell (9/7/97 vs. Washington) 97t
- 97t
 - Tony Smith (9/27/93 at Atlanta)
- 97t Boyce Green (12/21/86 at Kansas City) 97t JoJo Townsell (12/13/86 at N.Y. Jets)
- 97t Bobby Humphrey (9/6/84 at N.Y. Jets)
- 97t Carl Roaches (9/18/83 at Houston)

Longest Interception Returns

- 100t Chris Carr (10/29/06 at Oakland)
- 97t Darryl Williams (11/7/93 at Cincinnati)
- 95t Don Doll (10/8/49 vs. Detroit)
- 94t Irv Cross (1/25/64 at Philadelphia)
- 94 Andy Studebaker [11/22/09 at Kansas City]
- 92t Leo Sanford (9/26/55 vs. Chicago Cardinals) 91t Hal van Every (11/23/41 vs. Green Bay)
- 90t Bob "Tulsa" Smith (11/9/52 vs. Detroit)
- 87 Joe Blahak (12/9/73 vs. Houston)
- 83t Michael Griffin [12/21/08 at Tennessee]
- 83t Don Perkins (10/8/44 vs. Green Bay)
- 77t Mike Brim (9/13/92 vs. N.Y. Jets)
- 77t Woodrow Lowe (11/25/79 at San Diego) 77t Paul Krause (11/23/69 at Minnesota)
- 75t Daylon McCutcheon (10/5/03 vs. Cleveland)
- 75t Brian Washington (10/2/88 vs. Cleveland)
- 75t* Vernon Perry (1/6/80 vs. Houston)
- 75t George Sauer (11/24/35 vs. Green Bay)

Longest Field Goals

- Blair Walsh (9/29/13 vs. Minnesota [London]) Tony Zendejas (9/12/93 at L.A. Rams)
- 53 Mike Hollis (10/8/95 at Jacksonville) Sam Baker (12/18/63 at Dallas)
- Jeff Wilkins (12/20/07 at St. Louis)
 - Richie Cunningham (8/31/97 vs. Dallas)
 - Mike Hollis (9/1/96 at Jacksonville)
 - Steve Christie [11/14/94 vs. Buffalo]
 - Eddie Murray (10/25/92 at Kansas City) Pat Leahy (9/6/84 at N.Y. Jets)
 - Grant Guthrie (10/11/70 vs. Buffalo)
- Longest Fumble Returns Don Paul (11/10/57 at Cleveland) 89t
- 88t Keith McKenzie (11/9/98 vs. Green Bay)
- 78t Quentin Coryatt (9/18/94 vs. Indianapolis)
- 72t Wendell Harris (9/11/66 vs. N.Y.Giants)
- 70t Al Smith (12/8/91 at Houston)
- 70t Barney Bussey (11/18/90 at Cincinnati)
- Thomas Howard (9/6/81 vs. Kansas City) 65t

Longest Blocked Kick Returns

- Lloyd Burruss (12/21/86 vs. Kansas City)
 - Chris Hudson (9/22/97 at Jacksonville)

^{*}Playoff Game

STEELERS HISTORY (Coldest/Warmest Games, Records at Heinz Field)

Steelers Coldest	Games			
Date	Team	W-L	Score	Temp.
Sun., Dec. 10, 1977	at Cincinnati	L	17-10	2°
Sun., Dec. 17, 1989	New England	W	28-10	5⁰
Sun., Jan. 23, 2005*	New England	L	41-27	11°
Thurs., Dec. 10, 2009	at Cleveland	L	13-6	15°
Sun., Jan. 4, 1976*	Oakland	W	16-10	16°
Sun., Jan. 23, 2011*	N.Y. Jets	W	24-19	17°
Sun., Nov. 24, 2013	at Cleveland	W	27-11	20°
Thurs., Dec. 7, 2006	Cleveland	W	27-7	20°
Sun., Dec. 30, 2001	at Cincinnati	L	26-23 (OT)	20°
Sun., Dec. 18, 1983	at Cleveland	L	30-17	20°
Sun., Jan. 20, 2002*	Baltimore	W	27-10	21°
Sun., Dec. 7, 2008	Dallas	W	20-13	22°
Sun., Dec. 15, 1985	Buffalo	W	30-24	22°
Sun., Dec. 12, 1982	at Buffalo	L	13-0	22°
Sun., Jan. 6, 1980*	Houston	W	27-13	22°
*Playoff game				

Steelers Warmest Games							
Date	Team	W-L	Score	Temp.			
Sun., Oct. 9, 1988	at Phoenix	L	31-14	94°			
Sun., Sept. 20, 1992	at San Diego	W	23-6	92°			
Sun., Sept. 6, 1998	at Baltimore	W	20-13	91°			
Sun., Sept. 18, 1995	at Miami	L	23-10	91°			
Sun., Sept. 18, 2005	at Houston	W	27-7	90°			
Sun., Sept. 26, 2010	at Tampa Bay	W	38-13	90°			

Steelers Records at Heinz Field

Overall Record

82-31-1 (Regular season: 75-28-1; Postseason: 7-3)

Steelers Biggest Wins-Worst Losses

Biggest Win: 38 points (45-7) (10/15/06 vs. Kansas City)

Worst Loss: 24 points (7-31) [12/24/06 vs. Baltimore]

Largest Regular-Season Crowd

Attendance: 65,597 [10/25/09 vs. Minnesota]

Largest Postseason Crowd

Attendance: 66,662 O [1/23/11 vs. N. Y. Jets]

Most Yards Passing

503 Ben Roethlisberger (12/20/09 vs. Green Bay)

Most Touchdown Passes

Ben Roethlisberger (10/9/11 vs. Tennessee; 11/5/07 vs. Baltimore)

Most Passes Completed

Ben Roethlisberger [11/5/06 vs. Denver]

Most Passing Attempts

Tommy Maddox (12/8/02 vs. Houston)

Longest Pass Play

87t Charlie Batch to Heath Miller (9/7/06 vs. Miami)

Most Receptions

13 Hines Ward (11/30/03 vs. Cincinnati)

Most Yards Receiving

253 Plaxico Burress [11/10/02 vs. Atlanta]

196 Antonio Brown (9/22/13 vs. Chicago)

Most Yards Receiving By An Opponent

179 Calvin Johnson (11/17/13 vs. Detroit)

Most Yards Rushing

223 Willie Parker [12/7/06 vs. Cleveland]

Most Yards Rushing By An Opponent

147 Fred Taylor (12/16/07 vs. Jacksonville)

Most Rushing Attempts

37 Amos Zereoue [11/10/02 vs. Atlanta]

Jerome Bettis (11/7/04 vs. Philadelphia) 33

Longest Rushing Play

Jonathan Dwyer (10/9/11 vs. Tennessee) Willie Parker (11/12/06 vs. New Orleans)

Most Quarterback Sacks (Individual)

3.5 James Harrison (11/5/07 vs. Baltimore)

Most Quarterback Sacks (Team)

[12/23/12 vs. Cincinnati; 11/21/10 vs. Oakland; 10/17/10 vs. Cleveland; 11/5/07 vs. Baltimore; 9/24/06 vs. Cincinnati; 12/15/02 vs. Carolina;

12/23/01 vs. Detroit)

Longest Fumble Return

77t LaMarr Woodley (10/25/09 vs. Minnesota)

Longest Interception Return

Joey Porter (9/15/02 vs. Oakland)

Longest Kickoff Return

98t Allen Rossum (9/23/07 vs. San Francisco)

Longest Kickoff Return for a TD

98t Allen Rossum (9/23/07 vs. San Francisco)

Longest Punt Return

84t Antwaan Randle El (10/26/03 vs. St. Louis)

Longest Punt Return for a TD

84t Antwaan Randle El (10/26/03 vs. St. Louis)

Longest Punt

Drew Butler (12/9/12 vs. San Diego)

Longest Field Goal

52 Jeff Reed [9/12/10 vs. Atlanta]

Coldest Game

11° (1/23/05 vs. New England)

17° O [1/23/11 vs. N.Y. Jets]

O Postseason O Heinz Field Attendance Record



STEELERS HISTORY (Attendance, Records at Three Rivers Stadium)

Steelers Att	endance at Three Rivers	Stadium			
Year	Total	Average	Year	Total	Average
1970	318,698	(45,528)	1986	414,937	(51,867)
1971	323,812	(46,259)	1987	353,402	(50,486)
1972	340,549	(48,650)	1988	396,044	(49,506)
1973	377,640	(47,205)	1989	383,494	(47,937)
1974	325,457	(46,494)	1990	434,769	(54,346)
1975	341,205	(46,744)	1991	406,935	(50,867)
1976	330,620	(47,231)	1992	427,282	(53,410)
1977	337,156	(48,165)	1993	440,927	(55,116)
1978	380,258	(47,532)	1994	461,272	(57,659)
1979	391,931	(48,991)	1995	455,913	(56,989)
1980	424,106	(53,013)	1996	466,944	(58,368)
1981	420,964	(52,621)	1997	462,532	(57,817)
1982	208,890	(52,223)	1998	464,619	(58,077)
1983	462,587	(57,823)	1999	416,618	(52,077)
1984	447,288	(55,911)	2000	440,428	(55,053)
1985	436,069	(54,509)			



Steelers Records at Three Rivers Stadium

Overall Record

182-73 (Includes Regular & Postseason Games)

Steelers Biggest Wins-Worst Losses

Biggest Win: 42 points (45-3) (9/8/85 vs. Indianapolis) Worst Loss: 51 points (0-51) (9/10/89 vs. Cleveland)

Largest Postseason Crowd

Attendance 61,545 (1/15/94 vs. San Diego)

Largest Regular Season Crowd

Attendance 60,808 (12/18/94 vs. Cleveland)

Most Yards Passing

374 Mark Malone (9/30/85 vs. Cincinnati)

Most Touchdown Passes

5 Mark Malone (9/8/85 vs. Indianapolis)

Most Passes Completed

30 Terry Bradshaw (11/25/79 vs. Cleveland) Neil O'Donnell (10/19/95 vs. Cincinnati)

Most Passina Attempts

52 Neil O'Donnell (10/19/95 vs. Cincinnati)

Longest Pass Play

89t Neil O'Donnell to Dwight Stone (9/1/91 vs. San Diego)

Most Receptions

14 Courtney Hawkins (11/1/98 vs. Tennessee)

Most Yards Receiving

196 Yancey Thigpen (10/26/97 vs. Jacksonville)

Most Yards Receiving by an Opponent

258 Qadry Ismail (12/12/99 vs. Baltimore)

Most Yards Rushing

190 Barry Foster (9/13/92 vs. N.Y. Jets)

Most Yards Rushing by an Opponent

234 Fred Taylor (11/19/00 vs. Jacksonville)

Most Rushing Attempts

41 Franco Harris (10/17/76 vs. Cincinnati)

Longest Rushing Play

75 Sidney Thornton (9/23/79 vs. Baltimore)

Most Quarterback Sacks

4.5 Chad Brown (10/13/96 vs. Cincinnati)

L.C. Greenwood (11/25/79 vs. Cleveland)

Most Quarterback Sacks (Team)

10 (10/13/96 vs. Cincinnati)

Longest Fumble Return

102t Travis Davis (12/26/99 vs. Carolina)

Longest Kick Return

95t Larry Anderson (11/25/79 vs. Cleveland)

Longest Punt Return

67 John Stagger (9/26/71 vs. Cincinnati)

Longest Punt Return for a TD

53 Hank Poteat (12/16/00 vs. Washington)

Longest Punt

72 Josh Miller (10/26/97 vs. Jacksonville)

Longest Field Goal

55 Gary Anderson (11/25/84 vs. San Diego)

Coldest Game

5° (12/17/89 vs. New England)

STEELERS HISTORY (Monday, Thursday, Saturday, Sunday Night)

Steelers	on Monday Night (Ove	rall: 40-24, Hom	e: 24-5, Away	/ 16-19)			
11/2/70	Cincinnati	21-10	[W]	12/13/93	at Miami	21-20	[
10/18/71	at Kansas City	38-16	[L]	10/3/94	Houston	30-14	[
1/5/73	Washington	21-16	[W]	11/14/94	Buffalo	23-10	[
2/3/73	at Miami	30-26	[L]	9/18/95	at Miami	23-10	
0/28/74	Atlanta	24-17	[W]	11/13/95	Cleveland	20-3]
1/25/74	at New Orleans	28-7	[W]	9/16/96	Buffalo	24-6	[
1/24/75	at Houston	32-9	[W]	10/7/96	at Kansas City	17-7]
0/4/76	at Minnesota	17-6	[L]	11/25/96	at Miami	24-17	[
9/19/77	San Francisco	27-0	[W]	9/22/97	at Jacksonville	30-21	_
10/17/77	Cincinnati	20-14	[w]	11/3/97	at Kansas City	13-10	
10/23/78	Houston	24-17	[L]	10/26/98	at Kansas City	20-13]
1/27/78	at San Francisco	24-7	[W]	11/9/98	Green Bay	27-20	[
9/3/79	at New England	16-13	ot[W]	12/28/98	at Jacksonville	21-3	Ī
10/22/79	Denver	42-7	[w]	10/25/99	Atlanta	13-9	[
2/10/79	at Houston	20-17	[L]	10/29/01	Tennessee	34-7	j
0/20/80	Oakland	45-34	[L]	9/9/02	at New England	34-14	Ţ,
2/22/80	at San Diego	26-17	[L]	10/21/02	Indianapolis	28-10	[
.0/26/81	Houston	26-13	[W]	12/23/02	at Tampa Bay	17-7	j
2/7/81	at Oakland	30-27	[L]	11/17/03	at San Francisco	30-14	
9/13/82	at Dallas	36-28	[W]	10/10/05	at San Diego	24-22	[
0/10/83	at Cincinnati	24-14	[W]	10/31/05	Baltimore	20-19	j
.0/1/84	Cincinnati	38-17	[W]	11/28/05	at Indianapolis	26-7	
1/19/84	at New Orleans	27-24	[L]	9/18/06	at Jacksonville	9-0	
/16/85	at Cleveland	17-7	[L]	11/5/07	Baltimore	38-7	(
/30/85	Cincinnati	37-24	[L]	11/3/07	Miami	3-0	
/30/85	Denver	21-10	[L]	9/29/08	Baltimore	23-20	ot
				11/3/08			
0/13/86	at Cincinnati	24-22	[L]		at Washington	23-6	
0/29/90	L.A. Rams	41-10	[W]	11/9/09	at Denver	28-10	
0/14/91	N.Y. Giants	23-20	[L]	11/8/10	at Cincinnati	27-21	- 1
0/19/92	Cincinnati	20-0	[W]	12/19/11	at San Francisco	20-3	
/27/93	at Atlanta	45-17	[W]	11/12/12	vs. Kansas City	16-13	ot(
1/15/93	Buffalo	23-0	[W]	9/16/13	at Cincinnati	20-10	
Sunday N	light (Overall: 19-20, Hon	ne: 7-7, Away 12-	13)	Thanksgi	ving Day (Overall: 1-6,	Home: 0-0, Away 1	-6)
1/12/78	at L.A. Rams	10-7	[L]	11/23/39	at Philadelphia	17-14	
2/8/85	at San Diego	54-44	[L]	11/28/40	at Philadelphia	7-0	
2/4/88	at Houston	37-34	[W]	11/23/50	at Chicago Cardinals	28-17	
/16/90	Houston	20-9	[W]	11/24/83	at Detroit	45-3	
1/18/90	at Cincinnati	27-3	[L]	11/28/91	at Dallas	20-10	
2/30/90					at Detroit		ot
		34.14	111			19-16	
	at Houston	34-14	[L]	11/26/98		19-16 22-20	- 01
0/6/91	at Indianapolis	21-3	[W]	11/28/13	at Baltimore	19-16 22-20	- 01
0/6/91 1/3/91	at Indianapolis at Denver	21-3 20-13	[W] [L]	11/28/13	at Baltimore	22-20	0.
0/6/91 1/3/91 0/25/92	at Indianapolis at Denver at Kansas City	21-3 20-13 27-3	[W] [L] [W]	11/28/13 Thursday	at Baltimore v Night (Overall: 8-6, Hor	22-20 ne: 6-1, Away 2-5)	
0/6/91 1/3/91 0/25/92 1/28/93	at Indianapolis at Denver at Kansas City at Houston	21-3 20-13 27-3 23-3	[W] [L] [W] [L]	11/28/13 Thursday 12/4/80	at Baltimore Night (Overall: 8-6, Horat Houston	22-20 n e: 6-1, Away 2-5) 6-0	
.0/6/91 .1/3/91 .0/25/92 .1/28/93 .0/30/94	at Indianapolis at Denver at Kansas City at Houston at Arizona	21-3 20-13 27-3 23-3 20-17	[W] [L] [W] [L] ot[L]	11/28/13 Thursday 12/4/80 9/10/81	at Baltimore * Night (Overall: 8-6, Horat Houston at Miami	22-20 ne: 6-1, Away 2-5) 6-0 30-10	
0/6/91 1/3/91 0/25/92 1/28/93 0/30/94 0/12/97	at Indianapolis at Denver at Kansas City at Houston at Arizona Indianapolis	21-3 20-13 27-3 23-3 20-17 24-22	[W] [L] [W] [L] ot[L] [W]	11/28/13 Thursday 12/4/80 9/10/81 9/6/84	at Baltimore **Night (Overall: 8-6, Horat Houston at Miami at N.Y. Jets	22-20 ne: 6-1, Away 2-5) 6-0 30-10 23-17	
0/6/91 1/3/91 0/25/92 1/28/93 0/30/94 0/12/97 1/9/97	at Indianapolis at Denver at Kansas City at Houston at Arizona Indianapolis Baltimore	21-3 20-13 27-3 23-3 20-17 24-22 37-0	[W] [L] [W] [L] ot[L] [W] [W]	11/28/13 Thursday 12/4/80 9/10/81 9/6/84 10/19/95	at Baltimore / Night (Overall: 8-6, Hora at Houston at Miami at N.Y. Jets Cincinnati	22-20 ne: 6-1, Away 2-5) 6-0 30-10 23-17 27-9	
0/6/91 1/3/91 0/25/92 1/28/93 0/30/94 0/12/97 1/9/97	at Indianapolis at Denver at Kansas City at Houston at Arizona Indianapolis Baltimore at Cleveland	21-3 20-13 27-3 23-3 20-17 24-22 37-0 43-0	[W] [L] [W] [L] ot[L] [W] [W]	11/28/13 Thursday 12/4/80 9/10/81 9/6/84 10/19/95 12/2/99	at Baltimore **Night**(Overall: 8-6, Horat Houston at Miami at N.Y. Jets Cincinnati at Jacksonville	22-20 ne: 6-1, Away 2-5) 6-0 30-10 23-17 27-9 20-6	
0/6/91 1/3/91 0/25/92 1/28/93 0/30/94 0/12/97 1/9/97 /12/99 1/19/00	at Indianapolis at Denver at Kansas City at Houston at Arizona Indianapolis Baltimore at Cleveland Jacksonville	21-3 20-13 27-3 23-3 20-17 24-22 37-0 43-0 34-24	[W] [L] [W] [L] ot[L] [W] [W] [W]	11/28/13 Thursday 12/4/80 9/10/81 9/6/84 10/19/95 12/2/99 9/7/06	at Baltimore * Night (Overall: 8-6, Hore at Houston at Miami at N.Y. Jets Cincinnati at Jacksonville Miami	22-20 ne: 6-1, Away 2-5) 6-0 30-10 23-17 27-9 20-6 28-17	
0/6/91 1/3/91 0/25/92 1/28/93 0/30/94 0/12/97 1/9/97 /12/99 1/19/00 2/16/01	at Indianapolis at Denver at Kansas City at Houston at Arizona Indianapolis Baltimore at Cleveland Jacksonville at Baltimore	21-3 20-13 27-3 23-3 20-17 24-22 37-0 43-0 34-24 26-21	[W] [L] [W] ot[L] [W] [W] [W] [W] [W]	11/28/13 Thursday 12/4/80 9/10/81 9/6/84 10/19/95 12/2/99 9/7/06 12/7/06	at Baltimore **Night** (Overall: 8-6, Horal at Houston at Miami at NY. Jets Cincinnati at Jacksonville Miami Cleveland	22-20 ne: 6-1, Away 2-5) 6-0 30-10 23-17 27-9 20-6 28-17 27-7	
0/6/91 1/3/91 0/25/92 1/28/93 0/30/94 0/12/97 1/9/97 /12/99 1/19/00 2/16/01 /15/02	at Indianapolis at Denver at Kansas City at Houston at Arizona Indianapolis Baltimore at Cleveland Jacksonville at Baltimore Oakland	21-3 20-13 27-3 23-3 20-17 24-22 37-0 43-0 34-24 26-21 30-17	[W] [L] [W] (L] or[L] [W] [W] [W] [W] [L]	11/28/13 Thursday 12/4/80 9/10/81 9/6/84 10/19/95 12/2/99 9/7/06 12/7/06 12/20/07	at Baltimore Night (Overall: 8-6, Horat Houston at Miami at N.Y. Jets Cincinnati at Jacksonville Miami Cleveland at St. Louis	22-20 ne: 6-1, Away 2-5) 6-0 30-10 23-17 27-9 20-6 28-17 27-7 41-24	
0/6/91 1/3/91 0/25/92 1/28/93 0/30/94 0/12/97 1/9/97 /1/2/99 1/19/00 2/16/01 /15/02 0/5/03	at Indianapolis at Denver at Kansas City at Houston at Arizona Indianapolis Baltimore at Cleveland Jacksonville at Baltimore Oakland Cleveland	21-3 20-13 27-3 23-3 20-17 24-22 37-0 43-0 34-24 26-21 30-17 33-13	[W] [L] [W] (L] (W] [W] [W] [W] [W] [L] [L]	11/28/13 Thursday 12/4/80 9/10/81 9/6/84 10/19/95 12/2/99 9/7/06 12/7/06 12/20/07 11/20/08	at Baltimore * Night (Overall: 8-6, Hore at Houston at Miami at NX, Jets Cincinnati at Jacksonville Miami Cleveland at St. Louis Cincinnati	22-20 ne: 6-1, Away 2-5) 6-0 30-10 23-17 27-9 20-6 28-17 27-7 41-24 27-10	
0/6/91 1/3/91 0/25/92 1/28/93 0/30/94 0/12/97 1/9/97 /12/99 1/19/00 2/16/01 /15/02 0/5/03 2/28/03	at Indianapolis at Denver at Kansas City at Houston at Arizona Indianapolis Baltimore at Cleveland Jacksonville at Baltimore Oakland Cleveland at Baltimore	21-3 20-13 27-3 23-3 20-17 24-22 37-0 43-0 34-24 26-21 30-17 33-13 13-10	[W] [L] [W] (L] (W] [W] [W] [W] [L] [W] (L] (L] (L]	11/28/13 Thursday 12/4/80 9/10/81 9/6/84 10/19/95 12/2/99 9/7/06 12/7/06 12/20/07 11/20/08 9/10/09	at Baltimore * Night (Overall: 8-6, Horat Houston at Miami at NY. Jets Cincinnati at Jacksonville Miami Cleveland at St. Louis Cincinnati Tennessee	22-20 ne: 6-1, Away 2-5) 6-0 30-10 23-17 27-9 20-6 28-17 27-7 41-24 27-10 13-10	
0/6/91 1/3/91 0/25/92 1/28/93 0/30/94 0/12/97 1/9/97 /12/99 1/19/00 2/16/01 /15/02 0/5/03 2/28/03	at Indianapolis at Denver at Kansas City at Houston at Arizona Indianapolis Baltimore at Cleveland Jacksonville at Baltimore Oakland Cleveland	21-3 20-13 27-3 23-3 20-17 24-22 37-0 43-0 34-24 26-21 30-17 33-13 13-10 17-16	[W] [L] [W] (L] (W] [W] [W] [W] [W] [L] [L]	11/28/13 Thursday 12/4/80 9/10/81 9/6/84 10/19/95 12/2/99 9/7/06 12/7/06 12/20/07 11/20/08	at Baltimore * Night (Overall: 8-6, Hore at Houston at Miami at NX, Jets Cincinnati at Jacksonville Miami Cleveland at St. Louis Cincinnati	22-20 ne: 6-1, Away 2-5) 6-0 30-10 23-17 27-9 20-6 28-17 27-7 41-24 27-10	l ot
0/6/91 1/3/91 0/25/92 1/28/93 0/30/94 0/12/97 1/9/97 1/19/00 2/16/01 0/5/03 2/28/03 2/5/04 1/13/05	at Indianapolis at Denver at Kansas City at Houston at Arizona Indianapolis Baltimore at Cleveland Jacksonville at Baltimore Oakland Cleveland at Baltimore at Jacksonville Cleveland	21-3 20-13 27-3 23-3 20-17 24-22 37-0 43-0 34-24 26-21 30-17 33-13 13-10 17-16 34-21	[W] [L] [W] [L] or[L] [W] [W] [L] [L] or[L] or[L] or[L] [W] [W]	11/28/13 Thursday 12/4/80 9/10/81 9/6/84 10/19/95 12/2/99 9/7/06 12/7/06 12/20/07 11/20/08 9/10/09	at Baltimore * Night (Overall: 8-6, Horat Houston at Miami at NY. Jets Cincinnati at Jacksonville Miami Cleveland at St. Louis Cincinnati Tennessee	22-20 ne: 6-1, Away 2-5) 6-0 30-10 23-17 27-9 20-6 28-17 27-7 41-24 27-10 13-10	l l ot
0/6/91 1/3/91 0/25/92 1/28/93 0/30/94 0/12/97 1/9/97 1/19/00 2/16/01 0/5/03 2/28/03 2/5/04 1/13/05	at Indianapolis at Denver at Kansas City at Houston at Arizona Indianapolis Baltimore at Cleveland Jacksonville at Baltimore Oakland Cleveland at Baltimore at Baltimore	21-3 20-13 27-3 23-3 20-17 24-22 37-0 43-0 34-24 26-21 30-17 33-13 13-10 17-16	[W] [L] [W] (L] (W] [W] [W] [W] [L] [W] (L) [W] (L) [W] (L) [W] (L) [W]	11/28/13 Thursday 12/4/80 9/10/81 9/6/84 10/19/95 12/2/99 9/7/06 12/20/07 11/20/08 12/10/09 12/10/09	at Baltimore Night (Overall: 8-6, Horat Houston at Miami at N.Y. Jets Cincinnati at Jacksonville Miami Cleveland at St. Louis Cincinnati Tennessee at Cleveland	22-20 ne: 6-1, Away 2-5) 6-0 30-10 23-17 27-9 20-6 28-17 27-7 41-24 27-10 13-10	ot
0/6/91 1/3/91 0/25/92 1/28/93 0/30/94 0/12/97 1/9/97 /12/99 1/19/00 2/16/01 /15/02 0/5/03 2/28/03 2/5/04 1/13/05 0/8/06	at Indianapolis at Denver at Kansas City at Houston at Arizona Indianapolis Baltimore at Cleveland Jacksonville at Baltimore Oakland Cleveland at Baltimore at Jacksonville Cleveland	21-3 20-13 27-3 23-3 20-17 24-22 37-0 43-0 34-24 26-21 30-17 33-13 13-10 17-16 34-21	[W] [L] [W] [L] or[L] [W] [W] [L] [L] or[L] or[L] or[L] [W] [W]	11/28/13 Thursday 12/4/80 9/10/81 9/6/84 10/19/95 12/2/99 9/7/06 12/7/06 12/20/07 11/20/08 9/10/09 12/10/09 12/23/10	at Baltimore **Night (Overall: 8-6, Hore at Houston at Miami at NY, Jets Cincinnati at Jacksonville Miami Cleveland at St. Louis Cincinnati Tennessee at Cleveland Carolina	22-20 ne: 6-1, Away 2-5) 6-0 30-10 23-17 27-9 20-6 28-17 27-7 41-24 27-10 13-10 13-6 27-3	ot
0/6/91 1/3/91 0/25/92 1/28/93 0/30/94 0/12/97 1/9/97 1/19/00 2/16/01 /15/02 0/5/03 2/28/03 2/5/04 1/13/05 0/8/06	at Indianapolis at Denver at Kansas City at Houston at Arizona Indianapolis Baltimore at Cleveland Jacksonville at Baltimore Oakland Cleveland at Baltimore at Jacksonville Cleveland at Baltimore at Jacksonville Cleveland	21-3 20-13 27-3 23-3 20-17 24-22 37-0 43-0 34-24 26-21 30-17 33-13 13-10 17-16 34-21 23-13	[W] [L] [W] (L] [W] (K] [W] [W] [L] [L] [L] [W] (L] [W] (L] [W] (L] (W] (U)	11/28/13 Thursday 12/4/80 9/10/81 9/6/84 10/19/95 12/2/99 9/7/06 12/7/06 12/20/07 11/20/08 9/10/09 12/10/09 12/23/10 12/8/11 10/11/12	at Baltimore * Night (Overall: 8-6, Horal at Houston at Miami at NY. Jets Cincinnati at Jacksonville Miami Cleveland at St. Louis Cincinnati Tennessee at Cleveland Carolina Cleveland at Tennessee	22-20 ne: 6-1, Away 2-5) 6-0 30-10 23-17 27-9 20-6 28-17 27-7 41-24 27-10 13-10 13-6 14-3 26-23	ot
0/6/91 1/3/91 0/25/92 1/28/93 0/30/94 0/12/97 1/9/97 1/19/00 2/16/01 7/15/02 0/5/03 2/28/03 2/5/04 1/13/05 0/8/06	at Indianapolis at Denver at Kansas City at Houston at Arizona Indianapolis Baltimore at Cleveland Jacksonville at Baltimore Oakland Cleveland at Baltimore at Jacksonville Cleveland at San Diego at Denver	21-3 20-13 22-3 23-3 20-17 24-22 37-0 43-0 34-24 26-21 30-17 33-13 13-10 17-16 34-21 23-13 31-28	[W] [L] [W] [W] [W] [W] [U] [W] [L] [W] [L] [W] (L] [W] [L] [W] [L] [U] [U] [U] [U] [U] [U] [U] [U] [U]	11/28/13 Thursday 12/4/80 9/10/81 9/6/84 10/19/95 12/2/99 9/7/06 12/7/06 12/20/07 11/20/08 9/10/09 12/10/09 12/23/10 12/8/11 10/11/12	at Baltimore * Night (Overall: 8-6, Horal at Houston at Miami at NY. Jets Cincinnati at Jacksonville Miami Cleveland at St. Louis Cincinnati Tennessee at Cleveland Carolina Cleveland	22-20 ne: 6-1, Away 2-5) 6-0 30-10 23-17 27-9 20-6 28-17 27-7 41-24 27-10 13-10 13-6 14-3 26-23	ot
0/6/91 1/3/91 0/25/92 1/28/93 0/30/94 0/12/97 1/9/97 1/19/90 2/16/01 1/15/02 0/5/03 2/28/03 2/28/03 0/21/07 2/2/07 1/14/08	at Indianapolis at Denver at Kansas City at Houston at Arizona Indianapolis Baltimore at Cleveland Jacksonville at Baltimore Oakland Cleveland at Baltimore at Jacksonville Cleveland at Jacksonville Cleveland at San Diego at Denver Cincinnati	21-3 20-13 20-13 23-3 20-17 24-22 37-0 43-0 34-24 26-21 30-17 33-13 13-10 17-16 34-21 23-13 31-28 24-10	[W] [L] (L] (M) [W] [W] [W] [L] (M) [W] (L] (W] (U) (U) (W) (W) (W)	11/28/13 Thursday 12/4/80 9/10/81 9/6/84 10/19/95 12/2/99 9/7/06 12/7/06 12/20/07 11/20/08 9/10/09 12/10/09 12/10/09 12/23/10 12/8/11 10/11/12 Saturday	at Baltimore * Night (Overall: 8-6, Hor at Houston at Miami at NY. Jets Cincinnati at Jacksonville Miami Cleveland at St. Louis Cincinnati Tennessee at Cleveland Carolina Cleveland at Tennessee *(Overall: 10-4, Home: 4-	22-20 ne: 6-1, Away 2-5) 6-0 30-10 23-17 27-9 20-6 28-17 27-7 41-24 27-10 13-10 13-6 27-3 14-3 26-23 , Away 6-3)	ot
0/6/91 1/3/91 0/25/92 1/28/93 0/30/94 0/12/97 1/9/97 1/19/90 2/16/01 /15/02 0/5/03 2/28/03 2/5/04 1/13/05 0/21/07 2/2/07 1/14/08 0/5/08	at Indianapolis at Denver at Kansas City at Houston at Arizona Indianapolis Baltimore at Cleveland Jacksonville at Baltimore Oakland Cleveland at Baltimore at Jacksonville Cleveland at San Diego at Denver Cincinnati at Cleveland at Jacksonville	21-3 20-13 27-3 23-3 20-17 24-22 37-0 43-0 34-24 26-21 30-17 33-13 13-10 17-16 34-21 23-13 31-28 24-10 10-6 26-21	[W] [L] (W) (W) (W) (W) (W) (U) (W) (W	11/28/13 Thursday 12/4/80 9/10/81 9/10/81 9/10/84 10/19/95 12/2/99 9/7/06 12/20/07 11/20/08 9/10/09 12/10/09 12/23/10 12/8/11 10/11/12 Saturday 12/20/75	at Baltimore **Night (Overall: 8-6, Horal Houston at Miami at N.Y. Jets Cincinnati at Jacksonville Miami Cleveland at St. Louis Cincinnati Tennessee at Cleveland Carolina Cleveland at Tennessee **Toverall: 10-4, Home: 4-at L.A. Rams	22-20 ne: 6-1, Away 2-5) 6-0 30-10 23-17 27-9 20-6 28-17 27-7 41-24 27-10 13-16 27-3 14-3 26-23 , Away 6-3)	 ot
0/6/91 1/3/91 0/25/92 1/28/93 0/30/94 0/12/97 1/9/97 1/19/97 1/19/00 2/16/01 1/15/02 0/5/03 2/28/03 2/5/04 1/13/05 0/21/07 2/22/07 7/14/08 0/5/08	at Indianapolis at Denver at Kansas City at Houston at Arizona Indianapolis Baltimore at Cleveland Jacksonville at Baltimore Oakland Cleveland at Baltimore at Jacksonville Cleveland at San Diego at Denver Cincinnati at Cleveland at Cleveland	21-3 20-13 20-13 23-3 20-17 24-22 37-0 43-0 34-24 26-21 30-17 33-13 13-10 17-16 34-21 23-13 31-28 24-10 10-6 26-21 38-28	[W] [L] (L] (L) (W) [W] [L] (W) (L) (W) (W) (W) (W) (W) (W)	11/28/13 Thursday 12/4/80 9/10/81 9/6/84 10/19/95 12/2/99 9/7/06 12/20/07 11/20/08 9/10/09 12/10/09 12/23/10 12/8/11 10/11/12 Saturday 12/20/75 12/9/78	at Baltimore Night (Overall: 8-6, Horat Houston at Miami at N.Y. Jets Cincinnati at Jacksonville Miami Cleveland at St. Louis Cincinnati Tennessee at Cleveland Carolina Cleveland at Tennessee of Coverall: 10-4, Home: 4-1 at L.A. Rams Baltimore	22-20 10: 6-1, Away 2-5) 6-0 30-10 23-17 27-9 20-6 28-17 27-7 41-24 27-10 13-16 27-3 14-3 26-23 , Away 6-3) 10-3 35-13	 ot
0/6/91 1/3/91 1/3/91 1/28/93 0/30/94 0/12/97 1/9/97 1/19/99 1/19/00 2/16/01 1/15/02 0/5/03 2/28/03 2/5/04 1/13/05 0/8/06 0/21/07 2/26/08 0/5/08 0/4/09 1/29/09	at Indianapolis at Denver at Kansas City at Houston at Arizona Indianapolis Baltimore at Cleveland Jacksonville at Baltimore oakland Cleveland at Baltimore at Jacksonville Cleveland at San Diego at Denver Cincinnati at Cleveland at Jacksonville San Diego at Baltimore	21-3 20-13 27-3 23-3 20-17 24-22 37-0 43-0 34-24 26-21 30-17 33-13 13-10 17-16 34-21 23-13 31-28 24-10 10-6 26-21 38-28 20-17	[W] [L] o(L) [W] [W] [W] [L] o(L) (W) (W) (W) (W) (W) (W) o(L)	11/28/13 Thursday 12/4/80 9/10/81 9/6/84 10/19/95 12/2/99 9/7/06 12/7/06 12/20/07 11/20/08 9/10/09 12/10/09 12/10/09 12/23/10 12/8/11 10/11/12 Saturday 12/20/75 12/9/78 12/16/78	at Baltimore * Night (Overall: 8-6, Hor at Houston at Miami at NY. Jets Cincinnati at Jacksonville Miami Cleveland at St. Louis Cincinnati Tennessee at Cleveland Carolina Cleveland at Tennessee (Verall: 10-4, Home: 4-1 at L.A. Rams Baltimore at Denver	22-20 ne: 6-1, Away 2-5) 6-0 30-10 23-17 27-9 20-6 28-17 27-7 41-24 27-10 13-10 13-6 27-3 14-3 26-23 , Away 6-3) 10-3 35-13 21-17	ot
0/6/91 1/3/91 0/25/92 1/28/93 0/30/94 0/12/97 1/9/97 1/19/00 2/16/01 1/15/02 0/5/03 2/28/03 2/5/04 1/13/05 0/8/06 0/21/07 2/2/07 1/4/08 0/5/08 0/4/09 1/29/09 0/31/10	at Indianapolis at Denver at Kansas City at Houston at Arizona Indianapolis Baltimore at Cleveland Jacksonville at Baltimore oakland Cleveland at Baltimore at Jacksonville Cleveland at San Diego at Denver Cincinnati at Cleveland at Jacksonville San Diego at Baltimore at Jacksonville	21-3 20-13 20-13 27-3 23-3 20-17 24-22 37-0 43-0 34-24 26-21 30-17 33-13 13-10 17-16 34-21 23-13 31-28 24-10 10-6 26-21 38-28 20-17 20-10	[W] [L]	11/28/13 Thursday 12/4/80 9/10/81 9/10/81 9/10/84 10/19/95 12/2/99 9/7/06 12/20/07 11/20/08 9/10/09 12/10/09 12/23/10 12/8/11 10/11/12 Saturday 12/20/75 12/9/78 12/16/78 12/16/78	at Baltimore **Night (Overall: 8-6, Horal Houston at Miami at N.Y. Jets Cincinnati at Jacksonville Miami Cleveland at St. Louis Cincinnati Tennessee at Cleveland Carolina Cleveland at Tennessee **(Overall: 10-4, Home: 4-at L.A. Rams Baltimore at Denver at N.Y. Jets	22-20 ne: 6-1, Away 2-5) 6-0 30-10 23-17 27-9 20-6 28-17 27-7 41-24 27-10 13-16 27-3 14-3 26-23 , Away 6-3) 10-3 35-13 21-17 34-7	oth
0/6/91 1/3/91 0/25/92 1/28/93 0/30/94 0/12/97 1/9/97 1/19/90 2/16/01 1/15/02 0/5/03 2/5/04 1/13/05 0/8/06 0/21/07 2/20/7 1/4/08 0/5/08 0/4/09 1/29/09 0/31/10	at Indianapolis at Denver at Kansas City at Houston at Arizona Indianapolis Baltimore at Cleveland Jacksonville at Baltimore Oakland Cleveland at Baltimore at Jacksonville Cleveland at San Diego at Denver Cincinnati at Cleveland at Jacksonville San Diego at Baltimore at Jacksonville San Diego at Baltimore	21-3 20-13 20-13 23-3 20-17 24-22 37-0 43-0 34-24 26-21 30-17 33-13 13-10 17-16 34-21 23-13 31-28 24-10 10-6 26-21 38-28 20-17 20-10 39-26	[W] [L] (L] (W) [W] [W] (L) (W) (W) (W) (W) (W) (W) (W)	11/28/13 Thursday 12/4/80 9/10/81 9/6/84 10/19/95 12/2/99 9/7/06 12/20/07 11/20/08 9/10/09 12/10/09 12/23/10 12/8/11 10/11/12 Saturday 12/16/78 12/16/78 12/16/78 12/16/83	at Baltimore Night (Overall: 8-6, Horal Houston at Miami at N.Y. Jets Cincinnati at Jacksonville Miami Cleveland at St. Louis Cincinnati Tennessee at Cleveland Carolina Cleveland at Tennessee at L.A. Rams Baltimore at Denver at N.Y. Jets at N.Y. Giants	22-20 10: 6-1, Away 2-5) 6-0 30-10 23-17 27-9 20-6 28-17 22-7 41-24 27-10 13-16 22-3 14-3 26-23 , Away 6-3) 10-3 35-13 21-17 28-10	ot
0/6/91 1/3/91 1/3/91 1/28/93 0/30/94 0/12/97 1/9/97 1/19/97 1/19/00 2/16/01 1/15/02 0/5/03 2/28/03 2/5/04 1/13/05 0/8/06 0/21/07 2/2/07 1/14/08 0/5/08 0/4/09 1/29/09 0/31/10 1/14/10 2/5/10	at Indianapolis at Denver at Kansas City at Houston at Arizona Indianapolis Baltimore at Cleveland Jacksonville at Baltimore at Baltimore at Baltimore at Jacksonville Cleveland at Baltimore at Jacksonville Cleveland at San Diego at Denver Cincinnati at Cleveland at Jacksonville San Diego at Baltimore at New Orleans New England at Baltimore	21·3 20·13 20·13 27·3 23·3 20·17 24·22 37·0 43·0 34·24 26·21 30·17 33·13 13·10 17·16 34·21 23·13 31·28 24·10 10·6 26·21 38·28 20·17 20·10 39·26 13·10	[W] [L] (W] (L) (W) [W] [W] (L) (W) (W) (W) (W) (W) (U) (U) (U	11/28/13 Thursday 12/4/80 9/10/81 9/6/84 10/19/95 12/2/99 9/7/06 12/7/06 12/2/07 11/20/08 9/10/09 12/10/09 12/10/09 12/23/10 12/8/11 10/11/12 Saturday 12/20/75 12/9/78 12/10/83 12/11/85 12/13/86	at Baltimore * Night (Overall: 8-6, Horat Houston at Miami at NY. Jets Cincinnati at Jacksonville Miami Cleveland at St. Louis Cincinnati Tennessee at Cleveland Carolina Cleveland at Tennessee to Cleveland at Tennessee at Leveland at Tennessee at Cleveland at Tennessee at Cleveland at Tennessee to Cleverall: 10-4, Home: 4-1 at L.A. Rams Baltimore at Denver at NY. Jets at NY. Jets at NY. Giants at NY. Jets	22-20 10: 6-1, Away 2-5) 6-0 30-10 23-17 27-9 20-6 28-17 27-7 41-24 27-10 13-10 13-6 27-3 14-3 26-23 , Away 6-3) 10-3 35-13 21-17 34-7 28-10 45-24	ot
0/6/91 1/3/91 1/3/91 1/28/93 0/30/94 0/12/97 1/9/97 1/19/90 2/16/01 1/15/02 0/5/03 2/28/03 2/5/04 1/13/05 0/21/07 2/2/07 1/14/08 0/5/08 0/4/09 1/29/09 0/31/10 1/14/10 2/5/5/11	at Indianapolis at Denver at Kansas City at Houston at Arizona Indianapolis Baltimore at Cleveland Jacksonville at Baltimore at Jacksonville Cleveland at Baltimore at Jacksonville Cleveland at San Diego at Denver Cincinnati at Cleveland at Jacksonville San Diego at Baltimore at New Orleans New England at Baltimore at New Orleans New England at Baltimore at Indianoplis	21-3 20-13 20-13 27-3 23-3 20-17 24-22 37-0 43-0 34-24 26-21 30-17 33-13 13-10 17-16 34-21 23-13 31-28 24-10 10-6 26-21 38-28 20-17 20-10 39-26 13-10 23-20	[W] L] %[L] %[L] [W] [W] [L] %[L] %[L] %[L] (W)	11/28/13 Thursday 12/4/80 9/10/81 9/10/81 9/10/84 10/19/95 12/2/99 9/7/06 12/20/07 11/20/08 9/10/09 12/10/09 12/23/10 12/8/11 10/11/12 Saturday 12/20/75 12/9/78 12/16/78 12/10/83 12/21/85 12/13/86	at Baltimore **Night (Overall: 8-6, Horal Houston at Miami at N.Y. Jets Cincinnati at Jacksonville Miami Cleveland at St. Louis Cincinnati Tennessee at Cleveland Carolina Cleveland at Tennessee **(Overall: 10-4, Home: 4-at L.A. Rams Baltimore at Denver at N.Y. Jets at N.Y. Jets at N.Y. Giants at N.Y. Jets Cleveland	22-20 ne: 6-1, Away 2-5) 6-0 30-10 23-17 27-9 20-6 28-17 27-7 41-24 27-10 13-16 27-3 14-3 26-23 , Away 6-3) 10-3 35-13 21-17 34-7 28-10 45-24 419-13	ot
0/6/91 1/3/91 0/25/92 1/28/93 0/30/94 0/12/97 1/9/97 1/19/00 2/16/01 1/15/02 0/5/03 2/28/03 2/5/04 1/13/05 0/8/06 0/21/07 2/20/07 1/14/08 0/4/09 1/29/09 0/31/10 1/14/10 2/5/10 1/14/11	at Indianapolis at Denver at Kansas City at Houston at Arizona Indianapolis Baltimore at Cleveland Jacksonville at Baltimore Oakland Cleveland at Baltimore at Jacksonville Cleveland at San Diego at Denver Cincinnati at Cleveland at San Diego at Baltimore at Jacksonville San Diego at Baltimore at Jacksonville San Diego at Baltimore at New Orleans New England at Baltimore at Indianoplis Baltimore	21-3 20-13 20-13 20-13 23-3 20-17 24-22 37-0 43-0 34-24 26-21 30-17 33-13 13-10 17-16 34-21 23-13 31-28 24-10 10-6 26-21 38-28 20-17 20-10 39-26 13-10 23-20 23-20	[W] [L] (L] (W) [W] [W] (L) (W) (W) (W) (W) (W) (W) (W)	11/28/13 Thursday 12/4/80 9/10/81 9/6/84 10/19/95 12/2/99 9/7/06 12/20/07 11/20/08 9/10/09 12/10/09 12/23/10 12/8/11 10/11/12 Saturday 12/16/78 12/13/86 12/26/87 12/16/95	at Baltimore **Night (Overall: 8-6, Horal Houston at Miami at N.Y. Jets Cincinnati at Jacksonville Miami Cleveland at St. Louis Cincinnati Tennessee at Cleveland Carolina Cleveland at Tennessee **ICH Cleveland Carolina Cleveland at Tennessee **ICH Cleveland All Home: 4-1 at L.A. Rams **Baltimore at Denver at N.Y. Jets **at N.Y. Jets **Cleveland New England	22-20 10: 6-1, Away 2-5) 6-0 30-10 23-17 27-9 20-6 28-17 27-7 41-24 27-10 13-16 27-3 14-3 26-23 , Away 6-3) 10-3 35-13 21-17 28-10 45-24 19-13 41-27	ot
0/6/91 1/3/91 1/3/91 1/28/93 0/30/94 0/12/97 1/9/97 1/19/09 2/16/01 1/15/02 0/5/03 2/28/03 2/5/04 1/13/05 0/8/06 0/21/07 2/2/07 1/14/08 0/5/08 0/4/09 1/29/09 0/31/10 1/14/10 2/5/11 1/6/11 1/6/11	at Indianapolis at Denver at Kansas City at Houston at Arizona Indianapolis Baltimore at Cleveland Jacksonville at Baltimore at Baltimore at Baltimore at Jacksonville Cleveland at Baltimore at Jacksonville Cleveland at San Diego at Denver Cincinnati at Cleveland at Jacksonville San Diego at Denver et New Orleans New England at Baltimore at Natimore at Indianoplis Baltimore at Indianoplis Baltimore at Kansas City	21-3 20-13 20-13 27-3 23-3 20-17 24-22 37-0 43-0 43-0 34-24 26-21 30-17 33-13 13-10 17-16 34-21 23-13 31-28 24-10 10-6 26-21 38-28 20-17 20-10 39-26 13-10 23-20 23-20 21-3-9	[W] [L]	11/28/13 Thursday 12/4/80 9/10/81 9/6/84 10/19/95 12/2/99 9/7/06 12/7/06 12/20/07 11/20/08 9/10/09 12/10/09 12/10/09 12/23/10 12/8/11 10/11/12 Saturday 12/20/75 12/9/78 12/10/83 12/11/85 12/16/85 12/13/86 12/26/87 12/16/95 12/13/97	at Baltimore * Night (Overall: 8-6, Horal Houston at Miami at NY. Jets Cincinnati at Jacksonville Miami Cleveland at St. Louis Cincinnati Tennessee at Cleveland Carolina Cleveland at Tennessee (Overall: 10-4, Home: 4-at L.A. Rams Baltimore at Denver at NY. Jets at NY. Jets Cleveland New England New England at New England at New England at New England at New England	22-20 10: 6-1, Away 2-5) 6-0 30-10 23-17 27-9 20-6 28-17 27-7 41-24 41-24 27-10 13-10 13-6 27-3 14-3 26-23 , Away 6-3) 10-3 35-13 21-17 34-7 28-10 45-24 19-13 41-27 24-21	ot)
0/6/91 1/3/91 1/3/91 1/28/93 0/30/94 0/12/97 1/9/97 1/19/99 1/15/02 0/5/03 2/28/03 2/5/04 1/13/05 0/21/07 2/2/07 1/14/08 0/5/08 0/4/09 1/12/09 0/31/10 1/14/10 2/5/11 1/14/10 2/5/11 1/14/10 1/14/10 1/14/10 1/14/10 1/14/11	at Indianapolis at Denver at Kansas City at Houston at Arizona Indianapolis Baltimore at Cleveland Jacksonville at Baltimore at Jacksonville Cleveland at Baltimore at Jacksonville Cleveland at San Diego at Denver Cincinnati at Cleveland at Jacksonville San Diego at Denver cincinnati at Cleveland at Jacksonville San Diego at Baltimore at New Orleans New England at Baltimore at Indianoplis Baltimore at Indianoplis Baltimore at Kansas City at Denver	21-3 20-13 20-13 27-3 23-3 20-17 24-22 37-0 43-0 34-24 26-21 30-17 33-13 13-10 17-16 34-21 23-13 31-28 24-10 10-6 26-21 38-28 20-17 20-10 39-26 13-10 23-20 23-20 23-20 13-9 31-19	[W] L] %[L] %[L] [W] [W] [W] [L] %[L] (W)	11/28/13 Thursday 12/4/80 9/10/81 9/6/84 10/19/95 12/2/99 9/7/06 12/20/07 11/20/08 9/10/09 12/10/09 12/23/10 12/8/11 10/11/12 Saturday 12/16/78 12/13/86 12/26/87 12/16/95	at Baltimore **Night (Overall: 8-6, Horal Houston at Miami at N.Y. Jets Cincinnati at Jacksonville Miami Cleveland at St. Louis Cincinnati Tennessee at Cleveland Carolina Cleveland at Tennessee **ICH Cleveland Carolina Cleveland at Tennessee **ICH Cleveland All Home: 4-1 at L.A. Rams **Baltimore at Denver at N.Y. Jets **at N.Y. Jets **Cleveland New England	22-20 10: 6-1, Away 2-5) 6-0 30-10 23-17 27-9 20-6 28-17 27-7 41-24 27-10 13-16 27-3 14-3 26-23 , Away 6-3) 10-3 35-13 21-17 28-10 45-24 19-13 41-27	ot
0/6/91 1/3/91 0/25/92 1/28/93 0/30/94 0/12/97 1/9/97 1/19/00 2/16/01 1/15/02 0/5/03 2/5/04 1/13/05 0/8/06 0/21/07 2/28/07 1/14/08 0/4/09 1/29/09 0/31/10 1/14/10 2/5/10 1/14/10 2/5/10 1/14/10 2/5/10 1/14/10 2/5/10 1/14/10 2/5/10 1/14/10 2/5/11 1/6/11 1/27/11 1/9/12 0/21/12	at Indianapolis at Denver at Kansas City at Houston at Arizona Indianapolis Baltimore at Cleveland Jacksonville at Baltimore at Baltimore at Baltimore at Jacksonville Cleveland at San Diego at Denver Cincinnati at Cleveland at Jacksonville San Diego at Denver Cincinnati at Cleveland at Jacksonville San Biego at Baltimore at New Orleans New England at Baltimore at Indianoplis Baltimore at Kansas City at Denver at Cincinnati	21-3 20-13 20-13 20-13 20-17 24-22 37-0 43-0 34-24 26-21 30-17 33-13 13-10 17-16 34-21 23-13 31-28 24-10 10-6 26-21 38-28 20-17 20-10 39-26 13-10 23-20 23-20 13-9 31-19 24-17	[W] L]	11/28/13 Thursday 12/4/80 9/10/81 9/6/84 10/19/95 12/2/99 9/7/06 12/7/06 12/20/07 11/20/08 9/10/09 12/10/09 12/10/09 12/23/10 12/8/11 10/11/12 Saturday 12/20/75 12/9/78 12/10/83 12/11/85 12/16/85 12/13/86 12/26/87 12/16/95 12/13/97	at Baltimore * Night (Overall: 8-6, Horal Houston at Miami at NY. Jets Cincinnati at Jacksonville Miami Cleveland at St. Louis Cincinnati Tennessee at Cleveland Carolina Cleveland at Tennessee (Overall: 10-4, Home: 4-at L.A. Rams Baltimore at Denver at NY. Jets at NY. Jets Cleveland New England New England at New England at New England at New England at New England	22-20 10: 6-1, Away 2-5) 6-0 30-10 23-17 27-9 20-6 28-17 27-7 41-24 41-24 27-10 13-10 13-6 27-3 14-3 26-23 , Away 6-3) 10-3 35-13 21-17 34-7 28-10 45-24 19-13 41-27 24-21	ot)
0/6/91 1/3/91 1/3/91 0/25/92 1/28/93 0/30/94 0/12/97 1/19/97 1/19/99 1/19/90 2/16/01 1/15/02 0/5/03 2/28/03 2/25/04 1/13/05 0/8/06 0/21/07 2/2/07 1/14/08 0/5/08 0/4/09 1/29/09 0/31/10 1/14/10 2/5/11 1/6/11 1/6/11 1/27/11	at Indianapolis at Denver at Kansas City at Houston at Arizona Indianapolis Baltimore at Cleveland Jacksonville at Baltimore at Jacksonville Cleveland at Baltimore at Jacksonville Cleveland at San Diego at Denver Cincinnati at Cleveland at Jacksonville San Diego at Denver cincinnati at Cleveland at Jacksonville San Diego at Baltimore at New Orleans New England at Baltimore at Indianoplis Baltimore at Indianoplis Baltimore at Kansas City at Denver	21-3 20-13 20-13 20-13 20-17 24-22 37-0 43-0 43-0 34-24 26-21 30-17 33-13 31-28 24-10 10-6 26-21 38-28 20-17 20-10 39-26 13-10 23-20 23-20 21-39 31-19 24-17 13-10		11/28/13 Thursday 12/4/80 9/10/81 9/10/81 12/2/99 9/7/06 12/20/07 11/20/08 9/10/09 12/10/09 12/23/10 12/8/11 10/11/12 Saturday 12/20/75 12/16/78 12/16/78 12/16/78 12/16/78 12/16/78 12/16/78 12/16/97 12/18/99	at Baltimore **Night (Overall: 8-6, Horal Houston at Miami at N.Y. Jets Cincinnati at Jacksonville Miami Cleveland at St. Louis Cincinnati Tennessee at Cleveland Carolina Cleveland at Tennessee of Cleveland at L.A. Rams Baltimore at Denver at N.Y. Jets at N.Y. Jets Cleveland New England at New England at Kansas City	22-20 ne: 6-1, Away 2-5) 6-0 30-10 23-17 27-9 20-6 28-17 27-7 41-24 27-10 13-10 13-6 27-3 14-3 26-23 , Away 6-3) 10-3 35-13 21-17 34-7 28-10 45-24 19-13 41-27 24-21 35-19	oth
.0/6/91 .1/3/91 .0/25/92 .1/28/93	at Indianapolis at Denver at Kansas City at Houston at Arizona Indianapolis Baltimore at Cleveland Jacksonville at Baltimore at Baltimore at Baltimore at Jacksonville Cleveland at San Diego at Denver Cincinnati at Cleveland at Jacksonville San Diego at Denver Cincinnati at Cleveland at Jacksonville San Biego at Baltimore at New Orleans New England at Baltimore at Indianoplis Baltimore at Kansas City at Denver at Cincinnati	21-3 20-13 20-13 20-13 20-17 24-22 37-0 43-0 34-24 26-21 30-17 33-13 13-10 17-16 34-21 23-13 31-28 24-10 10-6 26-21 38-28 20-17 20-10 39-26 13-10 23-20 23-20 13-9 31-19 24-17	[W] L]	11/28/13 Thursday 12/4/80 9/10/81 9/10/81 9/10/84 10/19/95 12/2/99 9/7/06 12/20/07 11/20/08 9/10/09 12/10/09 12/23/10 12/8/11 10/11/12 Saturday 12/16/78 12/16/78 12/16/85 12/13/97 12/18/99 12/16/00	at Baltimore **Night (Overall: 8-6, Horal Houston at Miami at N.Y. Jets Cincinnati at Jacksonville Miami Cleveland at St. Louis Cincinnati Tennessee at Cleveland Carolina Cleveland at Tennessee **At L.A. Rams Baltimore at Denver at L.A. Rams Baltimore at Denver at N.Y. Jets at N.Y. Jets Cleveland New England at Kansas City Washington	22-20 10: 6-1, Away 2-5) 6-0 30-10 23-17 27-9 20-6 28-17 27-7 41-24 27-10 13-10 13-6 27-3 14-3 26-23 , Away 6-3) 10-3 35-13 21-17 28-10 45-24 19-13 41-27 24-21 35-19 24-3	ot

STEELERS Miscellaneous Records

Steelers Regula	r-Season	Streaks	ì					
CONSECUTIVE VICTOR	RIES							
Overall	16	Sept.	26,	2004	-	Sept.	18,	2005
	11	Oct.	5,	1975	-	Dec.	13,	1975
	10	Oct.	17,	1976	-	Sept.	19,	1977
	9	Nov.	19,	1978	-	Sept.	23,	1979
At Home	14	Oct.	29,	1978	-	Sept.	28,	1980
	13	Sept.	17,	1972	-	Nov.	5,	1973
	11	Oct.	29,	1995	-	Dec.	8,	1996
On Road	11	Sept.	26,	2004	-	Nov.	6,	2005
	9	Nov.	17,	1974	-	Nov.	30,	1975
	6	Sept.	30,	2001	-	Dec.	16,	2001
Start of Season	7	Sept.	3,	1978	-	Oct.	15,	1978
End of Season	14	Sept.	26,	2004	-	Jan.	2,	2005



The Steelers longest regular-season winning streak began vs. the Miami Dolphins (9/26/04) and went all the way through the Houston Texans (9/18/05).

Reg. Season

Postseason

W-L



200-Yd.

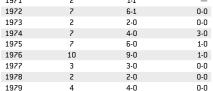
Games


Year

CONSECUTIVE LOSSES

Uverall	16	Sept.	28,	1969	-	UCt.	პ,	1970
	13	Dec.	3,	1944	-	Nov.	18,	1945
At Home	11	Dec.	15,	1943	-	Nov.	4,	1945
	8	Sept.	16,	1934	-	Oct.	9,	1935
On Road	11	Dec.	8,	1968	-	Oct.	3,	1970
	8	Nov.	23,	1947	-	Dec.	12,	1948
Start of Season	10	Sept.	24,	1944	-	Dec.	3,	1944
End of Season	13	Sept.	28,	1969		Dec.	21,	1969

When the Steelers Rush for 200 Yards (since 1970 merger)								
Year	200-Yd. Games	Reg. Season W-L	Postseason W-L					
1970	1	0-1	_					
1971	2	1-1	_					
1972	7	6-1	0-0					
1973	2	2-0	0-0					
1974	7	4-0	3-0					





1980	0	0-0	_
1981	3	3-0	_
1982	2	2-0	0-0
1983	5	4-1	0-0
1984	1	1-0	0-0
1985	2	2-0	_
1986	3	3-0	-
1987	3	3-0	_
1988	3	3-0	_
1989	1	1-0	0-0
1990	1	1-0	_
1991	0	0-0	_
1992	2	2-0	0-0
1993	3	3-0	0-0
1994	3	2-0	1-0
1995	0	0-0	0-0
1996	4	3-0	1-0
1997	2	2-0	0-0
1998	2	0-2	_
1999	2	2-0	_
2000	1	1-0	_
2001	7	7-0	0-0
2002	2	2-0	0-0
2003	0	0-0	_
2004	2	2-0	0-0
2005	4	4-0	0-0
2006	4	4-0	_
2007	1	1-0	0-0
2008	0	0-0	0-0
2009	1	1-0	_
2010	2	2-0	0-0
2011	0	0-0	0-0
2012	0	0-0	_
2013	0	0-0	_
TOTAL	111	98-6	7-0
Record in 197		Record in 2000s: 22-0	

Record in 1980s: **42-3** Record in 1980s: **22-1** Record in 1990s: **17-2** Record in 2000s: 22-0
Record in 2010s: 2-0
*All records include postseason

STEELERS HISTORY (Overtime, Year-by-Year Home/Away Records)

Steelers	in Overtime (Overall:	23-18-2 Home: 12-2-	1 ∆wav-1	1-16-1)			
							for d
9/22/74	at Denver	35-35	[T]	11/11/01	at Cleveland	15-12	[W]
9/24/78	Cleveland	15-9	[W]	12/30/01	at Cincinnati	26-23	[L]
9/3/79	at New England	16-13	[W]	9/29/02	Cleveland	16-13	[W]
11/25/79	Cleveland	33-30	[W]	11/10/02	Atlanta	34-34	[T]
9/27/81	New England	27-21	[W]	1/11/03	at Tennessee *	34-31	[L]
9/19/82	Cincinnati	26-20	[W]	12/28/03	at Baltimore	13-10	[L]
12/2/84	at Houston	23-20	[L]	1/15/05	N.Y. Jets*	20-17	[W]
9/28/86	at Houston	22-16	[W]	10/16/05	Jacksonville	23-17	[L]
11/23/86	at Cleveland	37-31	[L]	11/20/05	at Baltimore	16-13	[L]
11/30/86	at Chicago	13-10	[L]	10/22/06	at Atlanta	41-38	(L)
12/31/89	at Houston*	26-23	[W]	12/31/06	at Cincinnati	23-17	(W)
11/10/91	at Cincinnati	33-27	[W]	11/18/07	at N.Y. Jets	19-16	(L)
1/8/94	at Kansas City *	27-24	[L]	9/29/08	Baltimore	23-20	(W)
10/30/94	at Arizona	20-17	[L]	9/10/09	Tennessee	13-10	(W)
11/6/94	at Houston	12-9	[W]	11/22/09	at Kansas City	27-24	(L)
11/20/94	Miami	16-13	[W]	11/29/09	at Baltimore	20-17	(L)
11/5/95	at Chicago	37-34	[w]	9/12/10	Atlanta	15-9	(W)
10/26/97	Jacksonville	23-17	[W]	11/28/10	at Buffalo	19-16	(W)
11/30/97	at Arizona	26-20	[w]	1/8/12	at Denver*	29-23	(L)
12/13/97	at New England	24-21	[w]	11/12/12	Kansas City	16-13	(W)
11/26/98	at Detroit	19-16	[L]	12/16/12	at Dallas	27-24	(L)
11/12/00	Philadelphia	26-23	[L]	* Postseason			

Steele	rs Year-by-Ye	ear Record at	Home (Since	e 1970)					
Year	Pre- Season	Regular Season	Post- Season	Overall	Year	Pre- Season	Regular Season	Post- Season	Overall
1970	1-0	4-3	_	5-3	1993	1-1	6-2	0-0	7-3
1971	1-1	5-2	_	6-3	1994	1-1	7-1	1-1	9-3
1972	1-0-1	7-0	1-1	9-1-1	1995	0-2	6-2	2-0	8-4
1973	2-0	7-1	0-0	9-1	1996	2-0	7-1	1-0	10-1
1974	2-0	5-2	1-0	8-2	1997	2-0	7-1	1-1	10-2
1975	1-1	6-1	2-0	9-2	1998	2-0	5-3	_	7-3
1976	1-1	6-1	0-0	7-2	1999	1-1	2-6	_	3-7
1977	2-0	6-1	0-0	8-1	2000	2-0	4-4	_	6-4
1978	1-0	7-1	2-0	10-1	2001	2-0	7-1	1-1	10-2
1979	1-0	8-0	2-0	11-0	2002	1-1	5-2-1	1-0	7-3-1
1980	0-1	6-2	_	6-3	2003	1-1	4-4	_	5-5
1981	1-0	5-3	_	6-3	2004	1-1	8-0	1-1	10-2
1982	2-0	4-0	0-1	6-1	2005	2-0	5-3	0-0	7-3
1983	0-1	4-4	0-0	4-5	2006	0-2	5-3	_	5-5
1984	1-0	6-2	0-0	7-2	2007	1-1	7-1	0-1	8-3
1985	0-1	5-3	_	5-4	2008	2-0	6-2	2-0	10-2
1986	0-1	4-4	_	4-5	2009	2-0	6-2	_	8-2
1987	0-1	4-3	_	4-4	2010	2-0	5-3	2-0	9-3
1988	1-0	4-4	_	5-4	2011	2-0	7-1	0-0	9-1
1989	0-1	4-4	0-0	4-5	2012	2-0	5-3	_	7-3
1990	1-0	6-2	_	7-2	2013	0-2	5-3	_	5-5
1991	1-0	5-3	_	6-3	TOTALS	50-23-1	244-95-1	20-8	314-126-2
1992	1-1	7-1	0-1	8-3		(.682)	(.719)	(.714)	(.713)

.,	Pre-	Regular	Post-		.,	Pre-	Regular	Post-	
Year	Season	Season	Season	Overall	Year	Season	Season	Season	Overall
1970	2-1	1-6	_	3-7	1993	1-1	3-5	0-1	4-7
1971	2-1	1-6	_	3-7	1994	0-2	5-3	0-0	5-5
1972	1-0	4-3	0-0	5-3	1995	1-1	5-3	0-0	6-4
1973	1-2	3-3	0-1	4-6	1996	0-2	3-5	0-1	3-8
1974	4-0	5-1-1	1-0	10-1-1	1997	2-0	4-4	0-0	6-4
1975	1-3	6-1	0-0	7-4	1998	0-1	2-6	_	2-7
1976	3-1	4-3	1-1	8-5	1999	0-2	4-4	_	4-6
1977	1-3	3-4	0-1	4-8	2000	1-1	5-3	_	6-4
1978	1-2	7-1	0-0	8-3	2001	1-1	6-2	0-0	7-3
1979	2-1	4-4	0-0	6-5	2002	1-1	5-3	0-1	6-5
1980	3-0	3-5	_	6-5	2003	0-2	2-6	_	2-8
1981	1-2	3-5	_	4-7	2004	1-1	7-1	0-0	8-2
1982	1-0	2-3	0-0	3-3	2005	1-1	6-2	3-0	10-3
1983	2-0	6-2	0-1	8-3	2006	0-2	3-5	_	3-7
1984	2-1	3-5	1-1	6-7	2007	3-0	3-5	0-0	6-5
1985	1-2	2-6	_	3-8	2008	1-1	6-2	0-0	7-3
1986	1-2	2-6	_	3-8	2009	1-1	3-5	_	4-6
1987	0-3	4-4	_	4-7	2010	1-1	7-1	0-0	8-2
1988	2-1	1-7	_	3-8	2011	1-1	5-3	0-1	6-5
1989	2-1	5-3	1-1	8-5	2012	1-1	3-5	_	4-6
1990	0-2	3-5	_	3-7	2013	0-2	3-5	_	3-7
1991	1-2	2-6	_	3-8	TOTALS	52-56	168-171-1	7-10	227-237-1
1992	1-1	4-4	0-0	5-5		(.481)	(.496)	(.412)	(.489)
1992	1-1	4-4	0-0	5-5	• Includes	one game at Wei	nbley Stadium (Lond	don)	

Steelers

STEELERS HISTORY (Biggest Wins, Losses, Scoring Highs, Tie Games)



12/24/05 Steelers 41, Browns O

Steeler	s Biggest V	Vins - Worst Losses					
		BIGGEST WINS				WORST LOSSES	
56 pts	(63-7)	N.Y. Giants	11/30/52	51 pts	(0-51)	Cleveland	9/10/89
45 pts	(45-0)	at Kansas City	11/7/76	47 pts	(7-54)	Green Bay	11/23/41
43 pts	(43-0)	at Cleveland	9/12/99	47 pts	(0-47)	Green Bay	10/15/33
42 pts	(45-3)	Indianapolis	9/8/85	42 pts	(3-45)	at Detroit	11/24/83
42 pts	(42-0)	Tampa Bay	12/5/76	42 pts	(7-49)	at Chicago	11/23/47
41 pts	(41-0)	at Cleveland	12/24/05	42 pts	(3-45)	Philadelphia	11/4/45
38 pts	(45-7)	Kansas City	10/15/06	42 pts	(7-49)	Chicago	12/3/44
37 pts	(37-0)	at San Diego	9/21/75				
37 pts	(37-0)	Baltimore	11/9/97				
36 pts	(42-6)	St. Louis	11/3/96				
36 pts	(42-6)	at Cleveland	10/5/75				

Steeler	Steelers Biggest Wins - Worst Losses (At Home Since 1970)									
		BIGGEST WINS		WORST LOSSES						
42 pts	(45-3)	Indianapolis	9/8/85	51 pts	(51-0)	Cleveland	9/10/89			
42 pts	(42-0)	Tampa Bay	12/5/76	34 pts	(34-0)	New England	10/19/86			
38 pts	(45-7)	Kansas City	10/15/06	30 pts	(37-7)	Dallas	8/31/97			
37 pts	(37-0)	Baltimore	11/9/97	27 pts	(41-14)	Washington	11/17/91			
36 pts	(42-6)	St. Louis	11/3/96	24 pts	(31-7)	Miami	10/7/84			
35 pts	(35-0)	Cleveland	12/23/90	24 pts	(31-7)	Baltimore	12/24/06			
35 pts	(38-3)	Chicago	9/28/80	22 pts	(28-6)	Miami	9/30/90			
35 pts	(42-7)	Denver	10/22/79							
33 pts	(47-14)	Detroit	12/23/01							

Steelers Biggest Comeback Wins

The Steelers trailed Baltimore 21-0 (10/5/97) in the second quarter and came back to win, 42-34. The Steelers trailed Buffalo 21-0 (12/15/85) in the second quarter and came back to win, 30-24.

	MOST P	OINTS BY STEELERS		MOST POINTS BY OPPONENTS				
63	11/30/52	N.Y. Giants	(63-7)	55	11/3/13	at New England	(55-31)	
57	12/18/66	at Atlanta	(57-33)	54	11/23/41	Green Bay	(54-7)	
55	10/17/54	Cleveland	(55-27)	52	9/8/91	at Buffalo	(52-34)	
52	11/25/84	San Diego	(52-24)	52	11/23/69	at Minnesota	(52-14)	
51	10/7/79	at Cleveland	(51-35)	52	10/30/66	at Dallas	(52-21)	
49	11/19/95	at Cincinnati	(49-31)	51	9/10/89	at Cleveland	(51-0)	
48	11/26/00	at Cincinnati	(48-28)	49	11/23/47	at Chicago	(49-7)	
47	12/23/01	Detroit	(47-14)	49	12/3/44	Chicago	(49-7)	

Steelers in T	ie Games (21)				
10/22/33	at Cincinnati	(0-0)	11/8/59	Detroit	(10-10)
11/5/33	at Brooklyn	(3-3)	10/23/60	at Washington	(27-27)
10/29/39	at Cleveland	[14-14]	9/15/63	at Philadelphia	(21-21)
9/8/40	Chicago Cardinals	(7-7)	11/24/63	Chicago	(17-17)
9/15/40	N.Y. Giants	(10-10)	12/1/63	Philadelphia	(20-20)
11/9/41	at Philadelphia	(7-7)	9/11/66	N.Y. Giants	(34-34)
11/7/43	Washington	[14-14]	11/12/67	at St. Louis	[14-14]
9/29/46	at Washington	[14-14]	11/10/68	at St. Louis	(28-28)
11/13/49	L.A. Rams	(7-7)	9/22/74	at Denver	(35-35)
10/1/51	N.Y. Giants	(13-13)	11/10/02	Atlanta	(34-34)
12/7/58	at Washington	(14-14)	*Sudden death ove games was instit	ertime system for regular-season tuted in 1974.	

REGULAR SEASON Last Time

The Last Time the Steelers/Opponent...

Overtime Game Won

By Steelers — Pittsburgh 16, Kansas City 13, 11/12/12 By Opponents — Dallas 27, Pittsburgh 24, 12/16/12

Tie Game

Home — Pittsburgh 34, Atlanta 34, 11/10/02 Away — Pittsburgh 35, at Denver 35, 9/22/74

Shutout

By Steelers — Pittsburgh 27, St. Louis 0, 12/24/11 By Opponents — Jacksonville 9, Pittsburgh 0, 9/18/06

Kickoff Returned for a TD

By Steelers — Antonio Brown (98 yards) at Tennessee, 9/19/10 By Opponents — Brad Smith (97 yards) vs. N.Y. Jets, 12/19/10

Punt Returned for a TD

By Steelers — Antonio Brown (67 yards) vs. Cincinnati, 12/15/13 By Opponents — Jacoby Jones (63 yards) vs. Baltimore, 11/18/12

Intercepted Pass Returned for a TD

By Steelers — Cortez Allen (40 yards) at Green Bay, 12/22/13 By Opponents — Major Wright (38 yards) vs. Chicago, 9/22/13

Fumble Returned for a TD

By Steelers — Troy Polamalu (16 yards) at Indianapolis, 9/25/11 By Opponents — Julius Peppers (42 yards) vs. Chicago, 9/22/13

Blocked Punt

By Steelers — William Gay at Cincinnati, 11/8/10 By Opponents — Jimmy Wilson vs. Miami, 12/8/13

Blocked Punt for a TD

By Steelers — Lance Brown (1-yard recovered by Fred McAfee) at Kansas City, 10/26/98

By Opponents — Frank Minnifield (11 yards) at Cleveland, 11/20/88

Blocked Field Goal

By Steelers — Cameron Heyward vs. Cincinnati, 12/4/11 By Opponent — Danieal Manning at Houston, 10/2/11

Blocked Field Goal for a TD

By Steelers — Bob O'Neill (73 yards) vs. Chicago Cards, 10/13/57 By Opponents — Chris Hudson (58 yards) vs. Jacksonville, 9/22/97

Blocked PAT

By Steelers — Troy Polamalu vs. Miami, 12/8/13

By Opponents — Matt Stewart vs. Atlanta, 11/10/02

Safety Scored

By Steelers — 9/8/13 vs. Tennessee (Reynaud tackled in end zone on kickoff)

By Opponents — 12/19/10 vs. N.Y. Jets (Mewelde Moore tackled in end zone by Jason Taylor)

Two 100-Yard Rushers in Same Game

By Steelers — 10/26/86 vs. Cincinnati (Earnest Jackson 132, Walter Abercrombie 109)

By Opponents — None

200 Yards Rushing

By Steelers — Willie Parker (223 yards) vs. Cleveland, 12/7/06 By Opponents — Fred Taylor (234 yards) vs. Jacksonville, 11/19/00

300 Yards Passing

By Steelers — Ben Roethlisberger (349 yards) vs. Miami, 12/8/13 By Opponents — Matthew Stafford (362 yards) vs. Detroit, 11/17/13



400 Yards Passing

By Steelers — Ben Roethlisberger (400 yards) at New England, 11/3/13 By Opponents — Tom Brady (432 yards) at New England, 11/3/13

500 Yards Passing

By Steelers — Ben Roethlisberger (503 yards) vs. Green Bay, 12/20/09 By Opponents — None

200 Yards Receiving

By Steelers — Plaxico Burress (253 yards) vs. Atlanta, 11/10/02 By Opponents — Josh Gordon (237 yards) at Cleveland, 11/24/13

Four TD Passes

By Steelers — Ben Roethlisberger vs. Detroit 11/17/13 By Opponents — Tom Brady at New England, 11/3/13

Five TD Passes

By Steelers — Ben Roethlisberger vs. Tennessee, 10/9/11 By Opponents — Brian Sipe at Cleveland, 10/7/79

Six TD Passe:

By Steelers — None

By Opponents - Jim Kelly at Buffalo, 9/8/91

Three TD Receptions

By Steelers — Jerricho Cotchery at New England, 11/3/13 By Opponents — Rob Gronkowski vs. New England, 11/14/10

Four TD Receptions

By Steelers — Roy Jefferson vs. Atlanta, 11/3/68 By Opponents — Don Beebe at Buffalo, 9/8/91

Three TDs Rushing

By Steelers — Willie Parker vs. Houston, 9/7/08 By Opponents — Arlen Harris vs. St. Louis, 10/26/03

Four Field Goals

By Steelers — Shaun Suisham vs. Baltimore, 10/20/13 By Opponents — Justin Tucker (5) at Baltimore, 11/28/13

Five Field Goals

By Steelers — Kris Brown at Cleveland, 11/11/01 By Opponents — Justin Tucker at Baltimore, 11/28/13

ix Field Goals

By Steelers — Jeff Reed at Jacksonville, 12/1/02 By Opponents — Todd Peterson vs. Seattle, 9/26/99

Three Interceptions

By Steelers — Darren Perry at Cleveland, 9/11/94 By Opponents — Dick Anderson [4] at Miami, 12/3/73

Four Interceptions

By Steelers — Jack Butler vs. Washington, 12/13/53 By Opponents — Dick Anderson at Miami, 12/3/73

Three Sacks

By Steelers — James Harrison vs. Cincinnati 12/4/11 By Opponents — Terrell Suggs at Baltimore, 9/11/11

Four Sacks

By Steelers — Joey Porter at Tampa Bay, 10/21/01 By Opponents — Alfred Williams vs. Cincinnati, 10/16/94

Five Sacks

By Steelers — Joe Greene at Houston, 12/10/72 By Opponents — None

Gained 500 Yards of Total Offense

By Steelers – 537 (65 rushing, 472 passing) vs. Green Bay, 12/20/09 By Opponents – 610 (197 rushing, 413 passing) at New England, 11/3/13

Limited Team to Under 100 Yards of Total Offense

By Steelers – 98 (81 rushing, 17 passing), 10/29/06 at Oakland By Opponents – 53 (36 rushing, 17 passing), 9/10/89 vs. Cleveland

Three Interceptions (TEAM)

By Steelers – at Kansas City, 11/27/11 By Opponents – at Cleveland, 11/25/12

Four Interceptions (TEAM)

By Steelers - vs. Baltimore, 11/9/97

By Opponents – vs. N.Y. Giants, 10/26/08

REGULAR SEASON Last Time

The Last Time the Steelers/Opponent...

Five Interceptions (TEAM)

By Steelers: 12/5/93 vs. New England By Opponents: 9/26/99 vs. Seattle

Five Takeaways (TEAM)

By Steelers – (7) at Tennessee, 9/19/10, (3 INT, 4 FUM) By Opponents - (5) vs. Chicago, 9/22/13 (2 INT, 3 FUM)

Six Takeaways (TEAM)

By Steelers - (7) at Tennessee, 9/19/10, (3 INT, 4 FUM) By Opponents - (8) at Cleveland, 11/25/12 (3 INT, 5 FUM)

Two 100-Yard Receivers in Same Game

By Steelers - at Arizona (Wallace 118, Brown102), 10/23/11 By Opponents - at New England (Gronkowski 143, Dobson 130),

100 Yards Rushing

By Steelers: 12/29/13 vs. Cleveland (29-120) By Opponents: 12/22/13 at Green Bay (30-151)

200 Yards Rushing

By Steelers: 11/28/10 at Buffalo (45-206) By Opponents: 12/16/07 vs. Jacksonville (42-244)

100-Yard Rusher and 100-Yard Received

By Steelers: 12/22/13 at Green Bay (Bell 124, Brown 105) By Opponents: 11/3/13 at New England (Ridley 115, Gronkowski 143, Dobson 130)

and Two 100-Yard Receive

By Steelers: 12/18/04 vs. N.Y. Giants (Bettis 140, Randle El 149,

By Opponents: 11/3/13 at New England (Ridley 115, Gronkowski 143, Dobson 130)

100-Yard Rusher, 300-Yard Passer and 100-Yard Receiver

By Steelers: 10/4/09 vs. San Diego (Mendenhall 165,

Roethlisberger 333, Ward 113)

By Opponents: 11/3/13 at New England (Ridley 115, Brady 432, Gronkowski 143, Dobson 130)

100-Yard Rusher, 300-Yard Passer and Two 100-Yard Receivers

By Steelers: 12/18/04 vs. N.Y. Giants (Bettis 140, Roethlisberger 316. Randle El 149. Ward 134)

By Opponents: 11/3/13 at New England (Ridley 115, Brady 432, Gronkowski 143, Dobson 130)

100-Yard Rusher and 300-Yard Passer

By Steelers: 10/4/09 vs. San Diego (Mendenhall 165, Roethlisberger 333) By Opponents: 11/3/13 at New England (Ridley 115, Brady 432)

100-Yard Receiver and 300-Yard Passer

By Steelers: 12/8/13 vs. Miami (Brown 138, Roethlisberger 349) By Opponents: 11/3/13 at New England (Gronkowski 143, Dobson 130, Brady 432)

Two 100-Yard Receivers and 300-Yard Passe

By Steelers: 10/23/11 at Arizona (Wallace 118, Brown 102, Roethlisberger 361) By Opponents: 11/3/13 at New England (Gronkowski 143,

Dobson 130, Brady 432)

100-Yard Rusher, 100-Yard Receiver,

200-Yard Receiver and 400-Yard Passer

By Steelers: 11/10/02 vs. Atlanta (Zereoue 123, Burress 253, Ward 139, Maddox 473) By Opponents: None

100-Yard Rusher, Two 100-Yard Receivers and 400-Yard Passer

By Steelers: 11/10/02 vs. Atlanta (Zereoue 123, Burress 253, Ward 139, Maddox 4731

By Opponents: 11/3/13 at New England (Ridley 115, Gronkowski 143, Dobson 130, Brady 432)

Three 100-Yard Receivers and 300-Yard Passer

By Steelers: 12/13/58 vs. Chicago Cardinals (Orr 205, McClairen 139, Tracy 106, Layne 409)

By Opponents: 11/10/68 at St. Louis (D. Williams 114, Conrad 133, Smith 105, Hart 353)

Three Rushing Touchdowns

By Steelers: 12/24/11 vs. St. Louis (Mendenhall 1, Redman 1, Clay 1) By Opponents: 12/22/13 at Green Bay (Lacy 2, Kuhn 1)

By Steelers: 1/1/06 Detroit (Bettis 3, Roethlisberger 1) By Opponents: 12/8/85 at San Diego (McGee 2, Anderson 1, Spencer 1)

ive Rushina Touchdow

By Steelers: 11/3/96 at Kansas City (Bettis 2, Stewart 2, Pegram 1) By Opponents: 12/12/54 at Cleveland (Hanulak 3, Morrison 1, Reynolds 1)

hree Touchdown Passes

By Steelers: 12/8/13 vs. Miami (Roethlisberger 3) By Opponents: 12/8/13 vs. Miami (Tannehill 3)

our Touchdown Passes

By Steelers: 11/17/13 vs. Detroit (Roethlisberger 4) By Opponents: 11/3/13 at New England (Brady 4)

By Steelers: 10/9/11 vs. Tennessee (Roethlisberger 5) By Opponents: 10/7/79 at Cleveland (Sipe 5)

Six Touchdown Passes

By Steelers: None

By Opponents: 9/8/91 at Buffalo (Kelly 6)

Six Sacks

By Steelers: 12/23/12 vs. Cincinnati [6-25]

By Opponents: 11/20/05 vs. Baltimore (6-34)

Seven or more Sacks By Steelers: 10/11/09 at Detroit [7-57]

By Opponents: 12/20/09 at Cleveland (8-60)

Two Opponent Fumble Recoveries

By Steelers: 11/24/13 at Cleveland (3) [C. Allen, Heyward, Polamalu] By Opponents: 9/22/13 vs. Chicago (3) (Ja. Anderson, Melton, Peppers)

Shutout on Road

By Steelers: 12/24/05 at Cleveland [41-0] By Opponents: 11/26/06 at Baltimore (0-27)

Shutout at Home

By Steelers: 12/24/11 vs. St. Louis [27-0] By Opponents: 9/3/00 vs. Baltimore (0-16)

Overtime Win away from Pittsburgh

By Steelers: 11/28/10 at Buffalo (19-16) By Opponents: 12/16/12 at Dallas (27-24)

Overtime Win in Pittsburgh

By Steelers: 11/12/12 vs. Kansas City [16-13] By Opponents: 10/16/05 vs. Jacksonville (23-17)

Bu Steelers: 1/2/11 at Cleveland (41-9)

By Opponents: 11/3/13 at New England (55-31)

By Steelers: 11/25/84 vs. San Diego (52-24) By Opponents: 11/3/13 at New England (55-31)

Two-Point Conversion

By Steelers: 10/27/13 at Oakland (Sanders run)

By Opponents: 11/24/13 at Cleveland (Weeden-Bess pass)

Missed Point-After-Touchdown Attempt

By Steelers: 11/3/08 at Washington [Jeff Reed missed kick] By Opponents: 9/22/13 vs. Chicago (Gould blocked extra point by Polamalu)

POSTSEASON Last Time

The Last Time the Steelers/Opponent...

Overtime Game Won

By Steelers — Pittsburgh 20, N.Y. Jets 17, AFC Divisional Playoff, 1/15/05 By Opponents — Denver 29, Pittsburgh 23, AFC Wild Card Game, 1/8/12

Shutout

By Steelers - None

By Opponents — Philadelphia 21, Pittsburgh 0, Eastern Division Playoff, 12/21/1947

Kickoff Return for TD

By Steelers — None

By Opponents — None

Punt Return for TD

By Steelers — Santonio Holmes (67 yards) vs. San Diego, AFC Divisional Playoff, 1/11/09

By Opponents — Santana Moss (75 yards) vs. N.Y. Jets, AFC Divisional Playoff, 1/15/05

Interception Return for TD

By Steelers — James Harrison (100 yards) vs. Arizona, Super Bowl XLIII, 2/1/09

By Opponents — Nick Collins (37 yards) vs. Green Bay, Super Bowl XLV, 2/6/11

Fumble Return for TD

By Steelers — William Gay (19 yards) vs. N.Y. Jets, AFC Championship Game, 1/23/11

By Opponents — Cory Redding (13 yards) vs. Baltimore Ravens, AFC Divisional Playoff, 1/15/11

Blocked Pun

By Steelers — Jerry Olsavsky, at Houston, AFC Wild Card Game, 12/31/89 By Opponents — Keith Cash, at Kansas City, AFC Wild Card Game, 1/8/94

Blocked Punt for TD

By Steelers — None

By Opponents — Terry Brown, vs. Minnesota, Super Bowl IX, 1/12/75

Blocked Field Goal

By Steelers - None

By Opponents — Brian Mitchell, vs. New England, AFC Championship Game, 1/27/02

Blocked Field Goal for TD

By Steelers - None

By Opponents — Antwan Harris (49 yards), vs. New England, AFC Championship Game, 1/27/02

Safety Scored

By Steelers — 1/7/95 vs. Cleveland, AFC Wild Card Game, (Vinny Testaverde sacked by Carnell Lake)

By Opponents — 1/23/11 vs. N.Y. Jets, AFC Championship Game, (Ben Roethlisberger tackled by Mike Devito)

Two 100-yard Rushers in Same Game

By Steelers — None

By Opponents — None

200 Yards Rushing

By Steelers — None

By Opponents — None

300 Yards Passing

By Steelers — Ben Roethlisberger (337 yards) vs. Jacksonville, AFC Wild Card Game, 1/5/08

By Opponents — Tim Tebow (316 yards) at Denver, AFC Wild Card Game, 1/8/12

400 Yards Passing

By Steelers - None

By Opponents - None

500 Yards Passing

By Steelers - None

By Opponents — None

200 Yards Receiving

By Steelers - None

By Opponents — Demaryius Thomas (204 yards) at Denver, AFC Wild Card Game, 1/8/12

Four TD Passes

By Steelers — Terry Bradshaw, vs. Dallas, Super Bowl XIII, 1/21/79 By Opponents — Dan Marino, vs. Miami, AFC Championship Game, 1/6/85

Five TD Passes

By Steelers — None

By Opponents - None

Six TD Passes

By Steelers — None

By Opponents — None

Three TD Receptions

By Steelers — None

By Opponents — None

Four TD Receptions

By Steelers — None

By Opponents - None

By Steelers — Franco Harris, vs. Buffalo, AFC Divisional Playoff, 12/22/74 By Opponents — Curtis Martin, at New England, AFC Divisional

Playoff, 1/5/97 Four Field Goals

By Steelers — Norm Johnson, at Buffalo, AFC Divisional Playoff, 1/6/96 By Opponents — George Blanda, at Oakland, AFC Wild Card Game, 12/23/73

Five Field Goals

By Steelers - None

By Opponents — None

Six Field Goals

By Steelers — None By Opponents — None

Three Interceptions

By Steelers - None

By Opponents — None

Four Interceptions

By Steelers — None

By Opponents — None

Three Sacks

By Steelers — James Harrison, vs. Baltimore, AFC Divisional Playoff, 1/15/11

By $\bar{\text{O}}$ pponents — Terrell Suggs, vs. Baltimore, AFC Divisional Playoff, 1/15/11

Four Sacks

By Steelers — None

By Opponents - None

Five Sacks

By Steelers - None

By Opponents - None

500 Yards of Total Offense

By Steelers — 526 (225 rushing, 301 passing) vs. Baltimore, AFC Divisional Playoff, 12/19/76

By Opponents — 569 (134 rushing, 435 passing) vs. Miami, AFC Championship Game, 1/6/85

Limited Team to Under 100 Yards of Total Offense

By Steelers - None

By Opponents — None

Three Interceptions (TEAM)

By Steelers — vs. Baltimore, AFC Championship Game, 1/18/09 By Opponents — vs. Jacksonville, AFC Wild Card Game, 1/5/08

Four Interceptions (TEAM)

By Steelers - None

By Opponents — None

Five Interceptions (TEAM)

By Steelers — vs. Houston, AFC Championship Game, 1/7/79

By Opponents — None

POSTSEASON Last Time

The Last Time the Steelers/Opponent...

Takeaways (TEAM)

By Steelers — vs. Houston (9), AFC Championship Game, 1/7/79 (5 INT, 4 FUM)

By Opponents — vs. Houston, AFC Championship Game, 1/7/79 (2 INT, 3 FUM)

Six Takeaways (TEAM)

By Steelers — vs. Houston (9), AFC Championship Game, 1/7/79 (5 INT, 4 FUM)

By Opponents - vs. Oakland (8), AFC Championship Game, 1/4/76 (3 INT, 5 FUM)

o 100–Yard Receivers in Same Game

By Steelers — vs. Cleveland (Ward 11-104, Burress 6-100), AFC Wild Card Game, 1/5/03

By Opponents — vs. Miami (Duper 5-148, Nathan 8-114), AFC Championship Game, 1/6/85

100 Yards Rushing

By Steelers — 1/8/12 at Denver, AFC Wild Card Game, [23-156] By Opponents - 1/8/12 at Denver, AFC Wild Card Game, (34-131)

200 Yards Rushing

By Steelers — 12/29/96 vs. Indianapolis, AFC Wild Card Game,

By Opponents — 12/22/73 at Oakland, AFC Divisional Playoff, (55-232)

100–Yard Rusher and 100–Yard Receiver

By Steelers — 1/15/05 vs. N.Y. Jets, AFC Divisional Playoff, (Bettis 101, Ward 105)

By Opponents — 1/9/83 vs. San Diego, AFC Wild Card Game (Muncie 126, Chandler 124, Winslow 102)

100–Yard Rusher and Two 100–Yard Receivers

By Steelers - None

By Opponents — 1/9/83 vs. San Diego, AFC Wild Card Game (Muncie 126, Chandler 124, Winslow 102)

100–Yard Rusher, 300–Yard Passer

and 100–Yard Receiver By Steelers - None

By Opponents — 1/9/83 vs. San Diego, AFC Wild Card Game (Muncie 126, Fouts 333, Chandler 124, Winslow 102)

100–Yard Rusher, 300–Yard Passer

and Two 100–Yard Receiver

By Steelers - None

By Opponents — 1/9/83 vs. San Diego, AFC Wild Card Game (Muncie 126, Fouts 333, Chandler 124, Winslow 102)

100-Yard Rusher and 300-Yard Passe

Bu Steelers - None

By Opponents — 1/9/83 vs. San Diego, AFC Wild Card Game (Muncie 126, Fouts 333)

Two 100–Yard Receivers and 300–Yard Passer

By Steelers — 1/21/79 vs. Dallas, Super Bowl XIII (Swann 124, Stallworth 115, Bradshaw 318)

By Opponents - 1/9/83 vs. San Diego, AFC Wild Card Game (Fouts 333, Chandler 124, Winslow 102)

100-Yard Rusher, 100-Yard Receiver, 200–Yard Receiver and 400–Yard Passer

By Steelers — None

By Opponents — None

100–Yard Rusher, Two 100–Yard Receivers and 400–Yard Passer

By Steelers - None

By Opponents - None

Three 100–Yard Receivers and 300–Yard Passer

By Steelers - None

By Opponents - None

Three Rushing Touchdowns

By Steelers - 1/11/09 vs. San Diego, AFC Divisional Playoff, (Parker 2, Russell 1)

By Opponents - 1/5/97 at New England, AFC Divisional Playoff (Martin 3)

Four Rushing Touchdown

By Steelers — 12/29/96, vs. Indianapolis, AFC Wild Card Game (Bettis 2, Stewart 2, Witman 1)

By Opponents — 1/1/84 at L.A. Raiders, AFC Divisional Playoff (Allen 2, Hawkins 1, King 1)

By Steelers — 12/29/96, vs. Indianapolis, AFC Wild Card Game (Bettis 2, Stewart 2, Witman 1)

By Opponents - None

Three Touchdown Passes

By Steelers — 1/8/06 at Cincinnati, AFC Wild Card Game (Roethlisberger 3)

By Opponents $-\dot{2}/6/11$ vs. Green Bay, Super Bowl XLV (Rodgers 3)

Four Touchdown Passes

By Steelers — 1/21/79 vs. Dallas, Super Bowl XIII (Bradshaw 4) By Opponents - 1/6/85 vs. Miami, AFC Championship Game (Marino 4)

Five Touchdown Passes

By Steelers — None By Opponents - None

Six Touchdown Passes

By Steelers - None

By Opponents - None

By Steelers - None

By Opponents — 1/15/11 vs. Baltimore, AFC Divisional Playoff (6-34)

Seven or More Sacks

By Steelers - None

By Opponents — 1/9/93 vs. Buffalo, AFC Divisional Playoff (7-52)

Two Opponent Fumble Recoveries

By Steelers — 1/15/11 vs. Baltimore, AFC Divisional Playoff (Clark, Keisel)

By Opponents - 1/15/11 vs. Baltimore, AFC Divisional Playoff (Redding, Reed)

Shutout on Road

By Steelers - None

By Opponents - None

Shutout at Home

By Steelers - None

By Opponents — 12/21/47 vs. Philadelphia (21-0), Eastern Division Playoff

Win Away from Pittsburgh

By Steelers — 1/31/89 at Houston, AFC Wild Card Game (23–20) By Opponents — 1/8/12 at Denver, AFC Wild Card Game (29-23)

OT Win in Pittsburgh

By Steelers — 1/15/05 vs. N.Y. Jets, AFC Divisional Playoff [20-17] By Opponents — None

40 Points

By Steelers — 12/29/96 vs. Indianapolis, AFC Wild Card Game (42–14) By Opponents — 1/23/05 vs. New England, AFC Championship Game (41-27)

50 Points

By Steelers - None

By Opponents - None

Two-Point Conversion

By Steelers — 2/6/11 vs. Green Bay, Super Bowl XLV (Antwaan Randle El run)

By Opponents - 1/15/06 at Indianapolis, AFC Divisional Playoff (Peyton Manning pass to Reggie Wayne)

By Steelers — 1/18/76 vs. Dallas, Super Bowl X (Roy Gerela kick failed) By Opponents - 1/20/80 vs. L.A. Rams, Super Bowl XIV (Frank Corral kick failed)

AFC Central/North Division PLAYOFF RACES (Week-by-Week)

19	80 Centra	l Division			198	34 Centr	al Division			19	88 Centra	d Division		
٧k	CIN	CLE	HOU	PIT	Wk	CIN	CLE	HOU	PIT	Wk	CIN	CLE	HOU	PI
1	0-1	0-1	0-1	1-0	1	0-1	0-1	0-1	0-1	1	1-0	1-0	1-0	1-0
2	0-2	0-2	1-1	2-0	2	0-2	0-2	0-2	1-1	2	2-0	1-1	2-0	1-1
3	1-2	1-2	2-1	2-1	3	0-3	0-3	0-3	2-1	3	3-0	2-1	2-1	1-2
4	1-3	2-2	3-1	3-1	4	0-4	1-3	0-4	2-2	4	4-0	2-2	3-1	1-3
5	1-4	2-3	3-2	4-1	5	0-5	1-4	0-5	3-2	5	5-0	3-2	3-2	1-4
6	2-4 3-4	3-3 4-3	3-3 4-3	4-2 4-3	6 7	1-5 1-6	1-5	0-6 0-7	3-3 4-3	6 7	6-0	3-3 4-3	4-2 5-2	1-1
8	3-4 3-5	4-3 5-3	4-3 5-3	4-3 4-4	8	2-6	1-6 1-7	0-7	4-3	8	6-1 7-1	4-3 5-3	5-2	2-1
9	3-6	6-3	6-3	5-4	9	3-6	1-8	0-9	5-4	9	7-2	6-3	6-3	2-1
LO	3-7	7-3	7-3	6-4	10	3-7	2-8	0-10	6-4	10	8-2	6-4	7-3	2-1
11	3-8	7-4	8-4	7-4	11	4-7	2-9	1-10	6-5	11	8-3	6-5	7-4	2-9
12	3-9	8-4	8-4	7-5	12	4-8	3-9	2-10	6-6	12	9-3	7-5	8-4	2-10
L3	4-9	9-4	8-5	8-5	13	5-8	4-9	2-11	7-6	13	10-3	8-5	9-4	3-10
L4	5-9	10-4	9-5	8-6	14	6-8	4-10	3-11	7-7	14	11-3	9-5	9-5	4-1
L5	6-9	10-5	10-5	9-6	15	7-8	4-11	3-12	8-7	15	11-4	9-6	10-5	4-1
6	6-10	11-5	11-5	9-7	16	8-8	5-11	3-13	9-7	16	12-4	10-6	10-6	5-1
19	81 Centra	Division			198	35 Centr	al Division			19	89 Centra	l Division		
/k	CIN	CLE	HOU	PIT	Wk	CIN	CLE	HOU	PIT	Wk	CIN	CLE	HOU	Pl
1	1-0	0-1	1-0	0-1	1	0-1	0-1	1-0	1-0	1	0-1	1-0	0-1	0-:
2	2-0	0-2	2-0	0-2	2	0-2	1-1	1-1	1-1	2	1-1	2-0	1-1	0-
3	2-1	1-2	2-1	1-2	3	0-3	1-2	1-2	2-1	3	2-1	2-1	1-1	0-
4	3-1	2-2	2-2	2-2	4	1-3	2-2	1-3	2-2	4	3-1	3-1	2-2	2-
5	3-2 4-2	2-3 2-4	3-2 4-2	3-2 4-2	5 6	1-4 2-4	3-2 4-2	1-4 1-5	2-3 2-4	5 6	4-1 4-2	3-2 3-3	2-3 3-3	2- 3-
7	4-2 5-2	3-4	4-2	4-2	7	2-4	4-2	2-5	3-4	7	4-2	3-3 4-3	3-3 4-3	3-
8	5-3	4-4	4-4	5-3	8	3-5	4-4	3-5	3-5	8	5-3	5-3	4-4	4-
9	6-3	4-5	4-5	5-4	9	4-5	4-5	4-5	4-5	9	5-4	6-3	5-4	4-
0	7-3	4-6	5-5	5-5	10	5-5	4-6	4-6	5-5	10	5-5	7-3	6-4	4-
1	8-3	5-6	5-6	6-5	11	5-6	5-6	4-7	6-5	11	6-5	7-3-1	7-4	5-
2	9-3	5-7	5-7	7-5	12	5-7	6-6	5-7	6-6	12	6-6	7-4-1	7-5	6-
.3	10-3	5-8	5-8	8-5	13	6-7	7-6	5-8	6-7	13	7-6	7-5-1	8-5	6-
4	10-4	5-6	6-8	8-6	14	7-7	7-7	5-9	6-8	14	7-7	7-6-1	9-5	7-
5	11-4	5-10	6-9	8-7	15	7-8	8-7	5-10	7-8	15	8-7	8-6-1	9-6	8-1
16	12-4	5-11	7-9	8-8	16	7-9	8-8	5-11	7-9	16	8-8	9-6-1	9-7	9-7
19	82 Centra						al Division				90 Centra			
/k	CIN	CLE	HOU	PIT	Wk	CIN	CLE	HOU	PIT	Wk	CINO	CLE	HOU	PI
1	1-0	1-0	0-1	1-0	1	0-1	0-1	1-0	0-1	1	1-0	1-0	0-1	0-
2	1-1 Compos Co	1-1	1-1	2-0	2	1-1 2-1	1-1	1-1	0-2	2	2-0 3-0	1-1 1-2	0-2	1-
4			NFL Player: NFL Player:		4	2-1	1-2 2-2	1-2 1-3	0-3 1-3	3	3-0	1-2	1-2 2-2	1- 1-
5			NFL Player:		5	3-2	3-2	1-4	1-4	5	4-1	2-3	2-3	2-
6			NFL Player:		6	4-2	4-2	1-5	1-5	6	4-2	2-4	3-3	3-
7			NFL Player		7	5-2	4-3	1-6	1-6	7	5-2	2-5	4-3	3-
8			NFL Player:		8	5-3	5-3	1-7	2-6	8	5-3	2-6	4-4	4-
9	Games Ca		NFL Player	Strike)	9	6-3	6-3	1-8	3-6	9	5-4	2-7	4-5	5-
0	2-1	2-1	1-2	3-0	10	6-4	7-3	2-4	3-7	10	6-4	2-8	5-5	5-
1	3-1	2-2	1-3	3-1	11	7-4	7-4	2-9	4-7	11	6-5	2-9	6-5	6-
2	4-1	2-3	1-4	4-1	12	8-4	8-4	3-9	4-8	12	7-5	2-10	6-6	6-
4	5-1 5-2	2-4 3-4	1-5 1-6	4-2 4-3	13 14	8-5 9-5	9-4 10-4	3-10 3-11	4-9 5-9	13 14	7-6 7-7	2-11 3-11	7-6 8-6	7- 8-
5	6-2	4-4	1-7	5-3	15	9-5	11-4	4-11	6-9	15	8-7	3-11	8-7	9-
6	7-2	4-5	1-8	6-3	16	10-6	12-4	5-11	6-10	16	9-7	3-12	9-7	9.
19	83 Centra	l Nivision				37 Centra				19	91 Centra	l Division		
k	CIN	CLE	HOU	PIT	Wk	CIN	CLE	HOU	PIT	Wk	CIN	CLE	HOU	PI
1	0-1	0-1	0-1	0-1	1	1-0	0-1	1-0	1-0	1	0-1	0-1	1-0	1-
2	0-2	1-1	0-2	1-1	2	1-1	1-1	1-1	1-1	2	0-2	1-1	2-0	1-
3	0-3	2-1	0-3	2-1			celed (NFL			3	0-3	2-1	3-0	2-
4	1-3	3-1	0-4	2-2	4	1-2	2-1	2-1	2-1	4	0-4	2-2	3-1	2-
5	1-4	3-2	0-5	3-2	5	2-2	2-2	3-1	2-2	5	0-5	2-3	4-1	3-
6	1-5	4-2	0-6	4-2	6	2-3	3-2	3-2	3-2	6	0-6	2-4	5-1	3-
7	1-6	4-3	0-7	5-2	7	2-4	4-2	4-2	4-2	7	0-7	3-4	6-1	3-
8	2-6	4-4	0-8	6-2	8	2-5	4-3 5-3	5-2 5-3	4-3	8	0-8	4-4 4-5	7-1 7-2	3-
9 0	3-6 4-6	5-4 5-5	0-9 0-10	7-2 8-2	9	2-6 3-6	5-3 6-3	5-3 6-3	5-3 5-4	9	1-8 1-9	4-5 4-6	7-2 8-2	3- 4-
U	4-6	6-5	1-10	9-2	11	3-7	7-3	6-4	6-4	11	1-10	4-6	9-2	4-
1			1.10											
			1-11	9-3	12	3-8	7-4	6-5	6-5	12	1-11	5-7	9-3	5-
2	5-7 5-8	7-5 8-5	1-11 1-12	9-3 9-4	12 13	3-8 4-8	7-4 7-5	6-5 7-5	6-5 7-5	12 13	1-11 2-11	5-7 6-7	9-3 9-4	
L1 L2 L3 L4	5-7	7-5			12 13 14	3-8 4-8 4-9						5-7 6-7 6-8		5- 5- 5-

⁹⁻⁷ Division Champion
 Wild Card Team

8-7

10-5

2-13

2-14 10-6 15

16 4-11

4-10

9-5

10-5

8-6

8-6

9-6 8-7 15

16

2-13

3-13

6-9

6-10

11-4

11-5

6-9

7-9

7-8

7-9

15

AFC Central/North Division PLAYOFF RACES (Week-by-Week)

10	200	. I Dr			7.0	2000						
		ral Division					entral D					
Wk 1	CIN 1-0	CLE 0-1	HOU • 0-1	PIT • 1-0	Wk 1	CIN 0-1			H OU 0-1	JAX • 1-0	0-1	١
2	2-0	0-1	1-1	2-0	2	0-2			1-1	1-1	1-1	
3	2-1	1-2	2-1	3-0	3	1-2			2-1	1-2	2-1	
4	2-2	1-3	3-1	3-1	4	1-3			2-2	1-3	3-1	
5	2-3	2-3	4-1	3-2	5	1-4			3-2	2-3	4-1	
6	2-4	3-3	4-2	4-2	6	1-5			4-2	2-4	5-1	
7	2-5 3-5	4-3 4-4	5-2 5-3	5-2 6-2	7	1-6 2-6			5-2 5-3	3-4 3-5	5-2 6-2	
9	4-5	5-4	5-4	6-3	9	3-6			5-4	3-6	7-2	
10	4-6	5-5	6-4	7-3	10	4-6			6-4	4-6	7-3	
11	4-7	5-6	6-5	8-3	11	4-7			6-5	4-7	8-3	
12	4-8	6-6	7-5	9-3	12	5-7			6-6	5-7	9-3	
13 14	4-9 4-10	7-6 7-7	8-5 8-6	10-3 10-4	13 14	5-8 6-8			7-6 7-7	6-7 7-7	9-4 10-4	
15	5-10	7-8	9-6	10-4	15	7-8			7-8	8-7	10-4	
16	5-11	7-9	10-6	11-5	16	8-8			8-8	9-7	10-6	
199	93 Cont	ral Division			15	997 C	entral D	ivicin	n			
Wk	CIN	CLE	HOU®	PIT	Wk	CIN			ΛX•	TEN	PIT	
1	0-1	1-0	0-1	0-1	1	1-0			1-0	1-0	0-1	١
2	0-2	2-0	1-1	0-2	2	1-1			2-0	1-1	1-1	
3	0-3	3-0	1-2	1-2	3	1-2			3-0	1-2	1-2	
4	0-4	3-1	1-3	2-2	4	1-3			3-1	1-3	2-2	
5 6	0-5 0-6	3-2 4-2	1-4 2-4	3-2 4-2	5	1-4 1-5			4-1 5-1	1-4 2-4	3-2 4-2	
7	0-6	5-2	3-4	4-2	7	1-6			5-2	3-4	5-2	
8	0-8	5-3	4-4	5-3	8	1-7			5-3	4-4	6-2	
9	0-9	5-4	5-4	6-3	9	2-7	4-5	5	6-3	4-5	6-3	
10	0-10	5-5	6-4	6-4	10	3-7			7-3	5-5	7-3	
11	1-10	5-6	7-4	6-5	11	3-8			8-3	5-6	8-3 8-4	
12 13	1-11 1-12	6-6 6-7	8-4 9-4	7-5 8-5	12 13	4-8			8-4 9-4	6-6 7-6	9-4	
14	2-12	6-8	10-4	8-6	14	5-9			9-5	7-7	10-4	
15	3-12	7-8	11-4	8-7	15	6-9			10-5	7-8	11-4	
16	3-13	7-9	12-4	9-7	16	7-9	6-9-1		L1-5	8-8	11-5	
				<u> </u>	10	7-5	0-5		11-3	0-0		
199	<mark>94</mark> Cent	ral Division		31			entral D			0-0		
Wk	CIN	ral Division CLE•	HOU	PIT•	18 Wk	3 <u>98</u> C	entral D BAI	ivisio J/	II AX•	TEN	PIT	į
Wk 1	CIN 0-1	ral Division CLE• 1-0	HOU 0-1	PIT • 0-1	18 Wk	3 98 C Cin 0-1	entral D BAI . 0-1	ivisio _ J/	II AX ● 1-0	TEN 1-0	PIT 1-0	į
Wk 1 2	CIN 0-1 0-2	ral Division CLE 1-0 1-1	HOU 0-1 0-2	PIT • 0-1 1-1	Wk 1 2	CIN 0-1 1-1	entral D I BAI . 0-1	ivisio _ J/	1-0 2-0	TEN 1-0 1-1	PIT 1-0 2-0	
Wk 1	CIN 0-1	ral Division CLE• 1-0	HOU 0-1	PIT • 0-1	18 Wk	3 98 C Cin 0-1	entral I BAI 0-1 1-2	ivisio _ J/	II AX ● 1-0	TEN 1-0	PIT 1-0	
Wk 1 2 3 4 5	0-1 0-2 0-3 0-4 0-5	ral Division CLE 1-0 1-1 2-1 3-1 4-1	HOU 0-1 0-2 0-3 1-3 1-4	PIT • 0-1 1-1 2-1 2-2 3-2	Wk 1 2 3 4 5	098 C CIN 0-1 1-1 1-2 1-3 2-3	entral D	ivisio _ JA L L 2	1-0 2-0 3-0 4-0 5-0	TEN 1-0 1-1 1-2 1-3 2-3	PIT 1-0 2-0 2-1 3-1 3-2	,
Wk 1 2 3 4 5 6	0-1 0-2 0-3 0-4 0-5 0-6	ral Division CLE 1-0 1-1 2-1 3-1 4-1 5-1	HOU 0-1 0-2 0-3 1-3 1-4 1-5	PIT • 0-1 1-1 2-1 2-2 3-2 4-2	Wk 1 2 3 4 5 6	0-1 0-1 1-1 1-2 1-3 2-3	entral D	ivisio JA L 2 2	1-0 2-0 3-0 4-0 5-0	TEN 1-0 1-1 1-2 1-3 2-3 3-3	PIT 1-0 2-0 2-1 3-1 3-2 4-2	\
Wk 1 2 3 4 5 6 7	0-1 0-2 0-3 0-4 0-5 0-6 0-7	ral Division CLE 1-0 1-1 2-1 3-1 4-1 5-1 6-1	HOU 0-1 0-2 0-3 1-3 1-4 1-5 1-6	PIT 0-1 1-1 2-1 2-2 3-2 4-2 5-2	18 Wk 1 2 3 4 5 6 7	CIN 0-1 1-1 1-2 1-3 2-3 2-4 2-5	entral D	ivisio	1-0 2-0 3-0 4-0 5-0 5-1 5-2	TEN 1-0 1-1 1-2 1-3 2-3 3-3 3-4	PIT 1-0 2-0 2-1 3-1 3-2 4-2 5-2	
Wk 1 2 3 4 5 6	0-1 0-2 0-3 0-4 0-5 0-6	ral Division CLE 1-0 1-1 2-1 3-1 4-1 5-1	HOU 0-1 0-2 0-3 1-3 1-4 1-5	PIT • 0-1 1-1 2-1 2-2 3-2 4-2	Wk 1 2 3 4 5 6	0-1 0-1 1-1 1-2 1-3 2-3	entral D BAI 0-1 1-2 1-3 2-4 2-4 2-4 2-5 2-5 2-6 2-6	ivisio	1-0 2-0 3-0 4-0 5-0	TEN 1-0 1-1 1-2 1-3 2-3 3-3	PIT 1-0 2-0 2-1 3-1 3-2 4-2 5-2 5-3	\
Wk 1 2 3 4 5 6 7 8	0-1 0-2 0-3 0-4 0-5 0-6 0-7	ral Division CLE 1-0 1-1 2-1 3-1 4-1 5-1 6-1 6-2	HOU 0-1 0-2 0-3 1-3 1-4 1-5 1-6 1-7	PIT • 0-1 1-1 2-1 2-2 3-2 4-2 5-2 5-3	18 Wk 1 2 3 4 5 6 7 8	CIN 0-1 1-1 1-2 1-3 2-3 2-4 2-5 2-6	entral D BAI 0-1 1-2 1-3 2-3 3-2-3 4-2-4 5-2-5 2-6 3-6 3-6	ivisio	1-0 2-0 3-0 4-0 5-0 5-1 5-2 6-2	TEN 1-0 1-1 1-2 1-3 2-3 3-3 3-4 4-4	PIT 1-0 2-0 2-1 3-1 3-2 4-2 5-2	
Wk 1 2 3 4 5 6 7 8 9 10 11	CIN 0-1 0-2 0-3 0-4 0-5 0-6 0-7 0-8 1-8 2-8 2-9	ral Division CLE 1-0 1-1 2-1 3-1 4-1 5-1 6-1 6-2 7-2 8-2 8-3	HOU 0-1 0-2 0-3 1-3 1-4 1-5 1-6 1-7 1-8 1-9	PIT 0-1 0-1 1-1 2-1 2-2 3-2 4-2 5-2 5-3 6-3 7-3 8-3	Wk 1 2 3 4 5 6 7 8 9 10	CIN 0-1 1-1 1-2 1-3 2-3 2-4 2-5 2-6 2-7 2-8	entral I BAI - 0-1 - 1-7 2 1-7 3 2-7 3 2-3 4 2-4 5 2-5 6 2-6 7 3-6 8 3-7 8 3-7	ivisio	1-0 2-0 3-0 4-0 5-0 5-1 5-2 6-2 7-2 8-2 8-3	TEN 1-0 1-1 1-2 1-3 2-3 3-3 3-4 4-4 5-4 6-4 6-5	PIT 1-0 2-0 2-1 3-1 3-2 4-2 5-2 5-3 6-3 6-4 7-4	
Wk 1 2 3 4 5 6 7 8 9 10 11 12	CIN 0-1 0-2 0-3 0-4 0-5 0-6 0-7 0-8 1-8 2-8 2-9 2-10	Tal Division CLE 1-0 1-1 2-1 3-1 4-1 5-1 6-1 6-2 7-2 8-2 8-3 9-3	HOU 0-1 0-2 0-3 1-3 1-4 1-5 1-6 1-7 1-8 1-9 1-10	PIT • 0-1 1-1 2-1 2-2 3-2 4-2 5-3 6-3 7-3 8-3 9-3	Wk 1 2 3 4 5 6 7 8 9 10 11 12	CIN 0-1 1-1 1-2 1-3 2-3 2-4 2-5 2-6 2-7 2-8 2-9 2-10	entral D BAA O-: 1-: 1-: 2 1-: 3 2-: 4 2-: 5 2-: 6 2-: 6 3 3-: 1 4-: 1 5-: 1 5-:	JA	1-0 2-0 3-0 4-0 5-0 5-1 5-2 6-2 7-2 8-2 8-3 9-3	TEN 1-0 1-1 1-2 1-3 2-3 3-3 3-4 4-4 5-4 6-5 6-6	PIT 1-0 2-0 2-1 3-1 3-2 4-2 5-2 5-3 6-3 6-4 7-4 7-5	
Wk 1 2 3 4 5 6 7 8 9 10 11 12 13	CIN 0-1 0-2 0-3 0-4 0-5 0-6 0-7 0-8 1-8 2-8 2-9 2-10 2-11	ral Division CLE 1-0 1-1 2-1 3-1 4-1 5-1 6-2 7-2 8-2 8-3 9-3 9-4	HOU 0-1 0-2 0-3 1-3 1-4 1-5 1-6 1-7 1-8 1-9 1-10 1-11	PIT 0-1 0-1 1-1 2-1 2-2 3-2 4-2 5-2 5-3 6-3 7-3 8-3 9-3 10-3	Wk 1 2 3 4 5 6 7 8 9 10 11 12 13	CIN 0-1 1-1 1-2 1-3 2-3 2-4 2-5 2-6 2-7 2-8 2-9 2-10	entral D BAI 0-: 1-: 2 1-: 3 2-: 3 2-: 4 2-4 5 2-: 6 2-: 6 2-: 7 3-: 8 3-: 7 3-: 1 5-: 5 5-:	JA	1-0 2-0 3-0 4-0 5-0 5-1 5-2 6-2 7-2 8-2 8-3 9-3	1-0 1-1 1-2 1-3 2-3 3-3 3-4 4-4 5-4 6-5 6-6 7-6	PIT 1-0 2-0 2-1 3-1 3-2 4-2 5-2 5-3 6-3 6-4 7-4 7-5 7-6	
Wk 1 2 3 4 5 6 7 8 9 10 11 12	CIN 0-1 0-2 0-3 0-4 0-5 0-6 0-7 0-8 1-8 2-8 2-9 2-10	Tal Division CLE 1-0 1-1 2-1 3-1 4-1 5-1 6-1 6-2 7-2 8-2 8-3 9-3	HOU 0-1 0-2 0-3 1-3 1-4 1-5 1-6 1-7 1-8 1-9 1-10	PIT • 0-1 1-1 2-1 2-2 3-2 4-2 5-3 6-3 7-3 8-3 9-3	Wk 1 2 3 4 5 6 7 8 9 10 11 12	CIN 0-1 1-1 1-2 1-3 2-3 2-4 2-5 2-6 2-7 2-8 2-9 2-10	entral D BAI 0-1 1-2 1-2 1-3 2-4 2-4 3-6 3-6 3-6 3-6 3-6 5-6 5-8 5-8	ivisio JJ	1-0 2-0 3-0 4-0 5-0 5-1 5-2 6-2 7-2 8-2 8-3 9-3	TEN 1-0 1-1 1-2 1-3 2-3 3-3 3-4 4-4 5-4 6-5 6-6	PIT 1-0 2-0 2-1 3-1 3-2 4-2 5-2 5-3 6-3 6-4 7-4 7-5	
Wk 1 2 3 4 5 6 7 8 9 10 11 12 13 14	CIN 0-1 0-2 0-3 0-4 0-5 0-6 0-7 0-8 1-8 2-8 2-9 2-10 2-11 2-12	ral Division CLE 1-0 1-1 2-1 3-1 4-1 5-1 6-1 6-2 7-2 8-2 8-3 9-3 9-4 10-4	HOU 0-1 0-2 0-3 1-3 1-4 1-5 1-6 1-7 1-8 1-9 1-10 1-11 1-12	PIT • 0-1 1-1 2-1 2-2 3-2 4-2 5-3 6-3 7-3 8-3 9-3 10-3 11-3	Wk 1 2 3 4 5 6 7 8 9 10 11 12 13 14	CIN 0-1 1-1 1-2 1-3 2-3 2-4 2-5 2-6 2-7 2-8 2-10 2-11 2-12	entral D BAI 0-1 1-2 1-2 1-3 2-4 2-4 2-4 3-6 2-5 3-6 3-7 3-6 5-8 5-8 5-9 5-10	ivisio	1-0 2-0 3-0 4-0 5-0 5-1 5-2 6-2 7-2 8-2 8-3 9-3	1-0 1-1 1-2 1-3 2-3 3-3 3-4 4-4 5-4 6-5 6-6 7-6 8-6	PIT 1-0 2-0 2-1 3-1 3-2 4-2 5-3 6-3 6-4 7-4 7-5 7-6 7-7	
Wk 1 2 3 4 5 6 7 8 9 10 11 12 13 14 15	CIN 0-1 0-2 0-3 0-4 0-5 0-6 0-7 0-8 1-8 2-8 2-9 2-10 2-11 2-12 2-13 3-13	ral Division CLE 1-0 1-1 2-1 3-1 4-1 5-1 6-1 6-2 7-2 8-2 8-3 9-3 9-3 10-4 10-5	HOU 0-1 0-2 0-3 1-3 1-4 1-5 1-6 1-7 1-8 1-9 1-10 1-11 1-12 1-13	PIT • 0-1 1-1 2-1 2-2 3-2 4-2 5-2 5-3 6-3 7-3 8-3 9-3 10-3 11-3 12-3	Wk 1 2 3 4 4 5 6 6 7 8 9 10 11 12 13 14 15 16	298 C CIN 0-1 1-1 1-3 2-3 2-4 2-5 2-6 2-7 2-8 2-10 2-11 2-12 3-13	entral D BAI 0-1 1-2 1-2 1-3 2-4 2-4 2-4 3-6 2-5 3-6 3-7 3-6 5-8 5-8 5-9 5-10	ivisio	1-0 2-0 3-0 4-0 5-0 5-1 5-2 6-2 7-2 8-2 8-3 9-3 0-4 0-5 11-5	1-0 1-1 1-2 1-3 2-3 3-3 3-4 4-4 5-4 6-5 6-6 7-6 8-6 8-7	PIT 1-0 2-0 2-1 3-1 3-2 4-2 5-3 6-3 6-4 7-4 7-5 7-6 7-7 7-8	
Wk 1 2 3 4 5 6 7 8 9 10 11 12 13 14 15 16	CIN 0-1 0-2 0-3 0-4 0-5 0-6 0-7 0-8 1-8 2-8 2-9 2-10 2-11 2-12 2-13 3-13	ral Division CLE 1-0 1-1 2-1 3-1 4-1 5-1 6-2 7-2 8-2 8-2 8-3 9-3 9-3 9-1 10-4 10-5 11-5	HOU 0-1 0-2 0-3 1-3 1-4 1-5 1-6 1-7 1-8 1-9 1-10 1-11 1-12 1-13 1-14 2-14	PIT • 0-1 1-1 2-1 2-2 3-2 4-2 5-2 5-3 6-3 7-3 8-3 9-3 10-3 11-3 12-3	Wk 1 2 3 4 4 5 6 6 7 8 9 10 11 12 13 14 15 16	298 C CIN 0-1 1-1 1-3 2-3 2-4 2-5 2-6 2-7 2-8 2-10 2-11 2-12 3-13	entral D BAI - 0-1 - 1-2 - 1-2 - 1-3 - 2-4 - 2-4 - 3-6 - 2-6 - 3-6 - 3-6 - 3-6 - 5-8 - 5-9 - 5-10 - 6-10	ivisio	1-0 2-0 3-0 4-0 5-0 5-1 5-2 6-2 7-2 8-2 8-3 9-3 0-4 0-5 11-5	1-0 1-1 1-2 1-3 2-3 3-3 3-4 4-4 5-4 6-5 6-6 7-6 8-6 8-7 8-8	PIT 1-0 2-0 2-1 3-1 3-2 4-2 5-3 6-3 6-4 7-4 7-5 7-6 7-7 7-8	
Wk 1 2 3 4 5 6 7 8 9 10 11 12 13 14 15 16 Wk 1	CIN 0-1 0-2 0-3 0-4 0-5 0-6 0-7 0-8 1-8 2-8 2-9 2-10 2-11 2-12 2-13 3-13 CIN 1-0	Tal Division CLE 1-0 1-1 2-1 3-1 4-1 5-1 6-2 7-2 8-2 8-3 9-4 10-4 10-5 Tal Division CLE HOL	HOU 0-1 0-2 0-3 1-3 1-4 1-5 1-6 1-7 1-8 1-9 1-10 1-11 1-12 1-13 1-14 2-14	PIT 0-1 1-1 2-1 2-2 3-2 4-2 5-3 6-3 7-3 8-3 9-3 10-3 11-3 12-3 12-4 PIT 1-0	Wk 1 2 2 3 4 4 5 5 6 6 7 8 9 100 111 122 133 144 155 16	CIN COLUMN COLUM	entral D BAA - 0-1 - 1-1 - 1-2 - 1-2 - 1-2 - 1-3 - 2-6 - 3 - 3-6 - 3 - 4-7 - 5-6 - 5-6 - 5-6 - 5-10 CLE 0-1	ivisio JJ 1 2 2 3 4 5 6 7 ivisio BAL 0-1	1-0 2-0 3-0 4-0 5-0 5-1 5-2 6-2 7-2 8-3 9-3 0-4 0-5 11-5	1-0 1-1 1-2 1-3 2-3 3-3 3-4 4-4 5-4 6-5 6-6 7-6 8-6 8-7 8-8	PIT 1-0 2-1 3-1 3-2 4-2 4-2 5-2 5-3 6-3 6-4 7-5 7-6 7-7 7-8 7-9 PIT 1-0	
Wk 1 2 3 4 5 6 7 8 9 10 11 12 13 14 15 16 Wk 1 2	CIN 0-1 0-2 0-3 0-4 0-5 0-6 0-7 1-8 2-8 2-9 2-10 2-11 2-12 2-13 2-13 2-15 CIN 1-0 2-0	Tal Division CLE 1-0 1-1 2-1 3-1 4-1 5-1 6-1 6-2 7-2 8-2 8-3 9-4 10-5 11-5 Tal Division CLE HOL 0-1 11 1-1	HOU 0-1 0-2 0-3 1-3 1-4 1-5 1-6 1-7 1-8 1-9 1-10 1-11 1-12 1-14 2-14	PIT 0-1 1-1 2-1 2-2 3-2 4-2 5-2 5-3 6-3 7-3 8-3 10-3 11-3 12-3 12-4 PIT 0 2-0	18 Wk 1 2 3 3 4 4 5 6 6 7 7 8 9 10 11 11 12 13 13 14 15 16 Wk 1 1	CIN 0-1 1-1 1-2 1-3 2-3 2-4 2-5 2-6 2-7 2-8 2-9 2-10 2-11 3-12 3-12 3-12 3-12 0-1 0-2	entral D BANA - 0-1 1-1-1 1-2 1-2 1-2 1-3 2-2 3-6 3-6 3-7 3-6 3-7 5-8 6-11 CLE Entral D CLE CLE CLE CLE CLE CLE CLE CL	ivisio J/J 1 2 2 3 4 5 6 7 7 1 1 1 1 1 1 1 1 1 1 1	1-0 2-0 3-0 4-0 5-0 5-1 5-2 6-2 7-2 8-2 8-3 9-3 10-3 0-4 0-5 11-5	TEN 1-0 1-1 1-2 1-3 3-3 3-4 4-4 6-5 6-6 7-6 8-7 8-8	PIT 1-0 2-0 2-1 3-1 3-2 5-2 5-3 6-3 4-4 7-5 7-6 7-7 8-7 8-7 9	
Wk 1 2 3 4 5 6 7 8 9 10 11 12 13 14 15 16 Wk 1 2 3	CIN 0-1 0-2 0-3 0-4 0-5 0-6 0-7 0-8 2-8 2-9 2-10 2-11 2-12 2-13 3-13 3-13 CIN 1-0 2-0 2-1	Tal Division CLE 1-0 1-1 2-1 3-1 4-1 5-1 6-1 6-2 7-2 8-2 8-3 9-4 10-4 10-5 11-5 Tal Division CLE HOU 0-1 1-1 1-1 1-2	HOU 0-1 0-2 0-3 1-3 1-4 1-5 1-6 1-7 1-8 1-9 1-10 1-11 1-12 1-13 1-14 2-14 Jo O-0 JAX J-10 0-1 1-1 0-2 1-2 0-3	PIT 0-1 1-1 2-1 2-2 3-2 4-2 5-3 6-3 7-3 8-3 9-3 10-3 11-3 12-3 12-4 PIT 0 2-0 2-1	Wk 1 2 3 4 4 5 6 6 7 8 9 100 111 12 13 14 4 15 16 16 14 2 3 3	CIN 0-11 CIN 0-12 CIN 0-13 CO-13 CO-	entral D BAIL BAIL BAIL BAIL BAIL BAIL BAIL BAI	ivisio J/	1-0 2-0 3-0 4-0 5-0 5-1 5-2 6-2 7-2 8-2 8-3 9-3 0-4 0-5 11-5	TEN 1-0 1-1 1-2 1-3 3-3 3-4 4-4 4-4 6-5 6-6 8-6 8-7 8-8	PIT 1-0 2-0 2-1 3-1 3-2 4-2 5-2 5-3 6-3 6-4 7-4 7-5 7-8 7-9 PIT 1-0 2-0 2-1	
Wk 1 2 3 4 5 6 7 8 9 10 11 12 13 14 15 16 Wk 1 2	CIN 0-1 0-2 0-3 0-4 0-5 0-6 0-7 1-8 2-8 2-9 2-10 2-11 2-12 2-13 2-13 2-15 CIN 1-0 2-0	Tal Division CLE 1-0 1-1 2-1 3-1 4-1 5-1 6-2 7-2 8-2 8-3 9-4 10-4 10-5 11-5 Tal Division CLE HOU 0-1 1-1 1-2 1-2 1-2 1-2 1-2	HOU 0-1 0-2 0-3 1-3 1-4 1-5 1-6 1-7 1-8 1-9 1-10 1-11 1-12 1-13 1-14 2-14 JOURN DAY JOURN DA	PIT • 0.1 1-1 2-1 1-2 2-2 3-2 4-2 5-2 5-3 6-3 7-3 11-3 112-3 12-4 PIT • 1.0 2-0 2-1 2-2 1-2 2-2 1-1 2-2	18 Wk 1 2 3 3 4 4 5 6 6 7 7 8 9 10 11 11 12 13 13 14 15 16 Wk 1 1	CIN 0-1 1-1 1-2 1-3 2-3 2-4 2-5 2-6 2-7 2-8 2-9 2-10 2-11 3-12 3-12 3-12 3-12 0-1 0-2	entral D BANA - 0-1 1-1-1 1-2 1-2 1-2 1-3 2-2 3-6 3-6 3-7 3-6 3-7 5-8 6-11 CLE Entral D CLE CLE CLE CLE CLE CLE CLE CL	ivisio J/J 1 2 2 3 4 5 6 7 7 1 1 1 1 1 1 1 1 1 1 1	1-0 2-0 3-0 4-0 5-0 5-1 5-2 6-2 7-2 8-2 8-3 9-3 10-3 0-4 0-5 11-5	TEN 1-0 1-1 1-2 2-3 3-3 3-4 4-4 5-4 6-5 6-6 8-7 8-8 8-8 TEN 3-1 0 2-0 3-0 3-1 1-0 1-1 1-1 1-1 1-1 1-1 1-1 1-1 1-1 1	PIT 1-0 2-0 2-1 3-1 3-2 5-2 5-3 6-3 4-4 7-5 7-6 7-7 8-7 8-7 9	
Wk 1 2 3 4 5 6 6 7 8 9 10 11 12 13 14 15 16 19 18 1	CIN 0-1 0-2 0-3 0-4 0-5 0-6 0-7 0-8 1-8 2-9 2-10 2-11 3-13 3-13 CIN 1-0 2-0 2-1 1-2 2-2 3-2 2-4	CLE	HOU 0-1 0-2 0-3 1-3 1-4 1-5 1-6 1-7 1-8 1-9 1-10 1-11 1-12 1-13 1-14 2-14 Journal of January 1 Journal of January	PIT 0-1 1-1 2-1 2-2 3-2 4-2 5-3 6-3 7-3 8-3 9-3 10-3 11-3 12-3 12-4 PIT 0 2-0 2-1	14 Wk 1 2 3 4 4 5 6 7 8 9 10 11 12 13 14 15 16 Wk 1 2 3 4 4 5 6 7 7 8 9 9 10 10 10 10 10 10 10 10 10 10	398 C CIN 0-1-1-1-2-2-3-3-1-3-3-1-3-1-3-1-3-1-3-1-3	entral I BAIL BAIL 1: 1-2: 1-3: 2-4: 2-4: 2-4: 3-7: 3-6: 3-7: 4-7: 5-8: 5-8: 5-10: CLE 0-1 0-2 0-3 0-4	ivisio J/	1-0 2-0 3-0 4-0 5-0 5-1 5-2 7-2 8-2 8-3 9-3 0.0-3 0.0-5 1.1-5	TEN 1-0 1-1 1-2 1-3 2-3 3-3 3-4 4-4 4-5 6-6 6-7 6-6 8-7 8-8 8 TEN 1-0 2-0 3-0 3-1 4-1	PIT 1-0 2-0 2-1 3-1 3-2 4-2 5-2 5-3 6-4 7-4 7-7 7-8 7-9 PIT 1-0 2-0 2-1 2-2 3-3 3-3	
Wk 1 2 3 4 4 5 6 7 8 9 10 11 12 13 14 15 16 12 2 3 4 4 5 6 7	CIN 0-1 0-2 0-3 0-4 0-5 0-6 0-7 0-8 2-9 2-10 2-11 2-12 2-13 3-13 3-13 Cent 1-0 2-0 2-0 2-2 2-3 2-4 3-4	CLE 1-0 1-1 2-1 3-1 4-1 5-1 6-1 6-2 7-2 8-2 8-3 9-3 9-4 10-5 11-5 11-5 11-1 11-2 12-2 2-3 2-2 2-3 2-2 2-5 2-5 2-5 2-5 2-5 2-5 1-5	HOU 0-1 0-2 0-3 1-3 1-4 1-5 1-6 1-7 1-8 1-9 1-10 1-11 1-12 1-13 1-14 2-14 Journal of Jax 1-0 0-1 1-1 0-2 0-3 1-4 2-3 1-4 2-4 2-5 2-5 2-5 2-5 2-5 2-5 2	PIT • 0-1 1-1 1-1 2-1 2-2 3-2 4-2 5-3 8-3 10-3 11-3 12-4 PIT • 1-0 2-0 2-1 3-2 3-2 3-3 3-4	18 Wk 1 1 2 3 3 4 4 5 5 6 7 7 10 11 12 13 14 15 16 16 18 Wk 1 2 3 3 4 4 5 6 6 7 7	CIN 0-1-1-1 2-1-2 2-4 2-5-5 2-1-0 CIN 0-1-1 2-1-2 3-1-2 3-1-2 3-1-2 3-1-2 3-1-3 1-4 4-1-5 1-6 1-6 1-6 1-6 1-6 1-6 1-6 1-6 1-6 1-6	entral D BAI O-1- 1-1- 1-2	ivisio J/	1	TEN 1-0 1-1 1-2 1-3 3-3 3-4 4-4 4-6-5 6-6 8-7 8-8 TEN 2-0 3-0 3-1 4-1 Buge 5-1	PIT 1-0 2-1 1-0 2-1 1-0 2-1 1-0 2-1 1-0 2-1 2-2 2-3 3-3 4-3	
Wk 1 2 3 4 4 5 6 6 7 8 9 9 10 111 12 13 14 15 16 12 2 3 4 4 5 6 6 7 8 8 9 10 11 1 2 1 3 1 4 1 5 6 6 7 8 8 1 1 1 2 1 1 1 1 1 1 1 1 1 1 1 1 1 1	CIN 0-1 0-2 0-3 0-4 0-5 5 0-6 0-7 0-8 2-8 2-10 2-11 2-12 2-13 3-13 CIN 1-0 2-1 2-2 2-2 2-3 2-4 3-4 3-5	CLE - 1-0 1-1 2-1 3-1 4-1 5-1 6-1 6-2 7-2 8-2 8-3 9-4 10-5 11-5 ral Division CLE HOL 0-1 1-1 1-2 2-2 2-2 2-3 2-4 2-5 3-5 3-5 3-5	HOU 0-1 0-2 0-3 1-3 1-4 1-5 1-6 1-7 1-8 1-9 1-10 1-11 1-12 1-13 1-14 2-14 JAX 1-14 2-14	PIT • 0-1 1-1 2-1 2-2 3-2 5-3 3-3 8-3 10-3 11-3 12-4 PIT • 1-0 2-0 2-1 2-2 3-3 3-3 4-4 4-4	18 Wk 1 1 2 2 3 3 4 4 5 5 6 6 7 7 8 8 9 10 0 11 1 12 13 14 4 15 16 6 7 7 8 6 6 7 7 8 8 7 7 8 8 8 7 7 8 8 8 8	CIN 0-1 1-12 1-12 1-12 1-12 1-12 1-12 1-12	entral D BAI O:- 1:1: 1: 2: 4 C:- 1: 2: 4	ivisio J/ L 2 3 4 5 6 6 7 7 1 ivisio BAL 0-1 0-2 1-2 2-3 Bye 2-4 2-5	1 1-0 2-0 3-0 4-0 5-0 15-1 5-1 5-1 5-2 6-2 7-2 8-2 10-3 0-4 11-5 11 5-1 8-9 6-1 6-1 6-1 8-9 6-1	TEN 1-0 1-1 1-2 1-3 2-3 3-4 4-4 4-4 6-5 6-6 6-6 8-6 8-7 8-8 TEN 2-0 3-0 3-1 4-1 Bye 5-1 6-1 6-1	PIT 1-0 2-0 2-1 3-2 4-2 5-3 6-3 4-7-5 6-7-7-8 7-9 PIT 1-0 2-0 2-1 3-3 3-3 4-3 8-9	
Wk 1 2 3 4 4 5 5 6 7 8 8 9 10 11 12 13 14 15 16 16 2 3 4 4 5 5 6 7 8 9 9	CIN 0-1 0-2 0-3 0-4 0-5 0-6 0-7 0-8 2-8 2-9 2-10 2-11 2-12 2-13 3-13 3-15 CIN 1-0 2-1 2-2 2-3 2-4 3-5 3-6 3-6	CLE	HOU 0-1 0-2 0-3 1-3 1-4 1-5 1-6 1-7 1-8 1-9 1-10 1-11 1-12 1-13 1-14 2-14 Jo O 1 1-1 1-2 1-3 1-4 2-1 4 2-1 4 2-1 3-2 3-3 3-2 3-5 3-5 3-5 3-5 3-5	PIT • 0-1 1-1 2-2 3-2 5-3 8-3 10-3 11-3 12-4 PIT • 1-0 2-1 2-2 3-2 3-3 3-4 4-4 4-4 4-4 4-4	188 Wk 1 2 3 3 4 4 5 5 6 6 7 8 8 9 10 01 11 12 13 14 15 16 16 17 8 18 18 18 18 18 18 18 18 18 18 18 18 1	CIN C-1-1-1-1-1-2-2-4-4-1-5-1-6-1-7-1-8	entral D BAIL O-1- 1-1- 1-2- 3-2- 3-2- 4- 5-5- 5-5- 5-10- 0-1 0-1 0-1	ivisio JJ L 2 2 3 4 6 6 7 7 1 ivisio BAL 0-1 0-2 2-2 2-3 Bye 2-4 2-5 3-5	10 2-0 3-0 4-0 5-1 5-2 6-2 7-2 8-3 9-3 10-3 10-5 11-5 11 5-1 8 Bye 6-1 7-1 7-1	TEN 1-0 1-1 1-2 1-3 2-3 3-4 4-4 4-6-5 6-6-6 8-7-6 8-8 8-7 8-8 1-10 2-00 3-1 4-11 Bye 5-1 6-1 6-2	PIT 1-0 2-0 2-1 3-2 4-2 5-3 6-3 6-4 7-5 7-6 7-7 7-8 7-9 PIT 1-0 2-1 2-2 3-3 3-3 4-3 Bye 5-3	
Wk 1 2 3 4 4 5 6 7 8 9 10 11 12 13 14 15 16 ISS. Wk 1 2 3 4 4 5 6 7 8 9 10 10 10 10 10 10 10 10 10 10 10 10 10	CIN 0-1 0-2 0-3 0-4 0-5 5 0-6 0-7 0-8 2-8 2-10 2-11 2-12 2-13 3-13 CIN 1-0 2-1 2-2 2-2 2-3 2-4 3-4 3-5	CLE 0 1-10 1-1 2-1 1-1 1-2 11 1-2 11 1-2 11 1-2 11 1-2 12 12 12 12 12 12 13 14 14 11 15 14 14 15 15 16 16 16 17 16 17 16 17 17 17 17 17 17 17 17 17 17 17 17 17	HOU 0-1 0-2 0-3 1-3 1-4 1-5 1-6 1-7 1-8 1-9 1-10 1-11 1-12 1-13 1-14 2-14 Journal of the properties of	PIT • 0-1 1-1 1-1 2-2 3-2 3-3 3-4 4-4 4-5-4 4-6 4-6 4-6 4-6 -1 1-1 1-1 1-1 1-1 1-1 1-1 1-1 1-1 1-	188 Wk 1 2 2 3 4 4 5 5 6 6 7 7 8 9 9 10 0 11 12 2 13 3 4 4 15 16 16 2 3 4 4 5 5 6 6 7 7 8 9 10 10 10 10 10 10 10 10 10 10 10 10 10	CIN 0-1 0-2 0-3 1-3 1-4 1-5 1-6 1-7 1-8 1-9 1-9 1-9 1-9 1-9 1-9 1-9 1-9 1-9 1-9	entral D BAI O-1- 1- 1- 1- 1- 1- 1- 1- 1-	ivisio J L 2 3 4 5 6 6 7 1 ivisio BAL 0-1 0-2 1-2 2-2 2-3 Bye 2-4 2-5 3-6 3-6	10 2-0 3-0 4-0 5-1 5-2 6-2 7-2 8-3 10-3 11-5 11-5 11-5 11-5 11-5 11-5 11-5 11	TEN 1-0 1-1 1-2 1-3 2-3 3-4 4-4 4-4 4-4 6-4 6-5 6-6 8-7 8-8 8 TEN 0 2-0 3-0 3-1 4-1 8ye 5-1 6-1 7-2 7-2 7-2 7-2 7-2 7-2 7-2 7-2 7-2 7-2	PIT 1-0 2-0 2-1 3-1 3-2 4-2 5-3 6-3 6-4 7-5 7-7 7-8 7-9 PIT 1-0 2-0 2-1 2-2 2-3 3-3 3-3 8Bye 5-3 5-4	
Wk 1 2 3 4 4 5 5 6 7 8 8 9 10 11 12 13 14 15 16 16 2 3 4 4 5 5 6 7 8 9 9	CIN 0-1 0-2 0-3 0-4 0-5 0-6 0-7 0-8 2-9 2-11 2-12 2-13 3-13 3-13 3-15 CIN 1-0 2-1 2-2 2-3 2-4 3-5 3-6 4-6 4-7 5-7	CLE 1-0 1-1	HOU 0-1 0-2 0-3 1-3 1-4 1-5 1-6 1-7 1-8 1-9 1-10 1-11 1-12 1-13 1-14 2-14 Jacob Jax 1-4 2-14 Jacob Jax 1-4 2-14 Jacob Jax 1-4 1-5 1-5 1-6 1-7 1-8 1-8	PIT • 0-1 1-1 2-2 3-2 5-3 8-3 10-3 11-3 12-4 PIT • 1-0 2-1 2-2 3-2 3-3 3-4 4-4 4-4 4-4 4-4	188 Wk 1 2 3 3 4 4 5 5 6 6 7 8 8 9 10 01 11 12 13 14 15 16 16 17 8 18 18 18 18 18 18 18 18 18 18 18 18 1	CIN C-1-1-1-1-1-2-2-4-4-1-5-1-6-1-7-1-8	entral D BAI O-1- 1	ivisio JJ L 22 23 34 56 66 67 79 10 10 10 10 10 10 10 10 10 1	10 2-0 3-0 4-0 5-1 5-2 6-2 7-2 8-3 9-3 10-3 10-5 11-5 11 5-1 8 Bye 6-1 7-1 7-1	TEN 1-0 1-1 1-2 1-3 2-3 3-4 4-4 4-6-5 6-6-6 8-7-6 8-8 8-7 8-8 1-10 2-00 3-10 3-1 4-11 Bye 5-1 6-1 2-7-2 8-2 9-2 9-2	PIT 1-0 2-0 2-1 3-2 4-2 5-3 6-3 6-4 7-5 7-6 7-7 7-8 7-9 PIT 1-0 2-1 2-2 3-3 3-3 4-3 Bye 5-3	
Wk 1 2 3 4 4 5 6 6 7 8 9 10 11 12 13 4 4 5 6 6 7 8 9 10 11 12 13 14 15 16 10 10 10 10 10 10 10 10 10 10 10 10 10	CIN 0-1 0-2 0-3 0-4 0-5 0-6 0-7 0-8 1-8 2-9 2-10 2-11 2-12 2-13 3-13 3-15 3-6 0-7 3-5 3-6 4-7 5-7 5-8	CLE 0 1-10 1-1 2-1 1 1-2 1 1 1	HOU 0-1 0-2 0-3 1-3 1-4 1-5 1-6 1-7 1-8 1-9 1-10 1-11 1-12 1-13 1-14 2-14 Journal of the properties of	PIT • 0-1 1-1 1-2-2 3-2-2 3-2 5-3 6-3 7-3 10-3 11-3 12-3 12-4 PIT • 1-0 2-0 2-1 2-2 3-3 3-3 4-4 4-4 5-4 6-4 7-4 8-4	188 Wk 1 1 2 2 3 3 4 4 5 5 6 6 7 8 8 9 9 10 11 1 2 2 3 3 4 4 5 5 6 6 7 7 8 8 9 10 11 1 2 2 3 1 3 1 4 4 5 5 6 6 7 7 8 8 9 10 11 1 1 2 1 3 1 1 1 1 2 1 3 1 1 1 1 2 1 3 1 1 1 1	CIN 0-1 1-1-1 2-1 2-1 2-1 2-1 2-1 2-1 2-1 2-1	entral D BAI 0-1-2 1-2 1-2 2-2 2-2 3-3 3-7 5-5 5-1 0-1 0-2 0-3 0-5 0-1 0-1 0-2 0-3 0-5 0-5 0-1 0-2 0-3 0-5 0-5 0-6 0-7 1-8 2-9 2-10	ivisio JJ L 2 3 4 5 6 6 6 7 7 8 8 10 11 12 12 12 12 12 12 12 13 14 15 16 17 18 18 18 18 18 18 18 18 18	100 AXX 1-0 2-0 3-0 3-0 5-1 5-2 6-2 7-2 8-2 8-3 9-3 10-3 11-5 11-5 11-5 11-5 11-5 11-5 11-5 11	TEN 1-0 1-1 1-2 1-3 3-3 3-4 4-4 4-4 4-4 6-4 6-5 6-6 8-7 8-8 8-7 8-8 8-7 8-8 8-7 8-8 8-7 8-8 9-2 9-2 9-2 9-2 9-3	PIT 1-0 2-0 2-1 3-1 3-2 5-2 5-3 6-4 7-5 7-8 7-9 PIT 1-0 2-0 2-1 2-2 2-3 3-3 8 Bye 5-3 8 Bye 5-5 5-5 5-5 7-6 5-7	
Wk 1 2 3 4 4 5 6 6 7 8 9 10 11 12 13 14 5 6 6 7 8 8 9 10 11 12 13 14 15 16	CIN 0-1 0-2 0-3 0-4 0-5 0-6 0-7 0-8 2-8 2-9 2-10 2-11 2-12 2-13 3-13 3-13 CIN 1-0 2-1 2-2 2-3 2-4 4-7 5-7 5-8 6-8	CLE 1-0 1-1 2-1 3-1 4-1 5-1 6-1 6-2 7-2 8-2 8-3 9-3 9-4 10-5 11-5 11-5 11-5 11-5 11-5 11-5 11-6 11-1 1-2 12-2 23 2-4 2-5 2-5 2-7 2-7 2-7 2-7 2-7 2-7 2-7 2-7 2-7 2-7	HOU 0-1 0-2 0-3 1-3 1-4 1-5 1-6 1-7 1-8 1-9 1-10 1-11 1-12 1-13 1-14 2-14 JAX 1-14 2-14 JAX 1-5 1-6 1-7 1-8 1-9 1-10 1-17 1-10 1-17 1-10 1-17 1-10 1-17 1-10 1-11 1-12 1-13 1-14 2-14 3-14	PIT • 0-1 1-1 2-1 2-2 3-2 5-3 3-3 10-3 11-3 112-4 PIT • 1-0 2-0 2-1 1-2-2 3-2 3-3 3-4 4 5-4 6-4 8-4 9-4 10-4	188 Wk 1 2 3 3 4 4 5 5 6 6 7 7 8 8 9 9 10 11 1 2 2 3 3 4 4 5 5 6 6 7 7 8 8 9 9 10 11 1 2 1 3 1 4 1 1 2 1 3 1 4 1 1 2 1 3 1 4 1 1 2 1 3 1 4 1 1 2 1 3 1 4 1 1 2 1 3 1 4 1 1 2 1 3 1 4 1 1 2 1 3 1 4 1 1 1 2 1 3 1 4 1 1 1 2 1 3 1 4 1 1 1 2 1 3 1 4 1 1 1 2 1 3 1 4 1 1 1 2 1 3 1 4 1 1 1 2 1 3 1 4 1 1 1 2 1 3 1 4 1 1 1 2 1 3 1 4 1 1 1 2 1 3 1 4 1 1 1 1 2 1 3 1 4 1 1 1 1 1 1 1 1 1 1 1 1 1 1 1 1	CIN 0-1 2-12 2-12 2-14 2-15 2-16 2-17 2-17 2-18 2-18 2-19 2-19 2-19 2-19 2-19 2-19 2-19 2-19	entral D BAI O-1- 1- 1- 2- 2- 3- 3- 3- 4- 5- 5- 5- 5- 6- 10- 10- 10- 10- 10- 10- 10-	ivisio J L S S S S S S S S S S S S	1-0 2-0 3-0 3-0 5-1 5-1 5-2 6-2 7-2 8-3 9-3 0.0-4 0.0-5 11-5 10-2 10-3 11-5 11-5 11-1 11-1 11-1 11-1 11-1 11	TEN 1-0 1-1 1-2 1-3 2-3 3-3 4-4 4-4 4-6-5 6-6-6-7-6 8-8 8-7 8-8 TEN 1-0 2-0 3-0 3-1 1-3 8-2 8-2 8-2 9-2 9-2 9-2 9-2 9-2 10-3 10-3 11-3	PIT 1-0 2-0 2-1 3-1 3-2 5-2 5-3 6-4 7-4 7-5 7-6 7-7 8 7-9 PIT 1-0 2-1 2-2 3 3-3 4-3 4-3 4-3 5-4 5-5 5-6 5-7 5-8	
Wk 1 2 3 4 4 5 6 7 8 9 10 11 12 13 4 5 6 6 7 8 9 10 11 12 13 14 15 16	CIN 0-1 0-2 0-3 0-4 0-5 0-6 0-7 0-8 2-8 2-9 2-10 2-11 2-12 2-13 3-13 3-15 Cent CIN 1-0 2-1 2-2 3-3 2-4 3-5 3-6 4-6 6-6 6-6 6-6 6-6 0-8 0-4 0-5 1-5 0-8 6-6 6-6 0-5 0-4 0-5 1-5 0-5 0-5 0-5 0-5 0-5 0-5 0-5 0-5 0-5 0	CLE 1-0 1-1	HOU 0-1 0-2 0-3 1-3 1-4 1-5 1-6 1-7 1-8 1-9 1-10 1-11 1-12 1-13 1-14 2-14 Jacob	PIT • 0-1 1-1 2-1 2-2 3-2 5-3 3-3 4-2 5-2 5-3 10-3 11-3 12-4 PIT • 10 2-0 2-1 2-2 3-2 3-3 3-4 4-4 4-4 4-7 4 4-7 4 4-7 4 4-7 4 4-7 4 4-7 4 4-7 4 4-7 4 4 4 4	188 Wk 1 2 3 3 4 4 5 5 6 6 7 7 8 8 9 9 10 11 12 13 3 4 4 5 5 6 6 7 8 9 10 11 12 13 14 14 15 15 16 17 18 18 18 18 18 18 18 18 18 18 18 18 18	CIN 0-1	entral D BAIA O-1- 1	ivisio JJ 2 3 4 5 6 6 7 1 ivisio BAL 0-1 1-2 2-3 3-5 4-6 4-7 5-7 7-7	10.0 AXX 1-0 2-0 3-0 3-0 5-0 5-1 5-2 6-2 7-2 8-3 9-3 10.0-4 10.5-5 11-5 11 5-1 Byee 6-1 7-1 8-1 9-1 10-1 11-1 12-1 13-1 13-1	TEN 1-0 1-1 1-2 1-3 2-3 3-4 4-4 4-4 6-5 6-6 6-7-6 8-7-8 8-8 TEN 1-0 2-0 0-3 3-1 4-1 1-3 8-9 2-7-2 8-2 2-9-3 10-3 11-3 11-3 11-3	PIT 1-0 2-0 3-1 3-1 3-2 5-2 5-3 6-4 7-4 7-8 7-9 PIT 1-0 2-1 2-2 2-3 3-3 4-3 Byee 5-5 5-6 5-7 5-8 5-9	
Wk 1 2 3 4 4 5 6 6 7 8 9 10 11 12 13 14 5 6 6 7 8 8 9 10 11 12 13 14 15 16	CIN 0-1 0-2 0-3 0-4 0-5 0-6 0-7 0-8 2-8 2-9 2-10 2-11 2-12 2-13 3-13 3-13 CIN 1-0 2-1 2-2 2-3 2-4 4-7 5-7 5-8 6-8	CLE 1-0 1-1	HOU 0-1 0-2 0-3 1-3 1-4 1-5 1-6 1-7 1-8 1-9 1-10 1-11 1-12 1-13 1-14 2-14 JAX 1-14 2-14 JAX 1-5 1-6 1-7 1-8 1-9 1-10 1-17 1-10 1-17 1-10 1-17 1-10 1-17 1-10 1-11 1-12 1-13 1-14 2-14 3-14	PIT • 0-1 1-1 2-1 2-2 3-2 5-3 3-3 10-3 11-3 112-4 PIT • 1-0 2-0 2-1 1-2-2 3-2 3-3 3-4 4 5-4 6-4 8-4 9-4 10-4	188 Wk 1 2 3 3 4 4 5 5 6 6 7 7 8 8 9 9 10 11 12 13 3 4 4 5 5 6 6 7 8 9 10 11 12 13 14 14 15 15 16 17 18 18 18 18 18 18 18 18 18 18 18 18 18	CIN 0-1 2-12 2-12 2-14 2-15 2-16 2-17 2-17 2-18 2-18 2-19 2-19 2-19 2-19 2-19 2-19 2-19 2-19	BAIL O-1-	ivisio J L S S S S S S S S S S S S	AX • 1-0 2-0 3-0 3-0 3-0 5-1 5-2 6-2 7-2 8-3 9-3 0-3 1-1 5-1 8ye 6-1 7-1 8-1 12-1 12-1 13-1 13-1 13-1 13-1 13-1 13	TEN 1-0 1-1 1-2 1-3 3-3 3-4 4-4 4-4 6-5 6-6 6-7 6-6 8-7 8-8 8-7 8-8 1-0 1-0 1-0 1-0 1-0 1-0 1-0 1-0 1-0 1-0	PIT 1-0 2-0 2-1 3-1 3-2 5-2 5-3 6-4 7-4 7-5 7-6 7-7 8 7-9 PIT 1-0 2-1 2-2 3 3-3 4-3 4-3 4-3 5-4 5-5 5-6 5-7 5-8	

2	חחח	Centra	Divisio	n		
Wk	CIN	CLE	BAL •	JAX	TEN •	PIT
1	Bye	0-1	1-0	1-0	0-1	0-1
2	0-1	1-1	2-0	1-1	1-1	Bye
3	0-2	2-1	2-1	2-1	Bye	0-2
4	0-3	2-2	3-1	2-2	2-1	0-3
5	0-4	2-3	4-1	2-3	3-1	1-3
6	0-5	2-4	5-1	2-4	4-1	2-3
7	0-6	2-5	5-2	2-5	5-1	3-3
8	1-6	2-6	5-3	2-6	6-1	4-3
9	2-6	2-7	5-4	3-6	7-1	5-3
10	2-7	2-8	6-4	Bye	8-1	5-4
11	2-8	3-8	7-4	3-7	8-2	5-5
12	2-9	3-9	8-4	4-7	9-2	5-6
13	2-10	3-10	9-4	5-7	9-3	6-6
14	3-10	3-11	Bye	6-7	10-3	7-6
15	3-11	3-12	10-4	7-7	11-3	7-7
16	4-11	3-13	11-4	7-8	12-3	8-7
17	4-12	Bye	12-4	7-9	13-3	9-7
رد	ו נחח	ontrol	Divisio	,		
-	JUL I	BIIIII	DIVISIO			

21	001 C	entral	Divisio	n		
Wk	CIN	CLE	BAL •	JAX	TEN	PIT
1	1-0	0-1	1-0	1-0	0-1	0-1
2	2-0	1-1	1-1	2-0	0-2	Bye
3	2-1	2-1	2-1	2-1	Bye	1-1
4	2-2	3-1	3-1	2-2	0-3	2-1
5	3-2	3-2	3-2	Bye	1-3	3-1
6	3-3	4-2	3-3	2-3	2-3	4-1
7	4-3	Bye	4-3	2-4	2-4	5-1
8	Bye	4-3	5-3	2-5	3-4	5-2
9	4-4	4-4	6-3	3-5	3-5	6-2
10	4-5	5-4	6-4	3-6	4-5	7-2
11	4-6	6-4	7-4	3-7	4-6	8-2
12	4-7	6-5	8-4	3-8	5-6	9-2
13	4-8	6-6	Bye	4-8	5-7	10-2
14	4-9	6-7	8-5	5-8	6-7	11-2
15	4-10	6-8	9-5	6-8	7-7	12-2
16	5-10	7-8	9-6	6-9	7-8	12-3
17	6-10	7-9	10-6	6-10	7-9	13-3

20	02 North	Division		
Wk	BAL	CIN	CLE	PIT
1	0-1	0-1	0-1	0-1
2	0-2	0-2	1-1	0-2
3	Bye	0-3	2-1	Bye
4	1-2	0-4	2-2	1-2
5	2-2	0-5	2-3	1-3
6	2-3	0-6	2-4	2-3
7	3-3	Bye	3-4	3-3
8	3-4	0-7	4-4	4-3
9	3-5	1-7	4-5	5-3
10	4-5	1-8	Bye	5-3-1
11	4-6	1-9	5-5	5-4-1
12	5-6	1-10	6-5	6-4-1
13	6-6	1-11	6-6	7-4-1
14	6-7	1-12	7-6	7-5-1
15	7-7	1-13	7-7	8-5-1
16	7-8	2-13	8-7	9-5-1
17	7-9	2-14	9-7	10-5-1

Division Champion
 Wild Card Team

FOOTBALL STAFF

AFC Central/North Division PLAYOFF RACES (Week-by-Week)

20	03 North	Division			20	07 Nortl	n Division			20	11 North D	Division		
Wk	BAL •	CIN	CLE	PIT	Wk	BAL	CIN	CLE	PIT•	Wk	BAL •	CIN	CLE	PIT
1	0-1	0-1	0-1	1-0	1	0-1	1-0	0-1	1-0	1	1-0	0-1	0-1	0-1
2	1-1	0-2	0-2	1-1	2	1-1	1-1	1-1	2-0	2	1-1	1-1	1-1	1-1
3	2-1	0-3	1-2	2-1	3	2-1	1-2	1-2	3-0	3	2-1	1-2	2-1	2-1
4	2-2	1-3	1-3	2-2	4	2-2	1-3	2-2	3-1	4	3-1	2-2	2-2	2-2
5	Bye	1-4	2-3	2-3	5	3-2	Bye	2-3	4-1	5	Bye	3-2	Bye	3-2
6	3-2	Bye	3-3	2-4	6	4-2	1-4	3-3	Bye	6	4-1	4-2	2-3	4-2
7	3-3	2-4	3-4	Bye	7	4-3	2-4	Bye	4-2	7	4-2	Bye	3-3	5-2
8	4-3	3-4	3-5	2-5	8	Bye	2-5	4-3	5-2	8	5-2	5-2	3-4	6-2
9	5-3	3-5	Bye	2-6	9	4-4	2-6	5-3	6-2	9	6-2	6-2	3-5	6-3
10	5-4	4-5	3-6	3-6	10	4-5	3-6	5-4	7-2	10	6-3	6-3	3-6	7-3
11	5-5	5-5	4-6	3-7	11	4-6	3-7	6-4	7-3	11	7-3	6-4	4-6	Bye
12	6-5	6-5	4-7	4-7	12	4-7	4-7	7-4	8-3	12	8-3	7-4	4-7	8-3
13	7-5	7-5	4-8	4-8	13	4-8	4-8	7-5	9-3	13	9-3	7-5	4-8	9-3
14	8-5	7-6	4-9	5-8	14	4-9	5-8	8-5	9-4	14	10-3	7-6	4-9	10-3
15	8-6	8-6	4-10	5-9	15	4-10	5-9	9-5	9-5	15	10-4	8-6	4-10	10-4
16	9-6	8-7	4-11	6-9	16	4-11	6-9	9-6	10-5	16	11-4	9-6	4-11	11-4
17	10-6	8-8	5-11	6-10	17	5-11	7-9	10-6	10-6	17	12-4	9-7	4-12	12-4
20	04 North	Division			20	08 Nort	h Division			20	12 North I	Division		
Wk	BAL	CIN	CLE	PIT	Wk	BAL.	CIN	CLE	PIT	Wk	BAL	CIN	CLE	PIT
1	0-1	0-1	1-0	1-0	1	1-0	0-1	0-1	1-0	1	1-0	0-1	0-1	0-1
2	1-1	1-1	1-1	1-1	2	Bye	0-2	0-2	2-0	2	1-1	1-1	0-2	1-1
3	2-1	1-2	1-2	2-1	3	2-0	0-3	0-3	2-1	3	2-1	2-1	0-3	1-2
4	2-2	1-3	2-2	3-1	4	2-1	0-4	1-3	3-1	4	3-1	3-1	0-4	Bye
5	3-2	Bye	2-3	4-1	5	2-2	0-5	Bye	4-1	5	4-1	3-2	0-5	2-2
6	Bye	1-4	3-3	5-1	6	2-3	0-6	2-3	Bye	6	5-1	3-3	1-5	2-3
7	4-2	2-4	3-4	Bye	7	3-3	0-7	2-4	5-1	7	5-2	3-4	1-6	3-3
8	4-3	2-5	Bye	6-1	8	4-3	0-8	3-4	5-2	8	Bye	Bye	2-6	4-3
9	5-3	3-5	3-5	7-1	9	5-3	1-8	3-5	6-2	9	6-2	3-5	2-7	5-3
10	6-3	4-5	3-6	8-1	10	6-3	Bye	3-6	6-3	10	7-2	4-5	Bye	6-3
11	7-3	4-6	3-7	9-1	11	6-4	1-8-1	4-6	7-3	11	8-2	5-5	2-8	6-4
12	7-4	5-6	3-8	10-1	12	7-4	1-9-1	4-7	8-3	12	9-2	6-5	3-8	6-5
13	7-5	6-6	3-9	11-1	13	8-4	1-10-1	4-8	9-3	13	9-3	7-5	4-8	7-5
14	8-5	6-7	3-10	12-1	14	9-4	1-11-1	4-9	10-3	14	9-4	7-6	5-8	7-6
15	8-6	6-8	3-11	13-1	15	9-5	2-11-1	4-10	11-3	15	9-5	8-6	5-9	7-7
16 17	8-7 9-7	7-8 8-8	3-12 4-12	14-1 15-1	16 17	10-5 11-5	3-11-1 4-11-1	4-11 4-12	11-4 12-4	16 17	10-5 10-6	9-6 10-6	5-10 5-11	7-8 8-8
			4-12	13-1			h Division	4-12	12-4		10-6 13 North I		3-11	0-0
Wk	05 North BAL	CIN	CLE	PIT	Wk	BAL•	CINO	CLE	PIT	Wk	BAL	CIN	CLE	PIT
1	0-1	1-0	0-1	1-0	1	1-0	0-1	0-1	1-0	1	0-1	0-1	0-1	0-1
2	0-2	2-0	1-1	2-0	2	2-0	1-1	0-2	1-1	2	1-1	1-1	0-2	0-2
3	Bye	3-0	1-2	2-1	3	3-0	2-1	0-3	1-2	3	2-1	2-1	1-2	0-3
4	1-2	4-0	Bye	Bye	4	3-1	3-1	0-4	2-2	4	2-2	2-2	2-2	0-4
5	1-3	4-1	2-2	3-1	5	3-2	4-1	1-4	3-2	5	3-2	3-2	3-2	Bye
6	2-3		2-3	3-2	6	3-3	4-2	1-5	4-2	6	3-3	4-2	3-3	1-4
		5-1	2-3				5-2	1-6	5-2	7	3-4			
7	2-4	5-2	2-4	4-2	7	Bye	3-2		J L		3-4	5-2	3-4	2-4
7 8	2-4 2-5	5-2 6-2	2-4 2-5	5-2	8	4-3	Bye	1-7	Bye	8	Bye	6-2	3-4 3-5	2-5
7 8 9	2-4 2-5 2-6	5-2 6-2 7-2	2-4 2-5 3-5	5-2 6-2	8	4-3 4-4	Bye 6-2	1-7 Bye	Bye 6-2	8	Bye 3-5	6-2 6-3	3-4 3-5 4-5	2-5 2-6
7 8 9 10	2-4 2-5 2-6 2-7	5-2 6-2 7-2 Bye	2-4 2-5 3-5 3-6	5-2 6-2 7-2	8 9 10	4-3 4-4 5-4	Bye 6-2 7-2	1-7 Bye 1-8	Bye 6-2 6-3	8 9 10	Bye 3-5 4-5	6-2 6-3 6-4	3-4 3-5 4-5 Bye	2-5 2-6 3-6
7 8 9 10 11	2-4 2-5 2-6 2-7 3-7	5-2 6-2 7-2 Bye 7-3	2-4 2-5 3-5 3-6 4-6	5-2 6-2 7-2 7-3	8 9 10 11	4-3 4-4 5-4 5-5	Bye 6-2 7-2 7-3	1-7 Bye 1-8 1-9	Bye 6-2 6-3 6-4	8 9 10 11	Bye 3-5 4-5 4-6	6-2 6-3 6-4 7-4	3-4 3-5 4-5 Bye 4-6	2-5 2-6 3-6 4-6
7 8 9 10 11	2-4 2-5 2-6 2-7 3-7 3-8	5-2 6-2 7-2 Bye 7-3 8-3	2-4 2-5 3-5 3-6 4-6 4-7	5-2 6-2 7-2 7-3 7-4	8 9 10 11 12	4-3 4-4 5-4 5-5 6-5	Bye 6-2 7-2 7-3 8-3	1-7 Bye 1-8 1-9 1-10	Bye 6-2 6-3 6-4 6-5	8 9 10 11 12	Bye 3-5 4-5 4-6 5-6	6-2 6-3 6-4 7-4 Bye	3-4 3-5 4-5 Bye 4-6 4-7	2-5 2-6 3-6 4-6 5-6
7 8 9 10 11 12 13	2-4 2-5 2-6 2-7 3-7 3-8 4-8	5-2 6-2 7-2 Bye 7-3 8-3 9-3	2-4 2-5 3-5 3-6 4-6 4-7 4-8	5-2 6-2 7-2 7-3 7-4 7-5	8 9 10 11 12 13	4-3 4-4 5-4 5-5 6-5 6-6	Bye 6-2 7-2 7-3 8-3 9-3	1-7 Bye 1-8 1-9 1-10 1-11	Bye 6-2 6-3 6-4 6-5 6-6	8 9 10 11 12 13	Bye 3-5 4-5 4-6 5-6 6-6	6-2 6-3 6-4 7-4 Bye 8-4	3-4 3-5 4-5 Bye 4-6 4-7 4-8	2-5 2-6 3-6 4-6 5-6 5-7
7 8 9 10 11 12 13	2-4 2-5 2-6 2-7 3-7 3-8 4-8 4-9	5-2 6-2 7-2 Bye 7-3 8-3 9-3 10-3	2-4 2-5 3-5 3-6 4-6 4-7 4-8 4-9	5-2 6-2 7-2 7-3 7-4 7-5 8-5	8 9 10 11 12 13 14	4-3 4-4 5-4 5-5 6-5 6-6 7-6	Bye 6-2 7-2 7-3 8-3 9-3 9-4	1-7 Bye 1-8 1-9 1-10 1-11 2-11	Bye 6-2 6-3 6-4 6-5 6-6 6-7	8 9 10 11 12 13 14	Bye 3-5 4-5 4-6 5-6 6-6 7-6	6-2 6-3 6-4 7-4 Bye 8-4 9-4	3-4 3-5 4-5 Bye 4-6 4-7 4-8 4-9	2-5 2-6 3-6 4-6 5-6 5-7 5-8
7 8 9 10 11 12 13 14	2-4 2-5 2-6 2-7 3-7 3-8 4-8 4-9 5-9	5-2 6-2 7-2 Bye 7-3 8-3 9-3 10-3 11-3	2-4 2-5 3-5 3-6 4-6 4-7 4-8 4-9 5-9	5-2 6-2 7-2 7-3 7-4 7-5 8-5 9-5	8 9 10 11 12 13 14 15	4-3 4-4 5-4 5-5 6-5 6-6 7-6 8-6	Bye 6-2 7-2 7-3 8-3 9-3 9-4 9-5	1-7 Bye 1-8 1-9 1-10 1-11 2-11 3-11	Bye 6-2 6-3 6-4 6-5 6-6 6-7 7-7	8 9 10 11 12 13 14 15	Bye 3-5 4-5 4-6 5-6 6-6 7-6 8-6	6-2 6-3 6-4 7-4 Bye 8-4 9-4	3-4 3-5 4-5 Bye 4-6 4-7 4-8 4-9 4-10	2-5 2-6 3-6 4-6 5-6 5-7 5-8 6-8
7 8 9 10 11 12 13 14 15	2-4 2-5 2-6 2-7 3-7 3-8 4-8 4-9 5-9 6-9	5-2 6-2 7-2 Bye 7-3 8-3 9-3 10-3 11-3	2-4 2-5 3-5 3-6 4-6 4-7 4-8 4-9 5-9 5-10	5-2 6-2 7-2 7-3 7-4 7-5 8-5 9-5	8 9 10 11 12 13 14 15	4-3 4-4 5-4 5-5 6-5 6-6 7-6 8-6 8-7	Bye 6-2 7-2 7-3 8-3 9-3 9-4 9-5 10-5	1-7 Bye 1-8 1-9 1-10 1-11 2-11 3-11 4-11	Bye 6-2 6-3 6-4 6-5 6-6 6-7 7-7 8-7	8 9 10 11 12 13 14 15	Bye 3-5 4-5 4-6 5-6 6-6 7-6 8-6 8-7	6-2 6-3 6-4 7-4 Bye 8-4 9-4 9-5	3-4 3-5 4-5 Bye 4-6 4-7 4-8 4-9 4-10 4-11	2-5 2-6 3-6 4-6 5-6 5-7 5-8 6-8 7-8
7 8 9 10 11 12 13 14 15 16 17	2-4 2-5 2-6 2-7 3-7 3-8 4-8 4-9 5-9 6-9 6-10	5-2 6-2 7-2 Bye 7-3 8-3 9-3 10-3 11-3 11-4 11-5	2-4 2-5 3-5 3-6 4-6 4-7 4-8 4-9 5-9	5-2 6-2 7-2 7-3 7-4 7-5 8-5 9-5	8 9 10 11 12 13 14 15 16 17	4-3 4-4 5-4 5-5 6-5 6-6 7-6 8-6 8-7 9-7	Bye 6-2 7-2 7-3 8-3 9-3 9-4 9-5 10-5 10-6	1-7 Bye 1-8 1-9 1-10 1-11 2-11 3-11	Bye 6-2 6-3 6-4 6-5 6-6 6-7 7-7	8 9 10 11 12 13 14 15 16	Bye 3-5 4-5 4-6 5-6 6-6 7-6 8-6 8-7 8-8	6-2 6-3 6-4 7-4 Bye 8-4 9-4 9-5 10-5 11-5	3-4 3-5 4-5 Bye 4-6 4-7 4-8 4-9 4-10 4-11 4-12	2-5 2-6 3-6 4-6 5-6 5-7 5-8 6-8 7-8 8-8
7 8 9 10 11 12 13 14 15 16 17	2-4 2-5 2-6 2-7 3-7 3-8 4-8 4-9 5-9 6-9 6-10	5-2 6-2 7-2 Bye 7-3 8-3 9-3 10-3 11-3 11-4 11-5	2-4 2-5 3-5 3-6 4-6 4-7 4-8 4-9 5-9 5-10 6-10	5-2 6-2 7-2 7-3 7-4 7-5 8-5 9-5 10-5 11-5	8 9 10 11 12 13 14 15 16 17	4-3 4-4 5-4 5-5 6-5 6-6 7-6 8-6 8-7 9-7	Bye 6-2 7-2 7-3 8-3 9-3 9-4 9-5 10-5 10-6	1-7 Bye 1-8 1-9 1-10 1-11 2-11 3-11 4-11 5-11	Bye 6-2 6-3 6-4 6-5 6-6 6-7 7-7 8-7 9-7	8 9 10 11 12 13 14 15 16	Bye 3-5 4-5 4-6 5-6 6-6 7-6 8-6 8-7 8-8	6-2 6-3 6-4 7-4 Bye 8-4 9-4 9-5	3-4 3-5 4-5 Bye 4-6 4-7 4-8 4-9 4-10 4-11 4-12	2-5 2-6 3-6 4-6 5-6 5-7 5-8 6-8 7-8 8-8
7 8 9 10 11 12 13 14 15 16 17	2-4 2-5 2-6 2-7 3-7 3-8 4-8 4-9 5-9 6-10 D6 North	5-2 6-2 7-2 Bye 7-3 8-3 9-3 10-3 11-3 11-4 11-5 Division	2-4 2-5 3-5 3-6 4-6 4-7 4-8 4-9 5-9 5-10 6-10	5-2 6-2 7-2 7-3 7-4 7-5 8-5 9-5 10-5 11-5	8 9 10 11 12 13 14 15 16 17	4-3 4-4 5-4 5-5 6-5 6-6 7-6 8-6 8-7 9-7	Bye 6-2 7-2 7-3 8-3 9-3 9-4 9-5 10-5 10-6	1-7 Bye 1-8 1-9 1-10 1-11 2-11 3-11 4-11 5-11	Bye 6-2 6-3 6-4 6-5 6-6 6-7 7-7 8-7 9-7	8 9 10 11 12 13 14 15 16	Bye 3-5 4-5 4-6 5-6 6-6 7-6 8-6 8-7 8-8	6-2 6-3 6-4 7-4 Bye 8-4 9-4 9-5 10-5 11-5	3-4 3-5 4-5 Bye 4-6 4-7 4-8 4-9 4-10 4-11 4-12	2-5 2-6 3-6 4-6 5-6 5-7 5-8 6-8 7-8 8-8
7 8 9 10 11 12 13 14 15 16 17 20 Wk 1	2-4 2-5 2-6 2-7 3-7 3-8 4-8 4-9 5-9 6-10 06 North BAL 1-0	5-2 6-2 7-2 Bye 7-3 8-3 9-3 10-3 11-3 11-4 11-5 Division CIN 1-0	2-4 2-5 3-5 3-6 4-6 4-7 4-8 4-9 5-9 5-10 6-10	5-2 6-2 7-2 7-3 7-4 7-5 8-5 9-5 10-5 11-5	8 9 10 11 12 13 14 15 16 17	4-3 4-4 5-4 5-5 6-5 7-6 8-6 8-7 9-7 North	Bye 6-2 7-2 7-3 8-3 9-3 9-4 9-5 10-5 10-6 Division	1-7 Bye 1-8 1-9 1-10 1-11 2-11 3-11 4-11 5-11	6-2 6-3 6-4 6-5 6-6 6-7 7-7 8-7 9-7	8 9 10 11 12 13 14 15 16	Bye 3-5 4-5 4-6 5-6 6-6 7-6 8-6 8-7 8-8	6-2 6-3 6-4 7-4 Bye 8-4 9-4 9-5 10-5 11-5	3-4 3-5 4-5 Bye 4-6 4-7 4-8 4-9 4-10 4-11 4-12	2-5 2-6 3-6 4-6 5-6 5-7 5-8 6-8 7-8 8-8
7 8 9 10 11 12 13 14 15 16 17 20 Wk	2-4 2-5 2-6 2-7 3-7 3-8 4-8 4-9 5-9 6-10 06 North BAL 2-0	5-2 6-2 7-2 Bye 7-3 8-3 9-3 11-3 11-4 11-5 Division CIN 1-0 2-0	2-4 2-5 3-5 3-6 4-6 4-7 4-8 4-9 5-9 5-10 6-10	5-2 6-2 7-2 7-3 7-4 7-5 8-5 9-5 10-5 11-5	8 9 10 11 12 13 14 15 16 17 Wk 1 2	4-3 4-4 5-4 5-5 6-5 6-6 8-6 8-7 9-7 10 North BAL • 1-0	Bye 6-2 7-2 7-3 8-3 9-3 9-4 9-5 10-5 10-6 Division CIN 0-1 1-1	1-7 Bye 1-8 1-9 1-10 1-11 2-11 3-11 4-11 5-11	Bye 6-2 6-3 6-4 6-5 6-6 6-7 7-7 8-7 9-7	8 9 10 11 12 13 14 15 16	Bye 3-5 4-5 4-6 5-6 6-6 7-6 8-6 8-7 8-8	6-2 6-3 6-4 7-4 Bye 8-4 9-4 9-5 10-5 11-5	3-4 3-5 4-5 Bye 4-6 4-7 4-8 4-9 4-10 4-11 4-12	2-5 2-6 3-6 4-6 5-6 5-7 5-8 6-8 7-8 8-8
7 8 9 10 11 12 13 14 15 16 17 20 Wk 1 2	2-4 2-5 2-6 2-7 3-7 3-8 4-8 4-9 5-9 6-10 D6 North BAL • 1-0 3-0	5-2 6-2 7-2 Bye 7-3 8-3 9-3 10-3 11-4 11-5 Division CIN 1-0 2-0 3-0	2-4 2-5 3-5 3-6 4-6 4-7 4-8 4-9 5-9 5-10 6-10	5-2 6-2 7-2 7-3 7-4 7-5 8-5 9-5 10-5 11-5 PIT 1-0 1-1 1-2	8 9 10 11 12 13 14 15 16 17 Wk	4-3 4-4 5-4 5-5 6-5 6-6 7-6 8-6 8-7 9-7 10 North BAL • 1-0 1-1 2-1	Bye 6-2 7-2 7-3 8-3 9-3 9-4 9-5 10-5 10-6 1 Division CIN 0-1 1-1 2-1	1-7 Bye 1-8 1-9 1-10 1-11 2-11 3-11 4-11 5-11 CLE 0-1 0-2 0-3	Bye 6-2 6-3 6-4 6-5 6-6 6-7 7-7 8-7 9-7 PIT 1-0 2-0 3-0	8 9 10 11 12 13 14 15 16	Bye 3-5 4-5 4-6 5-6 6-6 7-6 8-6 8-7 8-8	6-2 6-3 6-4 7-4 Bye 8-4 9-4 9-5 10-5 11-5	3-4 3-5 4-5 Bye 4-6 4-7 4-8 4-9 4-10 4-11 4-12	2-5 2-6 3-6 4-6 5-6 5-7 5-8 6-8 7-8 8-8
7 8 9 10 11 12 13 14 15 16 17 20 Wk 1 2	2-4 2-5 2-6 2-7 3-7 3-8 4-9 5-9 6-10 06 North BAL • 1-0 2-0 4-0	5-2 6-2 7-2 Bye 7-3 8-3 9-3 10-3 11-3 11-4 11-5 Division CIN 1-0 2-0 3-0 3-1	2-4 2-5 3-5 3-6 4-6 4-7 4-8 4-9 5-9 5-10 6-10 CLE 0-1 0-2 0-3 1-3	5-2 6-2 7-2 7-3 7-4 7-5 8-5 9-5 10-5 11-5 PIT 1-0 1-1 1-2 Bye	8 9 10 11 12 13 14 15 16 17 Wk 1 2	4-3 4-4 5-4 5-5 6-5 6-6 8-6 8-7 9-7 10 North BAL • 1-0	Bye 6-2 7-2 7-3 8-3 9-3 9-5 10-5 10-6 1 Division CIN 0-1 1-1 2-1 2-2	1-7 Bye 1-8 1-9 1-10 1-11 2-11 3-11 4-11 5-11	Bye 6-2 6-3 6-4 6-5 6-6 6-7 7-7 8-7 9-7 PIT 1-0 2-0 3-0 3-1	8 9 10 11 12 13 14 15 16	Bye 3-5 4-5 4-6 5-6 6-6 7-6 8-6 8-7 8-8	6-2 6-3 6-4 7-4 Bye 8-4 9-4 9-5 10-5 11-5	3-4 3-5 4-5 Bye 4-6 4-7 4-8 4-9 4-10 4-11 4-12	2-5 2-6 3-6 4-6 5-6 5-7 5-8 6-8 7-8 8-8
7 8 9 10 11 12 13 14 15 16 17 20 Wk 1 2 3 4	2-4 2-5 2-6 2-7 3-7 3-8 4-8 4-9 5-9 6-10 D6 North BAL • 1-0 3-0	5-2 6-2 7-2 Bye 7-3 8-3 9-3 10-3 11-4 11-5 Division CIN 1-0 2-0 3-0	2-4 2-5 3-5 3-6 4-6 4-7 4-8 5-9 5-10 6-10 CLE 0-1 0-2 0-3 1-3	5-2 6-2 7-2 7-3 7-4 7-5 8-5 9-5 10-5 11-5 PIT 1-0 1-1 1-2	8 9 10 11 12 13 14 15 16 17 Wk 1 2 3 4	4-3 4-4 5-5 6-5 6-6 7-6 8-6 8-7 9-7 10 North BAL • 1-0 1-1 2-1 3-1	Bye 6-2 7-2 7-3 8-3 9-4 9-5 10-6 1 Division CIN 0-1 1-1 2-1 2-2 2-3	1-7 Bye 1-8 1-10 1-11 2-11 3-11 4-11 5-11 CLE 0-1 0-2 0-3 1-3	Bye 6-2 6-3 6-4 6-5 6-6 6-7 7-7 8-7 9-7 PIT 1-0 2-0 3-0	8 9 10 11 12 13 14 15 16	Bye 3-5 4-5 4-6 5-6 6-6 7-6 8-6 8-7 8-8	6-2 6-3 6-4 7-4 Bye 8-4 9-4 9-5 10-5 11-5	3-4 3-5 4-5 Bye 4-6 4-7 4-8 4-9 4-10 4-11 4-12	2-5 2-6 3-6 4-6 5-6 5-7 5-8 6-8 7-8 8-8
7 8 9 10 11 12 13 14 15 16 17 20 Wk 1 2 3 4 5	2-4 2-5 2-6 2-7 3-7 3-8 4-9 5-9 6-10 06 North BAL 1-0 2-0 3-0 4-0 4-1 4-2	5-2 6-2 7-2 Bye 7-3 8-3 10-3 11-3 11-4 11-5 Division CIN 1-0 2-0 3-0 3-1 Bye	2-4 2-5 3-5 3-6 4-6 4-7 4-8 4-9 5-9 5-10 6-10 CLE 0-1 0-2 0-3 1-3	5-2 6-2 7-2 7-3 7-4 7-5 8-5 9-5 10-5 11-5 PIT 1-0 1-1 1-2 Bye 1-3	8 9 10 11 12 13 14 15 16 17 20 Wk 1 2 3 4 5	4-3 4-4 5-5 6-5 6-6 7-6 8-6 8-7 9-7 10 North BAL • 1-0 1-1 2-1 3-1 4-1	Bye 6-2 7-2 7-3 8-3 9-3 9-5 10-5 10-6 1 Division CIN 0-1 1-1 2-1 2-2	1-7 Bye 1-8 1-9 1-10 1-11 2-11 3-11 4-11 5-11 CLE 0-1 0-2 0-3 1-3 1-4	Bye 6-2 6-3 6-4 6-5 6-6 6-7 7-7 8-7 9-7 1-0 2-0 3-0 3-1 Bye	8 9 10 11 12 13 14 15 16	Bye 3-5 4-5 4-6 5-6 6-6 7-6 8-6 8-7 8-8	6-2 6-3 6-4 7-4 Bye 8-4 9-4 9-5 10-5 11-5	3-4 3-5 4-5 Bye 4-6 4-7 4-8 4-9 4-10 4-11 4-12	2-5 2-6 3-6 4-6 5-6 5-7 5-8 6-8 7-8 8-8
7 8 9 10 11 12 13 14 15 16 17 20 Wk 1 2 3 4 5 6	2-4 2-5 2-6 2-7 3-7 3-8 4-8 4-9 5-9 6-10 06 North BAL 1-0 2-0 3-0 4-0 4-1	5-2 6-2 7-2 Bye 7-3 8-3 10-3 11-3 11-4 11-5 Division CIN 1-0 2-0 3-0 3-1 Bye 3-2	2-4 2-5 3-5 3-6 4-6 4-7 4-8 4-9 5-9 5-10 6-10 CLE 0-1 0-2 0-3 1-3 1-3 1-4 Bye	5-2 6-2 7-2 7-3 7-4 7-5 8-5 9-5 10-5 11-5 PIT 1-0 1-1 1-2 Bye 1-3 2-3	8 9 10 11 12 13 14 15 16 17 20 Wk 1 2 3 4 5 6	4-3 4-4 5-5 6-5 6-6 7-6 8-6 8-7 9-7 10 North BAL 0 1-1 2-1 3-1 4-1 4-2 5-2	Bye 6-2 7-2 7-3 8-3 9-3 9-4 9-5 10-5 10-6 1 Division CIN 0-1 1-1 2-1 2-2 2-3 Bye	1-7 Bye 1-8 1-9 1-10 1-11 2-11 3-11 5-11 CLE 0-1 0-2 0-3 1-3 1-4 1-5 2-5	Bye 6-2 6-3 6-4 6-5 6-6 6-7 7-7 8-7 9-7 PIT 1-0 2-0 3-0 3-1 Bye 4-1	8 9 10 11 12 13 14 15 16	Bye 3-5 4-5 4-6 5-6 6-6 7-6 8-6 8-7 8-8	6-2 6-3 6-4 7-4 Bye 8-4 9-4 9-5 10-5 11-5	3-4 3-5 4-5 Bye 4-6 4-7 4-8 4-9 4-10 4-11 4-12	2-5 2-6 3-6 4-6 5-6 5-7 5-8 6-8 7-8 8-8
7 8 9 10 11 12 13 14 15 16 17 20 Wk 1 2 3 4 5 6 7 8	2-4 2-5 2-6 2-7 3-8 4-8 4-9 5-9 6-10 2-0 3-0 4-1 4-0 4-1 8ye 5-2 8ye 5-2	5-2 6-2 7-2 Bye 7-3 8-3 10-3 11-4 11-5 Division CIN 1-0 2-0 3-1 Bye 3-2 4-2	2-4 2-5 3-5 3-6 4-6 4-7 4-8 4-9 5-9 5-10 6-10 CLE 0-1 0-2 0-3 1-3 1-4 Bye 1-5	5-2 6-2 7-2 7-3 7-4 7-5 8-5 9-5 10-5 11-5 PIT 1-0 1-1 1-2 Bye 1-3 2-3 2-4	8 9 10 11 12 13 14 15 16 17 20 Wk 1 2 3 4 5 6 7	4-3 4-4 5-5 6-5 6-6 7-6 8-6 8-7 9-7 10 North BAL • 1-1 2-1 3-1 4-1 4-2	Bye 6-2 7-2 7-3 8-3 9-4 9-5 10-5 10-6 1 Division CIN 0-1 1-1 2-1 2-2 2-3 Bye 2-4	1-7 Bye 1-8 1-9 1-10 1-11 2-11 3-11 4-11 5-11 CLE 0-1 0-2 0-3 1-3 1-4 1-5	Bye 6-2 6-3 6-4 6-5 6-6 6-7 7-7 8-7 9-7 1-0 2-0 3-0 3-1 Bye 4-1 5-1	8 9 10 11 12 13 14 15 16	Bye 3-5 4-5 4-6 5-6 6-6 7-6 8-6 8-7 8-8	6-2 6-3 6-4 7-4 Bye 8-4 9-4 9-5 10-5 11-5	3-4 3-5 4-5 Bye 4-6 4-7 4-8 4-9 4-10 4-11 4-12	2-5 2-6 3-6 4-6 5-6 5-7 5-8 6-8 7-8 8-8
7 8 9 10 11 12 13 14 15 16 17 20 Wk 1 2 3 4 5 6 7 8 9	2-4 2-5 2-6 2-7 3-8 4-8 4-9 5-9 6-10 2-0 3-0 4-1 4-0 4-1 8ye 5-2 8ye 5-2	5-2 6-2 7-2 Bye 7-3 8-3 9-3 10-3 11-4 11-5 Division CIN 1-0 2-0 3-0 3-1 Bye 3-2 4-3	2-4 2-5 3-5 3-6 4-6 4-7 4-8 4-9 5-10 6-10 CLE 0-1 0-2 1-3 1-3 1-4 Bye 1-5 2-5 2-6 3-6	5-2 6-2 7-2 7-3 7-4 8-5 9-5 10-5 11-5 PIT 1-0 1-1 1-2 8ye 1-3 2-3 2-4 2-5	8 9 10 11 12 13 14 15 16 17 20 Wk 1 2 3 4 5 6 7 8	4-3 4-4 5-5 6-5 6-5 7-6 8-6 8-7 9-7 1-0 North 1-0 1-1 2-1 3-1 4-1 4-2 5-2 Bye 6-3	Bye 6-2 7-2 7-3 8-3 9-3 9-4 9-5 10-5 10-6 1 Division CIN 0-1 1-1 2-1 2-2 3 Bye 2-4	1-7 Bye 1-8 1-9 1-10 1-11 2-11 3-11 4-11 5-11 CLE 0-1 0-2 0-3 1-3 1-4 1-5 2-5 Bye	Bye 6-2 6-3 6-4 6-5 6-6 6-7 7-7 8-7 9-7 PIT • 1-0 2-0 3-0 3-1 Bye 4-1 5-2	8 9 10 11 12 13 14 15 16	Bye 3-5 4-5 4-6 5-6 6-6 7-6 8-6 8-7 8-8	6-2 6-3 6-4 7-4 Bye 8-4 9-4 9-5 10-5 11-5	3-4 3-5 4-5 Bye 4-6 4-7 4-8 4-9 4-10 4-11 4-12	2-5 2-6 3-6 4-6 5-6 5-7 5-8 6-8 7-8 8-8
7 8 9 10 11 11 12 13 14 15 16 17 20 Wk 1 2 3 4 5 6 7 8 9 10	2-4 2-5 2-6 2-7 3-8 4-9 5-9 6-10 06 North BAL 1-0 2-0 4-0 4-1 4-2 8ye 5-2 6-2 7-2 8-2	5-2 6-2 7-2 Bye 7-3 8-3 9-3 10-3 11-3 11-4 11-5 Division CIN 1-0 2-0 3-0 3-1 Bye 3-2 4-2 4-3 4-4 4-5 5-5	2-4 2-5 3-5 3-6 4-6 4-7 4-8 4-9 5-10 6-10 CLE 0-1 0-2 0-3 1-3 1-3 1-5 2-5 2-6	5-2 6-2 7-2 7-3 7-5 8-5 9-5 10-5 11-5 PIT 1-0 1-1 1-2 Bye 1-3 2-3 2-4 2-5 2-6	8 9 10 11 12 13 14 15 16 17 20 Wk 1 2 3 4 5 6 6 7 8 9 10 11	4-3 4-4 5-4 5-5 6-6 7-6 8-6 8-7 9-7 10 North BAL 1-1 2-1 4-1 4-2 5-2 8-9 6-2 6-3 7-3	Bye 6-2 7-2 7-3 8-3 9-3 9-4 9-5 10-5 10-5 10-5 10-5 10-1 2-1 2-2 2-3 Bye 2-4 2-5 2-6 2-7 2-8	1-7 Bye 1-8 1-9 1-10 1-11 2-11 3-11 4-11 5-11 CLE 0-1 0-2 0-3 1-3 1-4 1-5 2-5 Bye 3-5 3-6 3-7	Bye 6-2 6-3 6-4 6-5 6-6 6-7 7-7 8-7 9-7 1-0 2-0 3-0 3-1 Bye 4-1 5-1 6-2	8 9 10 11 12 13 14 15 16	Bye 3-5 4-5 4-6 5-6 6-6 7-6 8-6 8-7 8-8	6-2 6-3 6-4 7-4 Bye 8-4 9-4 9-5 10-5 11-5	3-4 3-5 4-5 Bye 4-6 4-7 4-8 4-9 4-10 4-11 4-12	2-5 2-6 3-6 4-6 5-6 5-7 5-8 6-8 7-8 8-8
7 8 9 10 11 12 13 14 15 16 17 20 Wk 1 2 3 4 5 6 7 8 9 10 11 11 11 11 11 11 11 11 11 11 11 11	2-4 2-5 2-6 2-7 3-8 4-8 4-9 5-9 6-10 06 North BAL 1-0 2-0 3-0 4-0 4-1 Bye 5-2 8-2 8-2 9-2	5-2 6-2 7-2 Bye 7-3 8-3 9-3 11-3 11-4 11-5 Division CIN 1-0 2-0 3-1 Bye 3-2 4-2 4-3 4-4 4-5 5-5 6-5	2-4 2-5 3-5 3-6 4-7 4-8 4-9 5-10 6-10 CLE 0-1 0-2 0-3 1-3 1-4 Bye 1-5 2-5 3-6 3-7 3-8	5-2 6-2 7-2 7-3 7-4 7-5 8-5 10-5 11-5 PIT 1-0 1-1 1-2 8ye 1-3 2-3 2-4 2-5 3-6 4-6 4-7	8 9 10 11 12 13 14 15 16 17 Wk 1 2 3 4 5 6 7 8 9	4-3 4-4 5-4 5-5 6-6 7-6 8-6 8-7 9-7 1-0 1-1 2-1 3-1 4-2 5-2 8-9 6-2 6-3 7-3 8-3	Bye 6-2 7-2 7-3 8-3 9-3 9-4 10-5 10-6 1 Division CIN 0-1 1-1 2-2 2-3 Bye 2-4 2-5 2-7 2-8 2-9	1-7 Bye 1-8 1-9 1-10 1-11 2-11 3-11 5-11 CLE 0-1 0-2 0-3 1-3 1-4 1-5 2-5 Bye 3-5 3-6 3-7 4-7	Bye 6-3 6-4 6-5 6-6 6-7 7-7 9-7 PIT 1-0 2-0 3-0 3-1 Bye 4-1 5-1 6-2 6-3 7-3 8-3	8 9 10 11 12 13 14 15 16	Bye 3-5 4-5 4-6 5-6 6-6 7-6 8-6 8-7 8-8	6-2 6-3 6-4 7-4 Bye 8-4 9-4 9-5 10-5 11-5	3-4 3-5 4-5 Bye 4-6 4-7 4-8 4-9 4-10 4-11 4-12	2-5 2-6 3-6 4-6 5-6 5-7 5-8 6-8 7-8 8-8
7 8 9 10 11 11 12 13 14 15 16 17 20 Wk 1 2 3 4 5 6 7 8 9 10 11 11 11 11 11 11 11 11 11 11 11 11	2-4 2-5 2-6 2-7 3-7 3-8 4-9 5-9 6-10 D6 North BAL 1-0 2-0 3-0 4-1 4-2 Bye 5-2 6-2 8-2 9-3	5-2 6-2 7-2 8ye 7-3 8-3 9-3 10-3 11-3 11-5 Division CIN 1-0 3-0 3-1 8ye 3-2 4-3 4-4 5-5 6-5 7-5	2-4 2-5 3-5 3-6 4-7 4-8 4-9 5-9 5-10 6-10 CLE 0-1 0-2 0-3 1-4 Bye 1-5 2-5 2-6 3-6 3-7 3-8 4-8	5-2 6-2 7-2 7-3 7-4 7-5 8-5 9-5 10-5 11-5 PIT 1-0 1-1 1-2 8ye 1-3 2-3 2-3 2-4 2-5 2-6 4-6 4-7 5-7	8 9 10 11 12 13 14 15 16 17 20 Wk 1 2 3 4 5 6 7 8 9 10 11 12 13	4-3 4-4 5-4 5-5 6-6 6-6 7-6 8-6 8-7 9-7 IO North BAL 1-0 1-1 2-1 3-1 4-1 4-2 5-2 Bye 6-3 7-3 8-3 8-4	Bye 6-2 7-2 7-3 8-3 8-3 9-4 9-5 10-5 10-6 1 Division CIN 0-1 1-1 2-1 2-2 2-3 Bye 2-4 2-5 2-6 2-7 2-8 2-9 2-10	1-7 Bye 1-8 1-9 1-10 1-11 2-11 3-11 4-11 5-11 CLE 0-1 0-2 0-3 1-3 1-4 1-5 2-5 Bye 3-6 3-7 4-7 5-7	Bye 6-3 6-4 6-5 6-6 6-7 7-7 8-7 9-7 1-0 2-0 3-0 3-1 Bye 4-1 5-2 6-3 7-3 8-3 8-3	8 9 10 11 12 13 14 15 16	Bye 3-5 4-5 4-6 5-6 6-6 7-6 8-6 8-7 8-8	6-2 6-3 6-4 7-4 Bye 8-4 9-4 9-5 10-5 11-5	3-4 3-5 4-5 Bye 4-6 4-7 4-8 4-9 4-10 4-11 4-12	2-5 2-6 3-6 4-6 5-6 5-7 5-8 6-8 7-8 8-8
7 8 9 10 11 12 13 14 15 16 17 20 Wk 1 2 3 4 5 6 7 8 9 10 11 12 13 14 14 15 16 17	2-4 2-5 2-6 2-7 3-8 4-9 5-9 6-10 6-10 6-10 06 North 1-0 2-0 4-0 4-1 4-2 8ye 5-2 6-2 7-2 8-2 9-2 9-3 10-3	5-2 6-2 7-2 Bye 7-3 8-3 9-3 10-3 11-4 11-5 Division CIN 1-0 2-0 3-0 3-1 Bye 3-2 4-2 4-3 4-4 4-5-5 6-5 7-5 8-5	2-4 2-5 3-5 3-6 4-6 4-7 4-8 5-9 5-10 6-10 CLE 0-1 0-3 1-3 1-4 8ye 1-5 2-6 3-6 3-7 3-8 4-9	5-2 6-2 7-2 7-3 7-4 7-5 8-5 10-5 11-5 1-0 1-1 1-2 Bye 1-3 2-3 2-4 2-5 3-6 4-6 4-7 5-7	8 9 10 11 12 13 14 15 16 17 20 Wk 1 2 3 4 5 6 7 8 9 10 11 12 13 14	4-3 4-4 5-4 5-5 6-6 7-6 8-6 8-7 9-7 IO North BAL 1-0 1-1 2-1 3-1 4-1 4-2 5-2 6-3 7-3 8-3 8-4 9-4	Bye 6-2 7-2 7-3 8-3 9-3 9-4 9-5 10-5 10-5 10-5 10-5 10-1 2-1 2-2 2-3 8ye 2-4 2-5 2-6 2-7 2-8 2-9 2-10 2-11	1-7 Bye 1-8 1-9 1-10 1-11 2-11 3-11 5-11 5-11 5-11 5-11 5-11 5-11 5	Bye 6-3 6-4 6-5 6-6 6-7 7-7 8-7 9-7 PIT 1-0 2-0 3-1 Bye 4-1 5-1 5-2 6-2 6-3 7-3 8-3 9-3	8 9 10 11 12 13 14 15 16	Bye 3-5 4-5 4-6 5-6 6-6 7-6 8-6 8-7 8-8	6-2 6-3 6-4 7-4 Bye 8-4 9-4 9-5 10-5 11-5	3-4 3-5 4-5 Bye 4-6 4-7 4-8 4-9 4-10 4-11 4-12	2-5 2-6 3-6 4-6 5-6 5-7 5-8 6-8 7-8 8-8
7 8 9 10 11 12 13 14 15 16 17 20 11 12 13 14 15 6 7 8 9 10 11 12 13 14 15	2-4 2-5 2-6 2-7 3-8 4-9 5-9 6-10 OF North BAL 1-0 2-0 3-0 4-0 4-1 4-2 8-2 8-2 9-3 10-3 10-3	5-2 6-2 7-2 8ye 7-3 10-3 11-3 11-4 11-5 Division CIN 1-0 3-0 3-1 8ye 3-2 4-2 4-3 4-5 5-5 7-5 8-5 8-6	2-4 2-5 3-5 3-6 4-7 4-9 5-9 5-10 6-10 CLE 0-1 0-2 0-3 1-4 Bye 1-5 2-5 2-5 2-6 3-7 3-8 4-8 4-9	5-2 6-2 7-2 7-3 7-4 7-5 8-5 9-5 10-5 11-5 PIT 1-0 1-1 1-2 8ye 1-3 2-4 2-5 2-4 2-5 3-6 4-6 4-7 5-7 7-7	8 9 10 11 12 13 14 15 16 17 20 Wk 1 1 2 2 3 4 5 6 6 7 8 8 9 10 11 12 13 14 15 15	4-3 4-4 5-5 6-6 7-6 8-6 8-7 9-7 1-0 North BAL 0 1-1 2-1 1-1 2-1 4-1 4-2 5-2 8ye 6-3 7-3 8-3 8-4 9-4	Bye 6-2 7-2 7-3 8-3 8-3 9-4 10-5 10-6 1 Division CIN 1-1 2-1 2-2 2-3 Bye 2-4 2-5 2-7 2-8 2-9 2-10 2-11 3-11	1-7 Bye 1-8 1-9 1-10 1-11 2-11 3-11 3-11 3-11 5-11 CLE 0-1 0-2 0-3 1-3 1-4 1-5 2-5 8ye 3-6 3-7 5-7 5-8 5-9	Bye 6-3 6-4 6-5 6-6 6-7 7-7 8-7 9-7 PIT 1-0 2-0 3-0 3-1 Bye 4-1 5-1 5-2 6-3 7-3 8-3 10-4	8 9 10 11 12 13 14 15 16	Bye 3-5 4-5 4-6 5-6 6-6 7-6 8-6 8-7 8-8	6-2 6-3 6-4 7-4 Bye 8-4 9-4 9-5 10-5 11-5	3-4 3-5 4-5 Bye 4-6 4-7 4-8 4-9 4-10 4-11 4-12	2-5 2-6 3-6 4-6 5-6 5-7 5-8 6-8 7-8 8-8
7 8 9 10 111 12 13 14 15 166 17 8 9 10 111 12 13	2-4 2-5 2-6 2-7 3-8 4-9 5-9 6-10 6-10 6-10 06 North 1-0 2-0 4-0 4-1 4-2 8ye 5-2 6-2 7-2 8-2 9-2 9-3 10-3	5-2 6-2 7-2 Bye 7-3 8-3 9-3 10-3 11-4 11-5 Division CIN 1-0 2-0 3-0 3-1 Bye 3-2 4-2 4-3 4-4 4-5-5 6-5 7-5 8-5	2-4 2-5 3-5 3-6 4-6 4-7 4-8 5-9 5-10 6-10 CLE 0-1 0-3 1-3 1-4 8ye 1-5 2-6 3-6 3-7 3-8 4-9	5-2 6-2 7-2 7-3 7-4 7-5 8-5 10-5 11-5 1-0 1-1 1-2 Bye 1-3 2-3 2-4 2-5 3-6 4-6 4-7 5-7	8 9 10 11 12 13 14 15 16 17 20 Wk 1 2 3 4 5 6 7 8 9 10 11 12 13 14	4-3 4-4 5-4 5-5 6-6 7-6 8-6 8-7 9-7 IO North BAL 1-0 1-1 2-1 3-1 4-1 4-2 5-2 6-3 7-3 8-3 8-4 9-4	Bye 6-2 7-2 7-3 8-3 9-3 9-4 9-5 10-5 10-5 10-5 10-5 10-1 2-1 2-2 2-3 8ye 2-4 2-5 2-6 2-7 2-8 2-9 2-10 2-11	1-7 Bye 1-8 1-9 1-10 1-11 2-11 3-11 5-11 5-11 5-11 5-11 5-11 5-11 5	Bye 6-3 6-4 6-5 6-6 6-7 7-7 8-7 9-7 PIT 1-0 2-0 3-1 Bye 4-1 5-1 5-2 6-2 6-3 7-3 8-3 9-3	8 9 10 11 12 13 14 15 16	Bye 3-5 4-5 4-6 5-6 6-6 7-6 8-6 8-7 8-8	6-2 6-3 6-4 7-4 Bye 8-4 9-4 9-5 10-5 11-5	3-4 3-5 4-5 Bye 4-6 4-7 4-8 4-9 4-10 4-11 4-12	2-5 2-6 3-6 4-6 5-6 5-7 5-8 6-8 7-8 8-8

STEELERS Quarterback Records

Year	Player	Record	Year	Player	Record
1969	Terry Hanratty	0-5	1992	Neil O'Donnell	9-3
1970	Terry Hanratty	2-4		Bubby Brister	2-2
	Terry Bradshaw	3-5	1993	Neil O'Donnell	9-6
1971	Terry Hanratty	1-0		Mike Tomczak	0-1
	Terry Bradshaw	5-8	1994	Neil O'Donnell	10-4
1972	Terry Bradshaw	11-3		Mike Tomczak	2-0
1973	Terry Hanratty	2-2	1995	Neil O'Donnell	9-3
	Terry Bradshaw	8-1		Mike Tomczak	2-2
	Joe Gilliam	0-1	1996	Mike Tomczak	10-5
1974	Terry Hanratty	1-0		Jim Miller	0-1
	Terry Bradshaw	5-2	1997	Kordell Stewart	11-5
	Joe Gilliam	4-1-1	1998	Kordell Stewart	7-9
1975	Terry Bradshaw	12-2	1999	Kordell Stewart	5-6
1976	Terry Bradshaw	4-4		Mike Tomczak	1-4
	Mike Kruczek	6-0	2000	Kordell Stewart	7-4
1977	Terry Bradshaw	9-5		Kent Graham	2-3
1978	Terry Bradshaw	14-2	2001	Kordell Stewart	13-3
1979	Terry Bradshaw	12-4	2002	Tommy Maddox	8-3-1
1980	Terry Bradshaw	9-6		Kordell Stewart	2-2
	Cliff Stoudt	0-1	2003	Tommy Maddox	6-10
1981	Terry Bradshaw	8-6	2004	Ben Roethlisberger	13-0
	Mark Malone	0-2		Tommy Maddox	2-1
1982	Terry Bradshaw	6-3	2005	Ben Roethlisberger	9-3
1983	Terry Bradshaw	1-0		Charlie Batch	2-0
	Cliff Stoudt	9-6		Tommy Maddox	0-2
1984	David Woodley	3-4	2006	Ben Roethlisberger	7-8
	Mark Malone	6-3		Charlie Batch	1-0
1985	David Woodley	4-2	2007	Ben Roethlisberger	10-5
	Mark Malone	3-5		Charlie Batch	0-1
	Scott Campbell	0-2	2008	Ben Roethlisberger	12-4
1986	Mark Malone	6-8	2009	Ben Roethlisberger	9-6
	Bubby Brister	0-2		Dennis Dixon	0-1
1987	Mark Malone	6-6	2010	Ben Roethlisberger	9-3
	Steve Bono	2-1		Dennis Dixon	2-0
1988	Bubby Brister	4-9		Charlie Batch	1-1
	Todd Blackledge	1-2	2011	Ben Roethlisberger	11-4
1989	Bubby Brister	8-6		Charlie Batch	1-0
	Todd Blackledge	1-1	2012	Ben Roethlisberger	7-6
1990	Bubby Brister	9-7		Charlie Batch	1-1
1991	Bubby Brister	5-3		Byron Leftwich	0-1
	Neil O'Donnell	2-6	2013	Ben Roethlisberger	8-8



Quarterback Career Reco	ords
Terry Bradshaw (1970-83)	107-51
Ben Roethlisberger (2004-13)	95-47
Kordell Stewart (1995-02)	45-29
Neil O'Donnell (1990-95)	39-22
Bubby Brister (1986-92)	28-29
Mark Malone (1981-87)	21-24
Tommy Maddox (2002-05)	16-16-1
Mike Tomczak (1993-99)	15-12
Cliff Stoudt (1977-83)	9-7
David Woodley (1984-85)	7-6
Mike Kruczek (1976-79)	6-0
Charlie Batch (2002-12)	6-3
Terry Hanratty (1969-75)	6-11
Joe Gilliam (1972-75)	4-2-1
Dennis Dixon (2008-11)	2-1
Steve Bono (1987-88)	2-1
Kent Graham (2000)	2-3
Todd Blackledge (1988-89)	2-3
Byron Leftwich (2008, 2010-201	2) 0-1
Jim Miller (1995-96)	0-1
Scott Campbell (1984-86)	0-2

STEELERS Attendance

Steele	rs Yearly A	ittendance Figu	res/Average (Re	gular Season)			
'ear	Games	Home Total	Home Avg.	Away Total	Away Avg.	Yearly Total	Yearly Av
1933	11	57,000	11,400	42,500	8,500	99,500	9,50
1934	12	85,834	14,306	63,200	10,533	149,034	12,41
1935	12	87,421	12,489	55,000	11,000	142,421	11,86
1936	12	90,464	18,093	78,747	11,250	169,211	14,10
1937	10	79,629	13,272	68,282	17,071	147,911	14,79
1938	11•	63,999	12,800	91,441	18,288	155,440	15,54
1939	11	37,378	7,476	105,328	17,555	142,706	12,97
1940	11	101,988	20,398	103,683	17,281	205,671	18,69
L941	11	81,129	16,226	134,233	22,372	215,362	19,57
1942	11	86,017	17,203	96,353	16,059	182,369	16,57
1943	10•	129,347	21,558	107,865	26,966	237,212	23,72
1944	10•	69,670	13,934	135,988	27,198	205,658	20,56
1945	10	95,765	19,153	149,887	29,977	245,652	24,56
1946	11	176,827	35,365	158,916	26,486	335,743	30,52
1947	13	243,271	34,753	198,628	33,105	441,899	33,99
1948	12	174,726	29,121	118,892	19,815	293,618	24,46
1949	12	152,767	25,461	123,672	20,612	276,439	23,03
1950	12	158,134	26,356	143,298	23,883	301,432	25,11
1951	12	134,126	22,354	106,925	17,821	241,051	20,08
1952	12	134,669	22,445	187,898	31,316	322,567	26,88
1953	12	157,830	26,305	155,466	25,911	313,296	26,10
	12						
1954		182,648	30,441	141,070	23,512	323,718	26,97
1955	12	176,496	29,416	201,711	33,619	378,207	31,51
1956	12	170,267	28,378	211,563	35,261	381,830	31,81
1957	12	168,957	28,160	197,898	32,983	366,855	30,57
1958	12	140,592	23,432	209,337	34,890	349,929	29,16
1959	12	159,870	26,645	255,573	42,596	415,443	34,62
1960	12	173,099	28,850	265,469	44,245	438,568	36,54
1961	14	155,903	22,272	287,625	41,089	443,528	31,68
1962	14	174,741	24,963	297,791	42,542	472,532	33,75
1963	14	257,985	36,855	349,492	49,927	607,477	43,39
1964	14	251,990	35,999	355,453	50,779	607,443	43,38
1965	14	228,954	32,708	366,596	52,371	595,550	42,53
1966	14	249,331	35,619	407,761	58,252	657,092	46,93
1967	14	271,522	38,789	420,655	60,094	692,177	49,44
1968	14	234,241	33,463	396,530	56,647	630,771	45,05
1969	14	273,058	39,008	416,758	59,537	689,816	49,27
1970	14	323,387	46,198	400,966	57,281	724,353	51,74
1971	14	323,812	46,259	412,446	58,921	736,258	52,59
1972	14	340,549	48,650	387,406	55,344	727,955	51,99
1973	14	377,351	53,907	332,111	47,444	709,462	50,67
1974	14	325,457	46,494	405,919	57,988	731,376	52,24
1975	14	341,205	48,744	391,700	55,957	732,905	52,35
1976	14	330,620	47,231	416,875	59,554	747,495	53,39
1977	14	337,156	48,165	399,251	57,036	736,407	52,60
1978	16	380,258	47,532	490,878	61,360	871,136	54,44
1979	16	391,931	48,991	492,722	61,590	884,653	55,29
1980	16	424,106	53,013	491,122	61,390	915,228	57,20
1981	16	421,234	52,654	483,184	60,398	904,143	56,50
1982	9	208,890	52,223	286,852	57,370	549,288	54,92
	16			•	•		
1983		462,587	57,823	481,357	60,170	943,944	58,99
.984	16	447,288	55,911	508,396	63,550	955,644	59,72
1985	16	436,069	54,509	481,201	60,150	917,270	57,32

Team Record
 One game of attendance unavailable
 Games played in Pittsburgh and Philadelphia
 Inaugural Season at Heinz Field
 Games played in Pittsburgh and Chicago

STEELERS Attendance

Steele	rs Yearly A	ttendance Figu	ıres/Average (Re	gular Season) <i>(Continu</i>	ied)		
Year	Games	Home Total	Home Avg.	Away Total	Away Avg.	Yearly Total	Yearly Avg.
1987	15	353,402	50,486	364,454	45,557	717,856	47,857
1988	16	396,044	49,506	466,099	58,262	862,143	53,884
1989	16	383,494	47,937	441,022	55,128	824,516	51,532
1990	16	434,769	54,346	510,899	63,862	945,668	59,104
1991	16	406,935	50,867	526,678	65,835	933,613	58,351
1992	16	427,282	53,410	510,270	63,784	937,552	58,597
1993	16	440,927	55,116	503,509	62,939	944,436	59,027
1994	16	461,272	57,659	494,849	61,606	954,121	59,633
1995	16	455,913	56,989	486,946	60,868	942,859	58,929
1996	16	466,944	58,368	513,289	64,161	980,233	61,264
1997	16	462,532	57,817	519,955	64,994	982,487	61,405
1998	16	464,619	58,077	540,926	67,616	1,005,545	62,847
1999	16	416,618	52,077	555,589	69,448	972,207	60,763
2000	16	440,428	55,053	546,611	68,326	987,039	61,690
2001	16	499,191	62,399	556,337	69,542	1,055,528	65,971
2002	16	490,274	61,284	533,174	66,647	1,023,448	63,966
2003	16	477,584	59,698	574,929	71,866	1,052,513	65,782
2004	16	507,385	63,423	574,856	71,857	1,082,241	67,640
2005	16	507,434	63,429	541,305	67,663	1,048,739	65,546
2006	16	499,461	62,433	552,626	69,078	1,052,087	65,755
2007	16	496,675	62,084	564,632	70,579	1,061,307	66,332
2008	16	503,125	62,890	573,573	71,866	1,076,698	67,294
2009	16	507,882	63,458	543,504	67,938	1,051,386	65,711
2010	16	504,669	63,084	545,046	68,131	1,049,715	65,607
2011	16	504,279	63,035	545,236	68,155	1,049,515	65,595
2012	16	489,135	61,141	589,439+	73,680+	1,078,574+	67,411
2013	16	458,489	57,311	567,283	70,910	1,025,772	64,111

Team Record
 One game of attendance unavailable
 Inaugural Season at Heinz Field
 Games played in Pittsburgh and Chicago

STEELERS Attendance

ATTENDANCE AT HEINZ FIELD

The Steelers drew 458,489 fans to their eight home games during the 2013 season, averaging 57,311 per home game. Since Heinz Field opened in 2001, the Steelers have averaged at least 57,000 fans per game each season.

Pittsburgh had a season-high 62,295 fans in Week 7 versus Baltimore.

The Steelers have sold out 325 straight regular-season games at home, dating back to Nov. 5, 1972 versus Cincinnati.

Below are the Steelers' all-time home attendance figures since 1970:

ALL-TIME ATTENDANCE AT HEINZ FIELD

ALL-I IIV	EATTENDAN	CE AT HEINZ FIELD	
REGULAR	RSEASON		
Year	Games	Total Attendance	Avg.
1970	7	318,698	45,528
1971	7	323,812	46,259
1972	7	340,549	48,650
1973	8	377,351	47,169
1974	7	325,457	46,494
1975	7	341,205	48,744
1976	7	330,620	47,231
1977	7	337,156	48,165
1978	8	380,258	47,532
1979	8	391,931	48,991
1980	8	424,106	53,013
1981	8	420,964	52,621
1982	4	208,890	52,223
1983	8	462,587	57,823
1984	8	447,288	55,911
1985	8	436,069	54,509
1986	8	414,937	51,867
1987	7	353,402	50,586
1988	8	396,044	49,506
1989	8	383,494	47,937
1990	8	434,769	54,346
1991	8	406,935	50,867
1992	8	427,782	53,410
1993	8	440,927	55,116
1994	8	461,272	57,659
1995	8	455,913	56,989
1996	8	466,944	58,368
1997	8	462,532	57,817
1998	8	464,619	58,077
1999	8	416,618	52,077
2000	8	440,428	55,053
2001	8	499,191	62,399
2002	8	490,274	61,284
2003	8	477,584	59,698
2004	8	507,385	63,423
2005	8	507,434	63,429
2006	8	499,461	62,433
2007	8	496,675	62,084
2008	8	503,125	62,890
2009	8	507,882	63,458
2010	8	504,669	63,084
2011	8	504,279	63,035
2012	8	489,135	61,141
2013	8	458,489	57,311

- Played four home games due to players' strike.
- Played seven home games due to players' strike.
- Inaugural season at Heinz Field.
- Team Record Breakdown of 2013 Attendance

BREAKDOWN OF 2013 ATTENDANCE

The Steelers drew an average of 57,311 fans to each home game in 2013. It marked the 20th time in the last 21 seasons and the 14th consecutive season that the Steelers have averaged more than 55,000 fans at each home game.

The Steelers continued to be one of the most popular road teams in 2013. Pittsburgh drew 567,283 fans on the road, an average of 70,910 fans per game.

2013 REGULAR-SEASON ATTENDANCE NUMBERS

Home	Road
1. Tennessee (61,585)	Cincinnati (64,585)
2. Chicago (61,575)	Minnesota (83,518) •
3. Baltimore (62,295)	N.Y. Jets (76,957)
4. Buffalo (60,406)	0akland (52,950)
5. Detroit (57,905)	New England (68,756)
6. Miami (52,489)	Cleveland (71,513)
7. Cincinnati (45,873)	Baltimore (71,005)
8. Cleveland (56,361)	Green Bay (77,999)

Game played at Wembley Stadium (London)

TOP 10 HOME CROWDS IN STEELERS HISTORY

The Steelers set the single-game home attendance record (66,662) in the 2010 AFC Championship Game against the New York Jets.

The Steelers overall attendance record at Three Rivers Stadium was 61,545 during the 1994 AFC Championship Game (Jan. 15, 1995) versus the San Diego Chargers. Pittsburgh's top regular-season attendance figure at Three Rivers was 60,808 on Dec. 18, 1994, versus the Cleveland Browns.

	Date	Opponent	Attendance
1.	Jan. 23, 2011	New York Jets*	66,662
2.	Oct. 25, 2009	Minnesota	65,597
3.	Jan. 18, 2009	Baltimore *	65,350
4.	Nov. 15, 2009	Cincinnati	65,392
5.	Jan. 23, 2005	New England*	65,242
6.	Oct. 17, 2010	Cleveland	65,168
7.	Sept. 10, 2009	Tennessee	65,110
8.	Oct. 26, 2008	N.Y. Giants	64,991
9.	Nov. 21, 2010	0akland	64,987
10.	Nov. 7, 2004	Philadelphia	64,975

^{*} Playoff Game

81 YEARS with the Steelers

2018	Mike Tomlin	(HEAD	COACH)
W- 8, L-	8 Stee	elers	Орр.	
9/8	Tennessee	9	16	(L)
9/16	at Cincinnati	10	20	(L)
9/22	Chicago	23	40	(L)
9/29	at Minnesota (London	27	34	(L)
10/6	Idle			
10/13	at N.Y. Jets	19	6	(W
10/20	Baltimore	19	16	(W
10/27	at Oakland	18	21	(L)
11/3	at New England	31	55	(L
11/10	Buffalo	23	10	(W)
11/17	Detroit	37	27	(W
11/24	at Cleveland	27	11	(W
11/28	at Baltimore	20	22	(L)
12/8	Miami	28	34	(L
12/15	Cincinnati	30	20	(W
12/22	at Green Bay	38	31	(W
12/29	Cleveland	20	7	(W
(H 5-3,	A 3-5)	379	370	
2012	Mike Tomlin	(HEAD	COACH	.)
W- 8, L-	8 Stee	elers	Орр.	
9/9	at Denver	19	31	(L)
9/16	N.Y. Jets	27	10	(W)
9/23	at Oakland	31	34	(L)
9/30	ldle			
10/7	Philadelphia	16	14	(W)
10/11	at Tennessee	23	26	(L)
10/21	at Cincinnati	24	17	(W
10/28	Washington	27	12	(W
11/4	at N.Y. Giants	24	20	(W
11/12	Kansas City (OT)	16	13	(W
11/18	Baltimore	10	13	(L)
11/25	at Cleveland	14	20	(L)
12/2	at Baltimore	23	20	(W
12/9	San Diego	24	34	(L
12/16	at Dallas (OT)	24	27	(L
12/23	Cincinnati	10	13	(L
12/30	Cleveland	24	10	(W
(H 5-3,	A 3-5)	336	314	
2011	Mike Tomlin	(HEAD	COACH)	
W- 12, L	-4 Stee	elers	Орр.	

W- 12, L	4	Steelers	Орр.	
9/11	at Baltimore	7	35	(L)
9/18	Seattle	24	0	(W)
9/25	at Indianapolis	23	20	(W)
10/2	at Houston	10	17	(L)
10/9	Tennessee	38	17	(W)
10/16	Jacksonville	17	13	(W)
10/23	at Arizona	32	20	(W)
10/30	New England	25	17	(W)
11/6	Baltimore	20	23	(L)
11/13	at Cincinnati	24	17	(W)
11/20	ldle			
11/27	at Kansas City	13	9	(W)
12/4	Cincinnati	35	7	(W)

12/24 St. Louis 27 0 (W)
1/1 at Cleveland 13 9 (W)
(H ?-1, A 5-3) 325 227
AFC Playoff Game (Wild Card)
1/8 Denver (0T) 23 29 (L)

12/19 at San Francisco 3

3 (W)

20 (L)

14

12/8 Cleveland



Mike Tomlin (HEAD COACH)				
W- 12, L	- 4	Steelers	Орр.	
9/12	Atlanta (OT)	15	9	(W)
9/19	at Tennessee	19	11	(W)
9/26	at Tampa Bay	38	13	(W)
10/3	Baltimore	14	17	(L)
10/10	Idle			
10/17	Cleveland	28	10	(W)
10/24	at Miami	23	22	(W)
10/31	at New Orleans	s 10	20	(L)
11/8	at Cincinnati	27	21	(W)
11/14	New England	26	39	(L)
11/21	Oakland	35	3	(W)
11/28	at Buffalo (OT)	19	16	(W)
12/5	at Baltimore	13	10	(W)
12/12	Cincinnati	23	7	(W)
12/19	N.Y. Jets	17	22	(L)
12/23	Carolina	27	3	(W)
1/2	at Cleveland	41	9	(W)
(H 5-3,	A 7-1)	375	232	
AFC PI	ayoff Game (Division	al)	
1/15	Baltimore	31	24	(W)
AFC CH	nampionship	Game		
1/23	N.Y. Jets	24	19	(W)
Super	Bowl XLV (No	rth Texa	s)	
2/6	Green Bay	25	31	(L)
2009	Mike Ton	nlin (HEAD	COACH)
W- 9, L-	7	Steelers	Орр.	

L/ U	orcerr bug	LJ	31	(-)
2009	Mike Tom	lin (HEAD	COACH)
W- 9, L-	7 9	teelers	Орр.	
9/10	Tennessee (OT)	13	10	(W)
9/20	at Chicago	14	17	(L)
9/27	at Cincinnati	20	23	(L)
10/4	San Diego	38	28	(W)
10/11	at Detroit	28	20	(W)
10/18	Cleveland	27	14	(W)
10/25	Minnesota	27	17	(W)
11/1	Idle			
11/9	at Denver	28	10	(W)
11/15	Cincinnati	12	18	(L)
11/22	at Kansas City	OT) 24	27	(L)
11/29	at Baltimore (01	T) 17	20	(L)
12/6	0akland	24	27	(L)
12/10	at Cleveland	6	13	(L)
12/20	Green Bay	37	36	(W)
12/27	Baltimore	23	20	(W)
1/3	at Miami	30	24	(W)

368 324

(H 6-2, A 3-5)

2008 Mike Tom	ılin (HEAD	COACH)
W- 12, L- 4	Steelers	Орр.	
9/7 Houston	38	17	[W]
9/14 at Cleveland	10	6	[W]
9/21 at Philadelphia	a 6	15	[L]
9/29 Baltimore	23	20	[W]
10/5 at Jacksonville	e 26	21	[W]
10/12 Idle			
10/19 at Cincinnati	38	10	[W]
10/26 N.Y. Giants	14	21	[L]
11/3 at Washington	23	6	[W]
11/9 Indianapolis	20	24	[L]
11/16 San Diego	11	10	[W]
11/20 Cincinnati	27	10	[W]
11/30 at New Englan	d 33	10	[W]
12/7 Dallas	20	13	[W]
12/14 at Baltimore	13	9	[W]
12/21 at Tennessee	14	31	[L]
12/28 Cleveland	31	0	[W]
(H 6-2, A 6-2)	347	223	
AFC Playoff Game (Division	ial)	

20	107	Mike Ton	nlin (HEAD	COACH)	
W- 1	0, L	- 6	Steelers	Орр.	
ć	9/9	at Cleveland	34	7	(W)
9/	16	Buffalo	26	3	(W)
9/	23	San Francisco	37	16	(W)
9/	30	at Arizona	14	21	(L)
10	7/0	Seattle	21	0	(W)
10/	14	ldle			
10/	21	at Denver	28	31	(L)
10/	28	at Cincinnati	24	13	(W)
1:	L/5	Baltimore	38	7	(W)
11/	11	Cleveland	31	28	(W)
11/	18	at N.Y. Jets (OT)	16	19	(L)
11/	26	Miami	3	0	(W)
12	2/2	Cincinnati	24	10	(W)
12	2/9	at New Englan	d 13	34	(L)
12/	16	Jacksonville	22	29	(L)
12/	20	at St. Louis	41	24	(W)
12/	30	at Baltimore	21	27	(L)
(H 7	-1,/	\ 3-5)	393	269	
AFC	: Pl	ayoff Game (Wild Ca	rd)	
1	L/5	Jacksonville	29	31	(L)

Bill Cowher (HEAD COACH) Орр. W- 8, L- 8 Steelers 28 17 [W] 9/7 Miami 9/18 at Jacksonville Ω 9 [L] 9/24 Cincinnati 20 28 10/1 Idle 10/8 at San Diego 13 23 7 10/15 Kansas City 45 [W] 10/22 at Atlanta (OT) 38 41 [L] 10/29 at Oakland 13 20 [L] 11/5 Denver 20 31 [L] 11/12 New Orleans 38 31 [W] 11/19 at Cleveland 24 20 [W] 11/26 at Baltimore Ω 27 [L] 12/3 Tampa Bay 20 3 [W] 12/7 Cleveland 27 7 [W] 12/17 at Carolina 37 3 [W] 12/24 Baltimore 7 31 [L] 23 17 12/31 at Cincinnati (OT) [W]

353 315

(H 5-3, A 3-5)

FOOTBALL STAFF

81 YEARS with the Steelers

2009	Bill Cowhe	r (HFAD (COACH)	
W- 11, L		teelers	Opp.	DAZ
9/11	Tennessee	34	7	[W]
9/18	at Houston	27	7	[W]
9/25	New England	20	23	[L]
10/2	Idle			5
10/10	at San Diego	24	22	[W]
10/16	Jacksonville (01		23	[L]
10/23	at Cincinnati	27	13	[W]
10/31	Baltimore	20	19	[W]
11/6	at Green Bay	20	10	[W]
11/13	Cleveland	34	21	[W]
11/20		13	16	[L]
11/28	at Indianapolis	7	26	[L]
12/4	Cincinnati	31	38	[L]
12/11	Chicago	21	9	[W]
12/18		18	3	[W]
12/24	at Cleveland	41	0	[W]
1/1		35	21	[W]
(H 5-3,		389	258	
	ayoff Game (V			
	at Cincinnati	31	17	[W]
	ayoff Game (D			
1/15	at Indianapolis	21	18	[W]
	nampionship G			
1/22	at Denver	34	17	[W]
	Bowl XL (Detri			
2/5				
	Seattle	21	10	[W]
2004				[W]
2004	Bill Cowhe		COACH)	[W]
200 4 W- 15, L	Bill Cowhe	er (HEAD (OACH)	. ,
200 4 W- 15, L 9/12	Bill Cowhe	er (HEAD (teelers 24	COACH)	[W]
2004 W- 15, L 9/12 9/19	Bill Cowhe - 1 S Oakland at Baltimore	er (HEAD (teelers 24 13	OACH) Opp. 21 30	[W]
W- 15, L 9/12 9/19 9/26	Bill Cowhe	er (HEAD (teelers 24	OACH) Opp. 21	[W] [L]
W- 15, L 9/12 9/19 9/26 10/3	Bill Cowhe - 1 S Oakland at Baltimore at Miami Cincinnati	teelers 24 13 13 28	OPP. 21 30 3	[W] [L] [W]
W- 15, L 9/12 9/19 9/26 10/3 10/10	Bill Cowhe - 1 S Oakland at Baltimore at Miami Cincinnati Cleveland	teelers 24 13 13 28 34	Opp. 21 30 3 17 23	[W] [L] [W] [W]
W- 15, L 9/12 9/19 9/26 10/3 10/10 10/17	Bill Cowhe - 1 S Oakland at Baltimore at Miami Cincinnati Cleveland at Dallas	teelers 24 13 13 28	OPP. 21 30 3	[W] [L] [W]
W- 15, L 9/12 9/19 9/26 10/3 10/10 10/17 10/24	Bill Cowhe - 1 S Oakland at Baltimore at Miami Cincinnati Cleveland at Dallas Idle	teelers 24 13 13 28 34 24	OACH) Opp. 21 30 3 17 23 20	[W] [L] [W] [W] [W]
W- 15, L 9/12 9/19 9/26 10/3 10/10 10/17 10/24 10/31	Bill Cowhe - 1 S Oakland at Baltimore at Miami Cincinnati Cleveland at Dallas Idle New England	teelers 24 13 13 28 34 24 34	Opp. 21 30 3 17 23 20	[W] [L] [W] [W] [W]
W- 15, L 9/12 9/19 9/26 10/3 10/10 10/17 10/24 10/31 11/7	Bill Cowhe - 1 S Oakland at Baltimore at Miami Cincinnati Cleveland at Dallas Idle New England Philadelphia	er (HEAD 0 teelers 24 13 13 28 34 24	OACH) Opp. 21 30 3 17 23 20 20 3	[W] [L] [W] [W] [W]
W- 15, L 9/12 9/19 9/26 10/3 10/10 10/17 10/24 10/31 11/7 11/14	Bill Cowhe -1 S Oakland at Baltimore at Miami Cincinnati Cleveland at Dallas Idle New England Philladelphia at Cleveland	24 13 13 28 34 24 34 27 24	OACH) Opp. 21 30 3 17 23 20 20 3 10	[W] [L] [W] [W] [W] [W]
W- 15, I 9/12 9/19 9/26 10/3 10/10 10/17 10/24 10/31 11/7 11/14 11/21	Bill Cowhee - 1 S Oakland at Baltimore at Miami Cincinnati Cleveland at Dallas Idle New England Philiadelphia at Cleveland at Cleveland at Clincinnati	24 13 13 28 34 24 34 27 24 19	ODACH) Opp. 21 30 3 17 23 20 20 3 10 14	[W] [L] [W] [W] [W] [W] [W]
W- 15, L 9/12 9/19 9/26 10/3 10/10 10/17 10/24 10/31 11/7 11/14 11/21 11/28	Bill Cowhe - 1 S Dakland at Baltimore at Miami Cincinnati Cleveland at Dallas Idle New England Philadelphia at Cincinnati Washington	24 13 13 28 34 24 27 24 19 16	ODACH) Opp. 21 30 3 17 23 20 20 3 10 14 7	[W] [L] [W] [W] [W] [W] [W] [W] [W] [W] [W] [W
W- 15, L 9/12 9/19 9/26 10/3 10/10 10/17 10/24 10/31 11/7 11/14 11/21 11/28 12/5	Bill Cowhes 1 S Oakland at Baltimore at Miami Cincinnati Cleveland at Dallas Idle New England Philadelphia at Cleveland at Cincinnati Washington at Jacksonville	24 13 13 28 34 24 34 27 24 19 16	OACH) Opp. 21 30 3 17 23 20 20 3 10 14 7 16	[W] [L] [W] [W] [W] [W] [W] [W] [W] [W] [W] [W
W- 15, L 9/12 9/19 9/26 10/3 10/10 10/17 10/24 10/31 11/7 11/14 11/21 11/28 12/5 12/12	Bill Cowhee - 1 S Oakland at Baltimore at Miami Cincinnati Cleveland at Dallas Idle New England Philadelphia at Cleveland at Cleveland at Cincinnati Washington at Jacksonville N.Y. Jets	24 13 28 34 24 34 27 24 19 16 17 17	OACH) Opp. 21 30 3 17 23 20 20 3 10 14 7 16 6	[W] [L] [W] [W] [W] [W] [W] [W] [W] [W] [W] [W
W- 15, I 9/12 9/19 9/26 10/3 10/10 10/17 10/24 10/31 11/7 11/14 11/21 11/25 12/12	Bill Cowhee -1 S Dakland at Baltimore at Miami Cincinnati Cleveland at Dallas Idle New England Philadelphia at Cleveland at Clincinnati Washington at Jacksonville NY. Jets at NY. Giants	24 13 13 28 34 24 27 24 19 16 17 17 33	OACH) Opp. 21 30 3 17 23 20 20 3 10 14 7 16 6 30	[W] [L] [W] [W] [W] [W] [W] [W] [W] [W] [W] [W
W- 15, I 9/12 9/19 9/26 10/3 10/10 10/17 10/24 10/31 11/7 11/14 11/21 11/28 12/5 12/12 12/18	Bill Cowhes 1 S Oakland at Baltimore at Miami Cincinnati Cleveland at Dallas Idle New England Philadelphia at Cleveland at Cincinnati Washington at Jacksonville NY. Jets at NY. Giants Baltimore	24 13 28 34 24 27 24 19 16 17 17 33 20	OPP. 21 30 31 17 23 20 20 3 10 14 7 16 6 30 7	[W] [L] [W] [W] [W] [W] [W] [W] [W] [W] [W] [W
W- 15, I 9/12 9/19 9/26 10/3 10/10 10/17 10/24 10/31 11/7 11/14 11/21 11/28 12/5 12/12 12/18	Bill Cowhee - 1 S Oakland at Baltimore at Miami Cincinnati Cleveland at Dallas Idle New England Philadelphia at Cleveland at Cincinnati Washington at Jacksonville N.Y. Jets at N.Y. Giants Baltimore at Buffalo	24 13 13 28 34 24 34 27 24 19 16 17 17 33 20 29	ODACH) Opp. 21 30 3 17 23 20 20 3 10 14 7 16 6 30 7 24	[W] [L] [W] [W] [W] [W] [W] [W] [W] [W] [W] [W
W-15, L 9/12 9/19 9/26 10/3 10/10 10/17 10/24 10/31 11/7 11/14 11/21 11/28 12/5 12/12 12/18 12/26 1/2 (H 8-0,	Bill Cowhee -1 S Oakland at Baltimore at Miami Cincinnati Cleveland at Dallas Idle New England Philladelphia at Cleveland at Cleveland at Cincinnati Washington at Jacksonville NY. Jets at NY. Giants Baltimore at Buffalo A 7-1]	24 13 28 34 24 27 24 19 16 17 17 33 20 29 372	ODACH) Opp. 21 30 3 17 23 20 20 3 10 14 7 16 6 30 7 24 251	[W] [L] [W] [W] [W] [W] [W] [W] [W] [W] [W] [W
W-15, L 9/12 9/19 9/26 10/3 10/10 10/17 10/24 10/31 11/7 11/14 11/21 11/28 12/5 12/12 12/18 12/26 1/2 (H 8-0, AFC PI	Bill Cowhes 1 S Oakland at Baltimore at Miami Cincinnati Cleveland at Dallas Idle New England Philadelphia at Cleveland at Cincinnati Washington at Jacksonville NY. Jets at NY. Giants Baltimore at Buffalo A7-1] ayoff Game [D	24 13 28 34 24 27 24 19 16 17 17 33 20 20 20 20 20 20 20 20 20 20 20 20 20	ODACH) Opp. 21 30 3 17 23 20 20 3 10 14 7 16 6 30 7 24 251	[W] [L] [W] [W] [W] [W] [W] [W] [W] [W] [W] [W
W- 15, L 9/12 9/19 9/26 10/3 10/10 10/17 10/24 10/31 11/7 11/14 11/21 11/28 12/5 12/12 12/18 12/26 1/2 (H 8-0, AFC Pi 1/15	Bill Cowhee - 1 Oakland at Baltimore at Miami Cincinnati Cleveland at Dallas Idle New England Philadelphia at Cleveland at Clincinnati Washington at Jacksonville N.Y. Jets Baltimore at Buffalo A 7-1 ayoff Game (D N.Y. Jets (0T)	teelers 24 13 13 28 34 24 34 27 27 16 17 17 17 20 29 20 20	ODACH) Opp. 21 30 3 17 23 20 20 3 10 14 7 16 6 30 7 24 251	[W] [L] [W] [W] [W] [W] [W] [W] [W] [W] [W] [W
W- 15, L 9/12 9/19 9/26 10/3 10/10 10/17 10/24 10/31 11/7 11/14 11/21 11/28 12/5 12/12 12/18 12/26 1/2 [H 8-0,	Bill Cowhee -1 S Oakland at Baltimore at Miami Cincinnati Cleveland at Dallas Idle New England Philadelphia at Cleveland Arau C	24 13 13 28 34 24 27 24 19 16 17 17 33 20 29 372 20 Came	ODACH) Opp. 21 30 3 17 23 20 20 3 10 14 7 16 6 30 7 24 251 17	[W] [L] [W] [W] [W] [W] [W] [W] [W] [W] [W] [W
W- 15, L 9/12 9/19 9/26 10/3 10/10 10/17 10/24 10/31 11/7 11/14 11/21 11/28 12/5 12/12 12/18 12/26 1/2 [H 8-0,	Bill Cowhee - 1 Oakland at Baltimore at Miami Cincinnati Cleveland at Dallas Idle New England Philadelphia at Cleveland at Clincinnati Washington at Jacksonville N.Y. Jets Baltimore at Buffalo A 7-1 ayoff Game (D N.Y. Jets (0T)	teelers 24 13 13 28 34 24 34 27 27 16 17 17 17 20 29 20 20	ODACH) Opp. 21 30 3 17 23 20 20 3 10 14 7 16 6 30 7 24 251	[W] [L] [W] [W] [W] [W] [W] [W] [W] [W] [W] [W



2003	Bill Cowh	er (HEAD (COACH)	
W- 6, L-	10 9	Steelers	Орр.	
9/7	Baltimore	34	15	[W]
9/14	at Kansas City	20	41	[L]
9/21	at Cincinnati	17	10	[W]
9/28	Tennessee	13	30	[L]
10/5	Cleveland	13	33	[L]
10/12	at Denver	14	17	ΪLΪ
10/19	ldle			
10/26	St. Louis ***	21	33	[L]
11/2	at Seattle	16	23	ÍΙ
11/9	Arizona	28	15	[w]
11/17	at San Francisc	o 14	30	[L]
11/23	at Cleveland	13	6	[w]
11/30	Cincinnati	20	24	[L]
12/7	Oakland	27	7	[W]
12/14	at N.Y. Jets	0	6	[L]
12/21	San Diego	40	24	[W]
12/28	at Baltimore (0		13	[L]
(H 4-4,		300	327	[-]
•	Oth game in Steele			
	_			
200	Bill Cowh	er (HEAD I	COACH)	
W- 10, L		Steelers	Орр.	
9/9	at New England		30	[L]
9/15	0akland	17	30	[L]
9/22	Idle			
9/29	Cleveland (OT)	** 16	13	[W]
10/6	at New Orleans	29	32	[L]
10/13	at Cincinnati	34	7	[W]
10/21	Indianapolis	28	10	[W]
10/27	at Baltimore	31	18	[W]
11/3	at Cleveland	23	20	[W]
11/10	Atlanta (OT)	34	34	[T]
11/17	at Tennessee	23	31	[L]
11/24	Cincinnati	29	21	[W]
12/1	at Jacksonville	25	23	[W]
12/8	Houston	6	24	[L]
12/15	Carolina	30	14	[W]
12/23	at Tampa Bay	17	7	[W]
12/29	Baltimore	34	31	[W]
(H 5-2-:	1, A 5-3)	390	345	
AFC PI	ayoff Game (l	Vild Ca	rd)	
1/5	Cleveland	36	33	[W]
AFC PI	ayoff Game (L	Division	al)	
1/11	at Tennessee (I	OT) 31	34	[L]
**Cowh	er's 100th win			
200	Bill Cowh	er (HEAD I	COACH)	
W- 13, L				
W- 13, L 9/9	- 3 at Jacksonville	Steelers 3	Opp. 21	[L]
5/9	at Jackson VIIIE	3	7.1	[-]

1/11	at Tennessee (OT)	31	34	[L]
**Cowh	er's 100th win			
200	Bill Cowher	(HEAD C	OACH)	
W- 13, L		elers	Орр.	
9/9	at Jacksonville	3	21	[L]
9/23	ldle			
9/30	at Buffalo	20	3	[W]
10/7	Cincinnati	16	7	[W]
10/14	at Kansas City	20	17	[W]
10/21	at Tampa Bay	17	10	[W]
10/29	Tennessee	34	7	[W]
11/4	Baltimore	10	13	[L]
11/11	at Cleveland (OT)	15	12	[W]
11/18	Jacksonville	20	7	[W]
11/25	at Tennessee	34	24	[W]
12/2	Minnesota	21	16	[W]
12/9	N.Y. Jets	18	7	[W]
12/16	at Baltimore	26	21	[W]
12/23	Detroit	47	14	[W]
12/30	at Cincinnati (OT)	23	26	[L]
1/6	Cleveland	28	7	[W]
(H 7-1, A	A 6-2)	352	212	
AFC PI	ayoff Game (Div	ision	al)	
1/20	Baltimore	27	10	[W]
AFC CI	nampionship Gar	ne		
1/27	New England	17	24	[L]
	_			-

Originally Scheduled 9/16

2000	Bill Cowhe	r (HEAD C	OACH)	
W- 9, L-	7 St	eelers	Орр.	
9/3	Baltimore	0	16	[L]
9/10	ldle			
9/17	at Cleveland	20	23	[L]
9/24	Tennessee	20	23	[L]
10/1	at Jacksonville	24	13	[W]
10/8	at N.Y. Jets	20	3	[W]
10/15	Cincinnati	15	0	[W]
10/22	Cleveland	22	0	[W]
10/29	at Baltimore	9	6	[W]
11/5	at Tennessee	7	9	[L]
11/12	Philadelphia (OT	23	26	[L]
11/19	Jacksonville	24	34	[L]
11/26	at Cincinnati	48	28	[W]
12/3	0akland	21	20	[W]
12/10	at N.Y. Giants	10	30	[L]
12/16	Washington	24	3	[W]
12/24	at San Diego	34	21	[W]
(H 4-4,	A 5-3)	321	255	

Bill Cowher (HEAD COACH)					
W- 6, L-	10	Steelers	Орр.		
9/12	at Cleveland	43	0	[W]	
9/19	at Baltimore	23	20	[W]	
9/26	Seattle	10	29	[L]	
10/3	Jacksonville	3	17	[L]	
10/10	at Buffalo	21	24	[L]	
10/17	at Cincinnati	17	3	[W]	
10/25	Atlanta	13	9	[W]	
10/31	Idle				
11/7	at San Francisc	0 27	6	[W]	
11/14	Cleveland	15	16	[L]	
11/21	at Tennessee	10	16	[L]	
11/28	Cincinnati	20	27	[L]	
12/2	at Jacksonville	. 6	20	[L]	
12/12	Baltimore	24	31	[L]	
12/18	at Kansas City	19	35	[L]	
12/26	Carolina	30	20	[W]	
1/2	Tennessee	27	36	[L]	
(H 2-6,	A 4-4)	317	320		
1000	Dill Carel	(UEAD	004011)		

1998	Bill Cowh	ner (HEAD	COACH)	
W- 7, L-	9	Steelers	Орр.	
9/6	at Baltimore	20	13	[W]
9/13	Chicago	17	12	[W]
9/20	at Miami	0	21	[L]
9/27	Seattle	13	10	[W]
10/4	ldle			
10/11	at Cincinnati	20	25	[L]
10/18	Baltimore	16	6	[W]
10/26	at Kansas City	20	13	[W]
11/1	Tennessee	31	41	[L]
11/9	Green Bay	27	20	[W]
11/15	at Tennessee	14	23	[L]
11/22	Jacksonville	30	15	[W]
11/26	at Detroit (OT)	16	19	[L]
12/6	New England	9	23	[L]
12/13	at Tampa Bay	3	16	[L]
12/20	Cincinnati	24	25	[L]
12/28	at Jacksonville	e 3	21	[L]
(H 5-3,	A 2-6)	263	303	

81 YEARS with the Steelers

	Bill Cowher	(HEAD C	OACH)	
W- 11, L		eelers	Орр.	
8/31	Dallas	7	37	[L]
9/7	Washington	14	13	[W]
9/14	AFC Central idle			
9/22	at Jacksonville	21	30	[L]
9/28	Tennessee	37	24	[W]
10/5	at Baltimore	42	34	[W]
10/12	Indianapolis	24	22	[W]
10/19	at Cincinnati	26	10	[W]
10/26	Jacksonville (OT)	23	17	[W]
11/3	at Kansas City	10	13	[L]
11/9	Baltimore	37	0	[W]
11/16	Cincinnati	20	3	[W]
11/23	at Philadelphia	20	23	[L]
11/30	at Arizona (OT)	26	20	[W]
12/7	Denver	35	24	[W]
12/13	at New England (0T) 24	21	[w]
12/21		6	16	[L]
(H 7-1.		372	307	
	ayoff Game (Di		al)	
1/3	New England	7	6	[W]
	hampionship Ga	ıme		r]
1/11		21	24	[L]
1996	Bill Cowher	(HEAD O	OACH)	
W- 10, L	- E St			
		eelers	Орр.	
9/1	at Jacksonville	9	24	[L]
9/1 9/8	at Jacksonville Baltimore	9 31	24 17	[w]
9/1 9/8 9/16	at Jacksonville Baltimore Buffalo	9	24	
9/1 9/8 9/16 9/22	at Jacksonville Baltimore Buffalo AFC Central idle	9 31 24	24 17 6	[W]
9/1 9/8 9/16 9/22 9/29	at Jacksonville Baltimore Buffalo AFC Central idle Houston	9 31 24 30	24 17 6	[W] [W]
9/1 9/8 9/16 9/22 9/29 10/7	at Jacksonville Baltimore Buffalo AFC Central idle Houston at Kansas City	9 31 24 30 17	24 17 6 16 7	[W] [W] [W]
9/1 9/8 9/16 9/22 9/29 10/7 10/13	at Jacksonville Baltimore Buffalo AFC Central idle Houston	9 31 24 30 17 20	24 17 6	[W] [W] [W] [W]
9/1 9/8 9/16 9/22 9/29 10/7	at Jacksonville Baltimore Buffalo AFC Central idle Houston at Kansas City	9 31 24 30 17	24 17 6 16 7 10 23	[W] [W] [W]
9/1 9/8 9/16 9/22 9/29 10/7 10/13	at Jacksonville Baltimore Buffalo AFC Central idle Houston at Kansas City Cincinnati at Houston	9 31 24 30 17 20	24 17 6 16 7	[W] [W] [W] [W]
9/1 9/8 9/16 9/22 9/29 10/7 10/13 10/20	at Jacksonville Baltimore Buffalo AFC Central idle Houston at Kansas City Cincinnati at Houston	9 31 24 30 17 20 13	24 17 6 16 7 10 23	[W] [W] [W] [W] [L]
9/1 9/8 9/16 9/22 9/29 10/7 10/13 10/20 10/27	at Jacksonville Baltimore Buffalo AFC Central idle Houston at Kansas City Cincinnati at Houston at Atlanta	9 31 24 30 17 20 13 20	24 17 6 16 7 10 23 17	[W] [W] [W] [W] [L]
9/1 9/8 9/16 9/22 9/29 10/7 10/13 10/20 10/27 11/3	at Jacksonville Baltimore Buffalo AFC Central idle Houston at Kansas City Cincinnati at Houston at Atlanta St. Louis	9 31 24 30 17 20 13 20 42	24 17 6 16 7 10 23 17 6	[W] [W] [W] [W] [L] [W]
9/1 9/8 9/16 9/22 9/29 10/7 10/13 10/20 10/27 11/3 11/10	at Jacksonville Baltimore Buffalo AFC Central idle Houston at Kansas City Cincinnati at Houston at Atlanta St. Louis at Cincinnati	9 31 24 30 17 20 13 20 42 24	24 17 6 16 7 10 23 17 6 34	[W] [W] [W] [W] [L] [W] [W]
9/1 9/8 9/16 9/22 9/29 10/7 10/13 10/20 10/27 11/3 11/10 11/17	at Jacksonville Baltimore Buffalo AFC Central idle Houston at Kansas City Cincinnati at Houston at Atlanta St. Louis at Cincinnati Jacksonville	9 31 24 30 17 20 13 20 42 24 28	24 17 6 16 7 10 23 17 6 34 3	[W] [W] [W] [W] [W] [W] [W]
9/1 9/8 9/16 9/22 9/29 10/7 10/13 10/20 10/27 11/3 11/10 11/17 11/25	at Jacksonville Baltimore Buffalo AFC Central idle Houston at Kansas City Cincinnati at Houston at Atlanta St. Louis at Cincinnati Jacksonville at Miami	9 31 24 30 17 20 13 20 42 24 28 24	24 17 6 16 7 10 23 17 6 34 3	
9/1 9/8 9/16 9/22 9/29 10/7 10/13 10/20 10/27 11/3 11/10 11/17 11/25 12/1	at Jacksonville Baltimore Buffalo AFC Central idle Houston at Kansas City Cincinnati at Houston at Atlanta St. Louis at Cincinnati Jacksonville at Miami at Baltimore	9 31 24 30 17 20 13 20 42 24 28 24 17	24 17 6 16 7 10 23 17 6 34 3 17 31	
9/1 9/8 9/16 9/22 9/29 10/7 10/13 10/20 11/27 11/10 11/17 11/25 12/1 12/8 12/15	at Jacksonville Baltimore Buffalo AFC Central idle Houston at Kansas City Cincinnati at Houston at Atlanta St. Louis at Cincinnati Jacksonville at Miami at Baltimore San Diego San Francisco	9 31 24 30 17 20 13 20 42 24 28 24 17 16	24 17 6 16 7 10 23 17 6 34 3 17 31 3	[W] [W] [W] [W] [W] [W] [W] [L] [W] [W] [U] [W] [W] [W] [W] [W] [W]
9/1 9/8 9/16 9/22 9/29 10/7 10/13 10/20 11/27 11/10 11/17 11/25 12/1 12/8 12/15	at Jacksonville Baltimore Buffalo AFC Central idle Houston at Kansas City Cincinnati at Houston at Atlanta St. Louis at Cincinnati Jacksonville at Miami at Baltimore San Diego San Francisco at Carolina	9 31 24 30 17 20 13 20 42 24 28 24 17 16 15	24 17 6 16 7 10 23 17 6 34 3 17 31 3	[W] [W] [W] [W] [W] [W] [W] [W]
9/1 9/8 9/16 9/22 9/29 10/7 10/13 10/20 10/27 11/3 11/10 11/17 11/25 12/1 12/1 12/1 12/15 12/22 [H 7-1,1	at Jacksonville Baltimore Buffalo AFC Central idle Houston at Kansas City Cincinnati at Houston at Atlanta St. Louis at Cincinnati Jacksonville at Miami at Baltimore San Diego San Francisco at Carolina A 3-5]	9 31 24 30 17 20 13 20 42 24 28 24 17 16 15 14	24 17 6 16 7 10 23 17 6 34 3 17 31 3 25 18 257	[W] [W] [W] [W] [W] [W] [W] [W]
9/1 9/8 9/16 9/22 9/29 10/7 10/13 10/20 11/3 11/10 11/17 11/25 12/1 12/8 12/15 12/22 [H 7-1,1	at Jacksonville Baltimore Buffalo AFC Central idle Houston at Kansas City Cincinnati at Houston at Atlanta St. Louis at Cincinnati Jacksonville at Miami at Baltimore San Diego San Francisco at Carolina	9 31 24 30 17 20 13 20 42 24 28 24 17 16 15 14	24 17 6 16 7 10 23 17 6 34 3 17 31 3 25 18 257	[W] [W] [W] [W] [W] [W] [W] [U] [W] [U] [U]
9/1 9/8 9/16 9/22 9/29 10/7 10/13 10/20 11/3 11/10 11/17 11/25 12/1 12/8 12/15 12/2 [H 7-1, J	at Jacksonville Baltimore Buffalo AFC Central idle Houston at Kansas City Cincinnati at Houston at Atlanta St. Louis at Cincinnati Jacksonville at Miami at Baltimore San Diego San Francisco at Carolina A3-5) ayoff Game (Wi	9 31 24 30 17 20 13 20 42 24 28 24 17 16 15 14 344 42	24 17 6 16 7 10 23 17 6 34 3 17 31 3 25 18 257	[W] [W] [W] [W] [W] [W] [W] [W]

• KEVIN Greene

	_			
1995	Bill Cowher	(HEAD C	OACH)	
W- 11, L	 5 Ste	elers	Орр.	
9/3	Detroit	23	20	[W]
9/10	at Houston	34	17	[W]
9/18	at Miami	10	23	[L]
9/24	Minnesota	24	44	ίι
10/1	San Diego	31	16	[W]
10/8		16	20	[L]
	AFC Central idle			L-J
10/19	Cincinnati	9	27	[L]
10/29	Jacksonville	24	7	[W]
11/5	at Chicago (OT)	37	34	[W]
11/13	Cleveland	20	3	[W]
11/19	at Cincinnati	49	31	[W]
11/26	at Cleveland	20	17	[W]
12/3	Houston	21	7	[W]
	at Oakland	29	10	[W]
12/16	New England	41	27	[W]
12/24		19	24	[L]
(H 6-2,	J	407	327	[L]
	a 5-3) ayoff Game (Di			
1/6	Buffalo	40	21	[W]
	nampionship Ga		21	[vv]
1/14	Indianapolis	20	16	[W]
	Bowl XXX (Pho			[vv]
				fi 1
1/28	Dallas	17	27	[L]
1/28	Dallas Bill Cowher	17	27	[L]
1/28 1994 W- 12, L	Dallas Bill Cowher - 4 Ste	17 (HEAD C	27 (OACH) Opp.	
1/28 1994 W- 12, L 9/4	Dallas Bill Cowher - 4 Ste Dallas	17 (HEAD C	27 (OACH) Opp. 26	[L]
1/28 W- 12, L 9/4 9/11	Bill Cowher - 4 Ste Dallas at Cleveland	17 (HEAD Coelers 9 17	27 OACH) Opp. 26 10	[L] [W]
1/28 W- 12, L 9/4 9/11 9/18	Bill Cowher - 4 Ste Dallas at Cleveland Indianapolis	17 (HEAD Coelers 9 17 31	27 OACH) Opp. 26 10 21	[L] [W] [W]
1/28 W- 12, L 9/4 9/11 9/18 9/25	Bill Cowher - 4 Ste Dallas at Cleveland Indianapolis at Seattle	17 (HEAD Coelers 9 17 31 13	27 OACH) Opp. 26 10 21 30	[L] [W] [W]
1/28 W- 12, L 9/4 9/11 9/18 9/25 10/3	Bill Cowher - 4 Ste Dallas at Cleveland Indianapolis at Seattle Houston	17 (HEAD Coelers 9 17 31	27 OACH) Opp. 26 10 21	[L] [W] [W]
1/28 W- 12, L 9/4 9/11 9/18 9/25 10/3 10/4	Bill Cowhen - 4 Ste Dallas at Cleveland Indianapolis at Seattle Houston AFC Central idle	17 (HEAD Coelers 9 17 31 13 30	27 OACH) Opp. 26 10 21 30 14	[L] [W] [W] [L]
1/28 1994 9/11 9/18 9/25 10/3 10/4	Dallas Bill Cowher -4 Ste Dallas at Cleveland Indianapolis at Seattle Houston AFC Central idle Cincinnati	17 (HEAD Coelers 9 17 31 13 30 14	27 (OACH) Opp. 26 10 21 30 14	[L] [W] [W] [L] [W]
1/28 W-12, L 9/4 9/11 9/18 9/25 10/3 10/4 10/16 10/23	Bill Cowher -4 Ste Dallas at Cleveland Indianapolis at Seattle Houston AFC Central idle Cincinnati at N.Y. Giants	17 (HEAD Coelers 9 17 31 13 30 14 10	27 OACH) Opp. 26 10 21 30 14	[L] [W] [W] [L] [W]
1/28 W-12, L 9/4 9/11 9/18 9/25 10/3 10/4 10/16 10/23 10/30	Bill Cowher - 4 Ste Dallas at Cleveland Indianapolis at Seattle Houston AFC Central idle Cincinnati at N.Y. Giants at Arizona [OT]	17 (HEAD Coelers 9 17 31 13 30 14 10 17	27 OACH) Opp. 26 10 21 30 14 10 6 20	[L] [W] [W] [L] [W] [W]
1/28 W-12, L 9/4 9/11 9/18 9/25 10/3 10/4 10/16 10/23 10/30 11/6	Bill Cowher - 4 Ste Dallas at Cleveland Indianapolis at Seattle Houston AFC Central idle Cincinnati at NY. Giants at Arizona [0T] at Houston [0T]	17 (HEAD Coelers 9 17 31 13 30 14 10 17 12	27 OACH) Opp. 26 10 21 30 14 10 6 20 9	[L] [W] [W] [L] [W] [W] [W]
1/28 W-12, L 9/4 9/11 9/18 9/25 10/3 10/4 10/16 10/23 10/30 11/6 11/14	Bill Cowher - 4 Ste Dallas at Cleveland Indianapolis at Seattle Houston AFC Central idle Cincinnati at N.Y. Giants at Arizona (OT) at Houston (OT) Buffalo	17 (HEAD Coelers 9 17 31 13 30 14 10 17 12 23	27 OACH) Opp. 26 10 21 30 14 10 6 20 9	[L] [W] [W] [W] [W] [W] [W] [W]
1/28 1994 9/11 9/18 9/25 10/3 10/46 10/23 11/6 11/14 11/20	Dallas Bill Cowher - 4 Ste Dallas at Cleveland Indianapolis at Seattle Houston AFC Central idle Cincinnati at N.Y. Giants at Arizona (OT) at Houston (OT) Buffalo Miami (OT)	17 (HEAD Coelers 9 17 31 13 30 14 10 17 12 23 16	27 OPP. 26 10 21 30 14 10 6 20 9 10 13	[L] [W] [W] [L] [W] [W] [W] [W] [W] [W] [W]
1/28 W- 12, L 9/4 9/11 9/18 9/25 10/3 10/4 10/16 10/23 11/6 11/14 11/20 11/27	Bill Cowher - 4 Ste Dallas at Cleveland Indianapolis at Seattle Houston AFC Central idle Cincinnati at NY. Giants at Arizona [OT] Buffalo Miami [OT] at LA Raiders	17 (HEAD Coelers 9 17 31 13 30 14 10 17 12 23 16 21	27 OACH) Opp. 26 10 21 30 14 10 6 20 9 10 13 3	[L] [W] [W] [L] [W] [W] [W] [W] [W]
1/28 W- 12, L 9/4 9/11 9/18 9/25 10/3 10/4 10/16 10/23 11/6 11/14 11/20 11/27	Dallas Bill Cowher -4 Ste Dallas at Cleveland Indianapolis at Seattle Houston AFC Central idle Cincinnati at N.Y. Giants at Arizona (DT) at Houston (DT) Buffalo Miami (DT) at L.A. Raiders at Cincinnati	17 (HEAD 0 eelers 9 17 31 13 30 14 10 17 12 23 16 21 38	27 OACH) Opp. 26 10 21 30 14 10 6 20 9 10 13 3 15	[L] [W] [W] [L] [W] [W] [W] [W] [W] [W]
1/28 W- 12, L 9/4 9/11 9/18 9/25 10/3 10/4 10/16 10/23 10/30 11/6 11/14 11/20 11/27 12/4	Bill Cowher - 4 Ste Dallas at Cleveland Indianapolis at Seattle Houston AFC Central idle Cincinnati at NY. Giants at Arizona (0T) at Houston (0T) Buffalo Miami (0T) at La. Raiders at Cincinnati Philadelphia	17 (HEAD 0 eelers 9 17 31 13 30 14 10 17 12 23 16 21 38 14	27 Opp. 26 10 21 30 14 10 6 20 9 10 13 3 15 3	[L] [W] [L] [W] [W] [W] [W] [W] [W] [W] [W] [W] [W
1/28 W-12, L 9/4 9/11 9/18 9/25 10/3 10/4 10/16 10/23 11/6 11/14 11/20 11/27 12/4 12/11	Dallas Bill Cowher - 4 Ste Dallas at Cleveland Indianapolis at Seattle Houston AFC Central idle Cincinnati at N.Y. Giants at Arizona [OT] at Houston (OT) Buffalo Miami [OT] at LA Raiders at Cincinnati Philadelphia Cleveland	17 (HEAD Cleelers 9 17 31 13 30 14 10 17 12 23 166 21 38 14 17	27 Opp. 26 10 21 30 14 10 6 20 9 10 13 3 15 3	[L] [W] [W] [W] [W] [W] [W] [W] [W] [W] [W
1/28 W-12, L 9/4 9/11 9/18 9/25 10/3 10/4 10/16 10/23 10/30 11/6 11/14 11/20 11/27 12/4 12/11 12/18 12/24	Bill Cowher -4 Ste Dallas at Cleveland Indianapolis at Seattle Houston AFC Central idle Cincinnati at NY. Giants at Arizona (0T) at Houston (0T) Buffalo Miami (0T) at LA Raiders at Cincinnati Philadelphia Cleveland at San Diego	17 (HEAD 0 0 Pelers 9 17 31 13 30 14 10 17 12 23 16 21 13 8 14 17 34 17 34	27 Opp. 26 10 21 30 14 10 6 20 9 10 13 3 3 7 37	[L] [W] [L] [W] [W] [W] [W] [W] [W] [W] [W] [W] [W
1/28 W- 12, L 9/4 9/11 9/18 9/25 10/3 10/4 10/16 10/23 11/6 11/14 11/20 12/4 12/11 12/18 12/24 (H 7-1, L	Dallas Bill Cowher - 4 Ste Dallas at Cleveland Indianapolis at Seattle Houston AFC Central idle Cincinnati at NY. Giants at Arizona (OT) at Houston (OT) Buffalo Miami (OT) at La. Raiders at Cincinnati Philadelphia Cleveland at San Diego	17 (HEAD 0 0 HEAD 0 0 17) (HEAD 0 17	27 COACH) Opp. 26 10 21 30 14 10 6 20 9 10 13 3 3 7 37 234	[L] [W] [W] [W] [W] [W] [W] [W] [W] [W] [W
1/28 W-12, L 9/4 9/11 9/18 9/25 10/3 10/4 10/16 10/23 10/30 11/6 11/14 11/20 11/27 12/4 12/11 12/18 12/24 (H 7-1, L	Dallas Bill Cowher - 4 Ste Dallas at Cleveland Indianapolis at Seattle Houston AFC Central idle Cincinnati at N.Y. Giants at Arizona (OT) at Houston (OT) Buffalo Miami (OT) at LA Raiders at Cincinnati Philadelphia Cleveland at San Diego A5-3) ayoff Game (Die	17 (HEAD 0 0 eleers 9 17 31 13 30 14 10 17 12 23 16 21 38 14 17 34 316 6visional	27 Opp. 26 10 21 30 14 10 6 20 9 10 13 3 15 3 7 37 234	[L] [W] [W] [W] [W] [W] [W] [W] [W] [W] [W
1/28 W- 12, L 9/4 9/11 9/18 9/25 10/3 10/4 10/16 10/23 10/30 11/6 11/14 11/20 11/27 12/4 12/11 12/18 12/24 (H 7-1, J	Dallas Bill Cowher -4 Ste Dallas at Cleveland Indianapolis at Seattle Houston AFC Central idle Cincinnati at NY. Giants at Arizona (OT) Buffalo Miami (OT) at LA Raiders at Lincinnati Philadelphia Cleveland at San Diego AS-3) ayoff Game (Die Cleveland	17 (HEAD 0 peleirs 9 17 31 13 30 14 10 17 12 23 16 21 38 14 17 34 316 316 316 317 318 316 317 318 316 317 318 316 317 318 316 317 318 316 317 318 318 318 318 318 318 318 318 318 318	27 COACH) Opp. 26 10 21 30 14 10 6 20 9 10 13 3 3 7 37 234	[L] [W] [W] [W] [W] [W] [W] [W] [W] [W] [W
1/28 W- 12, L 9/4 9/11 9/18 9/25 10/3 10/4 10/16 10/23 10/30 11/6 11/14 11/20 11/27 12/4 12/11 12/18 12/24 (H 7-1, J	Dallas Bill Cowher - 4 Ste Dallas at Cleveland Indianapolis at Seattle Houston AFC Central idle Cincinnati at N.Y. Giants at Arizona (OT) at Houston (OT) Buffalo Miami (OT) at LA Raiders at Cincinnati Philadelphia Cleveland at San Diego A5-3) ayoff Game (Die	17 (HEAD 0 peleirs 9 17 31 13 30 14 10 17 12 23 16 21 38 14 17 34 316 316 316 316 316 316 316 316 316 316	27 Opp. 26 10 21 30 14 10 6 20 9 10 13 3 15 3 7 37 234	[L] [W] [W] [W] [W] [W] [W] [W] [W] [W] [W

199	Bill Cowh	er (HEAD (COACH)	
/- 11 , l	L- 5	Steelers	Орр.	
9/3	Detroit	23	20	[W]
9/10	at Houston	34	17	[W]
9/18	at Miami	10	23	[L]
9/24	Minnesota	24	44	ĺιί
10/1	San Diego	31	16	[W]
10/8	at Jacksonville	16	20	[L]
0/15	AFC Central idle	е		
0/19	Cincinnati	9	27	[L]
0/29	Jacksonville	24	7	[W]
11/5	at Chicago (OT	37	34	[w]
	Cleveland	20	3	[W]
1/19	at Cincinnati	49	31	[w]
1/26		20	17	[W]
12/3		21	7	[W]
	at Oakland	29	10	[W]
2/16	New England	41	27	[W]
	at Green Bay	19	24	[L]
	A 5-3)	407	327	[-]
	layoff Game (
1/6	Buffalo	40	21	[W]
	hampionship			[""]
1/14		20	16	[W]
	Bowl XXX (Pl			[""]
	Dallas	17	27	[L]
				[-]
1994	Bill Cowh	er (HEAD (COACH)	
/- 12, I	L- 4	Steelers	Орр.	
9/4	Dallas	9	26	[L]
9/11	at Cleveland	17	10	[W]
9/18	Indianapolis	31	21	[W]
9/25	at Seattle	13	30	[L]
10/3	Houston	30	14	[W]
10/4	AFC Central idle	е		
0/16	Cincinnati	14	10	[W]
0/23	at N.Y. Giants	10	6	[W]
0/30	at Arizona (OT)	17	20	[L]
11/6) 12	9	[W]
1/14	Buffalo	23	10	[W]
1/20	Miami (OT)	16	13	[W]
1/27	at L.A. Raiders	21	3	[W]
	at Cincinnati	38	15	[W]
2/11	Philadelphia	14	3	[W]
2/18	Cleveland	17	7	[W]
2/24	at San Diego	34	37	[L]
	A 5-3)	316	234	
FC P	layoff Game (Division		
1/7	Cleveland	29	q	[W]

	_			
99	Bill Cowh	er (HEAD (COACH)	
11, L		Steelers	Орр.	
9/3	Detroit	23	20	[W]
9/10	at Houston	34	17	[W]
9/18	at Miami	10	23	[L]
3/24	Minnesota	24	44	[L]
0/1	San Diego	31	16	[W]
0/8	at Jacksonville	16	20	[L]
)/15	AFC Central idle	е		
)/19	Cincinnati	9	27	[L]
)/29	Jacksonville	24	7	[W]
1/5	at Chicago (OT)	37	34	[W]
/13	Cleveland	20	3	[W]
/19	at Cincinnati	49	31	[W]
/26	at Cleveland	20	17	[W]
2/3	Houston	21	7	[w]
2/10	at Oakland	29	10	[W]
2/16	New England	41	27	[W]
2/24	at Green Bay	19	24	[L]
6-2,	A 5-3)	407	327	
C PI	ayoff Game (Division	al)	
1/6	Buffalo	40	21	[W]
	nampionship	Game		
/14	Indianapolis	20	16	[W]
per	Bowl XXX (Pi	noenix, A	lrz.)	
/28	Dallas	17	27	[L]
994	Bill Cowh	er (HEAD (COACH)	
12, L		Steelers	Орр.	
	Dallas	9	26	[L]
9/11	at Cleveland	17	10	[W]
	Indianapolis	31	21	[W]
	at Seattle	13	30	[L]
.0/3		30	14	[W]
	AFC Central idle			
	Cincinnati	14	10	[W]
)/23	at N.Y. Giants	10	6	[W]
0/30	at Arizona (OT)		20	[L]
1/6	at Houston (01		9	[W]
/14	Buffalo	23	10	[W]
/20				
	Miami (OT)	16	13	[w]
/27	Miami (OT) at L.A. Raiders	16 21	13 3	[w] [w]
/27 2/4	Miami (OT) at L.A. Raiders at Cincinnati	16 21 38	13 3 15	[w] [w] [w]
/27 .2/4 ?/11	Miami (OT) at L.A. Raiders at Cincinnati Philadelphia	16 21 38 14	13 3 15 3	[W] [W] [W]
/27 .2/4 ./11 ./18	Miami (OT) at L.A. Raiders at Cincinnati	16 21 38	13 3 15	[w] [w] [w]

EB

wj	12/27	Cleveland
w]	(H 7-1, A	4-4)
W]	AFC Pla	yoff Game (Div
W]	1/9 I	Buffalo
[L]	1991	Chuck Noll (H
	W- 7, L- 9	Stee
[W]	9/1 5	San Diego
	9/8 8	at Buffalo
[L]	9/15 I	New England
	9/22 8	at Philadelphia
	9/29	AFC Central idle
u	10/6	at Indianapolis
	10/14 I	N.Y. Giants
	10/20	Seattle
-	10/27 8	at Cleveland
36	11/3	at Denver
•	11/10 3	at Cincinnati (OT)
	11/17	Washington
w		Houston
		at Dallas
		at Houston
		Cincinnati
		Cleveland
	(H 5-3, A	(2-6)
1		

_					
	1993	Bill Cowh	er (HEAD (COACH)	
	W- 9, L-	7 :	Steelers	Орр.	
П	9/5	San Francisco	13	24	[L]
ı	9/12	at L.A. Rams	0	27	[L]
l	9/19	Cincinnati	34	7	[W]
L	9/27	at Atlanta	45	17	[W]
ı	10/3 10/10	AFC Central idle San Diego	16	3	[W]
L	10/10	New Orleans	37	14	[W]
	10/17	at Cleveland	23	28	[L]
ı	10/31	AFC Central idle		LU	[-]
ı	11/7	at Cincinnati	24	16	[W]
H	11/15	Buffalo	23	0	[W]
ı	11/21	at Denver	13	37	[L]
ı	11/28	at Houston	3	23	[L]
ı	12/5	New England	17	14	[W]
i	12/13	at Miami	21	20	[W]
i	12/19	Houston	17	26	[L]
i	12/26	at Seattle	6	16	[L]
	1/2 (H 6-2,	Cleveland	16 308	9 281	[W]
		ayoff Game (I		.4J	
	1/8	at Kansas City		27	[L]
ı	1992	Bill Cowh			• •
ı	W- 11, L		Steelers	Opp.	Dud.
_	9/6 9/13	at Houston N.Y. Jets	29 27	24 10	[W]
	9/13	at San Diego	23	6	[W]
	9/27	at Green Bay	3	17	[L]
П	10/4	AFC Central idle			[-]
	10/11	at Cleveland	9	17	[L]
ı	10/19	Cincinnati	20	0	[W]
L	10/25	at Kansas City	27	3	[W]
ı	11/1	Houston	21	20	[W]
d	11/8	at Buffalo	20	28	[L]
ı	11/15	Detroit	17	14	[W]
ı	11/22	Indianapolis	30	14	[W]
ı	11/29 12/6	at Cincinnati Seattle	21 20	9	[W]
i	12/13	at Chicago	6	30	[L]
i	12/20	Minnesota	3	6	[[]
		Cleveland	23	13	[W]
	(H 7-1,		299	225	
ı		ayoff Game (l	Division	al)	
l	1/9	Buffalo	3	24	[L]
	1991	Chuck No	(HEAD CO	DACH)	
	W- 7, L-		Steelers	Орр.	
ı	9/1	San Diego	26	20	[W]
	9/8	at Buffalo	34	52	[L]
	9/15	New England	20	6	[W]
	9/22	at Philadelphia	14	23	[L]
	9/29	AFC Central idle	:		
	10/6	at Indianapolis	21	3	[W]
۱	10/14	N.Y. Giants	20	23	[L]
	10/20	Seattle	7	27	[L]
	10/27 11/3	at Cleveland at Denver	14 13	17 20	[L]
	11/3	at Denver at Cincinnati (0		27	[L] [W]
	11/17	Washington	14	41	[L]
	11/24	Houston	26	14	[M]
	11/28	at Dallas	10	20	[L]
	12/8	at Houston	6	31	[L]
	12/15	Cincinnati	17	10	[W]
	12/22	Cleveland	17	10	[W]
	(H 5-3,	A 2-6)	292	344	

81 YE				5
1990	Churck Nati	(UEAD O	AOU)	
W- 9, L-		eelers	Opp.	r. 1
9/9	at Cleveland	3	13	[L]
9/16		20	9	[W]
9/23		3	20	[L]
	Miami	6	28	[L]
10/7		36	14	[W]
10/14		34	17 27	[W]
10/21	at San Francisco	7		[L]
10/29		41	10	[W]
11/4	Atlanta	21	9	[W]
11/11	AFC Central idle	_		r. 1
	at Cincinnati	3	27	[L]
	at N.Y. Jets	24	7	[W]
12/2	Cincinnati	12	16	[L]
	New England ***		3	[W]
12/16		9	6	[W]
12/23	Cleveland	35	0	[W]
	at Houston	14	34	[L]
(H 6-2,	A 3-5)	292	240	
Acres 1				
***INOII	's 200th win			
***Noll	's 200th win Chuck Noll	(HEAD CO	IACH)	
1989 W- 9, L-	Chuck Noll 7 St	eelers	Орр.	
W- 9, L- 9/10	Chuck Noll 7 St Cleveland	eelers 0	Орр. 51	[L]
W- 9, L- 9/10 9/17	Chuck Noll 7 St Cleveland at Cincinnati	eelers 0 10	Opp . 51 41	[L]
W- 9, L- 9/10 9/17 9/24	7 St Cleveland at Cincinnati Minnesota	0 10 27	Opp. 51 41 14	[L] [W]
W- 9, L- 9/10 9/17 9/24	Chuck Noll 7 St Cleveland at Cincinnati	eelers 0 10	Opp . 51 41	[L]
W- 9, L- 9/10 9/17 9/24 10/1 10/8	7 St Cleveland at Cincinnati Minnesota at Detroit Cincinnati	0 10 27 23 16	Opp. 51 41 14	[L] [W] [W]
W- 9, L- 9/10 9/17 9/24 10/1 10/8 10/15	7 St Cleveland at Cincinnati Minnesota at Detroit	0 10 27 23	Opp. 51 41 14 3 26 7	[L] [W] [W]
W- 9, L- 9/10 9/17 9/24 10/1 10/8	7 St Cleveland at Cincinnati Minnesota at Detroit Cincinnati	0 10 27 23 16	Opp. 51 41 14 3 26	[L] [W] [W]
W- 9, L- 9/10 9/17 9/24 10/1 10/8 10/15	7 St Cleveland at Cincinnati Minnesota at Detroit Cincinnati at Cleveland	0 10 27 23 16 17	Opp. 51 41 14 3 26 7	[L] [W] [W] [L] [W]
9/10 9/17 9/24 10/1 10/8 10/15 10/22	Chuck Noll 7 St Cleveland at Cincinnati Minnesota at Detroit Cincinnati at Cleveland at Houston	0 10 27 23 16 17	Opp. 51 41 14 3 26 7 27	[L] [W] [W] [L] [W]
9/10 9/17 9/24 10/1 10/8 10/15 10/22 10/29	Chuck Noll 7 St Cleveland at Cincinnati Minnesota at Detroit Cincinnati at Cleveland at Houston Kansas City	0 10 27 23 16 17 0 23	0pp. 51 41 14 3 26 7 27 17	[L] [W] [W] [L] [W] [L]
9/10 9/17 9/24 10/1 10/8 10/15 10/22 10/29 11/5	Chuck Noll 7 St Cleveland at Cincinnati Minnesota at Detroit Cincinnati at Cleveland at Houston Kansas City at Denver	0 10 27 23 16 17 0 23 7	0pp. 51 41 14 3 26 7 27 17 34	[L] [W] [W] [L] [W] [L]
9/10 9/17 9/24 10/1 10/8 10/15 10/22 11/5 11/12 11/19 11/26	Chuck Noll 7 St Cleveland at Cincinnati Minnesota at Detroit Cincinnati at Cleveland at Houston Kansas City at Denver Chicago San Diego at Miami	0 10 27 23 16 17 0 23 7 0 20 34	Opp. 51 41 14 3 26 7 27 17 34 20 17 14	[L] [W] [W] [L] [W] [L] [L]
9/10 9/17 9/24 10/1 10/8 10/15 10/22 10/29 11/5 11/12	Chuck Noll 7 St Cleveland at Cincinnati Minnesota at Detroit Cincinnati at Cleveland at Houston Kansas City at Denver Chicago San Diego at Miami	0 10 27 23 16 17 0 23 7 0	Opp. 51 41 14 3 26 7 27 17 34 20 17	[L] [W] [W] [L] [W] [L] [L] [W]
9/10 9/17 9/24 10/1 10/8 10/15 10/22 11/5 11/12 11/19 11/26 12/3	Chuck Noll 7 St Cleveland at Cincinnati Minnesota at Detroit Cincinnati at Cleveland at Houston Kansas City at Denver Chicago San Diego at Miami	0 10 27 23 16 17 0 23 7 0 20 34 16 13	Opp. 51 41 14 3 26 7 27 17 34 20 17 14	[L] [W] [W] [L] [W] [L] [L] [W]
9/10 9/17 9/24 10/1 10/8 10/15 10/22 11/5 11/12 11/19 11/26 12/3	Chuck Noll 7 St Cleveland at Cincinnati Minnesota at Detroit Cincinnati at Cleveland at Houston Kansas City at Denver Chicago San Diego at Miami Houston	0 10 27 23 16 17 0 23 7 0 20 34 16	Opp. 51 41 14 3 26 7 27 17 34 20 17 14 23	[L] [W] [W] [L] [W] [L] [W] [W]

9/24	Minnesota	27	14	[W]
10/1	at Detroit	23	3	[W]
10/8	Cincinnati	16	26	[L]
10/15	at Cleveland	17	7	[W]
10/22	at Houston	0	27	[L]
10/29	Kansas City	23	17	[W]
11/5	at Denver	7	34	[L]
11/12	Chicago	0	20	[L]
11/19	San Diego	20	17	[W]
11/26	at Miami	34	14	[W]
12/3	Houston	16	23	[L]
12/10	at N.Y. Jets	13	0	[W]
12/17	New England	28	10	[W]
12/24	at Tampa Bay	31	22	[W]
(H 4-4,	A 5-3)	265	326	
AFC PI	ayoff Game (W	lild Car	d)	
12/31	at Houston (OT)	26	23	[W]
AFC PI	ayoff Game (D	ivision	al)	
1/7	at Denver	23	24	[L]

1988 Chuck Noll (HEAD COACH)

W- 5, L-	11	Steelers	Орр.	
9/4	Dallas	24	21	[W]
9/11	at Washington	29	30	[L]
9/18	Cincinnati	12	17	[L]
9/25	at Buffalo	28	36	[L]
10/2	Cleveland	9	23	[L]
10/9	at Phoenix	14	31	[L]
10/16	Houston	14	34	[L]
10/23	Denver	39	21	[W]
10/30	at N.Y. Jets	20	24	[L]
11/6	at Cincinnati	7	42	[L]
11/13	Philadelphia	26	27	[L]
11/20	at Cleveland	7	27	[L]
11/27	Kansas City	16	10	[W]
12/4	at Houston	37	34	[W]
12/11	at San Diego	14	20	[L]
12/18	Miami	40	24	[W]
(H 4-4,	A 1-7)	336	421	

1987	Chuck No	II (HEAD CI	DACH)	
W- 8, L-	7 :	Steelers	Орр.	
9/13	San Francisco	30	17	[
9/20	at Cleveland	10	34	
9/27	N.Y. Jets (Cance			
10/4	at Atlanta	28	12	[
10/11	at L.A. Rams	21	31	I
10/18	Indianapolis	21	7	[
10/25	Cincinnati	23	20	[
11/1	at Miami	24	35	Į
11/8	at Kansas City	17	16	[
11/15	Houston	30	23	D
11/22 11/29	at Cincinnati New Orleans		16 20	[
12/6	Seattle	16 13	9	D
12/13	at San Diego	20	16	
12/20	at Houston	16	24	I
12/26	Cleveland	13	19	i
(H 4-3,		285	299	ľ
1986	Chuck No			
W- 6, L-		Steelers	Opp.	
9/7	at Seattle	0	30	ľ
9/15	Denver	10	21	Ī
9/21	at Minnesota	7	31	ľ
9/28	at Houston (OT) 22	16	ĺ
10/5	Cleveland	24	27	Ì
10/13	at Cincinnati	22	24	
10/19	New England	0	34	
10/26	Cincinnati	30	9	[
11/2	Green Bay	27	3	[
11/9	at Buffalo	12	16	J
11/16	Houston	21	10	[
11/23	at Cleveland (0		37	Į
11/30	at Chicago (OT)		13	Į
12/7	Detroit	27	17	[1
12/13	at N.Y. Jets	45	24	[
12/21	Kansas City	19 307	24	_
(H 4-4,	_		336	_
T6188	Chuck No			
W- 7, L - 9/8	Indianapolis	Steelers 45	Opp .	ľ
9/16	at Cleveland	7	17	Ì
9/22	Houston	20	0	ľ
9/30	Cincinnati	24	37	Ì
10/6	at Miami	20	24	ľ
10/13	at Dallas	13	27	Ī
10/20	St. Louis	23	10	[
10/27	at Cincinnati	21	26	Ì
	Cleveland	10	9	ľ
11/3		36	28	ľ
11/3 11/10	at Kansas Citu			
11/3 11/10 11/17	at Kansas City at Houston	30	7	ď
11/10	at Kansas City at Houston Washington		7 30	
11/10 11/17	at Houston	30		Ì
11/10 11/17 11/24	at Houston Washington	30 23	30	Ì
11/10 11/17 11/24 12/1	at Houston Washington Denver	30 23 23	30 31]
11/10 11/17 11/24 12/1 12/8	at Houston Washington Denver at San Diego Buffalo at N.Y. Giants	30 23 23 44	30 31 54	[]]] []

1984	Chuck No	II (HEAD C	JVCH)	
W- 9, L-		Steelers	Opp.	fi 1
9/2 9/6	Kansas City at N.Y. Jets	27 23	37 17	[L] [W]
9/16	L.A. Rams	24	14	[W]
9/23	at Cleveland	10	20	[L]
10/1	Cincinnati **	38	17	[W]
10/7	Miami	7	31	[L]
10/14	at San Francisc		17	[W]
10/21	at Indianapolis		17	[L]
10/28	Atlanta	35	10	[W]
11/4 11/11	Houston at Cincinnati	35 20	7 22	[W]
11/11	at New Orleans		27	[L]
11/25	San Diego	52	24	[W]
12/2	at Houston (OT		23	[L]
12/9	Cleveland	23	20	[W]
12/16	at L.A. Raiders	13	7	[w]
(H 6-2,	A 3-5)	387	310	
**Noll's	150th win			
	ayoff Game (l	Division	al)	
12/30	at Denver	24	17	[W]
	nampionship (
1/6	at Miami	28	45	[L]
1988	Chuck No	II (HEAD CO	DACH)	
W- 10, L		Steelers	Орр.	
	Denver	10	14	[L]
9/11	at Green Bay	25	21	[W]
9/18	at Houston	40	28	[W]
9/25	New England	23	28	[L]
10/2	Houston	17	10	[W]
10/10	at Cincinnati	24	14	[W]
10/16	Cleveland	44	17	[W]
10/23	at Seattle	27	21	[W]
10/30	Tampa Bay	17	12	[W]
11/6	San Diego	26	3	[W]
11/13		24	13	[W]
11/20 11/24	Minnesota at Detroit	14	17 45	[L]
12/4	Cincinnati	10	23	[L]
	at N.Y. Jets	34	7	[W]
12/18	at Cleveland	17	30	[L]
(H 4-4,		355	303	[-]
	ayoff Game (Division	al)	
1/1	at L.A. Raiders	10	38	[L]
1982	Chuck No	II (HEAD CO	DACH)	
W- 6, L-		Steelers	Opp.	[va/]
9/13 9/19	at Dallas Cincinnati (OT)	36 26	28	[W]
	N.Y. Giants (Can			[**]
10/3	at Denver Can			
10/11	Philadelphia(C			e
10/17	at Washington			
10/24	Cleveland(Post	tponed) -	Strike	
10/31	at Cincinnati(C			e
11/7	Houston(Canco			
11/14	N.Y. Jets (Cance			
11/21	at Houston	24	10	[W]
11/28	at Seattle	0	16	[L]
12/5	Kansas City	35	14	[W]
12/12 12/19	at Buffalo at Cleveland	0	13 10	[L]
12/19	New England	37	14	[W]
	Cleveland	37	21	[W]
(H 4-0,		204	146	[]
	urnament			

(H 4-0, A 2-3) **AFC Tournament** 1/9 San Diego

28 31 [L]

32 14 [W]

24 13 [W]

16 6 [W]

81 YEARS with the Steelers

	Chuck No	oll (HEAD C	OACH)		1978	Chuck No	oll (HEAD CI	DACH)		1975	Chuck No	U (HEAD CI	DACH
V- 8. L-		Steelers	Орр.		W- 14. L		Steelers	Орр.		W- 12. L- 2		Steelers	Ор
	Kansas City	33	37	[L]		at Buffalo	28	17	[W]		t San Diego	37	(
	at Miami	10	30	[L]	9/10	Seattle	21	10	[W]	9/28 B		21	30
	N.Y. Jets	38	10	[W]		at Cincinnati	28	3	[W]		t Cleveland	42	- 1
	New England		21	[W]		Cleveland (OT		9	[W]	10/12 D		20	
	at New Orlean		6	[W]		at N.Y. Jets	28	17	[W]	10/19 C		34	
	Cleveland	13	7	[W]		Atlanta	31	7	[W]		t Green Bay	16	1
	at Cincinnati	7	34	[L]		at Cleveland	34	14	[W]		t Cincinnati	30	2
	Houston	26	13	[W]		Houston	17	24	[L]	11/9 H		24	1
	San Francisco	14 21	17 24	[L]		Kansas City	27 20	24	[W]		lansas City	28 32	
	at Seattle	34	20	[L]		New Orleans at L.A. Rams	7	10	[W]	11/24 a	t Houston	20	
	at Atlanta at Cleveland	32	10	[W]		Cincinnati	7	6	[L] [W]		leveland	31	1
	L.A. Rams	24	0	[W]		at San Francis		7	[W]	12/13 C		35	1
	at Oakland	27	30	[L]		at Houston	13	3	[W]		t L.A. Rams	3	1
	Cincinnati	10	17	[L]		Baltimore	35	13	[W]	(H 6-1. A		373	
	at Houston	20	21	[L]		at Denver	21	17	[W]		voff Game (l		
	A 3-5)	356	297	[-]	(H 7-1, A		356	195	[,,]	12/27 B		28	1
						ayoff Game I				AFC Cha	mpionship (Game	
L980	Chuck No	oll (HEAD C	OACH)		12/30	Denver	33	10	[W]	1/4 0	akland	16	1
- 9, L-	. 7	Steelers	Орр.		AFC Ch	ampionship	Game				owl X (Mian		
9/7	Houston	31	17	[W]	1/7	Houston	34	5	[W]	1/18 D	lallas	21	1
	at Baltimore	20	17	[W]		Bowl XIII (N				1974	Chuck No	II (HEAD C	nvci
	at Cincinnati	28	30	[L]	1/21	Dallas	35	31	[W]				
	Chicago	38	3	[W]	1977	Chuck No	II (HEAD C	DACH)		W- 10, L- 3		Steelers	0
	at Minnesota	23	17								altimore	30	
	Cincinnati	16	17	[L]	W- 9, L-	5 San Francisco	Steelers	Opp.	fud	9/22 a 9/29 0	t Denver (OT)	35 0	3
	Oakland	34	45	[L]			27	10	[W]		t Houston	13	
	at Cleveland	26	27	[L]		Oakland at Cleveland	28	16 14	[L]		t Kansas City	34	2
	Green Bay	22	20	[W]		at Houston	10	27	[W]	10/13 a		20	1
	at Tampa Bay Cleveland	24 16	21 13	[W]		Cincinnati	20	14	[W]	10/28 A		24	1
	at Buffalo	13	28	[L]		Houston	27	10	[W]		hiladelphia	27	
	Miami	23	10	[W]		at Baltimore	21	31	[L]		t Cincinnati	10	1
	at Houston	0	6	[L]		at Denver	7	21	[L]		t Cleveland	26	1
	Kansas City	21	16	[M]		Cleveland	35	31	[W]	11/25 a	t New Orleans	28	
	at San Diego	17	26	[L]		Dallas	28	13	[w]	12/1 H	louston	10	
	, A 3-5)	352	313	1-1	11/27	at N.Y. Jets	23	20	[W]	12/8 a	t New England	21	:
					12/4	Seattle	30	20	[W]	12/14 C		27	
1979	Chuck No	oll (HEAD C	OACH)		12/10	at Cincinnati	10	17	[L]	(H 5-2, A	5-1-1)	305	18
- 12, L	4	Steelers	Орр.		12/18	at San Diego	10	9	[W]		yoff Game (l	Division	al)
9/3	at New Englan	d (OT)* 16	13	[W]	(H 6-1, A		283	243		12/22 B		32	
9/9	Houston	38	7	[W]		ayoff Game I					mpionship (
	at St. Louis	24	21	[W]	12/24	at Denver	21	34	[L]		t Oakland	24	
	Baltimore	17	13	[W]	1976	Chuck No	oll (HEAD CO	DACH)			owl IX (New Iinnesota	Urlean 16	s, I
	at Philadelphi		17	[L]	W- 10. L		Steelers	Орр.		1/12 N	iinnesota	16	
	at Cleveland	51 10	35 34	[W]		at Oakland	28	31	[L]	1973	Chuck No.	II (HEAD CO	DACI
	at Cincinnati Denver	42	7	[L]		Cleveland	31	14	[M]	W- 10, L- 4	4	Steelers	0
		14	3	[W]		New England	27	30	[L]	9/16 D		24	1
	Dallas Washington	38	7	[W]		at Minnesota	6	17	[L]		leveland	33	
	at Kansas Citu		3			at Cleveland	16	18	[L]		t Houston	36	
1/11	at San Diego	7	35	[L]		Cincinnati	23	6	[W]		an Diego	38	í
	at Juli Diego		30	[W]	10/24	at N.Y. Giants	27	0	[W]	10/14 a	t Cincinnati	7	1
1/18	Cleveland (OT			[]	10/21	San Diego	23	0	[W]	10/21 N	I.Y. Jets	26	
1/18 1/25	Cleveland (OT		17	[W]				-		40/00 0			
.1/18 .1/25 .12/2	Cincinnati	37 17	17 20	[W]		at Kansas City	45	0	[W]	10/28 C	incinnati	20	1
.1/18 .1/25 .12/2 .2/10		37		[L]		at Kansas City	45 14	3	[W]		Incinnati Vashington	20	
.1/18 .1/25 .12/2 .2/10 .2/16	Cincinnati at Houston	37 17	20		11/7 11/14	at Kansas City	,				/ashington		
.1/18 .1/25 .12/2 .2/10 .2/16 H 8-0,	Cincinnati at Houston Buffalo	37 17 28	20 0	[L]	11/7 11/14 11/21	at Kansas Citų Miami	14	3	[W]	11/5 W	lashington t Oakland	21	
.1/18 .1/25 .12/2 .2/10 .2/16 H 8-0, Voll's 1	Cincinnati at Houston Buffalo , A 4-4)	37 17 28 416	20 0 262	[L]	11/7 11/14 11/21 11/28	at Kansas City Miami Houston	14 32	3 16	[W] [W] [W]	11/5 W 11/11 a 11/18 D	lashington t Oakland	21 17	:
.1/18 .1/25 .12/2 .2/10 .2/16 H 8-0, Voll's 1	Cincinnati at Houston Buffalo , A 4-4) 100th win	37 17 28 416	20 0 262	[L]	11/7 11/14 11/21 11/28 12/5	at Kansas City Miami Houston at Cincinnati	14 32 7	3 16 3	[W] [W]	11/5 W 11/11 a 11/18 D 11/25 a 12/3 a	Vashington t Oakland lenver t Cleveland t Miami	21 17 13 16 26	:
1/18 1/25 12/2 12/10 12/16 H 8-0, Noll's 1 FC PI	Cincinnati at Houston Buffalo , A 4-4) 100th win Miamoinship	37 17 28 416 (Division 34 Game	20 0 262 (al) 14	[L] [W]	11/7 11/14 11/21 11/28 12/5 12/11 [H 6-1,	at Kansas City Miami Houston at Cincinnati Tampa Bay at Houston A 4-3)	14 32 7 42 21 342	3 16 3 0 0 138	[W] [W] [W]	11/5 W 11/11 a 11/18 D 11/25 a 12/3 a 12/9 H	Vashington t Oakland lenver t Cleveland t Miami louston	21 17 13 16 26 33	4
1/18 1/25 12/2 2/10 2/16 H 8-0, Noll's 1 FC PI 2/30 FC CH	Cincinnati at Houston Buffalo , A 4-4) 100th win Mayoff Game Miami hampionship Houston	37 17 28 416 (Division 34 Game 27	20 0 262 14	[L] [W] [W]	11/7 11/14 11/21 11/28 12/5 12/11 (H 6-1,)	at Kansas City Miami Houston at Cincinnati Tampa Bay at Houston A 4-3)	14 32 7 42 21 342 (Division	3 16 3 0 0 138	[W] [W] [W] [W]	11/5 W 11/11 a 11/18 D 11/25 a 12/3 a 12/9 H 12/15 a	Vashington t Oakland Jenver t Cleveland t Miami Jouston t San Francisc	21 17 13 16 26 33 30 37	1 2 3
1/18 1/25 12/2 2/10 2/16 H 8-0, Voll's 1 FC Pl 2/30 FC Cl 1/6	Cincinnati at Houston Buffalo , A 4-4) 100th win Miamoinship	37 17 28 416 (Division 34 Game 27	20 0 262 14 13	[L] [W] [W]	11/7 11/14 11/21 11/28 12/5 12/11 (H 6-1, AFC PIG 12/19	at Kansas City Miami Houston at Cincinnati Tampa Bay at Houston A 4-3)	14 32 7 42 21 342 (Division 40	3 16 3 0 0 138	[W] [W] [W]	11/5 W 11/11 a 11/18 D 11/25 a 12/3 a 12/9 H 12/15 a (H 7-1, A 3	Vashington t Oakland Jenver t Cleveland t Miami Jouston t San Francisc	21 17 13 16 26 33 30 37 347	1 2 2 2

1975	Chuck No	II (HEAD CO	DACH)				
W- 12, L	2	Steelers	Орр.				
9/21	at San Diego	37	0	[W]			
9/28	Buffalo	21	30	[L]			
10/5	at Cleveland	42	6	[W]			
10/12	Denver	20	9	[W]			
10/19	Chicago	34	3	[W]			
10/26	at Green Bay	16	13	[W]			
11/2	at Cincinnati	30	24	[W]			
11/9	Houston	24	17	[W]			
11/16	Kansas City	28	3	[W]			
11/24	at Houston	32	9	[W]			
11/30	at N.Y. Jets	20	7	[W]			
12/7	Cleveland	31	17	[W]			
12/13	Cincinnati	35	14	[W]			
12/20	at L.A. Rams	3	10	[L]			
(H 6-1,	A 6-1)	373	162				
AFC PI	ayoff Game l	Division	al)				
12/27	Baltimore	28	10	[W]			
AFC CI	nampionship	Game					
1/4	0akland	16	10	[W]			
	Bowl X (Miar						
1/18	Dallas	21	17	[W]			
Chuck Noll (HEAD COACH)							
W- 10, L	3, T- 1	Steelers	Орр.				
9/15	Baltimore	30	0	[W]			
9/22	at Denver (OT)	35	35	[T]			
9/29	0akland	0	17	[L]			
10/6	at Houston	13	7	[W]			
10/13	at Kansas City	34	24	[W]			
10/20	Cleveland	20	16	[W]			
10/28	Atlanta	24	17	[W]			
11/3	Philadelphia	27	0	[W]			
11/10	at Cincinnati	10	17	[L]			
11/17	at Cleveland	26	16	[W]			
11/25	at New Orleans	28	7	[W]			
12/1	Houston	10	13	[L]			
12/8			17	[W]			
12/14	Cincinnati	27	3	[W]			
(H 5-2,	A 5-1-1)	305	189				

					-			
Chuck Noll (HEAD COACH)								
	W- 10, L	- 4	Steelers	Орр.				
	9/16	Detroit	24	10	[W]			
	9/23	Cleveland	33	6	[W]			
	9/30	at Houston	36	7	[W]			
	10/7	San Diego	38	21	[W]			
	10/14	at Cincinnati	7	19	[L]			
	10/21	N.Y. Jets	26	14	[W]			
	10/28	Cincinnati	20	13	[W]			
	11/5	Washington	21	16	[W]			
	11/11	at Oakland	17	9	[W]			
	11/18	Denver	13	23	[L]			
	11/25	at Cleveland	16	21	[L]			
	12/3	at Miami	26	30	[L]			
	12/9	Houston	33	7	[W]			
	12/15	at San Francisc	co 37	14	[W]			
	(H 7-1, A	210						
	AFC PL	ayoff Game (Division	al)				
	12/22	at Oakland	14	33	[L]			

FOOTBALL STAFF

81 YEARS with the Steelers

1972	Chuck No	oll (HEAD CO	DACH)	
W- 11. L	 3	Steelers	Орр.	
9/17	Oakland	34	28	[W]
9/24	at Cincinnati	10	15	ΪLΪ
10/1	at St. Louis	25	19	[W]
10/8	at Dallas	13	17	ΪLΪ
10/15	Houston	24	7	[W]
10/22	New England	33	3	[w]
10/29	at Buffalo	38	21	[W]
11/5	Cincinnati	40	17	[w]
11/12	Kansas City	16	7	[W]
11/19	at Cleveland	24	26	ΪLΪ
11/26	Minnesota	23	10	[W]
12/3	Cleveland	30	0	[w]
12/10	at Houston	9	3	[W]
12/17	at San Diego	24	2	[w]
(H 7-0,		343	175	[]
	ayoff Game (
12/23	Oakland	13	7	[W]
AFC CI	nampionship	Game		[]
12/31	Miami	17	21	[L]
				1-1
16)77	Chuck No	oll (HEAD CO	DACH)	
W- 6, L-	8	Steelers	Орр.	
9/19	at Chicago	15	17	[L]
9/26	Cincinnati	21	10	[W]
10/3	San Diego	21	17	[W]
10/10	at Cleveland	17	27	ΪLÌ
10/18	at Kansas City	16	38	[L]
10/24	Houston	23	16	[W]
10/31	at Baltimore	21	34	[L]
11/7	Cleveland	26	9	[W]
11/14	at Miami	21	24	[L]
11/21	N.Y. Giants	17	13	[w]
11/28	Denver	10	22	[L]
12/5	at Houston	3	29	ΪLΪ
12/12	at Cincinnati	21	13	[W]
12/19	L.A. Rams	14	23	[L]
(H 5-2,		246	292	[-]
1970	Chuck No	H (UEAD O	14011)	
W- 5, L-		Steelers	Орр.	
9/20	Houston	7	19	[L]
9/27	at Denver	13	16	[L]
10/3	at Cleveland	7	15	[L]
10/11	Buffalo	23	10	[W]
10/18	at Houston	7	3	[W]
10/25	at Oakland	14	31	[L]
11/2	Cincinnati	21	10	[W]
11/8	N.Y. Jets	21	17	[W]
11/15	Kansas City	14	31	[L]
11/22	at Cincinnati	7	34	[L]
11/29	Cleveland	28	9	[W]
12/6	Green Bay	12	20	[L]
12/13	at Atlanta	16	27	[L]
12/20	at Philadelphia	a 20	30	[L]
(H 4-3,	A 1-6)	210	272	

1969	Chuck No	oll (HEAD CO	DACH)	
W- 1, L-	13	Steelers	Орр.	
9/21	Detroit	16	13	[W]
9/28	at Philadelphia	a 27	41	[L]
10/5	St. Louis	14	27	[L]
10/12	at N.Y. Giants	7	10	[L]
10/18	at Cleveland	31	42	[L]
10/26	Washington	7	14	[L]
11/2	Green Bay	34	38	[L]
11/9	at Chicago	7	38	[L]
11/16	Cleveland	3	24	[L]
11/23	at Minnesota	14	52	[L]
11/30	at St. Louis	10	47	[L]
12/7	Dallas	7	10	[L]
12/14	N.Y. Giants	17	21	[L]
12/21	at New Orleans	s 24	27	[L]
(H 1-6,	A 0-7)	218	404	
1968	Bill Austi	n (HEAD CO	ACH)	
W- 2. L-	11. T- 1	Steelers	Орр.	
9/15	N.Y. Giants	20	34	[L]
9/22	at L.A. Rams	10	45	[L]
9/29	Baltimore	7	41	[L]
10/5	at Cleveland	24	31	[L]
10/13	at Washington		16	[L]
10/20	New Orleans	12	16	[L]
10/27	Philadelphia	6	3	[W]
11/3	at Atlanta	41	21	[W]
11/10	at St. Louis	28	28	[T]
11/17	Cleveland	24	45	[L]
11/24	San Francisco	28	45	[L]
12/1	St. Louis	10	20	[L]
12/8	at Dallas	7	28	[L]
12/15	at New Orleans		24	[L]
	A 1-5-1)	244	397	[-]
1967	Bill Austi	n (HEAD CO	ACH)	
W- 4. L-		Steelers	Орр.	
9/17	Chicago	41	13	[W]
9/24	St. Louis	14	28	[L]
10/1	at Philadelphia		34	[L]
10/7	at Cleveland	10	21	[L]
10/15	N.Y. Giants	24	27	[L]
10/22	Dallas	21	24	[L]
10/29	at New Orleans		10	[W]
11/5	Cleveland	14	34	[L]
11/12	at St. Louis	14	14	[T]
11/12	at N.Y. Giants	20	28	[L]
11/15	Minnesota	27	41	[L]
12/3	at Detroit	24	14	[M]
12/10	Washington	10	15	[L]
12/17	at Green Bay	24	17	[M]
	A 3-3-1)	281	320	[**]
(1-0,	A 0 0-1)	201	320	

	_			
1966	Bill Austi	n (HEAD CO	ACH)	
W- 5, L-	8, T- 1	Steelers	Орр.	
9/11	N.Y. Giants	34	34	[T
9/18	Detroit	17	3	[W
9/25	Washington	27	33	[L
10/2	at Washington	10	24	[L
10/8	at Cleveland	10	41	[L
10/16	Philadelphia	14	31	[L
10/30	at Dallas	21	52	[L
11/6	Cleveland	16	6	[W
11/13	St. Louis	30	9	[W
11/20	Dallas	7	20	[L
11/27	at St. Louis	3	6	[L
12/4	at Philadelphia	23	27	ÍΓ
12/11	at N.Y. Giants	47	28	[W
12/18	at Atlanta	57	33	w
(H 3-3-	1, A 2-5)	316	347	ì
1965	Mike Nixe	on (HEAD C	OACH)	
W- 2, L-	12	Steelers	Орр.	
9/19	Green Bay	9	41	ſL
9/26	at San Francis	-	27	[L
10/3	N.Y. Giants	13	23	[L
10/9	at Cleveland	19	24	[L
10/17	St. Louis	7	20	[L
10/24	at Philadelphia		14	[W
10/31	Dallas	22	13	[W
11/7	at St. Louis	17	21	[L
11/4	at Dallas	17	24	[L
11/21	Washington	3	31	[L
11/28	Cleveland	21	42	[L
12/5	at N.Y. Giants	10	35	[L
	Philadelphia	13	47	[L
12/19	at Washington		35	[L
(H 1-6,		202	397	Ĺ
1964	Buddy Pa	rker (HEA	D COAC	H)
W- 5, L-		Steelers	Орр.	
9/13	L.A. Rams	14	26	ſL
9/20	N.Y. Giants	27	24	[W
J/ 2U				
9/20	Dallas	23	17	IW
			17 21	
9/27	Dallas at Philadelphia at Cleveland	a 7		[L
9/27 10/4	at Philadelphia at Cleveland		21	[L
9/27 10/4 10/10 10/18	at Philadelphia at Cleveland at Minnesota	23 10	21 7 30	[L [W
9/27 10/4 10/10	at Philadelphia at Cleveland	a 7	21 7	[L [W [L
9/27 10/4 10/10 10/18 10/25 11/1	at Philadelphia at Cleveland at Minnesota Philadelphia Cleveland	23 10 10	21 7 30 34	[L [W [L [L
9/27 10/4 10/10 10/18 10/25 11/1 11/8	at Philadelphia at Cleveland at Minnesota Philadelphia Cleveland at St. Louis	23 10 10 17 30	21 7 30 34 30 34	[L [W [L [L [L
9/27 10/4 10/10 10/18 10/25 11/1 11/8 11/15	at Philadelphia at Cleveland at Minnesota Philadelphia Cleveland at St. Louis Washington	23 10 10 17 30 0	21 7 30 34 30 34 30	[L [W [L [L [L
9/27 10/4 10/10 10/18 10/25 11/1 11/8	at Philadelphia at Cleveland at Minnesota Philadelphia Cleveland at St. Louis	23 10 10 17 30	21 7 30 34 30 34	
9/27 10/4 10/10 10/18 10/25 11/1 11/8 11/15 11/22 11/29	at Philadelphia at Cleveland at Minnesota Philadelphia Cleveland at St. Louis Washington at N.Y. Giants St. Louis	23 10 10 17 30 0 44 20	21 7 30 34 30 34 30 17 21	
9/27 10/4 10/10 10/18 10/25 11/1 11/8 11/15 11/22	at Philadelphia at Cleveland at Minnesota Philadelphia Cleveland at St. Louis Washington at N.Y. Giants	23 10 10 17 30 0 44 20	21 7 30 34 30 34 30 17	[W [L [L [L [W [L [W]

81 YEARS with the Steelers

T (2) (2)				
1969		rker (HE <i>l</i>	D COAC	H)
W- 7, L-		Steelers	Орр.	
9/15	at Philadelphia	21	21	[T]
9/22	N.Y. Giants	31	0	[W]
9/29	St. Louis	23	10	[W]
10/5		23	35	[L]
10/13		23	24	[L]
10/20	Washington	38	27	[W]
10/27	Dallas	27	21	[W]
11/3	at Green Bay	14	33	[L]
11/10	Cleveland	9	7	[W]
11/17	at Washington	34	28	[W]
11/24	Chicago	17	17	[T]
12/1	Philadelphia	20	20	[T]
12/8	at Dallas	24	19	[W]
12/15	at N.Y. Giants	17	33	[L]
(H 5-0-	2, A 2-4-1)	321	295	
1968	Buddy Par	rker (HF.	n cnac	H)
W- 9, L-		Steelers	Орр.	,
9/16	at Detroit	7	45	[L]
9/23	at Dallas	30	28	[M]
9/30		27	31	[L]
10/6		13	7	
	Philadelphia			[W]
10/14		20	17	[W]
10/21	Dallas	27	42	[L]
10/28	Cleveland	14	41	[L]
11/4	Minnesota	39	31	[W]
11/11	at St. Louis	26	17	[W]
11/18	Washington	23	21	[W]
11/25	at Cleveland	14	35	[L]
12/2	St. Louis	19	7	[W]
	at Philadelphia	26	17	[W]
	at Washington	27	24	[W]
(H 4-3,		312	363	
	f Bowl (Miam			
1/6	Detroit	10	17	[L]
1961	Buddy Pa	rker (HE/	D COAC	H)
W- 6, L-	8 :	Steelers	Орр.	
9/17	at Dallas	24	27	[L]
9/24	N.Y. Giants	14	17	[L]
10/1	at L.A. Rams	14	24	[L]
10/8	at Philadelphia	16	21	ĺιί
10/15	Washington	20	0	[W]
10/22	Cleveland	28	30	[L]
10/29	San Francisco	20	10	[W]
11/5	at Cleveland	17	13	[W]
11/12	Dallas	37	7	[W]
11/12	at N.Y. Giants	21	42	[L]
11/19	St. Louis	30	27	[W]
		24		
12/3	Philadelphia		35	[L]
	at Washington	30	14	[W]
12/17	at St. Louis	20E	20	[L]
1111.2	ADEI	205	287	

295 287

(H 4-3, A 2-5)

1960	Buddy Po	ırker (HE <i>l</i>	AD COAC	H)
W- 5, L-	6. T- 1	Steelers	Орр.	
9/24	at Dallas	35	28	[W]
10/2	at Cleveland	20	28	[L]
10/9	N.Y. Giants	17	19	[L]
10/16	St. Louis	27	14	[W]
10/23	at Washington	27	27	[T]
10/30	Green Bay	13	19	[L]
11/6	at Philadelphi	a 7	34	[L]
11/13	at N.Y. Giants	24	27	[L]
11/20	Cleveland	14	10	[W]
11/27	Washington	22	10	[W]
12/11	Philadelphia	27	21	[W]
12/18	at St. Louis	7	38	[L]
(H 4-2,	A 1-4-1)	240	275	
1959	Buddy Po	ırker (HE <i>l</i>	AD COAC	H)
W- 6, L-	5, T- 1	Steelers	Орр.	
9/26	Cleveland	17	7	[W]
10/4	Washington	17	23	[L]
10/11	at Philadelphi	a 24	28	[L]
10/18	at Washington	27	6	[W]
10/25	New York	16	21	[L]
11/1	at Chicago Car	ds 24	45	[L]
11/8	Detroit	10	10	[T]
11/15	at New York	14	9	[W]
11/22	at Cleveland	21	20	[W]
11/29	Philadelphia	31	0	[W]
12/6	at Chicago Bea	ars 21	27	[L]
12/13	Chicago Cards	35	20	[W]
(H 3-2-	1, A 3-3)	257	216	
1958	Buddy Po	ırker (HE <i>l</i>	AD COAC	H)
W- 7, L-	4, T- 1	Steelers	Орр.	
9/28	at San Francis	co 20	23	[L]
10/5	Cleveland	12	45	[L]
10/12	Philadelphia	24	3	[W]
10/19	at Cleveland	10	27	[L]
10/26	at New York	6	17	[L]
11/2	Washington	24	16	[W]
11/9	at Philadelphi		24	[W]
11/16	New York	31	10	[W]
11/23	at Chicago Car	de 27	20	[///]

1958	Buddy Par	ker (HEAI	COAC	H)
W- 7, L-	4, T- 1 S	teelers	Орр.	
9/28	at San Francisc	o 20	23	[L]
10/5	Cleveland	12	45	[L]
10/12	Philadelphia	24	3	[W]
10/19	at Cleveland	10	27	[L]
10/26	at New York	6	17	[L]
11/2	Washington	24	16	[W]
11/9	at Philadelphia	31	24	[W]
11/16	New York	31	10	[W]
11/23	at Chicago Card	s 27	20	[W]
11/30	Chicago Bears	24	10	[W]
12/7	at Washington	14	14	[T]
12/13	Chicago Cards	38	21	[W]
(H 5-1,	A 2-3-1)	261	230	
1957	Buddy Par	ker (HEAI	COAC	H)

1957	Buddy Pa	rker (HE <i>l</i>	AD COAC	H)
W- 6, L-	6	Steelers	Орр.	
9/29	Washington	28	7	[W
10/5	Cleveland	12	23	[L
10/13	Chicago Cards	29	20	[W
10/20	at New York	0	35	[L
10/27	Philadelphia	6	0	[W
11/3	at Baltimore	19	13	[W
11/10	at Cleveland	0	24	[L
11/24	Green Bay	10	27	[L
12/1	at Philadelphia	a 6	7	[L
12/7	New York	21	10	[W
12/15	at Washington	3	10	[L
12/22	at Chicago Care	ds 27	2	[W
(H 4-2,	A 2-4)	161	178	

1956	Walt Kiesl	ing (HEA	D COACI	H)
W- 5, L-	7 9	Steelers	Орр.	
9/30	Washington	30	13	[W]
10/6	Cleveland	10	14	[L]
10/14	Philadelphia	21	35	[L]
10/21	at New York	10	38	[L]
10/28	at Cleveland	24	16	[W]
11/4	New York	14	17	[L]
11/11	at Philadelphia	7	14	[L]
11/18	Chicago Cards	14	7	[W]
11/25	at Chicago Card	s 27	38	[L]
12/2	L.A. Rams	30	13	[W]
12/9	at Detroit	7	45	[L]
12/16	at Washington	23	0	[W]
(H 3-3,	A 2-4)	217	250	
1055				

1955	Walt Kiesli	ing (HEAD	COACH	1)
W- 4, L-	8 S	teelers	Орр.	
9/26	Chicago Cards	14	7	[W]
10/2	at L.A. Rams	26	27	[L]
10/9	New York	30	23	[W]
10/15	Philadelphia	13	7	[W]
10/23	at New York	19	17	[W]
10/30	at Philadelphia	0	24	[L]
11/5	at Chicago Cards	s 13	27	[L]
11/13	Detroit	28	31	[L]
11/20	at Cleveland	14	41	[L]
11/27	Washington	14	23	[L]
12/4	Cleveland	7	30	[L]
12/11	at Washington	17	28	[L]
(H 3-3,	A 1-5)	195	285	
1050				

1954	Walt Kies	ling (HEAI	COACH	1)
W- 5, L-	7	Steelers	Орр.	
9/26	at Green Bay	21	20	[W]
10/2	Washington	37	7	[W]
10/9	at Philadelphia	22	24	[L]
10/17	Cleveland	55	27	[W]
10/23	Philadelphia	17	7	[W]
10/31	at Chicago Card	ls 14	17	[L]
11/7	New York	6	31	[L]
11/14	at Washington	14	17	[L]
11/20	San Francisco	3	31	[L]
11/28	Chicago Cards	20	17	[W]
12/5	at New York	3	24	[L]
12/12	at Cleveland	7	42	[L]
(H 4-2,	A 1-5)	219	263	

Table	Joe Bacn	(HEAD CUAL	(H)	
W- 6, L-	6 :	Steelers	Орр.	
9/27	at Detroit	21	38	[L]
10/3	New York	24	14	[W]
10/11	Chicago Cards	31	28	[W]
10/17	at Philadelphia	7	23	[L]
10/24	Green Bay	31	14	[W]
11/1	Philadelphia	7	35	[L]
11/8	at Cleveland	16	34	[L]
11/15	at New York	14	10	[W]
11/22	Cleveland	16	20	[L]
11/29	Washington	9	17	[L]
12/6	at Chicago Caro	ls 21	17	[W]
12/13	at Washington	14	13	[W]
(H 3-3,	A 3-3)	211	263	

81 YEARS with the Steelers

195	Joe Bach (HEAD COAG	CH)	
W- 5, L-	7 S	teelers	Орр.	
	Philadelphia	25	31	[L
10/4	Cleveland	20	21	Ĺ
10/12	at Philadelphia	21	26	[L
10/19	Washington .	24	28	Ĺ
10/26	at Chicago Cards	s 34	28	[W
11/2	at Washington	24	23	[W
11/9	Detroit	6	31	[L
11/16	at Cleveland	28	29	[L
11/23	Chicago Cards	17	14	[W
11/30	New York	63	7	[W
12/7	at San Francisco	24	7	[W
12/14	at L.A. Rams	14	28	[L
(H 2-4,	A 3-3)	300	273	
1951	John Miche	losen (l	IEAD CO	ACH)
W- 4, L-	7, T- 1 S	teelers	Орр.	
10/1	New York	13	13	[T
10/7	at Green Bay	33	35	[L
10/14	San Francisco	24	28	[L
10/21	at Cleveland	0	17	[L
10/28	at Chicago Cards	s 28	14	[W
11/4	Philadelphia	13	34	[L
11/11	Green Bay	28	7	[W
11/18	Washington	7	22	[L
11/25	at Philadelphia	17	13	[W
12/2	at New York	0	14	[L
12/9	Cleveland	0	28	[L
12/16	at Washington	20	10	[W
(H 1-4-:	1, A 3-3)	183	235	
1950	John Miche	losen (I	IEAD CO	ACH)
W- 6, L-		teelers	Орр.	
9/17	New York	7	18	[L
9/24	at Detroit	7	10	[L
	at Washington	26	7	[W
10/7	Cleveland	17	30	[L
10/15	at New York	17	6	[W
10/22	Philadelphia	10	17	[L
10/29	at Cleveland	7	45	[L
11/5	at Philadelphia	9	7	[W
11/12	Baltimore	17	7	[W
11/23	at Chicago Cards		17	[W
12/3 12/10	Washington	7 28	24	[L
12/10 (H 2-4,	Chicago Cards A 4-2)	180	195	[W
1949	John Miche			ACH)
W- 6, L-		teelers	Орр.	
9/25	New York Giants		7	[W
10/3	Washington	14	27	[L
	Detroit	14	7	[W
10/16	at New York Giar		17	[W
	New York Bulldo		13	[W
10/30	Philadelphia	7	38	[L
11/6	at Washington	14	27	[L
11/13	L.A. Rams	7	7	[T
	at Green Bay	30	7	[W
11/20		17	34	[L
	at Philadelphia		34 30	
11/20 11/27		s 21		[L [W

1948	John Michel	losen (I	IEAD CO	ACH)
W- 4, L-		eelers	Орр.	
9/26	at Washington	14	17	[L]
10/3	Boston	24	14	[W]
10/10	Washington	10	7	[W]
10/17 10/24	at Boston	7 27	13 34	[L]
10/24	at New York Philadelphia	7	34	[L]
11/7	Green Bay	38	7	[W]
11/14	Chicago Cards	7	24	[L]
11/21	at Detroit	14	17	[L]
11/28	at Philadelphia	0	17	[L]
12/5	New York	38	28	[W]
12/12	at L.A. Rams	14	31	[L]
(H 4-2,	A 0-6)	200	243	
1947	Jock Suther	land (H	EAD COA	CH)
W- 8, L-	4 S1	eelers	Орр.	
9/21	Detroit	17	10	[W]
9/29	L.A. Rams	7	48	[L]
10/5	at Washington	26	27	[L]
10/12	at Boston	30	14	[W]
10/19 10/26	Philadelphia at New York	35 38	24 21	[W]
11/2	at Green Bay	18	17	[W]
11/2	Washington	21	14	[W]
11/16	New York	24	7	[W]
11/23	at Chicago Bears		49	[L]
11/30	at Philadelphia	0	21	[L]
12/7	Boston	17	7	[W]
	A 3-3)	240	259	
Easter	n Division Play	off		fi 1
	n Division Play Philadelphia	off O	21	[L]
12/21 1946	n Division Play Philadelphia Jock Suther	off O cland (H	21 Ead coa	
12/21 1946 W- 5, L-	Philadelphia Jock Suther 5, T-1	off 0 land (H teelers	21 EAD COA Opp.	iCH)
12/21 19/46 W- 5, L- 9/20	Philadelphia Jock Suther 5, T-1 Chicago Cards	off 0 cland (H teelers 14	21 EAD COA Opp. 7	CH)
12/21 1946 W- 5, L- 9/20 9/29	Philadelphia Jock Suther 5, T- 1 Chicago Cards at Washington	off 0 cland (H teelers 14 14	21 EAD COA Opp. 7 14	(W) [T]
12/21 19/46 W- 5, L- 9/20 9/29 10/6	Philadelphia Jock Suther 5, T- 1 St Chicago Cards at Washington New York	off 0 cland (H teelers 14 14 14	21 EAD COA Opp. 7	(CH) [W] [T] [L]
12/21 1946 W- 5, L- 9/20 9/29	Philadelphia Jock Suther 5, T- 1 St Chicago Cards at Washington New York Boston	off 0 cland (H teelers 14 14	21 EAD COA Opp. 7 14 17	(W) [T]
12/21 1946 W- 5, L- 9/20 9/29 10/6 10/13	Philadelphia Jock Suther 5, T- 1 St Chicago Cards at Washington New York	0 (Hand (Ha (Hand (Ha	21 Opp. 7 14 17 7	(W) (T) (L) (W)
12/21 19/16 W- 5, L- 9/20 9/29 10/6 10/13 10/20	n Division Play Philadelphia Jock Suther 5, T- 1 St Chicago Cards at Washington New York Boston at Green Bay	0 (Hand (Ha (Hand (Hand (Hand (Hand (Hand (Ha (Ha (Ha (Ha (Ha (Ha (Ha (H	21 Opp. 7 14 17 7	(W) (T) (L) (W) (L)
12/21 19/48 W- 5, L- 9/20 9/29 10/6 10/13 10/20 10/27 11/3 11/10	n Division Play Philadelphia Jock Suther 5, T-1 St Chicago Cards at Washington New York Boston at Green Bay at Boston Washington at Detroit	0 land (H teelers 14 14 16 7 33 14 7	21 Opp. 7 14 17 7 17 7 7	[W] [T] [L] [W] [L] [W] [L]
12/21 19/46 W- 5, L- 9/20 9/29 10/6 10/13 10/20 10/27 11/3 11/10 11/17	n Division Play Philadelphia Jock Suther 5, T-1 St Chicago Cards at Washington New York Boston at Green Bay at Boston Washington at Detroit Philadelphia	0 land (H	21 Opp. 7 14 17 7 17 7 7	[W] [T] [L] [W] [L] [W] [L] [W]
12/21 19/46 W- 5, L- 9/20 9/29 10/6 10/13 10/20 10/27 11/3 11/10 11/17	n Division Play Philadelphia Jock Suther 5, T-1 St Chicago Cards at Washington New York Boston at Green Bay at Boston Washington at Detroit Philadelphia at New York	0 cland (H	21 Opp. 7 14 17 7 17 7 17 7	[W] [T] [L] [W] [L] [W] [L] [W] [W] [L] [W]
Total Part **Total Part	n Division Play Philadelphia Jock Suther 5, T-1 St Chicago Cards at Washington New York Boston at Green Bay at Boston Washington at Detroit Philadelphia at New York at New York at Philadelphia	14 14 16 7 33 14 7 10 0 7	21 Opp. 7 14 17 7 17 7 17 7	[W] [T] [L] [W] [L] [W] [L] [W]
Total Part **Total Part	n Division Play Philadelphia Jock Suther 5, T-1 St Chicago Cards at Washington New York Boston at Green Bay at Boston Washington Washington at Detroit Philadelphia at New York at Philadelphia At 4-4-1	0 cland (Heelers 14 14 16 7 33 14 7 10 0 7 136	21 COPP. 7 14 17 7 7 17 7 7 10 117	[W] [T] [L] [W] [L] [W] [L] [W] [W] [L] [W]
12/21 19/46 W- 5, L- 9/20 9/29 10/6 10/13 10/20 10/27 11/3 11/10 11/17 11/24 12/1 (H 4-1,	n Division Play Philadelphia Jock Suther 5, T-1 St Chicago Cards at Washington New York Boston at Green Bay at Boston Washington Washington at Detroit Philadelphia at New York at Philadelphia At 4-4-1 Jim Leonar	0 cland (Heelers 14 14 16 7 33 14 7 10 0 7 136	21 COPP. 7 14 17 7 7 17 7 7 10 117	[W] [T] [L] [W] [L] [W] [L] [W] [W] [L] [W]
Taster 12/21 19/46 W- 5, L- 9/20 9/29 10/6 10/13 10/20 10/27 11/3 11/10 11/17 11/24 12/1 (H 4-1,	n Division Play Philadelphia Jock Suther 5, T-1 St Chicago Cards At Washington New York Boston at Green Bay at Boston Washington At Detroit Philadelphia at New York at Philadelphia A1-4-1] Jim Leonar 8	0 land (H teelers 14 14 16 7 33 14 7 10 0 7 136 ad (HEAD teelers	21 Opp. 7 14 17 7 17 7 17 7 10 117 COACH)	(W) (T) (L) (W) (L) (W) (L) (W) (L) (L)
Taster 12/21 1946 W- 5, L- 9/20 9/29 10/6 10/13 10/20 10/27 11/3 11/10 11/17 11/24 12/1 (H 4-1, 1945 W- 2, L- 9/25	m Division Play Philadelphia Jock Suther 5, T-1 St Chicago Cards At Washington New York Boston at Green Bay at Boston Washington At Detroit Philadelphia at New York at Philadelphia A 1-4-1) Jim Leonar 8 St at Boston	0 diand (H 14 14 15 15 15 15 16 16 16 16 16 16 16 16 16 16 16 16 16	21 Opp. 7 14 17 7 17 7 17 7 10 117 COACH) Opp. 28	[W] [Y] [Y] [Y] [Y] [Y] [Y] [Y] [Y] [Y] [Y
Taster 12/21 1946 W- 5, L- 9/20 9/29 10/6 10/13 10/20 11/3 11/10 11/17 11/24 12/1 (H 4-1, 19/25 10/7	n Division Play Philadelphia Jock Suther 5, T-1 St Chicago Cards at Washington New York Boston at Green Bay at Boston Washington Washington at Detroit Philadelphia at New York at Philadelphia A 1-4-1) Jim Leonar 8 St at Boston New York	0 0 0 0 0 0 0 0 0 0	21 Opp. 7 14 17 7 17 7 17 7 10 117 COACH) Opp. 28 34	[W] [T] [L] [W] [L] [W] [L] [U] [L] [L]
12/21 1946 W- 5, L- 9/20 9/29 10/6 10/13 10/20 11/3 11/10 11/17 11/24 12/1 (H 4-1, 19/25 10/7 10/14	n Division Play Philadelphia Jock Suther 5, T-1 St Chicago Cards at Washington New York Boston at Green Bay at Boston Washington Washington at Detroit Philadelphia at New York at Philadelphia At -4-1] Jim Leonar 8 St at Boston New York Washington	0 0 cland (Head ceelers 7 6 0 0	21 Opp. 7 14 17 7 17 7 17 7 10 0pp. COACH) Opp. 28 34 14	[W] [T] [L] [W] [L] [W] [L] [W] [L] [L] [L] [L] [L]
Taster 12/21 19/18 W- 5, L- 9/20 9/29 10/6 10/13 11/20 11/27 11/24 12/1 (H 4-1, 19/25 10/7 10/74 10/21	n Division Play Philadelphia Jack Suther 5, T-1 St Chicago Cards At Washington New York Boston at Green Bay at Boston Washington at Detroit Philadelphia at New York at Philadelphia at New York Jim Leonar 8 St at Boston New York Washington at New York at Philadelphia at New York At Philadelphia at New York New York Washington at New York	0 0 14 14 14 15 14 15 16 17 18 18 18 18 18 18 18 18 18 18 18 18 18	21 Opp. 7 14 17 7 17 7 10 117 COACH) Opp. 28 34 14 7	[W] [Y] [L] [W] [W] [W] [W] [W] [U] [W] [L] [U] [U] [U] [U] [U] [U] [U]
Easter 12/21 19/46 W-5,L- 9/20 10/63 10/20 10/27 11/3 11/10 11/17 11/24 W-2,L- 9/25 10/7 10/14 10/21 10/28	n Division Play Philadelphia Jock Suther 5, T-1 St Chicago Card at Washington New York Boston Washington at Boston Washington at Detroit Philadelphia at New York at Philadelphia A1-4-1] Jim Leonar 8 8 St at Boston New York Washington at New York Boston	0 0 cland (H classes) 14 14 16 6 7 33 14 7 10 0 7 136 cleelers 7 6 0 0 21 6 6	21 COPP. 7 14 17 7 17 7 17 7 10 117 COACH) COACH 14 14 7 10	[W] [T] [L] [W] [L] [W] [L] [W] [L] [U] [L] [L] [L] [L] [L] [L] [L] [L]
Taster 12/21 19/18 W- 5, L- 9/20 9/29 10/6 10/13 11/20 11/27 11/24 12/1 (H 4-1, 19/25 10/7 10/74 10/21	n Division Play Philadelphia Jock Suther 5, T-1 St Chicago Cards at Washington New York Boston at Green Bay at Boston Washington Washington at New York at Philadelphia A 1-4-1) Jim Leonar 8 St at Boston New York Washington at New York Boston New York Washington A Boston New York Washington A Boston New York	0 0 14 14 14 15 14 15 16 17 18 18 18 18 18 18 18 18 18 18 18 18 18	21 Opp. 7 14 17 7 17 7 10 117 COACH) Opp. 28 34 14 7	[W] [T] [L] [W] [L] [W] [L] [W] [L] [W] [L] [U] [L] [L] [L] [U] [L] [L] [L] [L]
Easter 12/21 19/10 W-5, L- 9/20 9/20 10/6 10/13 11/10 10/27 11/3 11/14 12/1 11/14 12/1 14/1 19/11 10/28 11/4 10/21	n Division Play Philadelphia Jock Suther 5, T-1 St Chicago Card at Washington New York Boston Washington at Boston Washington at Detroit Philadelphia at New York at Philadelphia A1-4-1] Jim Leonar 8 8 St at Boston New York Washington at New York Boston	0 0 cland (Head of the Head of	21 EAD COA Opp. 7 14 17 7 17 7 10 117 COACH) Opp. 28 34 14 7 10 45	[W] [T] [L] [W] [L] [W] [L] [W] [L] [U] [L] [L] [L] [L] [L] [L] [L] [L]
Easter 12/21 19/11 19/11 19/12 19/20 10/6 10/13 10/20 10/20 11/3 11/10 11/24 12/1 14/4 19/25 10/7 10/14 10/21 11/0/28	n Division Play Philadelphia Jock Suther 5, T-1 St Chicago Cards at Washington New York Boston at Green Bay at Boston Washington At Detroit Philadelphia at New York at Philadelphia At 4-4-1 Jim Leonar 8 St at Boston New York Washington at New York Boston New York Washington at New York Chicago Cards	0 0 cland (H ceelers 14 14 16 7 136 14 7 10 0 7 136 ceelers 7 6 0 0 21 6 3 3 23 6 6	21 EAD COACH Opp. 7 14 17 7 17 7 10 117 COACH) Opp. 28 34 14 7 10 45 0	[W] [T] [L] [W] [L] [W] [L] [L] [W] [L] [L] [L] [L] [L] [L] [L] [L] [L] [L
Easter 12/21 19/10 W-5,L-9/20 9/20 10/6 10/13 10/20 11/3 11/10 11/17 11/24 12/1 12/1 10/28 10/20 11/11 11/18 11/11 11/18 11/11 11/18 11/11 11/18	n Division Play Philadelphia Jock Suther 5, T-1 St Chicago Cards at Washington New York Boston at Green Bay at Boston Washington at New York at Philadelphia at New York at Philadelphia A 1-4-1) Jim Leonar 8 St at Boston New York Washington at New York Washington at New York at Philadelphia Chicago Cards at Philadelphia Chicago Gards at Chicago Bears at Washington	0 oland (H ceelers 144 144 146 146 147 146 147 146 147 146 147 146 147 146 147 146 147 146 147 146 147 146 147 146 147 146 147 146 147 147 147 147 147 147 147 147 147 147	21 Opp. 7 14 17 7 7 17 7 7 10 117 COACH) Opp. 28 34 4 7 10 45 0 30 28 24	[W] [L] [L] [L] [L] [W] [L] [L] [W] [L] [L] [W] [L] [L] [W] [W] [W] [W] [W] [W] [W] [W] [W] [W
Easter 12/21 19/10 W- 5, L- 9/20 9/20 10/6 10/13 11/10 11/17 11/24 12/1 12/1 10/2 10/2 10/2 11/10 11/10 10/2 11/10 11/11 10/2 11/11 10/2 11/11 11/11 11/11 11/12	n Division Play Philadelphia Jock Suther 5, T-1 St Chicago Cards at Washington New York Boston at Green Bay at Boston Washington at New York at Philadelphia at New York at Philadelphia A 1-4-1) Jim Leonar 8 St at Boston New York Washington at New York Washington at New York at Philadelphia Chicago Cards at Philadelphia Chicago Gards at Chicago Bears at Washington	Color Colo	21 Opp. 7 14 17 7 7 17 7 10 117 COACH) Opp. 28 34 4 7 10 45 0 30 28	[W] [L] [L] [L] [L] [L] [L] [L] [L] [L] [L

1944	Walt Kiesl	ina and	1	
	Phil Handl			ES)
W- 0, L-	10 S	teelers	Орр.	
9/24	Cleveland	28	30	[L]
10/8	Green Bay	7	34	[L]
10/15	at Chicago Bear	s 7	34	[L]
10/22	at New York	0	23	[L]
10/29	at Washington	20	42	[L]
11/5	Detroit	6	27	[L]
11/12	at Detroit	7	21	[L]
11/19	Cleveland •	6	33	[L]
11/26	Green Bay •	20	35	[L]
12/3	Chicago Bears	7	49	[L]
(H O-6,	A 0-4)	108	328	
*0		0		
	bined with Chicago (e game played in Ch			
- nonne	e game piayeu iii on	iicagu		
1943	Walt Kiesl	ing and	1	
	Greasy Ne	ale (HEAD	COACH	IES)
W- 5. L-	4 T. 1 S	teelers	Орр.	
10/2	Brooklyn •	17	0	[W]
				[W]
10/2	Brooklyn •	17 28	0	
10/2 10/9	Brooklyn • New York •	17 28	0	[W]
10/2 10/9 10/17	Brooklyn • New York • at Chicago Bear at New York	17 28 s 21	0 14 48	[W]
10/2 10/9 10/17 10/24	Brooklyn • New York • at Chicago Bear	17 28 s 21 14	0 14 48 42	[W] [L]
10/2 10/9 10/17 10/24 10/31	Brooklyn New York at Chicago Bears at New York Chicago Cards	17 28 s 21 14 34	0 14 48 42 13	[W] [L] [L] [W]
10/2 10/9 10/17 10/24 10/31 11/7	Brooklyn New York at Chicago Bears at New York Chicago Cards Washington	17 28 s 21 14 34 14	0 14 48 42 13 14	[W] [L] [L] [W] [T]
10/2 10/9 10/17 10/24 10/31 11/7 11/14	Brooklyn New York at Chicago Bears at New York Chicago Cards Washington at Brooklyn	17 28 s 21 14 34 14 7	0 14 48 42 13 14	[W] [L] [W] [W] [T] [L]
10/2 10/9 10/17 10/24 10/31 11/7 11/14 11/21	Brooklyn • New York • at Chicago Bear at New York Chicago Cards Washington • at Brooklyn Detroit	17 28 s 21 14 34 14 7 35	0 14 48 42 13 14 13 34	[W] [L] [L] [W] [T] [L] [W]
10/2 10/9 10/17 10/24 10/31 11/7 11/14 11/21 11/28 12/5	Brooklyn • New York • at Chicago Bear at New York Chicago Cards Washington • at Brooklyn Detroit at Washington	17 28 s 21 14 34 14 7 35 27	0 14 48 42 13 14 13 34	[W] [L] [L] [W] [T] [L] [W] [W]
10/2 10/9 10/17 10/24 10/31 11/7 11/14 11/21 11/28 12/5 (H 4-1-1	Brooklyn • New York • at Chicago Bear at New York Chicago Cards Washington • at Brooklyn Detroit at Washington Green Bay • L, A 1-3]	17 28 s 21 14 34 14 7 35 27 28 225	0 14 48 42 13 14 13 34 14 38 230	[W] [L] [L] [W] [T] [L] [W] [W]
10/2 10/9 10/17 10/24 10/31 11/7 11/14 11/21 11/28 12/5 (H 4-1-1	Brooklyn New York at Chicago Bean at New York Chicago Cards Washington at Brooklyn Detroit at Washington Green Bay L.A.1-3]	17 28 s 21 14 34 14 7 35 27 28 225	14 48 42 13 14 13 34 14 38 230	[W] [L] [L] [W] [T] [L] [W] [W]
10/2 10/9 10/17 10/24 10/31 11/7 11/14 11/21 11/28 12/5 (H 4-1-:	Brooklyn • New York • at Chicago Bean at New York Chicago Cards Washington • at Brooklyn Detroit at Washington Green Bay • L, A 1-3] sined with Philadelp g game played in Phi	17 28 s 21 14 34 14 7 35 27 28 225 whia Eagle-	14 48 42 13 14 13 34 14 38 230	[W] [L] [L] [W] [T] [L] [W] [W] [L]
10/2 10/9 10/17 10/24 10/31 11/7 11/14 11/21 11/28 12/5 [H 4-1-: *Comb	Brooklyn • New York • at Chicago Bean at New York Chicago Cards Washington • at Brooklyn Detroit at Washington Green Bay • I, A 1-3 inied with Philadelp e game played in Ph	17 28 s 21 14 34 14 7 35 27 28 225 shia Eagle- iiladelphia	14 48 42 13 14 13 34 14 38 230	[W] [L] [L] [W] [T] [L] [W] [W] [L]
10/2 10/9 10/17 10/24 10/31 11/7 11/14 11/21 11/28 12/5 (H 4-1-: *Comt	Brooklyn • New York • at Chicago Bean at New York Chicago Cards Washington • at Brooklyn Detroit at Washington Green Bay • I, A 1-3 inied with Philadelp e game played in Ph	17 28 s 21 14 34 14 7 35 27 28 225 shia Eaglesiiladelphia ing (HEAI	0 14 48 42 13 14 13 34 14 38 230	[W] [L] [W] [T] [L] [W] [W] [L]
10/2 10/9 10/17 10/24 10/31 11/7 11/14 11/21 11/28 12/5 (H 4-1-: *Comb • Home W-7, L- 9/13	Brooklyn • New York • at Chicago Bean at New York Chicago Cards Washington • at Brooklyn Detroit at Washington Green Bay • L, A 1-3) inited with Philadelpp Walt Kiesl 4 S Philadelphia	17 28 s 21 14 34 14 7 35 27 28 225 shia Eagle: iiladelphia iing (HEAI	0 14 48 42 13 14 13 34 14 38 230 0 0pp. 24	[W] [L] [W] [T] [W] [W] [W] [H)
10/2 10/9 10/17 10/24 10/31 11/7 11/14 11/28 12/5 (H 4-1-: *Commle *Hommel *W-7,L- 9/13 9/20	Brooklyn New York at Chicago Bear at New York Chicago Cards Washington at Brooklyn Detroit at Washington Green Bay 1, A 1-3 and Washington be game played in Philadelphia at Washington at Washington at Washington at Washington	17 28 s 21 14 34 14 7 35 27 28 225 shia Eagle- siladelphia ing (HEAI	0 14 48 42 13 14 13 34 14 38 230 0 0pp. 24 24	[W] [L] [W] [T] [W] [W] [W] [W] [L]
10/2 10/9 10/17 10/24 10/31 11/7 11/14 11/21 12/5 (H 4-1-: *Comle *Home **Unit **Comle	Brooklyn • New York • at Chicago Bear at New York Chicago Cards Washington • at Brooklyn Detroit at Washington Green Bay • I, A 1-3 inde with Philadelp a game played in Philadelphia at Washington Philadelphia at Washington New York	17 28 s 21 14 34 14 7 35 27 28 225 shia Eaglesiladelphia ing (HEAI	0 14 48 42 13 14 13 34 14 38 230 0 0pp. 24 24 10	[W] [L] [W] [W] [L] [W] [W] [L] [W]
10/2 10/9 10/17 10/24 10/31 11/7 11/14 11/21 11/28 12/5 (H 4-1-1 *Comb *Comb *Hom* *V-7,L- 9/13 9/20 10/4	Brooklyn New York at Chicago Bear at New York Chicago Bear at New York Chicago Cards Washington Detroit at Washington Green Bay L. A.1-3) inined with Philadelp a game played in Philadelphia at Washington New York New York at Brooklyn	17 28 s 21 14 34 14 7 35 27 28 225 shia Eagle: iiladelphia ing (HEAI iteelers 14 14 13 7	0 14 48 42 13 14 13 34 14 38 230 0 0pp. 24 24	[W] [L] [W] [L] [W] [W] [L] [W] [W] [L] [W] [W] [W] [W] [W] [W] [W] [W] [W] [W
10/2 10/9 10/17 10/24 10/31 11/7 11/14 11/21 11/28 12/5 (H 4-1-: *Comm* *Comm* 9/13 9/20 10/4 10/11	Brooklyn • New York • at Chicago Bear at New York Chicago Cards Washington • at Brooklyn Detroit at Washington Green Bay • I, A 1-3 inde with Philadelp a game played in Philadelphia at Washington Philadelphia at Washington New York	17 28 s 21 14 34 14 7 35 27 28 225 shia Eaglesiladelphia ing (HEAI	0 14 48 42 13 14 13 34 14 38 230 0 0pp. 24 24 10	[W] [L] [W] [W] [L] [W] [W] [L] [W]
10/2 10/9 10/17 10/24 10/31 11/7 11/14 11/21 11/28 12/5 (H 4-1-: *Comm Home 1941 W- 7, L- 9/13 9/20 10/4 10/11 10/18	Brooklyn New York at Chicago Bear at New York Chicago Cards Washington at Brooklyn Detroit at Washington Green Bay 1, A 1-3 and Washington agame played in Philadelphia at Washington New York at Brooklyn at Philadelphia Washington Washington Washington	17 28 s 21 14 34 14 7 35 27 28 225 chia Eagle ciladelphia ing (HEAI 13 7 14 13 7 14	0 14 48 42 13 14 13 34 14 38 230 0 0 0	[W] [L] [W] [L] [W] [W] [L] [W] [W] [L] [W] [W] [W] [W] [W] [W] [W] [W] [W] [W
10/2 10/9 10/17 10/24 10/31 11/7 11/14 11/21 11/28 12/5 (H 4-1-: *Comm* *Comm* 9/13 9/20 10/4 10/11	Brooklyn • New York • at Chicago Bean at New York Chicago Cards Washington • at Brooklyn Detroit at Washington Green Bay • L, A 1-3) wath Philadelphia at Washington Wath Kiesil Philadelphia at Washington New York at Brooklyn at Philadelphia	17 28 s 21 14 34 14 7 35 27 28 225 shiia Eagle: iiladelphia iing (HEAI iteelers 14 14 13 7 14	0 14 48 42 13 14 13 34 14 38 230 0 0pp. 24 24 10 0	[W] [L] [L] [W] [T] [L] [W] [W] [L]

Walt Kiesling (HEAD COACH)						
W- 7, L-	W- 7, L- 4 Steelers Opp.					
9/13	Philadelphia	14	24	[L]		
9/20	at Washington	14	24	[L]		
10/4	New York	13	10	[W]		
10/11	at Brooklyn	7	0	[W]		
10/18	at Philadelphia	a 14	0	[W]		
10/25	Washington	0	14	[L]		
11/1	at New York	17	9	[W]		
11/8	at Detroit	35	7	[W]		
11/22	Chicago Cards	19	3	[W]		
11/29	Brooklyn	13	0	[W]		
12/6	at Green Bay	21	24	[L]		
(H 3-2,	A 4-2)	167	119			

Burt Bell, Aldo Donelli,						
Walt Kiesling (HEAD COACHES)						
W- 1, L- 9, T- 1 Steelers Opp.						
9/7	at Cleveland	14	17	[L]		
9/21	Philadelphia	7	10	[L]		
10/5	New York	10	37	[L]		
10/12	Washington	20	24	[L]		
10/19	at New York	7	28	[L]		
10/26	at Chicago Bea	rs 7	34	[L]		
11/2	at Washington	3	23	[L]		
11/9	at Philadelphia	. 7	7	[T]		
11/16	Brooklyn	14	7	[W]		
11/23	Green Bay	7	54	[L]		
11/30	at Brooklyn	7	35	[L]		
(H 1-4,	A 0-5-1)	103	276			

81 YEARS with the Steelers

Walt Kiesling (HEAD COACH)					
W- 2, L- 7, T- 2 Steelers Opp.					
9/8	Chicago Cards	7	7	[T]	
9/15	New York	10	10	[T]	
9/22	at Detroit	10	7	[W]	
9/29	Brooklyn	3	10	[L]	
10/6	Washington	10	40	[L]	
10/13	at Brooklyn	0	21	[L]	
10/20	at New York	0	12	[L]	
10/27	at Green Bay	3	24	[L]	
11/3	at Washingtor	10	37	[L]	
11/10	Philadelphia	7	3	[W]	
11/28	at Philadelphi	a 0	7	[L]	
(H 1-2-2, A 1-5) 60 178					
1020 W-4 V:!:					

Walt Kiesling and Johnny "Blood" McNally (HEAD COACH)

W- 1, L-	9, T- 1	Steelers	Орр.	
9/14	at Brooklyn	7	12	[L]
9/24	Chicago Cards	0	10	[L]
10/2	Chicago Bears	0	32	[L]
10/8	New York	7	14	[L]
10/15	at Washington	14	44	[L]
10/22	Washington	14	21	[L]
10/29	at Cleveland	14	14	[T]
11/5	at Brooklyn	13	17	[L]
11/19	at New York	7	23	[L]
11/23	at Philadelphia	a 14	17	[L]
11/26	Philadelphia	24	12	[W]
(H 1-4,	A 0-5-1)	114	216	

Johnny "Blood" McNally (HEAD COACH)

W- 2, L-	9	Steelers	Орр.	
9/9	at Detroit	7	16	[L]
9/11	New York	14	27	[L]
9/16	at Philadelphia	a 7	27	[L]
9/23	at Brooklyn	17	3	[W]
10/3	at New York	13	10	[W]
10/9	Brooklyn	7	17	[L]
10/23	at Green Bay	0	20	[L]
11/6	Washington	0	7	[L]
11/20	at Philadelphia	a 7	14	[L]
11/27	at Washington	0	15	[L]
12/4	at Cleveland	7	13	[L]
(H O-3,	A 2-6)	79	169	

Johnny "Blood" McNally (HEAD COACH)

W- 4, L-	7	Steelers	Орр.	
9/5	Philadelphia	27	14	[W]
9/19	at Brooklyn	21	0	[W]
9/26	New York	7	10	[L]
10/4	Chicago Bears	0	7	[L]
10/10	at Detroit	3	7	[L]
10/17	at Washington	20	34	[L]
10/24	Chicago Cubs	7	13	[L]
10/31	Philadelphia	16	7	[W]
11/7	at New York	0	17	[L]
11/14	Washington	21	13	[W]
11/21	Brooklyn	0	23	[L]
(H 3-4,	A 1-3)	122	145	

1936	Joe Bach	(HEAD COA	CH)	
W- 6, L-	6	Steelers	Орр.	
9/13	Boston	10	0	[W]
9/23	at Brooklyn	10	6	[W]
9/27	New York	10	7	[W]
10/4	Chicago Bears	9	27	[L]
10/14	Philadelphia	17	0	[W]
10/18	at Chicago Bea	ars 6	26	[L]
10/25	at Green Bay	10	42	[L]
11/1	Brooklyn	10	7	[W]
11/5	at Philadelphia	a 6	0	[W]
11/8	at Detroit	3	28	[L]
11/15	at Chicago Car	ds 6	14	[L]
11/29	at Boston	0	30	[L]
(H 4-1, A 2-5) 97 187				
100				

1935	Joe Bach	(HEAD COAC	H)	
W- 4, L-	8	Steelers	Орр.	
9/13	at Philadelphia	17	7	[W]
9/22	New York	7	42	[L]
9/29	Chicago Bears	7	23	[L]
10/6	at Green Bay	0	27	[L]
10/9	Philadelphia	6	17	[L]
10/20	Chicago Cards	17	13	[W]
10/27	Boston	6	0	[W]
11/3	Brooklyn	7	13	[L]
11/10	at Brooklyn	16	7	[W]
11/24	Green Bay	14	34	[L]
12/1	at Boston	3	13	[L]
12/8	at New York	0	13	[L]
(H 2-5,	A 2-3)	100	209	

	Luby DiMeolo (HEAD COACH)				
1	W- 2, L-	10	Steelers	Орр.	
	9/9	Cincinnati	13	0	[W]
	9/16	Boston	0	7	[L]
	9/26	Philadelphia	0	17	[L]
	10/3	New York	12	14	[L]
	10/7	at Philadelphia	a 9	7	[W]
	10/10	Chicago Bears	0	28	[L]
	10/14	at Boston	0	39	[L]
	10/21	at New York	7	17	[L]
	10/28	at Brooklyn	3	21	[L]
	11/4	at Detroit	7	40	[L]
	11/11	at St. Louis	0	6	[L]
	11/18	Brooklyn	0	10	[L]
	(H 1-5,	A 1-5)	51	206	

1988 Jap Douds (HEAD COACH)					
W- 3, L-	6, T- 2 St	eelers	Орр.		
9/20	New York	2	23		
9/27	Chicago Cardinal	c 14	13		

,-	-,		-LL.	
9/20	New York	2	23	[L]
9/27	Chicago Cardinals	14	13	[W]
10/4	Boston	6	21	[L]
10/11	Cincinnati	17	0	[W]
10/15	at Green Bay	0	47	[L]
10/22	at Cincinnati	0	0	[T]
10/29	at Boston	16	14	[W]
11/5	at Brooklyn	3	3	[T]
11/12	Brooklyn	0	32	[L]
11/19	at Philadelphia	6	25	[L]
12/3	at New York	3	27	[L]
(H 2-3,	A 1-3-2)	67	205	

Sta	olore E	Placement (1970-2013)
Year	Record	Finish
1970	5-9	3rd in AFC Central
1971	6-8	2nd in AFC Central
1972	11-3	AFC Central Champion (1)
1973	10-4	2nd in AFC Central*
1974	10-3-1	AFC Central Champion (2)
1975	12-2	AFC Central Champion (3)
1976	10-4	AFC Central Champion (4)
1977	9-5	AFC Central Champion (5)
1978	14-2	AFC Central Champion (6)
1979	12-4	AFC Central Champion (7)
1980	9-7	3rd in AFC Central
1981	8-8	2nd in AFC Central
1982	6-3	4th in AFC Tournament*
1983	10-6	AFC Central Champion (8)
1984	9-7	AFC Central Champion (9)
1985	7-9	3rd in AFC Central
1986	6-10	3rd in AFC Central
1987	8-7	3rd in AFC Central
1988	5-11	4th in AFC Central
1989	9-7	3rd in AFC Central *
1990	9-7	3rd in AFC Central
1991	7-9	2nd in AFC Central
1992	11-5	AFC Central Champion (10)
1993	9-7	2nd in AFC Central*
1994	12-4	AFC Central Champion (11)
1995 1996	11-5 10-6	AFC Central Champion (12)
1996	11-5	AFC Central Champion (13) AFC Central Champion (14)
1998	7-9	3rd in AFC Central
1999	6-10	4th in AFC Central
2000	9-7	3rd in AFC Central
2001	13-3	AFC Central Champion (15)
2002	10-5-1	AFC North Champion (16)
2003	6-10	3rd in AFC North
2004	15-1	AFC North Champion (17)
2005	11-5	2nd in AFC North*
2006	8-8	T-2nd in AFC North
2007	10-6	AFC North Champion (18)
2008	12-4	AFC North Champion (19)
2009	9-7	T-2nd in AFC North
2010	12-4	AFC North Champion (20)
2011	12-4	T-1st in AFC North*
2012	8-8	3rd in AFC North
2013	8-8	2nd in AFC North

^{*} Earned Wild Card playoff berth (#) = Number of Division Titles

FOOTBALL STAFF

Philadelphia

At Carolina

27 13 (W)

19

3 (W)

STEELERS Preseason Results



Record: 0-4

Steelers Opp.

13 21 (L)

2006

At Arizona

2013 Record:			
	Steelers	Орр.	
N.Y. Giants	13	18	(L)
At Washington	13	24	(L)
Kansas City (ot)	20	26	(L)
At Carolina	10	25	(L)
2012 Record:	3-1		
	Steelers	Орр.	
At Philadelphia	23	24	(L)
Indianapolis	26	24	(W)
At Buffalo	38	7	(W)
Carolina	17	16	(W)
2011 Record:	3-1		
	Steelers	Орр.	
At Washington	7	16	(L)
Philadelphia	24	14	(W)
Atlanta	34	16	(W)
At Carolina	33	17	(W)
2010 Record:	3-1		
	Steelers	Орр.	
Detroit	23	7	(W)
At N.Y. Giants	24	17	(W)
At Denver	17	34	(L)
Carolina	19	3	(W)
2009 Record:	3-1		
	Steelers	Орр.	
Arizona	20	10	(W)
At Washington	13	17	(L)
Buffalo	17	0	(W)
At Carolina	21	10	(W
2008 Record:	3-1		
	Steelers	Орр.	
Philadelphia	16	10	(W)
Buffalo (at Toronto)	21	24	(L)
At Minnesota	12	10	(W)
Carolina	19	16	(W)
2007 Record:	4-1		
	Steelers	Орр.	
New Orleans (at Canto	•	7	(W)
Green Bay	9	13	(L)
At Washington	12	10	(W)

	13	21	(L)
Minnesota	10	17	(L)
At Philadelphia	7	16	(L)
Carolina	13	15	(L)
Caronna	13	12	(L)
2005 Record:	9.1		
Action Records			
	Steelers	Орр.	
Philadelphia	38	31	(W)
Miami	17	3	(W)
At Washington	10	17	(L)
At Carolina	21	17	(W)
			(,
2004 Record:	2-2		
	Steelers	0	
		0рр.	(,)
At Detroit	21	27	(L)
Houston	38	3	(W)
At Philadelphia	27	21	(W)
Carolina	13	16	(L)
			• • •
2003 Record: .	1-3		
	Steelers	Орр.	
At Detroit	13	26	(L)
Philadelphia	16	21	(L)
Dallas	15	14	(W)
At Carolina	14	21	(L)
anna Becerde	2-2		
2002 Record:			
	Steelers	Орр.	
Record: N.Y. Jets		Орр . 16	(L)
N.Y. Jets	Steelers		(L) (L)
	Steelers 6	16	(L)
N.Y. Jets At Washington At Detroit	Steelers 6 34 34	16 35 22	(L) (W)
N.Y. Jets At Washington	Steelers 6 34	16 35	(L)
N.Y. Jets At Washington At Detroit	6 34 34 17	16 35 22	(L) (W)
N.Y. Jets At Washington At Detroit Minnesota	Steelers 6 34 34 17 3-1	16 35 22 14	(L) (W)
N.Y. Jets At Washington At Detroit Minnesota 2001 Record:	\$teelers 6 34 34 17 3-1 \$Steelers	16 35 22 14 Opp.	(L) (W) (W)
N.Y. Jets At Washington At Detroit Minnesota 2001 Record:	\$teelers 6 34 34 17 3-1 \$teelers 17	16 35 22 14 Opp. 16	(L) (W) (W)
N.Y. Jets At Washington At Detroit Minnesota 2001 Record: At Atlanta At Minnesota	Steelers 6 34 34 17 3-1 Steelers 17 10	16 35 22 14 Opp. 16 24	(L) (W) (W)
N.Y. Jets At Washington At Detroit Minnesota 2001 Record: At Atlanta At Minnesota Detroit	Steelers 6 34 34 17 3-1 Steelers 17 10 20	16 35 22 14 Opp. 16	(L) (W) (W) (W) (L) (W)
N.Y. Jets At Washington At Detroit Minnesota 2001 Record: At Atlanta At Minnesota	Steelers 6 34 34 17 3-1 Steelers 17 10	16 35 22 14 Opp. 16 24	(L) (W) (W)
N.Y. Jets At Washington At Detroit Minnesota 2001 Record: At Atlanta At Minnesota Detroit Buffalo	Steelers 6 34 34 17 3-1 Steelers 17 10 20 20	16 35 22 14 Opp. 16 24 7	(L) (W) (W) (W) (L) (W)
N.Y. Jets At Washington At Detroit Minnesota 2001 Record: At Atlanta At Minnesota Detroit	Steelers 6 34 34 17 3-1 Steelers 17 10 20 20	16 35 22 14 Opp. 16 24 7	(L) (W) (W) (W) (L) (W)
N.Y. Jets At Washington At Detroit Minnesota 2001 Record: At Atlanta At Minnesota Detroit Buffalo	Steelers 6 34 34 17 3-1 Steelers 17 10 20 20	16 35 22 14 Opp. 16 24 7	(L) (W) (W) (W) (L) (W)
N.Y. Jets At Washington At Detroit Minnesota 2001 Record: At Atlanta At Minnesota Detroit Buffalo	Steelers 6 34 34 17 3-1 Steelers 17 10 20 20 3-2	16 35 22 14 Opp. 16 24 7	(L) (W) (W) (L) (W) (W)
N.Y. Jets At Washington At Detroit Minnesota 2001 Record: At Atlanta At Minnesota Detroit Buffalo 2000 Record: At Dallas	Steelers 6 34 34 17 3-1 Steelers 17 10 20 20 Steelers 38	16 35 22 14 Opp. 16 24 7 0 Opp.	(L) (W) (W) (L) (W) (W)
N.Y. Jets At Washington At Detroit Minnesota 2001 Record: At Atlanta At Minnesota Detroit Buffalo 2000 Record: At Dallas Miami	Steelers 6 34 34 17 3-1 Steelers 17 10 20 20 Steelers 38 13	16 35 22 14 Opp. 16 24 7 0 Opp. 10 10	(L) (W) (W) (L) (W) (W) (W)
N.Y. Jets At Washington At Detroit Minnesota 2001 Record: At Atlanta At Minnesota Detroit Buffalo 2000 Record: At Dallas At Dallas Miami Carolina	Steelers 6 34 34 17 3-1 Steelers 17 10 20 20 3-2 Steelers 38 13 13 13	16 35 22 14 Opp. 16 24 7 0 Opp. 10 10	(L) (W) (W) (L) (W) (W) (W) (W)
N.Y. Jets At Washington At Detroit Minnesota 2001 Record: At Atlanta At Minnesota Detroit Buffalo At Dallas Miami Indianapolis (at Mexica)	Steelers 6 34 34 17 3-1 Steelers 17 10 20 20 Steelers 38 13 13 20 City) 23	16 35 22 14 0pp. 16 24 7 0 0pp. 10 10 0 24	(W) (W) (L) (W) (W) (W) (W) (W) (L)
N.Y. Jets At Washington At Detroit Minnesota 2001 Record: At Atlanta At Minnesota Detroit Buffalo 2000 Record: At Dallas At Dallas Miami Carolina	Steelers 6 34 34 17 3-1 Steelers 17 10 20 20 3-2 Steelers 38 13 13 13	16 35 22 14 Opp. 16 24 7 0 Opp. 10 10	(L) (W) (W) (L) (W) (W) (W) (W)
N.Y. Jets At Washington At Detroit Minnesota 2001 Record: At Atlanta At Minnesota Detroit Buffalo At Dallas Miami Indianapolis (at Mexica)	Steelers 6 34 34 17 3-1 Steelers 17 10 20 20 Steelers 38 13 13 20 City) 23	16 35 22 14 0pp. 16 24 7 0 0pp. 10 10 0 24	(W) (W) (L) (W) (W) (W) (W) (W) (L)

At Carollia	13	20
Washington	14	27
At Buffalo	14	16
1998 Record: 3-2	?	
Ste	elers	Орр.
Tampa Bay (at Canton)	6	30
Buffalo	24	13
At Philadelphia	17	21
Atlanta (at Morgantown)	28	22
Carolina	38	24
1997 Record: 5-0)	
Ste	elers	Орр.
Chicago (at Dublin)	30	17
At Kansas City	28	14
Philadelphia	42	26
Detroit	28	20
At Carolina	27	19
1996 Record: 2-3	}	
Ste	elers	Орр.
San Diego (at Tokyo)	elers 10	Орр. 20
	10 16	20 10
San Diego <i>(at Tokyo)</i> St. Louis At Green Bay	10 16 17	20 10 24
San Diego (at Tokyo) St. Louis	10 16 17 13	20 10 24 3
San Diego <i>(at Tokyo)</i> St. Louis At Green Bay	10 16 17	20 10 24
San Diego <i>(at Tokyo)</i> St. Louis At Green Bay Tampa Bay	10 16 17 13 19	20 10 24 3
San Diego (at Tokyo) St. Louis At Green Bay Tampa Bay At Philadelphia	10 16 17 13 19	20 10 24 3
San Diego (at Tokyo) St. Louis At Green Bay Tampa Bay At Philadelphia	10 16 17 13 19 elers 31	20 10 24 3 20
San Diego (at Tokyo) St. Louis At Green Bay Tampa Bay At Philadelphia 1995 Record: 1-3 Ste At Buffalo Green Bay	10 16 17 13 19	20 10 24 3 20
San Diego (at Tokyo) St. Louis At Green Bay Tampa Bay At Philadelphia 1995 Record: 1-3 Ste At Buffalo Green Bay At Tampa Bay	10 16 17 13 19 elers 31	20 10 24 3 20 Opp.
San Diego (at Tokyo) St. Louis At Green Bay Tampa Bay At Philadelphia 1995 Record: 1-3 Ste At Buffalo Green Bay	10 16 17 13 19 elers 31	20 10 24 3 20 Opp. 10 36
San Diego (at Tokyo) St. Louis At Green Bay Tampa Bay At Philadelphia 1995 Record: 1-3 Ste At Buffalo Green Bay At Tampa Bay	10 16 17 13 19 elers 31 13 7 6	20 10 24 3 20 Opp. 10 36 20
San Diego (at Tokyo) St. Louis At Green Bay Tampa Bay At Philadelphia 1995 Record: 1-3 Ste At Buffalo Green Bay At Tampa Bay Philadelphia	10 16 17 13 19 ellers 31 13 7 6	20 10 24 3 20 Opp. 10 36 20 16
San Diego (at Tokyo) St. Louis At Green Bay Tampa Bay At Philadelphia 1995 Record: 1-3 Ste At Buffalo Green Bay At Tampa Bay Philadelphia 1994 Record: 1-3 Ste At Miami	10 16 17 13 19 ellers 31 13 7 6	20 10 24 3 20 Opp. 10 36 20 16
San Diego (at Tokyo) St. Louis At Green Bay Tampa Bay At Philadelphia 1995 Record: 1-3 Ste At Buffalo Green Bay At Tampa Bay Philadelphia 1994 Record: 1-3 Ste At Miami L.A. Raiders	10 16 17 13 19 selers 31 13 7 6	20 10 24 3 20 0pp. 10 36 20 16
San Diego (at Tokyo) St. Louis At Green Bay Tampa Bay At Philadelphia 1995 Record: 1-3 Ste At Buffalo Green Bay At Tampa Bay Philadelphia 1994 Record: 1-3 Ste At Miami	10 16 17 13 19 ellers 31 13 7 6	20 10 24 3 20 Opp. 10 36 20 16

1999 Record: 1-3

Chicago

At Carolina

Steelers Opp.

13 20 (L) 14 27 (L)

30 23 (W)

16 (L)

17 (W) 14 (W) 26 (W) 20 (W) 19 (W)

20 (L) 10 (W)

24 (L) 3 (W) 20 (L)

10 (W) 36 (L) 20 (L) 16 (L)

24 (L) 17 (W) 17 (L)

22 (L)

30 (L) 13 (W) 21 (L) 22 (W) 24 (W)

1993 Record: 2-3

STEELERS Preseason Results

1992 Record: 2-2				1982 Record: 4-0				1973 Record: 4-2		
Stee	lers	Opp.			elers	Орр.		Steelers	Орр.	
Philadelphia	33	35	(L)	New England (at Knoxville)	24	20	(W)	Baltimore 34		
At New Orleans	0	26	(L)	At N.Y. Giants	13	10	(W)	Minnesota (at Bloomington)		
At Chicago	28	17	(W)	Baltimore	37	15	(W)	Philadelphia 17		•
N.Y. Giants	24	3	(W)	Philadelphia	27	24	(W)	at N.Y. Giants 24		
1991 Record: 2-2				1981 Record: 2-2				At Green Bay 30 Atlanta 19		
Stee		Орр.		Stee	elers	Орр.		1972 Record: 4-1-1		·
Washington	16	7	(W)	At Cleveland	35	31	(W)			
At Minnesota	24	34	(L)	At Philadelphia	20	36	(L)	NV Ciente Steelers		
At Philadelphia	20	21	(L)	At Dallas	14	24	(L)	N.Y. Giants 28 N.Y. Jets (at Seattle) 28		
At Detroit	16	3	(W)	N.Y. Giants	31	6	(W)	At Atlanta 3:		
1990 Record: 2-2				1980 Record: 3-1				Baltimore (at Tampa) 13		
Stee	lare	Орр.		Ster	elers	Орр.		New Orleans (at Memphis) 56		
New England (at Montreal)	30	14	(W)	At N.Y. Giants	13	0	(W)	Washington 10		•
At Washington	24	27	(L)	At Atlanta	17	14	(W)			
At Dallas	9	20	(L)	N.Y. Jets	13	20	(L)	1971 Record: 3-2		
Philadelphia	20	10	(W)	At Dallas	31	10	(W)	Steelers	Орр.	
•				1979 Record: 3-1				At Green Bay 16		
1989 Record: 2-2								At Cincinnati 13		
Stee		Орр.			elers		6.0	Minnesota 2:		
Washington	14	21	(L)	At Buffalo	15	7	(W)	N.Y. Jets (at Cleveland) 35		- 1
At Cleveland	24	21	(W)	N.Y. Giants At N.Y. Jets	10 27	3 14	(W)	At N.Y. Giants 20) 3	(V
At Philadelphia	14	38	(L)	At Dallas	14	16	(W) (L)	1970 Record: 4-1		
At N.Y. Giants	13	10	(W)		17	10	(-)	Steelers	Орр.	
1988 Record: 3-1				1978 Record: 2-2				Miami (at Jacksonville) 10	16	(
Stee	lers	Орр.			elers	Орр.		Minnesota (at Bloomington) 20	13	(۱
At Washington	44	31	(W)	At Baltimore	22	10	(W)	N.Y. Giants 2:	. 6	()
Philadelphia	21	16	(W)	Atlanta	13	7	(W)	Boston (at Shreveport) 3:	. 3	(۷
At N.Y. Giants	17	28	(L)	At N.Y. Giants	6	13	(L)	At Oakland 20) 6	(V
At New Orleans	31	28	(W)	At Dallas	13	16	(L)	1969 Record: 2-3		
1987 Record: 0-4				1977 Record: 3-3				Steelers	Орр.	
Stee	lers	Орр.			elers	Opp.	(m)	St. Louis (at Norfolk) 12		
At Washington	17	23	(L)	Buffalo At Kansas City	28	24	(W)	New Orleans (at Baton Rouge) 34		
At Chicago	14	50	(L)	At N.Y. Jets	26	13	(L) (W)	Cincinnati 13		
At New Orleans	28	31	(L)	At New England	10	13	(L)	At Green Bay 19		
N.Y. Giants	20	26	(L)	Philadelphia	21	13	(W)	N.Y. Giants (at Montreal) 17	' 13	(۷
1986 Record: 1-3				At Dallas	0	30	(L)	1968 Record: 1-4		
Stee	lers	Орр.		1976 Record: 5-2				Steelers		
Chicago	13	23	(L)	Ster	elers	Орр.		At St. Louis		
At Washington (ot)	24	27	(L)	All Stars (at Chicago)	24	0	(W)	At San Diego 36		
At Dallas	41	28	(W)	At New Orleans	24	14	(W)	Cincinnati (at Morgantown)		
At N.Y. Giants	3	17	(L)	At Philadelphia	14	7	(W)	Green Bay (at Milwaukee) 17		- 1
1985 Record: 1-3				At Washington	27	7	(W)	Washington (at Norfolk) 17	24	. (
	lere	Орр.		N.Y. Giants	0	17	(L)	1967 Record: 2-3		
At Tampa Bay	42	27	(W)	At Dallas	10	20	(L)	Steelers	Орр.	
Minnesota (at Minneapolis)		41	(L)	N.Y. Jets	41	6	(W)	At Green Bay 20		
At St. Louis	6	14	(L)	1975 Record: 3-4				New Orleans (at Baton Rouge) 17		
N.Y. Giants	14	24	(L)		elers	0		St. Louis (at Nashville) 24		(V
				All Stars (at Chicago)	21	14	(W)	At San Diego 16	7	· (V
1984 Record: 3-1				Philadelphia	14	17	(VV)	Washington (at Norfolk) 10	16	(
Stee	lers	Орр.		Oakland (at Berkley)	21	24	(L)	1000 December 1 //		_
At Cleveland	31	14	(W)	At Baltimore	31	10	(W)	1966 Record: 1-4		
Philadelphia	20	17	(W)	N.Y. Giants (at Princeton)	7	24	(L)	Steelers		
At Dallas	20	10		New Orleans	24	13	(W)	N.Y. Giants (at Ithaca) 14		
at N.Y. Giants	9	16	(L)	At Dallas	16	17	(L)	Minnesota (at Portland) San Francisco (at Portland) 34		
1988 Record: 4-1				1974 Record: 6-0				At Green Bay		•
	lers	Орр.			olo	0=-		Cleveland (at Birmingham) 10		
New Orleans (at Canton)	27		(W)	At New Orleans	elers 26	Opp .	(W)			- (
					20			1965 Record: 0-5		
New England (at Knoxville)	27	16	IWI	Chicago	50	21	IWI			
	27 13		(W) (L)	Chicago At Philadelphia (ot)	50 33	21 30	(W)	Steelers	Орр.	
N.Y. Giants		16 22 7	(L)	Chicago At Philadelphia (ot) N.Y. Giants	50 33 17	21 30 7	(W)	Steelers Minnesota (at Atlanta) 2:		
N.Y. Giants At Dallas	13	22 7	(L) (W)	At Philadelphia (ot) N.Y. Giants	33	30	(W) (W)	Steelers Minnesota (at Atlanta) 2: N.Y. Giants (at New Haven) 3:	31	(
New England (at Knoxville) N.Y. Giants At Dallas At Philadelphia	13 24	22 7	(L)	At Philadelphia (ot)	33 17	30 7 19	(W)	Steelers Minnesota (at Atlanta) 2:	31 16 38	(

San Francisco (at Providence) 9 Cleveland (at Akron) 16

(L) (L)

23 28



🐋 ARIZONA CARDINALS

Steele	ers won <mark>34</mark>	, lost <mark>23</mark> , ti	ed 3 (Ho	me: 21-8-1	, Road: 12-15	5-2, Neutral: 1-	0)				
	STEELERS	CARDINALS			STEELERS	CARDINALS			STEELERS	CARDINALS	
1933	14	13	[W]	1955 h	14	7	[W]	1965 h	7	20	[L]
1935 h	17	13	[W]	1955	13	27	[L]	1965	17	21	[L]
1936	6	14	[L]	1956 h	14	7	[W]	1966 h	30	9	[W]
1937 h	7	13	[L]	1956	27	38	[L]	1966	3	6	[L]
1939 h	0	10	[L]	1957 h	29	20	[W]	1967 h	14	28	[L]
1940 h	7	7	[T]	1957	27	2	[W]	1967	14	14	[T]
1942 h	19	3	[W]	1958	27	20	[W]	1968	28	28	[T]
1943 h	34	13	[W]	1958 h	38	21	[W]	1968 h	10	20	[L]
1945 h	23	0	[W]	1959	24	45	[L]	1969 h	14	27	[L]
1946 h	14	7	[W]	1959 h	35	20	[W]	1969	10	47	[L]
1948 h	7	24	[L]	1960 h	27	14	[W]	1972	25	19	[W]
1950	28	17	[W]	1960	7	38	[L]	1979	24	21	[W]
1950 h	28	7	[W]	1961 h	30	27	[W]	1985 h	23	10	[W]
1951	28	14	[W]	1961	0	20	[L]	1988	14	31	[L]
1952	34	28	[W]	1962	26	17	[W]	1994	17	20	ot[L]
1952 h	17	14	[W]	1962 h	19	7	[W]	1997	26	20	ot[W]
1953 h	31	28	[W]	1963 h	23	10	[W]	2003 h	28	15	[W]
1953	21	17	[W]	1963	23	24	[L]	2007	14	21	(L)
1954	14	17	[L]	1964	30	34	[L]	2008 •	27	23	[W]
1954 h	20	17	[W]	1964 h	20	21	[L]	2011	32	20	(W)

Franchise moved from Chicago to St. Louis after 1959 season. Franchise moved from St. Louis to Phoenix after 1987 season.



ATLANTA FALCONS

Steel	Steelers won 12, lost 2, tied 1 (Home: 6-0-1, Road: 6-2)												
	STEELERS	FALCONS			STEELERS	FALCONS			STEELERS	FALCONS			
1966	57	33	[W]	1981	34	20	[W]	1996	20	17	[W]		
1968	41	21	[W]	1984 h	35	10	[W]	1999 h	13	9	[W]		
1970	16	27	[L]	1987	28	12	[W]	2002 h	34	34	ot[T]		
1974 h	24	17	[W]	1990 h	21	9	[W]	2006	38	41	ot[L]		
1978 h	31	7	[W]	1993	45	17	[W]	2010 h	15	9	ot(W)		



BALTIMORE RAVENS

Steele	rs won <mark>23</mark> ,	lost 16 (Ho	me: 14-7	, Road: 9-9))						
	STEELERS	RAVENS			STEELERS	RAVENS		S	TEELERS	RAVENS	
1996 h	31	17	[W]	2002	31	18	[W]	2008	13	9	[W]
1996	17	31	[L]	2002 h	34	31	[W]	2008 h	23	14	[W]
1997	42	34	[W]	2003 h	34	15	[W]	2009	17	20	ot(L)
1997 h	37	0	[W]	2003	10	13	ot[L]	2009h	23	20	(W)
1998	20	13	[W]	2004	13	30	[L]	2010 h	14	17	(L)
1998 h	16	6	[W]	2004 h	20	7	[W]	2010	13	10	(W)
1999	23	20	[W]	2005 h	20	19	[W]	2010 h •	31	24	(W)
1999 h	24	31	[L]	2005	13	16	ot[L]	2011	7	35	(L)
2000 h	0	16	[L]	2006	0	27	[L]	2011 h	20	23	(L)
2000	9	6	[W]	2006 h	7	31	[L]	2012 h	10	13	(L)
2001 h	10	13	[L]	2007 h	38	7	(W)	2012	23	20	(W)
2001	26	21	[W]	2007	21	27	(L)	2013 h	19	16	(W)
2001 h	27	10	[W]	2008 h	23	20	ot[W]	2013	20	22	(L)



BUFFALO BILLS

Steeler	s won <mark>15</mark> ,	lost <mark>9</mark> (Hor	ne: 10-2,	Road: 5-7)							
S	TEELERS	BILLS			STEELERS	BILLS		S.	TEELERS	BILLS	
1970 h	23	10	[W]	1985 h	30	24	[W]	1995 h •	40	21	[W]
1972	38	21	[W]	1986	12	16	[L]	1996 h	24	6	[W]
1974 h •	32	14	[W]	1988	28	36	[L]	1999	21	24	[L]
1975 h	21	30	[L]	1991	34	52	[L]	2001	20	3	[W]
1978	28	17	[W]	1992	20	28	[L]	2004	29	24	[W]
1979 h	28	0	[W]	1992 h	3	24	[L]	2007 h	26	3	[W]
1980	13	28	[L]	1993 h	23	0	[W]	2010	19	16	ot(W)
1002	n	12	fi 1	1001 h	22	10	[14/]	2012 h	22	10	[14/]

Playoff Bowl
 Playoff Game
 AFC Championship Game
 Super Bowl



CAROLINA PANTHERS

Steel	ers won <mark>4</mark> , I	lost 1 (Home:	3-0, Roa	id: 1-1)							
	STEELERS	PANTHERS			STEELERS	PANTHERS			STEELERS	PANTHERS	
1996	14	18	[L]	1999 h	30	20	[W]	2006	37	3	[W]
				2002 h	30	14	[W]	2010 h	27	3	(W)



🤼 CHICAGO BEARS

Steel	ers won <mark>7</mark> , l	ost <mark>21</mark> , tied	1 (Home	e: 6-9-1, Ro	ad: 1-12)						
	STEELERS	BEARS			STEELERS	BEARS			STEELERS	BEARS	
1934 h	0	28	[L]	1944 h	7	49	[L]	1971	15	17	[L]
1935 h	7	23	[L]	1945 h	7	28	[L]	1975 h	34	3	[W]
1936 h	9	27	[L]	1947	7	49	[L]	1980 h	38	3	[W]
1936	6	26	[L]	1949	21	30	[L]	1986	10	13	ot[L]
1937 h	0	7	[L]	1958 h	24	10	[W]	1989 h	0	20	[L]
1939 h	0	32	[L]	1959	21	27	[L]	1992	6	30	[L]
1941	7	34	[L]	1963 h	17	17	[T]	1995	37	34	ot[W]
1943	21	48	[L]	1967 h	41	13	[W]	1998 h	17	12	[W]
1944	7	34	[L]	1969	7	38	[L]	2005 h	21	9	[W]
								2009	14	17	(L)
	CINCINN	IATT REN	GAIS					2013 h	23	40	[L]



Steele	rs won <mark>54</mark>	, lost <mark>34</mark> (H	ome: 29-	15, Road: 25	-19)						
	STEELERS	BENGALS			STEELERS	BENGALS			STEELERS	BENGALS	5
1970 h	21	10	[W]	1985 h	24	37	[L]	1999 h	20	27	[L]
1970	7	34	[L]	1985	21	26	[L]	2000 h	15	0	[W]
1971 h	21	10	[W]	1986	22	24	[L]	2000	48	28	[W]
1971	21	13	[W]	1986 h	30	9	[W]	2001 h	16	7	[W]
1972	10	15	[L]	1987 h	23	20	[W]	2001	23	26	ot[L]
1972 h	40	17	[W]	1987	30	16	[W]	2002	34	7	[W]
1973	7	19	[L]	1988 h	12	17	[L]	2002 h	29	21	[W]
1973 h	20	13	[W]	1988	7	42	[L]	2003	17	10	[W]
1974	10	17	[L]	1989	10	41	[L]	2003 h	20	24	[L]
1974 h	27	3	[W]	1989 h	16	26	[L]	2004 h	28	17	[W]
1975	30	24	[W]	1990	3	27	[L]	2004	19	14	[W]
1975 h	35	14	[W]	1990 h	12	16	[L]	2005	27	13	[W]
1976 h	23	6	[W]	1991	33	27	ot[W]	2005 h	31	38	[L]
1976	7	3	[W]	1991 h	17	10	[W]	2005	31	17	[W]
1977 h	20	14	[W]	1992 h	20	0	[W]	2006 h	20	28	[L]
1977	10	17	[L]	1992	21	9	[W]	2006	23	17	ot[W]
1978	28	3	[W]	1993 h	34	7	[W]	2007	24	13	(W)
1978 h	7	6	[W]	1993	24	16	[W]	2007 h	24	10	(W)
1979	10	34	[L]	1994 h	14	10	[W]	2008	38	10	(W)
1979 h	37	17	[W]	1994	38	15	[W]	2008 h	27	10	(W)
1980	28	30	[L]	1995 h	9	27	[L]	2009	20	23	(L)
1980 h	16	17	[L]	1995	49	31	[W]	2009h	12	18	(L)
1981	7	34	[L]	1996 h	20	10	[W]	2010	27	21	(W)
1981 h	10	17	[L]	1996	24	34	[L]	2010 h	23	7	(W)
1982 h	26	20	ot[W]	1997	26	10	[W]	2011	24	17	(W)
1983	24	14	[W]	1997 h	20	3	[W]	2011 h	35	7	(W)
1983 h	10	23	[L]	1998	20	25	[L]	2012	24	17	(W)
1984 h	38	17	[W]	1998 h	24	25	[L]	2012 h	10	13	(L)
1984	20	22	[L]	1999	17	3	[W]	2013	10	20	(L)
				1				2013 h	30	20	(W)



💰 CLEVELAND BROWNS

Steel	ers won <mark>67</mark> ,	lost 57 (Ho	me: 42-2	1, Road: 25	-36)						
	STEELERS	BROWNS			STEELERS	BROWNS			STEELERS	BROWNS	
1950 h	17	30	[L]	1953 h	16	20	[L]	1957 h	12	23	[L]
1950	7	45	[L]	1954 h	55	27	[W]	1957	0	24	[L]
1951	0	17	[L]	1954	7	42	[L]	1958 h	12	45	[L]
1951 h	0	28	[L]	1955	14	41	[L]	1958	10	27	[L]
1952 h	20	21	[L]	1955 h	7	30	[L]	1959 h	17	7	[W]
1952	28	29	[L]	1956 h	10	14	[L]	1959	21	20	[W]
1953	16	34	[L]	1956	24	16	[W]	1960	20	28	[L]

[●] AFC Central Champion • AFC Champion • AFC North Champion * Playoff Game



CLEVELAND BROWNS (Continued)

9	TEELERS	BROWNS			STEELERS	BROWNS		S-	TEELERS	BROWNS	5
1960 h	14	10	[W]	1977 h	35	31	[W]	1994 h	17	7	[W
1961 h	28	30	[L]	1978 h	15	9	ot[W]	1994 h •	29	9	[W
1961	17	13	[W]	1978	34	14	[W]	1995 h	20	3	[W
1962 h	14	41	[L]	1979	51	35	[W]	1995	20	17	[W
1962	14	35	[L]	1979 h	33	30	ot[W]	1999	43	0	[W
1963	23	35	[L]	1980	26	27	[L]	1999 h	15	16	[L
1963 h	9	7	[W]	1980 h	16	13	[W]	2000	20	23	[L
1964	23	7	[W]	1981 h	13	7	[W]	2000 h	22	0	[W
1964 h	17	30	[L]	1981	32	10	[W]	2001	15	12	ot[W
1965	19	24	[L]	1982	9	10	[L]	2001 h	28	7	[w
1965 h	21	42	[L]	1982 h	37	21	[W]	2002 h	16	13	ot[W
1966	10	41	[L]	1983 h	44	17	[W]	2002	23	20	[w
1966 h	16	6	[W]	1983	17	30	[L]	2002 h •	36	33	[W
1967	10	21	[L]	1984	10	20	[L]	2003 h	13	33	[L
1967 h	14	34	[L]	1984 h	23	20	[W]	2003	13	6	[W
1968	24	31	įί	1985	7	17	ΪLΪ	2004 h	34	23	ĺw
1968 h	24	45	[L]	1985 h	10	9	[W]	2004	24	10	[W
1969	31	42	[L]	1986 h	24	27	[L]	2005 h	34	21	[w
1969 h	3	24	[L]	1986	31	37	ot[L]	2005	41	0	[W
1970	7	15	[L]	1987	10	34	[L]	2006	24	20	[w
1970 h	28	9	[W]	1987 h	13	19	[L]	2006 h	27	7	[W
1971	17	27	[L]	1988 h	9	23	[L]	2007	34	7	[W
1971 h	26	9	[W]	1988	7	27	[L]	2007 h	31	28	[W
1972	24	26	[L]	1989 h	0	51	[L]	2008	10	6	ĺΨ
1972 h	30	0	[W]	1989	17	7	[W]	2008 h	31	0	[W
1973 h	33	6	[w]	1990	3	13	ΪLΪ	2009 h	27	14	(W
1973	16	21	ĹΪ	1990 h	35	0	[W]	2009	6	13	(L
1974 h	20	16	[w]	1991	14	17	ΪLΪ	2010 h	28	10	(W
1974	26	16	[w]	1991 h	17	10	[W]	2010	41	9	(W
1975	42	6	[w]	1992	9	17	[L]	2011 h	14	3	(w
1975 h	31	17	[w]	1992 h	23	13	[w]	2011	13	9	(W
1976 h	31	14	[w]	1993	23	28	[۱]	2012	14	20	(L
1976	16	18	[L]	1993 h	16	9	[w]	2012 h	24	10	(W
1977	28	14	[W]	1994	17	10	[W]	2013	27	11	(W



(DALLAS COWBOYS

Steel	ers won <mark>15</mark> ,	lost 16 (Ho	me: 8-6,	Road: 5-9, 1	Neutral: 2-1)						
	STEELERS	COWBOYS			STEELERS	COWBOYS			STEELERS	COWBOYS	
1960	35	28	[W]	1965	17	24	[L]	1979 h	14	3	[W]
1961	24	27	[L]	1966	21	52	[L]	1982	36	28	[W]
1961 h	37	7	[W]	1966 h	7	20	[L]	1985	13	27	[L]
1962	30	28	[W]	1967 h	21	24	[L]	1988 h	24	21	[W]
1962 h	27	42	[L]	1968	7	28	[L]	1991	10	20	[L]
1963 h	27	21	[W]	1969 h	7	10	[L]	1994 h	9	26	[L]
1963	24	19	[W]	1972	13	17	[L]	1995	17	27	[L]
1964 h	23	17	[W]	1975	21	17	[W]	1997 h	7	37	[L]
1964	14	17	[L]	1977 h	28	13	[W]	2004	24	20	[W]
1965 h	22	13	[W]	1978	35	31	[W]	2008 h	20	13	[W]
			_					2012	24	27	ot[L]



GALDENVER BRONCOS

S	TEELERS	BRONCOS			STEELERS	BRONCOS		s.	TEELERS	BRONCOS	
1970	13	16	[L]	1979 h	42	7	[W]	1991	13	20	[L
1971 h	10	22	[L]	1983 h	10	14	[L]	1993	13	37	[L
1973 h	13	23	[L]	1984 •	24	17	[W]	1997 h	35	24	[W
1974	35	35	ot[T]	1985 h	23	31	[L]	1997 h	21	24	[L
1975 h	20	9	[W]	1986 h	10	21	[L]	2003	14	17	[L
.977	7	21	[L]	1988 h	39	21	[W]	2005	34	17	[W
1977 •	21	34	[L]	1989	7	34	[L]	2006h	20	31	[L
1978	21	17	[W]	1989 •	23	24	[L]	2007	28	31	(L
1978 h •	33	10	[W]	1990	34	17	[W]	2009	28	10	(W
								2011 •	23	29	ot(L
AFC Centr.	al Champion	 AFC Chair 	nnion 🔵	AFC North Cha	mninn * Pla	voff Game		2012	19	31	ſI



DETROIT LIONS

Steel	ers won <mark>17</mark> ,	lost 17, tie	d 1 (Hom	ie: 12-3-1, l	Road: 5-13, No	eutral: 0-1)					
	STEELERS	LIONS			STEELERS	LIONS			STEELERS	LIONS	
1934	7	40	[L]	1948	14	17	[L]	1967	24	14	[W]
1936	3	28	[L]	1949 h	14	7	[W]	1969 h	16	13	[W]
1937	3	7	[L]	1950	7	10	[L]	1973 h	24	10	[W]
1938	7	16	[L]	1952 h	6	31	[L]	1983	3	45	[L]
1940	10	7	[W]	1953	21	38	[L]	1986 h	27	17	[W]
1942	35	7	[W]	1955 h	28	31	[L]	1989	23	3	[W]
1943 h	35	34	[W]	1956	7	45	[L]	1992 h	17	14	[W]
1944 h	6	27	[L]	1959 h	10	10	[T]	1995 h	23	20	[W]
1944	7	21	[L]	1962	7	45	[L]	1998	16	19	ot[L]
1946	7	17	[L]	1962	10	17	[L]	2001 h	47	14	[W]
1947 h	17	10	[W]	1966 h	17	3	[W]	2005 h	35	21	[W]
_					2009	28	20	(W)			
(OR	GREEN B	AY PACK	ERS		2013 h	37	27	[W]			



Steel	ers won <mark>15</mark> ,	lost 22 (Ho	ne: 7-9,	Road: 8-12	, Neutral: 0-1)					
	STEELERS	PACKERS			STEELERS	PACKERS			STEELERS	PACKERS	
1933	0	47	[L]	1947	18	17	[W]	1969 h	34	38	[L]
1935	0	27	[L]	1948 h	38	7	[W]	1970 h	12	20	[L]
1935 h	14	34	[L]	1949	30	7	[W]	1975	16	13	[W]
1936	10	42	[L]	1951	33	35	[L]	1980 h	22	20	[W]
1938	0	20	[L]	1951 h	28	7	[W]	1983	25	21	[W]
1940	3	24	[L]	1953 h	31	14	[W]	1986 h	27	3	[W]
1941 h	7	54	[L]	1954	21	20	[W]	1992	3	17	[L]
1942	21	24	[L]	1957 h	10	27	[L]	1995	19	24	[L]
1943 h	28	38	[L]	1960 h	13	19	[L]	1998 h	27	20	[W]
1944	7	34	[L]	1963	14	33	[L]	2005	20	10	[W]
1944 h	20	35	[L]	1965 h	9	41	[L]	2009 h	37	36	(W)
1946	7	17	[L]	1967	24	17	[W]	2010	25	31	(L)
								2013	38	31	(W)



A HOUSTON TEXANS

Steele	ers won <mark>2</mark> , l	ost 2 (Home	: 1-1, Ro	ad: 1-1)							
	STEELERS	TEXANS			STEELERS	TEXANS			STEELERS	TEXANS	
2002 h	6	24	[L]	2005	27	7	[W]	2008 h	38	17	[W]
_								2011	10	17	(L)



INDIANAPOLIS COLTS

Steeler	s won <mark>20</mark> ,	lost 6 (Hor	ne: 13-2,	Road: 7-4)							
9	TEELERS	COLTS			STEELERS	COLTS		s	TEELERS	COLTS	
1950 h	17	7	[W]	1978 h	35	13	[W]	1992 h	30	14	[W]
1957	19	13	[W]	1979 h	17	13	[W]	1994 h	31	21	[W]
1968 h	7	41	[L]	1980	20	17	[W]	1995 h	20	16	[W]
1971	21	34	[L]	1983	24	13	[W]	1996 h •	42	14	[W]
1974 h	30	0	[W]	1984	16	17	[L]	1997 h	24	22	[W]
1975 h •	28	10	[W]	1985 h	45	3	[W]	2002 h	28	10	[W]
1976 •	40	14	[W]	1987 h	21	7	[W]	2005	7	26	[L]
1977	21	31	[L]	1991	21	3	[W]	2005 •	21	18	[W]
Franchica m	aved from Ral	timore to Indiai	nannlic afti	ar 1983 caaca	ın			2008 h	20	24	[L]
r ranollist III	ovca nom Dai	umore to maiai	iupons arti	., 1500 Stasu				2011	23	20	[W]



🗱 JACKSONVILLE JAGUARS

	STEELERS	JAGUARS			STEELERS	JAGUARS			STEELERS	JAGUARS	
1995	16	20	[L]	1998	3	21	[L]	2002	25	23	[W]
1995 h	24	7	[W]	1999 h	3	17	[L]	2004	17	16	[W]
1996	9	24	[L]	1999	6	20	[L]	2005 h	17	23	ot[L]
1996 h	28	3	[W]	2000	23	13	[W]	2006	0	9	[L]
1997	21	30	[L]	2000 h	24	34	[L]	2007 h	22	29	[L]
1997 h	23	17	ot[W]	2001	3	21	[L]	2007 h	2 9	31	[L]
1998 h	30	15	[W]	2001 h	20	7	[W]	2008	26	21	[W]
								2011 h	17	13	[W]



KANSAS CITY CHIEFS

Steele	ers won <mark>19</mark> ,	lost <mark>10</mark> (Ho	me: 9-4,	Road: 10-6)							
	STEELERS	CHIEFS			STEELERS	CHIEFS			STEELERS	CHIEFS	
1970 h	14	31	[L]	1982 h	35	14	[W]	1997	10	13	[L]
1971	16	38	[L]	1984 h	27	37	[L]	1998	20	13	[W]
1972 h	16	7	[W]	1985	36	28	[W]	1999	19	35	[L]
1974	34	24	[W]	1986 h	19	24	[L]	2001	20	17	[W]
1975 h	28	3	[W]	1987	17	16	[W]	2003	20	41	[L]
1976	45	0	[W]	1988 h	16	10	[W]	2006 h	45	7	[W]
1978 h	27	24	[W]	1989 h	23	17	[W]	2009	24	27	ot[L]
1979	30	3	[W]	1992	27	3	[W]	2011	13	9	[W]
1980 h	21	16	[W]	1993 •	24	27	ot[L]	2012 h	16	13	ot[W]
1981 h	33	37	[L]	1996	17	7	[W]				



MIAMI DOLPHINS

Steelers	won <mark>13</mark> ,	lost 12 (Ho	me: 7-4	, Road: 6-8)							
S	EELERS	DOLPHINS			STEELERS	DOLPHINS			STEELERS	DOLPHINS	
1971	21	24	[L]	1984 •	28	45	[L]	1995	10	23	[L]
1972 h •	17	21	[L]	1985	20	24	[L]	1996	24	17	[W]
1973	26	30	[L]	1987	24	35	[L]	1998	0	21	[L]
1976 h	14	3	[W]	1988 h	40	24	[W]	2004	13	3	[W]
1979 h •	34	14	[W]	1989	34	14	[W]	2006 h	28	17	[W]
1980 h	23	10	[W]	1990 h	6	28	[L]	2007 h	3	0	(W)
1981	10	30	[L]	1993	21	20	[W]	2009	30	24	(W)
1984 h	7	31	[L]	1994 h	16	13	ot[W]	2010	23	22	(W)
				ļ				2013 h	28	34	(L)



🥋 MINNESOTA VIKINGS

Steel	ers won <mark>8</mark> , l	ost <mark>9</mark> (Home	: 5-4, Ro	ad: 2-4, Ne	eutral: 1-1)						
	STEELERS	VIKINGS			STEELERS	VIKINGS			STEELERS	VIKINGS	
1962 h	39	31	[W]	1974	16	6	[W]	1989 h	27	14	[W]
1964	10	30	[L]	1976	6	17	[L]	1992 h	3	6	[L]
1967 h	27	41	[L]	1980	23	17	[W]	1995 h	24	44	[L]
1969	14	52	[L]	1983 h	14	17	[L]	2001 h	21	16	[W]
1972 h	23	10	[W]	1986	7	31	[L]	2005	18	3	[W]
								2009 h	27	17	(W)
	NEW ENG	LAND PA	TRIO	rs				2013 (Lor	ndon) 27	34	[L]

Stee	lers won <mark>15</mark> ,	, lost <mark>12</mark> (Ho	ome: 11-8	, Road: 4-4)							
	STEELERS	PATRIOTS			STEELERS	PATRIOTS		9	TEELERS	PATRIOTS	
1972 h	n 33	3	[W]	1990 h	24	3	[W]	2002	14	30	[L]
1974	21	17	[W]	1991 h	20	6	[W]	2004 h	34	20	[W]
1976 h	n 27	30	[L]	1993 h	17	14	[W]	2004 h •	27	41	[L]
1979	16	13	ot[W]	1995 h	41	27	[W]	2005 h	20	23	[L]
1981 h	n 27	21	ot[W]	1996	3	28	[L]	2007	13	34	(L)
1982 h	n 37	14	[W]	1997	24	21	ot[W]	2008	33	10	[W]
1983 h	n 23	28	[L]	1997 h	7	6	[W]	2010 h	26	39	(L)
1986 h	n 0	34	[L]	1998 h	9	23	[L]	2011 h	25	17	[W]
1989 h	n 28	10	[W]	2001 h	17	24	[L]	2013	31	55	(L)



NEW ORLEANS SAINTS

Steel	ers won <mark>7</mark> , la	ost 7 (Home	: 3-2, Roa	ad: 4-5)							
	STEELERS	SAINTS			STEELERS	SAINTS			STEELERS	SAINTS	
1967	14	10	[W]	1978 h	20	14	[W]	1993 h	37	14	[W]
1968 h	12	16	[L]	1981	20	6	[W]	2002	29	32	[L]
1968	14	24	[L]	1984	24	27	[L]	2006 h	38	31	[W]
1969	24	27	[L]	1987 h	16	20	[L]	2010	10	20	(L)
1974	28	7	[W]	1990	9	6	[W]				

[•] Playoff Bowl • Playoff Game • AFC Championship Game • Super Bowl



🔐 NEW YORK GIANTS

Steele	ers won <mark>30</mark> ,	lost <mark>46</mark> , ti	ied 3 (Ho	me: 14-22-3	3, Road: 16-2	4)					
	STEELERS	GIANTS			STEELERS	GIANTS			STEELERS	GIANTS	
1933 h	2	23	[L]	1947	38	21	[W]	1960	24	27	[L]
1933	3	27	[L]	1947 h	24	7	[W]	1961 h	14	17	[L]
1934 h	12	14	[L]	1948	27	34	[L]	1961	21	42	[L]
1934	7	17	[L]	1948 h	38	28	[W]	1962 h	27	31	[L]
1935 h	7	42	[L]	1949 h	28	7	[W]	1962	20	17	[W]
1935	0	13	[L]	1949	21	17	[W]	1963 h	31	0	[W]
1936 h	10	7	[W]	1950 h	7	18	[L]	1963	17	33	[L]
1937 h	7	10	[L]	1950	17	6	[W]	1964 h	27	24	[W]
1937	0	17	[L]	1951 h	13	13	[T]	1964	44	17	[W]
1938 h	14	27	[L]	1951	0	14	[L]	1965 h	13	23	[L]
1938	13	10	[W]	1952 h	63	7	[W]	1965	10	35	[L]
1939 h	7	14	[L]	1953 h	24	14	[W]	1966 h	34	34	[T]
1939	7	23	[L]	1953	14	10	[W]	1966	47	28	[W]
1940 h	10	10	[T]	1954 h	6	30	[L]	1967 h	24	27	[L]
1940	0	12	[L]	1954	3	24	[L]	1967	20	28	[L]
1941 h	10	37	[L]	1955 h	30	23	[W]	1968 h	20	34	[L]
1941	7	28	[L]	1955	19	17	[W]	1969	7	10	[L]
1942 h	13	10	[W]	1956	10	38	[L]	1969 h	17	21	[L]
1942	17	9	[W]	1956 h	14	17	[L]	1971 h	17	13	[W]
1943 h	28	14	[W]	1957	0	35	[L]	1976	27	0	[W]
1943	14	42	[L]	1957 h	21	10	[W]	1985	10	28	[L]
1944	0	23	[L]	1958	6	17	[L]	1991 h	20	23	[L]
1945 h	6	34	[L]	1958 h	31	10	[W]	1994	10	6	[W]
1945	21	7	[W]	1959 h	16	21	[L]	2000	10	30	[L]
1946 h	14	17	[L]	1959	14	9	[W]	2004	33	30	[W]
1946	0	7	[L]	1960 h	17	19	[L]	2008 h	14	21	[L]
								2012	24	20	[W]



NEW YORK JETS

Steel	ers won <mark>19</mark> ,	lost 4 (Hor	ne: 9-1, R	oad: 10-3)							
	STEELERS	JETS			STEELERS	JETS		S.	TEELERS	JETS	
1970 h	21	17	[W]	1984	23	17	[W]	2001 h	18	7	[W]
1973 h	26	14	[W]	1986	45	24	[W]	2003	0	6	[L]
1975	20	7	[W]	1988	20	24	[L]	2004 h	17	6	[W]
1977	23	20	[W]	1989	13	0	[W]	2004 h •	20	17	ot[W]
1978	28	17	[W]	1990	24	7	[W]	2007	16	19	ot (L)
1981 h	38	10	[W]	1992 h	27	10	[W]	2010 h	17	22	(L)
1983	34	7	[W]	2000	20	3	[W]	2010 h •	24	19	(W)
								2012 h	27	10	(W)
() R	ΠΔΚΙ ΔΝΠ	RATNE	26			2013	19	6	(W)		



🚎 UAKLAND RAIDERS

Steel	ers won <mark>12</mark> ,	lost 15 (Ho	me: 7-5,	Road: 5-10)							
	STEELERS	RAIDERS			STEELERS	RAIDERS			STEELERS	RAIDERS	
1970	14	31	[L]	1976 •	7	24	[L]	2000 h	21	20	[W]
1972 h	34	28	[W]	1977 h	7	16	[L]	2002 h	17	30	[L]
1972 h	• 13	7	[W]	1980 h	34	45	[L]	2003 h	27	7	[W]
1973	17	9	[W]	1981	27	30	[L]	2004 h	24	21	[W]
1973 •	14	33	[L]	1983 •	10	38	[L]	2006	13	20	[L]
1974 h	0	17	[L]	1984	13	7	[W]	2009 h	24	27	ίιj
1974 •	24	13	[W]	1990	3	20	[L]	2010 h	35	3	(W)
1975 h	16	10	[W]	1994	21	3	[W]	2012	31	34	[L]
1976	28	31	[L]	1995	29	10	[W]	2013	18	21	(L)

Franchise moved from Oakland to Los Angeles after 1981 season, and moved back to Oakland after 1994 season

AFC Central Champion
 AFC Champion
 AFC North Champion
 * Playoff Game



RHILADELPHIA EAGLES

	STEELERS	EAGLES			EELERS	EAGLES			STEELERS	EAGLES	
1933	6	25	[L]	1947 h •	0	21	[L]	1960 h	27	21	[W
1934 h	0	17	[L]	1948 h	7	34	[L]	1961	16	21	[L
1934	9	7	[W]	1948	0	17	[L]	1961 h	24	35	[L
1935	17	7	[W]	1949 h	7	38	[L]	1962 h	13	7	[W
1935 h	6	17	[L]	1949	17	34	[L]	1962	26	17	[W
1936 h	17	0	[W]	1950 h	10	17	[L]	1963	21	21	[T
1936 1	6	0	[W]	1950	9	7	[W]	1963 h	20	20	[T
1937 h	27	14	[W]	1951 h	13	34	[L]	1964	7	21	[L
1937 h	16	7	[W]	1951	17	13	[W]	1964 h	10	34	[L
1938 <i>2</i>	7	27	[L]	1952 h	25	31	[L]	1965	20	14	[W
1938 <i>3</i>	7	14	[L]	1952	21	26	[L]	1965 h	13	47	[L
1939	14	17	[L]	1953	7	23	[L]	1966 h	14	31	[L
1939 h	24	12	[W]	1953 h	7	35	[L]	1966	23	27	[L
1940 h	7	3	[W]	1954	22	24	[L]	1967	24	34	[L
1940	0	7	[L]	1955 h	13	7	[W]	1968 h	6	3	[W
1941 h	7	10	[L]	1955	0	24	[L]	1969	27	41	[L
1941	7	7	[T]	1956 h	21	35	[L]	1970	20	30	[L
1942 h	14	24	[L]	1956	7	14	[L]	1974 h	27	0	[W
1942	14	0	[W]	1957 h	6	0	[W]	1979	14	17	[L
1945 h	3	45	[L]	1957	6	7	[L]	1988 h	26	27	[L
1945	6	30	[L]	1958 h	24	3	[W]	1991	14	23	[L
1946 h	10	7	[W]	1958	31	24	[W]	1994 h	14	3	[W
1946	7	10	[L]	1959	24	28	[L]	1997	20	23	[L
1947 h	35	24	[W]	1959 h	31	0	[W]	2000 h	23	26	ot[L
1947	0	21	[L]	1960	7	34	[L]	2004 h	27	3	[W
1 /	0- 2 04	-I- NV 201-						2008	6	15	[L
1-JUIIISLU	wii, ra., Z-Büll	falo, N.Y., 3-Cha	ii iestoii, W	. v.				2012 h	16	14	[W

ST. LOUIS RAMS

Steel	ers won <mark>8</mark> , la	ost <mark>17</mark> , tied	d 2 (Hom	e: 6-6-1, Roa	d: 1-11-1, Ne	eutral: 1-0)					
	STEELERS	RAMS		9	STEELERS	RAMS			STEELERS	RAMS	
1938	7	13	[L]	1955	26	27	[L]	1981 h	24	0	[W]
1939	14	14	[T]	1956 h	30	13	[W]	1984 h	24	14	[W]
1941	14	17	[L]	1961	14	24	[L]	1987	21	31	[L]
1944 h	28	30	[L]	1964 h	14	26	[L]	1990 h	41	10	[W]
1944 h	6	33	[L]	1968	10	45	[L]	1993	0	27	[L]
1947 h	7	48	[L]	1971 h	14	23	[L]	1996 h	42	6	[W]
1948	14	31	[L]	1975	3	10	[L]	2003 h	21	33	[L]
1949 h	7	7	[T]	1978	7	10	[L]	2007	41	24	(W)
1952	14	28	[L]	1979 •	31	19	[W]	2011 h	27	0	[W]

Franchise moved from Cleveland to Los Angeles after 1945 season. Franchise moved to St. Louis after 1994 season.



SAN DIEGO CHARGERS

Steele	ers won <mark>22</mark>	, lost <mark>9</mark> (Hom	e: 15-3,	Road: 7-6)							
	STEELERS	CHARGERS			STEELERS	CHARGERS		s	TEELERS	CHARGERS	
1971 h	21	17	[W]	1984 h	52	24	[W]	1994 h •	13	17	[L]
1972	24	2	[W]	1985	44	54	[L]	1995 h	31	16	[W]
1973 h	38	21	[W]	1987	20	16	[W]	1996 h	16	3	[W]
1975	37	0	[W]	1988	14	20	[L]	2000	34	21	[W]
1976 h	23	0	[W]	1989 h	20	17	[W]	2003 h	40	24	[W]
1977	10	9	[W]	1990 h	36	14	[W]	2005	24	22	[W]
1979	7	35	[L]	1991 h	26	20	[W]	2006	13	23	[L]
1980	17	26	[L]	1992	23	6	[W]	2008 h	11	10	[W]
1982 h	28	31	[L]	1993 h	16	3	[W]	2008 h •	35	24	[W]
1983 h	26	3	[W]	1994	34	37	[L]	2009 h	38	28	[W]
			n: /					2012 h	24	34	[L]

Franchise moved from Los Angeles to San Diego after 1960 season.

Playoff Bowl
 Playoff Game
 AFC Championship Game
 Super Bowl



SAN FRANCISCO 49ERS

Steele	ers won 🛢, la	ost <mark>11</mark> (Hom	ie: 4-5, R	oad: 5-6)							
	STEELERS	49ERS			STEELERS	49ERS			STEELERS	49ERS	
1951 h	24	28	[L]	1968 h	28	45	[L]	1990	7	27	[L]
1952	24	7	[W]	1973	37	14	[W]	1993 h	13	24	[L]
1954	3	31	[L]	1977 h	27	0	[W]	1996 h	15	25	[L]
1958	20	23	[L]	1978	24	7	[W]	1999	27	6	[W]
1961 h	20	10	[W]	1981 h	14	17	[L]	2003	14	30	[L]
1965	17	27	[L]	1984	20	17	[W]	2007 h	37	16	(W)
				1987 h	30	17	[W]	2011	3	20	[L]



🕵 SEATTLE SEAHAWKS

Steel	ers won <mark>9</mark> ,	lost 🖁 (Home	: 7-2, Ro	oad: 1-6, Ne	utral: 1-0)						
	STEELERS	SEAHAWKS			STEELERS	SEAHAWKS			STEELERS	SEAHAWKS	
1977 h	30	20	[W]	1986	0	30	[L]	1998 h	13	10	[W]
1978 h	21	10	[W]	1987 h	13	9	[W]	1999 h	10	29	[L]
1981	21	24	[L]	1991 h	7	27	[L]	2003	16	23	[L]
1982	0	16	[L]	1992 h	20	14	[W]	2005	21	10	[W]
1983	27	21	[W]	1993	6	16	[L]	2007 h	21	0	(W)
				1994	13	30	[L]	2011 h	24	0	[W]



🌉 TAMPA BAY BUCCANEERS

Steele	ers won <mark>8</mark> ,	lost 1 (Home	:: 3-0, Roa	ad: 5-1)							
	STEELERS	BUCCANEER	S		STEELERS	BUCCANEER	rs.		STEELERS	BUCCANEER	RS
1976 h	42	0	[W]	1989	31	22	[W]	2002	17	7	[W]
1980	24	21	[W]	1998	3	16	[L]	2006 h	20	3	[W]
1983 h	17	12	[W]	2001	17	10	[W]	2010	38	13	(W)



TENNESSEE TITANS

Steele	rs won 44,	lost <mark>31</mark> (Ho	me: 26-1	1, Road: 18-	-20)						
	STEELERS	TITANS			STEELERS	TITANS			STEELERS	TITANS	
1970 h	7	19	[L]	1981	20	21	[L]	1994 h	30	14	[W]
1970	7	3	[W]	1982	24	10	[W]	1994	12	9	ot[W]
1971 h	23	16	[W]	1983	40	28	[W]	1995	34	17	[W]
1971	3	29	[L]	1983 h	17	10	[W]	1995 h	21	7	[W]
1972 h	24	7	[W]	1984 h	35	7	[W]	1996 h	30	16	[W]
1972	9	3	[W]	1984	20	23	ot[L]	1996	13	23	[L]
1973	36	7	[W]	1985 h	20	0	[W]	1997 h	37	24	[W]
1973 h	33	7	[W]	1985	30	7	[W]	1997	6	16	[L]
1974	13	7	[W]	1986	22	16	ot[W]	1998 h	31	41	[L]
1974 h	10	13	[L]	1986 h	21	10	[W]	1998	14	23	[L]
1975 h	24	17	[W]	1987 h	3	23	[L]	1999	10	16	[L]
1975	32	9	[W]	1987	16	24	[L]	1999 h	36	47	[L]
1976 h	32	16	[W]	1988 h	14	34	[L]	2000 h	20	23	[L]
1976	21	0	[W]	1988	37	34	[W]	2000	7	9	[L]
1977	10	27	[L]	1989	0	27	[L]	2001 h	34	7	[W]
1977 h	27	10	[W]	1989 h	16	23	[L]	2001	34	24	[W]
1978 h	17	24	[L]	1989 •	26	23	ot[W]	2002	23	31	[L]
1978	13	3	[W]	1990 h	20	9	[W]	2002 •	31	34	ot[L]
1978 h	34	5	[W]	1990	14	34	[L]	2003 h	13	30	[L]
1979 h	38	7	[W]	1991 h	26	14	[W]	2005 h	34	7	[W]
1979	17	20	[L]	1991	6	31	[L]	2008	14	31	[L]
1979 h	27	13	[W]	1992	29	24	[W]	2009 h	13	10	ot [W]
1980 h	31	17	[W]	1992 h	21	20	[W]	2010	19	11	(W)
1980	0	6	[L]	1993	3	23	[L]	2011 h	38	17	[W]
1981 h	26	13	[W]	1993 h	17	26	[L]	2012	23	26	(L)

Franchise moved from Houston to Tennessee after 1996 season. Franchise changed from Oilers to Titans after 1998 season.

Playoff Bowl
 Playoff Game
 AFC Championship Game
 Super Bowl



WASHINGTON REDSKINS

Steel	ers won <mark>33</mark>	, lost <mark>43</mark> , ti	ed <mark>4</mark> (H	ome: 20-22-	1, Road: 13-2	21-3)					
	STEELERS	REDSKINS			STEELERS	REDSKINS			STEELERS	REDSKINS	
1933 h	6	21	[L]	1947	26	27	[L]	1960 h	22	10	[W]
1933	16	14	[W]	1947 h	21	14	[W]	1961 h	20	0	[W]
1934 h	0	7	[L]	1948	14	17	[L]	1961	30	14	[W]
1934	0	39	[L]	1948 h	10	7	[W]	1962 h	23	21	[W]
1935 h	6	0	[W]	1949 h	14	27	[L]	1962	27	24	[W]
1935	3	13	[L]	1949	14	27	[L]	1963 h	38	27	[W]
1936 h	10	0	[W]	1950	26	7	[W]	1963	34	28	[W]
1936	0	30	[L]	1950 h	7	24	[L]	1964 h	0	30	[L]
1937	20	34	[L]	1951 h	7	22	[L]	1964	14	7	[W]
1937 h	21	13	[W]	1951	20	10	[W]	1965 h	3	31	[L]
1938 h	0	7	[L]	1952 h	24	28	[L]	1965	14	35	[L]
1938	0	15	[L]	1952	24	23	[W]	1966 h	27	33	[L]
1939	14	44	[L]	1953 h	9	17	[L]	1966	10	24	[L]
1939 h	14	21	[L]	1953	14	13	[W]	1967 h	10	15	[L]
1940 h	10	40	[L]	1954 h	37	7	[W]	1968	13	16	[L]
1940	10	37	[L]	1954	14	17	[L]	1969 h	7	14	[L]
1941 h	20	24	[L]	1955 h	14	23	[L]	1973 h	21	16	[W]
1941	3	23	[L]	1955	17	28	[L]	1979 h	38	7	[W]
1942	14	28	[L]	1956 h	30	13	[W]	1985 h	23	30	[L]
1942 h	0	14	[L]	1956	23	0	[W]	1988	29	30	[L]
1943 h	14	14	[T]	1957 h	28	7	[W]	1991 h	14	41	[L]
1943	27	14	[W]	1957	3	10	[L]	1997 h	14	13	[W]
1944	20	42	[L]	1958 h	24	16	[W]	2000 h	2 4	3	[W]
1945 h	0	14	[L]	1958	14	14	[T]	2004 h	16	7	[W]
1945	0	24	[L]	1959 h	17	23	[L]	2008	23	6	[W]
1946	14	14	[T]	1959	27	6	[W]	2012 h	27	12	[W]
1946 h	14	7	[W]	1960	27	27	[T]				

Franchise moved from Boston to Washington after 1936 season.

O Final Game at Three Rivers Stadium Playoff Game AFC Championship Game Super Bowl

STEELERS VS. AFC Year-by-year results from 1970

	Home	Away	Overall		Home	Away	Overall		Home	Away	Overall
1970	4-2	1-4	5-6	1985	4-2	2-4	6-6	2000	3-3	5-2	8-5
1971	4-1	1-5	5-6	1986	2-4	2-4	4-8	2001	7-1	5-2	12-3
1972	7-1	3-2	10-3	1987	3-2	3-3	6-5	2002	5-2	4-3	9-5
1973	5-1	2-4	7-5	1988	3-3	1-5	4-8	2003	3-3	2-4	5-7
1974	4-2	5-1-1	9-3-1	1989	3-3	4-4	7-7•	2004	7-1	5-1	12-2
1975	7-1	5-0	12-1	1990	4-2	2-4	6-6	2005	3-3	7-2	10-5
1976	6-1	4-3	10-4	1991	5-1	2-4	7-5	2006	3-3	2-4	5-7
1977	4-1	3-5	7-6•	1992	6-1	4-2	10-3	2007	5-2	2-4	7-6
1978	7-1	6-0	13-1	1993	5-1	2-5	7-6	2008	7-1	5-1	12-2
1979	8-0•	3-3	11-3	1994	7-1	4-2	11-3	2009	4-2	2-4	6-6
1980	4-2	1-5	5-7	1995	9-1	4-2	13-3	2010	5-3	6-0	11-3
1981	4-2	1-5	5-7	1996	7-0	2-5	9-5	2011	5-1	4-3	9-4
1982	4-1	1-3	5-4	1997	7-1	3-3	10-4	2012	3-3	2-4	5-7
1983	3-3	5-2	8-5	1998	3-3	2-4	5-7	2013	4-2	2-4	6-6
1984	4-2	3-5●	7-7●	1999	0-6	3-4	3-10	TOTAL:	207-82	137-140-1	344-222-1

STEELERS VS. NFC Year-by-year results from 1970

-											
	Home	Away	Overall		Home	Away	Overall		Home	Away	Overall
1970	0-1	0-2	0-3	1985	1-1	0-2	1-3	2000	1-1	0-1	1-2
1971	1-1	0-1	1-2	1986	2-0	0-2	2-2	2001	2-0	1-0	3-0
1972	1-0	1-1	2-1	1987	1-1	1-1	2-2	2002	1-0-1	1-1	2-1-1
1973	2-0	1-0	3-0	1988	1-1	0-2	1-3	2003	1-1	0-2	1-3
1974	2-0	1-0	4-0	1989	1-1	2-0	3-1	2004	2-0	2-0	4-0
1975	1-0	1-1	3-1	1990	2-0	1-1	3-1	2005	2-0	2-0	5-0
1976	0-0	1-1	1-1	1991	0-2	0-2	0-4	2006	2-0	1-1	3-1
1977	2-0	0-0	2-0	1992	1-1	0-2	1-3	2007	2-0	1-1	3-1
1978	2-0	1-1	4-1	1993	1-1	1-1	2-2	2008	1-1	1-1	3-2
1979	2-0	1-1	4-1	1994	1-1	1-1	2-2	2009	2-0	1-1	3-1
1980	2-0	2-0	4-0	1995	1-1	1-1	2-30	2010	2-0	1-1	3-20
1981	1-1	2-0	3-1	1996	1-1	1-1	2-2	2011	2-0	1-1	3-1
1982	0-0	1-0	1-0	1997	1-1	1-1	2-2	2012	2-0	1-1	3-1
1983	1-1	1-1	2-2	1998	2-0	0-2	2-2	2013	1-1	1-1	2-2
1984	2-0	1-1	3-1	1999	2-0	1-0	3-0	TOTAL:	60-20-1	38-41	104-63-1

Includes Super Bowl Win
 ○ Includes Super Bowl Loss
 Includes Playoffs
 Includes game at Wembley Stadium (London)

2014 PLAYERS

STEELERS in the Pro Bowl

Jeri Bill	Geri (1) ry Shipkey (1)	E	Buddy Dial (1)	PK	Roy Gerela (2)
Bill					nuy delela [2]
		G	John Nisby (2)	DT	Joe Greene (6)
ਜੀ ਂ	Walsh (1)	LB	Myron Pottios (1)	DE	L.C. Greenwood (2)
	4 Selections	LB	John Reger (3)	LB	Jack Ham (2)
_		DT	Ernie Stautner (9)	RB	Franco Harris (3)
	Geri (2)	196	S Selections	LB	Andy Russell (6)
	rge Hughes (1)	_		197	6 11 Selections
	ry Shipkey (2) Walsh (2)	TE	Preston Carpenter (1)	CD	
Dill	waisii (L)	FB DT	John Henry Johnson (1) Gene Lipscomb (1)	CB QB	Mel Blount (1) Terry Bradshaw (1)
Ð\$	7 Selections	DE	Lou Michaels (1)	S	Glen Edwards (1)
Lun	in Chandnois (1)	C	Buzz Nutter (1)	DT	Joe Greene (7)
	Finks (1)			DE DE	L.C. Greenwood (3)
	Mathews (1)	196	4 6 Selections	LB	Jack Ham (3)
	McPeak (1)	T	Charley Bradshaw (1)	RB	Franco Harris (4)
	e Nickel (1)	FB	John Henry Johnson (2)	LB	Jack Lambert (1)
Jeri	ry Shipkey (3)	DT	Joe Krupa (1)	LB	Andy Russell (7)
Ern	ie Stautner (1)	DT	Lou Michaels (2)	WR	Lynn Swann (1)
54.	B Selections	LB	Myron Pottios (2)	S	Mike Wagner (1)
		DB	Clendon Thomas (1)	197	7 9 Selections
	n Chandnois (2)	196	5 4 Selections		
	e Dodril (1)	_		CB	Mel Blount (2)
	rge Hughes (2)	E	Gary Ballman (1)	S	Glen Edwards (2)
	v Matuszak [1]	T	Charley Bradshaw (2)	DT	Joe Greene (8)
	McPeak (2) Mathews (2)	FB	John Henry Johnson (3)	DE	L.C. Greenwood (4)
	e Nickel (2)	LB	Myron Pottios (3)	LB RB	Jack Ham (4)
	ie Stautner (2)	196	5 1 Selection	LB	Franco Harris (5) Jack Lambert (2)
	ie Stautilei (E)			CB	J.T. Thomas [1]
ffr :	3 Selections	E	Gary Ballman (2)	S	Mike Wagner (2)
Pau	l Cameron (1)	196	7 3 Selections		
	e Dodril (2)	К	Mike Clark (1)	197	4 Selections
	n Lattner (1)	DB	Brady Keys (1)	LB	Jack Ham (5)
		DE	Ben McGee (1)	RB	Franco Harris (6)
ភ(ទ	5 Selections			LB	Jack Lambert (3)
Jac	k Butler (1)	196	8 1 Selection	WR	Lynn Swann (2)
Dale	e Dodril (3)	DB	Mary Woodson (1)	197	9 10 Selections
Ray	Mathews (3)			181	
	ie Stautner (3)	196	4 Selections	CB	Mel Blount (3)
Frai	nk Varrichione (1)	НВ	Dick Hoak (1)	QB	Terry Bradshaw (2)
57	6 Selections	E	Roy Jefferson (1)	DT	Joe Greene (9)
		DE	Ben McGee (2)	DE	L.C. Greenwood (5)
	k Butler (2)	LB	Andy Russell (1)	LB	Jack Ham (6)
	McPeak (3)	197	3 Selections	- RB	Franco Harris (7)
	e Nickel (3)			LB S	Jack Lambert (4) Donnie Shell (1)
	n Rogel (1) ie Stautner (4)	DT	Joe Greene (1)	WR	Lynn Swann (3)
	nk Varrichione (2)	E	Roy Jefferson (2)	C	Mike Webster (1)
		P	Bob Walden (1)		
5 [#]	6 Selections	197	2 Selections	198	10 Selections
lac	k Butler (3)			СВ	Mel Blount (4)
	e Dodril (4)	DT	Joe Greene (2)	QB	Terry Bradshaw (3) *
	k McClairen (1)	LB	Andy Russell (2)	DT	Joe Greene (10)
	Morrall (1)	197	2 Selections	DE	L.C. Greenwood (6)
	ie Stautner (5)	DT	Joe Greene (3)	LB	Jack Ham (7)
Frai	nk Varrichione (3)	LB	Andy Russell (3)	RB	Franco Harris (8)
59)	5 Selections		_	LB	Jack Lambert (5)
		197	6 Selections	S	Donnie Shell (2)
	k Butler (4)	LB	Henry Davis (1)	WR	John Stallworth (1)
	by Layne (1)	PK	Roy Gerela (1)	С	Mike Webster (2)
	ie Stautner (6)	DT	Joe Greene (4)	198	5 Selections
	Tracy (1)	RB	Franco Harris (1)		
Frai	nk Varrichione (4)	LB	Andy Russell (4)	LB	Jack Ham (8)
60	6 Selections	DE	Dwight White (1)	RB LB	Franco Harris (9)
				LB	Jack Lambert (6) Donnie Shell (3)
	in Derby (1)	197	4 8 Selections		Mike Webster (3)
	by Layne (2)	DT	Joe Greene (5)		
	n Nisby (1)	DE	L.C. Greenwood (1)	198	4 Selections
	my Orr (1) n Reger (1)	LB	Jack Ham (1)	СВ	Mel Blount (5)
		RB	Franco Harris (2)	LB	Jack Lambert (7)
Joh	ie Stautner [7]				
Joh Ern	ie Stautner (7)	LB	Andy Russell (5)	S	Donnie Shell (4)
Joh Ern	ie Stautner (7) 5 Selections	WR	Ron Shanklin (1)	S C	Donnie Shell (4) Mike Webster (4)
Joh Ern				S C	

HB T Tom Tracy (2) Frank Varrichione (5)

STEELERS in the Pro Bowl

1988 5 Selections

UI	Larry Brown (1)
LB	Jack Lambert (8)
S	Donnie Shell (5)
WR	John Stallworth (2)

Mike Webster (5) 1984 3 Selections

PK	Gary Anderson (1)
LB	Jack Lambert (9)
WR	John Stallworth (3)
С	Mike Webster (6)

1985 5 Selections

LB	Robin Cole (1)
WR	Louis Lipps (1)
LB	Mike Merriweather (1)
WR	John Stallworth (4)
С	Mike Webster (7)

1986 4 Selections

PK	Gary Anderson (2)
WR	Louis Lipps (2)
I R	Mike Marriweather (2)

Mike Webster (8) 1987 2 Selections

LB	Mike Merriweather (3
PP	Earnest Jackson (2)

1988 1 Selection

Mike Webster (9)

1989 1 Selection

Tunch Ilkin (1)



1990 2 Selections

OT	Tunch Ilkin (2)
KR	Rod Woodson (1)

2 Selections

LB	David Little (1)	
CB	Rod Woodson (2)	

2 Selections

Greg Lloyd (1) Rod Woodson (3)

1993 6 Selections

С	Dermontti Dawson [1]
RB	Barry Foster (1)
G	Carlton Haselrig (1)
LB	Greg Lloyd (2)
QΒ	Neil O'Donnell (1)
CB	Rod Woodson (4)

6 Selections

rr.	Gary Anderson (3)
С	Dermontti Dawson (2)
RB	Barry Foster (2)*
TE	Eric Green (1)
LB	Greg Lloyd (3)
CB	Rod Woodson (5)

1995 6 Selections

С	Dermontti Dawson (3)
TE	Eric Green (2)
LB	Kevin Greene (2)
S	Carnell Lake (1)
LB	Greg Lloyd (4)

Duval Love (1) Rod Woodson (6)

CB

199	5 Selections	
С	Dermontti Dawson (4)	
LB	Kevin Greene (3)	
S	Carnell Lake (2)	
LB	Greg Lloyd (5)	
WR	Yancey Thigpen (1)	
1007 00 L .:		

6 Selections Jerome Bettis (3)

LR	chad Brown (1)
С	Dermontti Dawson (
LB	Levon Kirkland (1)
S	Carnell Lake (3)
CB	Rod Woodson (2)

6 Selections

IND	Jeronie Dettis (4)
С	Dermontti Dawson (
LB	Levon Kirkland (2)
S	Carnell Lake (4)
DT	Joel Steed (1)
WR	Yanceu Thiggen (2)

1999 1 Selection

Dermontti Dawson (7)

2000 O Selections

2001 1 Selection

LB Jason Gildon (1)

2002 6 Selections

LB	Kendrell Bell (1)
RB	Jerome Bettis (5) *
G	Alan Faneca (1)
LB	Jason Gildon (2)

QB Kordell Stewart (1) WR Hines Ward (1)

() denotes number of Pro Bowl selections * Injured - did not play

2003 4 Selections

G	Alan Faneca (2)	
LB	Jason Gildon (3)	
LB	Joey Porter (1)	
WR	Hines Ward (2)	

2004 3 Selections

G	Alan Faneca (3)
DT	Casey Hampton (1)
٧R	Hines Ward (3)

HILL	9 Selections
RB	Jerome Bettis (6)
G	Alan Faneca (4)
LB	James Farrior (1)
С	Jeff Hartings (1)
S	Troy Polamalu (1)
LB	Joey Porter (2)
DE	Aaron Smith (1)
OT	Marvel Smith (1)
WR	Hines Ward (4)

2006 5 Selections

G	Alan Faneca (5)
DT	Casey Hamtpon (2
С	Jeff Hartings (2)
S	Troy Polamalu (2)
LB	Joey Porter (3)
	-

2007 4 Selections

ь	Alan Faneca (6)
DT	Casey Hampton (3)
RB	Willie Parker (1)
S	Troy Polamalu (3)

2008 6 Selections

G	Alan Faneca (7)
DT	Casey Hampton (4)
LB	James Harrison (1)
RB	Willie Parker (2) *
S	Troy Polamalu (4) *
QΒ	Ben Roethlisberger (1)

3 Selections

LB	James Farrior (2)
LB	James Harrison (2)
S	Troy Polamalu (5)

2010 4 Selections

DT	Casey Hampton (5)
LB	James Harrison (3)
TE	Heath Miller (1)
LB	LaMarr Woodleu (1)

#011 4 Selections

DE	Brett Keisel (1)
S	Troy Polamalu (6)
С	Maurkice Pouncey (1)
LB	James Harrison (4)

2012 7 Selections

WR	Antonio Brown (1)
S	Ryan Clark (1)
LB	James Harrison (5)
S	Trou Polamalu (7) *

Maurkice Pouncey (2) Ben Roethlisberger (2) Mike Wallace (1) WR

2013 2 Selections

Heath Miller (2)* Maurkice Pouncey (3)

2014 2 Selections

Antonio Brown (2) Troy Polamalu (8)

2000

Steelers MVP, Pro Football Writers' "The Chief Award"

AFC Special Teams Player of the Week (Week 8)

LB Jason Gildon

AFC Defensive Player of the Week (Week 13)

LB Joev Porte

AFC Defensive Player of the Month (October)

Ed Block Courage Award

FB Dan Kreide

Joe Greene Great Performance Award

Pro Football Weekly All-Rookie Team (Punt-Returner)

2001

HEAD COACH Bill Cowhe

The Football News AFC Coach of the Year

ASSISTANT COACH Mike Mularkey

PFW/PFWA Assistant Coach of the Year

RB Jerome Bettis

Walter Payton NFL Man of the Year, AFC Offensive Player of the Month (October), Miller Lite Steelers Man of the Year

Associated Press All-Pro

QB Kordell Stewa

Steelers MVP, PFW/PFWA Most Improved Player of the Year, AFC Offensive Player of the Week (Week 14), Miller Lite NFL Player of the Week (Week 14), AFC Offensive Player of the Month (December) LB Joey Porter

AFC Defensive Player of the Week (Week 6), Associated Press All-Pro LB Kendrell Bell

NFL Defensive Rookie of the Year, NFL Defensive Rookie of the Month (October), NFL Defensive Rookie of the Month (November), Associated Press All-Pro Second Team, Sporting News Defensive Rookie of the Year, The Football News Defensive Rookie of the Year, PFW/PFWA Defensive Rookie of the Year, Football Digest Defensive Rookie of the Year, Sports Illustrated Rookie of the Year, PFW/PFWA All-Rookie Team, Joe Greene Great Performance Award

LB Jason Gildon

Associated Press All-Pro, AFC Defensive Player of the Week (Week 9) WR Troy Edwar

AFC Special Teams Player of the Week (Week 11)

SS Lee Flower

Pro Football Writers' "The Chief Award"

C Jeff Hartina

Associated Press All-Pro Second Team


2002

Associated Press All-Pro First Team, Pro Football Weekly All-AFC, Pro Football Weekly All-NFL, USA Today Sports Weekly All-Pro

LB Jason Gildon

AFC Defensive Player of the Month for December

Associated Press Comeback Player of the Year, PFW/PFWA Comeback Player of the Year, Football Digest Most Improved Player



LB Joey Porter

Associated Press All-Pro First Team, Steelers co-MVP, AFC Defensive Player of the Week (Week 2), Pro Football Weekly All-AFC, Pro Football Weekly All-NFL

WR Antwaan Randle El

Pro Football Weekly All-Rookie Team (Punt Returner), AFC Special Teams Player of the Week (Week 8), AFC Special Teams Player of the Week (Wild Card Week)

PK Jeff Reed

AFC Special Teams Player of the Week (Week 13), AFC Special Teams Player of the Month (December)

06 Kendall Simmon

Joe Greene Great Performance Award, Pro Football Weekly All-Rookie Team

WR Hines Ward

Associated Press All-Pro Second Team, Steelers co-MVP, Pro Football Writers' "The Chief Award", Pro Football Weekly All-AFC

CB Dewayne Washingto

Walter Payton Steelers Man of the Year

2003

Associated Press All-Pro Second Team

LB Jason Gildo

AFC Defensive Player of the Week (Week 10)

S Mike Logan

Pro Football Writers' "The Chief Award"

QB Tommy Madd

AFC Offensive Player of the Week (Week 1)

Joe Greene Great Performance Award

WR Antwaan Randle

AFC Special Teams Player of the Week (Week 8)

Associated Press All-Pro Second Team, Steelers MVP

CB Dewayne Washingto

Walter Payton Steelers Man of the Year

2004

HEAD COACH BILL Cowber

The Sporting News Coach of the Year, Football Digest Coach of the Year

DEFENSIVE COORDINATOR Dick LeBeau

Pro Football Weekly Assistant Coach of the Year

RB Jerome Bettis

FedEx Ground Player of the Week (Week 9), AFC Offensive Player of the Week (Week 9), Levitra Play of the Week (10-yard TD pass to Jerame Tuman against the New York Jets in Week 14), Pro Football Writers "The Chief Award"

WR Plaxico Burre

Levitra Play of the Week (Four-yard touchdown reception against New England in Week 8)

06 Alan Faneca

All-Pro First Team, *Pro Football Weekly* All-AFC, *Pro Football Weekly* All-NFL

LB James Farrior

All-Pro First Team, *Pro Football Weekly* All-NFL, *Pro Football Weekly* All-AFC, AFC Defensive Player of the Week (Week 6), Steelers MVP

r Chris Garaocki

AFC Special Teams Player of the Week (Week 11), AFC Special Teams Player of the Week (Week 14)

LB James Harriso

Levitra Play of the Week (18-yard fumble return for a touchdown against Buffalo in Week 17)

C Jeff Hartings

All-Pro First Team, Pro Football Weekly All-NFL

S Troy Polamalu

All-Pro Second Team, *Pro Football Weekly* All-AFC, Levitra Play of the Week (26-yard INT return for a TD against Cincinnati in Week 4), AFC Defensive Player of the Week (Week 10)

LB Joey Porter

All-Pro Second Team, *Pro Football Weekly* All-AFC, AFC Defensive Player of the Week (Week 8)

K Jeff Reed

AFC Special Teams Player of the Week (Week 17), AFC Special Teams Player of the Month (Dec./Jan.)

QB Ben Roethlisberge

Associated Press Offensive Rookie of the Year, Sports Illustrated Rookie of the Year, The Sporting News Rookie of the Year, PFW PFWA Offensive Rookie of the Year, Football Digest Offensive Rookie of the Year, Prew/PFWA All-Rookie Team, Pepsi Rookie of the Year, Pepsi NEL Rookie of the Week (Weeks 3-6, 8, 9, 11, 13 & 16), AFC Offensive Player of the Week (Week 6), NFL Rookie of the Month (October), Joe Greene Great Performance Award

RB Duce Staley

Walter Payton Steelers Man of the Year

DE Kimo von Oelhoffen

Levitra Play of the Week (21-yard fumble recovery vs. Dallas in Week 6)

WR Hines Ward

All-Pro Second Team, AFC Player of the Month (September)

2005

HEAD COACH Bill Cowher

Sunday ESPN NFL Primetime Game Ball (Week 7)

RB Jerome Bettis

FedEx Ground Player of the Week (Week 14), AFC Offensive Player of the Week (Week 14), Sunday ESPN NFL Primetime Game Ball (Week 14)

06 Alan Faneca

Associated Press All-Pro, *Pro Football Weekly* All-NFL Team, Pro Football Writers' "The Chief Award"

NT Casev Hampton

Co-Steelers MVP

S CRIS HO

USA Today All-Joe Team

FB Dan Kreider

USA Today All-Joe Team

TE Heath Miller

RB Willie Parke

AFC Offensive Rookie of the Month (October), AFC Offensive Rookie of the Week (Week 8), Diet Pepsi NFL Rookie of the Week (Week 8), PFW/PFWA All-Rookie Team, Joe Greene Great Performance Award

AFC Offensive Player of the Week (Week 1), FedEx Ground Player of the Week (Week 1)

S Troy Polamal

Associated Press All-Pro, Pro Football Weekly All-NFL Team

LB Joey Porter

Associated Press All-Pro Second Team, AFC Defensive Player of the Week [Week 16]

WR/PR **Antwaan Randle El**

Pro Football Weekly All-NFL Team (Punt Returner), USA Today All-Joe Team, Walter Payton Steelers Man of the Year

QB Ben Roethlisberger

Sunday ESPN NFL Primetime Game Ball (Wild Card Week), Sunday ESPN NFL Primetime Game Ball (Divisional Playoffs), Sunday ESPN NFL Primetime Game Ball (AFC Championship Week) WR Hines Ward

Super Bowl XL MVP, Co-Steelers MVP, AFC Offensive Player of the Week (Week 10)

2006

QB Charlie Batch

Walter Payton Steelers Man of the Year

OG Alan Faneca

Associated Press All-Pro, Pro Football Weekly All-NFL team, Pro Football Weekly All-AFC team, USA Today Sports Weekly All-Pro WR Santonia Holmes

Joe Greene Great Performance Award, Diet Pepsi NFL Rookie of the Week (Week 6), Diet Pepsi NFL Rookie of the Week (Week 11)

DE Brett Keisel

Pro Football Writers' "The Chief Award"

RB Willie Park


Steelers MVP, AFC Pro Bowl, AFC Offensive Player of the Week [Week 10]

S Troy Polamalu

AFC Pro Bowl Starter, AFC Defensive Player of the Week (Week 6)

CB Deshea Townsen

Pro Football Writers' "The Chief Award"



2007

HEAD COACH Mike Tomlin

Motorola Coach of the Week (Week 1), Motorola Coach of the Week

06 Alan Faneco

Associated Press All-Pro First Team, Pro Football Writers' "The Chief Award". PFW/PFWA AII-AFC

LB James Harri

Steelers MVP, GMC Defensive Player of the Week (Week 9), AFC Defensive Player of the Month (November), Associated Press All-Pro Second Team, PFW/PFWA All-AFC

RB Willie Parker

FedEx Ground Player of the Week (Week 8), PFW/PFWA All-AFC

Associated Press All-Pro Second Team

QB Ben Roethlisberge

FedEx Air Player of the Week (Week 9), FedEx Air Player of the Week (Week 16), AFC Offensive Player of the Week (Week 10), AFC Offensive Player of the Week (Week 16)

P Daniel Sepulveda

Joe Greene Great Performance Award, PFW/PFWA All-Rookie Team

CB Ike Taylor

AFC Defensive Player of the Week (Week 5), GMC Defensive Player of the Week (Week 5)

Walter Payton Steelers Man of the Year

HEAD COACH Mike Tomlin

Motorola Coach of the Week (Week 5), Motorola Coach of the Week (Week 9), Motorola Coach of the Week (Week 13), Motorola Coach

DEFENSIVE COORDINATOR Dick LeBeau

Pro Football Weekly Assistant Coach of the Year, USA Today All-Joe Team Defensive Coordinator

ASSISTANT COACH Keith Butler Pro Football Weekly Linebackers Coach of the Year

Joe Greene Great Performance Award

S Tyrone Carter

AFC Defensive Player of the Week (Week 17), GMC Sierra Defensive Player of the Week (Week 17)

Ed Block Courage Award, Pro Football Writers' "The Chief Award",

USA Today All-Joe Team

LB James Farrior Associated Press All-Pro Second-Team

USA Today All-Joe Team

LB James Harrison

Steelers MVP, Associated Press Defensive Player of the Year, Associated Press All-Pro First Team, PFW/PFWA Defensive Player of the Year, PFW/PFWA All-NFL, PFW/PFWA All-AFC, The Sporting News All-Pro, Sports Illustrated All-Pro, NFL Alumni Linebacker of the Year, GMC Sierra Defensive Player of the Year, AFC Defensive Player of the Week (Week 11), GMC Sierra Defensive Player of the Week (Week 11), GMC Sierra Defensive Player of the Week

C Justin Hartwig

(Week 13)

USA Today All-Joe Team


Super Bowl XLIII MVP

TE Heath Miller

USA Today All-Joe Team

RB Willie Parker

AFC Offensive Player of the Week (Week 1)



S Trov Polamalu

Associated Press All-Pro First-Team, AFC Defensive Player of the Week (Week 2), GMC Sierra Defensive Player of the Week (Week 2), Pro Football Weekly Midseason All-Pro Team, PFW/PFWA All-NFL, PFW/ PFWA All-AFC, The Sporting News All-Pro, Sports Illustrated All-Pro

K Jeff Reed

AFC Special Teams Player of the Week (Week 4)

QB Ben Roethlisberger

AFC Offensive Player of the Week (Week 5), FedEx Air Player of the Week (Week 5)

DE Aaron Smith

AFC Defensive Player of the Week (Week 15), USA Today All-Joe Team CB Deshea Townsend

GMC Sierra Defensive Player of the Week (Week 14)

WR Hines Ward

Walter Payton Steelers Man of the Year

LB LaMarr Woodle

GMC Sierra Defensive Player of the Week (Week 1), GMC Sierra Defensive Player of the Week (Week 7)

2009

AFC Defensive Player of the Week (Week 9)

LB James Farrio

Pro Football Writers' "The Chief Award"

LB James Harrison

AFC Defensive Player of the Week (Week 5), AFC Defensive Player of the Month (October), Pro Football Weekly's Mid-Season All-Pro Team

AFC Offensive Player of the Week (Week 4)

AFC Special Teams Player of the Week (Week 1)

QB Ben Roethlisberger

Steelers MVP, AFC Offensive Player of the Week (Week 15)

Joe Greene Great Performance Award, Pepsi NFL Rookie of the Week (Week 9), Pepsi NFL Rookie of the Week (Week 15)

Walter Payton Steelers Man of the Year

Steelers' Ed Block Courage Award winner

AFC Defensive Player of the Week (Week 16)

2010

Steelers MVP, Pro Football Weekly's Midseason All-Pro Team, AFC Defensive Player of the Week (Week 13), AFC Defensive Player of the Week (Week 14), Pro Bowl, Steelers MVP and Walter Payton Man of the Year, Sporting News' All-Pro Defense, NFL 101 AFC Defensive Player of the Year, Associated Press All-Pro First Team, AP NFL Defensive Player of the Year, Sports Illustrated All-Pro

LB James Harrisa

AFC Defensive Player of the Week (Week 2), Pro Football Weekly's Midseason All-Pro Team, Sporting News' All-Pro Defense, Associated Press All-Pro First Team, PFW/PFWA All-NFL Team

Pro Football Weeklu's Midseason All-Pro Team, Joe Greene Great Performance Award, Sporting News' All-Rookie Team, PFW/PFWA All-Rookie

QB Ben Roethlisberger
Pro Football Writers' "The Chief Award", AFC Offensive Player of the Week (Week 17)

LB Lawrence Timmons

AFC Defensive Player of the Week (Week 6), Pro Football Weekly's Midseason All-Pro Team, Sports Illustrated All-Pro

WR Emmanuel Sander

AFC Special Teams Player of the Week (Week 7)

WR Antonio Brown

AFC Special Teams Player of the Week (Week 12), Steelers MVP

LB James Farrio

Pro Football Writers' "The Chief Award"

OT Marcus Gilbe

Joe Greene Great Performance Award

Walter Payton Steelers Man of the Year

RB Rashard Mendenhali

AFC Offensive Player of the Week (Week 6)

USA Football's All-Fundamentals Team

Pro Football Weekly's Midseason All-Pro Team, AFC Defensive Player of the Week (Week 17), Associated Press All-Pro First Team, Pro Football Weekly/Professional Football Writers of America's All-NFL Team

C Maurkice Pounc

Associated Press All-Pro First Team, Pro Football Weekly/Professional Football Writers of America's All-NFL Team

QB Ben Roethlisberg

AFC Offensive Plauer of the Week (Week 5), AFC Offensive Plauer of the Week (Week 8), FedEx Air & Ground Player of the Week (Week 8)

AFC Defensive Player of the Month (October), Pro Football Weekly's Midseason All-Pro Team

2012

G Willie Colon

Ed Block Courage Award

AFC Special Teams Player of the Week (Week 5), AFC Special Teams Player of the Week (Week 13)


Walter Payton Steelers Man of the Year

TE Heath Miller

Steelers MVP

CB Ike Taylor

AFC Defensive Player of the Week (Week 9 at Giants)



C Maurkice Pouncey

2012 USA Football's All-Fundamentals Team, Associated Press All-Pro Second Team, Sporting News All-Pro

NT Casey Hampton

Pro Football Writers' "The Chief Award" OT Mike Adams

Joe Greene Great Performance Award

LS Greg Warren

2012 USA Football's All-Fundamentals Team

Sports Illustrated All-Pro

QB Charlie Batch

Byron "Whizzer" White Award (NFLPA)

2013

OB Ben Roethlisber

Elected Team Captain, AFC Offensive Player of the Week (Week 11), FedEx Air Player of the Week (Week 11), AFC Offensive Player of the Month (November), Steelers Walter Payton Man of the Year

AFC Special Teams Player of the Week (Week 7)

TE Heath Mille

Ed Block Courage Award Winner

S Troy Polamalu

AFC Defensive Player of the Week (Week 12), 2014 Pro Bowl

Joe Greene Great Performance Award, Pepsi Next NFL Rookie of the Week (Week 16)

CB Ike Taylo

Pro Football Writers' "The Chief Award"

WR Antonio Brown

Steelers MVP, 2014 Pro Bowl Selection, second-team AP All-Pro Selection (WR), PFWA All-AFC Team

WR Jerricho Cotchei

USA Today All-Joe Team

"The C	hief Award" Winner	's	
1988	Dan Rooney	2001	Lee Flowers
1989	Dwayne Woodruff	2002	Hines Ward
1990	Merril Hoge	2003	Mike Logan
1991	Gerald Williams	2004	Jerome Bettis
1992	Tunch Ilkin	2005	Alan Faneca
1993	D.J. Johnson	2006	Brett Keisel
1994	Rod Woodson	2007	Alan Faneca
1995	Levon Kirkland	2008	Ryan Clark
1996	Chad Brown	2009	James Farrior
1997	Darren Perry	2010	Ben Roethlisberger
1998	Jerome Bettis	2011	James Farrior
1999	Lee Flowers	2012	Casey Hampton
2000	Jerome Bettis	2013	lke Taylor
	Deshea Townsend		

"Joe Greene Great Performance Award" Winners					
1984	WR	Louis Lipps	2000	FB	Dan Kreider
1985	Р	Harry Newsome	2001	LB	Kendrell Bell
1986	LB	Anthony Henton	2002	OG	Kendall Simmons
1987	CB	Delton Hall	2003	S	Troy Polamalu
1988	RB	Warren Williams	2004	QВ	Ben Roethlisberger
1989	SS	Carnell Lake	2005	TE	Heath Miller
1990	TE	Eric Green	2006	WR	Santonio Holmes
1991	TE	Adrian Cooper	2007	Р	Daniel Sepulveda
1992	FS	Darren Perry	2008	LB	Patrick Bailey
1993	LB	Chad Brown	2009	WR	Mike Wallace
1994	RB	Bam Morris	2010	С	Maurkice Pouncey
1995	QΒ	Kordell Stewart	2011	OT	Marcus Gilbert
1996	FB	Jon Witman	2012	OT	Mike Adams
1998	OG	Alan Faneca	2013	RB	Le'Veon Bell
1999	WR	Trou Edwards			



Steeler	s MVPs	
1969	WR	Roy Jefferson
1970	DT	Joe Greene
1971	LB	Andy Russell
1972	RB	Franco Harris
1973	WR	Ron Shanklin
1974	S	Glen Edwards
1975	CB	Mel Blount
1976	LB	Jack Lambert
1977	QB	Terry Bradshaw
1978	QB	Terry Bradshaw
1979	WR	John Stallworth
1980	SS	Donnie Shell
1981	LB	Jack Lambert
1982	CB	Dwayne Woodruff
1983	PK	Gary Anderson
1984	WR	John Stallworth
1985	WR	Louis Lipps
1986	LB	Bryan Hinkle
1987	LB	Mike Merriweather
1988	LB	David Little
	CB	Rod Woodson
1989	WR	Louis Lipps
1990	CB	Rod Woodson
1991	LB	Greg Lloyd
1992	RB	Barry Foster
1993	СВ	Rod Woodson
1994	LB	Greg Lloyd
1995	QB	Neil O'Donnell
1996	RB	Jerome Bettis
1997	RB	Jerome Bettis
1998	LB	Levon Kirkland
1999	LB	Levon Kirkland
2000	RB	Jerome Bettis
2001	QB	Kordell Stewart
2002	LB	Joey Porter
	WR	Hines Ward
2003	WR	Hines Ward
2004	LB	James Farrior
2005	NT	Casey Hampton
	WR	Hines Ward
2006	RB	Willie Parker
2007	LB	James Harrison
2008	LB	James Harrison
2009	QВ	Ben Roethlisberger
2010	S	Troy Polamalu
2011	WR	Antonio Brown
2012	TE	Heath Miller
2013	WR	Antonio Brown
	a.a. ta bald	

Current players in bold.

LE'VEON BELL

2013 Joe Greene **Great Performance Award Winner**

A	
Abercrombie, Walter [RB], Baylor	1982-87
Adamchik, Ed [T], Pitt	1967
Adams, Bob [TE], Pacific	1969-71
Adams, Flozell (OT), Michigan State	2010
Adams, Mike (OT), Ohio State	2012-13
Adams, Mike [WR], Texas	1997
Adams, Paul [C], Morehead Teachers	1947
Agajanian, Ben [K], New Mexico	1945
Alban, Dick [E], Northwestern	1956-59
Alberghini, Tom [G], Holy Cross	1945
Albrecht, Art [C/OT], Wisconsin	1942
Alderton, John [E], Maryland	1953
Alexander, Brent [S], Tennessee State	2000-03
Allen, Chuck [LB], Washington	1970-71
Allen, Cortez [CB], The Citadel	2011-13
Allen, Dwane [LB], Santa Ana	1965
Allen, Jim [DB], UCLA	1974-77
Allen, Lou [T], Duke	1950-51
Allen, Will (S), Ohio State	2010-13
Alley, Don [WR], Adams State	1969
Allred, John [TE], Southern Cal.	2002
Alston, Lyneal [WR], Southern Mississipp	pi 1987
Andabaker, Rudy [G], Pitt	1952, 54
Anderson, Anthony [RB], Temple	1979
Anderson, Art [T], Idaho	1963
Anderson, Chet [E], Minnesota	1967
Anderson, Fred [DE], Prairie View A&M	1978
Anderson, Gary [K], Syracuse	1982-94
Anderson, Jesse [TE], Miss. State	1992
Anderson, Larry [DB], Louisiana Tech	1978-81
Anderson, Melvin [WR], Minnesota	1987
Anderson, Ralph [DB], West Texas State	1971-72
Apke, Steve [LB], Pitt	1987
Arndt, Al [G], South Dakota State	1935
Arndt, Dick [T], Idaho	1967-70
Arnfelt, Brian [DE], Northwestern	2013
Arnold, David [CB], Michigan	1989
Arnold, Jahine [WR], Fresno State	1996-98
Arnold, Jay [QB], Texas	1941
Artman, Corwan [T], Stanford	1933
Asbury, Willie [B], Kent State	1966-68
Askson, Burt [DE], Texas Southern	1971
Atkinson, Frank [T], Stanford	1963
August, Steve [OT], Tulsa	1984
Augusterfer, Gene [B], Catholic U.	1935
Austin, Ocie [DB], Utah State	1970-71
Avery, Steve [FB], Northern Michigan	1994-95
Aydelette, Buddy [OT/C], Alabama	1987
B	
Radar Rich [OR] North Carolina	1967

Badar, Rich [QB], North Carolina	1967
Bahr, Matt [K], Penn State	1979-80
Bailey, Henry [WR], UNLV	1997-98
Bailey, Patrick (LB), Duke	2008-09
Bailey, Rodney [DE], Ohio State	2001-03, 06
Baker, Conway [T], Centenary	1944**
Baker, Dallas (WR), Florida	2008
Baker, Ed [E], Washington State	1953
Baker, John [E], N. Carolina College	1963-67
Baker, Tim [WR], Texas Tech	2001
Baldacci, Lou [B], Michigan	1956
Ballman, Gary [B], Michigan State	1962-66
Balog, Bob [C], Denver	1949-50

December 1-by [DE/DT] France Michigan	1075.01
Banaszak, John [DE/DT], Eastern Michigan	1975-81
Bankston, Warren [RB], Tulane Barbolak, Pete [T], Purdue	1969-72 1949
Barnes, Johnnie [WR], Hampton	1995
Barnes, Reggie [LB], Oklahoma	1993
Barnett, Tom [B], Purdue	1959-60
Barry, Fred [DB], Boston College	1970
Bartaanen, Jim [C], Michigan	1938
Bartlett, Earl [B], Centre	1939
Basrak, Mike [C], Duquesne	1937-38
Bassi, Dick [G], Santa Clara	1941
Batch, Baron [RB], Texas Tech	2011-12
Batch, Charlie [QB], Eastern Michigan	2002-12
Battaglia, Marco [TE], Rutgers	2002
Battle, Arnaz (WR), Notre Dame	2010-11
Battles, Ainsley [S], Vanderbilt	2000, 04
Beachum, Kelvin [G], SMU	2012-13
Beams, Byron [T], Notre Dame	1959-60
Beasley, Tom [DE/DT], Virginia Tech	1978-83
Beatty, Charles [DB], North Texas State	1969-72
Beatty, Ed [C], Mississippi	1957-61
Becker, Wayland [E], Marquette	1939
Behning, Mark [OT], Nebraska	1986
Bell, Kendrell [LB], Georgia	2001-04
Bell, Le'veon [RB], Michigan State	2013
Bell, Myron [S], Michigan State 1994-97	, 2000-01
Bell, Richard [RB], Nebraska	1990
Bell, Theo [WR], Arizona 19	76, 78-80
Bentley, Albert [RB], Miami (Fla.)	1992
Berger, Mitch (P), Colorado	2008
Bernet, Ed [E], SMU	1955
Best, Greg [S], Kansas State	1983
Bettis, Jerome [RB], Notre Dame	1996-05
Bettis, Tom [LB], Purdue	1962
Billock, Frank [G], St. Mary's of Minnesso	ta 1937
Bingham, Craig [LB], Syracuse 19	82-84, 87
Binotto, John [B], Duquesne	1942
Bishop, Don [B], Los Angeles College	1958-59
Bishop, Harold [TE], Louisiana State	1998
Bivins, Charles [B], Morris Brown	1967
Blackledge, Todd [QB], Penn State	1988-89
Blackwell, Will [WR], San Diego State	1997-01
Blake, Antwon [CB], UTEP	2013
Blankenship, Brian [G], Nebraska	1987-91
Blankenship, Greg [LB], Cal. St. (Hay.)	1976
	, 1970-80
Blount, Mel [CB], Southern	1970-83
Bohannon, Fred [S/CB], Miss. Valley Stat	
Boiman, Rocky (LB), Notre Dame	2009
Bolkovac, Nick [T], Pitt	1953-54
Bond, Randall [QB], Washington	1939
Bonelli, Ernie [B], Pitt	1946 1987-88
Bono, Steve [QB], UCLA	
Booth, Clarence [B], SMU Botkin, Kirk [TE], Arkansas	
	1944**
	1944** 1996-97
Boures, Emil [C/G], Pitt	1944** 1996-97 1982-86
Boures, Emil [C/G], Pitt Bova, Tony [E], St. Francis 1942, 43*, 44	1944** 1996-97 1982-86 1**, 45-47
Boures, Emil [C/G], Pitt Bova, Tony [E], St. Francis 1942, 43*, 44 Bowers, R.J. [RB], Grove City	1944** 1996-97 1982-86 1**, 45-47 2001
Boures, Emil [C/G], Pitt Bova, Tony [E], St. Francis 1942, 43*, 44 Bowers, R.J. [RB], Grove City Bowman, Bill [B], William & Mary	1944** 1996-97 1982-86 1**, 45-47 2001 1957
Boures, Emil [C/G], Pitt Bova, Tony [E], St. Francis 1942, 43*, 44 Bowers, R.J. [RB], Grove City Bowman, Bill [B], William & Mary Boyd, Sam [E], Baylor	1944** 1996-97 1982-86 1**, 45-47 2001 1957 1939-40
Boures, Emil [C/G], Pitt Bova, Tony [E], St. Francis 1942, 43*, 44 Bowers, R.J. [RB], Grove City Bowman, Bill [B], William & Mary Boyd, Sam [E], Baylor Boyle, Jim [01], Tulane	1944** 1996-97 1982-86 4**, 45-47 2001 1957 1939-40 1987-88
Boures, Emil [C/G], Pitt Bova, Tony [E], St. Francis. 1942, 43*, 44 Bowers, R.J. [RB], Grove City Bowman, Bill [B], William & Mary Boyd, Sam [E], Baylor Boyle, Jim [01], Tulane Boyle, Shorty [E]	1944** 1996-97 1982-86 1**, 45-47 2001 1957 1939-40 1987-88 1934
Boures, Emil [C/G], Pitt Bova, Tony [E], St. Francis 1942, 43*, 44 Bowers, R.J. [RB], Grove City Bowman, Bill [B], William & Mary Boyd, Sam [E], Baylor Boyle, Jim [01], Tulane	1944** 1996-97 1982-86 4**, 45-47 2001 1957 1939-40 1987-88

Bradshaw, Jim [B], Chattanooga	1963-67
Bradshaw, Terry [QB], La. Tech	1970-83
Brady, Jeff [LB], Kentucky	1991
Brady, Pat [B], Nevada	1952-54
Brandau, Art [C], Tennessee	1945-46
Brandt, Jim [B], St. Thomas	1952-54
Bray, Maurice [T], SMU	1935-36
Breedlove, Rod [LB], Maryland	1965-68 1937
Breedon, Bill [B], Oklahoma	1965-66
Breen, Gene [LB], Virginia Tech Brett, Ed [E], Washington State	1936-37
Brewster, Pete [E], Purdue	1959-60
Brister, Bubby [QB], Northeast La.	1986-92
Britt, Jessie [WR], North Carolina A&	
Britt, Ralph [TE], North Carolina State	
Brooks, Barrett [T], Kansas State	2003-05
Brooks, Dorian (G), James Madison	2010
Broussard, Fred [C], Texas A & M	1955
Brovelli, Angelo [QB], St. Mary's (Cal.	
Brown, Antonio (WR), Central Michiga	
Brown, Anthony [T], Utah	1999
Brown, Chad [LB], Colorado	1993-96,06
Brown, Chris [CB/S], Notre Dame	1974-85
Brown, Curtis [CB], Texas	2011-13
Brown, Dante [RB], Memphis	2003-04
Brown, Dave [DB], Michigan	1975
Brown, Dee [RB], Syracuse	2003
Brown, Ed [QB], San Francisco	1962-65
Brown, Ernie [DL], Syracuse	1999
Brown, J. B. [DB], Maryland	1997
Brown, John [T], Syracuse	1967-72
Brown, Kris [K], Nebraska	1999-01
Brown, Lance [CB], Indiana	1998-99
Brown, Larry (TE/0T), Kansas	1971-84
Brown, Levi [OT], Penn State	2013
Brown, Tom [E], William & Mary	1942
Brown, Tom [E], William & Mary	1942
Brown, William [QB], Texas Tech	1945
Browning, Greg [E], Denver	1947
Bruder, Henry [QB], Northwestern	1940
Bruener, Mark [TE], Washington	1995-03
Brumbaugh, Boyd [B], Duquesne	1939-41
Brumfield, Jim [RB], Ind. St. (Ind.)	1971
Brundage, Dewey [E], Brigham Young	
Bruney, Fred [B], Ohio State	1956-57
Bruno, John [P], Penn State	1987
Bryant, Corbin (DE), Northwestern	2011
Bryant, Fernando (CB), Alabama	2008
Bryant, Hubie [WR], Minnesota	1970
Bucek, Felix [G], Texas A & M	1946
Buckner, Brentson [DE], Clemson	
n [o] m .	1994-96
Buda, Carl [G], Tulsa	1945
Bukich, Rudy [QB], Southern Cal.	1945 1960-61
Bukich, Rudy [QB], Southern Cal. Bulger, Chester [T], Auburn	1945 1960-61 1944**
Bukich, Rudy [QB], Southern Cal. Bulger, Chester [T], Auburn Bullocks, Amos [B], Southern Illinois	1945 1960-61 1944** 1966
Bukich, Rudy [OB], Southern Cal. Bulger, Chester [T], Auburn Bullocks, Amos [B], Southern Illinois Burleson, John [G], SMU	1945 1960-61 1944** 1966 1933
Bukich, Rudy [DB], Southern Cal. Bulger, Chester [T], Auburn Bullocks, Amos [B], Southern Illinois Burleson, John [G], SMU Burnett, Joe (CB), Florida	1945 1960-61 1944** 1966 1933 2009
Bukich, Rudy [0B], Southern Cal. Bulger, Chester [T], Auburn Bullocks, Amos [B], Southern Illinois Burleson, John [G], SMU Burnett, Joe [CB], Florida Burnett, Len [DB], Oregon	1945 1960-61 1944** 1966 1933 2009 1961
Bukich, Rudy [0B], Southern Cal. Bulger, Chester [T], Auburn Bullocks, Amos [B], Southern Illinois Burleson, John [G], SMU Burnett, Joe (CB), Florida Burnett, Len [0B], Oregon Burnette, Tom [B], North Carolina	1945 1960-61 1944** 1966 1933 2009 1961 1938
Bukich, Rudy [0B], Southern Cal. Bulger, Chester [T], Auburn Bullocks, Amos [B], Southern Illinois Burleson, John [G], SMU Burnett, Joe (CB), Florida Burnett, Len [DB], Oregon Burnette, Tom [B], North Carolina Burrell, John [E], Rice	1945 1960-61 1944** 1966 1933 2009 1961 1938 1962-64
Bukich, Rudy [DB], Southern Cal. Bulger, Chester [T], Auburn Bullocks, Amos [B], Southern Illinois Burleson, John [G], SMU Burnett, Joe (CB), Florida Burnett, Len [DB], Oregon Burnette, Flom [B], North Carolina Burrell, John [E], Rice Burress, Plaxico [WR], Michigan State 20	1945 1960-61 1944** 1966 1933 2009 1961 1938 1962-64 00-04,2012-13
Bukich, Rudy [0B], Southern Cal. Bulger, Chester [T], Auburn Bullocks, Amos [B], Southern Illinois Burleson, John [G], SMU Burnett, Joe [CB], Florida Burnett, Len [0B], Oregon Burnette, Tom [B], North Carolina Burrell, John [E], Rice Burress, Plaxico [WR], Michigan State 20 Butler, Bill [0B/KR], Chattanooga	1945 1960-61 1944** 1966 1933 2009 1961 1938 1962-64 00-04,2012-13
Bukich, Rudy [DB], Southern Cal. Bulger, Chester [T], Auburn Bullocks, Amos [B], Southern Illinois Burleson, John [G], SMU Burnett, Joe (CB), Florida Burnett, Len [DB], Oregon Burnette, Flom [B], North Carolina Burrell, John [E], Rice Burress, Plaxico [WR], Michigan State 20	1945 1960-61 1944** 1966 1933 2009 1961 1938 1962-64 00-04,2012-13

2014 PLAYERS



G	
Cabrelli, Larry [E], Colgate	1943•
Calcagni, Ralph [T], Pennsylvania	1947
Caliguire, Dean [G/C], Pitt	1991-92
Call, John [B], Colgate	1959
Calland, Lee [DB], Louisville	1969-72
Calloway, Chris [WR], Michigan	1990-91
Calvin, Tom [B], Alabama	1952-54
Cameron, Paul [B], UCLA	1954
Campbell, Bob [RB], Penn State	1969
Campbell, Don [T], Carnegie Tech	1939-41
Campbell, Glenn [E], Emporia State	1935
Campbell, John [LB], Minnesota	1965-69
Campbell, Leon [B], Arkansas	1955
Campbell, Ray [LB], Marquette	1958-60
Campbell, Russ [TE], Kansas State	1992
Campbell, Scott [QB], Purdue	1984-86
Canale, Rocco [G], Boston College	1943
Capers, Wayne [WR], Kansas	1983-84
Capizzi, Jason (OT), Indiana (Pa.)	2007-08
Capp, Dick [E], Boston College	1968
Cara, Dom [E], North Carolina State	1937-38
Cardwell, Joe [T], Duke	1937-38
Carpenter, Preston [E], Arkansas	1960-63
Carr, Gregg [LB], Auburn	1985-88
Carter, Chris [LB], Fresno State	2011-13
Carter, Rodney [RB], Purdue	1987-89
Carter, Tyrone [S], Minnesota	2004-09

Cash, Keith [TE], Texas	1991
Casper, Charles [QB], TCU	1935
Catano, Mark [DE/DT], Valdosta State	1984-85
Cenci, John [C], Pitt	1956
Chamberlain, Garth [G], BYU	1945
Chandnois, Lynn [B], Michigan State	1950-56
Cheatham, Ernest [T], Loyola	1954
Cherry, Edgar [B], Hardin-Simmons	1939
Cherundolo, Chuck [C], Penn State 194	11-42, 45-48
Christy, Dick [B], North Carolina State	1958
Cibulas, Joe [T], Duquesne	1945
Ciccone, Ben [C], Duquesne	1934-35
Cichowski, Gene [B], Indiana	1957
Cifelli, Gus [T], Notre Dame	1954
Cifers, Bob [QB], Tennessee	1947-48
Clack, Jim [C/G], Wake Forest	1971-77
Clancy, Kendrick [NT], Mississippi	2000-04
Clark, Jim [B], Pitt	1933-34
Clark, Mike [K], Texas A & M	1964-67
Clark, Reggie [LB], North Carolina	1994
Clark, Ryan [S], LSU	2006-13
Clark, Spark [RB], Akron	1987
Clay, John [RB], Wisconsin	2011
Clayton, Harvey [CB], Florida State	1983-86
Clement, Henry [TE], North Carolina	1961
Clement, John [B], SMU	1946-48
Cline, Jackie [DE], Alabama	1987
Cline, Tony [TE], Stanford	1999
Clinkscales, Joey [WR], Tennessee	1987-88
Cobb, Marvin [DB], Southern Cal.	1970
Cobb, Patrick [RB], North Texas	2006
Codie, Nakia [S], Baylor	2000
Colclough, Ricardo [CB], Tusculum	2004-06
Cole, Robin [LB], New Mexico	1977-87
Cole, Terry [B], Indiana	1970
Coleman, Andre [WR], Kansas St.	1997-98
Collier, Mike [RB], Morgan State	1975
Collier, Reggie [QB], So. Mississippi	1987
Collins, Jack (RB), Texas	1962
Colon, Willie [OT] Hofstra	2006-12
	8-81, 83-84
Combs, Chris [DE], Duke	2000-01
Compagno, Tony [B], St. Mary's of Calif	
Compton, Dick [E], McMurry	1967-68
Condit, Merlyn [B], Carnegie Tech	1940, 46
Conley, Steve [LB], Arkansas	1996-98
Conn, Dick [DB], Georgia	1974
Connelly, Mike [C], Utah State	1968
Conrad, Chris [T], Fresno State	1998-99
Conti, Enio [G], Bucknell	1943
	1941, 45-46
Cooper, Adrian [TE], Oklahoma	1991-93
Cooper, Marquis [LB], Washington	2006-07
	1933
Cooper, Sam [T], Geneva Cordileone, Lou [G], Clemson	1962-63
Corley, Anthony [RB], Nevada-Reno	1982-63
Coronado, Bob [E], Pacific	1961
Cotton Puscell [R] Toyas Mines	ate 2011-13 1942
Cotton, Russell [B], Texas Mines	1942
Courson, Steve [G], South Carolina	1978-83
Cousino, Brad [LB], Miami (Ohio)	
Craft, Russ [B], Alabama	1954
Cregar, William [G], Holy Cross	1947-48
Crennel, Carl [LB], West Virginia	1970
Critchfield, Larry [G], Grove City	1933

Croft, Winfield [G], Utah	1936
Cromartie-Smith, Damon [S], UTEP	2011-12
Cropper, Marshall [E], Maryland	1967-69
Cunningham, Bennie [TE], Clemson	1976-85
Currivan, Don [E], Boston College	19440
Curry, Roy [B], Jackson State	1963
Cushing, Matt [TE], Illinois	1999, 2000-04
Cuthbert, Randy [RB], Duke	1993-94

31 1	
D	
Dafney, Bernard, [OL], Tennessee	1996
Daigle, Anthony [RB], Fresno State	1994
Dailey, Ted [E], Pitt	1933
Daniel, Willie [B], Mississippi State	1961-66
Davenport, Najeh [RB], Miami(Fla.)	2006-08
Davenport, Charles [WR], N. C. State	1992-94
Davidson, Bill [B], Temple	1937-39
Davidson, Kenny [DE], Louisiana State	1990-93
Davis, Art [B], Mississippi State	1956
Davis, Bruce (LB), UCLA	2008
Davis, Carey (FB), Illinois	2007-09
Davis, Charlie [DT], TCU	1974
Davis, Dave [WR], Tennessee State	1973
Davis, Henry [LB], Grambling	1970-73
Davis, Lorenzo [WR], Youngstown State	1990
Davis, Paul [QB], Otterbein	1947-48
Davis, Robert [E], Penn State	1946-50
Davis, Russell [RB], Michigan	1980-83
Davis, Sam [G], Allen	1967-79
Davis, Steve [RB], Delaware State	1972-74
Dawkins, Tommy [DE], Appalachian State	1987
Davis, Travis [S], Notre Dame	1999
Dawson, Dermontti [C], Kentucky	1988-00
Dawson, Len [QB], Purdue	1957-59
DeCarbo, Nick [G], Duquesne	1933
DeCarlo, Art [B], Georgia	1953
DeCastro, David (G), Stanford	2012-13
Dekker, Jon (TE), Princeton	2007-08
Deloplaine, Jack [RB], Salem (W.Va.)	1976-79
Demko, George [T], Appalachian State	1961
Dempsey, John [T], Bucknell	1934
DePascal, Carmine [E], Wichita	1945
DePaul, Henry [G], Duquesne	1945
Derby, Dean [B], Washington	1957-61
Dess, Darrell [G], North Carolina State	1958
Dial, Buddy [E], Rice	1959-63
Dickey, Charlie [G], Arizona	1987
Dicus, Chuck [WR], Arkansas	1973
Didio, Mark [WR], Connecticut	1992
Dirden, Johnnie [WR], Sam Houston State	1981
Dixon, Dennis (QB), Oregon	2008-11
Dockery, John [DB], Harvard	1972-73
Dodrill, Dale [G], Colorado A & M	1951-59
Dodson, Les [B], Mississippi	1941
Doehring, John [B]	1935
Doering, Chris [WR], Florida	2003-04
Dolly, Dick [E], West Virginia	1941-45
Doloway, Cliff [E], Carnegie Tech	1935
Donelli, Allan [B], Duquesne	1941-42
Donnalley, Rick [C-G], North Carolina	1982-83
Dornbrook, Thom [G-C], Kentucky	1979
Douds, Forrest [T], Washington & Jefferson	1933-35
Dougherty, Bob [LB], Kentucky	1958
Douglas, Bob [B], Kansas State	1938
Doyle, Dick [B], Ohio State	1955

STEELERS All-Time Roster

Doyle, Ted [T], Nebraska 1938-4	12, 43 •, 440	Fiske, Max [B], DePaul	1936-39	Goff, Clark [T], Florida	1940
Drulis, Al [B], Temple	1947	Flanagan, Dick [G], Ohio State	1953-55	Golden, Robert [S], Arizona	2012-13
Druschel, Rick [G-OT], North Carolina S	State 1974	Flowers, Erik [DE], Louisiana State	2003	Goldsmith, Bill [C], Emporia Tchrs	1947
Dudley, Bill [B], Virginia	1942, 45-46	Flowers, Lee [DB], Georgia Tech	1995-02	Gonda, George [B], Duquesne	1942
Duffy, Roger [C-G], Penn State	1998-01	Foggie, Fred [CB], Minnesota	1994	Gonzalez, Pete [QB], Pitt	1998-99
Dugan, Len [C], Wichita	1939	Folkins, Lee [E], Washington	1965	Goodman, John [DE/DT], Oklahoma	1981-85
Duggan, Gil [T], Oklahoma	19440	Foltz, Vernon [C], St. Vincent	1945	Goodson, John [P], Texas	1982
Duhart, Paul [B], Florida	1945	• • • •	08, 2010-13	Gorinski, Walt [B], LSU	1946
Dunaway, Craig [TE], Michigan	1973	Ford, Darryl [LB], New Mexico State	1992	Gothard, Preston [TE], Alabama	1985-88
Dungy, Tony [DB], Minnesota	1977-78	Ford, Henry [B], Pitt	1956	Gowdy, Cornell [CB], Morgan State	1987-88
Dunn, David [WR], Fresno State	1998	Ford, Moses [WR], Fayetteville State	1987	Grabowski, Ted [C], Duquesne	1939-40
Dunn, Gary [DT-NT], Miami (Fla.)	1977-87	Fordham, Todd [T], Florida State	2003	Gradkowski, Bruce [QB], Toledo	2013
Dutton, Bill [B], Pitt	1946	Foruria, John [B], Idaho	1967-68	Graff, Neil [OB], Wisconsin	1976-77
Dwyer, Jonathan (RB), Georgia Tech	2010-13	Foster, Barry [RB], Arkansas	1990-94	Graham, Jeff [WR], Ohio State	1991-93
E		Foster, Ramon (T), Tennessee	2009-13	Graham, Ken [DB], Washington State	1970
_		Fournet, Sid [G], LSU	1957	Graham, Kent [QB], Ohio State	2000
Eason, Nick (DE), Clemson	2007-10	Fox, Keyaron, (LB), Georgia Tech	2008-10	Graham, Shayne (K), Virginia Tech	2013
Eaton, Vic [QB], Missouri	1955	Francis, Sam [B], Nebraska	1939	Gravelle, Gordon [OT], BYU	1972-76
Echols, Terry [LB], Marshall	1984	Frank, Joe [T], Georgetown	1943•	Graves, Ray [C], Tennessee	1943
Edge, Shayne [P], Florida	1996		2005, 07-09	Graves, Tom [LB], Michigan State	1979
Edwards, Dave [S], Illinois	1985-87	Freeman, Lorenzo [NT/DT], Pitt	1987-90	Gray, Sam [E], Tulsa	1946-47
Edwards, Troy [WR], Louisiana Tech	1999-01	French, Ernest [S], Alabama A&M	1972	Grebinski, Ted [C], Duquesne	1939-40
Edwards, Glen [DB], Florida A & M	1971-77	Frketich, Len [T], Penn State	1945	Green, Bob [K], Florida Green, Eric [TE], Liberty	1960-6:
Elder, Donnie [CB], Memphis State	1986	Fuamatu-Ma'afala, Chris [RB], Utah	1998-02		1990-94
Elliott, Jim [K], Presbyterian	1967	Fugler, Dick [T], Tulane Fuller, Randy, [DB], Tennessee State	1952 1995-97	Green, Isaiah [CB], Fresno State Greene, Joe [DT], North Texas State	2013 1969-83
Ellstrom, Marv [B], Oklahoma	1935	Fullerton, Ed [B], Maryland	1953	Greene, Kevin [LB], Auburn	1993-9
	53-54, 58-59	Fuqua, John [B], Morgan State	1970-76	Greene, Tracy [TE], Grambling	1995-9
Embernate, Nik [G], San Diego State	2013	Furness, Steve [DT], Rhode Island	1972-80	Greeney, Norm [G], Notre Dame	1934-3
Emmons, Carlos [LB], Arkansas State	1996-99 1933	Turriess, Steve [DT], Milode Island	1372-00	Greenwood, L.C. [DE], Ark. AM&N	1969-8:
Engebretsen, Paul [G], Northwestern	1933	G		Griffin, Larry [CB/S], North Carolina	1987-93
Engles, Rick [P], Tulsa Erenberg, Rich [RB], Colgate	1984-86	Gage, Bob [B], Clemson	1949-50	Grigas, John [B], Holy Cross	19440
Ernster, Paul (P), Northern Arizona	2008	Gagner, Larry [G], Florida	1966-69	Grisham, Tyler (WR) Clemson	2009-10
Essex, Trai [T], Northwestern	2005-11	Galloway, Joey (WR), Ohio State	2009	Gros, Earl [B], LSU	1967-69
Euhus, Tim [TE], Oregon State	2006	Gammon, Kendall [OL], Pittsburg State		Grossman, Randy [TE], Temple	1974-81
Evans, Donald [DE], Kentucky	1990-93	Gandy, Wayne [T], Auburn	1999-02	Gunderman, Bob [B], Virginia	1957
Evans, Jon [E], Oklahoma A & M	1958	Gaona, Bob [T], Wake Forest	1953-56	Gunnels, Riley [T], Georgia	1956-66
Evans, Ray [QB], Kansas	1948	Garnaas, Wilford [B], Minnesota	1946-48	313	
Everett, Thomas [FS], Baylor	1987-91	Gardocki, Chris [P], Clemson	2004-06	Н	
		Garrett, Reggie [WR], Eastern Michiga		Hackney, Elmer [B], Kansas State	1941
F		Garrity, Gregg [WR], Penn State	1983	Haggans, Clark [LB], Colorado State	2000-07
Faneca, Alan [G], Louisiana State	1998-07	Garvin, Terence [LB], West Virginia	2013	Haggerty, Mike [G], Miami	1967-70
Fangupo, Hebron [DT], Brigham Young	2012-13	Gary, Keith [DE], Oklahoma	1983-88	Haines, Byron [B], Washington	1937
Farquhar, John [TE], Duke	1996	Gasparella, Joe [QB], Notre Dame	1948, 50-51	Hairston, Russell [WR], Kentucky	1987
Farrar, Venice [B], North Carolina State	1938-39	Gauer, Charles [E], Colgate	1943	Haley, Dick [B], Pitt	1961-64
Farrior, James [LB], Virginia	2002-11	Gay, William (CB), Louisville 20	07-11, 2013	Hall, Delton [CB], Clemson	1987-91
Farrell, Ed [B], Muhlenberg	1938	Geason, Cory [TE], Tulane	2000,01	Hall, Ron [B], Missouri Valley	1959
Farris, Kris [T], UCLA	1999	Gentry, Byron [G], Southern Cal.	1937-39	Haller, Alan [CB], Michigan State	1992, 93
Farroh, Shipley [GB], Iowa	1938	George, Matt [K], Chapman	1998	Ham, Jack [LB], Penn State	1971-8
Faumui, Taase [DL], Hawaii	1994-95	Gerela, Roy [PK], New Mexico State	1971-78	Hampton, Casey [NT], Texas	2001-1
Fedell, Steve (LB), Pittsburgh	1981-82	Geri, Joe [B], Georgia	1949-51	Hanlon, Bob [B], Loras	194
Feher, Nick [G], Georgia	1955	Gibson, Oliver [DT], Notre Dame	1995-98	Hanneman, Craig [DE], Oregon State	1972-7
Feniello, Garry [G], Wake Forest	1947	Gibson, Thaddeus [LB], Ohio State	2010	Hanratty, Terry [QB], Notre Dame	1969-7
Ferguson, Bob [B], Ohio State	1962-63	Gilbert, Marcus [T], Florida	2011-13	Hanson, Tom [B], Temple	193
Ferry, Lou [T], Villanova	1952-55	Gildea, John [QB], St. Bonaventure	1935-37	Harkey, Lem [B], Emporia	195
Fiala, John [LB], Washington	1998-02	Gildon, Jason [LB], Oklahoma State	1994-03	Harper, Maurice [C], Austin	194
Fife, Ralph [C], Pitt	1946	Gillespie, Scoop [RB], William Jewell	1984	Harris, Bill [E], Hardin-Simmons	193
Figures, Deon [CB], Colorado	1993-96	Gilliam, Joe [QB], Tennessee State	1972-1975	Harris, Franco [RB], Penn State	1972-8
Fike, Dan [OL], Florida	1993	Gilreath, David [WR], Wisconsin	2012	Harris, Lou [B], Kent State	196
Filchock, Frank [QB], Indiana	1938	Girard, Earl [B], Wisconsin	1957	Harris, Sunny (DE), Oregon	2009-1
Finks, Jim [QB], Tulsa	1949-55	Glamp, Joe [B], LSU	1947-49	Harris, Tim [RB], Washington State	198
Finn, Mike [OT], ArkPine Bluff	1993	Glass, Glenn [B], Tennessee	1962-63	Harrison, Arnold [LB], Georgia	2006-0
Fisher, Doug [LB], San Diego State	1969-70	Glass, Park [C], Westminster	1947	Harrison, James [LB], Kent State	2002, 04-1
Fisher, Everett [B], Santa Clara	1940	Glatz, Fred [E], Pitt	1956	Harrison, Nolan [DE], Indiana	1997-99

1940

Fisher, Everett [B], Santa Clara

Fisher, Ray [T], Eastern Illinois

Glatz, Fred [E], Pitt

Glick, Gary [B], Colorado A & M


1974-77

1956 Harrison, Nolan [DE], Indiana

1956-59 Harrison Reggie [RB], Cincinnati

FOOTBALL STAFF

Harrison, Richard [E], Boston College	1964
Harrison, Robert [LB], Oklahoma	1964
Hartings, Jeff [C], Penn State	2001-06
Hartley, Howard [B], Duke	1949-52
Hartwig, Justin (C), Kansas	2008-09
Haselrig, Carlton [G], Pitt-Johnstown	1990-93
Hastings, Andre [WR], Georgia	1993-96
Hawkins, Courtney [WR], Michigan Star	
Hawthorne, Greg [RB], Baylor	1979-83
Hayduk, Henry [G], Washington State	1935
	.959-60, 62
Hayes, Jonathan [TE], Iowa	1994-96
Haynes, Verron [RB], Georgia	2002-07
Hays, George [E], St. Bonaventure	1950-52
Hebert, Ken [E & K], Houston	1968
Hegarty, Bill [T], Villanova	1953
Held, Paul [QB], San Jose State	1954
Heller, Warren [B], Pitt	1934-36
Henderson, Jon [B], Colorado State	1968-69
Hendley, Dick [QB], Clemson	1951
Henry, Kevin [DE], Mississippi State	1993-00
Henry, Mike [LB], Southern Cal.	1959-61
Henry, Urban [T], Georgia Tech	1964
Hensley, Dick [E], Kentucky	1952
Henson, Ken [C], TCU	1965
Henton, Anthony [LB], Troy State	1986, 88
Hewitt, Bill [E], Michigan	1943
Heyward, Cameron [DE], Ohio State	2011-13
Hickey, Howard [E], Arkansas	1941
Hill, Derek [WR], Arizona	1989-90
Hill, Harlon [E], Florence State	1962
Hill, Jim [B], Tennessee	1955
Hillebrand, Jerry [LB], Colorado	1968-70
Hills, Tonu (OT), Texas	
Hills, Tony (OT), Texas Hilton, John [E], Richmond	2008-10
Hilton, John [E], Richmond	2008-10 1965-69
Hilton, John [E], Richmond Hines, Glen Ray [OT], Arkansas	2008-10 1965-69 1973
Hilton, John [E], Richmond Hines, Glen Ray [OT], Arkansas Hinkle, Bryan [LB], Oregon	2008-10 1965-69 1973 1982-93
Hilton, John [E], Richmond Hines, Glen Ray [OT], Arkansas Hinkle, Bryan [LB], Oregon Hinkle, John [B], Syracuse	2008-10 1965-69 1973 1982-93 1943•
Hilton, John [E], Richmond Hines, Glen Ray [0T], Arkansas Hinkle, Bryan [LB], Oregon Hinkle, John [B], Syracuse Hinnant, Mike [TE], Temple	2008-10 1965-69 1973 1982-93 1943• 1988-89
Hilton, John [E], Richmond Hines, Glen Ray [OT], Arkansas Hinkle, Bryan [LB], Oregon Hinkle, John [B], Syracuse Hinnant, Mike [TE], Temple Hinte, Hale [E], Pitt	2008-10 1965-69 1973 1982-93 1943• 1988-89 1942
Hilton, John [E], Richmond Hines, Glen Ray [07], Arkansas Hinkle, Bryan [LB], Oregon Hinkle, John [B], Syracuse Hinnant, Mike [TE], Temple Hinte, Hale [E], Pitt Hinton, Chuck [7], North Carolina College	2008-10 1965-69 1973 1982-93 1943• 1988-89 1942 2 1964-71
Hilton, John [E], Richmond Hines, Glen Ray [OT], Arkansas Hinkle, Bryan [LB], Oregon Hinkle, John [B], Syracuse Hinnant, Mike [TE], Temple Hinte, Hale [E], Pitt Hinton, Chuck [T], North Carolina Collego Hipps, Claude [B], Georgia	2008-10 1965-69 1973 1982-93 1943• 1988-89 1942 2 1964-71 1952-53
Hilton, John [E], Richmond Hines, Glen Ray [OT], Arkansas Hinkle, Bryan [LB], Oregon Hinkle, John [B], Syracuse Hinnant, Mike [TE], Temple Hinte, Hale [E], Pitt Hinton, Chuck [T], North Carolina College Hipps, Claude [B], Georgia Hoague, Joe [B], Colgate	2008-10 1965-69 1973 1982-93 1943• 1988-89 1942 2 1964-71 1952-53
Hilton, John [E], Richmond Hines, Glen Ray [07], Arkansas Hinkle, Bryan [LB], Oregon Hinkle, John [B], Syracuse Hinnant, Mike [TE], Temple Hinte, Hale [E], Pitt Hinton, Chuck [7], North Carolina College Hipps, Claude [B], Georgia Hoague, Joe [B], Colgate Hoak, Dick [B], Penn State	2008-10 1965-69 1973 1982-93 1943• 1988-89 1942 2 1964-71 1952-53 1941-42, 46 1961-70
Hilton, John [E], Richmond Hines, Glen Ray [07], Arkansas Hinkle, Bryan [LB], Oregon Hinkle, John [B], Syracuse Hinnant, Mike [TE], Temple Hinte, Hale [E], Pitt Hinton, Chuck [T], North Carolina College Hipps, Claude [B], Georgia Hoague, Joe [B], Colgate Hoak, Dick [B], Penn State Hoel, Bob [G], Minnesota	2008-10 1965-69 1973 1982-93 1943• 1988-89 1942 2 1964-71 1952-53 1941-42, 46 1961-70
Hilton, John [E], Richmond Hines, Glen Ray [0T], Arkansas Hinkle, Bryan [LB], Oregon Hinkle, John [B], Syracuse Hinnant, Mike [TE], Temple Hinte, Hale [E], Pitt Hinton, Chuck [T], North Carolina College Hipps, Claude [B], Georgia Hoague, Joe [B], Colgate Hoak, Dick [B], Penn State Hoel, Bob [G], Minnesota Hoffmann, Dave [LB], Washington	2008-10 1965-69 1973 1982-93 1988-89 1942 2 1964-71 1952-53 1941-42, 46 1961-70 1935
Hilton, John [E], Richmond Hines, Glen Ray [07], Arkansas Hinkle, Bryan [LB], Oregon Hinkle, John [B], Syracuse Hinnant, Mike [TE], Temple Hinte, Hale [E], Pitt Hinton, Chuck [7], North Carolina College Hipps, Claude [B], Georgia Hoague, Joe [B], Colgate Hoak, Dick [B], Penn State Hoel, Bob [G], Minnesota Hoffmann, Dave [LB], Washington Hogan, Darrell [G], Trinity-Texas	2008-10 1965-69 1973 1982-93 1983-89 1988-89 1942 2 1964-71 1952-53 1941-42,46 1961-70 1935 1993
Hilton, John [E], Richmond Hines, Glen Ray [OT], Arkansas Hinkle, Bryan [LB], Oregon Hinkle, John [B], Syracuse Hinnant, Mike [TE], Temple Hinte, Hale [E], Pitt Hinton, Chuck [T], North Carolina College Hipps, Claude [B], Georgia Hoague, Joe [B], Colgate Hoak, Dick [B], Penn State Hoel, Bob [G], Minnesota Hoeffmann, Dave [LB], Washington Hogan, Darrell [G], Trinity-Texas Hoge, Merril [RB], Idaho State	2008-10 1965-69 1973 1982-93 1943• 1988-89 1942 2 1964-71 1952-53 1941-42, 46 1961-70 1935 1949-53
Hilton, John [E], Richmond Hines, Glen Ray [0T], Arkansas Hinkle, Bryan [LB], Oregon Hinkle, John [B], Syracuse Hinnant, Mike [TE], Temple Hinte, Hale [E], Pitt Hinton, Chuck [T], North Carolina College Hipps, Claude [B], Georgia Hoague, Joe [B], Colgate Hoak, Dick [B], Penn State Hoel, Bob [G], Minnesota Hoffmann, Dave [LB], Washington Hogan, Darrell [G], Tinitty-Texas Hoge, Merril [RB], Idaho State Hohn, Bob [B], Nebraska	2008-10 1965-69 1973 1982-93 1988-89 1988-89 1942 9 1964-71 1952-53 1941-42, 46 1961-70 1993 1949-53 1987-93 1965-69
Hilton, John [E], Richmond Hines, Glen Ray [0T], Arkansas Hinkle, Bryan [LB], Oregon Hinkle, Bryan [LB], Syracuse Hinnant, Mike [TE], Temple Hinte, Hale [E], Pitt Hinton, Chuck [T], North Carolina College Hipps, Claude [B], Georgia Hoague, Joe [B], Colgate Hoague, Joe [B], Colgate Hoague, Joe [B], Washington Hogan, Darrell [G], Tirnity-Texas Hoge, Merril [RB], Idaho State Hohn, Bob [B], Nebraska Hoke, Chris [DT], BYU	2008-10 1965-69 1973 1982-93 1943• 1988-89 1942 9 1964-71 1952-53 1941-42, 46 1961-70 1935 1949-53 1949-53 1965-69 2001-11
Hilton, John [E], Richmond Hines, Glen Ray [OT], Arkansas Hinkle, Bryan [LB], Oregon Hinkle, Bryan [LB], Syracuse Hinnant, Mike [TE], Temple Hinte, Hale [E], Pitt Hinton, Chuck [T], North Carolina College Hipps, Claude [B], Georgia Hoague, Joe [B], Colgate Hoague, Joe [B], Colgate Hoague, Joe [B], Fenn State Hoel, Bob [G], Minnesota Hoffmann, Dave [LB], Washington Hogan, Darrell [G], Tirinity-Texas Hoge, Merrii [RB], Idaho State Hohn, Bob [B], Nebraska Hoke, Chris [DT], BYU Holcomb, Bill [T], Texas Tech	2008-10 1965-69 1973 1982-93 1982-93 1998-89 1942 1964-71 1952-53 1941-42,46 1961-70 1935 1993 1949-53 1987-93 1987-93 1965-69 2001-11
Hilton, John [E], Richmond Hines, Glen Ray [OT], Arkansas Hinkle, Bryan [LB], Oregon Hinkle, John [B], Syracuse Hinnant, Mike [TE], Temple Hinte, Hale [E], Pitt Hinton, Chuck [T], North Carolina College Hinton, Chuck [T], North Carolina College Hook, Joe [B], Colgate Hoak, Dick [B], Penn State Hoel, Bob [G], Minnesota Hoeffmann, Dave [LB], Washington Hogan, Darrell [G], Trinity-Texas Hoge, Merril [RB], Idaho State Hohn, Bob [B], Nebraska Hoke, Chris [OT], BYU Holcomb, Bill [T], Texas Tech Holler, Ed [LB], South Carolina	2008-10 1965-69 1973 1982-93 1988-89 1942 9 1964-71 1952-53 1941-42, 46 1961-70 1993 1949-53 1987-93 1987-93 1987-93 1995-69 2001-11 1937
Hilton, John [E], Richmond Hines, Glen Ray [OT], Arkansas Hinkle, Bryan [LB], Oregon Hinkle, John [B], Syracuse Hinnant, Mike [TE], Temple Hinte, Hale [E], Pitt Hinton, Chuck [T], North Carolina College Hipps, Claude [B], Georgia Hoague, Joe [B], Colgate Hoak, Dick [B], Penn State Hoel, Bob [G], Minnesota Hoffmann, Dave [LB], Washington Hogan, Darrell [G], Trinity-Texas Hoge, Merril [RB], Idaho State Hohn, Bob [B], Nebraska Hoke, Chris [OT], BYU Holcomb, Bill [T], Texas Tech Holler, Ed [LB], South Carolina Holliday, Corey [WR], North Carolina	2008-10 1965-69 1973 1982-93 1943• 1988-89 1942-9 1952-53 1961-70 1935 1993 1949-53 1987-93 1965-69 2001-11 1937 1964
Hilton, John [E], Richmond Hines, Glen Ray [OT], Arkansas Hinkle, Bryan [LB], Oregon Hinkle, John [B], Syracuse Hinnant, Mike [TE], Temple Hinte, Hale [E], Pitt Hinton, Chuck [T], North Carolina College Hipps, Claude [B], Georgia Hoague, Joe [B], Colgate Hoak, Dick [B], Penn State Hoel, Bob [G], Minnesota Hoffmann, Dave [LB], Washington Hogan, Darrell [G], Trinity-Texas Hoge, Merril [RB], Idaho State Hohn, Bob [B], Nebraska Hoke, Chris [OT], BYU Holcomb, Bill [T], Texas Tech Holler, Ed [LB], South Carolina Holliday, Corey [WR], North Carolina Hollingsworth, Joe [B], East Kansas State	2008-10 1965-69 1973 1982-93 1943• 1988-89 1942-9 1952-53 1941-42,46 1961-70 1935 1993 1949-53 1965-69 2001-11 1937 1964 1995-97 1995-97
Hilton, John [E], Richmond Hines, Glen Ray [0T], Arkansas Hinkle, Bryan [LB], Oregon Hinkle, Bryan [LB], Oregon Hinkle, John [B], Syracuse Hinnant, Mike [TE], Temple Hinte, Hale [E], Pitt Hinton, Chuck [T], North Carolina College Hipps, Claude [B], Georgia Hoague, Joe [B], Colgate Hoague, Joe [B], Colgate Hoague, Joe [B], Colgate Hoague, Joe [B], Washington Hogan, Darrell [G], Minnesota Hoffmann, Dave [LB], Washington Hogan, Darrell [G], Irinity-Texas Hoge, Merril [RB], Idaho State Hohn, Bob [B], Nebraska Hoke, Chris [DT], BYU Holcom, Ed [LB], South Carolina Holliday, Corey [WR], North Carolina Holliday, Corey [WR], North Carolina Hollingsworth, Joe [B], East Kansas State Holn, Benard [B], Alabama	2008-10 1965-69 1973 1982-93 1988-89 1942 1952-53 1941-42,46 1961-70 1935 1949-53 1949-53 1965-69 2001-11 1937 1964 1995-9
Hilton, John [E], Richmond Hines, Glen Ray [OT], Arkansas Hinkle, Bryan [LB], Oregon Hinkle, John [B], Syracuse Hinnant, Mike [TE], Temple Hinten, Alel [E], Pitt Hinton, Chuck [T], North Carolina College Hipps, Claude [B], Georgia Hoague, Joe [B], Colgate Hoak, Dick [B], Penn State Hoel, Bob [G], Minnesota Hoffmann, Dave [LB], Washington Hogan, Darrell [G], Trinity-Texas Hoge, Merril [RB], Idaho State Hohn, Bob [B], Nebraska Hoke, Chris [OT], BYU Holcomb, Bill [T], Texas Tech Hollingsworth, Joe [B], East Kansas State Holm, Bernard [B], Alabama Hollingsworth, Joe [B], East Kansas State Holm, Bernard [B], Alabama Hollmer, Walt [B], North Western	2008-10 1965-69 1973 1982-93 1988-89 1942-9 1952-53 1941-42, 46 1961-70 1993 1949-53 1987-93 1965-69 2001-11 1937 1964 1995-97 1964 1995-97 1995-97
Hilton, John [E], Richmond Hines, Glen Ray [OT], Arkansas Hinkle, Bryan [LB], Oregon Hinkle, John [B], Syracuse Hinnant, Mike [TE], Temple Hinte, Hale [E], Pitt Hinton, Chuck [T], North Carolina College Hipps, Claude [B], Georgia Hoague, Joe [B], Colgate Hoak, Dick [B], Penn State Hoel, Bob [G], Minnesota Hoffmann, Dave [LB], Washington Hogan, Darrell [G], Trinity-Texas Hoge, Merril [RB], Idaho State Hohn, Bob [B], Nebraska Hoke, Chris [OT], BYU Holcomb, Bill [T], Texas Tech Holler, Ed [LB], South Carolina Holliday, Corey [WR], North Carolina Holliday, Corey [WR], North Carolina Hollingsworth, Joe [B], East Kansas State Holm, Bernard [B], Alabama Holme, Walf [B], Northwestern Holmes, Earl [LB], Florida A&M	2008-10 1965-69 1973 1982-93 1988-89 1942 2 1964-71 1952-53 1941-42, 46 1961-70 1935 1949-53 1965-69 2001-11 1937 1964 1995-97 1964 1995-97 1995-97
Hilton, John [E], Richmond Hines, Glen Ray [OT], Arkansas Hinkle, Bryan [LB], Oregon Hinkle, John [B], Syracuse Hinnant, Mike [TE], Temple Hinte, Hale [E], Pitt Hinton, Chuck [T], North Carolina College Hipps, Claude [B], Georgia Hoague, Joe [B], Colgate Hoak, Dick [B], Penn State Hoel, Bob [G], Minnesota Hoffmann, Dave [LB], Washington Hogan, Darrell [G], Trinity-Texas Hoge, Merril [RB], Idaho State Hohn, Bob [B], Nebraska Hoke, Chris [OT], BYU Holcomb, Bill [T], Texas Tech Holler, Ed [LB], South Carolina Holliday, Corey [WR], North Carolina Hollingsworth, Joe [B], East Kansas State Holme, Rata [B], Alabama Holmer, Walt [B], Northwestern Holmer, Earl [LB], Florida &&M Holmer, Ernie [DT], Texas Southern	2008-10 1965-69 1973 1982-93 1988-89 1942-9 1952-53 1941-42, 46 1961-70 1935 1949-53 1987-93 1965-69 2001-11 1937 1965-69 2019-11 1937 1949-51 1949-51 1949-51 1949-51 1949-51
Hilton, John [E], Richmond Hines, Glen Ray [OT], Arkansas Hinkle, Bryan [LB], Oregon Hinkle, John [B], Syracuse Hinnant, Mike [TE], Temple Hinte, Hale [E], Pitt Hinton, Chuck [T], North Carolina College Hipps, Claude [B], Georgia Hoague, Joe [B], Colgate Hoak, Dick [B], Penn State Hoel, Bob [G], Minnesota Hoffmann, Dave [LB], Washington Hogan, Darrell [G], Trinity-Texas Hoge, Merril [RB], Idaho State Hohn, Bob [B], Nebraska Hoke, Chris [OT], BYU Holcomb, Bill [T], Texas Tech Holler, Ed [LB], South Carolina Holliday, Corey [WR], North Carolina Hollingsworth, Joe [B], East Kansas State Holm, Bernard [B], Alabama Holmer, Walt [B], Northwestern Holmes, Earl [LB], Florida A&M Holmes, Ernie [OT], Texas Southern Holmes, Mel [OT], N. Carolina A & T	2008-10 1965-69 1973 1982-93 1943• 1988-89 1942-9 1952-53 1941-42,46 1961-70 1935 1993 1949-53 1965-69 2001-11 1937 1964 1995-97 1964 1995-97 1993 1995-01 1933 1996-01 1933 1996-01
Hilton, John [E], Richmond Hines, Glen Ray [OT], Arkansas Hinkle, Bryan [LB], Oregon Hinkle, John [B], Syracuse Hinnant, Mike [TE], Temple Hinte, Hale [E], Pitt Hinton, Chuck [T], North Carolina College Hipps, Claude [B], Georgia Hoague, Joe [B], Colgate Hoak, Dick [B], Penn State Hoel, Bob [G], Minnesota Hoeffmann, Dave [LB], Washington Hogan, Darrell [G], Trinity-Texas Hoge, Merril [RB], Idaho State Hohn, Bob [B], Nebraska Hoke, Chris [OT], BYU Holcomb, Bill [T], Texas Tech Hollingsworth, Joe [B], East Kansas State Holm, Bernard [B], Alabama Hollmer, Walt [B], North Wash Holmes, Earl [LB], Florida A&M Holmes, Earl [LB], Florida A&M Holmes, Ernie [OT], Texas Southern Holmes, Ernie [OT], Texas Southern Holmes, Santonio [WR], Ohio State	2008-10 1965-69 1973 1982-93 1988-89 1942-9 1952-53 1941-42, 46 1961-70 1995-1993 1949-53 1987-93 1965-69 2001-11 1937 1964 1995-97 1914-95 1993-91 1995-97 1996-01 1972-77 1972-77 1972-77 2006-09
Hilton, John [E], Richmond Hines, Glen Ray [OT], Arkansas Hinkle, Bryan [LB], Oregon Hinkle, John [B], Syracuse Hinnant, Mike [TE], Temple Hinte, Hale [E], Pitt Hinton, Chuck [T], North Carolina College Hipps, Claude [B], Georgia Hoague, Joe [B], Colgate Hoak, Dick [B], Penn State Hoel, Bob [G], Minnesota Hoffmann, Dave [LB], Washington Hogan, Darrell [G], Trinity-Texas Hoge, Merril [RB], Idaho State Hohn, Bob [B], Nebraska Hoke, Chris [OT], BYU Holcomb, Bill [T], Texas Tech Holler, Ed [LB], South Carolina Hollingsworth, Joe [B], East Kansas State Holm, Bernard [B], Alabama Holmer, Walf [B], Northwestern Holmes, Ernie [DT], Texas Southern Holmes, Ernie [DT], Texas Torclina A & T Holmes, Santonio [WR], Ohio State Hood, Frank [B], Pitt	2008-10 1965-69 1973 1982-93 1988-89 1942 1952-53 1941-42,46 1961-70 1935 1949-53 1995-69 2001-11 1937 1964 1995-97 1995-97 1995-91 1995-91 1933 1996-01 1972-77 1971-73 2006-09 1933
Hilton, John [E], Richmond Hines, Glen Ray [OT], Arkansas Hinkle, Bryan [LB], Oregon Hinkle, John [B], Syracuse Hinnant, Mike [TE], Temple Hinte, Hale [E], Pitt Hinton, Chuck [T], North Carolina College Hipps, Claude [B], Georgia Hoague, Joe [B], Colgate Hoak, Dick [B], Penn State Hoel, Bob [G], Minnesota Hoffmann, Dave [LB], Washington Hogan, Darrell [G], Trinity-Texas Hoge, Merril [RB], Idaho State Hohn, Bob [B], Nebraska Hoke, Chris [OT], BYU Holcomb, Bill [T], Texas Tech Holler, Ed [LB], South Carolina Holliday, Corey [WR], North Carolina Holliday, Corey [WR], North Carolina Holliday, Corey [WR], North Carolina Hollingsworth, Joe [B], East Kansas State Holm, Bernard [B], Alabama Holmer, Walt [B], Northwestern Holmes, Earl [LB], Florida A&M Holmes, Ernie [OT], Texas Southern Holmes, Mel [OT], N. Carolina A & T Holmes, Santonio [WR], Ohio State Hood, Frank [B], Pitt Hood, Ziggy (DE), Missouri	2008-10 1965-69 1973 1982-93 1988-89 1942 1952-53 1941-42, 46 1961-70 1935 1949-53 1965-69 2001-11 1937 1964 1995-97 1964 1995-97 1949-51 1933 1933 1933 1933 1936-01
Hilton, John [E], Richmond Hines, Glen Ray [OT], Arkansas Hinkle, Bryan [LB], Oregon Hinkle, John [B], Syracuse Hinnant, Mike [TE], Temple Hinte, Hale [E], Pitt Hinton, Chuck [T], North Carolina College Hipps, Claude [B], Georgia Hoague, Joe [B], Colgate Hoak, Dick [B], Penn State Hoel, Bob [G], Minnesota Hoffmann, Dave [LB], Washington Hogan, Darrell [G], Trinity-Texas Hoge, Merril [RB], Idaho State Hohn, Bob [B], Nebraska Hoke, Chris [OT], BYU Holcomb, Bill [T], Texas Tech Holler, Ed [LB], South Carolina Holliday, Corey [WR], North Carolina Hollingsworth, Joe [B], East Kansas State Holme, Remard [B], Alabama Hollmer, Walt [B], Northwestern Holmes, Ear [LB], Florida &&M Holmes, Emie [OT], Texas Southern Holmes, Mal [OT], N. (Carolina A & T Holmes, Mel [OT], N. (Carolina A & T Holmes, Santonio (WR), Ohio State Hood, Frank [B], Pitt Hood, Frank [B], Pitt Hood, Friank [B], Florida State	2008-10 1965-69 1973 1982-93 1988-89 1942-9 1964-71 1952-53 1961-70 1935 1993 1949-53 1987-93 1965-69 2001-11 1937 1964-19 1995-97 1949-51 1933 1933 1933 1935-01 1972-77 1971-73 2006-09 1933 2009-13
Hilton, John [E], Richmond Hines, Glen Ray [OT], Arkansas Hinkle, Bryan [LB], Oregon Hinkle, John [B], Syracuse Hinnant, Mike [TE], Temple Hinte, Hale [E], Pitt Hinton, Chuck [T], North Carolina College Hipps, Claude [B], Georgia Hoague, Joe [B], Colgate Hoak, Dick [B], Penn State Hoel, Bob [G], Minnesota Hoffmann, Dave [LB], Washington Hogan, Darrell [G], Trinity-Texas Hoge, Merril [RB], Idaho State Hohn, Bob [B], Nebraska Hoke, Chris [OT], BYU Holcomb, Bill [T], Texas Tech Holler, Ed [LB], South Carolina Holliday, Corey [WR], North Carolina Holliday, Corey [WR], North Carolina Holliday, Corey [WR], North Carolina Hollingsworth, Joe [B], East Kansas State Holm, Bernard [B], Alabama Holmer, Walt [B], Northwestern Holmes, Earl [LB], Florida A&M Holmes, Ernie [OT], Texas Southern Holmes, Mel [OT], N. Carolina A & T Holmes, Santonio [WR], Ohio State Hood, Frank [B], Pitt Hood, Ziggy (DE), Missouri	2008-10 1965-69 1973 1982-93 1988-89 1942 1952-53 1941-42, 46 1961-70 1935 1949-53 1965-69 2001-11 1937 1964 1995-97 1964 1995-97 1949-51 1933 1933 1933 1933 1936-01



Howe, Glen [OT], So. Mississippi	1985
Hoyer, Brian [QB], Michigan State	2012
Hubbard, Cal [T], Geneva & Centenary	1936
Hubka, Gene [B], Bucknell	1947
Huff, Alan [NT], Marshall	1987
Hughes, David [RB], Boise State	1986
Hughes, Dennis [TE], Georgia	1970-71
Hughes, Dick [B], Tulsa	1957
Hughes, George [G], William & Mary	1950-54
Hunter, Art [C], Notre Dame	1965
Hunter, Hal [G], Pitt	1956
Huntley, Richard [RB], Winston-Salem State	1998-00

T I	
Ilkin, Tunch [OT], Indiana State	1980-92
Itzel, John [B], Pitt	1945
Ivy, Corey (CB), Oklahoma	2009
lvy, Frank [E], Oklahoma	1940
Ivy, Mortty [LB], West Virginia	201
lwuoma, Chidi [CB], California	2002-08
Izo, George [QB], Notre Dame	1966

•	
•	
Jackson, Alonzo [LB], Florida State	2003-04
Jackson, Earnest [RB], Texas A&M	1986-88
Jackson, John [OT], Eastern Kentucky	1988-97
Jackson, Lenzie [WR], Arizona State	2001-02
James, Dan [T], Ohio State	1960-66
Janecek, Clarence [G], Purdue	1933,35
Jansante, Val [E], Duquesne	1946-51
Jarvi, Toimi [B], Northern Illinois	1945
Jecha, Ralph [G], Northwestern	1956
Jefferson, Roy [E], Utah	1965-69
Jelley, Tom [E], Miami	1951
Jenkins, A.J. [LB/DE], Cal State-Fullerton	1989-90
Jenkins, John [S], Pittsburgh	1998
Jenkins, Ralph [C], Clemson	1947
Jeter, Tony [E], Nebraska	1966,68
Johnson, Bill [DE], Michigan State	1995-96
Johnson, Brandon [LB], Louisville	2012
Johnson, Charles [WR], Colorado	1994-98
Johnson, David [CB], Kentucky	1989-93
Johnson, David [TE], Arkansas State	2009-13
Johnson, Jason [WR], Illinois State	1979
Johnson, John Henry [B], St. Mary's	
(Cal.) and Arizona State	1960-65
Johnson, Jovon [CB], Iowa	2006
Johnson, Malcolm [WR], Notre Dame	1999-00


Johnson, Norm [PK], UCLA	1995-98
Johnson, Ron [CB], Eastern Michigar	n 1978-84
Johnson, Tim [DE/DT], Penn State	1987-89
Johnson, Troy [WR], Southern	1988
Johnson, Will [FB], West Virginia	2012-13
Johnston, Chet [B], Elmhurst & Marque	ette 1939-40
Johnston, Rex [B], Southern Cal.	1960
Jones, Aaron [DE/LB], E. Kentucky	1988-92
Jones, Art [B], Richmond	1941,45
Jones, Bruce [SS], Northern Alabama	a 1987
Jones, Donta [LB], Nebraska	1995-98
Jones, Felix [RB], Arkansas	2013
Jones, Gary [S], Texas A&M 19	990-91, 93-94
Jones, George [RB], San Diego State	1997
Jones, Jarvis [LB], Georgia	2013
Jones, Jim [G], Notre Dame	2004
Jones, Landry [QB], Oklahoma	2013
Jones, Mike [LB], Missouri	2001,02
Jones, Victor [FB], Louisiana State	1993-94
Jordan, Darin [LB], Northeastern	1988
Jorden, Tim [TE], Indiana	1992-93

K	
Kahler, Royal [T], Nebraska	1941
Kakasic, George [G], Duquesne	1936-39
Kalina, Dave [WR], Miami (Fla.)	1970
Kalis, Todd [G], Arizona State	1994
Kapele, John [T], BYU	1960-62
Kapinos, Jeremy (P), Penn State	2010-11
Kaplan, Phil [G], Miami (Fla.)	1947
Karcis, John [B], Carnegie Tech	1936-38
Karpowich, Ed [T], Catholic U.	1936-39
Karras, Ted [T], Indiana	1958-59
Kase, George [G], Duquesne	1939
Kavel, George [B], Carnegie Tech	1934
Keating, Tom [DT], Michigan	1973
Keisel, Brett [DE], BYU	2002-13
Keith, Craig [TE], Lenoir-Rhyne	1993-94
Kelley, Jim [E], Notre Dame	1964
Kellum, Marv [LB], Wichita State	1974-76
Kelsay, Chad [LB], Nebraska	1999
Kelsch, Mose [B], Christian	1933-34
Kemoeatu, Chris [G], Utah	2006-11
Kemp, Jack [QB], Occidental	1957
Kemp, Ray [T], Duquesne	1933
Kenerson, John [G], Kentucky State	1962
Kerkorian, Gary [QB], Stanford	1952
Keys, Brady [B], Colorado State	1961-67

Kichefski, Walt [E], Miami	1940-42, 440
Kielbasa, Max [B], Duquesne	1946
Kiesling, Walt [G], St. Thomas	1937-38
Kiick, George [B], Bucknell	1940, 45
Killorin, Pat [C], Syracuse	1966
Kilroy, Frank [T], Temple	1943
Kimble, Frank [E], West Virginia	1945
King, Carlos [FB], North Carolina Sta	ate 1998
King, Justin [CB], Penn State	2012
King, Phil [B], Vanderbilt	1964
Kirchner, Mark [OT], Baylor	1973
Kirk, Ken [LB], Mississippi	1960
Kirkland, Levon [LB], Clemson	1992-00
Kirschke, Travis [DE], UCLA	2004-09
Kish, Ben [B], Pitt	1943
Kissell, Ed [B], Wake Forest	1952-54
Klapstein, Earl [T], Pacific	1946
Klein, Dick [T], Iowa	1961
Klumb, John [E], Washington State	1940
Knox, Darryl [LB], UNLV	1987
Kohrs, Bob [LB], Arizona State	1981-85
Kolb, Jon [OT], Oklahoma State	1969-81
Kolberg, Elmer [E], Oregon State	1941
Kolodziejski, Chris [TE], Wyoming	1984
Kondrla, John [T], St. Vincent	1945
Kortas, Ken [T], Louisville	1965-68
Kosanovich, Bronco [C], Penn State	1947
Koshlap, Jules [B], Georgetown	1945
Kotite, Dick [TE], Wagner	1968
Kottler, Martin [B], Centre	1933
Kranchick, Matt [TE], Penn State	2004-05
Kreider, Dan [FB], New Hampshire	2000-07
Kresky, Joe [G], Wisconsin	1935
Kriewaldt, Clint [LB], WiscStevens	Point 2003-07
Krisher, Bill [G], Oklahoma	1958
Kruczek, Mike [QB], Boston College	1976-79
Krupa, Joe [OT], Purdue	1956-64
Krutko, Larry [RB], West Virginia	1958-60
Kuhn, John [RB], Shippensburg	2006
Kurpeikis, Justin [LB], Penn State	2001-02
Kurrasch, Roy [E], UCLA	1948
Kvaternik, Cvonimir [G], Kansas	1934

L	
Lach, Steve [B], Duke	1946-47
LaCrosse, Dave [LB], Wake Forest	1987
Ladygo, Pete [G], Maryland	1952, 54
Lajousky, Bill [G], Catholic U.	1936
Lake, Carnell [SS], UCLA	1989-98
Lamas, Joe [G], Mount St. Mary's	1942
Lambert, Frank [K], Mississippi	1965-66
Lambert, Jack [LB], Kent State	1974-84
Lantz, Montgomery [C], Grove City	1933
Lanza, Chuck [C], Notre Dame	1988-89
Larose, Dan [T], Missouri	1964
Lassann, Lou [E], Western Maryland	1938
Lasse, Dick [LB], Syracuse	1958-59
Lattner, John [B], Notre Dame	1954
Laux, Ted [B], St. Joseph (Pa.)	1943
Law, Hubbard [C], Sam Houston	1942, 45
Lawrence, Ben [G], Indiana (Pa.)	1987
Layne, Bobby [QB], Texas	1958-62
Lea, Paul [T], Tulane	1951
Leahy, Bob [QB], Emporia State	1971
Leahy, Gerald [T], Colorado	1957

Lee, Bernard [B], Villanova	193
Lee, Danzell [TE], Lamar	198
Lee, Greg [DB], Arkansas State	198
Lee, Herman [T], Florida A & M	195
Lee, John [B], Carnegie Tech	193
Leftridge, Dick [B], West Virginia	196
Leftwich, Byron (QB), Marshall 200	8, 2010-1
Legursky, Doug (C), Marshall	2009-1
Lemek, Ray [G], Notre Dame	1962-6
Lester, Tim [FB], Eastern Kentucky	1995-9
Letsinger, Jim [G], Purdue	193
Levanti, Lou [G], Illinois	1951-5
Levey, Jim [B]	1934-3
Lewis, Frank [WR], Grambling	1971-7
Lewis, Joe [T], Compton Junior	1958-6
Lewis, Roy (CB), Washington	200
Lewis, Keenan (CB), Oregon State	2009-1
Liddick, Dave [T], George Washington	195
Lind, Mike [B], Notre Dame	1965-6
Lipps, Louis [WR/KR], So. Mississippi	1984-9
Lipscomb, Gene [T]	1961-6
Little, David [LB], Florida	1981-9
Littlefield, Carl [B], Washington State	193
Lloyd, Greg [LB], Fort Valley State	1988-9
Lockett, Charles [WR], Long Beach St.	1987-8
Logan, Charles [E], Northwestern	196
Logan, Mike [S], West Virginia	2001-0
Logan, Stefan (WR), South Dakota	200
Long, Bill [E], Oklahoma A & M	1949-5
Long, Terry [G], East Carolina	1984-9
Longnecker, Ken [T], Lebanon Valley	196
Looney, Don [E], TCU	1941-4
Lott, Andre [S], Tennessee	200
Lott, John [C/G], North Texas State	198
Loud, Kamil [WR], Cal-Poly San Luis Ob	
Love, Duval [G], UCLA	1992-9
Love, John [T], Pitt	193
Lowe, Reggie [LB], Troy State	199
Lowther, Russ [B], Detroit	194
Lucas, Jeff [OT], West Virginia	198
Lucente, John [B], West Virginia	194
Luna, Bob [B], Alabama	195
Lusteg, Booth [K], Connecticut	196
Lyons, Mitch [TE], Michigan State	1997-9
Egono, mittii [1E], mittiigan state	1991-9



M	
Mack, Red [B], Notre Dame	1961-63,65
Mack, Rico [LB], Appalachian State	1993
Mackrides, Bill [QB], Nevada	1953
Maddox, Tommy [QB], UCLA	2001-05
Madison, Anthony [CB], Alabama	2006-11
Magac, Mike [G], Missouri	1965-66
Magulick, George [B], St. Francis	19440
Mahan, Sean (C), Notre Dame	2007
Maher, Francis [B], Toledo	1941
Malkovich, Joe [C], Duquesne	1935
Malecki, John [G], Pittsburgh	2012
Mallick, Francis [T]	1965
Malone, Mark [QB], Arizona State	1980-87
Mandich, Jim [TE], Michigan	1978
Mansfield, Ray [C], Washington	1964-76
Manske, Edgar [E], Northwestern	1938
Manuel, Rod [DE], Oklahoma	1997-98
Maples, Bob [C], Baylor	1971 1938-40
Maras, Joe [C], Duquesne Marchi, Basilio [C], NYU	1936-40
Marchibroda, Ted [QB], St. Bon'ture & Detroit	
Marion, Jerry [B], Wyoming	1967
Marker, Henry [B], West Virginia	1934
Markland, Jeff [TE], Illinois	1988
Marotti, Lou [G], Toledo	19440
Marsh, Curtis [WR], Utah	1997
Martha, Paul [B], Pitt	1964-69
Martin, John [B], Oklahoma	1944
Martin, Tee [QB], Tennessee	2000-01
Martin, Vernon [B], Texas	1942, 440
Mason, Grant (CB), Michigan	2007
Masters, Bob [B], Baylor	1939, 43
Masters, Walt [B], Penn	19440
Mastrangelo, John [G], Notre Dame	1947-48
Matesic, Ed [B], Pitt	1936
Matesic, Joe [T], Arizona State	1954
Mathews, Ray [B], Clemson	1951-59
Mathis, Terance [WR], New Mexico	2002
Mattioli, Fran [G], Pitt	1946
Matuszak, Marv [LB], Tulsa	1953, 55-56
Maxson, Alvin [RB], So. Methodist	1977-78
May, Ray [LB], Southern Cal.	1967-69
Mayhew, Hayden [G], Tex. Mines	1936-38
Mays, Alvoid [CB], West Virginia	1995
Mays, Lee [WR], Texas-El Paso	2002-06
Mazzanti, Jerry [E], Arkansas	1967
McAfee, Fred [RB], Mississippi College	
McBean, Ryan (DE), Oklahoma State	2007
McBriar, Mat (P), Hawaii	2013
	55, 1957-58
McCaffray, Art [T], Pacific	1946 1969
McCall, Don [RB], Southern Cal.	
	19440
McClairen, Jack [E], Bethune-Cookma	1944o n 1955-60
McClairen, Jack [E], Bethune-Cookma McClung, Willie [T], Florida A & M	1944o n 1955-60 1955-57
McClairen, Jack [E], Bethune-Cookma McClung, Willie [T], Florida A & M McComrs, Glenn (TE), Central Florida	19440 n 1955-60 1955-57 1986-87
McClairen, Jack [E], Bethune-Cookma McClung, Willie [T], Florida A & M McComrs, Glenn (TE), Central Florida McConnell, Dewey [E], Wyoming	19440 n 1955-60 1955-57 1986-87 1954
McClairen, Jack [E], Bethune-Cookma McClung, Willie [T], Florida A & M McComrs, Glenn (TE), Central Florida McConnell, Dewey [E], Wyoming McCoy, Jamie [TE], Texas A&M	19440 n 1955-60 1955-57 1986-87 1954 2012
McClairen, Jack [E], Bethune-Cookma McClung, Willie [T], Florida A & M McComrs, Glenn (TE), Central Florida McConnell, Dewey [E], Wyoming McCoy, Jamie [TE], Texas A&M McCullough, Hugh [B], Oklahoma	19440 n 1955-60 1955-57 1986-87 1954 2012 1939,43•
McCarthy, John [B], St. Francis McCliairen, Jack [E], Bethune-Cookma McClung, Willie [T], Florida A & M McComrs, Glenn [Te], Central Florida McConnell, Dewey [E], Wyoming McCoy, Jamie [Te], Texas A&M McCullough, Hugh [B], Oklahoma McDade, Karl [C], Portland McDonald, Ed [B], Duquesne	19440 n 1955-60 1955-57 1986-87 1954 2012 1939, 43• 1938
McClairen, Jack [E], Bethune-Cookma McClung, Willie [T], Florida A & M McComrs, Glenn [TE], Central Florida McConnell, Dewey [E], Wyoming McCoy, Jamie [TE], Texas A&M McCullough, Hugh [B], Oklahoma McDade, Karl [C], Portland McDonald, Ed [B], Duquesne	19440 n 1955-60 1955-57 1986-87 1954 2012 1939,43•
McClairen, Jack [E], Bethune-Cookma McClung, Willie [T], Florida A & M McComrs, Glenn (TE), Central Florida McConnell, Dewey [E], Wyoming McCoy, Jamie [TE], Texas A&M McCullough, Hugh [B], Oklahoma McDade, Karl [C], Fortland McDonald, Ed [B], Duquesne McDonough, Coley [0B], Day	19440 n 1955-60 1955-57 1986-87 1954 2012 1939, 43• 1938
McClairen, Jack [E], Bethune-Cookma McClung, Willie [T], Florida A & M McComrs, Glenn [TE], Central Florida McConnell, Dewey [E], Wyoming McCoy, Jamie [TE], Texas A&M McCullough, Hugh [B], Oklahoma McDade, Karl [C], Portland McDonald, Ed [B], Duquesne	19440 n 1955-60 1955-57 1986-87 1954 2012 1939, 43• 1938 1936 939-41, 440

FOOTBALL STAFF

AcFadden, Marshall [LB], S.C. State	2012	Moye, Derek [WR], Penn State	2013
AcFadden, Marv [G], Michigan State	1953, 56	Mularkey, Mike [TE], Florida	1989-9
AcGee, Ben [E], Jackson State	1964-72	Mulleneaux, Lee [C], Northern Arizona	1935-36
AcGovern, Rob [LB], Holy Cross	1991	Mullins, Gerry [G/OT], Southern Cal.	1971-79
AcGriff, Tyrone [G], Florida A & M	1980-82	Mundy, Ryan [S], West Virginia	2009-12
AcHugh, Sean (TE), Penn State	2008-09	Murley, Dick [T], Purdue	1956
AcKyer, Tim [CB], Texas-Arlington	1994	Murray, Earl [G], Purdue	195
AcLendon, Steve (DT), Troy	2010-13	Musulin, George, Pitt	1938
AcMakin, John [TE], Clemson	1972-74	Myslinski, Tom [OL], Tennessee 1996	-97, 2000
AcNally, Johnny "Blood" [B],			
	34, 37-39	N	
AcNamara, Ed [T], Holy Cross	1945	Nagler, Gern [E], Santa Clara	1959
IcPeak, Bill [E], Pitt	1949-57	Naiota, John [B], St. Francis	1942, 4
AcWilliams, Tom [B], Mississippi State	1950	Nardi, Dick [B], Ohio State	193
feadows, Ed [E], Duke	1955	Nelsen, Bill [QB], Southern Cal.	1963-6
feeks, Bryant [C], South Carolina	1947-48	Nelson, Darrell [TE], Memphis State	1984-8
Mehelich, Chuck [E], Duquesne	1946-51	Nelson, Edmund [NT/DE], Auburn	1982-8
feilinger, Steve [E], Kentucky	1961	Nery, Carl [G], Duquesne	1940-4
Mendenhall, Rashard (RB), Illinois	2008-12	Newberry, Tom [G], Wisconsin-La Crosse	1995
Meredith, Jamon (G), South Carolina	2011	Newsome, Harry [P], Wake Forest	1985-89
•	4 <mark>0</mark> , 45-46	Niccolai, Armand [T/K], Duquesne	1934-42
Merriweather, Mike [LB], Pacific	1982-87	Nichols, Allen [B], Temple	194
Messner, Max [LB], Cincinnati	1964-65	Nicholas, Bob [T], Stanford	196
leyer, Dennis [DB], Arkansas State	1973	Nickel, Elbie [TE], Cincinnati	1947-5
leyer, Ron [QB], S. Dakota State	1966	Nickerson, Hardy [LB], California	1987-9
fichael, Bill [G], Ohio State	1957	Nicksich, George [G], St. Bonaventure	195
fichaels, Ed [G], Villanova	1943	Nisby, John [G], Pacific	1957-6
lichaels, Lou [E], Kentucky	1961-63	Nix, Kent [QB], TCU	1967-69
fichalik, Art [G], St. Ambrose	1955-56	Nixon, Mike [B], Pitt	193
fiddleton, Kelvin [SS], Wichita State	1987	Nkwenti, Mathias [OT], Temple	2001-0
fidler, Lou [G], Minnesota	1939	Nobile, Leo [G], Penn State	1948-4
files, Eddie [LB], Minnesota	1990	Nofsinger, Terry [QB], Utah	1961-6
filler, Heath [TE], Virginia	2005-13	Noppenberg, John [B], Miami	1940-4
filler, Jim [QB], Michigan State	1995-96	Nosich, John [T], Duquesne	193
filler, Josh [P], Arizona	1996-03	Nua, Shaun [DE], BYU	200
filler, Tom [E], Hampden Sydney	1943	Nutter, "Buzz" [C], VPI	1961-6
Aills, Ernie [WR], Florida	1991-96	Nuzum, Jerry [B], New Mex. A & M	1948-5
Ailons, Freddie [WR], Alabama	2003		
Minarik, Henry [E], Michigan State	1951	0	
liner, Tom [E], Tulsa	1958	O'Brien, Fran [T], Michigan State	1966-6
lingo, Gene [K] no college	1969-70	O'Brien, John [E], Florida	1954-5
linni, Frank [B], San Jose State	1949	O'Delli, Mel [B], Duquesne 1	9440, 4
Minter, Michael [DT], North Texas State	1987	Odom, Henry [RB], South Carolina State	198
fodzelewski, Dick [T], Maryland	1955	O'Donnell, Neil [QB], Maryland	1990-9
fodzelewski, Ed [B], Maryland	1952	Okobi, Chukky [C/G], Purdue	2001-0
loegle, Dick [B], Rice	1960	Oehler, John [C], Purdue	1933-3
fomsen, Tony [C], Michigan	1951	Oelerich, John [B], St. Ambrose	193
floore, Bill [B], Loyola of New Orleans	1933	O'Leary, Dan [TE], Notre Dame	200
foore, Mewelde (RB), Tulane	2008-11	Oldham, Chris [CB], Oregon	1995-9
floore, Red [G], Penn State	1947-49	Oldham, Ray [DB], Middle Tennessee St.	197
forales, Gonzales [B], St. Mary's of California	1947-48	Olejniczak, Stan [T], Pitt	193
forey, Sean [WR], Brown	2004-06	Oliver, Clarence [DB], San Diego State	1969-7
forgan, Bob [B], New Mexico	1967-68	Olsavsky, Jerry [LB], Pitt	1989-9
Norgan, Quincy [WR], Kansas State	2005	Olsen, Eric [C], Notre Dame	201
foriarty, Tom [S], Bowling Green	1970	Olszewski, Al [E], Penn State & Pitt	194
forrall, Earl [QB], Michigan State	1957-58	O'Malley, Joe [E], Georgia	1955-5
forris, Byron "Bam" [RB], Texas Tech	1994-95	O'Neil, Bob [G], Notre Dame	1956-5
forris, John [B], Oregon	1960	Oniskey, Dick [G], Chattanooga	195
forse, Steve [RB], Virginia	1975	Opfar, Dave [DE/NT], Penn State	198
	79, 81-82	Orlando, Bo [S], West Virginia	199
Mosher, Clure [C], Louisville	1942	Orr, Jim [E], Georgia	1958-6
losley, Norm [B], Alabama	1948	Ortmann, Chuck [QB], Michigan	195
*	1933	O'Shea, Terry [TE], California (Pa.)	1989-9
loss, Paul [E], Purdue	1333		
Aoss, Paul [E], Purdue Aotley, Marion [B], Nevada	1955	Oswald, Paul [C], Kansas	1987

P	
Palelei, Si'ulagi [G], Nevada-Las Vegas	1993
Palko, Tyler (QB), Pittsburgh	2009
Palmer, Michael [TE], Clemson	2013
Palmer, Tom [T], Wake Forest	1953-54
Papach, George [B], Purdue	1948-49
Parker, Frank [DT], Oklahoma State	1968-69
Parker, Willie [RB], North Carolina	2004-09
Parquet, Jeremy (OL), Southern Miss	2007-08
Parrish, James [OL], Temple	1995
Paschell, Bill [B]	1940
Pascka, Gordon [G], Minnesota	1943
Pastin, Frank [G], Waynesburg	1942
	1941, 45-46
Patterson, Bill [QB], Baylor	1940
Paulson, David [TE], Oregon	2012-13
Pavia, Ralph [G], Dayton	1947
Pavkov, Stonko [G], Idaho	1939-40
Paxson, Scott (DT), Penn State	2008
Peaks, Clarence [B], Michigan State	1964-65
Pearson, Barry [WR], Northwestern	1972-73
Pearson, Preston [B], Illinois	1970-74
Pegram, Erric [RB], North Texas State	1995-96
Pense, Leon [QB], Arkansas	1945
Perko, John [G], Duq. 1937-40	, 44 <mark>0</mark> , 45-47
Perry, Darren [FS], Penn State	1992-98
Perry, Lowell [B], Michigan	1956
Petchel, John [QB], Duquesne	1945
Petersen, Ted [OT/C], E. Illinois	1977-83,87
Peterson, Todd [K], Georgia	2002
Petrella, John [B], Penn State	1945
Philip, Marvin [C], California	2006
Pierre, John [E], Pitt	1945
Pillath, Roger [T], Wisconsin	1966
Pine, Ed [LB], Utah	1965
	8, 80-82, 85-87
Pirro, Rocco [G], Catholic U.	1940-41
Pittman, Mel [C], Hardin-Simmons	1935
Platukas, George [E], Duquesne	1938-41
Pokorny, Frank [WR], Youngstown Star	
Polamalu, Troy [S], Southern Cal.	2003-13
Pollard, Frank [RB], Baylor	1980-88
Pope, Leonard [TE], Georgia	2012
Popovich, John [B], St. Vincent	19440-45
Porter, Joey [LB], Colorado State	1999-06
Postus, Al [B], Villanova	1945
Poteat, Hank [CB], Pitt	2000-02
Pottios, Myron [LB], Notre Dame	1961-65
Potts, Bill [B], Villanova	1934
Pough, Ernest [WR], Texas Southern	1976-77
Pouncey, Maurkice (C), Florida	2010-13
Pourdanesh, Shar [T], Nevada	1999-00
Powell, Tim [E], Northwestern	1966
Powers, John [E], Notre Dame	1962-66
Priatko, Bill [LB], Pitt	1957
Putzier, Rollin [DT], Oregon	1988
Q	
Quatse. Jesse [T]. Pitt	1933-34

Ô	
Quatse, Jesse [T], Pitt	1933-34
Quick, Jerry [OT/G], Wichita State	1987
Quinn, Mike [QB], Stephen F. Austin	1997
-	

K	
Raborn, Carroll [C], SMU	1936-37
Rado, Alex [B], New River State	1934-35

Parks Carres [C] Provinces	1025.27	Rucinski, Ed [E], Indiana	10110	Chaman Alan [OD] Danahhan	1042
Rado, George [G], Duquesne Radosevich, George [C], Pitt	1935-37 1953	Ruff, Guy [LB], Syracuse	1944 <mark>0</mark> 1982	Sherman, Alex [QB], Brooklyn Sherman, Bob [B], Iowa	1943• 1964-65
Ragunas, Vince [B], VMI	1949	Ruple, Ernie [T], Arkansas	1968-69	Shields, Burrell [B], John Carroll	1954
Rainey, Chris [RB], Florida	2012		1966-76	Shields, Scott [S], Weber State	1999-00
Rajkovich, Pete [B], Detroit	1934	Russell, Gary (RB), Minnesota	2007-08	Shiner, Dick [QB], Maryland	1968-69
	02-05, 2010	Ryan, Ed [E], St. Mary's (Cal.)	1948	Shipkey, Jerry [B], UCLA	1948-52
Randour, Hub, Pitt	1935	ngan, za [z], sa margs (can)	1010	Shorter, Jim [B], Detroit	1969
Rankin, Walt [B], Texas Tech	19440	S		Shugarts, Bret [DE], Indiana (Pa.)	1987
	1994, 2004	Sader, Steve [B] no college	1943•	Shurtz, Hubert [T], LSU	1948
Raskowski, Leo [T], Ohio State	1933	Sadowski, Troy [TE], Georgia	1997-98	Shy, Don [B], San Diego State	1967-68
Rasmussen, Randy [C-G], Minnesota	1984-86	Salata, Paul [E], Southern Cal.	1950-51	Simerson, John [T], Purdue	1958
Ravotti, Eric [LB], Penn State	1994-96	Sample, John [B], Maryland State	1961-62	Simien, Tracy [LB], Texas Christian	1989
Raybon, Israel [DE], North Alabama	1996	Samuel, Don [B], Oregon State	1949-50	Simington, Milt [B], Arkansas	1942
Reavis, Dave [DT], Arkansas	1974-75	Samuelson, Carl [T], Nebraska	1948-51	Simmons, Jason [CB], Arizona State	1998-01
Rechichar, Bert [B], Tennessee	1960	Sanchez, Lupe [CB/KR], UCLA	1986-88	Simmons, Jerry [WR], Bethune-Cookman	
Recutt, Ray [E], VMI	1943	Sandberg, Sigurd [T], Iowa Wesleyan	1935-37	Simmons, Kendall [G], Auburn	2002-08
Redman, Isaac (RB), Bowie State	2010-12	Sandefur, Wayne [B], Purdue	1936-37	Simms, Bob [E], Rutgers	1962
Reed, Jeff [K], North Carolina	2002-10	Sanders, Chuck [RB], Slippery Rock	1986-87	Simpson, Jack [B], Florida	1961-62
Reeder, Dan [RB], Delaware	1986, 87	Sanders, Emmanuel (WR), SMU	2010-13	Simpson, Tim [G/C], Illinois	1994
Reese, Jerry [DE], Kentucky	1988	Sanders, John [G], SMU	1940-42	Sims, Darryl [DE], Wisconsin	1985-86
Reger, John [LB], Pitt	1955-63	Sandig, Curt [B], St. Mary of Texas	1942	Sinkovitz, Frank [C], Duke	1947-52
Reid, Willie (WR), Florida State	2006-07	Sandusky, Mike [G], Maryland	1957-65	Sirochman, George [G], Duquesne	1942
Renfro, Will [G], Memphis State	1960	Sapp, Theron [B], Georgia	1963-65	Sites, Vince [E], Pitt	1936-37
Repko, Joe [T], Boston College	1946-47	Saul, Bill [LB], Penn State	1964, 66-68	Skansi, Paul [WR], Washington	1983
Retkofsky, Jared (LS), TCU	2008-09	Saumer, Sulvester [B], St. Olaf	1934	Skladany, Joe [E], Pitt	1934
Reutershan, Randy [WR], Pitt	1978	Saunders, Weslye [TE], South Carolina	a 2011	Skorich, Nick [G], Cincinnati	1946-48
Reynolds, Billy [B], Pitt	1958	Scales, Charles [B], Indiana	1960-61	Skoronski, Ed [E], Purdue	1935-36
Reynolds, Jim [B], Oklahoma A & M	1946	Scarbath, Jack [QB], Maryland	1956	Skulos, Mike [G], Washington & Jeffers	on 1938
Rhodes, Don [T], W & J	1933	Scales, Charles [B], Indiana	1960-61	Slater, Walt [B], Tennessee	1947
Ribble, Loran [G], Hardin-Simmons	1934-35	Scherer, Bernard [E], Nebraska	1939	Small, Fred [LB], Washington	1985
Richards, Perry [E], Detroit	1957	Schiechl, John [C], Santa Clara	1941-42	Smaltz, Joe [RB], John Carroll	1960-62
Richardson, Huey [LB/DE], Florida	1991	Schmidt, John [C], Carnegie Tech	1940	Smith, Aaron [DE], Northern Colorado	1999-11
Richardson, Terry [RB], Syracuse	1996	Schmitz, Bob [LB], Montana State	1961-66	Smith, Anthony [S], Syracuse	2006-08
Richmond, Rock [DB], Oregon	1987	Schneck, Mike [LS], Wisconsin	1999-04	Smith, Ben [E], Alabama	1934-35
Ricketts, Tom [0T], Pitt	1989-91	Schnelker, Bob [E], Bowling Green	1961	Smith, Billy Ray [T], Arkansas	1958-60
Riemersma, Jay [TE], Michigan	2003-04	Schuelke, Karl [B], Wisconsin	1939	Smith, Bob [B], North Texas State	1966
Rienstra, John [G], Temple	1986-90	Schultz, Eberle [G], Oregon State	1941-42	Smith, Dave [WR], Indiana (Pa.)	1970-72
Riffle, Dick [B], Albright	1941-42	Schwartz, Elmer [B], Wash. State	1933	Smith, Jim [WR], Michigan	1977-82
Riley, Avon [LB], UCLA	1987	Schweder, John [G], Penn	1951-55	Smith, Kevin [S], Rhode Island	1991
Riley, Cameron [DB], Missouri	1987	Scolnik, Glenn [WR], Indiana	1973	Smith, Laverne [RB], Kansas	1977
Rivera, Gabe [DT], Texas Tech	1983	Scot, Wilbert [LB], Indiana	1961	Smith, Marvel [OT], Arizona State	2000-08
Rizzo, Tony, Duquesne	1938	Scott, Chad [CB], Maryland	1997-04	Smith, Ron [QB], Richmond	1966
Roberts, John [B], Georgia	1934	Scott, Chris (OT), Tennessee	2010-11	Smith, Steve [E], Michigan	1966
Robinson, Adrian [LB], Temple	2012	Scott, Jonathan (OT), Texas	2010-11	Smith, Stu [QB], Bucknell	1937-38
Robinson, Ed [LB], Florida	1994	Scudero, Joe [B], San Francisco	1960	Smith, Truett [QB], Wyoming & Mississippi St.	1950-51
Robinson, Gil [E], Catawba	1933	Seabaugh, Todd [LB], San Diego State	1984	Smith, Warren [T], Kansas Wes.	1948
Robinson, Jack [T], N.E. Missouri State	1938	Seabright, Charles [QB], West Virginia		Snell, Ray [OT], Wisconsin	1984-85
Robnett, Marshall [C], Texas A & M	19440	Seals, Ray [DE], no college	1994-95	Snow, David [C/G], Texas	2013
Rodak, Mike [B], Western Reserve	1942	Searcy, Leon [OT], Miami (Fla.)	1992-95	Snyder, Bill [G], Ohio U.	1934-35
Rodenhauser, Mark [LS/C], Illinois State		Sears, Vic [T], Oregon State	1943	Sodaski, John [DB], Villanova	1970
Rodgers, John [TE], Louisiana Tech	1982-84	Sebastian, Mike [B], Pitt	1935	Soleau, Bob [LB], William & Mary	1964
Roethlisberger, Ben [QB], Miami (QH)	2004-13	Seigler, Richard [LB], Oregon State	2006	Solomon, Ariel [G/OT], Colorado	1991-95
Rogel, Fran [B], Penn State	1950-57	Seitz, Warren [TE], Missouri	1986	Somers, George [T], LaSalle	1941-42
Rogers, Cullen [B], Texas A & M	1946	Semes, Bernard [B], Duquesne	19440	Sorce, Ross [T], Georgetown	1945
Rorison, Jim [T], Southern Cal.	1938	Sepulveda, Daniel (P), Baylor	2007-11	Sortet, Wilbur [E], West Virginia	1933-40
Rosepink, Marty [G], Pitt	1947	Sexton, Brent [DB], Elon	1977	Souchak, Frank [E], Pitt	1939
Ross, Oliver [OL], Iowa State	2000-04	Shaffer, George [B], Washington & Jeff			07-10, 2013
Rossum, Allen (PR/KR/CB), Notre Dame		Shanklin, Ron [WR], North Texas State		Spann, Chad [RB], Northern Illinois	2012
Rostosky, Pete [OT], Connecticut	1984-86	Sharp, Rick [T], Washington	1970-71	Spence, Sean [LB], Miami	2012-13
Rouen, Tom [P], Colorado	2002	Shaw, Bobby [WR], California	1998-01	Spencer, Todd [RB], Sothern Cal.	1984-85
Rowley, Bob [LB], Virginia	1963	Sheffield, Chris [CB], Albany State	1986-87	Spinks, Jack [G], Alcorn A & M	1952
Rowser, John [DB], Michigan	1970-73	Shell, Donnie [SS], South Carolina Sta		Spizak, Charley [QB], Carnegie Tech	1938
Royals, Mark [P], Appalachian State	1992-94	Shelton, Richard [CB], Liberty	1990-93		03-04, 06-07
	.996-99, 08	Shepard, Charles [B], North Texas Sta		Staat, Jeremy [DE], Arizona State	1998-00 1970-71
Rozzell, Aubrey [LB], Delta State	1957	Sheriff, Stan [LB], Cal. Polytech	1954	Staggers, Jon [WR], Missouri	19(0-/1

FOOTBALL STAFF

STEELERS All-Time Roster

Stai, Brenden [G], Nebraska	1995-99	Thelwell, Ryan [WR], Minnesota	1999	Wallace, Mike (WR), Mississippi	2009-12
Staley, Duce [RB], South Carolina	2004-06	Thigpen, Yancey [WR], Winston-Salem State	1992-97	Wallace, Ray [RB], Purdue	1989
Stallworth, John [WR], Alabama A&M	1974-87	Thomas, Ben [DE/DT], Auburn	1988	Wallace, Rian [LB], Temple	2005-06
Stanley, Ron [LB], Michigan State	2006	Thomas, Clendon [B], Oklahoma	1962-68	Walsh, Bill [C], Notre Dame	1949-55
Stanton, John [B], North Carolina State	1961		77, 79-81	Ward, Hines [WR], Georgia	1998-11
Stapleton, Darnell (G/C), Rutgers	2007-09	Thomas, Shamarko [S], Syracuse	2013 1937-38	Warren, Buist [B], Tennessee	1945
Stark, Rohn [P], Florida State Starks, Max [T], Florida	1995 2004-12	Thompson, Clarence [B], Minnesota	2000	Warren, Greg [LS], North Carolina	2005-13 1987
Starret, Ben [B], St. Mary's of California	1941	Thompson, Donnel [LB], Wisconsin Thompson, Leroy [RB], Penn State	1991-93	Warren, Xavier [DE/DT], Tulsa Washington, Anthony [CB], Fresno State	
Station, Larry [LB], lowa	1986	Thompson, Tommy [QB], Tulsa	1940	Washington, Clarence [DT], Arkansas AM & N	1969-70
Stautner, Ernie [T], Boston College	1950-63	Thompson, Weegie [WR], Florida State	1984-89	Washington, Dewayne [CB], N.C. State	1998-03
Steed, Joel [NT], Colorado	1992-99	Thornton, Sidney [RB], Northwestern La		Washington, Nate [WR], Tiffin	2005-08
Steele, Ernie [B], Washington	1943•		343•-440	Washington, Robert [OT], Alcorn State	1987
Stehouwer, Ron [B], Colorado State	1960-64	Tiller, Morgan [E], Denver	1945	Washington, Sam [CB], Miss. Val. State	1982-85
Stenger, Brian [LB], Notre Dame	1969-72	Timmons, Lawrence (LB), Florida State	2007-13	Watkins, Tom [B], Iowa State	1968
Stenn, Paul [T], Villanova	1947	Tinsley, Sid [B], Clemson	1945	Watson, Allen [K], Newport (Wales)	1970
Stephens, Jamain [OT], North Carolina A&T	1996-98	Titus, George [C], Holy Cross	1946	Watson, Sid [B], Northeastern	1955-57
Stephens-Howling, LaRod [RB], Pittsburg	gh 2013	Titus, Silas [E], Holy Cross	1945	Webster, Elnardo [LB], Rutgers	1992
Steward, Denn [B], Ursinus	1943•	Toews, Loren [LB], California	1973-83	Webster, George [LB], Michigan State	1972-73
Stewart, Kordell [QB], Colorado	1995-02	Tomasetti, Lou [B], Bucknell	1939-40	Webster, Mike [C], Wisconsin	1974-88
Stock, John [E], Pitt	1956	Tomasic, Andy [B], Temple	1942-46	Weed, Thurlow [K], Ohio State	1955
Stock, Mark [WR], Virginia Military	1989	Tomczak, Mike [QB], Ohio State	1993-99	Weinberg, Henry [G], Duquesne	1934
Stofko, Ed [B], St. Francis	1945	Tomlinson, Dick [G], Kansas	1950-51	Weinstock, Izzy [B], Pitt	1937-38
Stone, Dwight [WR/RB/KR], Middle Tennessee State	1987-94	Tommerson, Clarence [B], Wisconsin	1938-39	Weisenbaugh, Henry [B], Pitt	1935
Stoudt, Cliff [QB], Youngstown State	1977-83	Tosi, John [B], Niagara	1939	Wells, Billy [B], Michigan State	1957
Stough, Glen [T], Duke	1945	Totten, Erik [S], Western Washington	2002	Wendlick, Joe [E], Oregon State	1941
Stowe, Tyronne [LB], Rutgers	1987-90	Townsend, Deshea [CB], Alabama	1998-08	Wenzel, Ralph [E], Tulane	1942
Strand, Eli [G], Iowa State College	1966	Tracy, Tom [B], Tennessee	1958-63	Wenzel, Ralph [G], San Diego State	1966-70
Strom, Rick [QB], Georgia Tech	1989-93	Trout, Dave [PK], Pitt	1981, 87	Westerman, Jamaal [LB], Rutgers	2013
Strosser, Walter	1942	Tsoutsouvas, Lou [C], Stanford	1938	Westfall, Ed [B], Ohio Wesleyan	1933
Strugar, George [T], Washington	1962	Tuggle, Anthony [CB/S], Nicholls State	1985, 87	Wetzel, Damon [B], Ohio State	1935
Strutt, Art [B], Duquesne Stryzinski, Dan [P], Indiana	1935-36 1990-91	Tuman, Jerame (TE), Michigan Turk, Dan (C), Wisconsin	1999-06 1985-86	Wheaton, Markus [WR], Oregon State Wheeler, Ernie [B], North Dakota State	2013 1939
Strzelczyk, Justin [OT], Maine	1990-99	Turley, John [QB], Ohio Wesleyan	1935-36	Whelan, Tom [B], Catholic U.	1933
Stuvaints, Russell [S], Youngstown State		Tylski, Rich [G], Utah State	2000-01	Whimper, Guy [OT], East Carolina	2013
Suhey, Steve [G], Penn State	1948-49	Tyrrell, Tim [RB], Northern Illinois	1989	White, Byron [B], Colorado	1938
Sulima, George [E], Boston U.	1952-54	-group the [the], the fall of	1000	White, Dwight [DE], East Texas State	1971-80
Suisham, Shaun (K), Bowling Green	2010-13	U		White, Paul [B], Michigan	1947
Sullivan, Chris [DE], Boston College	2000	Urbik, Kraig (G), Wisconsin	2009	Wiehl, Joe [T], Duquesne	1935
Sullivan, Frank [C], Loyola (New Orleans)		, 800		Wiggins, Paul [OT], Oregon	1997
Sullivan, Robert [B], Holy Cross Iowa	1947	V		Wilburn, J. R. [WR], South Carolina	1966-70
Summers, Frank (RB), UNLV	2009	Valentine, Zack [LB], East Carolina	1979-81	Wilcots, Solomon [S], Colorado	1992
Sutherin, Don [B], Ohio State	1959-60	Van Dyke, Bruce [G], Missouri	1967-73	Wiley, Jack [T], Waynesburg	1946-50
Sutton, Ricky [DL], Auburn	1993	Van Dyke, DeMarcus [CB], Miami	2012	Wilkerson, Eric [RB/WR], Kent State	1989
Swain, John [CB], Miami (Fla.)	1985-86	Varrichione, Frank [T], Notre Dame	1955-60	Williams, Albert [LB], UTEP	1987
Swann, Lynn [WR], Southern Cal.	1974-82	Vaughan, John [QB], Indiana (Pa.)	1933-34	Williams, Dave [WR], Washington	1973
Sweed, Limas (WR), Texas	2008-10	Veals, Elton [RB], Tulane	1984	Williams, Don [G], Texas	1941
Sweeney, Calvin [WR], Southern Cal.	1980-87	Veasey, Craig [DL], Houston	1990-91	Williams, Eric [S], North Carolina State	1983-86
Sweeney, Jim [C/G], Pitt	1996-99	Velasco, Fernando [C/G], Georgia	2013	Williams, Erwin [WR], Maryland State	1969
Sydnor, Willie [WR/KR], Syracuse	1982	Victorian, Josh [CB], Louisiana Tech	2012	Williams, Gerald [NT/DE], Auburn	1986-94
Sylvester, Stevenson (LB), Utah	2010-13	Vidoni, Vic [E], Duquesne	1935-36	Williams, Jerrol [LB], Purdue	1989-92
Szot, Walter [T], Bucknell	1949-50	Vincent, Keydrick [G], Mississippi	2001-04	Williams, Joe [LB], Grambling	1987
Ţ		Vincent, Shawn [CB], Akron	1991	Williams, Joe [B], Ohio State	1939
•		von Oelhoffen, Kimo [DL], Boise State	2000-05	Williams, John L. [FB], Florida	1994-95
Ta'amu, Alameda [NT], Washington	2012	Voss, Lloyd [T], Nebraska	1966-71	Williams, Nick [DE], Samford	2013
Tanguay, Jim [B], NYU	1933	Vrabel, Mike [LB], Ohio State	1997-00	Williams, Ray [CB], Rhode Island	1987
	53, 56-63	W		Williams, Robert [S], Eastern Illinois	1974
Tatum, Jesse [E], North Carolina State	1938			Williams, Sidney [LB], Southern	1969
Taylor, Ike [CB], Louisiana-Lafayette	2003-13	Wade, Bob [DB], Morgan State	1968	Williams, Trae (CB), South Florida	2009
Taylor, Jim [LB], Baylor	1956	Wade, Tom [QB], Texas	1964-65	Williams, Vince [LB], Florida State	2013
Taylor, Mike [T], Southern Cal.	1968-69	Wager, Clint [E], St. Mary's Minn.	19440	Williams, Warren [RB], Miami (Fla.) Williams, Willie [CB], Western Car. 1993-96	1988-92
Tepe, Lou [C], Duke	1953-55	Wagner, Mike [S], Western Illinois	1971-80	Williamson, Fred [B], Northwestern	5, 2004-05 1960
Terry, Nat [CB], Florida State	1988	Walden, Bob [P], Georgia	1968-77		87, 89-91
Tesser, Ray [E], Carnegie Tech Tharne Larry [OT] Tennessee State	1933-34	Walker, Sammy [CB], Texas Tech	1991-92	Wilson Bill [F] Gonzaga	1938

Wilson, Bill [E], Gonzaga

Wallace, Cody (G), Texas A & M

Tharpe, Larry [OT], Tennessee State

STEELERS All-Time Roster

Wilson, Cedrick [WR], Tennessee	2005-07
Wilson, Frank [TE], Rice	1982
Wilson, Kion [LB], South Florida	2013
Winfrey, Carl [LB], Wisconsin	1972
Wingle, Blake [G], UCLA	1983-85
Winston, Dennis [LB], Arkansas 1	977-81, 85-86
Withycombe, Mike [C], Fresno State	1991
Witman, Jon [FB], Penn State	1996-01
Wolf, Jim [DE], Prairie View	1974
Wolfley, Craig [G/OT], Syracuse	1980-89
Wolford, Will [G/T], Vanderbilt	1996-98
Womack, Joe [B], Los Angeles State	1962
Woodard, Ken [LB], Tuskegee Institu	rte 1987
Woodley, David [QB], LSU	1984-85
Woodley, LaMarr (LB), Michigan	2007-13
Woodruff, Dwayne [CB], Louisville	1979-85, 87-90
Woods, AI (DE), LSU	2011-13
Woods, Donovan (LB), Oklahoma Sta	ate 2008-09
Woods, Rick [S/CB], Boise State	1982-86
Woodson, Marv [B], Indiana	1964-69
Woodson, Rod [DB/KR], Purdue	1987-96
Woolford, Donnell [CB], Clemson	1997
Worilds, Jason (LB), Virginia Tech	2010-13
Worley, Tim [RB], Georgia	1989-91, 93
Woudenbeg, John [T], Denver	1940-42
Wren, Lowe [B], Missouri	1960
Wright, Anthony [QB], South Carolina	1999
Wukits, AI [C], Duquesne	1943•-44-45
Wydo, Frank [T], Cornell	1947-51
2	01

Y	
Young, Al [WR], South Carolina State	1971-72
Young, Dick [B], Chattanooga	1957
Young, Theo [TE], Arkansas	1987
Young, Walter [WR], Illinois	2006
Younger, Paul [B], Grambling	1958
Yurchey, John [B], Duquesne	1940

Z	
Zaninelli, Silvio [B], Duquesne	1934-37
Zereoue, Amos [RB], West Virginia	1999-03
Zgonina, Jeff [DL], Purdue	1993-94
Zimmerman, Leroy [QB], San Jose State	1943
Zombek, Joe [E], Pitt	1954
Zannatti Erank [D] Duguacna	10/11

ALL-TIME HEAD COACHES

Coach (Years)	Overall Record**	Coa
Austin, Bill (1966-68)	11-28-3 (.298)	McN
Bach, Joe (1935-36, 52-53)	21-27-0 (.438)	Micl
Bell, Bert (1941)	0-2-0 (.000)	Nixo
Cowher, Bill (1992-06)	161-99-1 (.619)	Noll
DiMelio, Luby (1934)	2-10-0 (.167)	Park
Donelli, Aldo (1941)	0-5-0 (.000)	Suth
Douds, Forrest (1933)	3-6-2 (.364)	Tom
Kiesling, Walt [1939-40, 41-44*, 54	-56) 30-55-5 (.361)	Tota
Leonard, Jim (1945)	2-8-0 (.200)	*Kies

	Loach (Years)	uverali Record
)	McNally, Johnny "Blood" (1937-	39) 6-19-0 (.240)
)	Michelosen, Johnny (1948-51)	20-26-2(.438)
)	Nixon, Mike (1965)	2-12-0(.143)
)	Noll, Chuck (1969-1991)	209-156-1(.572)
)	Parker, Raymond "Buddy" (1957-6-	4) 51-47-6(.490)
)	Sutherland, Jock (1946-47)	13-10-1(.563)
)	Tomlin, Mike (2007-12)	76-44(.633)
)	Total 6	07-554-21(.547)
)	*Kiesling was co-head coach with Greasy Nea with Phil Handler in 1944 (CardPitt.). ** Rec	le in 1943 (PhilPitt.) and ord includes postseason.

ALL-TIME ASSI	STANT COACHES
April, Bobby	1994-95
Anderson, Ken	2007-09
Arians, Bruce Archer, Mike	2004-11 1996-02
Bach, Joe	1935-36
Ball, Herman	1955
Bicknell, Jr., Jack	2013
Blackledge, Ron	1982-91
Bratkowski, Bob Brazil, Dave	1999-00 1989-91
Bridgers, John	1969
Butler, Jack	1961-63
Butler, Keith	2003-13
Capers, Dom	1992-94
Carson, Bud	1972-77
Cherundolo, Charles Clements, Tom	1948-57, 61 2001-03
Coley, Max	1969-71
Craft, Russ	1956
Culley, David	1996-98
Daniel, James	2004-13
Davis, Robert	1951
DePasqua, Carl DiMancheff, Boris	1968 1958-59
Dorais, Gus	1952
Doran, Jim	1964-65
Dotsch, Rollie	1978-81
Dudley, Bill	1956
Dungy, Tony	1981-88
Eatman, Irv Erhardt, Ron	2000 1992-95
Evans, Walt	1982-88
Everest, Al	2010-12
Fletcher, Tom	1966-68
Fichtner, Randy	2007-13
Fitzgerald, Dennis Fox, John	1982-88 1989-91
Fry, Bob	1969-73
Furness, Steve	1992-93
Gailey, Chan	1994-97
Gilbride, Kevin	1999-00
Gilmer, Harry Greene, Joe	1957-60 1987-91
Grimm, Russ	2001-06
Guy, John	1992-93
Haley, Todd	2012-13
Hackett, Walter	1969-70
Handler, Phil	01944 1992-93
Harrison, Bob Haslett, Jim	1997-99
Hayes, Jay	1969-70 01944 1992-93 1997-99 1999-01 1965 1966-68 1990-91 1972-06
Hefferle, Ernie	1965
Heinrich, Don	1966-68
Henry, Jack	1990-91
Hoak, Dick Hodgson, Pat	1972-06 1992-95
Horton, Ray	2004-10
Hughes, Jed	1984-88
Hunter, Hal	1984-88 1985-88 2001-03 2007-12
Jackson, Kenny	2001-03
Jones, Amos	
Jones, Edgar Keane, Tom	1953 1965 •1938-39, 41, 49-54, 57-61 1982-91
Kiesling, Walt	•1938-39, 41, 49-54, 57-61
Kolb, Jon	1982-91
Kugler, Sean	2010-12
Kuharich, Joe	1946
Lake, Carnell	2011-13
Layne, Bobby LeBeau, Dick	1964-65 1992-96, 04-13
, , , ,	2002 00, 04-10

Leonard, Jim	1942
Lewis, Art	1960-61
Lewis, Marvin	1992-95
Lewis, Tim	1995-03
Ligashesky, Bob	2007-09
Mann, Richard	2013
McGraw, Thurman	1958-61
McLaughlin, Leon	1966-68
McPeak, Bill	1956-58
Meyers, Bill	1984
Michelosen, John	1946-47
Mitchell, John	1994-13
Montgomery, Scottie	2010-12
Moore, Tom	1977-89
McNally, Johnny "Blood"	1936
Mularkey, Mike	1996-03
Neale, Greasy	•1943
Nixon, Mike	1961-65
Ormiston, Ken	1948-50
Painter, Dwain	1988-91
Parilli, Babe	1971-73
	1948
Patrick, Frank	1972-81
Perles, George	
Perry, Darren	2003-06
Perry, Lowell	1957
Plasman, Dick	1958-61
Radakovich, Dan	1971, 74-77
Ramsey, Buster	1962-64
Reese, Cad	1934-36
Riecke, Lou	1970-79
Ronzani, Gene	1954
Robinson, Willy	2001-03
Rooker, Harvey	1948
Rooney, JP	1934-35
Rust, Rod	1989
Sherman, Ray	1998
Skladany, Joseph	1947
Skorich, Nick	1955-57
Smith, Danny	2013
Snyder, Bob	1955
Sortet, Wilbur	1940
Souchak, Frank	1946
Spencer, Kevin	2002-06
Spezzaferro, John	1976
Stautner, Ernie	1963-64
Stephenson, Kent	1992-00
Stewart, George	1989-91
Stilley, Ken	1959-63
Sumner, Charley	1969-72
Taylor, Hugh	1966-68
Taylor, Lionel	1970-76
Torgeson, LaVerne	1962-68
Uram, Paul	1972-81
Valesente, Bob	1990-91
Walls, Will	1962-63
Walker, Dick	1978-81
Walton, Frank	1947
Walton, Joe	1990-91
Whipple, Mark	2004-06
Whisenhunt, Ken	2001-06
Widenhofer, Woody	1973-83
Wilson, Kirby	2007-13
Wray, Lud	1945
Zierlein, Larry	2007-09
Zook, Ron	1996-1998
 Kiesling and Neale were co-head 	coaches of
Phil-Pitt in 1943	

- Phil-Pitt in 1943
- Kiesling and Handler were co-head coaches of Card-Pitt in 1944 Current coaches in bold

Johnny Clement (46-48)

Jack Collins (62)
Johnny Clement (46-48)

Anthony Wright (99), Gary Anderson (82-94), Dave Trout (81), Merlyn Condit (40), Warren Heller (36), _Zeher (35)

2 Dennis Dixon (08-09), Brian St. Pierre (03-04, 06-07), Todd Peterson (02), Matt George (98), Jon Staggers (70-72), Bill Lajousky (36), Sigurd Sandberg (35)

Landry Jones (13), Brian Hoyer (12), Jeff Reed (02-10), Kris Brown (99-01), Rohn Stark (95), Mark Royals (92-94), Andy Tomasic (42), Bill Dudley (42), Thomas Thompson (40), Maurice Bray (35)

Byron Leftwich (08, 10-12), Tyler Palko (09), Josh Miller (96-03), Dan Stryzinski (90-91), Andy Tomasic (42), Frank Bykowski (40), Mel Pittman (35)

5 Bruce Gradkowski (13), Paul Ernster (08), David Trout (87r), Craig Colquit (78-81, 83-84), Terry Hanratty (69-76), John Binotto (42), Henry Bruder (40), George Rado (36), Gene Augustferner (35)

Shaun Suisham (10-13) Bubby Brister (86-92), Jim Elliott (67), Chester Johnson (40), Thomas Cosgrove (35)

7 Ben Roethlisberger (04-13), Pete Gonzalez (98-99), Reggie Collier (87r), Jack Kemp (57), John Lyle (56), James Finks (51-52, 54-55), Leroy Zimmerman (43), Reggie Coldagelli (40), Joseph Reznichak (35)

Tommy Maddox (01-05), Everett Fisher (40), Joseph Yurcic (40), Albert DeLuca (35)

Drew Butler (12), Daniel Sepulveda (07-11), Norm Johnson (95-98), Matt Bahr (79-80), Dick Brown (69), John Foruria (67-68), George Kiick (40), Chas Bush (35)

Mat McBriar [13], Dennis Dixon [10-11] Santonio Holmes [06-09], Kordell Stewart [95-02], John Bruno [87r], Scott Campbell [84-86], Roy Gerela [71-78], Kent Nix [67-69], Ron Smith [66], Rudy Bukich [60-61], Dan Nolan [59], Earl Morrall [57-58], Alex Sherman [43], Russell Cotton [42], Boyd Brumbaugh [40], Byron (Whizzer) White [38], Dom Cara [37], Wayne Sandefur [36], Stan Olejniczak [35], Mary Ellstrom [35]

Markus Wheaton (13), Stefan
Logan (09), Quincy Morgan (05),
Kent Graham (00), Mike Quinn (97),
Rick Strom (89-93), Jeff Quinn (82),
Gene Mingo (69), Rich Badtar (67), Ron
Meyer (65), Howard Hartley (49-51),
Norm Mosley (48), Curtis Sandig (42),
John Schmidt (40), John Yurchey (40),
Mike Basrak (37), Maurice Bray (36),
John Valenti (35), Van Horn (35)

TERRY BRADSHAW



12 Terry Bradshaw (70-83), Terry Nofsinger (63-64), Jack Scarbath (56-57), Vic Eaton (55), Stan Zajdel (51), Nick Skorich (48), Dick Riffle (42), Morgan Tiller (42), William Patterson (40), Bill Davidson (37), Henry Weisenbaugh (35), Alex Rado (35)

Jeremy Kapinos (10-11), Bill Mackrides (54), Lee Mulleneaux (36), Raymond Redding (35), Earl Harbes (35)

Derek Moye (13), Limas Sweed (08-09), Tom Rouen (02), Shane Edge (96), Neil O'Donnell (90-95), Todd Blackledge (88-89), Alan Watson (70), Bill Shockley (68), Bill Nelsen (63-67), Vic Eaton (54), Ed Kissell (52-54), Lynn Chandnois (51), Ernest Bonelli (46), Joseph Maras (40), George Kase (36-37), George Nicksich (35), John Gildea (35)

15 Willie Reid (06-07), Bobby Shaw (98], Steve Bono (87-88), Mike Kruczek (76-79), George Izo (65), Ed Brown (62-64), Ted Laux (43), Vernon Martin (42), John Blood McNally (37), Vic Vidoni (35), Warren Heller (35) Charlie Batch (02-12), Jim Miller [94-96], Mark Malone (80-87), Neil Graff (76-77), Dock Mosley (69), Ken Hebert (68), Tommy Wade (64-65), John Green (60), Len Dawson (57-59), Dave Andrzojewski (56), Gonzales Morales (47-48), Allan Donelli (42), Carroll Raborn (36-37), Clarence Janecek (35), Ben Ciccone (35)

Nayne Graham (13), Mike Wallace (09-12), Mitch Berger (08), Chris Gardocki (04-06), Tee Martin (00-01), Curtis Marsh (97), John Goodson (82), Joe Gilliam (72-75), Dick Shiner (68-69), Ted Marchibroda (55), Paul Held (54), Maurice Duncan (54), Gary Kerkorian (52), Joe Glamp (47-49), Joe Hogue (42), Armand Niccolai (35-37, 40), Bob Hall (35)

David Gilreath (12), Walter Young (06), Mike Tomczak (93-99), Harry Newsome (85-89), Cliff Stoudt (77-83), Terry Nofsinger (61-62), Jack Stephans (59), Jack Kemp (57-58), Ted Marchibroda (55-57), Pat Brady (54), Chuck Ortmann (52), Alex Lukachik (42), Frank Sullivan (40), Max Fiske (37), Loran Ribble (35), George Rado (35)

19 Tyler Grisham (09), Andre Coleman (97), David Woodley (84-85), Maury Duncan (56), Pat Stark (56), George Somers (42), Max Fiske (37), Vic Vidoni (36), Alfred Turner (35), Thomas Johnson (35)

Will Allen (13), Baron Batch (12), Bryant McFadden (05-08, 10-11), Keenan Lewis (09), Dewayne Washington (98-03), Erric Pegram (95-96), Dwight Stone (87-94), Ernest French (82), Rocky Bleier (71-80), Paul Martha (64-69), Jack Stanton (61-62), Bill Butler (61), Jack Morris (60), Don Sutherin (59), Jack Call (59), Dick Christy (58-59), Eugene Cichowski (57-58), John Howle (56), Gene Rossi (56), Pat Stark (54), Howard Hartley (52), George Sirochman (42), Elmer Hackney (42), George Rondour (35), Wilbur Sortet (34-37, 40)

Robert Golden (12-13), Mewelde Moore (08-11), Ricardo Colclough (04-06), Amos Zereoue (99-03), Bo Orlando (98), Donnell Woolford (97), Deon Figures (93-96), Richard Bell (90), Greg Lee (88), Eric Williams (83-86), Tony Dungy (77-78), Glenn Scolnick (73), Gene Mingo (70), Jim Shorter (69), Jim Bradshaw (64), Karl Karlivacc (61), Lou Levanti (51), Chuck Cherundolo (42,48), Lou Tomasetti (40), John Vaughan (35)

William Gay (07-11, 13), Chris Rainey (12), Duce Staley (04-06), Dee Brown (03), Hank Poteat (00-02), Terrance Joseph (98), John L. Williams (94-95), Larry Griffin (87-93), Rick Woods (82-85), Ernie Pough (76), Dick Conn (74), Bobby Layne (58-62), Richie McCabe (58), Fred Bruney (57), Lowell Lander (56), Jack Zachary (54), Harold Payne (52), Jerry Nuzum (48-49,51-52), Ralph Wenzel (42), John Klumb (40), Frank Ivy (40), Silvio Zaninelli (35-37)

Felix Jones [13], Keenan Lewis [10-12], Tyrone Carter [04-09], Jason Simmons [98-01], Anthony Daigle [94-95], Sammy Walker [91-92], Tim Tyrrell [89], Spark Clark [87], Chris Brown (83-85), Fred Bohannon [82], Mike Wagner [71-80], Bob Campbell [69], Jim "Cannonball" Butler [65-67], Bill "Red" Mack [61-63], Harold Payne [52], Joe Gasparella [51], Ed Paskey [51], Bill Pavlikowski [51], Armand Niccolai [42], John Berdelli [42], Rocco Pirro [40], John Gildea [36], Oliver [35]

24 Ike Taylor (03-13), Nakia Codie (00), Chris Oldham (95-99), Tim McKyer (94), Richard Shelton (91-93), Rodney Carter (88-89), Rich Erenberg (84-86), J.T. Thomas (73-81), Kenny Graham (70), Jon Henderson (66-69), Jim Bradshaw (64-65), John Sample (61-62), Bob Luna (59), Clive Bullion (59), Billy Wells (57-58), Dick Hughes (57), Henry Ford (56-57), Richie McCabe (55, 58), Russ Craft (54), Claude Hipps (52), Ed Brett (37), John Turley (36), Victor Saufley (35)



25 Ryan Clark (06-13), B.J. Tucker (03), Fred McAfee (95-98), Gary Jones (90-91, 93-94), David Arnold (89), Anthony Tuggle (85-87), Greg Best (83), Marvin Cobb (80), Ray Oldham (78), Ron Shanklin (70-74), Don Shy (67-69), Jerry Simmons (63, 66), Kraig Lofquist (65), Roy Curry (63), David Ames (60), Ray Mathews (52, 54-59), Dick Hendley (51), Jack Butler (50), John Naiota (42), Coley McDonough (40), Vince Sites (36-37), Bill Snyder (35), Ben Smith (34)

26 LeVeon Bell (13), Will Allen (10-12) Deshea Townsend (98-99), Rod Woodson (87-96), John Swain (85-86), Scoop Gillespie (84), Preston Pearson (70-74), John Sodaski (69), Rocky Bleier (68), Brady Keys (61-67), Joe Scudero (60), Ron Hall (59-60), Gary Glick (57-59), Lou Baldacci (56), Dewey McConnell (54-55), Art DeCarlo (54), Bill Robinson (52), Bill Holcomb (37), Ed Skoronski (36), Joe Wiehl (35), John Oehler (34)

Jonathan Dwyer (10-13), Joe Burnett (09), Anthony Smith (06-08), Willie Williams (04-05), Brent Alexander (00-03), Travis Davis (99), Willie Williams (93-96), Thomas Everett (88-91), Greg Hawthorne (79-83), Glen Edwards (71-77), Clarence Oliver (69-70), Bill Mack (65), Dick Haley (61-64), Dean Derby (57-61), Ted Wegert (57), Gary Glick (56), Lou Baldacci (56), Tad Weed (55), Jim Brandt (52-54), Fran Rogel (51), George Papach (48-49,51), John Butler (43), Dick Riffle (42), Clarence Thompson (37), Ed McDonald (36), Charles Casper (35), George Kavel (34)

Cortez Allen (11-13), Crezdon Butler (10), Jovon Johnson (06), Chris Hope (02-05), Ainsley Battles (00), John Jenkins (98), Alvoid Mays (95), Lupe Sanchez (86-88), Robert Williams (84), Alvin Maxson (77-78), Ocie Austin (70-71), Clendon Thomas (62-68), Henry Clement (61-62), Rex Johnston (60), Don Nikles (60), Don Bishop (59), Jim Smith (59), George Volkert (58), Dick Hughes (57), Lou Cimarolli (56), Leon Campbell (55), Ed Kissell (55), Al Brosky (54), Pat Brady (52), Tony Momsen (51), John Gruble (51), Bob Davis (48-49), Theo Doyle (40-42), Sigurd Sandberg (36-37), Chase (35)

29 Shamarko Thomas [13], Ryan Mundy [09-12], Chidi Iwuoma [02-06], Lance Brown [98-99], Randy Fuller [95-97], Barry Foster [90-94], Cornell Gowdy [87-88], Ron Johnson [77-84], Brent Sexton [77], John Dockery [72-73], Fred Barry [70], Bob Hohn [65-69], Joe Smaltz [60-63], Walt Williamson [59], Lowell Lander [56], Joe Lamas [42], Don Campbell [40], Stu Smith [37], Ben Smith [35]

DeMarcus Van Dyke [12], Chad Spann [11], Roy Lewis (08], Allen Rossum (07), Chad Scott (97-04), Victor Jones (93), Frank Pollard (83-88), Larry Anderson (78-81), Terry Cole (70), Bill Asbury (66-69), Bob Harrison (64), Tom Tracy (58-63), Ed Sears (58), Stan Zajdel (52), Truett Smith (51), Vince Ragunas (49), Bill Garnaas (48), George Gonda (42), Don Looney (42), Stan Pavkov (40), Joe Cardwell (37), John Karcis (36), Norm Greeney (35)

31 Curtis Brown (11-13), Fernando Bryant (08), Mike Logan (01-06), Donnie Shell (74-87), Al Young (72), Carl Crennel (70), Ed Holler (64), C.R. Roberts (59), Larry Krutko (58), Bill Hewitt (43), Bob Masters (43), Tony Boya (42)

32 Franco Harris (72-83), Hubie Bryant (70), Ken Liberto (69), Byron McCabe (68), Joe Womack (62-63), Willie Simpson (61), Ted Wianowski (56), Charles Gauer (43), Tom Brown (42), Ben Vaznelis (42), Henry Marker (34)

33 Isaac Redman (10-12), Gary
Russell (07-08), Russell Stuvaints
(03-05), R.J. Bowers (01), Richard Huntley (98-00), Byron "Bam" Morris (94-95),
Merril Hoge (87-93), Harvey Clayton (8386), Anthony Anderson (79), John Fuqua
(70-76), Walt Mitchell (69), Theron Sapp
(63-65), Dick Young (58), Fran Rogel
(54-57), Jerry Shipkey (51-52), George
Murphy (51), Charles Seabright (48-49),
Stephen Sader (43), Allan Donelli (42),
Walter Lamas (42), Walter Strosser (42),
George Piatukis (40), John Gildea (37),
Joe Malkovich (35), Silvio Zaninelli (34)

34 LaRod Stephens-Howling [13], Rashard Mendenhall (08-12), Verron Haynes (02-07), Tim Lester (95-98), Leroy Thompson (91-93), Walter Abercrombie (82-87), Andy Russell (66-76), Bob Soleau (64), Bob Simms (62), Charles Scales (60-61), Leo Elter (58-59), Lem Harkey (55), Paul Cameron (54), Fran Rogel (52), Hubbard Law (42), Warren Heller (34)

35 Josh Victorian (12), Baron Batch (11), Trae Williams (09), Corey lvy (09), Dan Kreider (00-07), Carlos King (98), Fred McAfee (94), Delton Hall (87-91), Ray Williams (87r), Jack Deloplaine (76-79), Steve Davis (72-74), Booth Lusteg (68), Tom Watkins (68), John Henry Johnson (60-65), Rudy Hayes (59), Paul Younger (58), Dick Young (57), Charles Shepard (56), Sam Pino (56), Tom Calvin (52, 54-55), Joe Geri (49-51), Bill Dudley (42), John Schiehl (42), Walt Kiesling (37), Ed Karp (36), John Blood McNally (34)

Jerome Bettis (96-05), Fred Foggie (94), David Hughes (86), Todd Spencer (84-85), Guy Ruff (82), Wentford Gaines (77), Dave Brown (75), Jim Brumfield (71), Don McCall (69), Charlie Blvins (67), Clarence Peaks (64-65), Andy Russell (64), Wilbert Scott (61), Rudy Hayes (60, 62), Marion Motley (55), Don Samuel (49-50), John Woudenberg (40, 42), Ed Karp (36-37, 40), Basilio Marchi (34)

Justin King (12), Anthony Madison (06-11), Ainsley Battles (04), Carnell Lake (89-98), Kelvin Middleton (87r), Donnie Elder (86), Frank Wilson (82), Laverne Smith (77), Bill Cahill (73), Charles Beatty (69-70, 72), Bob Morgan (67), Bob Smith (66), Ken Kirk (62), Mike Henry (60-61), Bo Dickinson (59), Dale Atkinson (57-58), Marion Motley (55), Burrell Shields (54), Jack Wagner (54), Jack Spinks (52), Joe Hollingsworth (51), Henry Minarik (51), Bill McPeak (49), Ernest Steele (43), Clure Mosher (42), Mose Kelsch (34).

36 John Clay (11), Carey Davis (07-09), Jon Witman (96-01), Tim Worley (89-91, 93), Rock Richmond (87r), Elton Veals (84), Sidney Thornton (77-81), Ed Bradley (72-75), Earl Gros (67-69), Mike Lind (65-66), Frank Pastin (42), John Love (34)

39 Isaiah Green (13), Willie Parker (04-09), Erik Totten (02), Darren Perry (92-98), Rick Moser (79-82), Sidney Thornton (78), Bobby Walden (68-77), Larry Krutko (58-61), Allan Cann (58), Sid Watson (55-57), Leo Elter (54), Ed Modzelewski (52), David Bernard (42), George Dobash (42), John Perko (37, 40), Max Fiske (36), Armand Niccolai (34)

Marshall McFadden (12), Patrick Cobbs (06), Myron Bell (94-97, 01), Stan Smagala (92), Richard Shelton (90), Eric Wilkerson (89), Dan Reeder (86-87), Anthony Corley (84), Randy Reutershan (78), Preston Carpenter (60-63), Russ Craft (54), George Hughes (51), Mike Rodak (42), Carl Nery (40), Hayden Mayhew (37), Rudy Tesser (34-35)

Antwon Blake (13), Grant
Mason (07), Andre Lott (06),
Lee Flowers (95-02), Solomon Wilcots
(92), Kevin Smith (91), Chris Sheffield
(86-87), Sam Washington (82-85), Tom
Moriarty (80), Nat Terry (78), Dennis
Meyer (72-73), Larry Elkins (69), Bernie
Wyatt (62), Earl Girard (57-58), Fred
Bruney (56), Lowell Perry (56), Dick
Doyle (55), Johnny Lattner (54), Tony
Bova (42)

DaMon Cromartie-Smith (11-12),
John Kuhn (06), Myron Bell
(00), Randy Cuthbert (93), Warren Williams (88-92), Dave Edwards (85-87),
Anthony Washington (81-82), Dick Hoak
(61-70), Lowe Wren (60), Dick Alban
(56-59), Jim Hill (55), Jack Collins
(52), Pat Brady (52), Joe Hollingsworth
(49-51), Harry Sweesy (51), Ray Evans
(48), Walter Kichefski (42), Samuel
Boyd (40)

43 Troy Polamalu (03-13), George Jones (97), Steve Avery (94-95), Shawn Vincent (91), Ray Wallace (89), Earnest Jackson (87-88), Tim Harris (83), Frank Lewis (71-77), Erwin Williams (69), Glen Glass (63), Overton Curtis (61), Tom Barnett (59-60), Fay Mitchell (58), William Bowman (57), Jim Hill (55), Jack Hinkle (43)

Jamaal Westerman [13], Frank Summers [09-10], Najeh Davenport (06-08), Terry Richardson [96], D.J. Johnson (89-93), Rodney Carter [87], Henry Odom (83), Frank Pollard (80-82), Mike Collier (75-76), Lee Calland (69-72), Bob Wade (68), Bill Daniels (61-66), Bert Rechichar (60), Art Davis (58), Earl Girard (57), Vic Pollock (52), Ray Mathews (51), Dick Hensley (51), Tony Compagno (48), John Sanderson (42), Stu Smith (40), Carl Littlefield (41), Bill Breedon (37), Forrest Douds (34-35)

45 Leonard Pope (12), Chris Fuamatu-Ma'afala (98-02), Chuck Sanders (86-87), Russell Davis (80-83), Jim Allen (74-77), John Nice (69), Dick Compton (67-68), Ralph Felton (58), Brad Myers (57), Art Davis (56), Paul Cameron (54), Bob Cifers (47-48), Walter Kichefski (40, 42), Norm Greeney (34)

46 Will Johnson (12-13), Arnold Harrison (05), Dante Brown (03), Troy Sadowski (97-98), Reggie Harrison (74-77), Warren Bankston (69-73), Chet Anderson (67), Frank Lambert (62-66), Phil King (64), Bob Ferguson (62-63), Bob Coronado(61), Fred Williamson (60-61), Charley Tolar (59), Billy Reynolds (58), Bill Walsh (49-51), Ed Ryan (48), Arthur Albrecht (42)

47 Ron Stanley (06), Scott Shields (99-00), Bruce Jones (87r), Cameron Riley (87), Steve Morse (85), Mel Blount (70-83), Marv Woodson (64-69), Jackie Simpson (61-62), Dick Moegle (60), Izzy Weinstock (37), Ed Matesic (36)

48 Matt Cushing (00-04), A.J. Ofodile (95), David Little (81), John Rowser (70-73), Gary Ballman (62), Leroy Reed (58), Lionel Reed (56), Joe Gasparella (48,51), Eberle Schultz (42), Jesse Quatse (34)

49 Sean McHugh (08-09), Barron Miles (95), Dwayne Woodruff (79-90), Ralph Anderson (71-72), John Sodaski (70), Lou Harris (68-69), Amos Bullock (66), Bob Sherman (64-65), Ronie Hall (59), William Bowman (57), Lynn Chandnois (52, 54-56), Charles Ortman (51), Jerry Shipkey (48-49), Bob Thurban (43)

Larry Foote (02-08, 10-13), Rocky Bolman (09), Earl Holmes (96-01), Reggie Barnes (93), David Little (80-92), Darryl Knox (87), Tom Graves (79), Jim Clack (69-77), Bill Saul (64, 66-68), John Reger (55-63), Stan Sheriff (54), Melvin Fulwyler (54), George Tarasovic (52), Al Wukits (43), Harold Hinte (42), Nick Studen (42), John Noppenburg (40)

51 Sean Spence (12-13), James Farrior (02-11), Mike Jones (01), Carlos Emmons (96-99), Ed Robinson (94), Chuck Lanza (88-89), Paul Oswald (87), John Lott (871), Dan Turk (85-86), Loren Toews (73-83), Bob Maples (71), Jim Powell (66), Ken Henson (65), Buzz Nutter (61-64)

52 Mike Webster (74-89), Jim O'Shea (71), Sid Williamson (69), Mike Connelly (63), Gene Breen (65), Jack Klotz (59), George Tarasovic (57-58), Charles Lattimer (54), Ray Graves (43)

Maurkice Pouncey (10-13), Bruce Davis (08), Clark Haggans (00-07), Steven Conley (96-98), Bryan Hinkle (81-93), Dennis Winston (77-81), Greg Blankenship (76), Ray Pinney (76), Henry Davis (70-73), John Campbell (65-69), Ken Kirk (62), George Tarasovic (56), Theo Grabinski (40), Byron Haines (37)

54 Chris Carter (11-13), Andre Frazier (07-09), Rian Wallace (05-06), Mike Schneck (99-04), Donta Jones (95-98), Hardy Nickerson (87-92), Fred Small (85), Craig Bingham (82-84, 87r), Zack Valentine (79-81), Dave LaCrosse (77), Marv Kellum (74-76), Doug Fisher (69-70), Max Messner (64-65), Val Jansante (46-51)

55 Stevenson Sylvester (10-13),
Patrick Bailey (08-09), Marquis
Cooper (07), Joey Porter (99-06), Jerry
Olsavsky (90-97), Darin Jordan (88),
Ken Woodard (87), Dennis Winston (8586), Rick Donnalley (82-83), Jon Kolb
(69-81), Pat Killorin (66), Dan James
(60), Buck Grover (59), John Cenci
(56), Lou Tepe (55), Tony Momsen
(51), Charles Mehelich (46-51), Milt
Simington (42)

JERRY OLSAVSKY



LaMarr Woodley (07-13), Chukky Okobi (01-06), Mike Vrabel (98-00), Patrick Scott (95-96), Rico Mack (93-94), Rob McGovern (91), Tyronne Stowe (87), Robin Cole (77-87), Ray Mansfield (68-76), Bob Rowley (63), George Tarasovic (56), Marvin Matuszak (55), Fred Broussard (55), Bill Walsh (51-52, 54), Bob Balog (49-50,51)

Terence Garvin (13), Adrian Robinson (12), Mortty Ivy (11), Keyaron Fox (08-10), Clint Kriewaldt (03-07), John Fiala (98-02), Eric Ravotti (94-96), Jerrol Williams (90-92), Mike Merriweather (82-87), Sam Davis (67-79), Art Hunter (65), Ed Beatty (57-61), Jim Taylor (56-57), Dick Flanagan (54-55), Frank Sinkovitz (47-52)

Jack Lambert (74-84), Chuck Allen (70-71), Ed Pine (65), Gail Clark (63), Roger Pillath (60)

59 Todd Seabaugh (84), Jack Ham (71-82), Ray May (67-69), Lou Levanti (51-52), Paul O'Brien (51)

600 Greg Warren (05-13), Oliver Ross (00), Anthony Brown (99), Mark Rodenhauser (98), Kendall Gammon (92-95), Brian Blankenship (87-91), Randy Rasmussen (86), Ben McGee (64-72), Rudy Hayes (61), Don Rohrer (60), Dale Dodrill (51-52, 54-59), Paul Salata (51), Leo Nobile (48-49), Ed Michaels (43)

Fernando Velasco (13), Chris Scott (10), Jared Retkofsky (08-09), Sean Mahan (07), Jeff Smith (02), Tom Myslinski (00), Greg Black (95), Tim Simpson (94), Dean Caliguire (91), Charlie Dickey (87r), Blake Wingle (83-85), Tyrone McGriff (80-82), Brian Stenger (69-73), Jerry Mazzanti (67), Eli Strand (66), Fran Mallick (65), Riley Gunnels (65), Ed Meyer (60), Ted Karras (58-59), Marv McFadden (56), Marv Matuszak (55), Lou Tepe (54-55), Dick Miller (52), Gordon Paschka (43)

62 Eric Olsen (13), John Malecki (12), Justin Hartwig (08-09), Marvin Philip (06), Roger Duffy (98-01), Tom Myslinski (96-97), Todd Kalis (94), Tunch Ilkin (80-92), Jim Wolf (74-75), Ralph Welzel (66-71), Mike Sandusky (57-65), Art Michalik (55-57), Pete Ladygo (54), Dick Tomlinson (51-52), Steve Suhey (48-49)

Gorper Transing Topic March (1987), Pete Rostosky (84-86), Thom Dornbrook (79), Ernie Holmes (72-77), Rod Breedlove (65-67), Art Anderson (63), Pete Perrault (62), Jim Palmer (61), John Perkins (59), Bob Dougherty (58), George Tarasovic (56), Hal Hunter (56), All Maier (55), Bill Pearman (54), Darrell Hogan (49,51-52), Dick Mace (51)

64 Nik Embernate (13), Doug Legursky (09-12), Jeff Hartings (01-06), Kenny Davidson (90-93), Jerry Reese (88), Alan Huff (87r), Edmund Nelson (82-87), Steve Furness (72-80), Chuck Hinton (64-71), John Kapele (60-62), Bill Krisher (58-59), Bill Priatko (57), Bill Michael (57), Marv Matuszak (56-57), Don Penza (56), Don Earley (56), Joe Tyrell (55), Rudy Andabaker (52-54), Bryant Meeks (47-48), Clark Goff (40), John Karcis (37)

65 Al Woods (11-13), Kraig Urbik (09), Jeremy Parquet (07-08), Rich Tylski (00-01), Alan Faned (98-99), John Jackson (88-97), Jim Boyle (87), Ray Pinney (85-87), Tom Beasley (78-83), Lloyd Voss (66-71), Bob Nichols (65), Tom Bettis (62), John Nisby (57-61), Bob O'Neil (57), Ralph Jecha (56), Wayne Edmonds (56), George Hughes (51-52, 54-55), Louis Allen (51), John Mastrangelo (48)

David DeCastro (12-13), Tony Hills (08-10), Alan Faneca (98-07), Jim Sweeney (96-99), Tom Newberry (95), Siulagi Palelei (94), Donald Evans (90-93), Mark Behning (86), Ted Petersen (77-83), Bruce Van Dyke (67-73), Myron Pottios (61-63, 65), Dick Campbell (58-60), Aubrey Rozelle (57), Gerald Leahy (57), George Kennard (57), Marv Matuszak (56), John Schweder (54-55), Pete Ladygo (52), Don Samuel (49,51)

Levi Brown (13), Kimo von Oelhoffen (00-05), Shar Pourdanesh (99), Jamain Stephens (96-98), Duval Love (92-94), Mike Hinnant (89), Gary Dunn (76, 78-87), Craig Hanneman (72-

STEELERS All-Time Jersey Numbers

73), Clarence Washington (69-70), Dick Capp (68), Bob Schmitz (61-64, 66), Earl Butler (60), Claude Billingsley (59), John Nisby (57), Ralph Freeman (57), Jerry Jacobs (56), Nick Feher (55), George Oneskey (55), Truett Smith (52), Enio Conti (43)

Kelvin Beachum (12-13), Chris Kemoeatu (05-11), Keydrick Vincent (01-04), Shar Pourdanesh (00), Brenden Stai (95-99), Lonnie Palelei (93), Mike Withycombe (91), Lorenzo Freeman (87-90), Jeff Lucas (87), L.C. Greenwood (69-81), Mike Magac (65-66), Ron Stehower (60-64), Mike Henry (59), Bob Dougherty (58), Ed Beatty (57), Frank Palmisano (54), John Schweder (51-52), Alex Aurilio (51), Floyd Simpson (51)

69 Brian Arnfelt (13), Hebron Fangupo (12), Jamon Meredith (11), Steve McLendon (10), Jason Capizzi (07-08), Ariel Solomon (91-95), Ben Rivera (83), Fred Anderson (78), Jerry Hillebrand (68-70), Buck Grover (60), Bob Stark (59), Mike lannucci (56)

70 Ernie Stautner (51-63), Darwin Horn (51)

David Snow (13), Chris Scott [11], Flozell Adams (10), Scott Paxson (08), Todd Fordham (03), Larry Tharpe (00), Orpheus Roye (96-99), Dan Fike (93), Tom Ricketts (89-91), Ted Petersen (87r), Emil Boures (83-84), Gordon Gravelle (72-76), Dick Arndt (61), Charles Bradshaw (61-66), Ken Longenecker (61), Joe Lewis (58-60), John Coyne (56), Frank Kilroy (43)

72 Cody Wallace (13), Jonathan Scott (10-11), Darnell Stapleton (07-09), Barrett Brooks (03-05), Wayne Gandy (99-02), Bemard Dafney (96), Leon Searcy (92-95), Buddy Aydelette (87), Ray Snell (84-85), Gerry Mullins (71-79), Joe Greene (69), Fran O'Brien (66-68), Ray Lemek (62-65), Dick Klein (61), Byron Beams (59-60), John Simerson (59), Darrell Dess (58), Bill Schmitt (58), Willie Lee (57), Sid Fournet (57), Bob Gaona (54-57), Earl Murray (52), Alex Smail (52), Paul Lea (51), Dale Dodrill (51), Red Moore (47-49), Ted Doyle (43)

Ramon Foster (09-13), Kendall Simmons (02-08), Chris Combs (00-01), Justin Strzelczyk (90-99), Craig Wolfley (80-89), Rick Druschel (74-75), Rick Sharp (70-71), Ernie

Ruple (68-69), Ray Mansfield (63-67), Frank Atkinson (63), John Baker (62), George Balthazar (61), Will Renfro (60), Ray Fisher (59), Fran Holohan (56), Carl Holben (54), Joseph Fagan (54), Frank Letteri (52), Louis Allen (51-52), Darrell Hogan (51), Bill Cregar (48)

Willie Colon (06-12), Jim Jones (04), Chris Sullivan (00), Nolan Harrison (97-99), Terry Long (84-91), Mark Kirchner (83), Ray Pinney (76-82), Dave Reavis (74-75), Tom Keating (73), John Brown (67-71), Riley Gunnels (65-66), Urban Henry (64), Lou Cordileone (62-63), John Kenerson (62), George Strugar (62), George Denko (61), Frank Varrichione (55-60), John Lapsley (54), Pete Ladygo (52)

75 Joe Greene (69-82), Ken Kortas (65-69), Joe Krupa (56-64), Nick Bolkovac (54), Dick Fugler (52), Jack Gearding (52), George Hays (51), John Schweder (51), Jack Wiley (48-49)

Mike Adams (12-13), Chris Hoke (01-11), Kevin Henry (93-00), Rollin Putzier (88), Jerry Duick (87), Glen Howe (85), John Banaszak (75-81), Glen Ray Hines (73), Burt Askson (71), Mike Haggerty (67, 69-70), Gene Lipscomb (61-62), Ken Longenecker (60), George Belotti (59), Bill McClung (55-58), Pete Ladygo (54-55), Don Tasotti (54), Doug Conaway (52), Tom Brown (42)

Marcus Gilbert (11-13), Dorian Brooks (10), Sunny Harris (09), Marvel Smith (00-08), Kris Farris (99), Will Wolford (96-98), Carlton Haselrig (90-93), Jim Boyle (87-88), Mark Smith (87r), Steve August (84), Steve Courson (78-83), Charlie Davis (74-75), Mel Holmes (71-73), Mike Taylor (68-69), Dan James (61-66), Billy Ray Smith (58-60), Tom O'Brien (58), Gus Cifelli (54), Tom Palmer (54-55), John Schweder (52), Walter Szot (52), Ray Mathews (51), Bob Gage (49-50), Paul Davis (48)

Guy Whimper (13), Max Starks (04-12), Mathias Nkwenti (01-03), Chris Conrad (98-99), Taase Faumui (94-95), Garry Howe (92), Tim Johnson (87-89), Mark Catano (84-85), Dwight White (71-80), Frank Parker (68-69), John Baker (63-67), Dick Loncar (60), Dave Liddick (57), John Muldowney (56), Lou Ferry (52, 54-55), George Nicksich (52), Carl Samuelson (51), Nick DeRosa (51)

77 Trai Essex (05-11), Oliver Ross (01-04), Paul Wiggins (97), James Parrish (95), John Rienstra (86-90), Larry Brown (77-84), Larry Gagner (66-69), Lou Michaels (61-63), John Scott (60), Riley Gunnels (59), John Simerson (58), Tom Gulan (57), Dick Murley (56), Jim Emmons (56), Dick Modzelewski (55), Ernie Cheatham (54), Walter Barnes (52), Frank Wydo (47-51), Vic Sears (43)

Plaxico Burress (00-04, 12-13)
Limas Sweed (10), Cedrick
Wilson (05-07), Matt Cushing (99),
Jahine Arnold (96-98), Johnnie Barnes
(95), Charles Davenport (92-94), Mark
Stock (89), Theo Young (87), Russell
Hairston (87r), Warren Seitz (86), Frank
Pokorny (85), Wayne Capers (83-84),
Joe Fowlkes (60), Jack Butler (51-59),
George Hays (51)

Battle (10-11), Dallas Baker (08), Sean Morey (04-06), Freddie Milons (03), Marco Battaglia (02), Dan O'Leary (02), Troy Edwards (99-01), Charles Johnson (94-98), Jeff Graham (91-93), Mike Hinnant (88), Lyneal Alston (87), Darrell Nelson (84-85), Paul Skansi (83), Elbie Nickel (48-49,51-57)

Michael Palmer (13), Jamie McCoy (12), Weslye Saunders (11), Antwaan Randle El (02-05, 10), Bobby Shaw (99-01), Henry Bailey (98), Yancey Thigpen (92-97), Derek Hill (89-90), John Stallworth (74-87), Dave Williams (73), Dennis Hughes (70-71), John Hilton (65-69), Chuck Logan (64), Tom Miner (58), Bob Gunderman (57), Don Fritz (56), Ed Meadows (55), Pat Brady (55), Joe Zombek (44), Ernie Cheatham (54), Bill Pearman (54), George Hays (52), Henry Minarik (51), Bill Long (49-50)

Heath Miller (05-13), Chris Doering (03-04), Lenzie Jackson (01-02), Kamil Loud (00), Malcolm Johnson (99-00), David Dunn (98), Andre Coleman (98), Corey Holiday (95-97), Louis Lipps (84-91), Melvin Anderson (87), Willie Sydnor (82), Theo Bell (76-80), Barry Pearson (72-73), Don Alley (69), Mike Clark (64-67), John Brown (61), Buddy Dial (59), Dick Lucas (59), Ed Bernet (58), John Nisby (57), Leo Bigbie (57), Fred Glatz (56), Ed Bernet (55), Dewey Brundage (54), Kirk Hinderlider (54), Roger Bradford (54)

STEELERS All-Time Jersey Numbers

Antonio Brown (10-13), Joey Galloway (109), Jerame Tuman (99-07), Harold Bishop (98), Kirk Botkin (96-97), Tracey Greene (95), Walter Rasby (94), Tim Jorden (92-93), Mike Mularkey (89-91), Jeff Markland (88), Danzell Lee (87), Glenn McCombs (86-87), Chris Kolodziejski (84), Randy Grossman (74-80), Chuck Dicus (73), Tony Jeter (66-68), Lee Folkins (65), Buddy Dial (60-63), Gern Nagler (59), R.K. Brown (59), Bill McPeak (51-52, 54-57), Larry Cabrelli (43)

David Johnson (09-13), Nate Washington (05-08), Jay Riemersma (03-04), John Allred (02), Cory Geason (00-01), Mitch Lyons (97-99), Jonathan Hayes (94-96), Craig Keith (93), Russ Campbell (92), Terry O'Shea (89-90), Troy Johnson (88), Calvin Sweeney (80-87), Ernie Pough (76-77), Dave Davis (73), Bob Adams (69-71), Jerry Marion (67), Gary Ballman (63-66), Bob Schnelker (62), Clayton Tave (60), Don Bishop (58-59), Bill Michael (57), Joe O'Malley (55-56), Joe Zombek (54-55), Dick Hensley (52), Val Jansante (51), Fred Smith (51), Tony Bova (43)

Hines Ward (98-11), John Farquhar (96), Damon Mays (95), Eric Green (90-94), Preston Gothard (85-88), Ralph Britt (87r), Gregg Garrity (83-84), Jim Smith (77-82), Reggie Garrett (74-75), Gienn Scolnick (73), J.R. Wilburn (66-70), John Burrell (62-64), Len Burnett (61), Jimmie Orr (58-60), Jon Evans (58), Perry Richards (57), Bob O'Neil (56-57), Ed Meadows (55), Pat O'Donohue (55), Don Fritz (54), Tom Jelley (51-52), Charles Mehelich (51), Carl Samuelson (49,51)

Matt Spaeth (13), Tim Euhus (06), Walter Rasby (04), Mark Bruener (95-03), Craig Keith (94), Adrian Cooper (91-93), Weegie Thompson (84-89), John Rodgers (82-83), Johnny Dirden (81), Jim Mandich (78), Larry Brown (71-76), Roy Jefferson (65-69), Don Larose (64), Glen Glass (62), Harlon Hill (62), John Simko (61), Jack McClairen (55-60), Leo Davis (54)

Emmanuel Sanders (10-13), Jon Dekker (07-08), Matt Kranchick (04), Terance Mathis (02), Tim Baker (01), Courtney Hawkins (97-00), Andre Hastings (93-96), Mark Didio (92), Chris Calloway (90-91), Jason Johnson (89), Joey Clinkscales (87-88), Jessie Britt

(86), John Rodgers (84), Craig Dunaway (83), Lynn Swann (74-82), Dave Smith (70-72), Dick Kotite (68), Steve Smith (66), John Powers (61-65), Bob Schnelker (61), Steve Meilinger (61), Gary Chestang (61), Pete Brewster (59-60), Tom Miner (58-59), Hal Smith (58), John Stock (56), George Sulima (52, 54, 56), George Nicksich (51)

Jerricho Cotchery (11-13), Matt Spaeth (07-10), Lee Mays (02-06), Will Blackwell (97-01), Ernie Mills (91-96), Charles Lockett (87-88), Bennie Cunningham (76-85), John McMakin (72-74), Marsh Cropper (67-69), Jim Kelly (64), Bobby Joe Green (60-61), Tom Barnett (59-60), Dick Lasse (58-59), Perry Richards (57), Jack O'Brien (54-57), Pat Smithwick (52), Ernie Stautner (51), Pete Barbolak (49), Tom Miller (43)

Steve McLendon (11.13), Thaddeus Gibson (10), Travis Kirschke (04-09), Erik Flowers (03), Justin Kurpeikis (01-02), Donnel Thompson (00), Reggie Lowe (99), Bill Johnson (95-96), Jeff Zgonina (93-94), Huey Richardson (91-92), Tyronne Stowe (87-90), Steve Apke (87), Bob Kohrs (81-85), George Webster (72-73), Dick Lasse (58), Leon Jamison (58), John Howle (56)

91 Nick Williams (13), Brandon Johnson (12), Aaron Smith (99-11), Israel Raybon (96), Kevin Greene (93-95), Craig Veasey (91), Jerrol Williams (89), Gregg Carr (85-88), Dan McBride (56)

92 Hebron Fangupo (13), James Harrison (04-12), Jason Gildon (94-03), Elnardo Webster (92), Jerry Olsavsky (89), Michael Minter (87r), Keith Gary (83-88), Larry Aldrich (58), Dom Penza (56)

93 Jason Worilds (11-13), Nick Eason (07-10), Rodney Bailey (06), James Harrison (02), Joel Steed (92-99), Keith Willis (81-87, 89-91), John Stock (56)

Lawrence Timmons (07-13), Chad Brown (93-96, 06), Andre Frazier (05), Rodney Bailey (01-03), Jeremy Staat (98-00), Jeff Brady (91), Albert Williams (87r), Terry Echols (84), Dick Murley (56)



95 Jarvis Jones (13), Alameda Ta'amu (12), Corbin Bryant (11), Donovan Woods (08-09), Ryan McBean (07), Richard Siegler (06), Marquis Cooper (06), Alonzo Jackson (03-04), Mike Jones (02), Greg Lloyd (88-97), Jackie Cline (87), Xavier Warren (87), John Goodman (81-85)

96 Ziggy Hood (09-13), Orpheus Roye (08), Shaun Nua (05), Kendrick Clancy (00-04), Mike Vrabel (97), Brentson Buckner (94-96), Ricky Sutton (93), Jackie Cline (87), Anthony Henton (86, 88)

97 Cameron Heyward (11-13), Jason Worlds (10), Arnold Harrison (06-09), Kendrell Bell (01-04), Chad Kelsay (99),Rod Manuel (97-98), Ray Seals (94-96), Aaron Jones (88-92), Joe Williams (87)

98 Vince Williams (13), Casey Hampton (01-12), Ernie Brown (99), Oliver Gibson (95-98), Gerald Williams (86-94)

99 Brett Keisel (02-13), Levon Kirkland (92-00), A.J. Jenkins (89-90), Darryl Sims (85-86), Avon Riley (87r), Michael Minter (87)

STEELERS All-Time Draft Picks

Rd	Player	School	Pk(Overall
1.	Ryan Shazier (LB)	Ohio State	1
2.	Stephon Tuitt (DE)	Notre Dame	4
3.	Dri Archer (WR/RB)	Kent State (Compensatory se	9 election)
4.	Martavis Bryant (WR)	Clemson	11
5a.	Shaquille Richardson (CB)	Arizona	15
5b.	Wesley Johnson (OL)	Vanderbilt (Compensatory se	17 election)
6a.	Jordan Zumwalt (LB)	UCLA	19
6b.	Daniel McCullers (DL)	Tennessee (Compensatory se	21 election)
_			
7.	Rob Blanchflower (TE)	Massachusetts	23
	Rob Blanchflower (TE) 13 - 17th Overall (4 offer		23
	` '		23 Pk(Overall
201	1 3 - 17th Overall (4 offe	nsive, 5 defensive)	Pk(Overall
20) Rd 1. 2.	<mark>l3 - 17th Overall</mark> (4 offe Player	nsive, 5 defensive) School	Pk(Overall
201 Rd 1.	13 - 17th Overall (4 offer Player Jarvis Jones (OLB)	nsive, 5 defensive) School Georgia	
20) Rd 1. 2.	13 - 17th Overall (4 offer Player Jarvis Jones (DLB) Le'Veon Bell (RB)	nsive, 5 defensive) School Georgia Michigan State	Pk(Overall
Rd 1. 2. 3.	13 - 17th Overall (4 offer Player Jarvis Jones (OLB) Le'Veon Bell (RB) Markus Wheaton (WR)	nsive, 5 defensive) School Georgia Michigan State Oregon State	Pk(Overall
Rd 1. 2. 3. 4a.	L3 - 17th Overall (4 offer Player Jarvis Jones (OLB) Le'Veon Bell (RB) Markus Wheaton (WR) Shamarko Thomas (S)	nsive, 5 defensive) School Georgia Michigan State Oregon State Syracuse*	Pk(Overall 1 4 7 11 11
20) Rd 1. 2. 3. 4a. 4b.	LS - 17th Overall (4 offer Player Jarvis Jones (OLB) Le'Veon Bell (RB) Markus Wheaton (WR) Shamarko Thomas (S) Landry Jones (OB)	nsive, 5 defensive) School Georgia Michigan State Oregon State Syracuse* Oklahoma	Pk(Overal) 4 7 11 11
Rd 1. 2. 3. 4a. 4b. 5.	13 - 17th Overall (4 offer Player Jarvis Jones (DLB) Le Veon Bell (RB) Markus Wheaton (WR) Shamarko Thomas (S) Landry Jones (DB) Terry Hawthorne (CB)	nsive, 5 defensive) School Georgia Michigan State Oregon State Syracuse* Oklahoma Illinois	Pk{Overall 1 4 7 11 11 15 18 20

2012 - 24th Overall (6 ottensive, 3 detensive)					
Rd	Player	School	Pk(Overall)		
1.	DeCastro, David (OG)	Stanford	24		
2.	Adams, Mike (OT)	Ohio State	56		
3.	Spence, Sean (LB)	Miami (Fla.)	86		
4.	Ta'amu, Alameda (DT)	Washington*	109		
5.	Rainey, Chris (RB)	Florida	159		
7a.	Clemons, Toney (WR)	Colorado	231		
7b.	Paulson, David (TE)	Oregon	240		
		(Compensatory sel	ection)		
7c.	Frederick, Terrence (CB)	Texas A&M	246		
		(Compensatory sel	ection)		
7d.	Beachum, Kelvin (OG)	SMU	248		
		(Compensatory sel	ection)		

^{*}Traded original fourth-round selection (119th overall) and sixth-round selection (193rd overall) to Washington in return for the 109th overall pick

2011 - 31st Overall (3 offensive, 4 defensive)

Rd	Player	School	Pk(Overall)
1.	Heyward, Cameron (DE)	Ohio State	31
2.	Gilbert, Marcus (OT)	Florida	63
3.	Brown, Curtis (CB)	Texas	95
4.	Allen, Cortez (CB)	The Citadel	128
5.	Carter, Chris (LB)	Fresno State	162
6.	Williams, Keith (OG)	Nebraska	196
7.	Batch, Baron (RB)	Texas Tech	232
201	.O - 18th Overall (5 off	ensive, 5 defensive)	
Rd	Player	School	Pk(Overall)
1.	Pouncey, Maurkice (C)	Florida	18
2.	Worilds, Jason (LB)	Virginia Tech	52
3.	Sanders, Emmanuel (WR)	Southern Method	dist 82
4.	Gibson, Thaddeus (DE)	Ohio State	116
5a.	Scott, Chris (OT)	Tennessee	151
5b.	Butler, Crezdon (CB)	Clemson (Compensatory se	164 election)
5c.	Sylvester, Stevenson (LB)	Utah (Choice from Cardi	nals)
6a.	Dwyer, Jonathan (RB)	Georgia Tech	188
6b.	Brown, Antonio (WR)	Central Michigan (Compensatory se	
7.	Worthington, Doug (DT)	Ohio State	242

2009 - 32nd Overall (5 offensive, 4 defensive)			
Rd	Player	School Pk(0	verall)
1.	Hood, Evander "Ziggy" (DE/DT)	Missouri	32
2.	Choice to Denver		
3a.	Urbik, Kraig (OG)	Wisconsin (Choice from Denver)	79
3b.	Wallace, Mike (WR)	Mississippi (Choice from Denver)	84
3c.	Lewis, Keenan (CB)	Oregon State	96
4.	Choice to Denver	_	
āa.	Burnett, Joe (CB)	Central Florida	168
5b.	Summers, Frank (RB/FB)	UNLV (Compensatory selection	169)
6.	Harris, Ra'Shon "Sunny" (DT)	Oregon	205
?a.	Shipley, A.Q. (C)	Penn State (Choice from Tampa Bay)	226
7b.	Johnson, David (TE)	Arkansas State	241
200	08 - 23rd Overall (4 offe	ensive, 3 defensive)	
Rd	Player	School Pk(O	verall)
1.	Mendenhall, Rashard (RB)	Illinois	23
2.	Sweed, Limas (WR)	Texas	53
3.	Davis, Bruce (LB)	UCLA	88
4.	Hills, Tony (OL)	Texas*	130
5.	Dixon, Dennis (QB)	Oregon	156
6a.	Humpal, Mike (LB)	lowa	188
6b.	Mundy, Ryan (S)	West Virginia	194
7.	Choice to Atlanta		

^{*} Traded from 123rd to 130th with the N.Y. Giants. Received Giants' 6th round choice

2007 - 15th Overall (3 offensive, 4 defensive, 1 punter)						
Rd	Player	School	Pk(Overall)			
1.	Timmons, Lawrence (LB)	Florida State	15			
2.	Woodley, LaMarr (LB)	Michigan	46			
3.	Spaeth, Matt (TE)	Minnesota	77			
4a.	Sepulveda, Daniel (P)	Baylor*	112			
4b.	McBean, Ryan (DE)	Oklahoma State	132			
		(Compensatory se				
5a.	Stephenson, Cameron (OG)	Rutgers	156			
5b.	Gay, William (CB)	Louisville	170			
		(Compensatory se	lection)			
6.	Choice to Green Bay	. ,				
7.	Baker, Dallas (WR)	Florida	277			
* Acaui	red via a trade with Green Rau f	or Steelers' Ath and 6t	h round nicks			

7.	Baker, Dallas (WR)	Florida	27
*Acquii	red via a trade with Greer	Bay for Steelers' 4th an	d 6th round picks

2006 - 32nd Overall (7 offensive, 2 defensive)					
Rd	Player	School	Pk(Overall)		
1.	Holmes, Santonio (WR)	Ohio State *	25		
2.	Choice to Minnesota				
3a.	Smith, Anthony (FS)	Syracuse (Choice from Min	nesota) 83		
3b.	Reid, Willie (WR)	Florida State (Choice from Min	95 nesota)		
4a.	Colon, Willie (OT)	Hofstra (Compensatory:	131 selection)		
4b.	Harris, Orien (DE)	Miami (Fla.) (Compensatory:	133 selection)		
5a.	Jacobs, Omar (QB)	Bowling Green	164		
5b.	Davis, Charles (TE)	Purdue (Compensatory:	167 selection)		
6.	Philip, Marvin (C)	California	201		
7. * Tradeo					
anr	15 - 30th Overall (5 of	ffensive 3 defensive	(e)		

2005 - 30th Overall (5 offensive, 3 defensive)				
Rd	Player	School	Pk(Overall)	
1.	Miller, Heath (TE)	Virginia	30	
2.	McFadden, Bryant (CB)	Florida State	62	
3.	Essex, Trai (OT)	Northwestern	93	
4.	Gibson, Fred (WR)	Georgia	131	
5.	Wallace, Rian (LB)	Temple	166	
6.	Kemoeatu, Chris (OG)	Utah	204	
7a.	Nua, Shaun (DE)	Brigham Young (Choice from Care	228 olina)	
7b.	Herron, Noah (RB)	Northwestern	244	

2004 - 11th Overall (5 offensive, 3 defensive)			
Rd	Player	School	Pk(Overall)
1.	Roethlisberger, Ben (QB)	Miami (OH)	11
2.	Colclough, Ricardo (CB)	Tusculum*	38
3.	Starks, Max (OT)	Florida	75
4.	Choice to Indianapolis		
5.	Adibi, Nathaniel (LB)	Virginia Tech	145
6a.	Lacy, Bo (OT)	Arkansas	177
6b.	Kranchick, Matt (TE)	Penn State (Choice from St. Lo	194 ouis)
6c.	Caylor, Drew (C/LS)	Stanford (Choice from New	197 England)
7.	Taylor, Eric (DE)	Memphis	212
* Trade	d up to 38th from 44th with Indi	anapolis	

2003 - 27th Overall (2 offensive, 3 defensive)				
Rd	Player	School P	k(Overall)	
1.	Polamalu, Troy (S)	USC *	16	
2.	Jackson, Alonzo (LB)	Florida State	59	
3.	Choice to Kansas City			
4.	Taylor, Ivan "Ike" (CB)	Louisiana-Lafayett	e 125	
5.	St. Pierre, Brian (QB)	Boston College	163	
6.	Choice to Kansas City			
7.	Wall, J.T. (FB)	Georgia	242	
* Traded up to 16th from 27th with Kansas City				

2002 - 30th Overall (4 offensive, 4 defensive)				
Rd	Player	School	Pk(Overall)	
1.	Simmons, Kendall (OG)	Auburn	30	
2.	Randle El, Antwaan (WR)	Indiana	62	
3.	Hope, Chris (S)	Florida State	94	
4.	Foote, Larry (LB)	Michigan	128	
5.	Haynes, Verron (FB)	Georgia	166	
6.	Mays, Lee (WR)	UTEP	202	
7a.	Glover, LaVar (CB) (Choice from Houston for signin	Cincinnati g of placekicker Kris B	212 rown)	
7b.	Keisel, Brett (DE)	Brigham Young	242	
200	2001 - 10th Overall (2 effensive Adefensive)			

2001 - 19th Overall (3 offensive, 4 defensive)				
Rd	Player	School	Pk(Overall)	
1.	Hampton, Casey (DT)	Texas *	19	
2.	Bell, Kendrell (LB)	Georgia ** (Choice from New E	39 'ngland)	
3.	Forfeited			
4.	Nkwenti, Mathias (OT)	Temple * (Choice from N.Y. Je	111 rts)	
5.	Okobi, Chukky (C/OG)	Purdue	146	
6a.	Bailey, Rodney (DE)	Ohio State * (Choice from N.Y. Je	181 ets)	
6b.	Knight, Roger (LB)	Wisconsin	182	
7.	Taylor, Chris (WR)	Texas A&M	218	
	l from 16th to 19th with N.Y. Je choices.	ts. Also received Jets' 4	th and 6th	

|--|

200	2000 - 8th Overall (4 offensive, 5 defensive)				
Rd	Player	School	Pk(Overall)		
1.	Burress, Plaxico (WR)	Michigan State	8		
2.	Smith, Marvel (DT)	Arizona State	38		
3a.	Clancy, Kendrick (DE)	Mississippi	72		
3b.	Poteat, Hank (CB)	Pittsburgh	77		
		(Choice from Oakl	and)		
4.	Farmer, Danny (WR)	UCLA	103		
5a.	Haggans, Clark (LB)	Colorado State	137		
5b.	Martin, Tee (QB)	Tennessee	163		
		(Compensatory se	election)		
6a.	Combs, Chris (DT)	Duke	173		
6b.	Gavadza, Jason (TE)	Kent State	204		
	. ,	(Compensatory se	election)		
7.	Choice to Washington				

ı	199	9 - 13th Overall	(5 offensive, 5 defensive, 1 kicker)	
	Rd	Player	School Pk(Ove	rall)
	1.	Edwards, Troy (WR)	Louisiana Tech	13
	2a.	Choice to Minnesota		
	2b.	Shields, Scott (S)	Weber State (Choice from Minnesota)	59
	За.	Porter, Joey (LB)	Colorado State (Choice from Washington)	73
	3b.	Farris, Kris (T)	UCLA	74

3c.	Zereoue, Amos (RB)	West Virginia (Compensatory selection)	95
4.	Smith, Aaron (DE)	Northern Colorado	109
5a.	Tuman, Jerame (TE)	Michigan (Choice from Indianapolis)	136
5b.	Choice to Oakland		
5c.	Johnson, Malcolm (WR)	Notre Dame (Compensatory selection)	166
6.	Choice to N.Y. Jets		
7a.	Dingle, Antonio (DT)	Virginia (Choice from San Diego)	214
7b.	Kelsay, Chad (LB)	Nebraska	219
7c.	Brown, Kris (K)	Nebraska (Choice from Arizona)	228

Rd	Player	School Pk(Ov	erall)
1.	Faneca, Alan (G)	LSU	26
2a.	Staat, Jeremy (DE)	Arizona State (Choice from Philadelphia)	41
2a.	Choice to N.Y. Jets		
За.	Conrad, Chris (T)	Fresno State (Choice from San Diego)	66
Bb.	Choice to N.Y. Jets		
Вс.	Ward, Hines (WR)	Georgia	92
1a.	Townsend, Deshea (CB)	Alabama	117
4b.	King, Carlos (RB)	North Carolina State (Compensatory selection)	123
āa.	Simmons, Jason (CB)	Arizona State	137
5b.	Choice to N.Y. Jets		
6a.	Fuamatu-Ma'afala, Chris (RB)	Utah	178
6b.	Olson, Ryan (LB)	Colorado (Compensatory selection)	186
7a.	Choice to San Fransisco		
7b.	Rubio, Angel (DE)	Southeast Missouri State (Compensatory selection)	221

199	1997 - 24th Overall (4 offensive, 4 defensive)				
Rd	Player	School	Pk(Overall)		
1.	Scott, Chad (DB)	Maryland	24		
2.	Blackwell, Will (WR)	San Diego State	53		
3a.	Wiggins, Paul (T)	Oregon	82		
3b.	Vrabel, Mike (DE)	Ohio State	91		
		(Compensatory sei	ection)		
4.	Choice to Miami				
5.	Jones, George (RB)	San Diego State	154		
6a.	Porter, Daryl (DB)	Boston College	186		
6b.	Manuel, Rod (DE)	Oklahoma	199		
		(Compensatory sei	ection)		
7.	Adams, Michael (WR)	Texas	223		
199	6 - 29th Overall (4 of	fensive 5 defensive)			

1996 - 29th Overall (4 offensive, 5 defensive)				
Rd	Player	School Pk(Ov	erall)	
1.	Stephens, Jamain (T)	North Carolina A&T	29	
2.	Choice to St. Louis			
3a.	Conley, Steve (LB)	Arkansas	72	
	-	(Choice from St. Louis)		
3b.	Witman, Jon (RB)	Penn State	92	
4a.	Holmes, Earl (LB)	Florida A&M	126	
4b.	Arnold, Jahine (WR)	Fresno State	132	
		(Compensatory selection)		
5.	Raybon, Israel (DE)	North Alabama	163	
6a.	Roye, Orpheus (DE)	Florida State	200	
6b.	Fischer, Spence (QB)	Duke	203	
		(Compensatory selection)		
7.	Emmons, Carlos (LB)	Arkansas State	242	
199	5 - 27th Overall (4 offer	sive, 5 defensive, 1 kicker	r)	

1995 - 27th Overall (4 offensive, 5 defensive, 1 kicker)				
Rd	Player	School	Pk(Overall)	
1.	Bruener, Mark (TE)	Washington	27	
2.	Stewart, Kordell (QB)	Colorado	60	
3.	Stai, Brenden (G)	Nebraska	91	
4a.	Gibson, Oliver (DE)	Notre Dame	120	
		(Choice from Nev	v England)	
4b.	Jones, Donta (LB)	Nebraska	125	
5a.	Flowers, Lethon (DB)	Georgia Tech	151	
		(Choice from Chi	cago)	
5b.	Brown, Lance (DB)	Indiana	161	
6.	Miles, Barron (DB)	Nebraska	199	
7a.	Bailey, Henry (WR)	UNLV	235	
7b.	Ford, Cole (K)	USC	247	
		(Compensatory s	election)	

STEELERS HISTORY

_	94 - 17th Overall (5 offi	ensive, 5 defensive)		3b.	Veasey, Craig (DT)	Houston	8
Rd	Player	School Pk(Ove	erallì			(Choice from San Fransis	
	Johnson, Charles (WR)	Colorado	17	4.	Calloway, Chris (WR)	Michigan	9
2.	Buckner, Brentson (DE)	Clemson	50	5.	Foster, Barry (RB)	Arkansas	12
a.	Gildon, Jason (LB)	Oklahoma State	88	6.	Heard, Ron (WR)	Bowling Green	15
٠.	5114511,545511 (25)	(Choice from Minnesota)	00	7.	Grayson, Dan (LB)	Washington State	18
b.	Morris, Bam (RB)	Texas Tech	91	8.	Dunbar, Karl (DT)	LSU	20
	Faumui, Ta'ase (DE)	Hawaii	122	9.	Jones, Gary (DB)	Texas A&M	23
a.	Bell, Myron (DB)	Michigan State	140	10.	Miles, Eddie (LB)	Minnesota	26
	, g (,	(Choice from Chicago)		11.	Strzelczyk, Justin (T)	Maine	29
Бb.	Brown, Gary (T)	Georgia Tech	148	12.	Bell, Richard (RB)	Nebraska	31
àa.	Miller, Jim (QB)	Michigan State	178	198	39 - 7th Overall (5 offe	nsive 8 defensive)	
Sb.	Ravotti, Eric (LB)	Penn State	180				
		(Choice from Minnesota)		Rd	Player Warlay Tim (DD)		veral
7.	Abrams, Brice (RB)	Michigan State	209	1a. 1b.	Worley, Tim (RB) Ricketts, Tom (T)	Georgia Pittsburgh	á
199	9 <mark>3 - 23rd Overall (4</mark> of	iensive, 6 defensive)				(Choice from Minnesota,)
₹d	Player	School Pk(Ove	erall)	2.	Lake, Carnell (S)	UCLA	3
L.	Figures, Deon (DB)	Colorado	23	3.	Hill, Derek (WR)	Arizona	
2a.	Brown, Chad (LB)	Colorado	44	4.	Williams, Jerrol (LB)	Purdue	9
	. , ,	(Choice from Indianapolis)		5.	Arnold, David (S)	Michigan	11
b.	Choice to Indianapolis	• • • • • •		6.	Stock, Mark (WR)	Virginia Military	14
١.	Hastings, Andre (WR)	Georgia	76	7.	Johnson, D.J. (CB)	Kentucky	17
١.	Henry, Kevin (DE)	Mississippi State	108	8. 9.	Asbeck, Chris (NT)	Cincinnati	20
a.	Palelei, Lonnie (G)	UNLV	135		Jenkins, A.J. (DE)	Cal State Fullerton	22
b.	Woodard, Marc (LB)	Mississippi State	140	10.	Olsavsky, Jerry (LB)	Pittsburgh	25
	, , ,	(Choice from Dallas)		11.	Slater, Brian (WR)	Washington	28
S .	Williams, Willie (DB)	Western Carolina	162	12.	Haselrig, Carlton (DE)	PittJohnstown	31
a.	Zgonina, Jeff (DT)	Purdue	185	198	88 - 18th Overall (7 of	fensive, 6 defensive)	
7 L	V-iah Ci- (TE)	(Choice from Washington)		Rd	Player	School Pk(0	veral
b. 3.	Keith, Craig (TE)	Lenoir-Rhyne Pittsburgh	189	1.	Jones, Aaron (DE)	Eastern Kentucky	1
5.	Van Pelt, Alex (QB)	rittsburgn	216	2.	Dawson, Dermontti (G)	Kentucky	4
199	92 - 11th Overall (8 offe	ensive, 6 defensive)		3.	Lanza, Chuck (C)	Notre Dame	7
₹d	Player	School Pk(Ove	arall)	4.	Choice to Kansas		
L.	Searcy, Leon (T)	Miami (FL)	11	5a.	Jordan, Darin (LB)	Northeastern	12
	Kirkland, Levon (LB)	Clemson	38			(Choice from Phoenix)	
	Steed, Joel (NT)	Colorado	67	5b.	Reese, Jerry (NT)	Kentucky	12
i.	Davenport, Charles (WR)	North Carolina State	94	6.	Williams, Warren (RB)	Miami (FL)	15
5.	Haller, Alan (DB)	Michigan State	123	7.	Zeno, Marc (WR)	Tulane	18
5.	Choice to San Francisco	incingan otato	120	8a.	Nichols, Mark (NT)	Michigan State	20
a.	Campbell, Russ (TE)	Kansas State	179	8b.	Hinnant, Mike (TE)	Temple	2:
b.	Graham, Scottie (RB)	Ohio State	188			(Choice from San Diego)	
	, ()	(Choice from San Fransisco		9.	Lockbaum, Gordie (RB)	Holy Cross	23
За.	Perry, Darren (DB)	Penn State	203	10.	Jackson, John (T)	Eastern Kentucky	25
		(Choice from Green Bay)		11.	Dawson, Bobby (DB)	Illinois	29
8b.	Ismail, Hesham (G)	Florida	206	12.	Earle, James (LB)	Clemson	32
Bc.	Williams, Nate (DT)	Mississippi State	215	198	37 - 10th Overall (6 of	ensive 7 defensive)	
		(Choice from San Fransisco)				
9.	Webster, Elnardo (LB)	Rutgers	235	Rd	Player		veral
10.	Saunders, Mike (RB)	lowa	262	1.	Woodson, Rod (DB)	Purdue	1
11.	Gammon, Kendall (G)	Pittsburg State	291	2.	Hall, Delton (DB)	Clemson	3
12.	Benton, Cornelius (QB)	Connecticut	318	3.	Lockett, Charles (WR)	Long Beach State	6
				4.	Everett, Thomas (DB)	Baylor	9
IJ	31 - 15th Overall (7 offe	ensive, 5 defensive)		5.	Nickerson, Hardy (LB)	California	12
Rd	Player	School Pk(Ove	erall)	6a.	Johnson, Tim (NT)	Penn State	, 14
l.	Richardson, Huey (DE)	Florida	15	6b.	Lloyd, Greg (LB)	(Choice from Tampa Bay, Fort Valley State	15
2.	Graham, Jeff (WR)	Ohio State	46	7.	Kelley, Chris (TE)	Akron	17
١.	Mills, Ernie (WR)	Florida	73	r. 8.	Buchanan, Charles (DE)	Tennessee State	20
↓a.	Walker, Sammy (DB)	Texas Tech	88	9.	Clinkscales, Joey (WR)	Tennessee	23
	-	(Choice from Denver)		10.		Idaho State	26
ŀb.	Choice to L.A. Raiders			11.	Hoge, Merril (RB) Oswald, Paul (C)	Kansas	28
łc.	Cooper, Adrian (TE)	Oklahoma	103	12.	Young, Theo (TE)	Arkansas	31
		(Choice from Washington)	12.	roung, med (TL)	Airaiisas	J.
	Choice to San Diego		450	198	36 - 9th Overall (6 offe	ensive, 7 defensive)	
	Thompson, Leroy (RB)	Penn State	158	Rd	Player	School Pk(0	vera
	Jones, Andre (LB)	Notre Dame	185	1.	Rienstra, John (G)	Temple	
3.	Dingman, Dean (G)	Michigan	212	2.	Williams, Gerald (DE)	Auburn	3
3.	McGonnigal, Bruce (TE)	Virginia	238	3.	Brister, Bubby (QB)	Louisiana-Monroe	ě
LO.	Solomon, Ariel (T)	Colorado	269	4.	Callahan, Bill (DB)	Pittsburgh	ç
l1. 12.	Thomas, Efrum (DB) Brady, Jeff (LB)	Alabama Kentucky	296 323	5a.	Tucker, Erroll (DB)	Utah	12
٠.	Draug, Jen (LD)	Remucky	253	5b.	Jones, Brent (TE)	Santa Clara	13
199	<mark>90 - 21st Overall (</mark> 7 off	ensive, 6 defensive)				(Choice from L.A. Raiders	5)
	Player	School Pk(Ove	arall)	6.	Bryant, Domingo (DB)	Texas A&M	14
a .		JUNUI PK(UV	er an j	7.	Carter, Rodney (RB)	Purdue	17
	Choice to Dallas	1.9	21	8.	Boso, Cap (TE)	Illinois	20
La.	Croon Eric (TE)				Henton, Anthony (LB)		
La.	Green, Eric (TE)	(Chaica from Minnesota)	21	9.	Henton, Anthony (LB)	Troy	23
1a. 1b.		(Choice from Minnesota)		9. 10.	Seitz, Warren (WR)	Missouri	26
Rd 1a. 1b. 2. 3a.	Green, Eric (TE) Davidson, Kenny (DE) O'Donnell, Neil (QB)		43 70				23 26 28 31

98	35 - 20th Overall (4 off	ensive. 8 defensive. I pu	nter)	7.	Little, David (LB)	Florida	18
				8.	Wilson, Frank (RB)	Rice	20
d	Player		Overall)	9.	Hunter, James (T)	USC	23
	Sims, Darryl (DE)	Wisconsin	20	10.	Mayock, Mike (DB)	Boston College	26
	Behning, Mark (T)	Nebraska	47	11.	Trocano, Rick (QB)	Pittsburgh	29
	Hobley, Liffort (DB)	LSU	74	12.	Choice to San Francisco	i ittsburgii	
	Turk, Dan (C)	Wisconsin	101	12.	Choice to Sun Fruncisco		
١.	Choice to Seattle			198	0 - 28th Overall (10 of	ffansiva 5 defensiva)	
).	Jacobs, Cam (LB)	Kentucky	136				
	, (,	(Choice from Washingt		Rd	Player	School Pk(Ov	era
	Carr, Gregg (LB)	Auburn	160	1.	Malone, Mark (QB)	Arizona State	- 7
			187	2a.	Kohrs, Bob (LB)	Arizona State	
	Andrews, Alan (TE)	Rutgers			, (,	(Choice from N.Y. Giants)	
	Newsome, Harry (P)	Wake Forest	214	2b.	Goodman, John (DE)	Oklahoma	
۱.	Small, Fred (LB)	Washington	241				
).	Harris, Andre (DB)	Minnesota	242	3.	Sydnor, Ray (TE)	Wisconsin	. 1
		(Choice from New Englo	and)	4.	Hurley, Bill (QB)	Syracuse	1:
).	White, Oliver (TE)	Kentucky	268	5.	Wolfley, Craig (G)	Syracuse	1:
L.	Matichak, Terry (DB)	Missouri	300	6.	llkin, Tunch (C)	Indiana State	1
	Sanchez, Jeff (DB)	Georgia	327	7.	Johnson, Nate (WR)	Hillsdale	1
	Salicilez, Jell (DB)	Georgia	321	8.	Walton, Ted (DB)	Connecticut	2
26	34 - <mark>23rd Overall (10</mark> of	fanciva 2 dafanciva)		9.	McCall, Ron (WR)	Arkansas-Pine Bluff	2
7	14 - Esta Overali (1001	iensive, z uerensive)		10a.		North Carolina State	2!
1	Player	School Pk(Overall)	Tua.	Wilson, Woodrow (DB)		
	Lipps, Louis (WR)	Southern Miss	23			(Choice from San Fransisc	
				10b.	Fritz, Ken (G)	Ohio State	2
	Kolodziejski, Chris (TE)	Wyoming	52	11.	Pollard, Frank (RB)	Baylor	30
	Choice to Buffalo through M		4.5.5	12a.	Vaclavik, Charles (DB)	Texas	3
١.	Thompson, Weegie (WR)	Florida State	108		, (,	(Choice from San Fransisc	
١.	Long, Terry (G)	East Carolina	111	12b.	McGriff Turono (G)	Florida A&M	3:
		(Choice from Washingt	on)	120.	McGriff, Tyrone (G)	i luliua AccM	3.
	Hughes, Van (DT)	Texas State	135	107	9 - 28th Overall (8 off	anciva 6 dafanciva I kicka	'n
	Brown, Chris (DB)	Notre Dame	164	101	o Loth overall (our	clisive, o uciclisive, i kicke	''
	Campbell, Scott (QB)	Purdue	191	Rd	Player	School Pk(Ov	era
				1.	Hawthorne, Greg (RB)	Baylor	
	Rasmussen, Randy (C)	Minnesota	220	2.	Valentine, Zack (LB)	East Carolina	
	Erenberg, Rich (RB)	Colgate	247			LastCaronna	
١.	McJunkin, Kirk (T)	Texas	276	3.	Forfeited		
	Veals, Elton (RB)	Tulane	303	4a.	Davis, Russell (RB)	Michigan	1
	Gillespie, Fernandars (RB)	William Jewell	332			(Choice from Tampa Bay)	
				4b.	Sweeney, Calvin (WR)	USC	1
18	3 3 - 21st Overall (9 offi	ensive. 5 defensive)		5.	Board, Dwaine (DE)	North Carolina A&T	1
	•			6a.	Murrell, Bill (TE)	Winston-Salem	1
•	Player	School Pk(Overall)			(Choice from San Diego)	_
	Rivera, Gabe (DT)	Texas Tech	21	CL	Wd(CDD)		- 4
	Capers, Wayne (WR)	Kansas	52	6b.	Woodruff, Dwayne (DB)	Louisville	, 1
	Seabaugh, Todd (LB)	San Diego State	79	_		(Choice from New England	
	Metcalf, Bo (DB)	Baylor	106	6c.	Bahr, Matt (K)	Penn State	1
				7.	Kimball, Bruce (G)	Massachusetts	1
١.	Skansi, Paul (WR)	Washington	133	8.	Graves, Tom (LB)	Michigan State	2
١.	Garrity, Gregg (WR)	Penn State	140	9.	Kirk, Richard (DE)	Denison	24
		(Choice from Washingt	on)	10.		Brigham Young	2
	Williams, Eric (DB)	North Carolina State	164		Thompson, Tod (TE)		
	Kirchner, Mark (G)	Baylor	191	11.	Moore, Charlie (C)	Wichita State	3
١.	Odom, Henry (RB)	South Carolina State	199	12a.	Smith, Ed (LB)	Vanderbilt	3
	odom, nemy (KD)		133			(Choice from Philadelphia)	
	0 (75)	(Choice from Denver)	0.10	12b.	Almond, Mike (WR)	Northwestern State	3
١.	Dunaway, Craig (TE)	Michigan	218				
	Wingle, Blake (G)	UCLA	244	197	8 - 22nd Overall (6 of	fensive. 6 defensive. 2 kick	er)
١.	Straughter, Roosevelt (DB)	Louisiana-Monroe	275				
	Raugh, Mark (TE)	West Virginia	302	Rd	Player	School Pk(Ov	
	Wiley, Roger (RB)	Sam Houston State	330	1.	Johnson, Ron (DB)	Eastern Michigan	
	eg, noger (nb)	Jum mouston Jtate	330	2.	Fry, Willie (DE)	Notre Dame	
16	32 - 12th Overall (6 off	ensive 7 defensive Lkiel	(er)	3.	Colquitt, Craig (P)	Tennessee	
				4.	Anderson, Larry (DB)	Louisiana Tech	1
ı	Player	School Pk(Overall)	5.		_00.0.0.0.0	
	Abercrombie, Walter (RB)	Baylor	12		Choice to Green Bay	Dittahusak	4
	Meyer, John (T)	Arizona State	43	6.	Reutershan, Randy (WR)	Pittsburgh	1
	Merriweather, Mike (LB)	Pacific	70	7.	Dufresne, Mike (TE)	Nebraska	1
			97	8a.	Moser, Rick (RB)	Rhode Island	21
	Woods, Rick (DB)	Boise State				(Choice from St. Louis)	
	Dallafior, Ken (T)	Minnesota	124	8b.	Keys, Andre (WR)	Cal Polý	2
		Utah State	155	9.	Reynolds, Lance (T)	Brigham Young	2
	Perko, Mike (DT)		467	10a.	Becker, Doug (LB)	Notre Dame	21
		Syracuse	167				
١.	Perko, Mike (DT)	Syracuse (Choice from San Fransis			Jurich, Tom (K)	Northern Arizona	2
	Perko, Mike (DT) Bingham, Craig (LB)	(Choice from San Fransi	sco)	10b.			
	Perko, Mike (DT) Bingham, Craig (LB) Nelson, Edmund (DT)	(Choice from San Fransis Auburn	sco) 172		()	(Choice from Oakland)	
	Perko, Mike (DT) Bingham, Craig (LB) Nelson, Edmund (DT) Boures, Emil (C)	(Choice from San Fransis Auburn Pittsburgh	172 182		Terry, Nat (DB)	Florida State	2
	Perko, Mike (DT) Bingham, Craig (LB) Nelson, Edmund (DT) Boures, Emil (C) Goodson, John (P)	(Choice from San Fransis Auburn Pittsburgh Texas	172 182 209		Terry, Nat (DB)		2
i.	Perko, Mike (DT) Bingham, Craig (LB) Nelson, Edmund (DT) Boures, Emil (C) Goodson, John (P) Hirn, Mike (TE)	(Choice from San Fransis Auburn Pittsburgh Texas Central Michigan	172 182 209 236		Terry, Nat (DB) Brzoza, Tom (C)	Florida State	
	Perko, Mike (DT) Bingham, Craig (LB) Nelson, Edmund (DT) Boures, Emil (C) Goodson, John (P) Hirn, Mike (TE) Sunseri, Sal (LB)	(Choice from San Fransis Auburn Pittsburgh Texas Central Michigan Pittsburgh	172 182 209 236 267	11a. 11b.	Brzoza, Tom (C)	Florida State (Choice from Tampa Bay) Pittsburgh	3
	Perko, Mike [DT] Bingham, Craig (LB) Nelson, Edmund (DT) Boures, Emil (C) Goodson, John (P) Hirn, Mike (TE) Sunseri, Sal (LB) Abdul-Saboor, Mikal (G)	(Choice from San Fransis Auburn Pittsburgh Texas Central Michigan Pittsburgh Morgan State	172 182 209 236 267 293	11a.		Florida State (Choice from Tampa Bay)	3
	Perko, Mike (DT) Bingham, Craig (LB) Nelson, Edmund (DT) Boures, Emil (C) Goodson, John (P) Hirn, Mike (TE) Sunseri, Sal (LB)	(Choice from San Fransis Auburn Pittsburgh Texas Central Michigan Pittsburgh	172 182 209 236 267	11a. 11b. 12.	Brzoza, Tom (C) Carr, Brad (LB)	Florida State (Choice from Tampa Bay) Pittsburgh Maryland	3
	Perko, Mike (DT) Bingham, Craig (LB) Nelson, Edmund (DT) Boures, Emil (C) Goodson, John (P) Hirn, Mike (TE) Sunseri, Sal (LB) Abdul-Saboor, Mikal (G) Hughes, Al (DE)	(Choice from San Fransis Auburn Pittsburgh Texas Central Michigan Pittsburgh Morgan State Western Michigan	172 182 209 236 267 293	11a. 11b. 12.	Brzoza, Tom (C) Carr, Brad (LB) 7 - 21st Overall (10 off	Florida State (Choice from Tampa Bay) Pittsburgh Maryland ensive, 8 defensive)	3
i.	Perko, Mike [DT] Bingham, Craig (LB) Nelson, Edmund (DT) Boures, Emil (C) Goodson, John (P) Hirn, Mike (TE) Sunseri, Sal (LB) Abdul-Saboor, Mikal (G)	(Choice from San Fransis Auburn Pittsburgh Texas Central Michigan Pittsburgh Morgan State Western Michigan	172 182 209 236 267 293	11a. 11b. 12.	Brzoza, Tom (C) Carr, Brad (LB) 7 - 21st Overall (10 off Player	Florida State (Choice from Tampa Bay) Pittsburgh Maryland	3
	Perko, Mike (DT) Bingham, Craig (LB) Nelson, Edmund (DT) Boures, Emil (C) Goodson, John (P) Hirn, Mike (TE) Sunseri, Sal (LB) Abdul-Saboor, Mikal (G) Hughes, Al (DE) 31 - 17th Overall (6 offer	(Choice from San Fransi: Auburn Pittsburgh Texas Central Michigan Pittsburgh Morgan State Western Michigan nsive, 5 defensive)	172 182 209 236 267 293 320	11a. 11b. 12.	Brzoza, Tom (C) Carr, Brad (LB) 7 - 21st Overall (10 off Player	Florida State (Choice from Tampa Bay) Pittsburgh Maryland ensive, 8 defensive)	3 3 rera
i. i. i. i.	Perko, Mike (DT) Bingham, Craig (LB) Nelson, Edmund (DT) Boures, Emil (C) Goodson, John (P) Hirn, Mike (TE) Sunseri, Sal (LB) Abdul-Saboor, Mikal (G) Hughes, Al (DE) 31 - 17th Overall (6 offe	(Choice from San Fransi: Auburn Pittsburgh Texas Central Michigan Pittsburgh Morgan State Western Michigan nsive, 5 defensive) School Pk(172 182 209 236 267 293 320	11a. 11b. 12. 197 Rd 1.	Brzoza, Tom (C) Carr, Brad (LB) 7 - 21st Overall (10 off Player Cole, Robin (LB)	Florida State (Choice from Tampa Bay) Pittsburgh Maryland ensive, 8 defensive) School New Mexico	3 3 era
i. i. i. i.	Perko, Mike (DT) Bingham, Craig (LB) Nelson, Edmund (DT) Boures, Emil (C) Goodson, John (P) Hirn, Mike (TE) Sunseri, Sal (LB) Abdul-Saboor, Mikal (G) Hughes, Al (DE) 11 - 17th Overall (6 offer Player Gary, Keith (DE)	(Choice from San Fransis Auburn Pittsburgh Texas Central Michigan Pittsburgh Morgan State Western Michigan nsive, 5 defensive) School Pk(Oklahoma	172 182 209 236 267 293 320	11a. 11b. 12. 197 Rd 1. 2.	Brzoza, Tom (C) Carr, Brad (LB) 7 - 21st Overall (10 off Player Cole, Robin (LB) Thornton, Sidney (RB)	Florida State (Choice from Tampa Bay) Pittsburgh Maryland ensive, 8 defensive) School Pk(Ov New Mexico Northwestern State	3 3 rera
).).).	Perko, Mike (DT) Bingham, Craig (LB) Nelson, Edmund (DT) Boures, Emil (C) Goodson, John (P) Hirn, Mike (TE) Sunseri, Sal (LB) Abdul-Saboor, Mikal (G) Hughes, Al (DE) 31 - 17th Overall (6 offe	(Choice from San Fransi: Auburn Pittsburgh Texas Central Michigan Pittsburgh Morgan State Western Michigan nsive, 5 defensive) School Pk(172 182 209 236 267 293 320	11a. 11b. 12. 197 Rd 1.	Brzoza, Tom (C) Carr, Brad (LB) 7 - 21st Overall (10 off Player Cole, Robin (LB)	Florida State (Choice from Tampa Bay) Pittsburgh Maryland ensive, 8 defensive) School New Mexico Northwestern State Virginia Tech	31 37 era
).).).	Perko, Mike [01] Bingham, Craig (LB) Nelson, Edmund (DT) Boures, Emil (C) Goodson, John (P) Hirn, Mike (TE) Sunseri, Sal (LB) Abdul-Saboor, Mikal (G) Hughes, Al (DE) 31 - 17th Overall (6 offer Player Gary, Keith (DE) Washington, Anthony (DB)	(Choice from San Fransis Auburn Pittsburgh Texas Central Michigan Pittsburgh Morgan State Western Michigan nsive, 5 defensive) School Pk(i Oklahoma Fresno State	172 182 209 236 267 293 320 Dverall) 17 44	11a. 11b. 12. 197 Rd 1. 2. 3a.	Brzoza, Tom (C) Carr, Brad (LB) 7 - 21st Overall (10 off Player Cole, Robin (LB) Thornton, Sidney (RB) Beasley, Tom (DT)	Florida State (Choice from Tampa Bay) Pittsburgh Maryland ensive, 8 defensive) School New Mexico Northwestern State Virginia Tech (Choice from N.Y. Jets)	3(3) rera
).).). : :	Perko, Mike (DT) Bingham, Craig (LB) Nelson, Edmund (DT) Boures, Emil (C) Goodson, John (P) Hirn, Mike (TE) Sunseri, Sal (LB) Abdul-Saboor, Mikal (G) Hughes, Al (DE) 81 - 17th Overall (6 offer Player Gary, Keith (DE) Washington, Anthony (DB) Donnalley, Rick (C)	(Choice from San Fransi: Auburn Pittsburgh Texas Central Michigan Pittsburgh Morgan State Western Michigan nsive, 5 defensive) School Pk(i Oklahoma Fresno State North Carolina	172 182 209 236 267 293 320 Dverall) 17 44 73	11a. 11b. 12. 197 Rd 1. 2. 3a.	Brzoza, Tom (C) Carr, Brad (LB) 7 - 21st Overcili (IO off Player Cole, Robin (LB) Thornton, Sidney (RB) Beasley, Tom (DT) Smith, Jim (WR)	Florida State (Choice from Tampa Bay) Pittsburgh Maryland ensive, & defensive) School Pk(Ov New Mexico Northwestern State Virginia Tech (Choice from N.Y. Jets) Michigan	6
).).).	Perko, Mike [01] Bingham, Craig (LB) Nelson, Edmund (DT) Boures, Emil (C) Goodson, John (P) Hirn, Mike (TE) Sunseri, Sal (LB) Abdul-Saboor, Mikal (G) Hughes, Al (DE) 31 - 17th Overall (6 offer Player Gary, Keith (DE) Washington, Anthony (DB)	(Choice from San Fransis Auburn Pittsburgh Texas Central Michigan Pittsburgh Morgan State Western Michigan nsive, 5 defensive) School Pk(i Oklahoma Fresno State	172 182 209 236 267 293 320 Dverall) 17 44	11a. 11b. 12. 197 Rd 1. 2. 3a.	Brzoza, Tom (C) Carr, Brad (LB) 7 - 21st Overall (10 off Player Cole, Robin (LB) Thornton, Sidney (RB) Beasley, Tom (DT)	Florida State (Choice from Tampa Bay) Pittsburgh Maryland ensive, 8 defensive) School New Mexico Northwestern State Virginia Tech (Choice from N.Y. Jets)	30 32 reral

STEELERS All-Time Draft Picks

b.	Smith, Laverne (RB)	Kansas (Choice from Chicago)	99	4a.	Stallworth, John (WR)	Alabama A&M (Choice from Chicago)	
c.	Audick, Dan (G)	Hawaii	106	4b.	Allan lim (DR)	UCLA	1
a.	Stoudt, Cliff (QB)	Youngstown State	121		Allen, Jim (DB)		
a.	Stodat, ciiii (QD)		121	5.	Webster, Mike (C)	Wisconsin	. 1
b.	Courson, Steve (G)	(Choice from Kansas City) South Carolina	125	6a.	Wolfe, Jim (DE)	Prairie View A&M (Choice from Cleveland)	
		(Choice from Detroit)	100	6b.	Druschel, Rick (G)	North Carolina State	
Σ.	Winston, Dennis (LB)	Arkansas	132	7a.	Sitterle, Allen (T)	North Carolina State	
	Harris, Paul (LB)	Alabama	159			(Choice from New England)	1)
	Frisch, Randy (DT)	Missouri	186	7b.	Garske, Scott (TE)	Eastern Washington	,
	August, Phil (WR)	Miami (FL)	217	8.	Gefert, Mark (LB)	Purdue	
	Kelly, Roosevelt (TE)	Eastern Kentucky	244	9a.		Missouri	
Da.	Cowans, Alvin (DB)	Florida (Choice from Buffalo)	253		Reamon, Tommy (RB)	(Choice from Denver)	
Db.	LaCrosse, Dave (LB)	Wake Forest	271	9b.	Davis, Charles (T)	TCU	
	West, Lou (DB)		298	10a.	Kregel, Jim (G)	Ohio State	
1.		Cincinnati				(Choice from New England,	
2.	Stephens, Jimmy (TE)	Florida	310	10b.	Atkinson, Dave (DB)	Brigham Young	
		(Choice from Seattle)		11.	Morton, Dick (RB)	Arkansas	
	C 004h C			12.	Lickiss, Hugh (LB)	Simpson	
97	<mark>6 - 28th Overall (13</mark> off	ensive, 9 detensive)		13.	Kolch, Frank (QB)	Eastern Michigan	
ď	Player	School Pk(Ove	rall)	14.	Henley, Bruce (DB)	Rice	
	Cunningham, Bennie (TE)	Clemson	28	15.			
					Hunt, Larry (DT)	Iowa State	
а.	Pinney, Ray (C)	Washington	37	16.	Morgan, Octavus (LB)	Illinois	
		(Choice from Chicago)		17.	Moore, Larry (DE)	Angelo State	
ο.	Kruczek, Mike (QB)	Boston College	47	7.0	0 0011 0 11/2	· · · · · · · · · · · · · · · · · · ·	
		(Choice from Baltimore)		197	3 - 24th Overall (7 of	rensive, 13 defensive)	
:.	Files, James (C)	McNeese State	56	Rd	Player	School Pk(Ov	/e·
a.	Coder, Ron (DT)	Penn State	70				. 31
		(Choice from Green Bay)		1.	Thomas, J.T. (DB)	Florida State	
).	Pough Ernest (WD)		0.0	2.	Phares, Ken (DB)	Mississippi State	
	Pough, Ernest (WR)	Texas Southern	88	3.	Bernhardt, Roger (G)	Kansas	
а.	Monds, Wonder (DB)	Nebraska	112	4.	Clark, Gail (LB)	Michigan State	
	But the fourth	(Choice from Baltimore)	4.0.5	5a.	Reavis, Dave (DE)	Arkansas	
٥.	Bell, Theo (WR)	Arizona	120			(Choice from New Orleans	sl
	Norton, Rodney (LB)	Rice	152	5b.	Clark, Larry (LB)	Northern Illinois	•
а.	Dunn, Gary (DT)	Miami (FL)	159	6a.	Bell, Ron (RB)	Illinois State	
		(Choice from San Diego)		ou.	ben, non (Nb)	(Choice from Denver)	
٥.	Deloplaine, Jack (RB)	None	182	CL	Carlaile Class (WD)		
	Burton, Barry (TE)	Vanderbilt	209	6b.	Scolnik, Glenn (WR)	Indiana	
		Massachusetts		7.	Dorsey, Nate (DE)	Mississippi Valley State	
	McAleney, Ed (DT)		237	8a.	Toews, Loren (LB)	California	
	Gains, Wentford (DB)	Cincinnati	265			(Choice from Denver)	
٥.	Campbell, Gary (LB)	Colorado	291	8b.	Janssen, Bill (T)	Nebraska	
1.	Fuchs, Rolland (RB)	Arkansas	319	9.	Bonham, Bracey (G)	North Carolina Central	
2.	Carroll, Bill (WR)	Texas A&M-Commerce	347	10.	Wunderly, Don (DT)	Arkansas	
3.	Kain, Larry (TE)	Ohio State	375	11.	White, Bob (DB)	Arizona	
4.	Fields, Wayne (DB)	Florida	403				
5.	Davis, Mel (DE)	North Texas	431	12.	Lee, Willie (RB)	Indiana State	
			459	13.	Fergerson, Rick (WR)	Kansas State	
5. 7.	Butts, Randy (RB)	Nebraska-Kearney		14.	Cowan, Roger (DE)	Stanford	
r.	Kirk, Kelvin (WR)	Dayton	487	15.	Cross, Charles (DB)	lowa	
07	E - 2Cth Overell (12 off	anaira () dafanaira)		16.	Nardi, Glen (DT)	Navy	
311	5 - 26th Overall (12 off	ensive, 9 detensive)		17.	Shannon, Mike (DT)	Oregon State	
1	Player	School Pk(Ove	erall)			-	
	Brown, Dave (DB)	Michigan	26	197	2 - 13th Overall (II of	fensive, 9 defensive)	
	Barber, Bob (DE)	Grambling State	51		Dieses	Cabaal Dis(Os	
	White, Walter (TE)	Maryland	78	Rd	Player	School Pk(Ov	, el
				1.	Harris, Franco (RB)	Penn State	
	Evans, Harold (LB)	Houston	104	2.	Gravelle, Gordon (T)	Brigham Young	
	Sexton, Brent (DB)	Elon	130	3.	McMakin, John (TE)	Clemson	
	Crenshaw, Marvin (T)	Nebraska	156	4a.	Brinkley, Lorenzo (DB)	Missouri	
	Mattingtly, Waynbe (T)	Colorado	182		-	(Choice from N.Y. Giants)	
	Kropp, Tom (LB)	Nebraska-Kearney	190	4b.	Bradley, Ed (LB)	Wake Forest	
a.		(Choice from Kansas City)		5.	Furness, Steve (DE)	Rhode Island	
a.		Tulas	208	6.	Meyer, Dennis (DB)	Arkansas State	
	Humphrey, Al (DE)	Tulsa		7a.			
).			227		Colquitt, Joe (DE)	Kansas State	
).	Humphrey, Al (DE) Clark, Eugene (G)	UCLA	222	rd.			
). a.	Clark, Eugene (G)	UCLA (Choice from New England)			W III B I (==)	(Choice from N.Y. Giants)	
). a.	Clark, Eugene (G) Reimer, Bruce (RB)	UCLA (Choice from New England) North Dakota State	234	7b.	Kelly, Robert (DB)	Jackson State	
). 1.	Clark, Eugene (G)	UCLA (Choice from New England) North Dakota State Nebraska-Kearney		7b. 8.	Vincent, Stahle (RB)	Jackson State Rice	
o. a. o. Oa.	Clark, Eugene (G) Reimer, Bruce (RB) Heyer, Kirt (DT)	UCLA (Choice from New England) North Dakota State Nebraska-Kearney (Choice from New England)	234 247	7b.		Jackson State	
o. a. o. Oa.	Clark, Eugene (G) Reimer, Bruce (RB) Heyer, Kirt (DT) Gray, Archie (WR)	UCLA (Choice from New England) North Dakota State Nebraska-Kearney (Choice from New England) Wyoming	234 247 260	7b. 8.	Vincent, Stahle (RB)	Jackson State Rice	
o. a. o. Oa. Ob.	Clark, Eugene (G) Reimer, Bruce (RB) Heyer, Kirt (DT) Gray, Archie (WR) Little, Randy (TE)	UCLA (Choice from New England) North Dakota State Nebraska-Kearney (Choice from New England) Wyoming	234 247	7b. 8. 9.	Vincent, Stahle (RB) Kelley, Don (DB) Brown, Bob (DT)	Jackson State Rice Clemson Tampa	
o. a. o. Oa. Ob. L.	Clark, Eugene (G) Reimer, Bruce (RB) Heyer, Kirt (DT) Gray, Archie (WR) Little, Randy (TE)	UCLA (Choice from New England) North Dakota State Nebraska-Kearney (Choice from New England)	234 247 260	7b. 8. 9. 10.	Vincent, Stahle (RB) Kelley, Don (DB) Brown, Bob (DT) Gilliam, Joe (QB)	Jackson State Rice Clemson Tampa Tennessee State	
o. a. o. Oa. Ob. L.	Clark, Eugene (G) Reimer, Bruce (RB) Heyer, Kirt (DT) Gray, Archie (WR) Little, Randy (TE) Murphy, Greg (DE)	UCLA (Choice from New England) North Dakota State Nebraska-Kearney (Choice from New England) Wyoming West Liberty State Penn State	234 247 260 286 312	7b. 8. 9. 10. 11.	Vincent, Stahle (RB) Kelley, Don (DB) Brown, Bob (DT) Gilliam, Joe (QB) Curl, Ron (T)	Jackson State Rice Clemson Tampa Tennessee State Michigan State	
D. D. D. D. L. C. D.	Clark, Eugene (G) Reimer, Bruce (RB) Heyer, Kirt (DT) Gray, Archie (WR) Little, Randy (TE) Murphy, Greg (DE) Gaddis, Robert (WR)	UCLA (Choice from New England) North Dakota State Nebraska-Kearney (Choice from New England) Wyoming West Liberty State Penn State Mississippi Valley State	234 247 260 286 312 337	7b. 8. 9. 10. 11. 12.	Vincent, Stahle (RB) Kelley, Don (DB) Brown, Bob (DT) Gilliam, Joe (QB) Curl, Ron (T) Messmer, Ernie (T)	Jackson State Rice Clemson Tampa Tennessee State Michigan State Villanova	
o. a. o. o. o. o. o. o. o. o. o. o. o. o. o.	Clark, Eugene (G) Reimer, Bruce (RB) Heyer, Kirt (DT) Gray, Archie (WR) Little, Randy (TE) Murphy, Greg (DE) Gaddis, Robert (WR) Collier, Mike (RB)	UCLA (Choice from New England) North Dakota State Nebraska-Kearney (Choice from New England) Wyoming West Liberty State Penn State Mississippi Valley State Morgan State	234 247 260 286 312 337 364	7b. 8. 9. 10. 11. 12. 13.	Vincent, Stahle (RB) Kelley, Don (DB) Brown, Bob (DT) Gilliam, Joe (OB) Curl, Ron (T) Messmer, Ernie (T) Durrance, Tom (RB)	Jackson State Rice Clemson Tampa Tennessee State Michigan State Villanova Florida	
a. b. a. Db. Db. 11. 22. 33.	Clark, Eugene (G) Reimer, Bruce (RB) Heyer, Kirt (DT) Gray, Archie (WR) Little, Randy (TE) Murphy, Greg (DE) Gaddis, Robert (WR)	UCLA (Choice from New England) North Dakota State Nebraska-Kearney (Choice from New England) Wyoming West Liberty State Penn State Mississippi Valley State Morgan State Langston	234 247 260 286 312 337	7b. 8. 9. 10. 11. 12.	Vincent, Stahle (RB) Kelley, Don (DB) Brown, Bob (DT) Gilliam, Joe (QB) Curl, Ron (T) Messmer, Ernie (T)	Jackson State Rice Clemson Tampa Tennessee State Michigan State Villanova Florida Massachusetts	
o. o. o. o. o. o. o. d. d. d. s. d. s. d. s. d. s. d. s. d. s. d. s. d. d. d. s. d. d. d. d. d. d. d. d. d. d. d. d. d.	Clark, Eugene (G) Reimer, Bruce (RB) Heyer, Kirt (DT) Gray, Archie (WR) Little, Randy (TE) Murphy, Greg (DE) Gaddis, Robert (WR) Collier, Mike (RB) Thatcher, James (WR)	UCLA (Choice from New England) North Dakota State Nebraska-Kearney (Choice from New England) Wyomling West Liberty State Penn State Mississippi Valley State Morgan State Langston (Choice from Kansas City)	234 247 260 286 312 337 364 371	7b. 8. 9. 10. 11. 12. 13. 14.	Vincent, Stahle (RB) Kelley, Don (DB) Brown, Bob (DT) Gilliam, Joe (DB) Curl, Ron (T) Messmer, Ernie (T) Durrance, Tom (RB) Hulecki, John (G)	Jackson State Rice Clemson Tampa Tennessee State Michigan State Villanova Florida Massachusetts (Choice from Houston)	
D. D	Clark, Eugene (G) Reimer, Bruce (RB) Heyer, Kirt (DT) Gray, Archie (WR) Little, Randy (TE) Murphy, Greg (DE) Gaddis, Robert (WR) Collier, Mike (RB) Thatcher, James (WR) Smith, Marty (DT)	UCLA (Choice from New England) North Dakota State Nebraska-Kearney (Choice from New England) Wyoming West Liberty State Penn State Mississippi Valley State Morgan State Langston (Choice from Kansas City) Louisville	234 247 260 286 312 337 364 371	7b. 8. 9. 10. 11. 12. 13. 14. 15a.	Vincent, Stable (RB) Kelley, Don (DB) Brown, Bob (DT) Gilliam, Joe (QB) Curl, Ron (T) Messmer, Ernie (T) Durrance, Tom (RB) Hulecki, John (G) Harrington, Charles (G)	Jackson State Rice Clemson Tampa Tennessee State Michigan State Villanova Florida Massachusetts (Choice from Houston) Wichita State	
Db. L. 2. 38. 4. 5a. 5b. 65.	Clark, Eugene (G) Reimer, Bruce (RB) Heyer, Kirt (DT) Gray, Archie (WR) Little, Randy (TE) Murphy, Greg (DE) Gaddis, Robert (WR) Collier, Mike (RB) Thatcher, James (WR) Smith, Marty (DT) Bassler, Miller (TE)	UCLA (Choice from New England) North Dakota State Nebraska-Kearney (Choice from New England) Wyoming West Liberty State Penn State Mississippi Valley State Morgan State Langston (Choice from Kansas City) Louisville Houston	234 247 260 286 312 337 364 371 390 415	7b. 8. 9. 10. 11. 12. 13. 14.	Vincent, Stahle (RB) Kelley, Don (DB) Brown, Bob (DT) Gilliam, Joe (DB) Curl, Ron (T) Messmer, Ernie (T) Durrance, Tom (RB) Hulecki, John (G)	Jackson State Rice Clemson Tampa Tennessee State Michigan State Villanova Florida Massachusetts (Choice from Houston) Wichita State UNLY	
Db. L. 2. 38. 4. 5a. 5b. 65.	Clark, Eugene (G) Reimer, Bruce (RB) Heyer, Kirt (DT) Gray, Archie (WR) Little, Randy (TE) Murphy, Greg (DE) Gaddis, Robert (WR) Collier, Mike (RB) Thatcher, James (WR) Smith, Marty (DT)	UCLA (Choice from New England) North Dakota State Nebraska-Kearney (Choice from New England) Wyoming West Liberty State Penn State Mississippi Valley State Morgan State Langston (Choice from Kansas City) Louisville	234 247 260 286 312 337 364 371	7b. 8. 9. 10. 11. 12. 13. 14. 15a.	Vincent, Stable (RB) Kelley, Don (DB) Brown, Bob (DT) Gilliam, Joe (QB) Curl, Ron (T) Messmer, Ernie (T) Durrance, Tom (RB) Hulecki, John (G) Harrington, Charles (G)	Jackson State Rice Clemson Tampa Tennessee State Michigan State Villanova Florida Massachusetts (Choice from Houston) Wichita State	
Db. L. 22. 35b. 35c. 35c. 35c. 35c. 35c. 35c. 35c. 35c	Clark, Eugene (G) Reimer, Bruce (RB) Heyer, Kirt (DT) Gray, Archie (WR) Little, Randy (TE) Murphy, Greg (DE) Gaddis, Robert (WR) Collier, Mike (RB) Thatcher, James (WR) Smith, Marty (DT) Bassler, Miller (TE) Hegener, Stan (G)	UCLA (Choice from New England) North Dakota State Nebraska-Kearney (Choice from New England) Wyoming West Liberty State Penn State Mississippi Valley State Morgan State Langston (Choice from Kansas City) Louisville Houston Nebraska	234 247 260 286 312 337 364 371 390 415	7b. 8. 9. 10. 11. 12. 13. 14. 15a. 15b. 16.	Vincent, Stahle (RB) Kelley, Don (DB) Brown, Bob (DT) Gilliam, Joe (DB) Curl, Ron (T) Messmer, Ernie (T) Durrance, Tom (RB) Hulecki, John (G) Harrington, Charles (G) Hawkins, Nate (WR) Linehan, Ron (LB)	Jackson State Rice Rice Clemson Tampa Tennessee State Michigan State Villanova Florida Massachusetts (Choice from Houston) Wichita State UNLV Idaho	
Db. L. 22. 35b. 35c. 35c. 35c. 35c. 35c. 35c. 35c. 35c	Clark, Eugene (G) Reimer, Bruce (RB) Heyer, Kirt (DT) Gray, Archie (WR) Little, Randy (TE) Murphy, Greg (DE) Gaddis, Robert (WR) Collier, Mike (RB) Thatcher, James (WR) Smith, Marty (DT) Bassler, Miller (TE)	UCLA (Choice from New England) North Dakota State Nebraska-Kearney (Choice from New England) Wyoming West Liberty State Penn State Mississippi Valley State Morgan State Langston (Choice from Kansas City) Louisville Houston Nebraska	234 247 260 286 312 337 364 371 390 415	7b. 8. 9. 10. 11. 12. 13. 14. 15a. 15b. 16.	Vincent, Stahle (RB) Kelley, Don (DB) Brown, Bob (DT) Gilliam, Joe (DB) Curl, Ron (T) Messmer, Ernie (T) Durrance, Tom (RB) Hulecki, John (G) Harrington, Charles (G) Hawkins, Nate (WR) Linehan, Ron (LB)	Jackson State Rice Clemson Tampa Tennessee State Michigan State Villanova Florida Massachusetts (Choice from Houston) Wichita State UNLY	
o. a. o. o. o. o. o. d. d. s. d. d. s. d. d. s. s. d. s d. a d. s. d. s. d. s. d. s. d. s. d. s. d. s d. s a d. s d. s	Clark, Eugene (G) Reimer, Bruce (RB) Heyer, Kirt (DT) Gray, Archie (WR) Little, Randy (TE) Gaddis, Robert (WR) Collier, Mike (RB) Thatcher, James (WR) Smith, Marty (DT) Bassler, Miller (TE) Hegener, Stan (G)	UCLA (Choice from New England) North Dakota State Nebraska-Kearney (Choice from New England) Wyoming West Liberty State Penn State Mississippi Valley State Morgan State Langston (Choice from Kansas City) Louisville Houston Nebraska nsive, 10 defensive)	234 247 260 286 312 337 364 371 390 415 442	7b. 8. 9. 10. 11. 12. 13. 14. 15a. 15b. 16.	Vincent, Stahle (RB) Kelley, Don (DB) Brown, Bob (DT) Gilliam, Joe (DB) Curl, Ron (T) Messmer, Ernie (T) Durrance, Tom (RB) Hulecki, John (G) Harrington, Charles (G) Hawkins, Nate (WR) Linehan, Ron (LB) 1 - 8th Overall (12 offi	Jackson State Rice Rice Clemson Tampa Tennessee State Michigan State Villanova Florida Massachusetts (Choice from Houston) Wichita State UNLV Idaho ensive, 9 defensive, 1 kicker))
o. a. o. o. o. o. o. d. d. s. s. s. s. s. s. s. s. s. s. s. s. s.	Clark, Eugene (G) Reimer, Bruce (RB) Heyer, Kirt (DT) Gray, Archie (WR) Little, Randy (TE) Murphy, Greg (DE) Gaddis, Robert (WR) Collier, Mike (RB) Thatcher, James (WR) Smith, Marty (DT) Bassler, Miller (TE) Hegener, Stan (G) 44 - 21st Overall (II offe	UCLA (Choice from New England) North Dakota State Nebraska-Kearney (Choice from New England) Wyomling West Liberty State Penn State Mississippi Valley State Morgan State Langston (Choice from Kansas City) Louisville Houston Nebraska IISIVE, 10 defeitsive) School Pk(Ove	234 247 260 286 312 337 364 371 390 415 442	7b. 8. 9. 10. 11. 12. 13. 14. 15a. 15b. 16. 17.	Vincent, Stahle (RB) Kelley, Don (DB) Brown, Bob (DT) Gilliam, Joe (DB) Curl, Ron (T) Messmer, Ernie (T) Durrance, Tom (RB) Hulecki, John (G) Harrington, Charles (G) Hawkins, Nate (WR) Linehan, Ron (LB) 1 - 8th Overall (12 offer Player	Jackson State Rice Clemson Tampa Tennessee State Michigan State Villanova Florida Massachusetts (Choice from Houston) Wichita State UNLV Idaho ensive, 9 defensive, I kicker) School PK(OV)
a. b. c.	Clark, Eugene (G) Reimer, Bruce (RB) Heyer, Kirt (DT) Gray, Archie (WR) Little, Randy (TE) Murphy, Greg (DE) Gaddis, Robert (WR) Collier, Mike (RB) Thatcher, James (WR) Smith, Marty (DT) Bassler, Miller (TE) Hegener, Stan (G) 4- 21st Overall (II offe Player Swann, Lynn (WR)	UCLA (Choice from New England) North Dakota State Nebraska-Kearney (Choice from New England) Wyoming West Liberty State Penn State Mississippi Valley State Morgan State Langston (Choice from Kansas City) Louisville Houston Nebraska Insive, 10 dofensive) School Pk[Ove	234 247 260 286 312 337 364 371 390 415 442	7b. 8. 9. 10. 11. 12. 13. 14. 15a. 15b. 16. 17.	Vincent, Stahle (RB) Kelley, Don (DB) Brown, Bob (DT) Gilliam, Joe (DB) Curl, Ron (T) Messmer, Ernie (T) Durrance, Tom (RB) Hulecki, John (G) Harrington, Charles (G) Hawkins, Nate (WR) Linehan, Ron (LB) Linehan, Ron (LB) 1 8th Overall (12 offe Player Lewis, Frank (WR)	Jackson State Rice Rice Clemson Tampa Tennessee State Michigan State Villanova Florida Massachusetts (Choice from Houston) Wichita State UNLV Idaho ensive, 9 defensive, 1 kicker) School Grambling State	
a. b. co	Clark, Eugene (G) Reimer, Bruce (RB) Heyer, Kirt (DT) Gray, Archie (WR) Little, Randy (TE) Murphy, Greg (DE) Gaddis, Robert (WR) Collier, Mike (RB) Thatcher, James (WR) Smith, Marty (DT) Bassler, Miller (TE) Hegener, Stan (G) 44 - 21st Overall (II offe	UCLA (Choice from New England) North Dakota State Nebraska-Kearney (Choice from New England) Wyomling West Liberty State Penn State Mississippi Valley State Morgan State Langston (Choice from Kansas City) Louisville Houston Nebraska IISIVE, 10 defeitsive) School Pk(Ove	234 247 260 286 312 337 364 371 390 415 442	7b. 8. 9. 10. 11. 12. 13. 14. 15a. 15b. 16. 17.	Vincent, Stahle (RB) Kelley, Don (DB) Brown, Bob (DT) Gilliam, Joe (DB) Curl, Ron (T) Messmer, Ernie (T) Durrance, Tom (RB) Hulecki, John (G) Harrington, Charles (G) Hawkins, Nate (WR) Linehan, Ron (LB) 1 - 8th Overall (12 offer Player	Jackson State Rice Clemson Tampa Tennessee State Michigan State Villanova Florida Massachusetts (Choice from Houston) Wichita State UNLV Idaho ensive, 9 defensive, I kicker) School PK(OV	

41-	White Double (DE)	T AO M C	104		Chaire to Cores Davi	
₽b.	White, Dwight (DE)	Texas A&M-Commerce	104	4.	Choice to Green Bay	
	D (TE)	(Choice from Baltimore)	400	5.	Choice to Green Bay Choice to Atlanta	
a.	Brown, Larry (TE)	Kansas	106	6.		Nam Manias Cta
).	Halaaa Mal(T)	(Choice from New Orleans)		7a.	Dalton, Doug (RB)	New Mexico Sta
	Holmes, Mel (T)	North Carolina A&T	112	7b.	Glennon, Bill (DT)	Washingto
:.	Anderson, Ralph (DB)	West Texas A&M	126	0	(choice from Los Angeles)	6 1 6:
	5 (5 ((5)	(Choice from Miami)	100	8.	Holman, Danny (QB)	San Jose Sta
i.	Brister, Fred (LB)	Mississippi	128	9.	Knight, John (DE)	Weber Sta
		(Choice from Minnesota)	400	10.	Choice to Cleveland	
	Hanneman, Craig (T)	Oregon State	138	11.	King, Kim [RB]	Georgia Te
	McClure, Worthy (T)	Mississippi	164	12.	Wheeler, Sam (LB)	Wiscons
э.	Crowe, Larry (RB)	Texas Southern	184	13.	Rdy, Joe (G)	Puget Soul
		(Choice from New Orleans)		14.	Harris, Lou (DB)	Kent Sta
٥.	Rogers, Paul (K)	Nebraska	190	15.	Lanning, Bob (DE)	North Monta
С.	Holmes, Ernie (DT)	Texas Southern	203	16.	Bleier, Rocky (RB)	Notre Dan
		(Choice from Miami)		17.	Cole, Bob (LB)	South Caroli
	Anderson, Mike (LB)	LSU	216			•
٥.	O'Shea, Jim (TE)	Boston College	242	196	67 - 9th Overall (II offensive,	3 defensive)
L.	Wagner, Mike (DB)	Western Illinois	268	Rd	Player	Scho
2.	Choice to Baltimore			1.	Choice to Green Bay	Sciio
3.	Young, AI (WR)	South Carolina State	320			C D: C:
1.		New Mexico Highlands	346	2.	Shy, Don (RB)	San Diego Sta
	Evans, McKinney (DB)			3a.	Choice to San Francisco	
5.	Makin, Ray (G)	Kentucky	372	3b.	Freitas, Rockne (C),	Orego
ò.	Huntley, Walter (DB)	Trinity (TX)	398		(choice from Philadelphia)	
2.	Ehle, Dan (RB)	Howard Payne	424	4.	May, Ray (LB)	Southern Californ
7	C. Int Overell (10 offers	in Odefensius)		5.	Choice to Green Bay	
3/	D - 1st Overall (10 offens	sive, 9 aetensive)		6.	Choice to Atlanta	
d	Player	School Pk(Ove	erall)	6a.	Haggerty, Mikey (OT)	Miami (Fla
	Bradshaw, Terry (QB)	Louisiana Tech	1	7.	Choice to Washington	,
	Shanklin, Ron (WR)	North Texas	28	8a.	Barnes, Mike (OT)	Purd
	Blount, Mel (DB)	Southern University	53	8b.	Foruria, John (QB)	Ida
а.	George, Ed (T)	Wake Forest	80	OD.	(choice from Minnesota)	idu
а. b.	Evenson, Jim (RB)	Oregon	93	9.	Otis, Paul (DT)	Houst
J.		Missouri		10.	Wilsey, Bill (LB)	Fresno Sta
	Staggers, Jon (DB)		105			
а.	Barrera, Manuel (LB)	Kansas State	132	11.	Whitcomb, Jim (WR)	Emporia State (Ka
ο.	Kegler, Clarence (T)	South Carolina State	155	12.	Choice to Baltimore	
		(Choice from Minnesota)		13.	Homan, Jim (G)	Southern Californ
	Griffin, Danny (RB)	Texas-Arlington	157	14.	Anderson, Chet (TE)	Minneso
	Smith, Dave (WR)	Indiana (PA)	184	15.	Love, Mike (RB)	Abilene Christi
	Crennel, Carl (LB)	West Virginia	209	16.	Smith, Bill (C)	Oreg
٥.	Brown, Isaiah (DB)	Stanford	236	17.	Davenport, Mike (RB)	Wyomi
1.	Hunt, Calvin (C)	Baylor	261			
2.	Sharp, Rick (DT)	Washington	288	196	66 - 3rd Overall (14 offensive	, I defensive)
3.	Main, Billy (RB)	Oregon State	313	Rd	Player	Scho
4.	Askon, Bert (LB)	Texas Southern	340	1.		
5.	Keppy, Glen (DT)	Wisconsin-Platteville	365		Leftridge, Dick (RB)	West Virgin
6.	Yanossy, Frank (DT)	Tennessee	392	2.	Gagner, Larry (G)	Flori
7.		Mississippi Valley State	417	3.	Killorin, Pat (C)	Syracu
r.	Key, Harry (TE)	Mississippi valley state	411	4.	Choice to Chicago	
96	9 - 4th Overall (9 offensi	ve 7 defensive 1 kicker)		5.	Choice to Detroit	
				6.	Choice to Minnesota	
d	Player	Sci	hool	7.	Boozer, Emerson (RB)	Maryland Sta
	Greene, Joe (DT)	North Texas S	State	8.	Choice to New York	
а.	Hanratty, Terry (QB)	Notre D	lame	9.	Stewart, Dale (WR)	Pittsbur
b.	Bankston, Warren (RB)	Tu	lane	10.	Marion, Jerry (RB)	Wyomi
	(choice from San Francisco)			11.	Washington, Charley (RB)	Grambli
	Kolb, Jon (C)	Oklahoma S	State	12.	Choice to Dallas	212111211
	Campbell, Bob (RB)	Penn S		13.	Dial, Benjy (QB)	Eastern New Mexi
	Choice to St.Louis	1 61111 3		14.	Novogratz, Joe (LB)	Pittsbur
				15.		
	Choice to Green Bay	No. at To	Ctoto		Dobson, Joe (OT)	Ida
a.	Beatty, Charles (DB)	North Texas S		16.	Long, Jim (WR)	Purd
b.	Brown, Chadwick (OT)	East Texas S		17.	Brundage, Mike (QB)	Oreg
	Cooper, Joe (WR)	Tennessee S		18.	Lucas, Kenny (QB)	Pittsbur
	Sodaski, John (DB)	Villai		19.	Neilson, Dave (QB)	Albi
D.	Greenwood, L.C.(DE)	Arkansas AM		20.	Springer, Ron (OT)	Albi
1.	Washington, Clarence (DT)	Arkansas AM		100	CE Out Overwell	
2.	Fisher, Doug (LB)	San Diego S	State	196	65 - 3rd Overall	
3.	Lynch, John (LB)	D)rake	Rd	Player	Scho
4.	Houmard, Bob (RB)	Ol	hio U	1.	Choice to Chicago	20
5.	Liberto, Ken (WR)	Louisiana		2.	Jefferson, Roy (WR)	Ut
	Mosley, Dock (WR)	Alcorn A	1 & M	3.	Choice to New York	U
ŝ.	Eppright, Bill (K)	Kent S			Choice to Detroit	
	-LL9 (1)			4.		
7.		ive C defensive (bielen)		5.	Choice to Green Bay	
6. 7.	8 - 10th Overall (8 offens	sive, 6 detensive, i kicke <u>r)</u>	_	6.	Choice to Green Bay	
7. 96			<u> </u>			Machinat
7. 3)6 1	Player	Sc	hool	7.	Browning, Charlie (RB)	
7. 96 d	Player Taylor, Mike (OT)	Sci Southern Califo	ornia	8.	Howley, Bill (E)	Pittsbur
7. 3 (6 d	Player Taylor, Mike (OT) Ruple, Ernie (OT)	Sc	ornia			Pittsbur
7. 3)6 1	Player Taylor, Mike (OT) Ruple, Ernie (OT) Choice to Cleveland	Sci Southern Califo	ornia	8.	Howley, Bill (E)	Pittsbur Mississippi Sta
7. 3)6 1	Player Taylor, Mike (OT) Ruple, Ernie (OT)	Sci Southern Califo	ornia nsas —	8. 9. 10.	Howley, Bill (E) Neville, Tom (T) Tobey, Dave (C)	Pittsbur Mississippi Sta Oreg
7. 3)6 1	Player Taylor, Mike (OT) Ruple, Ernie (OT) Choice to Cleveland	Sc i Southern Califo Arkai	ornia nsas —	8. 9. 10. 11.	Howley, Bill (E) Neville, Tom (T) Tobey, Dave (C) Molden, Frank (T)	Pittsbur Mississippi Sta Oreg Jackson Sta
7. 96 d	Player Taylor, Mike (OT) Ruple, Ernie (OT) Choice to Cleveland Henderson, Jon (WR)	Sci Southern Calife Arkai Colorado S	ornia nsas —	8. 9. 10.	Howley, Bill (E) Neville, Tom (T) Tobey, Dave (C)	Washingt Pittsbur Mississippi Sta Oreg Jackson Sta Minneso South Caroli

15.	Correll John (T)	Toyon Took	2	Cl : . D	
LG.	Carrell, John (T) Dusenbury, Doug (K)	Texas Tech Kansas State	3.	Choice to Detroit	=
7.	Canale, Whit (B)	Tennessee	4. 5.	Choice to San Francisco Choice to Baltimore	-
8.	Howard, Bob (B)	Stanford	6.		-
9.	Price, Lonnie (B)	Southwestern Louisiana	7.	Choice to Los Angeles Hoak, Dick (B)	Penn Sta
20.	Fertig, Craig (QB)	South Carolina	8.	Balthazar, George (T)	Tennessee A 8
			9.	Choice to San Francisco	ioimedade ii
96	64 - 10th Overall		10.	Mack, Bill (B)	Notre Dam
≀d	Player	School	11.	Clement, Henry (B)	North Carolin
	Martha, Paul (B)	Pittsburgh	12.	Jackunas, Frank (T)	Detro
2a.	Choice to Chicago	_	13.	Choice to San Francisco	
2b.	Kelly, Jim (E)	Notre Dame	14.	Schmitz, Bob (LB)	Montana Sta
	(Choice from Chicago)		15.	McCown, Ray (B)	West Texas Sta
3.	Baker, Ralph (LB)	Penn State	16.	Scott, Wilbert (B)	Indiar
1.	McGee, Ben (T)	Jackson State	17.	Nofsinger, Terry (QB)	Uta
5.	Alley, T. W.(T)	William & Mary	18.	Simko, John (E)	Augustana (S.E
S .	Gibson, Tom (G)	South Carolina	19.	Wyatt, Bernie (B)	lov
·.	Smith, Bobby (B)	North Texas State	20.	Jones, Mike (B)	San Jose Sta
3.	Currington, Bob (B)	North Carolina College	196	60 - 6th Overall	
). LO.	Nichols, Bob (T) Choice to Cleveland	Stanford			0.1.
LO. L1.	Soleau, Bob (G)	William & Mary	Rd	Player	Scho
12.	Sherman, Bob (B)	lowa	1.	Spikes, Jack (B)	TO
3.	Baker, Glenn (T)	Washington State	2. 3.	Choice to Cleveland Choice to Los Angeles	·
4.	Jenkins, Tom (G)	Ohio State	4.	Choice to Detroit	
5.	Brown, Barry (E)	Florida	5.	Choice to Chicago Cardinals	
6.	Kesler, Ed (B)	North Carolina	6.	Choice to Los Angeles	
7.	Shaw, Dennis (C)	Detroit	7.	Dennis, Lonnie (G)	Brigham You
.8.	Dobbins, Oliver (B)	Morgan State	8.	Lanphear, Dan (G)	Wiscons
9.	Marshall, Don (T)	Lehigh	9.	Harris, Marshall (B)	TI
20.	Generalovich, Brian (E)	Pittsburgh	10.	Kapele, John (T)	Brigham You
ne	22 - 11th Overall		11.	Choice to San Francisco	
ы	33 - 11th Overall		12.	Butler, Earl (T)	North Caroli
₹d	Player	School	13.	Womack, Joe (B)	Los Angeles Sta
	Choice to Chicago	_	14.	Keys, Brady (B)	Colorado Sta
2.	Choice to Baltimore	_	15.	Essenmacker, Larry (T)	Aln
3.	Choice to Green Bay	_	16.	Ames, Dave (B)	Richmon
1.	Choice to Chicago	_	17.	Chamberlain, Dale (B)	Miami (Ohi
5.	Choice to Los Angeles	_	18.	Lee, Charley (T)	lov
S.	Choice to Chicago	_	19.	Turley, Howard (E)	Louisvil Wichi
?. 3.	Choice to Green Bay Atkinson, Frank (T)	Stanford	20.	Harshberger, George (T)	WICH
s. 3.	Carrington, Gene (T)	Boston College	195	59 - 5th Overall	
LO.	Nelsen, Bill (QB)	Southern California	Rd	Player	Scho
11.	Dixon, Hewritt (B)	Florida A & M	1.	Choice to San Francisco	Julio
12.	Curry, Roy (B)	Jackson State	2.	Choice to Detroit	
13.	Gray, Hal (LB)	Los Angeles State	3.	Choice to Los Angeles	
L4.	Dickerson, Bob (E)	Bethune-Cookman	4.	Choice to Los Angeles	
L5.	Szykowny, Matt (QB)	lowa	5.	Choice to Green Bay	
L6.	Russell, Andy (LB)	Missouri	6.	Choice to Detroit	
L7.	Stein, Tim (C)	Miami (Ohio)	7.	Choice to Washington	
L8.	Bradshaw, Jim (B)	Chattanooga	8.	Barnett, Tom (B)	Purd
9.	Berg, Roger (T)	St. Thomas (Minn.)	9.	Davis, Hal (G)	Houst
20.	Traficant, Jim (QB)	Pittsburgh	10.	Gunnels, Riley (T)	Georg
96	32 - 5th Overall		11.	Curtis, Overton (B)	Utah Sta
			12.	Pavliska, Bill (B)	Bayl
₹d	Player	School	13.	Bohling, Dewey (B)	Hardin-Simmo
	Ferguson, Bob (B)	Ohio State	14.	Peppercorn, John (E)	Kans
	Choice to Chicago	_	15.	Brodnax, John (B)	North Toyas Sta
<u>.</u>	Choice to Los Angeles	_	16. 17.	Carrico, Bill (G)	North Texas Sta
2. 3.				Leeka, Bill (T)	UC Southern Califorr
2. 3. 1.	Choice to Detroit	-			
2. 3. 1. 5.	Choice to Detroit Choice to Baltimore	_	18.	Seinturier, John (T)	
l. 2. 3. 4. 5.	Choice to Detroit Choice to Baltimore Choice to San Francisco		18. 19.	Kocourek, Dave (E)	Wiscons
2. 3. 4. 5.	Choice to Detroit Choice to Baltimore Choice to San Francisco Collins, Jack (B)	— — Texas Michigan State	18. 19. 20.	Kocourek, Dave (E) Hayes, Rudy (B)	Wiscons Clems
3. 3. 4. 5. 5.	Choice to Detroit Choice to Baltimore Choice to San Francisco Collins, Jack (B) Ballman, Gary (B)	Michigan State	18. 19. 20. 21.	Kocourek, Dave (E) Hayes, Rudy (B) Green, Johnny (QB)	Wiscons Clems Chattanoo
2. 3. 1. 5. 6. 7. 3.	Choice to Detroit Choice to Baltimore Choice to San Francisco Collins, Jack (B) Ballman, Gary (B) Powers, John (E)	Michigan State Notre Dame	18. 19. 20. 21. 22.	Kocourek, Dave (E) Hayes, Rudy (B) Green, Johnny (QB) Polk, Burley (T)	Wiscons Clems Chattanoo Hardin-Simmo
2. 3. 4. 5. 6. 7. 3. 9.	Choice to Detroit Choice to Baltimore Choice to San Francisco Collins, Jack (B) Ballman, Gary (B) Powers, John (E) Vignali, Larry (G)	Michigan State Notre Dame Pitt	18. 19. 20. 21. 22.	Kocourek, Dave (E) Hayes, Rudy (B) Green, Johnny (QB) Polk, Burley (T) Davie, Ernye (B)	Wiscons Clems Chattanoo Hardin-Simmo McMurry (Te:
2. 3. 4. 5. 6. 7. 8. 9.	Choice to Detroit Choice to Baltimore Choice to San Francisco Collins, Jack (B) Ballman, Gary (B) Powers, John (E) Vignali, Larry (G) Willis, Bob (E)	Michigan State Notre Dame Pitt California	18. 19. 20. 21. 22. 23. 24.	Kocourek, Dave (E) Hayes, Rudy (B) Green, Johnny (OB) Polk, Burley (T) Davie, Ernye (B) Farmer, Wayne (T)	Wiscons Clems Chattanoo Hardin-Simmo McMurry (Te Purd
2. 3. 4. 5. 5. 5. 7. 8.	Choice to Detroit Choice to Baltimore Choice to San Francisco Collins, Jack (B) Ballman, Gary (B) Powers, John (E) Vignali, Larry (G)	Michigan State Notre Dame Pitt	18. 19. 20. 21. 22.	Kocourek, Dave (E) Hayes, Rudy (B) Green, Johnny (QB) Polk, Burley (T) Davie, Ernye (B)	Wiscons Clems Chattanoo Hardin-Simmo McMurry (Te Purd Vanderk
2. 3. 4. 5. 5. 5. 9. 9.	Choice to Detroit Choice to Battimore Choice to San Francisco Collins, Jack (B) Ballman, Gary (B) Powers, John (E) Vignali, Larry (6) Willis, Bob (E) Mudie, Sam (DB)	Michigan State Notre Dame Pitt California Rutgers	18. 19. 20. 21. 22. 23. 24. 25.	Kocourek, Dave (E) Hayes, Rudy (B) Green, Johnny (DB) Polk, Burley (T) Davie, Ernye (B) Farmer, Wayne (T) Miller, Ron (E)	Wiscons Clems: Chattanoo Hardin-Simmo McMurry (Te: Purd: Vandert Ohio Sta
2. 3. 4. 5. 5. 7. 8. 9. 10.	Choice to Detroit Choice to Boltimore Choice to San Francisco Collins, Jack (B) Ballman, Gary (B) Powers, John (E) Vignali, Larry (G) Willis, Bob (E) Mudie, Sam (DB) Woodward, Dave (T)	Michigan State Notre Dame Pitt California Rutgers Auburn	18. 19. 20. 21. 22. 23. 24. 25. 26. 27.	Kocourek, Dave (E) Hayes, Rudy (B) Green, Johnny (0B) Polik, Burley (T) Davie, Ermye (B) Farmer, Wayne (T) Miller, Ron (E) Scott, John (T)	Wiscons Clems; Chattanoo Hardin-Simmo McMurry (Te Purd Vandert Ohio Sta Northwestern Louisia
2. 3. 4. 5. 6. 7. 8. 9. 10. 11. 12. 13.	Choice to Detroit Choice to San Francisco Collins, Jack (B) Ballman, Gary (B) Powers, John (E) Vignali, Larry (G) Willis, Rob (E) Mudie, Sam (OB) Woodward, Dave (T) Whittaker, Jim (E)	Michigan State Notre Dame Pitt California Rutgers Auburn Nevada	18. 19. 20. 21. 22. 23. 24. 25. 26. 27. 28.	Kocourek, Dave (E) Hayes, Rudy (B) Green, Johnny (DB) Polik, Burley (T) Davie, Ernye (B) Farmer, Wayne (T) Miller, Ron (E) Scott, John (T) Tolar, Charley (B)	Wiscons Clems Chatlanoo Hardin-Simmo McMurry (Te: Purd Vandert Ohio Sta Northwestern Louisia Missouri Vall
2. 3. 4. 5. 6. 7. 8. 9. 10. 11. 12. 13.	Choice to Detroit Choice to San Francisco Collins, Jack (B) Ballman, Gary (B) Powers, John (E) Vignali, Larry (G) Willis, Bob (E) Mudie, Sam (OB) Woodward, Dave (T) Whittaker, Jim (E) Hatch, Vern (E) Ply, Bobby (OB) Tucker, Nat (B)	Michigan State Notre Dame Pitt California Rutgers Aubum Nevada North Carolina College	18. 19. 20. 21. 22. 23. 24. 25. 26. 27.	Kocourek, Dave (E) Hayes, Rudy (B) Green, Johnny (DB) Polk, Burley (T) Davie, Emye (B) Farmer, Wayne (T) Miller, Ron (E) Scott, John (T) Tolar, Charley (B) Hall, Ronnie (B)	Wiscons Clems Chattanoo Hardin-Simmo McMurry (IE Purd Vandert Ohio Sts Northwestern Louisia Missouri Valli Notre Dan
2. 2. 3. 4. 5. 1. 1. 1. 2. 1. 1. 1. 1. 1. 1. 1. 1. 1. 1. 1. 1. 1.	Choice to Detroit Choice to Baltimore Choice to San Francisco Collins, Jack (B) Ballman, Gary (B) Powers, John (E) Vignali, Larry (G) Willis, Bob (E) Mudie, Sam (DB) Woodward, Dave (T) Whittaker, Jim (E) Hatch, Vern (E) Ply, Bobby (DB) Tucker, Nat (B) Yarbrough, Darrell (T)	Michigan State Notre Dame Pitt California Rutgers Auburn Nevada North Carolina College Baylor	18. 19. 20. 21. 22. 23. 24. 25. 26. 27. 28. 29.	Kocourek, Dave (E) Hayes, Rudy (B) Green, Johnny (OB) Polik, Burley (T) Davie, Ermye (B) Farmer, Wayne (T) Miller, Ron (E) Scott, John (T) Tolar, Charley (B) Hall, Ronnie (B) Loncar, Dick (T) Fjerstad, Willus (B)	Wiscons Clems Chatlanoo Hardin-Simmo McMurry (Te Purd Vandert Ohio Sts Northwestern Louisia Missouri Vall Notre Dar
2. 2. 3. 4. 5. 4. 1. 1. 1. 1. 1. 1. 1. 1. 1. 1. 1. 1. 1.	Choice to Detroit Choice to San Francisco Collins, Jack (B) Ballman, Gary (B) Powers, John (E) Vignali, Larry (G) Willis, Bob (E) Mudie, Sam (OB) Woodward, Dave (T) Whittaker, Jim (E) Hatch, Vern (E) Ply, Bobby (OB) Tucker, Nat (B)	Michigan State Notre Dame Pitt California Rutgers Auburn Nevada North Carolina College Baylor Florida A & M Northwest Louisiana State	18. 19. 20. 21. 22. 23. 24. 25. 26. 27. 28. 29.	Kocourek, Dave (E) Hayes, Rudy (B) Green, Johnny (0B) Polik, Burley (T) Davie, Ermye (B) Farmer, Wayne (T) Miller, Ron (E) Scott, John (T) Tolar, Charley (B) Hall, Ronnie (B) Loncar, Dick (T)	Wiscons Clems Chatlanoo Hardin-Simmo McMurry (Te Purd Vandert Ohio Sts Northwestern Louisia Missouri Vall Notre Dar
2. 2. 3. 4. 5. 1. 1. 1. 2. 1. 1. 1. 1. 1. 1. 1. 1. 1. 1. 1. 1. 1.	Choice to Detroit Choice to Baltimore Choice to San Francisco Collins, Jack (B) Ballman, Gary (B) Powers, John (E) Vignali, Larry (G) Willis, Bob (E) Mudie, Sam (DB) Woodward, Dave (T) Whittaker, Jim (E) Hatch, Vern (E) Ply, Bobby (DB) Tucker, Nat (B) Yarbrough, Darrell (T)	Michigan State Notre Dame Pitt California Rutgers Auburn Nevada North Carolina College Baylor Florida A & M Northwest Louisiana State	18. 19. 20. 21. 22. 23. 24. 25. 26. 27. 28. 29.	Kocourek, Dave (E) Hayes, Rudy (B) Green, Johnny (OB) Polik, Burley (T) Davie, Ermye (B) Farmer, Wayne (T) Miller, Ron (E) Scott, John (T) Tolar, Charley (B) Hall, Ronnie (B) Loncar, Dick (T) Fjerstad, Willus (B)	Wiscons Clems Chattanoo Hardin-Simmo McMurry (Te Purd Vandert Ohio Sts Northwestern Louisia Missouri Vall Notre Dan Minnesc
2	Choice to Detroit Choice to Satimore Choice to San Francisco Collins, Jack (B) Balman, Gary (B) Powers, John (E) Vignali, Larry (G) Willis, Bob (E) Mudie, Sam (DB) Woodward, Dave (T) Whittaker, Jim (E) Hatch, Vern (E) Ply, Bobby (DB) Tucker, Nat (B) Yarbrough, Darrell (T) Kuprok, John (E) Knight, John (B)	Michigan State Notre Dame Pitt California Rutgers Auburn Nevada North Carolina College Baylor Florida A & M Northwest Louisiana State	18. 19. 20. 21. 22. 23. 24. 25. 26. 27. 28. 29. 30.	Kocourek, Dave (E) Hayes, Rudy (B) Green, Johnny (0B) Polk, Burley (T) Davie, Ermey (B) Farmer, Wayne (T) Miller, Ron (E) Scott, John (T) Tolar, Charley (B) Hall, Ronnie (B) Loncar, Dick (T) Fjerstad, Willus (B) F38 - 3th Overall Player Choice to Son Francisco	Wiscons Clems Chattanoo Hardin-Simmo McMurry [Te: Purd Vandert Ohio Sta Northwestern Louisia Missouri Vall Minesc
2	Choice to Detroit Choice to Satimore Choice to San Francisco Collins, Jack (B) Ballman, Gary (B) Powers, John (E) Vignali, Larry (G) Willis, Bob (E) Mudie, Sam (DB) Woodward, Dave (T) Whittaker, Jim (E) Hatch, Vern (E) Ply, Bobby (DB) Tucker, Nat (B) Yarbrough, Darrell (T) Kuprok, John (E)	Michigan State Notre Dame Pitt California Rutgers Auburn Nevada North Carolina College Baylor Florida A & M Northwest Louisiana State	18. 19. 20. 21. 22. 23. 24. 25. 26. 27. 28. 29. 30. 195 Rd 1. 2.	Kocourek, Dave (E) Hayes, Rudy (B) Green, Johnny (0B) Polk, Burley (T) Davie, Ermye (B) Farmer, Wayne (T) Miller, Ron (E) Scott, John (T) Tolar, Charley (B) Hall, Ronnie (B) Loncar, Dick (T) Fjerstad, Willus (B) 68 - Sth Overall Player Choice to San Francisco Krutko, Larry (B)	Wiscons Clems Clems Chatlanoo Hardin-Simmo McMurry (Te: Purd Vandert Ohio Sta Northwestern Louisia Missouri Vall Notre Ban Minnesc Scho West Virgir
2	Choice to Detroit Choice to San Francisco Collins, Jack (B) Ballman, Gary (B) Powers, John (E) Vignali, Larry (G) Willis, Bob (E) Mudie, Sam (OB) Woodward, Dave (T) Whittaker, Jim (E) Hatch, Vern (E) Ply, Bobby (OB) Tucker, Nat (B) Yarbrough, Darrell (T) Kuprok, John (E) Knight, John (B) 1 - Gift Overall Player	Michigan State Notre Dame Pitt California Rutgers Auburn Nevada North Carolina College Baylor Florida A & M Northwest Louisiana State	18. 19. 20. 21. 22. 23. 24. 25. 26. 27. 28. 29. 30. 198. Rd 1. 2. 3.	Kocourek, Dave (E) Hayes, Rudy (B) Green, Johnny (DB) Polik, Burley (T) Davie, Ernye (B) Farmer, Wayne (T) Miller, Ron (E) Scott, John (T) Tolar, Charley (B) Hall, Ronnie (B) Loncar, Dick (T) Fjerstad, Willus (B) Farmer, Willus (B) Flayer Choice to San Francisco Krutko, Larry (B) Krisher, Bill (G)	Wiscons Clems Clems Chatlanoo Hardin-Simmo McMurry [Te. Purd Vandert Ohio Sts Northwestern Louisia Missouri Vall Notre Dar Minnesc Scho
2	Choice to Betroit Choice to San Francisco Collins, Jack (B) Balman, Gary (B) Powers, John (E) Vignali, Larry (G) Willis, Bob (E) Mudie, Sam (DB) Woodward, Dave (T) Whittaker, Jim (E) Hatch, Vern (E) Ply, Bobby (DB) Tucker, Nat (B) Yarbrough, Darrell (T) Kuprok, John (E) Knight, John (B)	Michigan State Notre Dame Pitt California Rutgers Auburn Nevada North Carolina College Baylor Florida A & M Northwest Louisinas State Pittsburgh Valparaiso	18. 19. 20. 21. 22. 23. 24. 25. 26. 27. 28. 29. 30. 195 Rd 1. 2.	Kocourek, Dave (E) Hayes, Rudy (B) Green, Johnny (0B) Polk, Burley (T) Davie, Ermye (B) Farmer, Wayne (T) Miller, Ron (E) Scott, John (T) Tolar, Charley (B) Hall, Ronnie (B) Loncar, Dick (T) Fjerstad, Willus (B) 68 - Sth Overall Player Choice to San Francisco Krutko, Larry (B)	Wiscons Clems Clems Chattanoo Hardin-Simmo McMurry [Te: Purd Vandert Ohio Sts Northwestern Louisia Missouri Vall Notre Dan Minnesc

John Carroll

Oklahoma

School

Tulsa

Maryland

Clemson

Wake Forest

Detroit & St. Bonaventure

St. Marys (Cal.) & Arizona State

STEELERS All-Time Draft Picks

12.

14.

16.

18.

20.

15

17.

19.

21.

13.

Tarasovic, Phil (E)

Holley, Weldon (B)

Reed, Lionel (B)

Schmitt, Bill (G)

Glatz, Fred (E)

Martell, Gene (T)

DiPasquale, Ray (B)

Stephans, John (B)

Jacobs, Jerry (G)

Emmons, Jim (T)
Choice to San Francisco

7.	Choice to Baltimore	_	23.	Neft, Pete (QB)	Pittsburgh
8.	Choice to Detroit	_	24.	Engram, Bryan (E)	TCU
9.	Choice to Detroit	_	25.	O'Dell, Bill (B)	Clemson
10.	Campbell, Dick (D)	Marquette	26.	Sweeney, Frank (G)	Xavier
11.	Aldrich, Larry (E)	ldaho	27.	Benson, Buddy (B)	Arkansas
12.	Reed, Leroy (B)	Mississippi	28.	DeGraaf, Bill (B)	Cornell
13.	Choice to San Francisco	_	29.	Thompson, Wes (T)	Alabama
14.	Jennings, Doyle (T)	Oklahoma	195	E - Cth Overall	
15.	Sears, Ed (B)	Florida		55 - 6th Overall	
16.	Perkins, John (T)	Mississippi Southern	Rd	Player	School
17	Lewis, Joe (T)	Compten JC (Calif.)	1.	Varrichione, Frank (T)	Notre Dame
18	Choice to Detroit	_	2.	Choice to Los Angeles	_
19	Keady, Gene (B)	Kansas State	3.	Bernet, Ed (E)	SMU
20 21	Johnson, George (T)	Wake Forest	4.	Broussard, Fred (C)	Texas A & M &
	Jones, Everett (G)	Utah Duke	_	(-)	Northwestern Louisiana
22	Thompson, Bill (E)	North Carolina State	5.	Mason, George (T)	Alabama
24	Trowbridge, Ken (B) Roberts, Norm (E)	East Texas State	6.	Harkey, Lem (B)	Emporia
25	Groce, Bill (B)	North Texas State	7.	Reeve, Hal (T)	Oregon
26		Oklahoma A & M	8.	Choice to Detroit	
27	Evans, Jon (E)	Texas Tech	9.	Unitas, John (QB)	Louisville
28	Dellinger, Floyd (B) Akin, Dean (E)	Jacksonville State (Ala.)	10.	Boyle, Terry (T)	Cincinnati
29	Fuquay, Mert (E)	Baylor	11.	Eaton, Vic (QB)	Missouri
30	Scherer, Dick (E)	Pittsburgh	12.	Cooke, Jim (E)	Lincoln (Pa.)
30	Scrierer, Dick (L)	Tittsbulgii	13.	Whitmer, Jim (B)	Purdue
195	57 - 5th Overall		14.	Byrne, John (G)	John Carroll
		8.11	15.	Duckett, Ellis (B)	Michigan State
Rd	Player	School	16.	Vincent, Frank (C)	Glenville State (W. Va.)
1.	Dawson, Lenny (QB)	Purdue	17.	Merchant, Ed (B)	Miami (Ohio)
2.	Michael, Bill (T)	Ohio State	18.	Maier, George (G)	Marshall
3. 4.	Owens, Don (T)	Mississippi Southern	19.	Smith Ed (B)	Texas Southern
5.	Choice to Washington		20.	Matykiewicz, Lou (E)	lowa
6.	Richards, Perry (E)	Detroit Coordin Took	21.	Phenix, Rees (T)	Georgia Tech
ъ. 7.	Volkert, George (B)	Georgia Tech Houston	22. 23.	McCabe, Richie (B) Holz, Gordy (T)	Pittsburgh Minnesota
8.	Johnson, Curley (B)	Houston	24.		
9.	Choice to Chicago Bears	Miami (Fla.)	25.	Mayock, Mike (E)	Villanova Missouri
10.	Hutchings, Charley (T) Jelic, Ralph (B)	Pittsburgh	26.	Bull, Charlie (G) Soltau, Jim (E)	Minnesota
11.	Hughes, Dick (B)	Tulsa	27.	Sanford, Bill (B)	Hofstra
12.	Ellison, Vern (G)	Oregon State	28.	Williams, Dave (G)	Ohio State
13.	Underwood, Dwaine (T)	Oklahoma A & M	29.	Sinclair, Bernie (E)	Texas A & M
14.	Crawford, Jim (B)	Wyoming	30.	Caruzzi, Jim (B)	Marquette
15.	Canil, Herman (T)	Pittsburgh	30.	Caruzzi, Jilli (B)	marquette
16.	Choice to Baltimore	i ittsbulgii	195	54 - 7th Overall	
17.	Salvaterra, Corny (B)	Pittsburgh			8-11
18.	Bigbee, Len (E)	East Texas State	Rd	Player	School
19.	Bennett, Phil (E)	Miami (Fla.)	1.	Lattner, John (B)	Notre Dame
20.	Szuchan, John (T)	North Carolina State	2.	Stark, Pat (B)	Syracuse
21.	Cichowski, Gene (QB)	Indiana	3.	Miner, Tom (E)	Tulsa
22.	Thomas, Aurelius (G)	Ohio State	4. 5.	Choice to Los Angeles	_
23.	Pollock, Bob (T)	Pittsburgh	6.	Choice to San Francisco	Mississippi Southern
24.	Francis, Gary (E)	Illinois	7.	Pepper, Laurin (B)	
25.	Hinesley, Jim (E)	Michigan State	8.	O'Brien, Jack (E)	Florida
26.	Swann, Bob (T)	Vanderbilt	9.	Cameron, Paul (B)	UCLA
27.	Konkoly, Bob (B)	Xavier	10.	Zombeck, Joe (E) Fisher, Bob (T)	Pittsburgh Tennessee
28.	Kolinsky, Frank (T)	Tennessee			
29.	Ramage, Tom (G)	Utah State	11. 12.	Cimarolli, Lou (B) Fritz, Don (E)	Pittsburgh Cincinnati
30.	Serier, Don (E)	Arkansas State			
00.	561161, 5611 (2)	/intarious state	13. 14.	Lattimer, Charley (C) Bradford, Roger (E)	Maryland Waynesburg & Duquesne
195	56 - 5th Overall		15.	Drake, Tom (G)	Chattanooga
Rd	Player	School	16.	Krol, Cas (T)	Detroit
	is Choice: Glick, Gary (B)	Colorado State	17.	Fulwyler, Joe (C)	Oregon State
1.	Davis, Art (B)	Mississippi State	18.	Penza, Don (E)	Notre Dame
2.	Krupa, Joe (T)	Purdue	19.	Rydalch, Don (B)	Utah
3.	Taylor, Jim (C)	Baylor	20.	Prender, Fred (B)	West Chester State
4.	Murley, Dick (G)	Purdue	21.	Tassotti, Dan (T)	Miami (Fla.)
5.	Murakowski, Bill (B)	Purdue	22.	Lapsley, John (G)	Northeastern
6.	Taylor, Ray (B)	TCU	23.	Pascarella, Joe (T)	Penn State
7.	Gaspari, Dick (C)	George Washington	24.	Flangagan, Jack (E)	Detroit
8.	Wellman, Vere (G)	Wichita	25.	Barron, Jim (T)	Mississippi State & Tulsa
9.	Edmonds, Wayne (G)	Notre Dame	26.	Varaitis, Joe (B)	Penn
10.	Baldacci, Lou (B)	Michigan	27.	Yewcic, Tom (B)	Michigan State
				, (-)	
11.	Choice to Detroit	_	28.	Bush Joe (G)	Notre Dame

Yale

Baylor

Alabama

Pittsburgh

Holy Cross

Pittsburgh

Pittsburgh

Notre Dame

Florida State

Central Oklahoma State

29.

30.

Rd Player

1. 2.

3.

5.

4.

6.

Fagan, Joe (T)

Sweatte, Juel (B)

3 - 5th Overall

Marchibroda, Ted (QB) Johnson, John Henry (B)

Matuszak, Marv (LB)

Colteryann, Lloyd (E) Gaona, Bob (T)

Barton, Tom (G)

_	(-)		25	Cabria Tanana (D)	Alaka
?.	Alderton, John (E)	Maryland	25. 26.	Calvin, Tommy (B) Pearman, Bill (G)	Alabar Tenness
3. 3.	Perry, Lowell (E) Sarnese, Pat (T)	Michigan Temple	27.	Radcliffe, Bob (B)	Wiscons
0.	Holohan, Frank (T)	Tennessee	28.	Hansen, Howie (B)	uc
1.	Choice to Chicago Bears	_	29.	Smith, Fred (E)	Tu
2.	Robertson, Jerry (B)	Kansas	30.	Gruble, John (E)	Tenness
3.	Davis, Leo (E)	Bradley	199	50 - 8th Overall	
4. 5.	Montgomery, Charley (T)	Mississippi			0.1
5. 6.	O'Neill, Bob (E) Zachary, John (B)	Notre Dame Miami (Ohio)	Rd 1.	Player Chandnois, Lynn (B)	Sch Michigan St
7.	Quinn, Reed, (B)	Florida	2.	Stautner, Ernie (T)	Boston Colle
8.	Holben, Carl (T)	Duke	3.	Hughes, George (G)	William & M
9.	Williams, John (B)	Louisville	4.	Choice to Chicago Bears	
0.	Hayley, Will Lee (E)	Auburn	5.	Allen, Lou (T)	Di
1.	Earley, Don (G)	South Carolina	6.	Mattson, Ed (B)	Trinity (Tex
2. 3.	O'Connor, Ed (T) Correll, Ray (G)	Maryland Kentucky	7. 8.	Smith, Truett (B)	Mississippi State & Wyom Penn St
4.	Schneidenbach, Bob (B)	Miami (Fla.)	9.	Rogel, Fran (B) Druen, Max (T)	Tula
5.	Hampel, Vic (E)	Houston	10.	Choice to Chicago Cards	74.0
6.	McLairen, Jack (E)	Bethune-Cookman	11.	Williams, Charley (E)	Sam Houston St
7.	Delaney, Jack (B)	Cincinnati	12.	Choice to Chicago Cards	
8.	Cimini, Joe (T)	Mississippi State	13.	Norton, Negley (T)	Penn St
9.	Massaro, Art (B)	W&J	14.	Kynes, Jim (C)	Flor
٥.	Tepe, Lou (C)	Duke	15.	Russell, Harry (B)	San Jose St
95	i2 - 6th Overall		16. 17.	Barkouskie, Bernie (G) Bodine, Al (B)	Pittsbu Geor
d	Player	School	18.	Powell, Kenneth (E)	North Carol
	Modzelewski, Ed (B)	Maryland	19.	Gaul, Frank (T)	Notre Da
	Tarasovic, George (C)	LSU	20.	DeNoia, Mike (B)	Scran
	Wadiak, Steve (B)	South Carolina	21.	Tomlinson, Dick (G)	Kan
	Gearding, Jack (T)	Xavier	22.	Burak, Stan (B)	George Washing
	Choice to Chicago Bears	_	23. 24.	Kersulis, Walt (E) Weaver, John (G)	Illir Miami (Ol
	Choice to Los Angeles		25.	Numbers, Bob (C)	Leh
	Hipps, Claude (B) Choice to Chicago Bears	Georgia	26.	Vaccaro, Nick (B)	Flor
	Payne, Herky (B)	Tennessee	27.	Kreiser, Elmer (E)	Bloomsburg St
0.	Gilmartin, George (B)	Xavier	28.	Diehl, Jerry (B)	lda
1.	Spinks, Jack (B)	Alcom A & M	29.	DePasqua, Carl (B)	Pittsbu
2.	McFadden, Marv (T)	Michigan State	30.	Hudak, Ed (T)	Notre Da
3.	Flood, Dave (B)	Notre Dame	194	19 - 6th Overall	
4.	Davis, June (G)	Texas			2:1
5. 6.	Pivirotto, Dick (B) Ladygo, Pete (G)	Princeton Maryland	Rd 1.	Player Gage, Bobby (B)	Sch Clems
7.	Smithwick, Pat (E)	St. Norberts	2.	Davis, Harper (B)	Mississippi St
8.	MacDonald, Andy (B)	Cen. Michigan	3.	Walsh, Bill (C)	Notre Da
9.	Kerkorian, Gary (QB)	Stanford	4.	Geri, Joe (B)	Geor
0.	Simeone, Dan (T)	Villanova	5.	Long, Bill (E)	Oklahoma A 8
1.	Babcock, Harry (E)	Georgia	6.	Brightwell, Doug (C)	
2. 3.	Byrne, Bob (B) Pollock, Vic (B)	Montana State Army	7. 8.	Talarico, Bill (B)	Pe
4.	Bestwick, Bob (QB)	Pittsburgh	9.	Brown, George (G) Breenan, Tom (T)	Boston Coll
5.	Robinson, Bill (B)	Lincoln (Mo.)	10.	Hood, Bob (E)	Alaba
6.	Wilson, Bobby (B)	Alabama	11.	Sanders, Al (C)	Mississippi South
7.	Doyle, Skip (B)	Ohio State	12.	Finks, Jimmy (B)	Tu Tu
В.	Hanifan, Jerry (B)	St. Bonaventure	13.	Walston, R.R.(G)	North Texas St
9.	Warriner, Chris (E)	Pittsburgh	14.	Moon, Dave (B)	
۵.	Kissell, Ed (B)	Wake Forest	15.	Sobczak, Ed (E)	Michig
95	1 - 9th Overall		16. 17.	Snell, Denvard (T) Kissell, Veto (B)	Aub Holy Cr
d	Player	School	18.	Shipman, Clint (T)	East Texas St
	Avinger, Clarence (B)	Alabama	19.	McBridge, Jack (E)	F
	Ortmann, Chuck (B)	Michigan	20.	Mann, Ben (G)	Mississi
	Sulima, George (E)	Boston University	21.	Jackura, Joe (C)	Geo
	French, Barry (T)	Purdue	22.	Johnson, Lloyd (B)	West Texas St
	Sampson, Floyd (B)	McMurry	23.	Owens, Jim (E)	Oklaho
	Dodrill, Dale (G)	Colorado A & M	24. 25.	Snowden, Ivan (T) Goff, Bobby (B)	Texas A Texas A t
	Mathews, Ray (B) Minarik, Hank (E)	Clemson MIchigan State		• • • • • • • • • • • • • • • • • • • •	icxus A c
	Schweder, John (G)	Penn	194	l8 - 9th Overall	
٥.	Salata, Paul (E)	Southern California	Rd	Player	Sch
1.	McCutcheon, Joe (G)	Washington & Lee	1.	Edwards, Dan (E)	Geor
2.	Brandt, Jim (B)	St. Thomas (Minn.)	2.	Nuzum, Jerry (B)	New Mexico A 8
3.	Szabo, Bill (T)	Bucknell	3.	Wozniak, John (G)	Alaba
4.	Mizerany, Mike (G)	Alabama	4.	Gasparella, Joe (QB)	Notre Da
5.	Webb, Clay (B) Oberg, Lambert (C)	Kentucky	5.	Luongo, Bill (B)	Pi Namela Tanana Co
6. 7.	Ghelmann, Ted (T)	Trinity (Conn.) William & Mary	6. 7.	Cooper, Jim (C)	North Texas St
r. B.	Field, Pat (B)	Georgia	8.	Ryan, Ed (E) Deranek, Dick (B)	St. Mary's (C Indi
9.	Pavilkowski, Bill (B)	Boston University	9.	Redfield, Paul (T)	Colg
٥.	Donnelly, Tom (T)	Holy Cross	10.	Papach, George (B)	Pur
1.	Cheatham, Ernie (T)	Loyola (Cal.)	11.	Finical, Tom (E)	Prince
	Hendley, Dick (B)	Clemson	12.	Lane, Clayton (T)	New Hampsh
2. 3. 4.	Minor, Joe (E) Alois, Art (C)	John Carroll San Francisco	13.	Mazuca, Dick (G)	Canis

Penn S	Marino, Marchi (T)	27.	Pittsburgh	McPeak, Bill (E)	4.
U	Hansen, Bob (E)	28.	Scranton	Messoline, Frank (B)	5.
Newbo Washing	Graves, Larry (T)	29.	Muhlenburg	Lane, Tom (T)	6.
wasning	Bruce, Gall (E)	30.	Purdue Duke	Barbolak, Pete (T)	.7. .8.
	5 - 2nd Overall	194	Marshall	Folger, Fred (B) Snyder, Charley (T)	9.
Cal			Utah	Stevens, Tally (E)	0.
Sch Flo	Player Duhart, Paul (B)	Rd 1.	Washington & Lee	Norman, Dike [C]	1.
Ohio S	Dugger, Jack (E)	2.	Notre Dame	Simmons, Floyd (B)	2.
Miss	Dellastatious, Bill (B)	3.	Wichita	Hausser, Paul (T)	3.
Flo	Adamas, Roger (C)	4.	SMU	Ramsey, Bob (B)	4.
Duque	Mehelich, Chuck (E)	5.	North Texas State	Whitlow, Felton (T)	5.
Der	Browning, Greg (E)	6.	Georgia Tech	Bowen, Dinky (B)	6.
Duque	Wolak, Mike (B)	7.	Purdue	Gibron, Abe (G)	7.
Purdue & Miss	Hughes, Tom (T)	8.	Michigan	Hilkene, Bruce (T)	8.
Arkan	Pense, Leon (B)	9.	Toledo	Zuchowski, Ted (T)	9.
Tennes	Brandau, Art (C)	10.	Pittsburgh	DeMatteo, Tony (B)	0.
Holy Cr	Ball, Ray (B)	11.		7 - 5th Overall	94
Duque	Basilone, Frank (B)	12.			
Dartmo	Monahan, John (E)	13.	School	Player	d
Duque	Odelli, Mel (B)	14.	Texas	Bechtol, Hub (E)	
Kansas S	Choice to Chicago Bears	15. 16.	Notre Dame	Mastrangelo, John (G)	
Pittsbu	Ungles, Jim (B) Itzel, John (B)	17.	Cornell Northwestern	Wydo, Frank (T)	
Holy Cr	Wizbicki, Alex (B)	18.	Northwestern South Carolina	Aschenbrenner, Frank (B)	
Holy Cross & Dartmo	Landrigan, Jim (T)	19.	UCLA	Meeks, Bryant (C) Shipkey, Jerry (B)	
Villan	Lilienthal, Bill (T)	20.	Wesleyan	Vander Clute, Bert (G)	
Rutg	Price, Art (B)	21.	North Carolina State	Gibson, Paul (E)	
Ű	Malmberg, Don (B)	22.	Wesleyan	Medd, Jack (C)	i.
Aub	Hartwell, Everette (E)	23.	North Carolina	Fitch, Jack (B)	0.
F	Cain, Ed (B)	24.	Miami (Ohio)	Parseghian, Ara (B)	1.
Pittsbu	Carlaccini, Angelo (B)	25.	Penn State	Moore, Bill (T)	2.
Boston Coll	Burns, Ed (B)	26.	Geneva	Bruno, Larry (B)	3.
D	Stough, Glen (T)	27.	Clemson	Jenkins, Ralph (C)	4.
Oklahoma A	Marsh, Jim (T)	28.	Cincinnati	Nickel, Elbie (E)	5.
Buck	Grant, Ralph (B)	29.	Holy Cross	Cregar, Bill (C)	6.
St. Vinc	Kondria, John (T)	30.	North Dakota State	Mulready, Jerry (B)	.7.
	4 - 10th Overall	194	Kansas Wesleyan	Smith, Warren (T)	.8.
			Vanderbilt TCU	Hamilton, Fred (T)	9.
Sch	Player	Rd	Vanderbilt	Taylor, Fred (E) Bushmaier, Binks (B)	1.
St. Mary's (C	Podesto, Johnny (B)	1. 2.	Otterbein	Davis, Paul (B)	2.
D	Odell, Bob (B) Gantt, Bob (E)	3.	Pitt & Nevada	Kalminar, Tommy (B)	3.
Santa Clara & College of Pag	McCaffray, Art (T)	4.	Baldwin-Wallace	Mohr, Don (E)	4.
Wake Fo	Owen, George (G)	5.	Dartmouth	Young, Art (G)	5.
Bro	Savage, Dan (B)	6.	William & Mary	Sazio, Ralph (T)	6.
Santa C	Freitas, Jesse (B)	7.	Army	Pitzer, Dick (E)	7.
Holy Cr	Titus, George (C)	8.	Delaware	Stalloni, Tom (T)	8.
St. Fran	Stofko, Ed (B)	9.	Northwestern	DiFrancesca, Vince (G)	9.
Duque	Jansante, Val (E)	10.	Western Reserve	Lahr, Warren (B)	0.
Tu	Buda, Carl (G)	11.		6 - 3rd Overall	0/1
Tu	Gray, Sam (E)	12.			
William & M	Longacre, Bob (B)	13.	School	Player	d
Muhlent	Zetty, Les (E)	14.	Army	Blanchard, Doc (B)	
Tennes	Myers, Jim (G)	15.	Duke	Clark, George (B)	
Duque Michigan S	Gottlieb, Joe (B)	16.	Baylor & San Francisco	Rowe, Harmond (B)	
Michigan St	Davis, Hugh (B)	17.	Penn State	Tepsic, Joe (B)	
Villan Tem	Sullivan, Bill (E) Woodside, Jimmy (C)	18. 19.	Utah State	Seiferling, Jack (B)	
P.	Miller, Bill (B)	20.	Clemson Minnesota	Woods, Marion (G) Reinbardt Tom (T)	
Holy Cr	Lawson, Bob (E)	21.	Minnesota Michigan	Reinhardt, Tom (T) Ponsetto, Joe (B)	
Presbyte	Caver, Hank (B)	22.	Penn	Evans, Bob (B)	
Michigan S	Carter, Paul (T)	23.	Central Iowa	Bonwell, Mel (B)	O.
Muhlent	Holben, Dick (T)	24.	William & Mary	Holloway, Doc (G)	1.
Iowa S	Tippee, Howard (B)	25.	Catawba	Owen, Carroll (B)	2.
F	Malmberg, Charley (T)	26.	New Mexico	Poppin, George (T)	3.
Notre Da	Ashbaugh, Russ (B)	27.	Mississippi	McCain, Bob (E)	4.
Miami (F	Petroski, Pat (G)	28.	Oklahoma	Tallchief, Tom (T)	5.
	Tosti, Joe (E)	29.	Youngstown & Georgia	Perl, Al (B)	6.
Scrar		30.	West Virginia	Lopez, Russ (C)	7.
Scrar Wiscor	Seelinger, Len (B)			Carrican Charles (C)	8.
ME	•	10/	Wake Forest	Garrison, Charles (G)	
Wiscon	3 - 7th Overall		Temple	Cloud, Bill (T)	
ME	3 - 7th Overall Player	194 Rd	Temple Penn State	Cloud, Bill (T) Garbinski, Mike, (B)	0.
Wiscor Sch Minnes	3 - 7th Overall Player Daley, Bill (B)	Rd 1.	Temple Penn State Lafayette	Cloud, Bill (T) Garbinski, Mike, (B) Loiacano, Charley (C)	0. 1.
Wiscor Sch Minnes Ba	3 - 7th Overall Player Daley, Bill (B) Russell, Jack (E)	Rd 1. 2.	Temple Penn State Lafayette Pittsburgh	Cloud, Bill (T) Garbinski, Mike, (B) Loiacano, Charley (C) Johnson, George (T)	0. 1. 2.
Wiscor Sch Minnes Ba Boston Coll	3 - 7th Overall Player Daley, Bill (B) Russell, Jack (E) Connolly, Harry (B)	Rd 1. 2. 3.	Temple Penn State Lafayette Pittsburgh Duke	Cloud, Bill [T] Garbinski, Mike, [B] Loiacano, Charley (C) Johnson, George (T) Leitheiser, Bill (G)	.9. !0. !1. !2.
Wiscor Sch Minnes Ba Boston Coll South Caro	3 - 7th Overall Player Daley, Bill (B) Russell, Jack (E) Connolly, Harry (B) Sossamon, Lou (C)	Rd 1. 2. 3. 4.	Temple Penn State Lafayette Pittsburgh Duke Florida	Cloud, Bill (T) Garbinski, Mike, [B] Loiacano, Charley (C) Johnson, George (T) Leitheiser, Bill (G) Adams, Roger (C)	10. 11. 12. 13.
Wiscor Sch Minnes Ba Boston Coll	3 - 7th Overall Player Daley, Bill (B) Russell, Jack (E) Connolly, Harry (B)	Rd 1. 2. 3.	Temple Penn State Lafayette Pittsburgh Duke	Cloud, Bill [T] Garbinski, Mike, [B] Loiacano, Charley (C) Johnson, George (T) Leitheiser, Bill (G)	0. 1. 2.

8.	Dwelle, Dick (B)	Rice	9.	Boisseau, Dick (T)	Washington & Lee
9.	Wukits, AI (C)	Duquesne	10.	Shu, Paul (B)	VMI
10.	Repko, Joe (T)	Boston College	11.	Cox, Cary (C)	Alabama
11.	Boltrek, Pete (T)	North Carolina State	12.	Pirro, Rocco (B)	Catholic
12.	Shiekman, Mort (G)	Penn	13.	Noppenberg, John (B)	Miami (Fla.)
13.	Crain, Milt (B)	Baylor	14.	Stublar, Nick (T)	Santa Clara
14.	Kielbasa, Max (B)	Duquesne	15.	McCarthy, Ray (B)	Santa Clara
15.	Skorich, Nick (G)	Cincinnati	16.	Gajecki, Leon (C)	Penn State
16.	Field, Jackie (B)	Texas	17. 18.	Sullivan, Mike (E)	North Carolina State
17.	Bucek, Felix (G)	Texas A & M		Daly, Seaton (T)	Gonzaga
18. 19.	Welsh, Johnny (B)	Penn St.Mary's (Cal.)	19. 20.	Harvey, Thad (T) Katzenstein, Marvin (T)	Notre Dame Colorado Mines
20.	Compagno, Tony (B) Zapalac, Willie (B)	Texas A & M	20.	Katzeristeili, Marvili (1)	Colorado Milles
21.	Bain, George (T)	Oregon State	193	39 - 2nd Overall	
22.	Wynne, Clay (T)	Arkansas	Rd		School
23.	Cibulas, Joe (T)	Duquesne	1.	Player Choice to Chicago Bears	SCHOOL
24.	Yambrick, Bill (C)	Western Michigan	2.	Choice to Brooklyn	=
25.	Freeman, Jack (G)	Texas	3.	Patterson, Bill (B)	Baylor
26.	Goode, Joe (B)	Duquesne	4.	McCullough, Hugh (B)	Oklahoma
27.	Durishan, Jack (T)	Pittsburgh	5.	Wheeler, Ernie (B)	North Dakota State
28.	Lobpries, Fritz (G)	Texas	6.	Boyd, Sam (E)	Baylor
29.	Jones, Art (B)	Haverford	7.	Palumbo, Eddie (B)	Detroit
30.	Ruman, Bob (B)	Arizona	8.	Nelson, Ole (E)	Michigan State
10/	10. 1-+ 0		9.	Petro, Steve [G]	Pittsburgh
194	2 - 1st Overall		10.	Lee, Jack (B)	Carnegie Tech
Rd	Player	School	11.	Tomasetti, Lou (B)	Bucknell
1.	Dudley, Bill (B)	Virginia	12.	Cochran, Denny (B)	St. Louis
2.	Martin, Vern (B)	Texas	13.	Hoffman, Fabian (E)	Pittsburgh
3.	Casanega, Ken(B)	Santa Clara	14.	Clary, Ed (B)	South Carolina
4.	Kutner, Mal (E)	Texas	15.	Tosi, John (C)	Niagara
5.	Sandig, Curt (B)	St.Mary's (Tex.)	16.	Lezouski, Al (G)	Pittsburgh
6.	Greene, Charley (T)	Tulsa	17.	Longhi, Ed (C)	Notre Dame
7.	Butler, Johnny (B)	Tennessee	18.	Shrik, Dave (E)	Kansas
8.	Spendlove, Floyd (T)	Utah	19.	Peters, Frank (E)	Washington
9.	Chase, Rayburn (B)	Missouri	20.	Sheldrake, Tom (E)	Washington
10.	Steele, Ernie (B)	Washington	193	38 - 4th Overall	
11.	Wood, Thornley (B)	Columbia	13.		
12.	Roach, Bill (E)	TCU	Rd	Player	School
13.	Holt, Wayne (G)	Tulsa	1a.	White, Byron (B)	Colorado
14.	Mosher, Clure (C)	Louisville	1b.	Filchock, Frankie (B)	Indiana
15.	Law, Hubbard (B)	Sam Houston	2a.	Choice to New York	_
16.	Tomasic, Andy (B)	Temple	2b.	Choice to Detroit	_
17.	Chamberlain, Garth (T)	Brigham Young	3.	Midler, Lou (T)	Minnesota
18.	Rokisky, John (E)	Duquesne	4.	Platukis, George (E)	Duquesne
19. 20.	Jenkins, Ray (B)	Colorado Wake Forest	5.	King, Ray (E)	Minnesota
20.	Kapriva, Frank (G)	wake Forest	6.	Burnette, Tom (B)	North Carolina
194	1 - 3rd Overall		7.	McDonough, Paul (E)	Utah
			8.	McCarty, Pat (C)	Notre Dame
Rd	Player	School	9. 10.	Choice to Cleveland Choice to Chicago Cards	_
1.	Gladchuk, Chet (C)	Boston College	10.	Choice to Chicago Caras	
2.	Knolla, Johnny (B)	Creighton	193	37 - 5th Overall	
3. 4.	Ringgold, Jim (B)	Wake Forest			
5.	Sears, Vic (T) Suffridge, Bob (G)	Oregon State Tennessee	Rd	Player	School
6.	Robert, Jim (C)	Marshall	1.	Basrak, Mike (C)	Duquesne
7.	Elrod, Ervin (E)	Mississippi State	2.	Finley, Bob (B)	SMU
8.	Fritz, Ralph (G)	Michigan	3. 4.	Breeden, Bill (E) Hewes, Bo (B)	Oklahoma Oklahoma
9.	Uremovich, Emil (T)	Indiana	5.	Frye, Jack (B)	Missouri
10.	Severin, Paul (E)	North Carolina	6.	Roach, Walt (E)	TCU
11.	Cotton, Russ (B)	Texas Mines	7.	Haines, Byron (E)	Washington
12.	Goree, J.W. (G)	LSU	8.	Kordick, Marty (G)	St. Mary's (Cal.)
13.	Eibner, John (T)	Kentucky	9.	Patanelli, Matt (E)	Michigan
14.	McAfee, Wes (B)	Duke	10.	Nevers, Stan (T)	Kentucky
15.	Fox, Terry (B)	Miami (Fla.)			
16.	Cornwall, Bill (T)	Furman	193	36 - 3rd Overall	
17.	Kerr, George (G)	Boston College	Rd	Player	School
18.	Bjorcklund, Bob (E)	Minnesota	1.	Shakespeare, Bill (B)	Notre Dame
19.	Castiglia, Jim (B)	Georgetown	2.	Barnum, Len (B)	West Virginia Wesleyan
20.	Landsberg, Mort (B)	Cornell	3.	Grayson, Bobby (B)	Stanford
10/	N - 3rd Overall		4.	Spain, Truman(T)	SMU
	0 - 3rd Overall		5.	Sandefur, Wayne (B)	Purdue
Rd	Player	School	6.	Orr, Maurice (T)	SMU
1.	Eakin, Kay (B)	Arkansas	7.	Peters, Marty (E)	Notre Dame
2.	Wenzel, Ralph (E)	Tulane	8.	Karpowich, Ed (T)	Catholic
3.	Kiick, George (B)	Bucknell	9.	Meglen, Joe (B)	Georgetown
4.	Ivy, Frank (E)	Oklahoma			-
5.	Goff, Clark (T)	Florida			
6.	Bykowski, Frank (G)	Purdue			
7.	Cignetti, Pete (B)	Boston College			
8.	Nery, Carl (G)	Duquesne			



Steelers All-Time Service MOST SEASONS

WUSI SEASUNS

15 Mike Webster (1974-88)

14 Hines Ward (1998-11)
Donnie Shell (1974-87)

John Stallworth (1974-87)

Larry Brown (1971-84) Mel Blount (1970-83)

Terry Bradshaw (1970-83)

Ernie Stautner (1950-63)

13 Aaron Smith (1999-11)

Dermontti Dawson (1988-00) Gary Anderson (1982-94)

Tunch Ilkin (1980-92)

Jon Kolb (1969-81)

L.C. Greenwood (1969-81)

Joe Greene (1969-81) Sam Davis (1967-79) Ray Mansfield (1964-76)

MOST GAMES

220 Mike Webster (1974-88)

217 Hines Ward (1998-11)

201 Donnie Shell (1974-87)

200 Mel Blount (1970-83) 197 Gary Anderson (1982-94)

184 Dermontti Dawson (1988-00)

183 Deshea Townsend (1998-09)

182 Ray Mansfield (1964-76)

181 Joe Greene (1969-81) 179 David Little (1981-92)

MOST CONSECUTIVE GAMES PLAYED

182 Ray Mansfield (1964-76)

177 Mike Webster (1974-85)

170 Dermontti Dawson (1988-99)

Steelers All-Time Scoring

MOST TOTAL POINTS

CAREER

1,343 Gary Anderson (1982-94), 416 PATs, 309 FGs

919 Jeff Reed (2002-10), 307 PATs, 204 FGs

731 Roy Gerela (1971-78), 293 PATs, 146 FGs

600 Franco Harris (1972-83), 100 TDs

526 Hines Ward (1998-11), 86 TDs, 5 2-PTs

SEASON

141 Norm Johnson (1995), 39 PATs, 34 FGs

139 Gary Anderson (1985), 40 PATs, 33 FGs

129 Shaun Suisham (2013), 39 PATs, 30 FGs

124 Jeff Reed (2004), 40 PATs, 28 FGs

124 Kris Brown (2001) 34 PATs, 30 FGs

123 Roy Gerela (1973), 36 PATs, 29 FGs

122 Jeff Reed (2009), 41 PATs, 27 FGs

119 Gary Anderson (1983), 38 PATs, 27 FGs Roy Gerela (1972), 35 PATs, 28 FGs

118 Shaun Suisham (2012), 34 PATs, 28 FGs

Gary Anderson (1988), 34 PATs, 28 FGs 117 Jeff Reed (2008), 36 PATs, 27 FGs Jeff Reed (2005), 45 PATs, 24 FGs

Gary Anderson (1984), 45 PATs, 24 FGs

24 Roy Jefferson (11/3/68 at Atlanta), 4 TDs

Ray Mathews (10/17/54 vs. Cleveland), 4 TDs

22 Charles Johnson (11/1/98 vs. Tennessee), 3TDs, 2 2-PTs

MOST TOUCHDOWNS

CAREER

100 Franco Harris (1972-83)

86 Hines Ward (1998-11)

80 Jerome Bettis (1996-05)

53 Lynn Swann (1974-82)

45 Lynn Swann (1974-82)

46 Louis Lipps (1984-91)

43 Ray Mathews (1951-59)

42 Buddy Dial (1959-63)

O Heath Miller (2005-13)(TE)

Kordell Stewart (1995-02)

7 Elbie Nickel (1947-57) (TE)

SEASON:

16 Willie Parker (2006)

15 Louis Lipps (1985)

14 Franco Harris (1976)

Rashard Mendenhall (2010)
 Jerome Bettis (2004)

12 Hines Ward (2002) Franco Harris (1979)

> Roy Jefferson (1968) Buddy Dial (1961)

GAME:

4 Roy Jefferson (11/3/68 at Atlanta)

Ray Mathews (10/17/54 vs. Cleveland)

3 Jerricho Cotchery (11/3/13 at New England)

Mewelde Moore (10/19/08 at Cincinnati)
Willie Parker (9/7/08 vs. Houston)

Hines Ward (10/22/06 at Atlanta)

Jerome Bettis (1/1/06 vs. Detroit)

Jerome Bettis (9/12/04 vs. Oakland)

Richard Huntley (9/12/99 at Cleveland)
Charles Johnson (11/1/98 vs. Tennessee

Charles Johnson (11/1/98 vs. Tennessee) Yancey Thigpen (12/7/97 vs. Denver)

Jerome Bettis (11/30/97 at Arizona) (OT)

Bam Morris (11/19/95 at Cincinnati)

Erric Pegram (11/5/95 at Chicago)

Barry Foster (9/27/93 at Atlanta)

Merril Hoge (10/29/90 vs. L.A. Rams)

Eric Green (10/14/90 at Denver)

Merril Hoge (11/26/89 at Miami)

Walter Abercrombie (12/13/86 at N.Y. Jets) Weegie Thompson (11/2/86 vs. Green Bay)

Louis Lipps (9/8/85 vs. Indianapolis)

John Stallworth (11/25/84 vs. San Diego)

John Stallworth [11/4/84 vs. Houston]

Jim Smith [9/28/80 vs. Chicago]

Jim Smith (9/28/80 vs. Chicago)

Franco Harris (11/25/79 vs. Cleveland)

Rocky Bleier (12/5/76 vs. Tampa Bay)

Steve Davis (9/22/74 at Denver)

Franco Harris (10/29/72 at Buffalo)

Earl Gros (12/21/69 vs. New Orleans)

John Henry Johnson (10/10/64 at Cleveland)

Buddy Dial (10/27/63 vs. Dallas)

MOST FIELD GOALS

309 Gary Anderson (1982-94)

204 Jeff Reed (2002-10)

146 Roy Gerela (1971-78)

105 Norm Johnson (1995-98)

95 Shaun Suisham (2010-13)

34 Norm Johnson (1995)

33 Gary Anderson (1985)

30 Shaun Suisham (2013)

SEAS	ST FIELD GOALS (Continued) ON:	SEASON (Min. 15 Att.): 93.8 Shaun Suisham (2013) (30-32)	
30	Kris Brown (2001)	93.3 Shaun Suisham (2010) (14-15)	
29	Roy Gerela (1973)	Gary Anderson (1993) (28-30)	
28	Shaun Suisham (2012)	92.0 Jeff Reed (2007) (23-25)	
	Jeff Reed (2004)	90.3 Shaun Suisham (2012) (28-31)	
	Gary Anderson (1993)	89.5 Jeff Reed (2002) (17-19)	
	Gary Anderson (1992)	88.0 Norm Johnson (1997) (22-25)	
	Gary Anderson (1988)	MOST CONSECUTIVE FIELD GOALS MADE	
	Roy Gerela (1972)	22 Jeff Reed (2004-05)	
AME 6	Jeff Reed (12/1/02 vs. Jacksonville)	19 Gary Anderson (1994)	
U	Gary Anderson (12/23/88 vs. Denver)	18 Jeff Reed (2007-08)	
,,,,,	ST FIELD GOAL ATTEMPTS	MOST EXTRA POINTS	
ARE		CAREER: 416 Gary Anderson (1982-94)	
	Gary Anderson (1982-94)	307 Jeff Reed (2002-10)	
	Jeff Reed (2002-10)	293 Roy Gerela (1971-78)	
	Roy Gerela (1971-78)	137 Norm Johnson (1995-98)	
	Norm Johnson (1995-98)	128 Shaun Suisham (2010-13)	
.09	Shaun Suisham (2010-13)	SEASON:	
	Lou Michaels (1961-63)	50 Matt Bahr (1979)	
EAS		45 Jeff Reed (2005)	
14	Kris Brown (2001)	Gary Anderson (1984)	
43	Roy Gerela (1973)	44 Jeff Reed (2007)	
42	3	Roy Gerela (1978, 1975)	
41	Lou Michaels (1962) Norm Johnson (1995)	41 Jeff Reed (2009)	
+1	Roy Gerela (1972)	Jeff Reed (2006)	
	Lou Michaels (1963)	40 Jeff Reed (2004) Norm Johnson (1997)	
AME		Gary Anderson (1985)	
8		Roy Gerela (1976)	
	GEST FIELD GOALS(50-PLUS YARDS)	GAME:	
55	Kris Brown (10/14/01 at Kansas City)	8 Gary Kerkorian (11/30/52 vs. N.Y. Giants)	
-	Gary Anderson (11/25/84 vs. San Diego)	MOST EXTRA POINT ATTEMPTS	
54	Gary Anderson (12/8/91 at Houston)	CAREER:	
53	Jeff Reed (11/8/10 at Cincinnati)	420 Gary Anderson (1982-94)	
	Jeff Reed (9/21/08 at Philadelphia)	310 Jeff Reed (2002-10)	
	Gary Anderson (10/21/84 at Indianapolis)	306 Roy Gerela (1971-78)	
52	Shaun Suisham (10/11/12 at Tennessee)	SEASON:	
	Jeff Reed (9/12/10 vs. Atlanta)	52 Matt Bahr (1979)	
	Kris Brown (9/30/01 at Buffalo)	GAME:	
	Kris Brown (11/12/00 vs. Philadelphia) Norm Johnson (11/9/97 at Baltimore)	8 Gary Kerkorian (11/30/52 vs. N.Y. Giants)	
	Gary Anderson (11/13/88 vs. Philadelphia)	MOST CONSECUTIVE EXTRA POINTS MADE	
	Gary Anderson (11/22/87 at Cincinnati)	CAREER:	
	Gary Anderson (11/17/85 at Houston)	202 Gary Anderson (began 9/11/83 at Green Bay to 12/4/88 at H	
51	Shaun Suisham (12/19/11 at San Francisco)	189 Jeff Reed (began 12/28/03 at Baltimore to 11/3/08 at Wasl	_
	Jeff Reed (10/17/04 at Dallas)	137 Norm Johnson (began 9/3/95 vs. Detroit to 12/20/98 vs. Cin	ICIIIIId
	Jeff Reed (9/26/04 at Miami)	Steelers All-Time Rushing	
	Jeff Reed (9/14/03 at Kansas City)		_
	Kris Brown (10/25/99 vs. Atlanta)	MOST YARDS RUSHING	
50	Jeff Reed (12/3/06 vs. Tampa Bay)	CAREER: 1. Franco Harris (1972-83)	11 05
	Jeff Reed (12/1/02 at Jacksonville)	`. '.	11,95 10,57
	Norm Johnson (11/19/95 at Cincinnati)	3. Willie Parker (2004-09)	5,37
	Gary Anderson (11/6/94 at Houston)	4. John Henry Johnson (1960-65)	4,38
	Gary Anderson (9/13/87 vs. San Francisco) Lou Michaels (9/15/63 at Philadelphia)	5. Frank Pollard (1980-88)	3,98
	•	6. Dick Hoak (1961-70)	3,96
	HEST FIELD GOAL PERCENTAGE ER (Min. 45 Att.):	7. Barry Foster (1990-94)	3,94
	Shaun Suisham (2010-13) (95-109)	8. Rocky Bleier (1968, 1970-80)	3,86
	Norm Johnson (1995-98) (105-127)	9. Rashard Mendenhall (2008-12)	3,54
	Jeff Reed (2002-10) (204-249)	10. Walter Abercrombie (1982-87)	3,34
	Gary Anderson (1982-94) (309-395)	SEASON:	
	Kris Brown (1999-01) (80-103)	1. Barry Foster (1992)	1,69
	Roy Gerela (1971-78) (146-227)	2. Jerome Bettis (1997)	1,66
		 Willie Parker (2006) Jerome Bettis (1996) 	1,49
		4 JEROME RETTIS LIMMNI	

STEELERS All-Time Individual Leaders

MO	ST YARDS RUSHING (Continued)		MOST RUSHING TOUCHDOWNS	
SEAS			CAREER:	
5.	Jerome Bettis (2000)	1,341	1. Franco Harris (1972-83)	91
6.	Willie Parker (2007)	1,316	2. Jerome Bettis (1996-05)	78
7.	Rashard Mendenhall (2010)	1,273		35
8.	Franco Harris (1975)	1,246	4. Terry Bradshaw (1970-83)	32
9.	Willie Parker (2005)	1,202		29
10.	Franco Harris (1979)	1,186	6. Barry Foster (1990-94)	26
GAME		000	John Henry Johnson (1960-65)	26
1.	Willie Parker (12/7/06 vs. Cleveland)	223	8. Dick Hoak (1961-70)	25
2.	John Fuqua (12/20/70 at Philadelphia)	218	9. Willie Parker (2004-09)	24
3.	Willie Parker (11/12/06 vs. New Orleans)	213		23
4.	John Henry Johnson (10/10/64 at Cleveland)	200	SEASON:	1.1
5.	Barry Foster (9/13/92 vs. N.Y. Jets)	190	Franco Harris (1976) Rashard Mendenhall (2010)	14
6.	John Henry Johnson (12/11/60 vs. Philadelphia)	182	` ,	13
7.	Barry Foster (9/18/94 vs. Indianapolis)	179 179	Willie Parker (2006) Jerome Bettis (2004)	13
9.	Franco Harris (11/20/77 vs. Dallas) Barry Foster (11/22/92 vs. Indianapolis)	168	. ,	13
10.	Dick Hoak (10/20/68 vs. New Orleans)	166	5. Kordell Stewart (1997)	11
		100	Jerome Bettis (1996) Barry Foster (1992)	11
	ST 100-YARD RUSHING GAMES		Franco Harris (1979)	
CARE		F0	Franco Harris (1977)	11
1.	Jerome Bettis (1996-05)	50	1 :	
2.	Franco Harris (1972-83)	48	10. Franco Harris (1975) Franco Harris (1972)	10
3.	Willie Parker (2004-09)	25	, ,	10
4.	Barry Foster (1990-94)	20	GAME: 1. Willie Parker (9/7/08 vs. Houston)	3
5.	John Henry Johnson (1960-65)	15	Jerome Bettis (1/1/06 vs. Detroit)	3
SEAS		12	` ,	
1.	Barry Foster (1992)	12	Jerome Bettis (9/12/04 vs. 0akland) Jerome Bettis (11/30/97 at Arizona)	3
2.	Jerome Bettis (1997)	10 10	·	
4	Jerome Bettis (1996)		,	3
4.	Willie Parker (2007) Willie Parker (2006)	8	Barry Foster (9/27/93 at Atlanta) Merril Hoge (11/26/89 at Miami)	3
5.	Jerome Bettis (2000)	7	• •	3
	Franco Harris (1972)	7	Rocky Bleier (12/5/76 at Tampa Bay) Earl Gros (12/21/69 at New Orleans)	3
		r	John Henry Johnson (10/10/64 at Cleveland)	3
	ST RUSHING ATTEMPTS		-	3
CARE		2.004	HIGHEST RUSHING AVERAGE	
1.	Franco Harris (1972-83)	2,881	CAREER (Min. 1,500 Yards):	F 2
2.	Jerome Bettis (1996-05)	2,683	1. Kordell Stewart (1995-02)	5.2
3. 4.	Willie Parker (2004-09) Dick Hoak (1961-70)	1,253		5.1
5.	John Henry Johnson (1960-65)	1,132 1,006	3. John Henry Johnson (1960-65)	4.4
6.	Frank Pollard (1980-88)	953	4. Willie Parker (2004-09)	4.3
7.	Rocky Bleier (1968, 1970-80)	928	Barry Foster (1990-94)	4.3
8.	Barry Foster (1990-94)	915	6. Frank Pollard (1980-88)	4.2
9.	Fran Rogel (1950-57)	900	Sidney Thornton (1977-82)	4.2
10.	Rashard Mendenhall (2008-12)	864	John Fuqua (1970-76)	4.2
SEAS			Rocky Bleier (1968, 1970-80) 10. Rashard Mendenhall (2008-12)	4.2
1.	Barry Foster (1992)	390		4.1
2.	Jerome Bettis (1997)	375	Earnest Jackson (1986-88)	4.1
3.	Jerome Bettis (2000)	355	Franco Harris (1972-83) Bill Dudley (1942-46)	4.1
4.	Willie Parker (2006)	337	• • •	4.1
5.	Rashard Mendenhall (2010)	324	SEASON (Min. 115 Att.):	E C
6.	Willie Parker (2007)	321	 Franco Harris (1972) John Henry Johnson (1960) 	5.6 5.3
7.	Jerome Bettis (1996)	320	3. Johnny Clement (1947)	5.3
8.	Jerome Bettis (1998)	316	4. Sidney Thornton (1979)	5.2
9.	Franco Harris (1978)	310	Frenchy Fuqua (1970)	5.0
10.	Franco Harris (1977)	300		
GAME			6. Dick Hoak (1968) 7. Jerome Bettis (2001)	4.9
1.	Franco Harris (10/17/76 vs. Cincinnati)	41	Franco Harris (1975)	4.8
2.	Willie Parker (12/31/06 at Cincinnati)	37	9. Willie Parker (2005)	4.7
	Amos Zereoue (11/10/02 vs. Atlanta)	37	Rocky Bleier (1976)	4.7
4.	Rashard Mendenhall (11/28/10 at Buffalo)	36	ookg biolet (251 0)	4.1
	Jerome Bettis (12/18/04 at N.Y. Giants)	36		
	Jerome Bettis (11/30/97 at Arizona)	36		
7.	Rocky Bleier (10/26/75 at Green Bay)	35		
8.	Jerome Bettis (11/9/98 vs. Green Bay)	34		
	Jerome Bettis (10/19/97 at Cincinnati)	34		
	John Henry Johnson (11/17/63 at Washington)	34		

St	eelers All-Time Yards from Scrimmage		5.	Kordell Stewart (1995-02)	
				Bubby Brister (1986-92)	
	AL YARDS FROM SCRIMMAGE			Mark Malone (1980-87)	
ARE		44224		Jim Finks (1949-55)	
1.	Franco Harris (1972-83)	14,234	9.	Mike Tomczak (1993-99)	
2.	Hines Ward (1998-11) Jerome Bettis (1996-05)	12,511	SEAS		
3. 4.	John Stallworth (1974-87)	11,377 8,834	1.	Ben Roethlisberger (2013)	
4. 5.	Louis Lipps (1984-91)	6,406		Ben Roethlisberger (2011)	
5. 6.	Willie Parker (2004-09)	6,075	4	Ben Roethlisberger (2009)	
7.	Lynn Swann (1974-82)	5,534	4.	Tommy Maddox (2003)	
8.	Dick Hoak (1961-70)	5,417	6.	Neil O'Donnell (1995) Ben Roethlisberger (2012)	
9.	Heath Miller (2005-13) (TE)	5,279	0.	Ben Roethlisberger (2010)	
0.	John Henry Johnson (1960-65)	5,195		Ben Roethlisberger (2008)	
EAS		-,		Terry Bradshaw (1979)	
1.	Barry Foster (1992)	2,034	10.	Ben Roethlisberger (2006)	
2.	Jerome Bettis (1997)	1,775	_0.	Kordell Stewart (1997)	
3.	Willie Parker (2006)	1,716		Bubby Brister (1988)	
4.	Jerome Bettis (1996)	1,553	1/10	ST PASSING ATTEMPTS	
5.	Antonio Brown (2013)	1,503	CARE		
6.	Willie Parker (2007)	1,480	1.	Ben Roethlisbeger (2004-13)	4,3
7.	Franco Harris (1979)	1,477	2.	Terry Bradshaw (1970-83)	3,9
3.	Hines Ward (2002)	1,471	3.	Kordell Stewart (1995-02)	2,1
9.	Franco Harris (1975)	1,460	4.	Neil O'Donnell (1990-95)	1,8
٦.	Rashard Mendenhall (2010)	1,440	5.	Bubby Brister (1986-92)	1,4
_			6.	Jim Finks (1949-55)	1,3
5t	eelers All-Time Passing		7.	Mark Malone (1980-87)	1,3
10	ST YARDS PASSING		8.	Bobby Layne (1958-62)	1,1
RE			9.	Tommy Maddox (2001-05)	1,0
۱.	Ben Roethlisberger (2004-13)	34,105	10.	Mike Tomczak (1993-99)	9
2.	Terry Bradshaw (1970-83)	27,989	SEAS		
3.	Kordell Stewart (1995-02)	13,328	1.	Ben Roethlisberger (2013)	5
4.	Neil O'Donnell (1990-95)	12,867	2.	Tommy Maddox (2003)	5
5.	Bubby Brister (1986-92)	10,104	3.	Ben Roethlisberger (2011)	5
6.	Bobby Layne (1958-62)	9,030	4.	Ben Roethlisberger (2009)	5
7.	Jim Finks (1949-55)	8,622	5.	Neil O'Donnell (1993)	4
В.	Mark Malone (1980-87)	8,582	6.	Terry Bradshaw (1979)	4
9.	Tommy Maddox (2001-05)	7,139	7.	Ben Roethlisberger (2008)	4
٥.	Mike Tomczak (1993-99)	6,649		Ben Roethlisberger (2006)	4
AS	DN:		9.	Kordell Stewart (1998)	4
L.	Ben Roethlisberger (2009)	4,328	10.	Ben Roethlisberger (2012)	4
2.	Ben Roethlisberger (2013)	4,261	GAMI	E:	
3.	Ben Roethlisberger (2011)	4,077	1.	Tommy Maddox (12/8/02 vs. Houston)	
1.	Terry Bradshaw (1979)	3,724	2.	Neil O'Donnell (12/24/95 at Green Bay)	
5.	Ben Roethlisberger (2006)	3,513	3.	Ben Roethlisberger (11/5/06 vs. Denver)	
ŝ.	Tommy Maddox (2003)	3,414	4.	Neil O'Donnell (11/5/95 at Chicago)	
7.	Terry Bradshaw (1980)	3,339		Neil O'Donnell (10/19/95 vs. Cincinnati)	
3.	Ben Roethlisberger (2008)	3,301	6.	Ben Roethlisberger (9/29/13 at Minnesota)	
3.	Ben Roethlisberger (2012)	3,265	7.	Ben Roethlisberger (10/30/11 vs. New England)	
0.	Neil O'Donnell (1993)	3,208		Joe Gilliam (9/22/74 at Denver)	
AME			9.	Ben Roethlisberger (9/23/12 at Oakland)	
1.	Ben Roethlisberger (12/20/09 vs. Green Ba			Ben Roethlisberger (11/14/10 vs. New England)	
2.	Tommy Maddox (11/10/02 vs. Atlanta)	473		Bobby Layne (12/13/58 vs. Chicago Cards)	
3.	Ben Roethlisberger (11/5/06 vs. Denver)	433		Jim Finks (11/5/55 at Chicago Cards)	
l. -	Ben Roethlisberger (10/18/09 vs. Cleveland			ST PASSES COMPLETED	
•	Bobby Layne (12/13/58 vs. Chicago Cards)	409	CARE		
j.	Ben Roethlisberger (9/22/13 vs. Chicago)	406	1.	Ben Roethlisberger (2004-13)	2,7
7.	Ben Roethlisberger (11/3/13 at New Englander		2.	Terry Bradshaw (1970-83)	2,0
3. 1	Ben Roethlisberger (11/22/09 vs. Kansas C		3.	Kordell Stewart (1995-02)	1,1
). 1	Ben Roethlisberger (11/14/10 vs. New Engla		4.	Neil O'Donnell (1990-95)	1,0
D.	Ben Roethlisberger (12/4/05 vs. Cincinnati)	386	5.	Bubby Brister (1986-92)	7
	ST 300-YARD PASSING GAMES		6.	Mark Malone (1980-87)	6
RE			7.	Jim Finks (1949-55)	6
1.	Ben Roethlisberger (2004-13)	28	8.	Tommy Maddox (2001-05)	6
	Tommy Maddox (2001-05)	6	9.	Bobby Layne (1958-62)	5
2.	Neil O'Donnell (1990-95)	6	10.	Mike Tomczak (1993-99)	5

EASC 1. 2. 3. 4. 5. 6. 7. 8. 9.	Ben Roethlisberger (2013) Ben Roethlisberger (2009) Ben Roethlisberger (2011) Tommy Maddox (2003)	375 337	5.	Neil O'Donnell (21-25, 9/19/93 vs. Cincinnati) Ben Roethlisberger (18-21, 10/7/07 vs. Seattle) Mark Malone (18-22, 11/25/84 vs. San Diego)	81.89
3. 4. 5. 6. 7. 8. 9.	Ben Roethlisberger (2009) Ben Roethlisberger (2011) Tommy Maddox (2003)			Mark Malone (18-22, 11/25/84 vs. San Diego)	
4. 5. 6. 7. 8. 9.	Tommy Maddox (2003)	224		Mark Malone (10-22, 11/25/04 vs. 5an biego)	81.8
5. 6. 7. 8. 9.		324	7.	Mike Tomczak (22-27, 10/27/96 at Atlanta)	81.5
6. 7. 8. 9.	Dan Basel Habannan (2042)	298	8.	Ben Roethlisberger (20-25, 12/15/13 vs. Cincinnati)	80.0
7. 8. 9. 0.	Ben Roethlisberger (2012)	284		Ben Roethlisberger (16-20, 12/20/07 vs. St. Louis)	80.0
8. 9. 0.	Ben Roethlisberger (2008)	281	10.	Ben Roethlisberger (26-33, 10/4/09 vs. San Diego)	78.8
9. . 0.	Ben Roethlisberger (2006)	280	MOS	ST TOUCHDOWN PASSES	
0.	Neil O'Donnell (1993)	270	CARE	ER:	
	Kordell Stewart (2001)	266	1.	Ben Roethlisberger (2004-13)	21
AME	Ben Roethlisberger (2007)	264	2.	Terry Bradshaw (1970-83)	21
			3.	Kordell Stewart (1995-02)	7
1.	Ben Roethlisberger (11/5/06 vs. Denver)	38	4.	Neil O'Donnell (1990-95)	6
2.	Ben Roethlisberger (9/29/13 at Minnesota)	36	5.	Bobby Layne (1958-62)	ε
	Ben Roethlisberger (9/23/12 at Oakland)	36	6.	Jim Finks (1949-55)	5
-	Ben Roethlisberger (10/30/11 vs. New England)		7.	Mark Malone (1980-87)	5
5.	Neil O'Donnell (11/5/95 at Chicago)	34	8.	Bubby Brister (1986-92)	5
6.	Ben Roethlisberger (9/10/09 vs. Tennessee)	33	9.	Tommy Maddox (2001-05)	4
	Neil O'Donnell (12/24/95 at Green Bay)	33	10.	Ed Brown (1962-65)	3
8.	Ben Roethlisberger (11/22/09 at Kansas City)	32	SEASO		_
9.	Ben Roethlisberger (11/16/08 vs. San Diego)	31	1.	Ben Roethlisberger (2007)	3
	Tommy Maddox (9/28/03 vs. Tennessee)	31 31	2.	Ben Roethlisberger (2013)	2
2.	Joe Gilliam [9/22/74 at Denver] Ben Roethlisberger (11/14/10 vs. New England)			Terry Bradshaw (1978)	2
۵.	Tommy Maddox (12/8/02 vs. Houston)	30	4.	Ben Roethlisberger (2012)	2
	Neil O'Donnell (10/19/95 vs. Cincinnati)	30		Ben Roethlisberger (2009)	2
	Terry Bradshaw (11/25/79 vs. Cleveland)	30	7	Terry Bradshaw (1979)	2
		30	7.	Terry Bradshaw (1980)	2
	ST CONSECUTIVE PASSES COMPLETED		8.	Terry Bradshaw (1981)	
1.	Ben Roethlisberger (11/26/07 vs. Miami)	15	9.	Ben Roethlisberger (2011)	- 2
	Bubby Brister (10/1/89 at Detroit)	15		Kordell Stewart (1997)	
3.	Ben Roethlisberger (10/11/09 at Detroit)	13	12	Ed Brown (1963)	ã
-	Bill Nelson (12/18/66 at Atlanta [11]; 9/17/67 vs. Chicago	,	12.	Tommy Maddox (2003) Bubby Brister (1990)	2
5.	Ben Roethlisberger (12/15/13 vs. Cincinnati)	12		Bobby Layne (1959)	2
7	Ben Roethlisberger (9/23/12 at Oakland)	12		Jim Finks (1952)	2
7.	Tommy Maddox (10/27/02 at Baltimore) Bubby Brister (12/27/92 vs. Cleveland)	11 11	GAME		
	Neil O'Donnell (10/11/92 at Cleveland)	11	1.	Ben Roethlisberger (10/9/11 vs. Tennessee)	
	Mark Malone (11/25/84 vs. San Diego)	11		Ben Roethlisberger (11/5/07 vs. Baltimore)	
ITC				Mark Malone (9/8/85 vs. Indianapolis)	
	HEST COMPLETION PERCENTAGE			Terry Bradshaw (11/15/81 at Atlanta)	
	ER: (Min. 500 Att.)	C2 20/	5.	Ben Roethlisberger (11/17/13 vs. Detroit)	
1.	Ben Roethlisberger (2,749-4,346, 2004-13)	63.3%		Ben Roethlisberger (11/3/13 at New England)	
2.	Tommy Maddox (603-1,036, 2001-05) Neil O'Donnell (1,069-1,871, 1990-95)	58.2%		Ben Roethlisberger (9/23/12 at Oakland)	
3. 4.		57.1% 56.5%		Ben Roethlisberger (10/21/07 at Denver)	
4. 5.	Kordell Stewart (1,190-2,107, 1995-02)	56.1%		Ben Roethlisberger (9/9/07 at Cleveland)	
5. 6.	Mike Tomczak (546-973, 1993-99) Bubby Brister (776-1,477, 1986-92)	52.5%		Tommy Maddox (11/10/02 vs. Atlanta)	
о. 7.	Terry Bradshaw (2,025-3,901, 1970-83)	51.9%		Bubby Brister (12/23/90 vs. Cleveland)	
r. 8.	Mark Malone (690-1,374, 1980-87)	50.2%		Bubby Brister (10/29/90 vs. L.A. Rams)	
o. 9.	Bobby Layne (569-1,156, 1958-62)	49.2%		Bubby Brister (10/14/90 at Denver)	
0.	Jim Finks (661-1,382, 1949-55)	47.8%		Mark Malone (11/25/84 vs. San Diego)	
J.	Dick Shiner (245-513, 1968-69)	47.8%		Terry Bradshaw (9/28/80 vs. Chicago)	
FASC	DN: (Min. 250 Att.)	11.0%		Terry Bradshaw (11/4/79 vs. Washington)	
1.	Ben Roethlisberger (337-506, 2009)	66.6%		Dick Shiner (11/24/68 vs. San Francisco)	
2.	Ben Roethlisberger (196-295, 2004)	66.4%		Ed Brown (10/27/63 vs. Dallas)	
3.	Ben Roethlisberger (264-404, 2007)	65.3%		Jim Finks (10/17/54 vs. Cleveland)	
4.	Ben Roethlisberger (375-584, 2013)	64.2%		Jim Finks (11/30/52 vs. N.Y. Giants)	
5.	Ben Roethlisberger (284-449, 2012)	63.3%		Jim Finks (11/16/52 at Cleveland)	
6.	Ben Roethlisberger (324-513, 2011)	63.2%	MOS	ST PASSES HAD INTERCEPTED	
7.	Ben Roethlisberger (168-268, 2005)	62.7%	CARE	ER:	
8.	Tommy Maddox (234-377, 2002)	62.1%	1.	Terry Bradshaw (1970-83)	2:
9.	Ben Roethlisberger (240-389, 2010)	61.7%	2.	Ben Roethlisberger (2004-13)	12
0.	Kordell Stewart (266-442, 2001)	60.2%	3.	Jim Finks (1949-55)	8
	: (Min. 20 Att.)		4.	Bobby Layne (1958-62)	8
1.	Ben Roethlisberger (18-21, 11/26/07 vs. Miami)	85.7%	5.	Kordell Stewart (1995-02)	7

NOST	PASSES HAD INTERCEPTED (Contin	ued)	GAM	E:	
EASON	••••	,,,,,,,,,,,,,,,,,,,,,,,,,,,,,,,,,,,,,,,	1.	Courtney Hawkins (11/1/98 vs. Tennessee)	1
	im Finks (1955)	26	2.	Hines Ward (11/30/03 vs. Cincinnati)	1
	erry Bradshaw (1979)	25	3.	Antonio Brown (9/29/13 at Minnesota)	1
	erry Bradshaw (1970)	24		J.R. Wilburn (10/22/67 vs. Dallas)	1
	en Roethlisberger (2006)	23	5.		1
5. To	erry Bradshaw (1980)	22		Hines Ward (12/2/07 vs. Cincinnati)	1
Te	erry Bradshaw (1971)	22		Hines Ward (11/10/02 vs. Atlanta)	1
AME:				Yancey Thigpen (10/26/97 vs. Jacksonville)	1
1. To	ommy Wade (12/12/65 vs. Philadelphia)	7		John Stallworth (9/30/85 vs. Cincinnati)	1
2. M	fark Malone (9/20/87 at Cleveland)	5		Franco Harris (9/19/82 vs. Cincinnati)	1
To	erry Bradshaw (11/18/79 at San Diego)	5		Roy Jefferson (11/3/68 at Atlanta)	1
Te	erry Bradshaw (10/30/77 at Baltimore)	5	12.		1
D	lick Shiner (11/24/68 vs. San Francisco)	5		Hines Ward (11/17/02 at Tennessee)	1
D	lick Shiner (11/17/68 vs. Cleveland)	5		Hines Ward (12/9/01 vs. N.Y. Jets)	1
J	ohn Gildea (12/1/35 at Boston)	5		Yancey Thigpen (9/24/95 vs. Minnesota)	1
3. 2	2 times, last time Ben Roethlisberger	4		Yancey Thigpen (11/5/95 at Chicago)	1
(10/26/08 vs. N.Y. Giants)			Andre Hastings (9/18/95 at Miami)	1
IGH	EST PASSER RATING			Dick Compton (10/7/67 at Cleveland)	1
REER	(Min. 800 Att.):			Elbie Nickel (12/14/52 at Los Angeles)	1
L. B	en Roethlisberger (2004-13)	92.6		Val Jansante (10/30/49 vs. Philadelphia)	1
2. N	leil O'Donnell (1990-95)	81.8	MO	ST YARDS RECEIVING	
3. To	ommy Maddox (2001-05)	76.7	CARE		
I. K	ordell Stewart (1995-02)	72.3	1.	, ,	12,08
5. M	like Tomczak (1993-99)	71.6	2.	John Stallworth (1974-87)	8,72
5. To	erry Bradshaw (1970-83)	70.9	3.	Louis Lipps (1984-91)	6,01
7. B	obby Layne (1958-62)	70.7	4.	, ,	5,46
	ubby Brister (1986-92)	69.8	5.	Heath Miller (2005-13) (TE)	5,27
). B	obby Layne (1958-62)	65.5	6.		5,13
	fark Malone (1980-87)	62.4	7.		4,72
ASON			8.	Plaxico Burress (2000-04, 12-13)	4,20
. в	en Roethlisberger (2007)	104.1	9.	Mike Wallace (2009-12) (WR)	4,04
	en Roethlisberger (2009)	100.5	10.	Ray Mathews (1951-59)	3,91
В. В	en Roethlisberger (2005)	98.6	SEAS		
I. В	en Roethlisberger (2004)	98.1	1.	Antonio Brown (2013)	1,49
. в	en Roethlisberger (2012)	97.0	2.	Yancey Thigpen (1997)	1,39
В	len Roethlisberger (2010)	97.0	3.	John Stallworth (1984)	1,39
'. В	len Roethlisberger (2013)	92.0	4.	Hines Ward (2002)	1,32
). B	en Roethlisberger (2011)	90.1	5.	Plaxico Burress (2002)	1,32
). To	erry Bradshaw (1975)	88.0	6.	Yancey Thigpen (1995)	1,30
). N	leil O'Donnell (1995)	87.7	7.		1,29
			8.	` ,	1,25
Stee	elers All-Time Receiving		9.	Santonio Holmes (2009)	1,24
OST REER:	RECEPTIONS		10. GAM	Mike Wallace (2011) E:	1,19
	lines Ward (1998-11)	1,000	1.	Plaxico Burress (11/10/02 vs. Atlanta)	25
	ohn Stallworth (1974-87)	537	2.	Buddy Dial (10/22/61 vs. Cleveland)	23
	leath Miller (2005-13) (TE)	466	3.	Jimmy Orr (12/13/58 vs. Chicago Cardinals)	20
	ouis Lipps (1984-91)	358	4.	Elbie Nickel (12/14/52 at L.A. Rams) (TE)	20
	ynn Swann (1974-82)	336	5.	Roy Jefferson (11/3/68 at Atlanta)	19
	Ibie Nickel (1947-57) (TE)	329	6.		19
	ranco Harris (1972-83)	306		Yancey Thigpen (10/26/97 vs. Jacksonville)	19
	Plaxico Burress (2000-04, 12-13)	264	8.	Jeff Graham (12/19/93 vs. Houston)	19
	ntonio Brown (2010-13)	261		Lynn Swann (12/2/79 vs. Cincinnati)	19
	harles Johnson (1994-98)	247		Elbie Nickel (12/4/48 at Chicago) (TE)	19
ASON	:		CARE	ST 100-YARD RECEIVING GAMES	
	lines Ward (2002)	112	1.		i
	ntonio Brown (2013)	110	2.	John Stallworth (1974-87)	ž
	lines Ward (2009)	95	3.		1
	lines Ward (2003)	95	4.		1
	lines Ward (2001)	94	5.		1
	ancey Thigpen (1995)	85	6.	Lynn Swann (1974-82)	1
	lines Ward (2008)	81	o.	Yancey Thigpen (1992-97)	1
) Ц	lines Ward (2004)	80	SEAS		
	- h C4-Ill h (400.4)	80	SEAS		
J	ohn Stallworth (1984)		4	Mika Wallaca (2010)	
J	antonio Holmes (2009)	79 79	1.	Mike Wallace (2010) John Stallworth (1984)	

STEELERS All-Time Individual Leaders

	ST 100-YARD RECEIVING GAMES (Continu	ed)	St	eelers All-Time Punting	
SEAS			MOS	ST PUNTS	
3.	3 01 \ ,	6	CARE		
4.	Antonio Brown (2013)	5	1.	Bobby Walden (1968-77)	716
	Hines Ward (2009)	5	2.	Josh Miller (1996-03)	574
	Louis Lipps (1989)	5	3.	Craig Colquitt (1978-81, 1983-84)	429
7.	Hines Ward (2010)	4	4.	Harry Newsome (1985-89)	375
	Hines Ward (2008)	4	5.	Mark Royals (1992-94)	259
	Hines Ward (2005)	4	SEASI		233
	Hines Ward (2002)	4	1.	Mark Royals (1994)	97
	Plaxico Burress (2002)	4	2.	Josh Miller (2000)	90
	Charles Johnson (1996)	4	3.	Mark Royals (1993)	89
	Yancey Thigpen (1995)	4	4.	Harry Newsome (1986)	86
	Louis Lipps (1985)	4	5.	Josh Miller (2003)	84
	John Stallworth (1981)	4	J.	Josh Miller (1999)	84
	Theo Bell (1980)	4		Craig Colquitt (1981)	84
мо	ST TOUCHDOWNS RECEIVING		8.	Harry Newsome (1989)	82
CARE	ER:		9.	Josh Miller (1998)	81
1.		85	10.		80
2.	John Stallworth (1974-87)	63	10.	Craig Colquitt (1983)	
3.	Lynn Swann (1974-82)	51	GAME	Pat Brady (1953)	80
4.	Buddy Dial (1959-63)	42			4.7
5.	Heath Miller (2005-13) (TE)	40	1.	Josh Miller (10/15/00 vs. Cincinnati)	12
6.	Louis Lipps (1984-91)	39	2.	Mark Royals (11/6/94 at Houston)	11
7.		37		Mark Royals (12/5/93 vs. New England)	11
8.	Ray Mathews (1951-59)	34	4.	Harry Newsome (11/9/86 at Buffalo)	10
9.	Mike Wallace (2009-12)	32		Harry Newsome (9/16/85 at Cleveland)	10
10.	Roy Jefferson (1965-69)	29		Bobby Walden (12/7/69 vs. Dallas)	10
SEAS		23	HIG	HEST PUNTING AVERAGE	
1.		12	CARE	ER (Min. 100 Punts):	
Δ.	Louis Lipps (1985)	12	1.	Bobby Joe Green (1960-61)	45.7
	Buddy Dial (1961)	12	2.	Pat Brady (1952-54)	44.5
4.	Hines Ward (2005)	11	3.	Daniel Sepulveda (2007-11)	43.7
٦.	John Stallworth (1984)	11	4.	Frank Lambert (1965-66)	43.6
	Lynn Swann (1978)	11	5.	Josh Miller (1996-03)	42.4
	Lynn Swann (1974)	11	SEAS	ON (Min. 50 Punts):	
	Roy Jefferson (1968)	11	1.	Bobby Joe Green (1961)	47.0
9.		10	2.	Pat Brady (1953)	46.9
٥.	Mike Wallace (2010)	10	3.	Daniel Sepulveda (2010)	45.5
	Hines Ward (2003)	10	4.	Harry Newsome (1988)	45.4
	Ron Shanklin (1973)	10	5.	Josh Miller (1999)	45.2
GAM		10		Bobby Walden (1970)	45.2
1.		4	LON	GEST PUNT	
2.	Jerricho Cotchery (11/3/13 at New England)	3	1.	Joe Geri (11/20/49 at Green Bay)	82
	Hines Ward (10/22/06 at Atlanta)	3	2.	Drew Butler (12/9/12 vs. San Diego)	79
	Charles Johnson (11/1/98 vs. Tennessee)	3	3.	Josh Miller (12/2/99 at Jacksonville)	75
	Yancey Thigpen (12/7/97 vs. Denver)	3		Bobby Joe Green (1960)	75
	Eric Green (10/14/90 at Denver) (TE)	3	5.	Craig Colquitt (12/7/81 at Oakland)	74
	Weegie Thompson (11/2/86 vs. Green Bay)	3		Bob Cifers (1947)	74
	Louis Lipps (9/8/85 vs. Indianapolis)	3		` ,	
	John Stallworth (11/25/84 vs. San Diego)	3	St	eelers All-Time Punt Returns	
	John Stallworth (11/4/84 vs. Houston)	3			
		3	IVIUS	ST PUNT RETURNS	
			0405		
	Jim Smith (9/28/80 vs. Chicago)	3	CARE		
	Jim Smith (9/28/80 vs. Chicago) Ray Mathews (10/17/54 vs. Cleveland)	3	1.	Rod Woodson (1987-96)	
	Jim Smith (9/28/80 vs. Chicago) Ray Mathews (10/17/54 vs. Cleveland) ST CONSECUTIVE GAMES WITH ONE RECE	3	1. 2.	Rod Woodson (1987-96) Antwaan Randle El (2002-05, 10)	182
REGU	Jim Smith (9/28/80 vs. Chicago) Ray Mathews (10/17/54 vs. Cleveland) ST CONSECUTIVE GAMES WITH ONE RECE JLAR SEASON:	3	1. 2. 3.	Rod Woodson (1987-96) Antwaan Randle El (2002-05, 10) Theo Bell (1976, 1978-80)	257 182 139
	Jim Smith (9/28/80 vs. Chicago) Ray Mathews (10/17/54 vs. Cleveland) ST CONSECUTIVE GAMES WITH ONE RECE JLAR SEASON: Hines Ward (began 11/9/98 vs. Green Bay	3 3 PTION	1. 2. 3. 4.	Rod Woodson (1987-96) Antwaan Randle El (2002-05, 10) Theo Bell (1976, 1978-80) Antonio Brown (2010-13)	182 139 108
REGU 1.	Jim Smith (9/28/80 vs. Chicago) Ray Mathews (10/17/54 vs. Cleveland) ST CONSECUTIVE GAMES WITH ONE RECE JLAR SEASON: Hines Ward (began 11/9/98 vs. Green Bay to 11/8/10 at Cincinnati)	3 3 PTION 186	1. 2. 3. 4. 5.	Rod Woodson (1987-96) Antwaan Randle El (2002-05, 10) Theo Bell (1976, 1978-80) Antonio Brown (2010-13) Louis Lipps (1984-91)	182 139 108 107
1. 2.	Jim Smith (9/28/80 vs. Chicago) Ray Mathews (10/17/54 vs. Cleveland) ST CONSECUTIVE GAMES WITH ONE RECE JLAR SEASON: Hines Ward (began 11/9/98 vs. Green Bay to 11/8/10 at Cincinnati) Heath Miller (began 11/20/08 vs. Cincinnati to prese	3 3 PTION 186	1. 2. 3. 4. 5. 6.	Rod Woodson (1987-96) Antwaan Randle El (2002-05, 10) Theo Bell (1976, 1978-80) Antonio Brown (2010-13) Louis Lipps (1984-91) Glen Edwards (1971-77)	182 139 108 107 99
REGU 1.	Jim Smith (9/28/80 vs. Chicago) Ray Mathews (10/17/54 vs. Cleveland) ST CONSECUTIVE GAMES WITH ONE RECE JLAR SEASON: Hines Ward (began 11/9/98 vs. Green Bay to 11/8/10 at Cincinnati) Heath Miller (began 11/20/08 vs. Cincinnati to prese John Stallworth (began 10/9/77 at Houston	3 3 PTION 186 nt) 81	1. 2. 3. 4. 5. 6. 7.	Rod Woodson (1987-96) Antwaan Randle El (2002-05, 10) Theo Bell (1976, 1978-80) Antonio Brown (2010-13) Louis Lipps (1984-91) Glen Edwards (1971-77) Jim Smith (1977-82)	182 139 108 107 99
1. 2.	Jim Smith (9/28/80 vs. Chicago) Ray Mathews (10/17/54 vs. Cleveland) ST CONSECUTIVE GAMES WITH ONE RECE JLAR SEASON: Hines Ward (began 11/9/98 vs. Green Bay to 11/8/10 at Cincinnati) Heath Miller (began 11/20/08 vs. Cincinnati to prese	3 3 PTION 186	1. 2. 3. 4. 5. 6. 7.	Rod Woodson (1987-96) Antwaan Randle El (2002-05, 10) Theo Bell (1976, 1978-80) Antonio Brown (2010-13) Louis Lipps (1984-91) Glen Edwards (1971-77) Jim Smith (1977-82) Andre Hastings (1993-96)	182 139 108 107 99 98
1. 2.	Jim Smith (9/28/80 vs. Chicago) Ray Mathews (10/17/54 vs. Cleveland) ST CONSECUTIVE GAMES WITH ONE RECE JLAR SEASON: Hines Ward (began 11/9/98 vs. Green Bay to 11/8/10 at Cincinnati) Heath Miller (began 11/20/08 vs. Cincinnati to prese John Stallworth (began 10/9/77 at Houston	3 3 PTION 186 nt) 81	1. 2. 3. 4. 5. 6. 7.	Rod Woodson (1987-96) Antwaan Randle El (2002-05, 10) Theo Bell (1976, 1978-80) Antonio Brown (2010-13) Louis Lipps (1984-91) Glen Edwards (1971-77) Jim Smith (1977-82)	182 139 108 107 99

	ST PUNT RETURNS (Continued)			IGEST PUNT RETURNS	
EAS			1.	Brady Keys (9/20/64 vs. N.Y. Giants)	91
	Louis Lipps (1984)	53	2.	Antwaan Randle El (10/26/03 vs. St. Louis)	84
2.		48	3.	Brady Keys (9/22/63 vs. N.Y. Giants)	8
3.	Antwaan Randle El (2003)	45	4.	Antwaan Randle El (1/1/06 vs. Detroit)	81
_	Theo Bell (1979)	45	5.	Rod Woodson (10/25/92 at Kansas City)	80
	Antwaan Randle El (2005)	44	_	Roy Jefferson (11/10/68 at St. Louis Cardinals)	80
	Paul Skansi (1983)	43	7.	Louis Lipps (11/19/84 at New Orleans)	76
r.	Antwaan Randle El (2004) Rod Woodson (1993)	42 42	8.	Antwaan Randle El (12/18/05 at Minnesota)	72
n	Lunn Swann (1974)		40	Antwaan Randle El (10/16/05 vs. Jacksonville)	72
9.	Rod Woodson (1994)	41 39	10.	Andre Hastings (9/10/95 at Houston)	72
.0.	Theo Bell (1976)	39	St	eelers All-Time Kickoff Returns	
AM		33			
	Theo Bell (12/16/79 vs. Buffalo)	10		ST KICKOFF RETURNS	
	ST YARDS PUNT RETURNS	10	CARE		
ARE			1.	Rod Woodson (1987-96)	220
		2,362		Larry Anderson (1978-81)	127
1.	, ,		3.	Dwight Stone (1987-94)	109
2.	Antwaan Randle El (2002-05, 10) Theo Bell (1976, 1978-80)	1,650	4.	Lynn Chandnois (1950-56)	92
3. 4.		1,259	5.	Antwaan Randle El (2002-05, 10)	78
4. 5.		1,212 1,027	_	Will Blackwell (1997-01)	78
6.		941	7.	, ,	71
7.		838	8.	Gary Ballman (1962-66)	64
8.	9.1	788	9.	lke Taylor (2003-2013)	5!
9.		779	0540	Stefan Logan (2009)	5
.0.	Lynn Swann (1974-82)	739	SEAS		-
	:ON:			Stefan Logan (2009)	5!
1.		656	2.	Ernie Mills (1995)	54
2.	* * * * * * * * * * * * * * * * * * * *	577	3.	Rod Woodson (1991)	4
3.	· · · · · · · · · · · · · · · · · · ·	542	4.	Chris Rainey (2012)	39
	Andre Hastings (1995)	474	_	Henry Odom (1983)	39
5.		467	6.	Allen Rossum (2007)	38
6.	• • • • • • • • • • • • • • • • • • • •	448	7.	lke Taylor (2003)	37
7.		437		Rod Woodson (1988) Larry Anderson (1981)	37
8.		435		Larry Anderson (1978)	37
9.	Antonio Brown (2013)	409	GAM		31
0.	Rod Woodson (1990)	398	1.		- 7
иn	ST TOUCHDOWNS PUNT RETURNS		1.	Jack Deloplaine (9/26/76 vs. New England)	;
	ER:				
1.		4	CARE	ST YARDS KICKOFF RETURNS	
2.	Louis Lipps (1984-91)	3			4.00
	Ray Mathews (1951-59)	3	1.	Rod Woodson (1987-96)	4,894
EAS		J	2. 3.	Larry Anderson (1978-81)	2,860
1.		2	4.	Lynn Chandnois (1950-56)	
	Antwaan Randle El (2003)	2	5.	· ,	2,086
	Louis Lipps (1985)	2	6.	Will Blackwell (1997-01)	1,777
	Ray Mathews (1952)	2	7.	Ernie Mills (1991-96)	1,742
AM		-		Antwaan Randle El (2002-05,10) Gary Ballman (1962-66)	
1.	Many, last time by Antonio Brown (12/15/13 vs.	. Cincinnati) 1	8. 9.	, ,	1,71
	GHEST PUNT RETURN AVERAGE	,	10.	Stefan Logan (2009) Jim Butler (1965-67)	1,466
	ER (Min. 75 Ret.):		SEAS		1,186
1.	Louis Lipps (1984-91)	11.3	1.		1,466
2.	* * *, *, *,	10.4	2.	Stefan Logan (2009) Ernie Mills (1995)	1,300
3.	Hank Poteat (2000-02)				
э.	Antonio Brown (2010-13) Glen Edwards (1971-77)	9.5	3.	Chris Rainey (2012) Rod Woodson (1989)	1,03
5.		9.5 9.2	4. 5.	Larry Anderson (1978)	98
6.	Antwaan Randle El (2002-05, 2010)	9.2	6.	Allen Rossum (2007)	88
υ.	Theo Bell (1976, 1978-80)	9.1	ъ. 7.	Rod Woodson (1991)	88
8.	Andre Hastings (1993-96)	9.1	۲. 8.	Rod Woodson (1991) Rod Woodson (1988)	851
	ON (Min. 20 Ret.):	0.4	9.	Ike Taylor (2003)	83:
		100		• •	
1.	Art Jones (1941)	16.6 15.0	10.	Larry Anderson (1981)	82
2.	Bobby Gage (1949)	15.9 15.5			
2		155			
3.	Walt Slater (1947)				
3. 4. 5.	Ray Matthews (1951) Ray Matthews (1952)	15.4 15.3			

	T TOUCHDOWNS KICKOFF RETURNS		_	Jack Butler (1953)	
AREEF		2	7.	Rod Woodson (1993)	
	Lynn Chandnois (1950-66)	3		Mike Wagner (1973)	
	Will Blackwell (1997-01)	2		Clendon Thomas (1963)	
	Rod Woodson (1987-96)	2		Johnny Sample (1961)	
ASO		2	GAME		
	Lynn Chandnois (1952)	2	1.	Jack Butler (12/13/53 at Washington)	
ME:			2.	8 times; last time by Darren Perry [9/11/94 at Cl	
	Several, last time by Antonio Brown (9/19/10 at Ter	nnessej 1	3.	Many with 2; last time by Cortez Allen (12/23/12 vs. C	incinnat
	IEST KICKOFF RETURN AVERAGE			ST INTERCEPTION RETURN YARDS	
	R (Min. 40 Ret.):	20.0	CARE		
	Lynn Chandnois (1950-56)	29.6	1.	Jack Butler (1951-59)	
	Stefan Logan (2009)	26.7	2.	Rod Woodson (1987-96)	i
	Gary Ballman (1962-66)	26.7	3.	Mel Blount (1970-83)	
	Antonio Brown (2010-13)	25.6	4.	Dwayne Woodruff (1979-85, 1987-90)	
	Ray Mathews (1951-59)	25.5	5.	Glen Edwards (1971-78)	-
	Brady Keys (1961-67)	23.7	6.	Darren Perry (1992-98)	
	Don Shy (1967-68)	23.6	7.	Mike Wagner (1971-80)	
	Larry Anderson (1978-81)	23.5	8.	Donnie Shell (1974-87)	
	Ernie Mills (1991-1996)	23.1	9.	Troy Polamalu (2003-13)	
	Jim Butler (1965-67)	22.8	10.	Tony Compagno (1946-48)	
	N (Min. 15 Ret.):	25.2	SEASI		
	Lynn Chandnois (1952)	35.2	1.	Bill Dudley (1946)	
	Gary Ballman (1963)	31.7	2.	Chad Scott (2001)	i
	Mel Blount (1970)	29.7	3.	Glen Edwards (1973)	
	Lynn Chandnois (1953)	29.0	4.	Tony Compagno (1948)	
	Antonio Brown (2011)	27.3	5.	Dewayne Washington (1998)	
	Rod Woodson (1989)	27.3		ST TOUCHDOWNS ON INTERCEPTION	IS
	Stefan Logan (2009)	26.7	CARE	ER:	
	Chris Rainey (2012)	26.5	1.	Rod Woodson (1987-96)	
	Sid Watson (1955)	26.5	2.	Chad Scott (1997-04)	
	Johnny Lattner (1954)	25.8		Jack Butler (1951-59)	
	GEST KICK RETURNS		4.	Troy Polamalu (2003-13)	
	Don McCall (11/23/69 at Minnesota)	101t		Deshea Townsend (1998-09)	
	Antwaan Randle El (10/13/02 at Cincinnati)	99t		Carnell Lake (1989-98)	
	Allen Rossum (9/23/07 vs. San Francisco)	98t		Dwayne Woodruff (1979-85, 1986-90)	
	Will Blackwell (12/24/00 at San Diego)	98t		Tony Compagno (1946-48)	
	Will Blackwell (10/9/97 at Baltimore)	97t	9.	Tyrone Carter (2004-09)	
	Billy Wells (10/13/57 vs. Chicago Cardinals)	96t		Dewayne Washington (1998-03)	
	Larry Anderson (11/25/79 vs. Cleveland)	95t		Bryan Hinkle (1982-93)	
	Mike Collier (10/26/75 at Green Bay)	94t		Mike Merriweather (1982-87)	
	Jim Butler (10/30/66 at Dallas)	93t		Sam Washington (1982-85)	
	Gary Ballman (11/17/63 at Washington)	93		Donnie Shell (1974-87)	
	Lynn Chandnois (10/3/53 vs. N.Y. Giants)	93t		Glen Edwards (1971-77)	
	Lynn Chandnois (10/12/52 at Philadelphia)	93t		Mel Blount (1970-83)	
Sto	place All-Time Intercentions			John Rowser (1970-73)	
-116	elers All-Time Interceptions			Mary Woodson (1964-69)	
os:	T INTERCEPTIONS		0=	Jim Bradshaw (1963-67-85)	
REEF			SEASI		
L. I	Mel Blount (1970-83)	57	1.	Chad Scott (2001)	
2	Jack Butler (1951-59)	52		Dewayne Washington (1998)	
3.	Donnie Shell (1974-87)	51		Rod Woodson (1994)	
	Rod Woodson (1987-96)	38		Sam Washington (1984)	
	Dwayne Woodruff (1979-85, 1986-90)	37		Jack Butler (1954)	
	Mike Wagner (1971-80)	36	0445	Tony Compagno (1947)	
	Troy Polamalu (2003-13)	32	GAME		la. 70 F
	Darren Perry (1992-98)	32		Dewayne Washington (11/22/98 vs. Jacksonvill	ie; ro, 5
	Jack Ham (1971-82)	32	2.	J. J.	
	Jack Lambert (1974-84)	28		(12/22/13 at Green Bay)	
ASOI				T CONSECUTIVE GAMES INTERCEPTING	IG A PA
	Mel Blount (1975)	11	1.	Mel Blount (1975)	
	Jack Butler (1957)	10			
	Howard Hartley (1951)	10			
	Bill Dudley (1946)	10			
	Jack Butler (1958)	9			

5

46-28-414-2-1

68-35-411-2-1

64-43-403-1-2

46-32-399-4-0

STEELERS All-Time Individual Leaders

LON	GEST INTERCEPTION RETURNS	
1.	Martin Kottler (9/27/33 vs. Chicago Cardinals)	99t
2.	Jack Hinkle (10/9/43 vs. N.Y. Giants)	91
3.	Lawrence Timmons (11/30/08 at New England)	89
4.	Glen Edwards (9/30/73 at Houston)	86t
5.	Joey Porter (9/15/02 vs. Oakland)	84
6.	Keyaron Fox (10/25/09 vs. Minnesota)	82t
	Jim Bradshaw (10/24/65 at Philadelphia)	82t
	Tony Compagno (11/7/48 vs. Green Bay)	82t
9.	Russ Craft (10/17/54 vs. Cleveland)	81t
10.	Bill Dudley (11/3/46 vs. Washington)	80t
St	eelers All-Time Sacks	
мо	ST QUARTERBACK SACKS	
CARE	ER:	
1.	Jason Gildon (1994-03)	77.0
2.	L.C. Greenwood (1969-81)	73.5
3.	Joe Greene (1969-81)	66.0
4.	James Harrison (2002, 2004-12)	64.0
5.	Joey Porter (1999-06)	60.0
6.	Keith Willis (1982-87,89-91)	59.0
7.	LaMarr Woodley (2007-13)	57.0
8.	Greg Lloyd (1988-97)	53.5
9.	Dwight White (1971-80)	46.0
10.	Aaron Smith (1999-11)	44.0
SEAS	ON:	
1.	James Harrison (2008)	16
2.	Mike Merriweather (1984)	15
3.	Kevin Greene (1994)	14
	Keith Willis (1983)	14
5.	LaMarr Woodley (2009)	13.5
	Jason Gildon (2000)	13.5

GAMI	E:	
1.	Joe Greene (12/10/72 at Houston)	5
2.	Chad Brown (10/13/96 vs. Cincinnati)	4.5
	L.C. Greenwood (11/25/79 vs. Cleveland)	4.5
4.	Joey Porter (10/14/01 at Tampa Bay)	4
	Jerrol Williams (12/22/91 vs. Cleveland)	4
	Edmund Nelson (9/16/84 vs. L.A. Rams)	4
МО	ST CONSECUTIVE GAMES WITH	
AT	LEAST A HALF-SACK	
1.	LaMarr Woodley (2009-10)	10
2.	Greg Lloyd (1994)	6
	Joe Greene (1974)	6
	Ernie Holmes (1974)	6
5.	Jason Gildon (1998)	5
	Dwight White (1972)	5
St	eelers All-Time Fumble Recoveries	
CARE	ER:	
1.	Ernie Stautner (1950-63)	23
2.	Jack Ham (1971-82)	21
3.	Donnie Shell (1974-87)	19
4.	John Reger (1955-63)	17
5.	Jack Lambert (1974-84)	16
6.	Carnell Lake (1989-98)	15
	Greg Lloyd (1988-97)	15
	Joe Greene (1969-81)	15
9.	Robin Cole (1977-87)	14
	L.C. Greenwood (1969-81)	14
SEAS	ON:	
1.	Jack Lambert (1976)	7
2.	Carnell Lake (1989)	5
	Donnie Shell (1978)	5
	Joe Greene (1978)	5
	L.C. Greenwood (1971)	5
	Garu Glick (1957)	5

John Reger (1957)

John Reger (1955)

Bernie Kosar [11/23/86 at Cleveland]

Boomer Esiason (11/22/87 at Cincinnati) 53-30-409-0-3

Jon Kitna [12/30/01 at Cincinnati]

Rich Gannon (9/15/02 vs. Oakland)

Tom Brady (12/9/07 at New England)

STEELERS All-Time Opponent Records

1. Qadry Ismail (12/12/99 vs. Baltimore)

Josh Gordon (11/24/13 at Cleveland)

Eddie Brown [11/6/88 at Cincinnati]

Jackie Smith (10/13/63 at St. Louis)

Bobby Mitchell [11/17/63 at Washington]

2.

3.

4

Top Ten Opponent Performances TOP 10 RUSHING PERFORMANCES GAME: 30-234-3 1. Fred Taylor (11/19/00 vs. Jacksonville) Carl Pickens (10/11/98 at Cincinnati) 13-204-1 2 O.J. Simpson (9/28/75 vs. Buffalo) 23-227-1 Derrick Alexander [12/1/96 at Baltimore] 7-198-1 3. Steve Van Buren (11/27/49 at Philadelphia) 27-205-0 John Gilliam (10/5/69 vs. St. Louis) 10-197-1 8. John David Crow [12/18/60 at St. Louis] 24-203-0 9. Terry Glenn [12/6/98 vs. New England] 9-193-1 5. Joe Morris [12/21/85 at N.Y. Giants] 36-202-3 Otis Taylor (10/18/71 at Kansas City) 6-190-2 6. O.J. Simpson (10/29/72 at Buffalo) 22-189-1 TOP 10 PASSING PERFORMANCES Emmitt Smith (9/4/94 vs. Dallas) 31-179-1 7. GAME-Jim Brown (10/5/63 at Cleveland) 21-175-1 1. Tom Brady (11/3/13 at New England) 33-23-432-4-0 Curtis Martin [12/14/03 at N.Y. Jets] 30-174-0 Doug Williams (9/11/88 at Washington) 52-30-430-2-1 10. Terry Allen (12/20/92 vs. Minnesota) 33-172-0 Charley Johnson [10/13/63 at St. Louis] 41-20-428-2-1 **TOP 10 RECEIVING PERFORMANCES** Norm Snead (11/17/63 at Washington) 40-23-424-2-2 GAME: 50-33-416-2-2 Steve Bartkowski [11/15/81 at Atlanta] 5.

6-258-3

7.

9.

14-237-1

11-218-2

7-216-2

9-212-2

GAME: 0 (many times, last 12/29/13 vs. Cleveland) SEASON: 5 (2010; 2001; 1997; 1982; 1976)

GAME: 5 (seven times, last time 10/9/11 vs. Tennessee)

Most Passing Touchdowns

SEASON: 34 (2007)

STEELERS Team Records

Fewest Passing Touchdowns Games Won GAME: 0 (many times, last time 11/25/12 at Cleveland) SEASON: 15 (2004) SEASON: 0 (1945 - 10 games) MOST CONSECUTIVE: 16 (2004-05) 10 (1989) MOST CONSECUTIVE (ONE SEASON): 14 (2004) Most Passing Touchdowns Allowed GAME: 6 (9/8/91 vs. Buffalo) Scoring SEASON: 34 (1962) Most Points **Fewest Passing Touchdowns Allowed** GAME: 63 [11/30/52 vs. N.Y. Giants] GAME: 0 (many times, last time 10/27/13 at 0akland) SEASON: 416 (1979) SEASON: 6 (1946) Most Points Allowed Most Defensive Touchdowns GAME: 55 (11/3/13 at New England) GAME: 3 (10/10/83 vs. Cincinnati) SEASON: 421 (1988) SEASON: 7 (1987; 1983) Fewest Points Most Points After Touchdown GAME: 0 (many times, last time 11/26/06 at Baltimore) GAME: 9 [11/30/52 vs. N.Y. Giants] SEASON: 51 (1934 - 12 games) SEASON: 50 (1979) 202 (1965 - 14 games) Most Points After Touchdown Allowed 263 (1998 - 16 games) GAME: 7 (9/8/91 at Buffalo: 11/23/69 at Minnesota: Fewest Points Allowed 10/30/66 at Dallas) GAME: 0 (many times, last time 12/24/11 vs. St. Louis) SEASON: 49 (1969; 1968; 1965) SEASON: 117 (1946 - 11 games) Most Field Goals 138 (1976 - 14 games) GAME: 6 (12/11/02 at Jacksonville; 10/23/88 vs. Denver) 195 (1978 - 16 games) SEASON: 34 (1995) Most Points, Combined Most Field Goals Allowed GAME: 98 [12/8/85, San Diego 54, Pittsburgh 44] GAME: 7 (9/24/67 vs. St. Louis Cardinals) SEASON: 757 (1988) SEASON: 32 (1998) Fewest Points, Combined GAME: 0 (10/22/33, Pittsburgh 0, Cincinnati 0) First Downs SEASON: 238 (1940 - 11 games) Most First Downs 339 (1957 - 12 games) GAME: 36 (11/25/79 vs. Cleveland) 480 (1976 - 14 games) SEASON: 344 (1995) 524 (1992 - 16 games) Most First Downs By Opponents Most Touchdowns GAME: 35 (11/23/86 at Cleveland) GAME: 9 [11/30/52 vs. N.Y. Giants] SEASON: 323 (1989; 1981) SEASON: 52 (1979) Most First Downs, Combined Fewest Touchdowns GAME: 58 (11/25/79; Pittsburgh 36 Cleveland 22) GAME: 0 (many, last time 12/19/11 at San Francisco) SEASON: 641 (1981) SEASON: 6 (1940 - 11 games) Most Rushing First Downs 25 (1965 - 14 games) GAME: 21 (11/7/76 at Kansas City) Most Touchdowns Allowed SEASON: 163 [1976] GAME: 8 (12/8/85 vs. San Diego; 11/23/41 vs. Green Bay) Most Rushing First Downs Allowed SEASON: 53 (1965) GAME: 18 (11/9/69 vs. Chicago Bears) Fewest Touchdowns Allowed SEASON: 122 (1965) GAME: 0 (several times, last time 12/24/11 vs. St. Louis) Most Passing First Downs SEASON: 14 (1976 - 14 games) GAME: 23 (10/30/11 vs. New England) 21 (2008 - 16 games) SEASON: 221 (2011) Most Rushing Touchdowns Most Passing First Downs Allowed GAME: 5 (9/20/81 vs. N.Y. Jets; 11/7/76 at Kansas City) GAME: 22 [12/5/48 vs. N.Y. Giants] SEASON: 33 (1976) SEASON: 194 (1991) Fewest Rushing Touchdowns Most First Downs by Penalties GAME: 0 (many, last time 12/8/13 vs. Miami) GAME: 6 [10/16/05 vs. Jacksonville; 11/16/86 vs. Houston; SEASON: 2 (1940 - 11 games) at Oakland 10/25/70) 7 (1968 - 14 games) SEASON: 34 (1995; 1978) Most Rushing Touchdowns Allowed Most First Downs by Penalties By Opponents GAME: 6 (10/24/53 vs. Green Bay; 10/14/34 at Boston) GAME: 9 (10/30/77 at Baltimore) SEASON: 20 (1988; 1947) SEASON: 40 (1978) Fewest Rushing Touchdowns Allowed

STEELERS Team Records

Net Yards

Most Net Yards Gained

GAME: 683 (12/13/58 vs. Chicago Cardinals)

SEASON: 6,258 (1979)

Fewest Net Yards Gained

GAME: 53 (9/10/89 vs. Cleveland)

SEASON: 3,354 (1965)

Most Net Yards Gained By Opponent

GAME: 610 (11/3/13 at New England)

SEASON: 5,805 (1988)

Fewest Net Yards Gained By Opponent

GAME: 40 (9/12/99 at Cleveland)

SEASON: 3,074 (1974)

Rushing

Most Yards Gained Rushina

GAME: 361 [10/7/79 at Cleveland]

SEASON: 2,971 (1976)

Fewest Yards Gained Rushing

GAME: -3 [11/9/52 vs. Detroit]

SEASON: 1,092 (1966)

Most Yards Gained Rushing By Opponents

GAME: 426 [11/4/34 at Detroit]

SEASON: 2.193 [1954]

Fewest Yards Gained Rushing By Opponents

GAME: -33 [10/2/43 vs. Brooklun]

SEASON: 1,004 (2010 - 16 games)

Fewest Yards Rushing Allowed (Per Game)

SEASON: 62.8 (2010)

Most Rushing Attempts

GAME: 64 [10/10/64 at Cleveland]

SEASON: 653 [1976]

Fewest Rushing Attempts

GAME: 11 (11/26/06 at Baltimore)

SEASON: 375 (1966 - 14 games)

Most Rushing Attempts By Opponents

GAME: 64 [11/18/51 vs. Washington;

10/18/36 at Chicago Bears)

SEASON: 516 (1988)

Fewest Rushing Attempts By Opponents

GAME: 6 (10/31/04 vs. New England)

SEASON: 333 (2010)

Passing

Most Net Yards Gained Passing

GAME: 472 [12/20/09 vs. Green Bay;

12/13/58 vs. Chicago Cardinals)

SEASON: 4,148 (2009)

Fewest Net Yards Gained Passing

GAME: -16 (10/17/65 vs. St. Louis Cardinals)

SEASON: 652 (1945 - 10 games)

1,711 (1972 - 14 games)

2,178 (1989 - 16 games)

Most Yards Gained Passing By Opponents

GAME: 422 (9/11/88 vs. Washington)

SEASON: 3,941 (1988)

Fewest Yards Gained Passing By Opponents

GAME: -28 (12/7/58 at Washington)

SEASON: 1,466 (1974 - 14 games)

2,394 (1978 - 16 games)

Most Passes Attempted

GAME: 58 [12/19/93 vs. Houston Oilers;

12/8/02 vs. Houston Texans)

SEASON: 592 (1995)

Fewest Passes Attempted

GAME: 0 (11/13/49 vs. Los Angeles; 11/16/41 vs. Brooklyn)

SEASON: 277 (1976 - 14 games)

358 (2004 - 16 games)

Most Passes Attempted By Opponents

GAME: 68 [12/30/01 at Cincinnati/OT]

SEASON: 593 (2010)

Fewest Passes Attempted By Opponents

GAME: 8 (12/14/74 vs. Cincinnati; 12/1/57 at Philadelphia) SEASON: 162 (1946 - 11 games)

339 (1974 - 14 games)

442 (1978 - 16 games)

Most Passes Attempted, Combined

GAME: 95 [12/19/93; Pittsburgh 57, Houston 38]

SEASON: 1,154 (2013)

Most Passes Completed

GAME: 38 [11/5/06 vs. Denver; 11/1/98 vs. Tennessee]

SEASON: 377 (2013)

Fewest Passes Completed

GAME: 0 (11/13/49 vs. L.A. Rams; 11/16/41 vs. Brooklyn)

SEASON: 42 [1941 - 11 games]

140 (1973 - 14 games) 210 (1989 - 16 games)

Most Passes Completed By Opponents

GAME: 43 (9/15/02 vs. 0akland)

SEASON: 363 (2010)

Fewest Passes Completed By Opponents

GAME: 3 (several times; last time 12/8/02 vs. Houston)

SEASON: 64 (1946 - 11 games)

147 (1974 - 14 games)

221 (1978 - 16 games)

Sacks

Most Sacks

GAME: 10 (4 times, last time 10/21/01 at Tampa Bau) SEASON: 55 (2001, 1994)

Most Sacks Allowed

GAME: 12 (11/20/66 vs. Dallas)

SEASON: 52 (1983; 1969)

Interceptions

Most Interceptions GAME: 7 (10/13/74 at Kansas City;

11/30/52 vs. N.Y. Giants)

SEASON: 37 (1973)

Fewest Interceptions

GAME: 0 (last time 12/15/13 vs. Cincinnati) SEASON: 8 (1940)

Most Interceptions By Opponents GAME: 9 (12/12/65 vs. Philadelphia)

SEASON: 35 (1965)

Fewest Interceptions By Opponents

GAME: 0 (last time 12/8/13 vs. Miami)

SEASON: 9 (2010; 1994)

Most Yards Interceptions Returned

GAME: 147 (10/17/54 vs. Cleveland)

SEASON: 673 (1973)

STEELERS Team Records

Fewest Yards Interceptions Returned

GAME: -3 (12/23/10 vs. Carolina; 10/13/85 at Dallas)

SEASON: 62 (1940)

Most Yards Interceptions Returned By Opponents

GAME: 172 (12/12/65 vs. Philadelphia)

SEASON: 646 (1965)

Fewest Interception Return Yards By Opponents

GAME: 0 (last time 12/9/12 vs. San Diego) SEASON: 47 (1975)

Most Touchdowns On Interceptions

GAME: 2 (8 times, last time 12/12/10 vs. Cincinnati)

SEASON: 5 (1987)

Most Touchdowns On Interceptions By Opponents GAME: 3 (9/29/68 vs. Baltimore; 12/12/65 vs. Philadelphia)

SEASON: 6 (1965; 1964)

Punting

Most Punts

GAME: 12 (10/15/00 vs. Cincinnati)

SEASON: 97 (1994)

Fewest Punts

GAME: 0 (3 times, last time 12/26/04 vs. Baltimore)

SEASON: 59 (1995)

Most Punts By Opponents

GAME: 11 (5 times, last time 12/3/95 vs. Houston)

SEASON: 100 (1979)

Fewest Punts By Opponents

GAME: 0 (9/17/89 at Cincinnati)

SEASON: 54 (1960; 1954)

Highest Punting Average

SEASON: 47.0 (1961)

Highest Punting Average By Opponents

SEASON: 45.8 (1998)

Punt Returns

Most Punt Returns

GAME: 10 [12/16/79 vs. Buffalo]

SEASON: 71 (1976) Most Punt Returns By Opponents

GAME: 10 (12/5/93 vs. New England)

SEASON: 51 (1970)

Most Yardage By Punt Returns

GAME: 178 [11/29/42 vs. Brooklyn]

SEASON: 774 (1974)

Most Yardage By Punt Returns By Opponents

GAME: 167 (11/6/77 at Denver)

SEASON: 678 (1993)

Most Touchdowns By Punt Returns

GAME: 1 (several times, 12/15/13 vs. Cincinnati)

SEASON: 3 (1952)

Most Touchdowns By Punt Returns By Opponents

GAME: 2 [10/24/93 at Cleveland; 11/1/59 at Chicago Cardinals)

SEASON: 3 (1993; 1959)

Kickoff Returns

Most Kickoff Returns

GAME: 9 (9/25/88 at Buffalo)

SEASON: 74 (1988)

Most Kickoff Returns By Opponents

GAME: 10 (12/18/66 at Atlanta)

SEASON: 88 (1995)

Most Kickoff Return Yardage

GAME: 226 [11/17/68 vs. Cleveland] SEASON: 1,581 (2009)

Highest Kickoff Return Average

SEASON: 28.9 (1952)

Most Kickoff Return Yardage By Opponents

GAME: 259 [12/18/04 at N.Y. Giants]

SEASON: 1,795 (2009)

Highest Kickoff Return Average By Opponents SEASON: 24.7 (1964)

Most Touchdowns By Kickoff Returns GAME: 1 [last time 9/19/10 at Tennessee]

SEASON: 2 (1988; 1952)

Most Touchdowns By Kickoff Returns

By Opponents

GAME: 1 (many times, last time 12/19/10 vs. N.Y. Jets)

SEASON: 4 (2009)

Penalties

Most Penalties

GAME: 17 (10/30/77 at Baltimore)

SEASON: 122 (1977)

Most Penalties By Opponents

GAME: 14 (3 times, last time 11/5/00 at Tennessee)

SEASON: 120 (2005)

Most Penalties Combined, Both Teams

GAME: 25 [12/18/05 at Minnesota]

SEASON: 219 (2005; 1984)

Fewest Penalties Combined, Both Teams

GAME: 0 (11/10/40 vs. Philadelphia; 10/28/34 at Brooklyn)

SEASON: 98 (1941; 1962; 1965)

Most Penalty Yards

GAME: 163 (11/21/10 vs. Oakland)

SEASON: 1,005 (2003)

Most Penalty Yards By Opponents

GAME: 145 (12/1/63 vs. Philadelphia)

SEASON: 1,031 (2005)

Most Penalty Yards Combined, Both Teams

GAME: 239 (10/25/70 at Oakland)

SEASON: 1,897 (1978)

Fewest Penalty Yards Combined, Both Teams

GAME: 0 [11/10/40 vs. Philadelphia; 10/28/34 at Brooklyn]

SEASON: 858 (1941 - 11 games)

941 (1965 - 14 games)

1,322 (2001 - 16 games)

Fumbles

Most Fumbles

GAME: 10 (10/9/43 vs. N.Y. Giants)

SEASON: 47 (1979)

Most Fumbles By Opponents

GAME: 9 [12/23/90 vs. Cleveland] SEASON: 42 (1976)

Most Fumbles Lost

GAME: 7 (10/14/79 at Cincinnati)

SEASON: 29 (1950)

Most Fumbles Lost By Opponents

GAME: 8 [12/23/90 vs. Cleveland]

SEASON: 24 (1976)

STEELERS Team Records

Miscellaneous

Most Shutouts

SEASON: 5 (1976)

Most Shutouts Against

SEASON: 6 (1934)

Consecutive Quarters Without Scoring a TD* 9 (9/23/90 - 10/7/90)

Consecutive Quarters Without Allowing a TD* 22 (10/10/76 - 11/21/76)

21 [10/1/00 - 11/12/00]

By the Half Records

Scoring-35 points (last time in the 1st half vs. Baltimore 11/5/07)

Total Net Yards-375 (2nd half/0T, 11/10/02 vs. Atlanta)

Turnovers-7 (2nd half, 12/12/65 vs. Philadelphia)

Sacks-8 (2nd half, 10/21/01 at Tampa Bay)

Lead-56 points (2nd half, 11/30/52 vs. N.Y. Giants)

Deficit-51 points (2nd half, 9/10/89 vs. Cleveland)

By the Quarter Records

Scoring-28 points (last time 2nd QT, 12/7/11 vs. Cincinnati)

Total Net Yards-261 (4th QT, 11/14/10 vs. New England)

Turnovers-5 (3rd QT, 9/24/95 vs. Minnesota)

Sacks-6 (4th QT, 10/21/01 at Tampa Bay)

STEELERS Year-By-Year First Downs

Year		G	Tot.	Run	Pass	Pen.
1969	OFF.	14	210	81	115	14
	DEF.	14	260	101 84	142 97	17 25
1970	OFF. DEF.	14	206	84 91	120	25 14
	OFF.	14	226	98	111	17
1971	DEF.	14	225	81	132	12
1972	OFF.	14	228	131	79	18
	DEF.	14	228	79	116	24
1973	OFF. DEF.	14 14	217	111 95	89 91	17 24
	OFF.	14	251	136	98	17
1974	DEF.	14	200	87	83	30
1975	OFF.	14	288	149	125	14
	DEF.	14	214	91 163	97	26
1976	OFF. DEF.	14 14	182	69	94 96	14 17
	OFF.	14	266	122	124	20
1977	DEF.	14	228	80	112	36
1978	OFF.	16	316	133	149	34
-	DEF.	16	264	105	119	40
1979	OFF. DEF.	16 16	337 260	141 95	179 135	17 30
1000	OFF.	16	308	111	177	20
1980	DEF.	16	302	101	171	30
1981	OFF.	16	318	137	156	25
	DEF.	16 9	323 171	114	181 91	28
1982	OFF. DEF.	9	171	69 49	111	11 14
	OFF.	16	312	156	141	15
1983	DEF.	16	278	100	151	27
1984	OFF.	16	302	117	167	18
	DEF.	16	282	87	167	28
1985	OFF. DEF.	16 16	315 273	125 105	165 144	25 24
1000	OFF.	16	292	125	140	27
1986	DEF.	16	303	97	176	30
1987	OFF.	15	263	114	126	23
	DEF.	15	289	94	170	25
1988	OFF. DEF.	16 16	292 319	125 110	140 181	27 28
	OFF.	16	244	106	117	21
1989	DEF.	16	323	112	177	34
1990	OFF.	16	263	93	150	20
	DEF.	16	257	102	130	25

Year		G	Tot.	Run	Pass	Pen.
1991	OFF.	16	254	82	158	14
	Def.	16	320	98	194	28
1992	OFF. DEF.	16 16	284 266	119 99	143 146	22
1993	OFF. DEF.	16 16	307 267	116 74	180 163	11
1994	OFF. DEF.	16 16	307 262	138	148 156	21
1995	OFF.	16	344	117	193	34
	DEF.	16	272	67	181	24
1996	OFF. DEF.	16 16	296 286	138	146 174	12
1997	OFF. DEF.	16 16	326 286	154 80	157 174	15
1998	OFF. DEF.	16 16	268 266	106 88	135 155	27
1999	OFF.	16	295	111	159	25
	DEF.	16	260	92	142	26
2000	OFF.	16 16	283 252	124 82	128 153	31
2001	OFF.	16	314	148	150	16
	DEF.	16	254	70	160	24
2002	OFF.	16	343	119	200	24
	DEF.	16	279	77	178	24
2003	OFF.	16	275	77	174	24
	DEF.	16	270	89	155	26
2004	OFF.	16	310	134	147	29
	DEF.	16	248	79	146	23
2005	OFF.	16	297	120	144	33
	DEF.	16	275	75	179	21
2006	OFF.	16	327	100	201	26
	DEF.	16	269	72	176	21
2007	OFF.	16	298	108	179	11
	DEF.	16	249	74	158	17
2008	OFF.	16	290	93	179	18
	DEF.	16	240	73	149	18
2009	OFF.	16	331	96	210	25
	DEF.	16	274	70	186	18
2010	OFF.	16	295	106	175	14
	DEF.	16	272	61	182	29
2011	OFF.	16	341	96	221	24
	DEF.	16	264	82	156	26
2012	OFF.	16	307	80	202	25
	DEF.	16	273	78	169	26
2013	OFF.	16	312	81	207	24
	DEF.	16	303	106	174	23

STEELERS Year-By-Year Offensive/Defensive Statistics

	To	tal Offe	nse	R	ushing				Passing		
	Yards	Plays	Avg.	Yards	Att.	Avg.	Net	Sacks	Gross	Att/Cmp/Int	Pct.
1969	3,626 4,401	843 898	4.3 4.9	1,542 1,732	400 455	3.9 3.8	2,084 2,669	52/374 33/304	2,458 2,973	391/176/29 410/227/25	45.0 55.4
1970	3,752 3,396	844 906	4.4 4.4	1,715 1,679	432 487	4.0 3.4	2,037 2,317	28/275 26/238	2,312 2,555	384/150/32 393/191/23	39.1 48.6
1971	3,882 4,248	867 881	4.5 4.8	1,758 1,482	416 440	4.2 3.4	2,124 2,766	37/322	2,446 3,060	414/214/26	51.7 57.6
1972	4,231	853	5.0	2,520	497	5.1	1,711	33/294 32/247	1,958	408/235/17 324/156/12	48.1
	3,771 4,070	896 894	4.2	1,715 2,143	445 555	3.9	2,056 1,927	40/337 30/230	2,393	411/206/28 309/140/26	50.1 45.3
1973	3,324 4,375	880 950	3.8 4.6	1,652 2,417	488 546	3.8 4.4	1,672 1,958	33/251 18/196	1,923 2,154	359/164/37 386/166/21	45.7 43.0
1974	3,074	863	3.6	1,608	472	3.4	1,466	52/406	1,872	339/147/25	43.4
1975	4,887 3,661	949 870	5.1 4.2	2,633 1,825	581 431	4.5 4.2	2,254 1,836	31/290 43/358	2,544 2,194	337/191/12 396/183/27	56.7 46.2
1976	4,637 3,322	957 866	4.8 3.8	2,971 1,457	653 452	4.5 3.2	1,666 1,865	27/269 41/313	1,935 2,178	277/143/12 373/158/22	51.6 42.4
1977	4,645 3,692	949 882	4.9 4.2	2,258 1,723	581 493	3.9 3.5	2,387 1,969	27/245 32/285	2,632 2,254	341/173/21 357/157/31	50.7 44.0
1978	4,987	1,046	4.8	2,297	641	3.6	2,690	25/271	2,961	380/212/22	55.8
	4,168 6,258	999 1,080	5.8	1,774 2,603	513 561	3.5 4.6	2,394 3,655	44/361 27/222	2,755 3,877	442/221/27 492/272/26	50.0 55.3
1979	4,270 5,554	1,035	4.1 5.4	1,709 1,986	506 512	3.4	2,561 3,568	49/351 37/264	2,912 3,832	480/226/27 484/250/24	47.1 51.7
1980	5,134	1,036	5.0	1,762	486	3.6	3,372	18/145	3,517	532/280/26 461/247/19	52.6
1981	5,598 5,652	1,042 1,084	5.4 5.2	2,372 1,869	554 500	4.3 3.7	3,226 3,783	27/231 40/325	3,457 4,107	542/302/30	53.6 55.7
1982	2,970 2,874	583 599	5.1 4.8	1,187 762	289 236	4.1 3.2	1,783 2,112	19/139 34/273	1,922 2,385	275/141/16 329/176/17	51.3 53.5
1983	5,014 4,728	1,075 1,006	4.7 4.7	2,610 1,833	614 509	4.3 3.6	2,404 2,895	52/350 50/361	2,754 3,256	409/211/23 447/238/28	51.6 53.2
1984	5,420	1,052 1,016	5.2 4.8	2,179	574 454	3.8 3.6	3,241	35/278 47/390	3,519 3,689	443/240/25	54.2 58.1
1985	4,916 5,350	1,085	4.9	1,617 2,177	541	4.0	3,299 3,173	33/224	3,397	515/299/31 512/254/27	49.6
	4,659 4,811	989 1,075	4.7	1,876 2,223	470 564	3.9	2,783	36/305 20/159	3,088 2,747	484/287/20 491/238/20	59.3 48.5
1986	5,252 4,410	1,049 973	5.0 4.5	1,872 2,144	470 517	4.0	3,380 2,266	43/289 27/198	3,669 2,464	536/311/20 429/198/25	58.0 46.2
1987	4,920	962	5.1	1,610	455	3.5	3,310	26/196	3,506	481/290/27	60.3
1988	5,204 5,805	1,030 1,067	5.1 5.4	2,228 1,864	499 516	4.5 3.6	2,976 3,941	42/331 19/145	3,307 4,086	489/226/20 532/309/20	46.2 58.1
1989	3,996 5,549	955 1,077	4.2 5.2	1,818 2,008	500 498	3.6 4.0	2,178 3,541	51/484 31/180	2,662 3,721	404/210/13 548/290/21	52.0 52.9
1990	4,525 4,115	897 940	5.0 4.4	1,880 1,615	456 446	4.1 3.6	2,645 2,500	33/242 32/228	2,887 2,728	408/237/15 460/236/24	58.1 51.3
1991	4,581	915	5.0	1,627	394	4.1	2,954	45/359	3,313	476/259/16	54.4
1992	5,168 4,906	1,039 989	5.0	1,582 2,156	466 518	3.4 4.2	3,586 2,750	38/257 40/296	3,843 3,046	535/334/19 431/249/14	62.4 57.8
	4,658 5,235	949 1,079	4.9	1,841 2,003	435 491	4.2	2,817 3,232	36/248 48/374	3,065 3,606	478/252/22 540/299/12	52.7 55.4
1993	4,531 5,144	962 1,048	4.7	1,368 2,180	399 546	3.4 4.0	3,163 2,964	42/277 39/283	3,440 3,247	521/277/24 463/266/9	53.2 57.5
1994	4,326	1,008	4.3	1,452	421	3.5	2,874	55/382	3,256	532/280/17	52.6
1995	5,769 4,561	1,110 943	5.2 4.8	1,852 1,321	494 370	3.7 3.6	3,917 3,240	24/176 42/272	4,093 3,512	592/348/21 531/314/22	58.8 59.1
1996	5,140 4,362	1,002 1,009	5.1 4.3	2,299 1,415	525 411	4.4 3.4	2,841 2,947	21/149 51/369	2,990 3,316	456/246/19 547/322/23	53.9 58.9
1997	5,542 4,705	1,058 1,005	5.2 4.7	2,479 1,318	572 403	4.3 3.3	3,063 3,387	20/152 48/294	3,215 3,681	466/253/19 554/295/20	54.3 53.2
1998	4,586	1,014	4.5	2,034	490	4.2	2,552	35/229	2,781	489/274/20	56.0
1999	4,963 4,874	1,002	5.0 4.6	1,642 1,991	479 495	3.4 4.0	3,321 2,883	41/238 37/235	3,559 3,118	482/268/16 535/301/18	55.6 56.3
	4,878 4,766	953 1,009	5.1 4.7	1,958 2,248	450 527	4.4	2,920 2,518	40/247 43/220	3,167 2,738	463/245/14 439/217/10	52.9 49.4
2000	4,713 5,887	985	4.8 5.5	1,693 2,774	425 580	4.0	3,020 3,113	39/229 31/182	3,249 3,295	521/280/17 442/274/12	53.7 60.4
2001	4,137	919	4.5	1,195	339	3.5	2,942	55/367	3,309	525/295/16	56.2
2002	5,952 4,835	1,097 982	5.4 4.9	2,120 1,375	512 359	4.1 3.8	3,832 3,460	34/204 50/313	4,036 3,773	551/350/22 573/336/19	63.5 58.6
2003	4,792 4,783	1,020 968	4.7 4.9	1,488 1,741	446 449	3.3 3.9	3,304 3,042	42/244 35/203	3,548 3,245	532/306/17 484/294/14	57.5 60.7
2004	5,184 4,134	1,012 882	5.1 4.7	2,464 1,299	618 357	4.0 3.6	2,720 2,835	36/250 41/225	2,970 3,060	295/196/11 484/269/19	66.4 55.6
2005	5,149	960	5.4	2,223	549	4.0	2,926	32/178	2,969	379/228/14	60.2
	4,544 5,725	998 1,041	4.6 5.5	1,376	402 469	3.4 4.2	3,168 2,969	47/312 49/293	3,480 4,026	549/312/15 523/312/23	57.4 59.7
2006	4,805 5,239	1,000	4.9 5.2	1,412 2,168	408 511	3.5 4.2	3,393	39/226 47/347	3,480 3,418	529/319/20 442/282/14	60.3
2007	4,262	933	4.6	1,438	361	4.0	2,824	36/243	3,067	536/292/11	54.5
2008	4,991 3,795	1,015 974	4.9 3.9	1,690 1,284	460 390	3.7	3,301 2,511	49/306 51/350	3,607 2,861	442/282/14 533/301/20	63.8 56.5
2009	5,941 4,885	1,014 967	5.9 5.1	1,793 1,438	428 372	4.2 3.9	4,148 3,447	50/348 47/314	4,148 3,761	536/351/14 548/319/12	65.5 58.2
2010	5,525 4,429	993 974	5.6 4.5	1,924 1,004	471 333	4.1 3.0	2,601 3,425	43/289 48/319	3,890 3,744	479/298/9 593/363/21	62.2 61.2
2011	5,957	1,015	5.9	1,903	434	4.4	4,054	42/279	4,333	539/341/15	63.3
2012	4,348 5,324	1,023	4.5 5.2	1,597 1,537	399 412	3.7	2,751 3,787	35/230 37/225	2,981 4,012	530/289/11 574/354/14	54.5 61.7
	4,413 5,400	951 1,023	4.6 5.3	1,450 1,383	391 394	3.7	2,963 4,017	37/196 43/289	3,159 4,306	523/299/10 586/377/14	57.2 64.3
2013	5,402	1,036	5.2	1,849	433	4.3	3,553	34/198	3,751	569/329/10	57.8

STEELERS Miscellaneous Offensive/Defensive Statistics

	Year	Punt/Avg.	Pen/Yds.	Fum/Lost	Tot Pts.	TD	Run	Pass	Ret.	PATs	FGs	T.O.P.
1970 58-00.2		65/40.1	67/659	36/20	218	26	8	17	1	26/26	12/25	
1971 79439 89689 3716 246 28 10 15 3 2932 1												
1972 56445 51794 27/18 292 32 13 16 3 30/32 22/35 26/41 1978 27/14 34/3 37 22 12 3 35/37 26/41 1979 197	-								3			
1972 72403 777712 37720 175 18 6 9 3 1718 15272 175 18 1778 1877 72424 686757 4178 2187 2187 228 8 11 3 2121 1922 1923 1924 19	1971	77/41.5	81/784	27/18	292	32	13	16	3	30/32	22/35	
1974 79.424 88.757 41.18 21.0 22 8 11 3 21.21 19.29 1974 79.39.0 10.4978 33.19 30.5 35 19 12 4 33.35 20.29 1975 89.39.4 89.756 34.23 37.3 46 22 21 3 44.46 17.21 1976 79.49.2 89.706 24.23 37.3 46 22 21 3 44.46 17.21 1976 79.49.2 89.706 24.23 37.3 46 22 21 3 44.46 17.21 1976 79.49.2 89.706 24.23 37.3 46 22 21 3 44.46 17.21 1976 79.49.2 89.706 24.23 37.3 46 22 21 3 44.46 17.21 1977 79.40.3 12.2973 41.28 28.3 37 20 17 0 34.72 91.4 1979 86.40.0 108.943 35.77 356 46 16 28 2 44.45 12.26 1979 86.40.0 108.943 35.77 356 46 16 28 2 44.45 12.26 1979 86.40.0 108.943 35.77 356 46 16 28 2 44.45 12.26 1970 86.40.0 108.943 47.75 41.2 22 21 10 1 21.22 14.25 1970 86.40.0 108.943 47.75 41.2 22 21 25 3 34.77 19.28 1980 79.40.7 93.806 22.74 31.3 37 9 25 3 34.77 19.28 1981 79.42.1 11.293 89.18 35.2 42 15 26 1 3 34.7 19.28 1981 79.42.1 11.2960 31.16 29.7 35 10 22 3 33.35 18.03 1982 59.44 59.796 44.20 35.5 39 17 15 7 20.79 10.11 1983 88.41 96.796 34.72 35.5 39 17 15 7 20.79 15.20 1984 70.412 11.2948 40.15 38.7 40.1 41.2	1972	74/40.3	77/712	37/20	175	18	6	9	3	17/18	15/27	
1976 91/412 76/575 38/22 189 22 7 14 1 21/22 121/17 1976 93/94 85/706 22/10 162 19 8 9 2 15/19 11/18 1976 76/32 11/059 40/14 348 43 3 9 0 40/41 11/18 1977 73/63 12/272 41/28 288 37 20 17 0 34/37 91/41 1978 66/400 109/43 35/17 35/6 46 16 28 2 44/45 12/26 1978 66/400 109/43 35/17 35/6 46 16 28 2 44/45 12/26 1978 66/400 109/43 35/17 35/6 46 16 28 2 44/45 12/26 1979 66/402 108/968 47/26 41/26 27 25 25 26 1 50/52 18/30 1980 73/40 73/40 38/17 35/6 45 16 28 2 44/45 12/26 1980 73/40 73/40 38/17 35/6 45 16 28 2 44/45 12/26 1980 73/40 73/40 38/17 35/6 45 16 28 2 44/45 12/26 1980 73/40 73/40 38/17 35/6 45 15 26 1 30/47 19/28 1980 73/40 73/40 33/16 33/20 35/17 35/6 47 21 25 3 34/37 19/28 1980 73/40 73/40 33/16 33/20 35/6 47 21 25 1 38/46 12/17 1981 73/40 73/40 33/16 297 35 10 22 3 33/35 18/33 1981 73/40 73/40 33/16 297 35 10 22 3 33/35 18/33 1982 33/31 44/345 17/8 14/3 17/7 5 15 0 17/17 5 17/17 5 17/17 1983 83/40 45/45 13/46 44/45 13/8 14/4 17/7 5 17/4 1 22/34 1984 70/41 11/40 14/40 13/47 13/40 13	1973	75/42.4	86/757	41/18	210	22	8	11	3	21/21	19/29	
1976 99/401 95/700 22/10 16/2 19 8 9 2 15/19 11/18/19 14/26 75/392 11/19/35 44/26 13/8 14 5 9 0 13/14 14/26 13/8 14 5 9 0 13/14 14/26 13/8 14 5 9 0 13/14 14/26 13/8 14 5 9 0 13/14 14/26 13/8 14 5 9 0 13/14 14/26 13/8 14 5 9 0 13/14 14/26 14/2	1974				189							
1977 73/56.3 12/29/73 44/24 13/8 14 5 9 0 13/14 14/24 1977 73/56.3 12/29/73 44/18 283 37 20 17 0 34/37 9/14 1978 66/40.0 10/64/3 36/17 36/5 46 16 28 2 44/48 12/26 1978 66/40.1 10/64/3 36/17 36/5 46 16 28 2 44/48 12/26 1978 66/40.2 10/64/3 36/17 36/5 46 16 28 2 44/48 12/26 1970 10/64/0 95/744 32/15 26.2 31 9 19 3 28/31 16/26 1980 76/64/2 111/933 38/18 35/2 42 15 26 1 39/42 19/26 1980 76/64/2 111/933 38/18 35/2 42 15 26 1 39/42 19/26 1981 84/43.3 97/640 39/22 35/6 47 21 25 1 38/46 12/17 1982 48/40.4 59/45/8 18/9 20/6 25 7 17 1 22/23 10/12 1982 48/40.4 59/45/8 18/9 20/6 25 7 17 1 22/23 10/12 1983 88/41.1 96/782 34/17 30/3 37 14 19 4 36/37 15/20 1984 90/42.4 10/704/5 30/11 31/0 35 12 19 4 34/35 22/28 1984 90/42.4 10/704/5 30/11 31/0 35 12 19 4 34/35 22/28 1985 88/403 88/67/8 34/15 35/5 43 19 18 6 40/41 19/25 1986 88/38 18/66 31/9 37/9 40 14 23 3 40/40 33/42 1986 88/38 18/66 31/9 37/9 40 14 23 3 40/40 33/42 1987 76/99 36/70 30/15 35/5 35 17 15 4 34/35 22/28 1987 76/99 36/70 37/14 36/70 35/5 35 11 13 7 31/31 22/23 1987 76/40.7 76/90 34/15 36/5 35 35 31 31 37 3 3 4	1975		89/756 85/700									
1976 66/400 108/943 35/17 356 46 16 28 2 44/44 12/26 1978 66/400 108/943 33/21 195 22 11 10 1 21/22 14/26 1979 100/400 95/744 32/15 262 31 9 19 3 28/31 16/26 1980 66/402 11/943 32/15 262 31 9 19 3 28/31 16/26 1980 66/402 11/943 32/15 262 31 9 19 3 28/31 16/26 1980 66/402 11/943 32/15 262 31 9 19 3 28/31 16/26 1980 66/402 11/943 32/15 262 31 9 19 3 28/31 16/26 1980 66/402 11/943 39/240 30/22 356 47 21 25 1 38/46 12/17 1981 78/421 11/940 31/16 297 35 10 22 3 33/42 10/26 1982 49/40 59/493 18/9 204 25 7 17 1 22/23 10/12 1983 80/419 99/336 42/20 355 39 17 15 7 38/39 27/31 1983 80/419 99/336 42/20 355 39 17 15 7 38/39 27/31 1984 70/412 11/948 40/15 387 45 13 25 7 45/45 24/22 1985 78/381 88/669 31/13 375 46 41 23 3 40/40 33/42 1985 78/381 88/669 31/13 375 46 41 23 3 40/40 33/42 1986 82/390 10/876 31/13 336 39 10 22 7 36/38 22/39 1987 70/332 95/771 41/17 299 34 8 22 4 31/44 20/26 1988 65/402 10/896 31/13 336 39 10 22 7 36/38 22/39 1989 65/402 10/896 31/13 336 39 10 22 7 36/38 22/39 1980 82/390 10/876 31/13 336 39 10 22 7 36/38 22/39 1980 65/402 96/803 31/13 336 39 10 22 7 36/38 22/39 1980 65/402 96/803 31/13 336 39 10 22 7 36/38 22/39 1980 65/402 96/803 31/13 336 39 10 22 7 36/38 22/39 1980 65/402 96/803 31/13 336 39 10 22 7 36/38 22/39 1980 65/402 96/803 31/13 336 39 10 22 7 36/38 22/39 1980 65/403 96/803 31/13 336 39 10 22 7 36/38 22/39 1980 65/404 96/803 31/13 336 39 10 22 2 3 34/	1976											
1978 82/934 106/954 33/21 195 22 11 10 1 21/22 14/26 1978 100/400 95/744 32/15 262 31 9 19 3 28/31 16/26 1980 65/402 11/933 38/18 35/2 42 15 26 1 30/42 19/28 1980 73/407 93/806 23/14 313 37 9 25 3 34/37 19/29 1981 78/421 11/996 33/16 297 35 10 22 3 33/35 18/33 18/32 25 25 25 26 2 3 34/37 19/29 18/34 11/2960 31/16 297 35 10 22 3 33/35 18/33 18/34 11/2960 31/16 297 35 10 22 3 33/35 18/33 18/34 11/2960 31/16 297 35 10 22 3 33/35 18/33 18/34 11/2961 31/16 297 35 10 22 3 33/35 18/33 18/34 11/2961 31/16	1977											
1976	1978											
1980 66/402 111/933 38/18 352 42 15 26 1 39/42 19/28 1981 73/40,7 93/906 23/14 313 37 9 25 3 34/27 19/29 1981 73/40,7 93/906 39/22 356 47 21 25 1 38/46 12/17 1982 49/40.4 59/459 18/9 204 25 7 17 1 22/23 10/12 1983 80/41.9 99/386 42/20 355 39 17 15 7 38/39 27/31 1984 70/41.2 112/946 40/15 387 45 13 25 7 45/45 24/22 1984 70/41.2 112/948 40/15 387 45 13 25 7 45/45 24/22 1984 70/41.2 112/948 40/15 387 45 13 25 7 45/45 24/22 1985 78/381 85/665 33/15 37/5 40 14 23 3 40/40 33/42 1986 86/40,7 26/40 33/45 23/25 1986 86/40,7 26/40 33/45 23/25 1987 70/392 95/771 41/17 299 34 8 22 4 31/24 22/29 1987 70/392 95/771 41/17 299 34 8 22 4 31/24 22/29 1988 65/40,7 79/705 35/13 421 49 20 25 4 47/49 26/25 1988 65/40,7 79/705 35/13 421 49 20 25 4 47/49 26/26 1989 66/40,7 79/705 35/13 421 49 20 25 4 47/49 26/26 1980 66/37,2 110/928 40/11 326 38 16 17 5 37/38 19/27 1980 66/37,2 110/928 40/11 326 38 16 17 5 37/38 19/27 1980 66/37,2 110/928 40/11 366 38 16 17 5 37/38 19/27 1980 66/37,2 110/928 40/11 366 38 16 17 5 37/38 19/27 1981 66/37,2 110/928 40/11 36/6 38 16 17 5 37/38 19/27 1982 74/42,0 10/414 34/21 25 24 6 15 3 24/24 24/24 24/24 1983 66/40,7 86/60,7 86/	1979		108/866							50/52		
1981 784433 97/840 39/22 356 47 21 25 1 38/46 12/17 1982 78/421 11/2960 31/16 297 35 10 22 3 33/35 18/37 1982 49/404 59/459 18/9 204 25 7 17 1 22/23 10/12 1983 80/419 99/836 42/20 355 39 17 15 7 38/39 27/31 1984 70/412 11/2948 40/15 387 45 13 25 7 45/45 24/22 1984 70/412 11/2948 40/15 387 45 13 25 7 45/45 24/22 1984 70/412 11/2948 40/15 387 45 13 25 7 45/45 24/22 1985 79/31 85/655 31/19 379 40 14 23 3 40/40 33/42 1985 79/31 85/655 31/19 379 40 14 23 3 40/40 33/42 1986 89/30 10/7676 20/13 357 43 15 16 6 1 36/41 19/25 1987 70/332 95/771 41/17 299 34 8 22 4 31/34 22/29 1987 70/332 95/771 41/17 299 34 8 22 4 31/34 22/29 1988 67/40 79/705 35/13 421 49 20 25 4 47/49 26/25 1988 67/40 79/705 35/13 421 49 20 25 4 47/49 26/25 1989 68/30 96/78 40/11 326 38 16 17 5 37/38 19/27 1980 68/30 96/78 40/11 326 38 16 17 5 37/38 19/27 1980 68/30 96/78 40/11 326 38 16 17 5 37/38 19/27 1980 68/40 98/719 33/18 240 26 13 9 4 26/26 18/28 1991 68/32 11/99/80 33/18 240 26 13 9 4 26/26 18/28 1992 74/42 10/69/41 34/41 292 32 8 20 4 31/31 23/33 1991 65/41 84/685 27/11 344 38 14 21 3 36/38 26/41 1993 82/43 77/652 37/14 281 30 6 16 8 23/33 20/27 1994 59/42 10/69/41 34/21 225 24 6 15 3 24/24 19/28 1993 82/43 77/652 37/14 281 30 6 16 8 23/33 20/27 1994 59/42 10/69/63 31/14 29/23 24 4 19/22 2 3 40/40 22/25 1995 66/42 97/66 31/66 27/14 34/4 39 4 21 3 36/38 22/24 1994 59/42 10/69/63 31/14 29/23 24 4 19/22 2 2	1980	66/40.2	111/933	38/18	352	42		26	1	39/42	19/28	
1982 4940.4 594/59 19/9 20/4 25 7 17 1 22/23 10/12 19/14 19/15 53/38.1 44/34.5 17/8 14/6 17 5 12 0 17/17 9/14 19/8 80/41.1 99/83.6 42/20 35/5 39 17 15 7 39/39 27/31 15/20 15/	1981	84/43.3	97/840	39/22	356	47	21	25	1	38/46	12/17	
1983 88/411 99/836 42/20 35/5 39 17 15 7 38/39 27/31 15/20 1	1982	49/40.4	59/459	18/9	204	25	7	17	1	22/23	10/12	
1984 70/412 11/2948 40/15 38/7 35 13 25 7 45/45 24/25	1983	80/41.9	99/836	42/20	355	39	17	15	7	38/39	27/31	
1985		70/41.2	112/948	40/15	387	45	13	25	7	45/45	24/32	30:33
1986 89/34.7 105/876 24/16 307 35 18 16 1 32/34 21/32		79/39.1	85/665	31/9	379	40	14	23	3	40/40	33/42	29:27 30:52
1937 1078/16 3173 336 39 10 22 7 30/38 22/39 22/39 34/38 22/39 23/												29:08 29:45
1988 67/40,7 79/705 35/13 4211 49 20 25 4 34/36 28/36 1989 69/40,5 96/785 40/21 326 38 16 17 5 37/38 19/27 1990 64/40,9 89/719 33/18 26/32 38 16 17 5 37/38 19/27 1991 65/37,2 110/928 40/17 292 33 11 20 2 32/33 20/25 1991 65/41,6 34/685 27/11 344 38 14 21 3 38/36 26/41 1992 77/42,0 104/814 34/21 225 24 6 15 3 24/24 19/28 1993 89/42,5 100/861 28/15 30/8 32 13 16 3 32/32 28/30 1994 97/39,7 119/974 18/8 316 35 15 17 3 32/32 24/29 1994 97/39,7 119/974 18/8 316 35 15 17 3 32/32 24/29 1995 59/40,1 109/83 31/14 234 234 237 7 12 4 22/22 24/29 1995 59/40,1 109/83 31/14 234 237 7 12 4 22/22 24/29 1996 72/40,2 91/763 31/14 234 237 7 12 4 22/22 24/29 1997 58/43,3 101/931 30/12 32/7 37/9 24 4 34/34 32/35 1998 86/43,8 97/746 28/17 25/7 27 7 17 3 26/26 21/26 1999 58/43,3 101/931 30/12 32/7 37 9 24 4 34/34 23/25 1996 72/40,7 84/655 27/14 344 39 18 15 6 37/27 23/30 1996 72/40,7 84/655 27/14 34/4 39 18 15 6 37/27 23/30 1996 72/40,7 84/655 27/14 34/4 39 18 15 6 37/27 23/30 1997 54/42,6 95/861 25/14 37/2 24/4 19 22 3 40/40 22/25 1998 82/43,5 79/690 18/12 263 26 8 13 5 23/23 24/24 1999 92/40,6 101/813 29/14 320 36 10 20 6 34/35 20/26 1998 82/43,5 79/690 18/12 263 26 8 13 5 23/23 24/24 1999 92/40,6 101/813 29/14 320 36 10 20 6 34/35 20/26 1998 82/43,5 79/690 18/12 263 26 8 13 5 23/23 24/24 2000 81/43,3 101/697 24/11 321 35 19 12 4 32/33 25/30 2000 81/43,3 101/497 24/41 390 38 17 16 5 34/37 30/44 2001 66/41,4 66/61												30:15 29:44
1998 67/40,7 79/705 35/13 421 49 20 25 4 47/49 26/32 1998 89/40,5 96/785 40/21 326 38 16 17 5 37/38 19/27 1990 64/40,9 89/719 33/18 240 26 13 9 4 26/26 18/28 20/25 21/30 21/3												30:16 28:31
1990 69/40.5 96/785 40/21 326 38 16 17 5 37/38 19/27 1990 64/40.9 89/719 33/18 240 25 13 9 4 26/26 18/28 1991 75/39.1 116/33 37/14 292 32 8 20 4 31/31 23/33 1992 74/42.1 106/941 28/18 299 31 13 15 3 29/31 28/36 1992 74/42.1 106/941 28/18 299 31 13 15 3 29/31 28/36 1993 89/42.5 100/861 28/15 308 32 13 16 3 32/32 28/30 1993 89/42.5 100/861 28/15 308 32 13 16 3 32/32 28/30 1994 97/39.7 119/974 18/8 316 35 15 17 3 32/32 24/29 1994 97/39.7 119/974 18/8 316 35 15 17 3 32/32 24/29 1995 59/40.1 109/839 24/13 407 44 17 21 6 39/39 34/41 1995 59/40.1 109/839 24/13 407 44 17 21 6 39/39 34/41 1996 72/40.7 84/665 27/14 344 39 18 15 6 37/37 23/30 1996 72/40.7 84/665 27/14 344 39 18 15 6 37/37 23/30 1997 64/42.6 95/861 25/14 37/2 44 19 22 3 40/40 22/25 1998 76/45.8 106/854 28/17 25/7 27 7 17 3 26/26 21/26 1999 82/43.5 79/690 18/12 263 26 8 13 5 23/23 26/32 1999 82/43.5 79/690 18/12 263 26 8 13 5 23/23 26/32 1999 82/43.5 79/690 18/12 263 26 8 13 5 23/23 26/32 1999 82/43.5 79/690 18/12 263 26 8 13 5 23/23 26/32 1999 92/40.6 101/813 29/14 320 36 10 20 6 34/35 20/26 1999 92/40.6 101/813 29/14 320 36 10 20 6 34/35 20/26 1999 36/41.4 36/737 28/9 352 38 17 16 5 34/37 30/44 2000 81/43.3 105/876 25/18 25/5 24 9 13 2 24/24 29/34 2001 63/41.4 36/737 28/9 352 38 17 16 5 34/37 30/44 2004 66/43.8 109/475 26/11 327 345 41 16 19 6 34/35 20/26 2005 66/41.3 69/611 27/14 353 42 16 23 34/41 20/27 2006 66/41.3 69/611 27/14 35		67/40.7	79/705	35/13	421	49	20	25		47/49	26/32	31:29 28:50
1990 64/40.9 89/719 33/18 240 26 13 9 4 26/26 18/28 1991 65/41.6 84/695 27/11 344 38 14 21 3 38/38 26/41 1992 74/42.1 106/941 28/18 299 31 13 15 3 29/31 28/36 1993 88/42.5 100/861 28/15 308 32 13 15 3 24/24 19/28 1993 88/42.5 100/861 28/15 308 32 13 16 3 32/32 28/30 1994 97/39.7 119/974 18/8 316 35 15 17 3 32/32 24/29 1994 97/39.7 119/974 18/8 316 35 15 17 3 32/32 24/29 1995 59/40.1 109/839 24/13 407 44 17 21 6 39/39 34/41 1995 58/43.3 101/931 30/12 327 37 9 24 4 34/34 23/25 1996 72/40.7 84/665 27/14 344 39 18 15 6 37/37 23/30 1997 54/42.6 95/861 25/14 37/2 44 19 22 3 40/40 22/25 1997 54/42.6 95/861 25/14 37/2 44 19 22 3 40/40 22/25 1998 82/43.5 79/690 18/12 263 26 8 13 5 23/23 26/32 1999 82/43.5 79/690 18/12 263 26 8 13 5 23/23 24/24 1999 82/40.6 101/813 29/14 30/3 30 8 17 5 23/24 32/41 1999 82/43.5 109/845 19/7 317 35 44 19 2 3 30/31 1998 76/45.8 106/854 28/13 30/3 30 8 17 5 23/24 32/41 1999 82/40.6 101/813 29/14 320 36 10 20 6 34/35 20/26 1999 82/40.6 101/813 29/14 320 36 10 20 6 34/35 20/26 2000 81/43.3 105/876 25/18 25/5 24 9 13 2 24/24 29/34 2001 63/41.4 96/737 28/9 352 38 17 16 5 34/37 23/30 2004 63/41.0 90/712 26/14 390 33 10 19 4 31/32 23/22 2005 63/41.0 90/712 26/14 390 33 10 19 4 31/32 23/22 2006 66/41.3 69/611 27/14 353 42 16 23 3 41/41 20/27 2007 88/42.4 80/651 21/8 393 46 9 34 3 44/44 20/27 2008 66/41.3 69/611 27/14 353 42 16 23 3 3 41/41 20/27 2009 88/43.3 104/862 16/9 315	1989	69/40.5	96/785	40/21	326	38	16	17	5	37/38	19/27	31:10 30:06
1992 65/41.6 84/685 27/11 344 38 14 21 3 38/38 26/41 1992 74/42.0 104/814 28/18 299 31 13 15 3 29/31 28/36 1993 88/42.5 100/861 28/15 308 32 13 16 3 32/32 28/30 1994 97/39.7 119/974 18/8 316 35 15 17 3 32/32 24/29 1994 97/39.7 119/974 18/8 316 35 15 17 3 32/32 24/29 1995 59/40.1 109/839 24/13 407 44 17 21 6 39/39 34/41 1995 58/43.3 101/931 30/12 327 37 9 24 4 34/34 23/25 1996 72/40.7 84/665 27/14 344 39 18 15 6 37/37 23/30 1996 86/43.8 97/746 28/17 25.7 27 7 17 3 26/26 21/26 1997 66/42.5 90/708 26/14 33/2 34 19 22 3 40/40 22/25 1998 82/33.5 79/690 18/12 263 26 8 13 5 23/23 26/32 1999 84/45.5 119/945 19/7 317 35 34 19 2 2 3 1999 84/45.5 119/945 19/7 317 35 4 19 2 2 3 1999 84/45.5 119/945 19/7 317 35 4 19 2 2 3 1990 84/45.2 119/945 19/7 317 35 4 19 2 2 3 1991 84/45.2 119/945 19/7 317 35 4 19 2 2 3 1992 84/45.2 119/945 19/7 317 35 4 19 2 2 3 1993 84/45.2 119/945 19/7 317 35 4 19 2 2 3 1994 84/45.2 119/945 19/7 317 35 4 19 2 2 3 2000 81/43.3 105/876 25/18 25/5 24 9 13 2 24/24 29/34 2001 87/42.3 71/585 27/12 212 26 5 19 2 2 23/24 9/20 2002 63/41.0 90/712 26/14 390 31 10 19 4 31/32 23/32 2003 84/41.4 111/1,005 24/11 327 345 41 16 19 6 3/35 23/24 2004 67/43.0 99/837 20/8 37/2 24/1 16 20 5 34/37 30/44 2005 68/43.8 104/882 16/9 315 26 8 14 4 24/24 23/27 2006 68/43.8 104/882 16/9 315 36 9 21 6 6 6 6 6 6 6 6 6	1990	64/40.9	89/719	33/18	240	26	13	9	4	26/26	18/28	29:54 27:05
1992 74/42.0 104/814 34/21 225 24 6 15 3 24/24 19/28 1993 89/42.5 100/861 28/15 308 32 13 16 3 32/32 28/30 1994 97/39.7 119/974 18/8 316 35 15 17 3 32/32 24/29 1994 97/39.7 119/974 18/8 316 35 15 17 3 32/32 24/29 1995 59/40.1 109/839 24/13 407 44 17 21 6 39/39 34/41 1996 72/40.7 84/665 27/14 344 39 18 15 6 37/37 23/30 1996 72/40.7 84/665 27/14 344 39 18 15 6 37/37 23/30 1997 64/42.6 95/861 25/14 372 44 19 22 3 40/40 22/25 1998 86/43.8 97/746 28/17 257 27 7 17 3 26/26 21/26 1998 82/43.5 79/690 26/14 307 31 5 24 1 26/26 21/26 1998 82/43.5 79/690 18/12 263 26 8 13 5 23/23 26/32 1999 84/45.2 119/945 19/7 317 35 14 19 2 2 3 30/41 1999 92/40.6 101/813 29/14 320 36 10 20 6 34/35 20/26 2000 81/43.3 105/876 25/18 25/5 24 9 13 2 24/24 29/34 2001 87/42.3 71/585 27/12 212 26 5 19 2 23/24 9/20 2002 63/41.0 90/712 26/14 390 43 15 26 2 3/373 23/30 2003 84/41.4 111/1,005 24/11 327 345 41 16 19 6 37/38 20/26 2004 67/43.0 99/837 22/17 345 41 16 19 6 37/38 20/26 2005 86/43.8 104/865 22/13 32/53 34/41 16 19 6 37/38 20/26 2006 86/43.8 104/865 22/13 32/53 34/41 32/53 34/41 34/4	1991	65/41.6	84/685	27/11	344	38	14	21	3	38/38	26/41	32:55
1993 82/43.9 77/652 37/14 281 30 6 16 8 29/30 24/29	1992	74/42.0	104/814	34/21	225	24	6	15	3	24/24	19/28	32:05 27:55
1994 97/422 91/63 31/14 234 23 7 12 4 22/22 24/29 1995 85/43.3 101/931 30/12 327 37 9 24 4 34/34 23/25 1996 72/40.7 84/665 27/14 344 39 18 15 6 37/37 23/30 1997 64/42.6 95/861 25/14 372 24 4 19 22 3 40/40 22/25 1997 64/42.6 95/861 25/14 372 44 19 22 3 40/40 22/25 1998 82/43.5 79/690 18/12 263 26 8 13 5 23/23 26/22 1998 82/43.5 79/690 18/12 263 26 8 13 5 23/23 26/22 1998 82/43.5 79/690 18/12 263 26 8 13 5 23/23 26/22 1999 84/45.2 119/945 29/17 317 35 14 19 2 30/31 25/29 1999 84/45.2 119/945 19/7 317 35 14 19 2 30/31 25/29 2000 91/43.3 81/667 24/11 321 35 19 12 4 32/33 25/30 2000 81/43.3 105/876 25/18 255 24 9 13 2 24/24 29/34 2001 82/42.3 71/585 27/12 212 26 5 19 2 23/24 9/0 2002 72/40.3 106/927 22/17 345 41 16 19 6 37/38 20/26 2003 84/41.4 111/1,005 24/11 327 38 14 16 19 6 37/38 20/26 2004 65/43.0 99/837 20/8 372 41 16 20 5 5 40/40 28/33 2004 65/43.0 99/837 20/8 372 38 41 16 20 5 40/40 28/33 2005 69/41.7 99/876 22/91 389 45 21 21 3 4/45 24/29 2006 66/41.3 69/611 27/14 353 42 16 23 3 41/41 20/27 2007 68/42.4 80/651 21/8 393 46 9 34 3 4/44 23/27 2007 68/42.4 80/651 21/8 393 46 9 34 3 4/44 23/27 2007 68/42.4 80/651 21/8 393 46 9 34 3 4/44 23/27 2007 88/43.8 104/862 16/9 315 36 9 21 6 6/66 21/27 2007 68/42.4 80/651 21/8 393 46 9 34 3 4/44 23/27 2007 68/42.4 80/651 21/8 393 46 9 34 3 4/44 23/27 2008 68/43.8 104/862 16/9 315 6 22 3 23/30 18/22 2007 68/42.4 80/651 21/8 393 46 9 34 3	1993	82/43.9	77/652	37/14	281	30	6	16	8	29/30	24/29	32:15 27:45
1996 85/43.3 101/931 30/12 327 37 9 24 4 34/34 23/25 1996 86/43.8 97/746 28/17 257 27 7 17 3 26/26 21/26 1997 64/42.6 95/861 25/14 372 24 19 22 3 40/40 22/25 1998 82/43.5 79/690 26/14 307 31 5 24 1 26/26 21/26 1998 82/43.5 79/690 18/12 263 26 8 13 5 23/23 26/32 1998 82/43.5 79/690 18/12 263 26 8 13 5 23/23 26/32 1999 84/45.2 119/945 21/3 30/3 30 8 17 5 23/24 32/41 1999 84/45.2 119/945 19/7 317 315 14 19 2 30/31 25/29 1999 84/45.2 119/945 19/7 317 315 14 19 2 30/31 25/29 2000 91/43.3 81/667 24/11 321 35 19 12 4 32/33 25/30 2000 81/43.3 81/667 24/11 321 35 19 12 4 32/33 25/30 2001 85/41.4 86/737 28/9 352 38 17 16 5 34/37 30/44 2001 85/42.3 71/585 27/12 212 26 5 19 2 23/24 9/20 2002 77/40.3 106/927 22/17 345 41 16 19 6 37/38 20/26 2003 84/41.4 111/1.005 24/11 300 33 10 19 4 31/22 23/32 2004 85/43.0 99/837 20/8 372 41 16 20 5 40/40 28/33 2005 86/41.7 99/876 22/91 389 45 21 21 3 45/45 24/29 2006 66/41.3 69/611 27/14 353 42 16 23 3 41/41 20/27 2007 68/42.4 80/651 21/8 393 46 9 34 3 44/44 23/25 2007 76/43.0 99/812 26/10 347 38 16 19 3 36/37 27/31 2007 2008 2009	1994	97/42.2	91/763	31/14	234	23	7	12	4	22/22	24/29	31:58 28:02
1996 86/43.8 97/746 28/17 257 27 7 17 3 26/26 21/26 1997 66/42.5 90/768 25/14 372 44 19 22 3 40/40 22/25 1998 76/45.8 106/854 28/13 303 30 8 17 5 23/24 26/32 1998 76/45.8 106/854 28/13 303 30 8 17 5 23/24 32/41 1999 84/45.2 119/945 19/7 317 375 14 19 2 30/31 25/29 1999 84/45.2 119/945 19/7 317 375 14 19 2 30/31 25/29 2000 91/43.3 81/667 24/11 321 35 19 12 4 32/33 25/30 2000 91/43.3 105/876 25/18 255 24 9 13 2 24/24 29/34 2001 63/41.4 86/737 28/9 352 38 17 16 5 34/37 30/44 2001 63/41.4 86/737 28/9 352 38 17 16 5 34/37 30/44 2002 63/41.0 90/712 26/14 390 43 15 26 2 23/24 9/20 2002 63/41.0 90/712 26/14 390 43 15 26 2 23/24 9/20 2003 84/41.4 111/1005 24/11 300 33 10 19 4 31/32 23/32 2004 67/43.0 99/837 20/8 37/2 41 16 20 4 30/25 23/24 2004 67/43.0 99/837 20/8 37/2 41 16 20 5 40/40 28/33 2005 69/41.7 99/876 22/9 389 45 21 21 3 45/45 24/30 2006 86/41.3 69/611 27/14 353 42 16 23 3 3 41/41 20/27 2007 88/42.4 80/651 21/8 393 46 9 34 3 3 3 3 3 3 3 3	1995	85/43.3	101/931	30/12	327	37	9	24	4	34/34	23/25	32:36 27:24
1998	1996	86/43.8		28/17	257	27	7	17	3	26/26		30:08 29:52
Texas Texa	1997											32:05 27:55
1999 92/40.6 101/813 29/14 320 36 10 20 6 34/35 20/26	1998							13 17	5 5			30:20 29:40
2000 91/43.3 81/667 24/11 321 35 19 12 4 32/33 25/30 2001 81/43.3 105/876 25/18 255 24 9 13 2 24/24 29/34 2001 83/41.4 86/73? 28/9 352 38 17 16 5 34/37 30/44 2001 87/42.3 71/585 27/12 212 26 5 19 2 23/24 9/20 2002 77/40.3 106/927 26/14 390 43 15 26 2 35/37 29/40 2003 84/41.4 111/1005 24/11 300 33 10 19 4 31/32 23/25 21/24 2004 67/30 99/837 20/8 372 41 16 20 4 31/25 21/24 2004 67/30 99/876 28/13 251 26 8 14 4 <th< td=""><td>1999</td><td></td><td></td><td></td><td></td><td></td><td></td><td></td><td></td><td></td><td></td><td>31:28 28:32</td></th<>	1999											31:28 28:32
2001 63/41.4 86/737 28/9 352 38 17 16 5 34/37 30/44 87/42.3 71/595 27/12 212 26 5 19 2 23/24 9/20 2002 63/41.0 90/712 26/14 390 43 15 26 2 35/37 29/40 2003 31/40.1 110/927 22/17 345 41 16 19 6 37/38 20/26 2003 31/40.6 96/70.9 24/11 300 33 10 19 4 31/32 23/32 2004 67/43.0 99/837 20/8 372 41 16 20 5 40/40 28/33 2004 79/42.7 10/4875 28/13 251 26 8 14 4 24/24 23/27 2005 58/41.7 99/876 22/9 389 45 21 21 3 45/45 24/29 <td>2000</td> <td></td> <td></td> <td>24/11 25/18</td> <td></td> <td></td> <td></td> <td></td> <td></td> <td></td> <td></td> <td>31:27 28:33</td>	2000			24/11 25/18								31:27 28:33
2002 63/41.0 90/712 26/14 390 43 15 26 2 35/37 29/40 2003 84/41.4 110/1,005 24/11 300 33 10 19 4 31/32 23/32 2003 91/40.6 96/70.9 24/11 300 33 10 19 4 31/32 23/32 2004 67/43.0 99/837 20/8 372 41 16 20 5 40/40 28/33 2004 79/42.7 10/4875 28/13 251 26 8 14 4 24/24 23/27 2005 69/41.7 99/876 22/9 389 45 21 21 3 45/45 24/29 2005 69/41.7 99/876 22/9 389 45 21 21 3 45/45 24/29 2005 66/41.3 69/611 27/14 353 42 16 23 3 41/41	2001	63/41.4	86/737	28/9	352							34:10 25:50
2003 84/41.4 111/1,005 24/11 300 33 10 19 4 31/22 23/32 2004 91/40.6 96/709 24/11 327 38 14 20 4 32/25 21/24 2004 67/43.0 99/837 20/8 372 41 16 20 5 40/40 28/33 2004 79/42.7 10/4875 28/13 251 26 8 14 4 24/24 23/27 2005 69/41.7 99/876 22/9 389 45 21 21 3 45/45 24/29 2005 80/43.3 120/1,031 30/15 258 27 10 15 2 24/25 24/30 2006 66/41.3 69/611 27/14 353 42 16 23 3 41/41 20/27 86/43.8 104/862 16/9 315 36 9 21 6 36/36 21/27	2002	63/41.0	90/712	26/14	390	43	15	26	2	35/37	29/40	32:47 27:13
2004 67/43.0 99/837 20/8 372 41 16 20 5 40/40 28/33 79/42.7 101/4875 28/13 251 26 8 14 4 24/24 23/27 2005 68/41.7 99/876 22/9 389 45 21 21 3 45/45 24/29 2006 68/41.3 169/611 27/14 353 42 16 23 3 41/41 20/27 2007 68/43.8 104/862 16/9 315 36 9 21 6 36/36 21/27 2007 68/42.4 80/651 21/8 393 46 9 34 3 44/44 23/25 2007 82/43.0 73/556 30/14 269 31 6 22 3 29/30 18/22 2007 78/39.8 95/812 28/10 347 38 16 19 3 36/37 27/21 <td>2003</td> <td>84/41.4</td> <td>111/1,005</td> <td>24/11</td> <td>300</td> <td>33</td> <td>10</td> <td>19</td> <td>4</td> <td>31/32</td> <td>23/32</td> <td>30:42</td>	2003	84/41.4	111/1,005	24/11	300	33	10	19	4	31/32	23/32	30:42
2005 69/41.7 99/876 22/9 389 45 21 21 3 45/45 24/29 2005 80/43.3 1201/031 30/15 258 27 10 15 2 24/25 24/30 2006 66/41.3 69/611 27/14 353 42 16 23 3 41/41 20/27 86/43.8 104/862 16/9 315 36 9 21 6 36/36 21/27 2007 68/42.4 80/651 21/8 393 46 9 34 3 44/44 23/25 2007 82/43.0 73/556 30/14 269 31 6 22 3 29/30 18/22 207 76/39.8 95/812 28/10 347 38 16 19 3 36/37 27/31		67/43.0	99/837	20/8	372	41	16	20	5	40/40	28/33	29:18 34:00
2006 66/41.3 69/611 27/14 35.3 42 16 23 3 41/41 20/27 2006 86/43.8 104/862 16/9 315 36 9 21 6 36/36 21/27 2007 68/42.4 80/651 21/8 393 46 9 34 3 44/44 23/25 2007 82/43.0 73/556 30/14 269 31 6 22 3 29/30 18/22 2008 78/39.8 95/812 28/10 347 38 16 19 3 36/37 27/31		69/41.7	99/876	22/9	389	45	21	21	3	45/45	24/29	26:01 31:16
2007 68/42.4 80/651 21/8 393 46 9 34 3 44/44 23/25 2007 82/43.0 73/556 30/14 269 31 6 22 3 29/30 18/22 78/39.8 95/812 28/10 347 38 16 19 3 36/37 27/31		66/41.3	69/611	27/14	353	42	16	23	3	41/41	20/27	28:44 31:13
78/39.8 95/812 28/10 347 38 16 19 3 36/37 27/31		68/42.4	80/651	21/8	393	46	9	34	3	44/44	23/25	28:47 33:18
91/42.5 91/801 22/9 223 21 7 12 2 21/21 24/27		78/39.8	95/812	28/10	347	38	16	19	3	36/37	27/31	26:42 31:29
72/42.7 85/769 21/11 368 41 10 28 3 41/41 27/31		91/42.5 72/42.7	91/801 85/769	22/9 21/11	223 368	21 41	7	12 28	2	21/21 41/41	24/27 27/31	28:31 32:13
86/42.8 102/903 21/10 324 37 7 22 8 32/32 22/29 74/44.3 100/903 22/9 375 41 15 22 4 38/38 29/37		86/42.8	102/903	21/10	324	37	7	22	8	32/32	22/29	27:47 31:53
81/40.4 86/716 28/14 232 22 5 15 2 18/19 26/30 60/44.7 101/854 16/13 325 36 13 21 2 36/36 23/31		81/40.4	86/716	28/14	232	22	5	15	2	18/19	26/30	28:07
87/43.6 96/777 13/4 227 23 7 15 1 21/21 22/27 78//3.6 92/938 33/16 336 36 8 27 1 3//34 28/31		87/43.6	96/777	13/4	227	23	7	15	1	21/21	22/27	27:27 32:07
2012 88/45.2 100/882 19/10 314 33 9 19 5 30/31 28/33	2012	88/45.2	100/882	19/10	314	33	9	19	5	30/31	28/33	27:53
2013 75/41.1 80/67? 16/10 379 41 9 28 4 39/39 30/32 79/43.0 92/798 21/10 370 41 18 21 2 38/39 28/31	2013		92/798	21/10		41						30:53 29:07

	ng					
Year	Player	Att.	Yards	Avg.	LG	TD
1934	Warren Heller	132	528	4.0	_	1
1935	Art Strutt	92	323	3.5	_	1
1936	Warren Heller	106	332	3.1	_	C
1937	John Karcis	127	513	4.0	_	3
1938	Byron "Whizzer" White (Rookie)	152	567	3.7	_	4
1939	Boyd Brumbaugh	86	282	3.3	_	2
1940	Lou Tomasetti	68	246	3.6	===	1
1941	Dick Riffle	109	388	3.6	54	1
1942	Bill Dudley (Rookie)	162	696	4.3	66	5
1943	Jack Hinkle	116	571	4.9	_	4
1944	John Grigas	185	610	3.2		3
1945 1946	Buist Warren	96	285	3.0	75 42	
1946	Bill Dudley	146 129	604 • 670	4.1 5.2	43	3
1948	Johnny Clement Bob Cifers	112	361	3.2	21	1
1949	Jerry Nuzum	139	611	4.4	64t	
1950	Joe Geri	188	705	3.8	47	2
1951	Fran Rogel	109	385	3.5	51	3
1952	Ray Mathews	66	315	4.8	36	C
1953	Fran Rogel	137	527	3.8	58	2
1954	Fran Rogel	111	415	3.7	16	1
1955	Fran Rogel	168	588	3.5	19	2
1956	Fran Rogel	131	476	3.6	40	í
1957	Billy Wells	154	532	3.5	51	
1958	Tom Tracy	169	714	4.2	64	
1959	Tom Tracy	199	794	4.0	51	3
1960	Tom Tracy	192	680	3.5	28t	
1961	John Henry Johnson	213	787	3.7	44	
1962	John Henry Johnson	251	1,141	4.5	40	7
1963	John Henry Johnson	186	773	4.2	48	4
1964	John Henry Johnson	235	1,048	4.5	45t	7
1965	Dick Hoak	131	426	3.3	42t	
1966	Bill Asbury	169	544	3.2	45	7
1967	Don Shy (Rookie)	99	341	3.4	33t	4
1968	Dick Hoak	175	858	4.9	77t	3
1969	Dick Hoak	151	531	3.5	13	2
1970	John "Frenchy" Fugua	138	691	5.0	85t	7
1971	John "Frenchy" Fuqua	155	625	4.0	30t	4
1972	Franco Harris (Rookie)	188	1,055	5.6	75t	10
1973	Franco Harris	188	698	3.7	35	
1974	Franco Harris	208	1,006	4.8	54	!
1975	Franco Harris	262	1,246	4.8	36	10
1976**	Franco Harris	289	1,128	3.9	30	14
	Rocky Bleier	220	1,036	4.7	28	į
1977	Franco Harris	300	1,162	3.9	61t	11
1978	Franco Harris	310	1,082	3.5	37	8
1979	Franco Harris	267	1,186	4.4	71t	11
1980	Franco Harris	208	789	3.8	26	4
1981	Franco Harris	242	987	4.1	50	1
1982	Franco Harris	140	604	4.3	21	
1983	Franco Harris	279	1,007	3.6	19	į
1984	Frank Pollard	213	851	4.0	52	- 1
1985	Frank Pollard	233	991	4.3	56	:
1986	Earnest Jackson	216	910	4.2	31	
1987	Earnest Jackson	180	696	3.9	39	
1988	Merril Hoge	170	705	4.1	20	:
.989	Tim Worley (Rookie)	195	770	3.9	38	
1990	Merril Hoge	203	772	3.8	41t	
1991	Merril Hoge	165	610	3.7	24	
1992	Barry Foster	390	1,690	4.3	69	1
1993	Leroy Thompson	205	763	3.7	36	
1994	Barry Foster	216	851	3.9	29t	
1995	Erric Pegram	213	813	3.8	38	
.996	Jerome Bettis	320	1,431	4.5	50t	1
.997	Jerome Bettis	375	1,665	4.4	34	
1998	Jerome Bettis	316	1,185	3.8	42	
1999	Jerome Bettis	299	1,091	3.6	35	
000	Jerome Bettis	355	1,341	3.8	30	
001	Jerome Bettis	225	1,072	4.8	48	
2002	Amos Zereoue	193	762	3.9	42	
2003	Jerome Bettis	246	811	3.3	21	
2004	Jerome Bettis	250	941	3.8	29	1
005	Willie Parker	255	1,202	4.7	80t	
2006	Willie Parker	337	1,494	4.4	76	1
	Willie Parker	321	1,316	4.1	32	
2007 2008	Willie Parker	210	791	3.7	34t	

[●] AFC Leader • Team record • NFL leader **AFC Championship game ○ Only time team had two 1,000-yard rushers

Rush	Rushing (Continued)							
Year	Player	Att.	Yards	Avg.	LG	TDs		
2009	Rashard Mendenhall	242	1,108	4.6	60	7		
2010	Rashard Mendenhall	324	1,273	3.9	50t	13		
2011	Rashard Mendenhall	228	928	4.1	68	9		
2012	Jonathan Dwyer	156	623	4.0	34	2		
2013	Le'Veon Bell (Rookie)	244	860	3.5	43	8		

Year	Player	Total Yards	Rush Yards	Rec. Yard
1947	Johnny Clement	676	670	11001 1414
948	Val Jansante	620	-3	62
949	Jerry Nuzum	692	611	8
950	Joe Geri	738	705	3
951	Lynn Chandnois	772	332	44
952	Elbie Nickel (TE)	884	0	88
1953	Lynn Chandnois	882	470	41
1954	Ray Mathews	894	242	65
1955	Ray Mathews	949	187	76
1956	Fran Rogel	564	476	8
1957	Jack McClairen	630	0	63
1958	Tom Tracy	1,249	714	53
1959	Tom Tracy	1,067	794	27
1960	Tom Tracy	1,029	680	34
1961	Buddy Dial	1,053	6	1,04
1962	John Henry Johnson	1,367	1,141	22
1963	Buddy Dial	1,295	0	1,29
1964	John Henry Johnson	1,117	1,048	6
1965	Gary Ballman	905	46	85
1966	Roy Jefferson	808	36	77
1967	J.R. Wilburn	767	0	76
1968	Roy Jefferson	1,131	57	1,07
1969	Roy Jefferson	1,125	46	1,07
1970	John "Frenchy" Fuqua	980	691	28
1971	John "Frenchy" Fuqua	1,052	625	42
1972	Franco Harris (Rookie)	1,235	1,055	18
1973	Franco Harris	767	698	6
1974	Franco Harris	1,206	1,006	20
1975	Franco Harris	1,460	1,246	21
1976	Rocky Bleier	1,330	1,036	29
1977	Franco Harris	1,224	1,162	6
1978	Franco Harris	1,226	1,082	14
1979	Franco Harris	1,477	1,186	29
1980	Franco Harris	985	789	19
1981	Franco Harris	1,237	987	25
1982	Franco Harris	853	604	24
1983	Franco Harris	1,285	1,007	27
1984	John Stallworth Frank Pollard	1,395	0	1,39
1985 1986		1,241	991	25
	Walter Abercrombie	1,272	877	39
1987 1988	Earnest Jackson	748	696	5
1988	Merril Hoge	1,192 1,124	705 180	48 94
1989	Louis Lipps	1,124	772	34
1991	Merril Hoge	989	610	37
1991	Merril Hoge	2,034	1,690	34
1993	Barry Foster	1,022	763	25
1993	Leroy Thompson	1,040	836	20
1995	Byron "Bam" Morris (Rookie) Yancey Thigpen	1,308	1	1,30
1996	Jerome Bettis	1,553	1,431	1,30
1997	Jerome Bettis	1,775	1,665	11
1998	Jerome Bettis	1,275	1,185	9
1999	Jerome Bettis	1,201	1,091	11
2000	Jerome Bettis	1,438	1,341	9
2001	Jerome Bettis	1,120	1,072	4
2002	Hines Ward	1,471	142	1,32
2003	Hines Ward	1,224	61	1,16
2004	Hines Ward	1,029	25	1,00
2005	Willie Parker	1,420	1,202	21
2006	Willie Parker	1,716	1,494	22
2007	Willie Parker	1,480	1,316	16
2008	Hines Ward	1,047	4	1,04
2009	Rashard Mendenhall	1,369	1,108	26
2010	Rashard Mendenhall	1,440	1,273	16
2011	Mike Wallace	1,250	57	1,19
2012	Mike Wallace	843	7	83
2013	Antonio Brown	1,503	4	1,49
		-,	•	-,

[●] AFC Leader • Team record • NFL leader ○ Only time team had two 1,000-yard rushers

Pass							
ear	Player	Att.	Comp.	Yards	TDs	Ints	R
934	Warren Heller	112	31	511	2	15	17
935	Warren Heller	41	9	88	0	8	(
936	Ed Matesic	138	64	850	4	16	36
937	Max Fiske	43	17	318	4	4	58
938	Frank Filchock (Rookie)	101	41	469	3	11	2
939	Hugh McCullough (Rookie)	100	32	443	2	12	1
940	Bill Patterson	117	34	529	3	15	1
941	Boyd Brumbaugh	41	13	260	2	8	3
942	Bill Dudley (Rookie)	94	35	438	2	5	3
943	Roy Zimmerman	124	43	846	9	17	4
944	Johnny Grigas	131	50	690	6	21	3
945	Buist Warren	92	36	368	0	10	1
946	Bill Dudley	90	32	452	2	9	2
947	Johnny Clement	123	52	1,004	7	9	5
948	Ray Evans	137	64	924	5	17	4
949	Joe Geri (Rookie)	77	31	554	5	5	6
950	Joe Geri	113	41	866	6	15	4
951	Chuck Ortmann (Rookie)	139	56	671	3	13	2
952	Jim Finks	336	158	2,307	20 •	19	6
953	Jim Finks	292	131	1,484	8	14	4
954	Jim Finks	306	164	2,003	14	19	6
955	Jim Finks	344	165	2,270	10	26 •	4
956	Ted Marchibroda	275	124	1,585	12	19	4
957	Earl Morrall	289	139	1,900	11	12	6
958	Bobby Layne	268	133	2,339	14	12	7
959	Bobby Layne	297	142	1,986	20	21	6
960	Bobby Layne	209	103	1,814	13	17	6
961	Rudy Bukich	156	89	1,253	11	16	6
962	Bobby Layne	233	116	1,686	9	17	5
963	Ed Brown	362	168	2,982	21	20	7
964	Ed Brown	272	121	1,990	12	19	5
965	Bill Nelsen	270	121	1,917	8	17	5
966	Ron Smith	181	79	1,249	8	12	5
967	Kent Nix	268	136	1,587	8	19	4
968	Dick Shiner	304	148	1,856	18	17	6
969	Dick Shiner	209	97	1,422	7	10	6
970	Terry Bradshaw (Rookie)	218	83	1,422	6	24	3
971		373	203		13	22	5
	Terry Bradshaw			2,259			
972	Terry Bradshaw	308	147	1,887	12	12	6
973	Terry Bradshaw	180	89	1,183	10	15	5
974	Joe Gilliam	212	96	1,274	4	8	5
975	Terry Bradshaw	286	165	2,055	18	9	8
976	Terry Bradshaw	192	92	1,177	10	9	6
977	Terry Bradshaw	314	162	2,523	17	19	7
978	Terry Bradshaw	368	207	2,915	28	20	8
979	Terry Bradshaw	472	259	3,724	26	25	7
.980	Terry Bradshaw	424	218	3,339	24	22	7
981	Terry Bradshaw	370	201	2,887	22	14	8
982	Terry Bradshaw	240	127	1,768	17	11	8
.983	Cliff Stoudt	381	197	2,553	12	21	6
984	Mark Malone	272	147	2,137	16	17	7
985	Mark Malone	233	117	1,428	13	7	7
986	Mark Malone	425	216	2,444	15	18	6
987	Mark Malone	336	156	1,896	6	19	4
988	Bubby Brister	370	175	2,634	11	14	6
989	Bubby Brister	342	187	2,365	9	10	7
990	Bubby Brister	387	223	2,725	20	14	8
991	Neil O'Donnell	286	156	1,963	11	7	7
992	Neil O'Donnell	313	185	2,283	13	9	8
993	Neil O'Donnell	486	270	3,208	14	7	7
994	Neil O'Donnell	370	212	2,443	13	9	7
995	Neil O'Donnell	416	246	2,970	17	7	8
996	Mike Tomczak	401	222	2,767	15	17	7
997	Kordell Stewart	440	236	3,020	21	17	7
998	Kordell Stewart	458	252	2,560	11	18	6
999	Mike Tomczak	258	139	1,625	12	8	7
000	Kordell Stewart	289	151	1,860	11	8	7
000	Kordell Stewart	442	266	3,106	14	11	8
002	Tommy Maddox	377	234	2,836	20	16	8
003	Tommy Maddox	519	298	3,414	18	17	7
004	Ben Roethlisberger (Rookie)	295	196	2,621	17	11	9
005	Ben Roethlisberger	268	168	2,385	17	9	9
006	Ben Roethlisberger	469	280	3,513	18	23	7
007	Ben Roethlisberger	404	264	3,154	32 •	11	10
800	Ben Roethlisberger	469	281	3,301	17	15	8
	Ben Roethlisberger	506	337	4,328	26	12	10
009							9
009 010	Ben Roethlisberger	389	240	3,200	17	5	3
	Ben Roethlisberger Ben Roethlisberger	389 513	24U 324	3,200 4,077	17 21	14	9

[●] AFC Leader ■ Team record ■ NFL leader

ear 934	Receiving (Receptions)	N	V '	4.		
934	Player	No.	Yards	Avg.	LG	T
225	Ben Smith	14	218	15.6	_	
935	Jim Levey	7	112	16.0	_	
936	Wilbur Sortet	14	197	14.1	_	
937	John "Blood" McNally	10 12	168 229	16.8 19.1	_	
938 939	Bill Davidson	21	423	20.1	_	
940	Sam Boyd (Rookie)	15	290	19.3		
941	George Platukis	10	186	18.6	66	
	Don Looney		189	12.6		
942 943	Walt Kichefski	15 17	419	24.6	26 51	
	Tony Bova					
944	Ed Rucinski	22	284	12.9	40t	
945	Tony Bova	15	215	14.3	52	
946	Val Jansante	10	136	13.6	34	
947	Val Jansante	35	599	17.1	46	
148	Val Jansante	39	623	16.0	66t	
149	Val Jansante	29	445	15.3	47t	
150	Val Jansante	26	353	13.6	40	
51	Hank Minarik (Rookie)	35	459	13.1	37	
52	Elbie Nickel (TE)	55	884	16.1	54t	
53	Elbie Nickel (TE)	62	743	12.0	40	
54	Ray Mathews (RB)	44	652	14.8	78t	
55	Ray Mathews (RB)	42	762	18.1	61t	
56	Ray Mathews (RB)	31	540	17.4	64t	
57	Jack McClairen	46	630	13.7	48t	
58	Jimmy Orr	33	910	27.6	78t	
59	Jimmy Orr	35	604	17.3	43	
60	Buddy Dial	40	972	24.3	70t	
61	Buddy Dial	53	1,047	19.8	88t	1
62	Buddy Dial	50	981	19.6	62	
63	Buddy Dial	60	1,295	21.6	83t	
64	Gary Ballman	47	935	19.9	47t	
65	Gary Ballman	40	859	21.5	87t	
66	John Hilton (TE)	46	603	13.1	32t	
67	J.R. Wilburn	51	767	15.0	66t	
68	Roy Jefferson	58	1,074	18.5	62	1
69	Roy Jefferson	67	1,079	16.1	63	
70	Ron Shanklin (Rookie)	30	691	23.0	81t	
71		49	652	13.3	42	
r I	Ron Shanklin John "Frenchy" Fuqua (RB)	49	427	8.7	40t	
72		38	669	17.6	57	
73	Ron Shanklin	30	711	23.7	67	1
73 74	Ron Shanklin	30	365	12.2	31t	1
	Frank Lewis	49	781	15.9		
75	Lynn Swann				43t	1
76	Lynn Swann	28	516	18.4	47	
77	Lynn Swann	50	789	15.8	46	
78	Lynn Swann	61	880	14.4	62	1
79	John Stallworth	70	1,183	16.9	65t	
80	Lynn Swann	44	710	16.1	68t	
81	John Stallworth	63	1,098	17.4	55	
82	Franco Harris (RB)	31	249	8.0	20	
83	Calvin Sweeney	39	577	14.8	42	
84	John Stallworth	80	1,395	17.4	51	1
85	John Stallworth	75	937	12.5	41	
86	Walter Abercrombie (RB)	47	395	8.4	27	
87	John Stallworth	41	521	12.7	45	
88	Louis Lipps	50	973	19.5	89t	
	Merril Hoge (RB)	50	487	9.7	40	
89	Louis Lipps	50	944	18.9	79t	
90	Louis Lipps	50	682	13.6	37	
91	Louis Lipps	55	671	12.2	35	
92	Jeff Graham	49	711	14.5	51	
	Eric Green (TE)	63	9420	15.0	71t	
	John L. Williams (RB)	510	378	7.4	23	
93 94		85	1,307	15.4	43	
93 94	Yancey Thigpen					
93 94 95	Yancey Thigpen Andre Hastings			10.3	38	
93 94 95 96	Andre Hastings	72	739	10.3 17.7	38 69t	
93 94 95 96 97	Andre Hastings Yancey Thigpen	72 79	739 1,398	17.7	69t	
93 94 95 96 97	Andre Hastings Yancey Thigpen Courtney Hawkins	72 79 66	739 1,398 751	17.7 11.4	69t 53	
93 94 95 96 97	Andre Hastings Yancey Thigpen Courtney Hawkins Troy Edwards (Rookie)	72 79 66 61	739 1,398 751 714	17.7 11.4 11.7	69t 53 41	
93 94 95 96 97 98	Andre Hastings Yancey Thigpen Courtney Hawkins Troy Edwards (Rookie) Hines Ward	72 79 66 61 61	739 1,398 751 714 638	17.7 11.4 11.7 10.5	69t 53 41 42	
93 94 95 96 97 98 99	Andre Hastings Yancey Thigpen Courtney Hawkins Troy Edwards (Rookie) Hines Ward Hines Ward	72 79 66 61 61 48	739 1,398 751 714 638 672	17.7 11.4 11.7 10.5 14.0	69t 53 41 42 77t	
93 94 95 96 97 98 99	Andre Hastings Yancey Thigpen Courtney Hawkins Troy Edwards (Rookie) Hines Ward Hines Ward Hines Ward	72 79 66 61 61 48 94	739 1,398 751 714 638 672 1,003	17.7 11.4 11.7 10.5 14.0 10.7	69t 53 41 42 77t 34	4
93 94 95 96 97 98 99 00 01	Andre Hastings Yancey Thigpen Courtney Hawkins Troy Edwards (Rookie) Hines Ward Hines Ward Hines Ward Hines Ward	72 79 66 61 61 48 94	739 1,398 751 714 638 672 1,003 1,329	17.7 11.4 11.7 10.5 14.0 10.7 11.9	69t 53 41 42 77t 34 72t	
93 94 95 96 97 98 99 00 01	Andre Hastings Yancey Thigpen Courtney Hawkins Troy Edwards (Rookie) Hines Ward Hines Ward Hines Ward Hines Ward Hines Ward Hines Ward	72 79 66 61 61 48 94 112	739 1,398 751 714 638 672 1,003 1,329 1,163	17.7 11.4 11.7 10.5 14.0 10.7 11.9 12.2	69t 53 41 42 77t 34 72t 50	
93 94 95 96 97 98 99 00 01 02 03	Andre Hastings Yancey Thigpen Courtney Hawkins Troy Edwards (Rookie) Hines Ward	72 79 66 61 61 48 94 112 95	739 1,388 751 714 638 672 1,003 1,329 1,163 1,004	17.7 11.4 11.7 10.5 14.0 10.7 11.9 12.2 12.6	69t 53 41 42 77t 34 72t 50 58	1
93 94 95 96 97 98 99 00 01 02 03 04	Andre Hastings Yancey Thigpen Courtney Hawkins Troy Edwards (Rookie) Hines Ward	72 79 66 61 61 48 94 112 95 80 69	739 1,398 751 714 638 672 1,003 1,329 1,163 1,004 975	17.7 11.4 11.7 10.5 14.0 10.7 11.9 12.2 12.6 14.1	69t 53 41 42 77t 34 72t 50 58	1
93 94 95 96 97 98 99 00 01 02 03 04 05 06	Andre Hastings Yancey Thigpen Courtney Hawkins Troy Edwards (Rookie) Hines Ward	72 79 66 61 61 48 94 112 95 80 69 74	739 1,398 751 714 638 672 1,003 1,329 1,163 1,004 975	12.7 11.4 11.7 10.5 14.0 10.7 11.9 12.2 12.6 14.1 13.2	69t 53 41 42 77t 34 72t 50 58 85t 70t	1
93 94 95 96 97 98 99 00 01 02 03 04 05 06 07	Andre Hastings Yancey Thigpen Courtney Hawkins Troy Edwards (Rookle) Hines Ward	72 79 66 61 61 48 94 112 95 80 69 74	739 1,398 751 714 638 672 1,003 1,329 1,163 1,004 975 975 732	17.7 11.4 11.7 10.5 14.0 10.7 11.9 12.2 12.6 14.1 13.2 10.3	69t 53 41 42 77t 34 72t 50 58 85t 70t 25	1
93 94 95 96 97 98 99 00 01 02 03 04 05 06 07	Andre Hastings Yancey Thigpen Courtney Hawkins Troy Edwards (Rookie) Hines Ward	72 79 66 61 48 94 112 95 80 69 74 71	739 1,398 751 714 638 672 1,003 1,329 1,163 1,004 975 975 732 1,043	127 11.4 11.7 10.5 14.0 10.7 11.9 12.2 12.6 14.1 13.2 10.3 12.9	69t 53 41 42 77t 34 72t 50 58 85t 70t 25	1
93 94 95 96 97 98 99 00 01 002 003 004 005 006 007 008	Andre Hastings Yancey Thigpen Courtney Hawkins Troy Edwards (Rookie) Hines Ward	72 79 66 61 48 94 112 95 80 69 74 71 81 95	739 1,398 751 714 638 672 1,003 1,329 1,163 1,004 975 975 732 1,043 1,167	127 11.4 11.7 10.5 14.0 10.7 11.9 12.2 12.6 14.1 13.2 10.3 12.9 12.3	69t 53 41 42 77t 34 72t 50 58 85t 70t 25 49	1 1 1
93 94 95 96 97 98 99 00 01 02 03 004 005 006 007 008	Andre Hastings Yancey Thigpen Courtney Hawkins Troy Edwards (Rookie) Hines Ward	72 79 66 61 61 48 94 112 95 80 69 74 71 81 95 60	739 1,398 751 714 638 672 1,003 1,329 1,163 1,004 975 975 732 1,043 1,167 1,257	127 114 117 105 140 107 119 122 126 141 132 103 129 123 210	69t 53 41 42 77t 34 72t 50 58 85t 70t 25 49 56t	1
93 94 95 96 97 98 99 00 01 02 03 04 05 06 07	Andre Hastings Yancey Thigpen Courtney Hawkins Troy Edwards (Rookie) Hines Ward	72 79 66 61 48 94 112 95 80 69 74 71 81 95	739 1,398 751 714 638 672 1,003 1,329 1,163 1,004 975 975 732 1,043 1,167	127 11.4 11.7 10.5 14.0 10.7 11.9 12.2 12.6 14.1 13.2 10.3 12.9 12.3	69t 53 41 42 77t 34 72t 50 58 85t 70t 25 49	1

[●] Team record ○ Team record for RB ○ Team record for TE

	ing				
ear/	Player	TDs	PATs	FGs	TI
.935	Armand Niccolai	0	10	6	28
936	Armand Niccolai	0	7	7	28
937	John "Blood" McNally	5	0	0	30
938	Byron "Whizzer" White (Rookie)/Bill Sortet	4	0	0	24
939	Armand Niccolai	0	15	3	24
940	Armand Niccolai	0	6	6	24
941	Art Jones	5	0	0	30
942	Bill Dudley (Rookie)	6	0	0	3(
943	Ernie Steele/Bob Thurbon	6	0	0	30
944	Bob Thurbon	5	0	0	30
945	Bill Dudley	3	2	0	20
946	Bill Dudley	5	12	2	41
947	Steve Lach	9	0	0	54
948	Joe Glamp	3	26	4	51
949	Joe Geri (Rookie)	5	12	1	4!
950	Joe Geri	3	22	8	64
951	Joe Geri	4	22	7	6
352	Elbie Nickel (TE)	9	0	0	54
953	Nick Bolkovac	1	27	4	4!
954	Ray Mathews	8	0	0	41
955	Ray Mathews	7	0	0	4
956	Sid Watson	4	10	1	3
957	Earl Girard	4	2	1	2
958	Tom Miner	0	31	14	7
959	Bobby Layne	2	32	11	7
960	Tom Tracy	9	0	3	6
961	Buddy Dial	12	0	0	7
	Lou Michaels	0	27	15	7
252					
962	Lou Michaels	0	32	26	11
963	Lou Michaels	0	32	21	9
964	Mike Clark	0	28	13	67
965	Mike Clark	0	19	11	57
966	Mike Clark	0	34	21	97
967	Mike Clark	ō	35	12	7:
968		12	0	0	7
	Roy Jefferson				
969	Gene Mingo	0	26	12	67
970	John "Frenchy" Fuqua	9	0	0	54
971	Roy Gerela	0	27	17	71
372	Roy Gerela	0	35	28	119
973	Roy Gerela	0	36	29	12:
974	Roy Gerela	0	33	20	9:
975	Roy Gerela	0	44	17	9
976	Franco Harris	14	0	0	8-
377	Franco Harris	11	0	0	6
978	Roy Gerela	0	44	12	8
979	Matt Bahr (Rookie)	0	50 •	18	10-
980	Matt Bahr	0	39	19	9
981	Dave Trout (Rookie)	0	38	12	7.
982	Gary Anderson (Rookie)	0	22	10	5
983	Gary Anderson	0	38	27	11
984	Gary Anderson	0	45	24	11
985	Gary Anderson	0	40	33 •	13
986	Gary Anderson	0	32	21	9
987	Gary Anderson	0	21	22	8
988	Gary Anderson	0	34	28	11
989		0	28	21	9
	Gary Anderson				
990	Gary Anderson	0	32	20	9
991	Gary Anderson	0	31	23	10
992	Gary Anderson	0	29	28	11
993	Gary Anderson	0	32	28	11
994	Gary Anderson	0	32	24	10-
995	Norm Johnson	0	39	34	14
996	Norm Johnson	0	37	23	
					10
997	Norm Johnson	0	40	22	10
998	Norm Johnson	0	21	26	9
999	Kris Brown (Rookie)	0	30	25	10
000	Kris Brown	0	32	25	10
001	Kris Brown	ō	34	30	12
		12	0	0	7:
002	Hines Ward				
003	Jeff Reed	0	31	23	10
	Jeff Reed	0	40	28	12
004	Jeff Reed	0	45	24	11
004		0	41	20	10
004 005	Jeff Reed				11
004 005 006	Jeff Reed Jeff Reed	0	44		
004 005 006 007	Jeff Reed	0	44	23	
004 005 006 007 008	Jeff Reed Jeff Reed	0	36	27	11
004 005 006 007 008	Jeff Reed Jeff Reed Jeff Reed	0	36 41	27 27	11 12
004 005 006 007 008 009	Jeff Reed Jeff Reed Jeff Reed Rashard Mendenhall	0 0 13	36 41 0	27 27 0	11 12 7
004 005 006 007 008 009	Jeff Reed Jeff Reed Jeff Reed	0	36 41	27 27	117 127 78
004 005 006 007 008 009 010 011	Jeff Reed Jeff Reed Jeff Reed Rashard Mendenhall	0 0 13	36 41 0	27 27 0	117 127 78 109

1111	ceptions				
'ear	Player	No.	Yards	LG	TD:
946	Bill Dudley	10 •	242	80t	
.947	Tony Compagno	4	163	64t	
1941		4	38	38	
948	Walt Slater		38 79		
	Tony Compagno	7		82t	
949	Howard Hartley	6	63	41	(
950	Howard Hartley	5	84	38	
951	Howard Hartley	10	69	23	1
952	Jack Butler	7	168	41	
953	Jack Butler	9	147	28	
954	Paul Cameron (Rookie)	7	118	32	
955	Richie McCabe (Rookie)	3	29	25	
956					
	Jack Butler	6	113	34	
957	Jack Butler	10	85	20	
958	Jack Butler	9	81	19	
959	Dean Derby	7	127	24	
960	Dick Moegle	6	49	31	
161	John Sample	8	141	42	
62	Clendon Thomas	7	48	15	
163	Clendon Thomas	8	122	32	
64		2	11	11	
04	Brady Keys				
	Dick Haley	2	11	8	
	Willie Daniel	2	4	4	
65	Jim Bradshaw	5	117	82t	
66	Jim Bradshaw	4	82	28	
	Mary Woodson	4	91	56t	
	Brady Keys	4	0	0	
67	Mary Woodson	7	49	24	
68	Paul Martha	3	43	23	
00			31	25t	
	Ray May	3			
	Mary Woodson	3	23	12	
	Clendon Thomas	3	0	0	
969	Bob Hohn	5	64	24	
	Paul Martha	5	37	15	
70	Lee Calland	7	38	21	
71	John Rowser	4	94	70t	
72	Jack Ham	7	83	32t	
173	Mike Wagner	8•	134	38	
174	Glen Edwards	5	153	59	
	J.T. Thomas	5	22	14	
	Jack Ham	5	13	10	
175	Mel Blount	11 • •	121	47	
76	Glen Edwards	6	95	55	
	Mel Blount	6	75	28	
177	Mel Blount	6	65	37	
178			95		
	Tony Dungy	6		65	
179	Jack Lambert	6	29	23	
80	Donnie Shell	7	135	67	
81	Mel Blount	6	106	50t	
	Jack Lambert	6	76	31	
1982	Dwayne Woodruff	5.	53	30	
	Donnie Shell	5.	27	18	
	Rick Woods	5	53	31	
55					
	Donnie Shell	5	18	18	
84	Donnie Shell	7	71	52t	
85	Dwayne Woodruff	5	80	33	
1986	Lupe Sanchez	3	71	67t	
	Eric Williams	3	44	25	
	Donnie Shell	3	29	17	
	Rick Woods	3	26	23	
		3	18	14	
	Harvey Clayton				
	Bryan Hinkle	3	7	6	
87	Dwayne Woodruff	5	91	33t	
.988	Dwayne Woodruff	4	109	78t	
	Rod Woodson	4	98	29	
189	Dwayne Woodruff	4	57	35	
90	Rod Woodson	5	67	34	
		4		27	
91	Thomas Everett		53		
92	Darren Perry (Rookie)	6	69	34	
93	Rod Woodson	8	138	63t	
194	Darren Perry	7	112	42	
	Willie Williams	7.	122	63t	
95					

STEELERS HISTORY

STEELERS Year-By-Year Leaders

Year	Player	No.	Yards	LG	TDs
1997	Donnell Woolford	4	91	34	0
	Darren Perry	4	77	42	0
1998	Dewayne Washington	5	178	78t	2
1999	Scott Shields (Rookie)	4	75	25	0
	Dewayne Washington	4	1	1	0
2000	Dewayne Washington	5	59	31	0
	Chad Scott	5	49	33	0
2001	Chad Scott	5	204	62	2
2002	Joey Porter	4	153	84	0
	Brent Alexander	4	37	25	0
2003	Brent Alexander	4	63	34	0
2004	Troy Polamalu	5	58	26t	1
2005	Chris Hope	3	60	55	0
2006	Troy Polamalu	3	51	49	0
	Bryant McFadden	3	39	39	0
2007	lke Taylor	3	56	51t	1
2008	Troy Polamalu	7	59	23	0
2009	Troy Polamalu	3	17	16	0
	Ryan Clark	3	0	0	0
2010	Troy Polamalu	7	101	45t	1
2011	Troy Polamalu	2	33	33	0
	lke Taylor	2	29	29	0
	William Gay	2	12	12	0
2012	Lawrence Timmons	3	80	53t	1
2013	Ryan Clark	2	50	37	0
	Cortez Allen	2	43	40t	1
	Troy Polamalu	2	36	19t	1
	Lawrence Timmons	2	26	23	0

Quar	terback Sacks				
Year	Player	No.	Year	Player	No.
1972	Joe Greene	11.0	1993	Kevin Greene	12.5
1973	L.C. Greenwood	8.5	1994	Kevin Greene	14.0
1974	Ernie Holmes	11.5	1995	Kevin Greene	9.0
1975	Ernie Holmes	8.5	1996	Chad Brown	13.0
1976	Joe Greene	6.0	1997	Carnell Lake	6.0
1977	Steve Furness	8.5	1998	Jason Gildon	11.0
1978	L.C. Greenwood	9.0	1999	Jason Gildon	8.5
1979	L.C. Greenwood	7.0	2000	Jason Gildon	13.5
	Steve Furness	7.0	2001	Jason Gildon	12.0
1980	L.C. Greenwood	5.0	2002	Jason Gildon	9.0
1981	Gary Dunn	8.0		Joey Porter	9.0
1982	Tom Beasley	6.0	2003	Kimo von Oelhoffen	8.0
	Gary Dunn	6.0	2004	Aaron Smith	8.0
1983	Keith Willis	14.0	2005	Joey Porter	10.5
1984	Mike Merriweather	15.0	2006	Joey Porter	7.0
1985	Keith Willis	5.5	2007	James Harrison	8.5
1986	Keith Willis	12.0	2008	James Harrison	16.0
1987	Mike Merriweather	5.5	2009	LaMarr Woodley	13.5
1988	Tim Johnson	4.0	2010	James Harrison	10.5
1989	Greg Lloyd	7.0	2011	James Harrison	9.0
1990	Gerald Williams	6.0		LaMarr Woodley	9.0
1991	Jerrol Williams	9.0	2012	James Harrison	6.0
1992	Greg Lloyd	6.5		Lawrence Timmons	6.0
			2013	Jason Worilds	8.0

Team record

	970 NFL Merger					
Date	Opponent	Score	Player	No./Yards	TDs	
11-16-52	at Cleveland	[L 29-28]	Jim Finks	306	4	
9-26-54	at Green Bay	[W 21-20]	Jim Finks	327	N/A	
1-05-55	at Chicago Cards	[L 27-13]	Jim Finks	337	N/A	
2-13-58	Chicago Cards	[W 38-21]	Bobby Layne	409	N/A	
2-18-66	at Atlanta	[W 57-33]	Bill Nelsen	334	N/A	
	70 NFL Merger					
ate	Opponent	Score	Player	NoCompYards	TDs	Ir
9-22-74	at Denver (ot)	[T 35-35]	Joe Gilliam	50-31-348	1	
1-21-79***	vs. Dallas	[W 35-31]	Terry Bradshaw	30-17-318	4	
1-04-79 1-25-79	Washington Cleveland	[W 38-7] [W 33-30]	Terry Bradshaw Terry Bradshaw	27-15-311 44-30-364	4	
2-02-79	Cincinnati	[W 37-17]	Terry Bradshaw	29-17-339	1 2	
1-20-80***	vs. L.A. Rams	[W 31-17]	Terry Bradshaw	21-14-309	2	
0-26-80	at Cleveland	[L 27-26]	Cliff Stoudt	37-18-310	0	
9-06-81	Kansas City	[L 37-33]	Terry Bradshaw	36-21-319	2	
L-09-83*	San Diego	[L 31-28]	Terry Bradshaw	39-28-335	2	
-06-85*	at Miami	[L 45-28]	Mark Malone	36-20-312	3	
9-30-85	Cincinnati	[L 37-24]	Mark Malone	44-26-374	3	
2-21-86	Kansas City	[L 24-19]	Mark Malone	43-22-351	0	
-25-88	at Buffalo	[L 36-28]	Bubby Brister	36-22-330	2	
-04-88	at Houston	[W 37-34]	Bubby Brister	36-17-311	3	
0-14-90	at Denver	[W 34-17]	Bubby Brister	28-21-353	4	
-10-91	at Cincinnati (ot)	[W 33-27]	Neil O'Donnell	39-24-309	3	
-24-93	at Cleveland	[L 28-23]	Neil O'Donnell	39-25-355	0	
-20-94	Miami (ot)	[W 16-13]	Mike Tomczak	42-26-343	0	
-15-95**	San Diego	[L 17-13]	Neil O'Donnell	54-32-349	1	
-19-95	Cincinnati	[L 27-9]	Neil O'Donnell	52-30-359	0	
-05-95	at Chicago (ot)	[W 37-34]	Neil O'Donnell	52-34-341	2	
-19-95	at Cincinnati	[W 49-31]	Neil O'Donnell	31-24-377	3	
2-24-95	at Green Bay	[L 24-19]	Neil O'Donnell	55-33-318	1	
0-07-96	at Kansas City	[W 17-7]	Mike Tomczak	32-20-338	0	
0-26-97	Jacksonville	[W 23-17]	Kordell Stewart	42-25-317	2	
2-07-97	Denver	[W 35-24]	Kordell Stewart	29-18-303	3	
2-16-01	at Baltimore	[W 26-21]	Kordell Stewart	31-20-333	2	
1-10-02	Atlanta (ot)	[T 34-34]	Tommy Maddox	41-28-473	4	
1-05-03*	Cleveland	[W 36-33]	Tommy Maddox	38-30-367	3	
9-14-03	at Kansas City	[L 41-20]	Tommy Maddox	47-28-336	1	
9-28-03	Tennessee	[L30-13]	Tommy Maddox	47-31-332	0	
1-17-03	at San Francisco	[L30-14]	Tommy Maddox	44-25-327	1	
1-30-03	Cincinnati	[L 24-20]	Tommy Maddox	42-28-313	1	
2-18-04	at N.Y. Giants	[W 33-30]	Ben Roethlisberger	28-18-316	1	
2-04-05	Cincinnati at Oakland	[L 38-31]	Ben Roethlisberger	41-29-386 37-25-301	3	
J-29-06 1-05-06	at Uakland Denver	[L 20-13]	Ben Roethlisberger	37-25-301 54-38 - 433	1	
1-05-06 1-05-08*	Jacksonville	[L 31-20] [L 31-29]	Ben Roethlisberger Ben Roethlisberger	42-29-337	2	
0-05-08	at Jacksonville	[W 26-21]		42-29-337	3	
1-16-08	San Diego	[W 26-21] [W 11-10]	Ben Roethlisberger Ben Roethlisberger	41-26-309	0	
2-21-08	Tennessee	[L 31-14]	Ben Roethlisberger	39-25-329	2	
9-10-09	Tennessee	[W 13-10]	Ben Roethlisberger	43-33-363	1	
0-04-09	San Diego	[W 38-28]	Ben Roethlisberger	33-26-333	2	
-19-09	Cleveland	[W 27-14]	Ben Roethlisberger	35-23-417	2	
-22-09	at Kansas City	[L 27-24]	Ben Roethlisberger	42-32-398	3	
-20-09	Green Bay	[W 37-36]	Ben Roethlisberger	46-29-503	3	
0-24-10	at Miami	[W 23-22]	Ben Roethlisberger	27-19-302	2	
1-14-10	New England	[L 39-26]	Ben Roethlisberger	49-30-387	3	
2-23-10	Carolina	[W 27-3]	Ben Roethlisberger	32-22-320	1	
9-25-11	at Indianapolis	[W 23-20]	Ben Roethlisberger	37-25-364	1	
0-23-11	at Arizona	[W 32-20]	Ben Roethlisberger	39-26-361	3	
-30-11	New England	[W 25-17]	Ben Roethlisberger	50-36-365	2	
-06-11	Baltimore	[L 23-20]	Ben Roethlisberger	37-20-330	1	
2-19-11	at San Francisco	[L 20-3]	Ben Roethlisberger	44-25-330	0	
3-23-12	at Oakland	[L 34-31]	Ben Roethlisberger	49-36-384	4	
-11-12	at Tennessee	[L 26-23]	Ben Roethlisberger	40-24-363	1	
2-16-12	at Dallas (ot)	[L 27-24]	Ben Roethlisberger	40-24-339	2	
3-22-13	Chicago	[L 40-23]	Ben Roethlisberger	41-26-406	2	
9-29-13	at Minnesota	[L 34-27]	Ben Roethlisberger	51-36-383	1	
1-03-13	at New England	[L 55-31]	Ben Roethlisberger	48-28-400	4	
1-17-13	Detroit	[W 37-27]	Ben Roethlisberger	45-29-367	4	
2-08-13	Miami	[L 34-28]	Ben Roethlisberger	39-23-349	3	

Total Games with 300-Yards Passing: 62 Wins: 29 Losses: 31 Ties: 2 Total Home Games with 300-Yards Passing: 31 Wins: 15 Losses: 15 Ties: 1 Total Away Games with 300-Yards Passing: 28 Wins: 12 Losses: 15 Ties: 1 Total Neutral Games with 300-Yards Passine: 3 Wins: 2 Losses: 1

Total Neutral Games with 300-Yards Passing: 3 Wins: 2 Losses: 1

*AFC Playoff game **AFC Championship game ***Super Bowl • Team record • Game at Wembley Stadium (London)

FOOTBALL STAFF

STEELERS HISTORY

STEELERS 100/300-Yard Performances

	970 NFL Merger	_				
Date 09-28-69	Opponent at Philadelphia	Score [L 41-27]	Player Norm Snead	NoCompYards 30-22-335	TDs 5	lı lı
	70 NFL Merger	[L41-27]	North Shead	30-22-333	5	
Date	Opponent	Score	Player	NoCompYards	TDs	In
12-21-71	N.Y. Giants	[W 17-13]	Fran Tarkenton	41-27-302	1	
11-02-75	at Cincinnati	[W 30-24]	Ken Anderson	42-19-331	3	
09-12-76	at Oakland	[L 31-28]	Ken Stabler	38-21-342	3	
12-10-77	at Cincinnati	[L 17-10]	Ken Anderson	33-15-303	1	
11-05-78	New Orleans	[W 20-14]	Archie Manning	32-22-344	1	
10-07-79	at Cleveland	[W 51-35]	Brian Sipe	41-22-365	5	
11-25-79	Cleveland	[W 33-30]	Brian Sipe	38-23-333	3	
10-26-80 11-09-80	at Cleveland at Tampa Bay	[L 27-26] [W 24-21]	Brian Sipe	46-28-349 45-21-302	3	
12-22-80	at San Diego	[L 26-17]	Doug Williams Dan Fouts	45-21-302 37-21-308	0	
9-27-81	New England	[W 27-21]	Matt Cavanaugh	42-22-325	1	
10-18-81	at Cincinnati	[L34-7]	Ken Anderson	28-16-346	2	
1-15-81	at Atlanta	[W 34-20]	Steve Bartkowski	50-33-416	2	
2-20-81	at Houston	[L 21-20]	Gifford Nielsen	37-24-377	3	
9-13-82	at Dallas	[W 36-28]	Danny White	36-25-347	4	
9-19-82	Cincinnati	[W 26-20]	Ken Anderson	38-27-323	0	
1-02-83	Cleveland	[W 37-21]	Paul McDonald	47-22-313	3	
1-09-83*	San Diego	[L 31-28]	Dan Fouts	42-27-333	3	
9-18-83	at Houston	[W 40-28]	Archie Manning	35-16-300	1	
0-16-83	Cleveland	[W 44-17]	Brian Sipe	49-27-310	0	
2-02-84	at Houston	[L 23-20]	Warren Moon	45-27-303	1	
1-06-85	at Miami	[L 45-28]	Dan Marino	32-21-421	4	
2-08-85	at San Diego	[L 54-44]	Dan Fouts	33-21-372	3	
1-23-86 9-13-87	at Cleveland (ot)	[L 37-31]	Bernie Kosar Joe Montana	46-28-414 49-34-316	2	
0-25-87	San Francisco Cincinnati	[W 30-17] [W 23-20]	Boomer Esiason	32-20-303	2	
1-01-87**	at Miami	[L 35-24]	Dan Marino	31-25-332	4	
1-22-87	at Cincinnati	[W 30-16]	Boomer Esiason	53-30-409	0	
2-13-87	at San Diego	[W 20-16]	Dan Fouts	52-29-334	1	
9-11-88	at Washington	[L 30-29]	Doug Williams	52-30-430	2	
1-06-88	at Cincinnati	[L 42-7]	Boomer Esiason	23-16-318	3	
9-17-89	at Cincinnati	[L 41-10]	Boomer Esiason	27-16-328	2	
0-29-89	Kansas City	[W 23-17]	Steve DeBerg	36-24-338	1	
2-31-89*	at Houston (ot)	[W 26-23]	Warren Moon	48-29-315	2	
9-08-91	at Buffalo	[L 52-34]	Jim Kelly	43-31-363	6	
1-10-91	at Cincinnati (ot)	[W 33-27]	Boomer Esiason	43-32-361	1	
1-17-91	Washington	[L 41-14]	Mark Rypien	28-21-325	2	
1-24-91	Houston	[W 26-14]	Warren Moon	48-24-324	2	
2-22-91	Cleveland	[W 17-10]	Bernie Kosar	49-28-335	1	
9-06-92	at Houston	[W 29-24]	Warren Moon	45-29-330	2	
1-15-92	Detroit	[W 17-14]	Erik Kramer	37-20-304	1	
2-13-93	at Miami	[W 21-20]	Steve DeBerg	44-27-344	1	
1-20-94 2-16-95	Miami New England	[L 16-14]	Dan Marino Drew Bledsoe	45-31-312 60-39-336	1 3	
2-10-95	at Green Bay	[L 41-27] [W 24-19]	Brett Favre	32-23-301	2	
19-22-97	at Jacksonville	[L 30-21]	Mark Brunell	42-24-306	1	
2-02-99	at Jacksonville	[L 20-6]	Mark Brunell	37-25-308	1	
2-10-00	at N.Y. Giants	[L 30-10]	Kerry Collins	35-24-333	2	
1-25-01	at Tennessee	[W 34-24]	Steve McNair	37-23-334	2	
2-30-01	at Cincinnati	[L 26-23]	John Kitna	68-35-411	2	
9-15-02	Oakland	[L 30-17]	Rich Gannon	64-43-403	1	
0-21-02	Indianapolis	[W 28-10]	Peyton Manning	48-32-304	1	
0-26-03	St. Louis	[L 33-21]	Marc Bulger	37-22-375	1	
1-09-03	Arizona	[W 28-15]	Jeff Blake	43-23-307	2	
9-12-04	Oakland	[W 24-21]	Rich Gannon	37-20-305	2	
9-25-05	New England	[L 23-20]	Tom Brady	41-31-372	0	
1-12-06	New Orleans	[W 38-31]	Drew Brees	47-31-398	1	
2-09-07	at New England	[L 34-13]	Tom Brady	46-32-399	4	
1-11-09*	San Diego	[W 35-24]	Philip Rivers	35-21-377	3	
2-01-09***	vs. Arizona	[W 27-23]	Kurt Warner Brett Favre	43-31-377	3	
25-09	vs. Minnesota	[W 27-17]		50-33-334		
2-06-09 2-20-09	vs. Oakland	[L 27-24]	Bruce Gradkowski	33-20-308 48-26-383	3	
0-31-10	vs. Green Bay at New Orleans	[W 37-36] [L 20-10]	Aaron Rodgers Drew Brees	48-26-383 44-34-305	2	
1-14-10	New England	[L 39-26]	Tom Brady	43-30-350	3	
1-14-10 2-06-11***	vs. Green Bay	[L 31-25]	Aaron Rodgers	39-24-304	3	
1-06-11	Vs. Green Bay Baltimore	[L 23-25]	Joe Flacco	47-28-300	1	
1-06-11	at Denver (ot)	[L 29-23]	Joe Flacco Tim Tebow	21-10-316	2	
2-16-12	at Dallas (ot)	[L 27-24]	Tony Romo	42-30-341	2	
1-03-13	at New England	[L 55-31]	Tom Brady	33-23-432	4	
- 00 10	Detroit	[L 37-27]	Matthew Stafford	46-19-362	2	

Since 1970 NFL Merger

Total Games with 300-Yards Passing: 71 Wins: 36 Losses: 35
Total Home Games with 300-Yards Passing: 31 Wins: 19 Losses: 12
Total Away Games with 300-Yards Passing: 38 Wins: 14 Losses: 24
Total Neutral Games with 300-Yards Passing: 2 Wins: 1 Losses: 1

AFC Playoff game *AFC Championship game ***Super Bowl • Team record

erore 1 Date	1970 NFL Merger Opponent	Score	Player	No./Yards	TI
1-20-38	at Philadelphia	[L 14-7]	Whizzer White	11-133	·
9-13-42	vs. Philadelphia	[L 24-14]	Bill Dudley	13-107	
1-01-42	at N.Y. Giants	[W 17-9]	Bill Dudley	24-135	
1-22-42	vs. Chicago Cardinals	[W 19-3]	Dick Riffle	14-104	
0-13-46	vs. Boston	[W 16-7]	Bill Dudley	16-112	
0-20-46	at Green Bay	[L 17-7]	Bill Dudley	17-133	
9-26-48	at Washington	[L 17-14]	Johnny Clement	19-127	
2-05-48	vs. N.Y. Giants	[W 38-28]	George Papach	17-148	
0-23-49					
0-23-49	vs. N.Y. Bulldogs	[W 24-13]	Jerry Nuzum	16-117 15-113	
	vs. N.Y. Bulldogs	[W 24-13]	George Papach	10 110	
1-20-49	at Green Bay	[W 30-7]	Jerry Nuzum	20-168	
0-07-50	vs. Cleveland	[L 30-17]	Joe Geri	23-145	
1-05-50	at Philadelphia	[W 9-7]	Joe Geri	25-113	
1-23-50	at Chicago Cardinals	[W 28-17]	Joe Geri	24-105	
0-24-53	vs. Green Bay	[W 31-14]	Fran Rogel	19-168	
1-28-54	vs. Chicago Cardinals	[W 20-17]	Fran Rogel	22-102	
1-18-56	vs. Chicago Cardinals	[W 14-7]	Lou Baldacci	16-110	
1-18-56	vs. Chicago Cardinals	[W 14-7]	Fran Rogel	18-112	
1-30-58	vs. Chicago Bears	[W 24-10]	Tom Tracy	17-156	
2-13-58	vs. Chicago Cardinals	[W 38-21]	Tank Younger	13-106	
1-29-59	vs. Philadelphia	[W 31-0]	Tom Tracy	23-122	
2-06-59	at Chicago Bears	[L 27-21]	Tom Tracy	14-109	
1-27-60	vs. Washington	[W 22-10]	John Henry Johnson	18-109	
2-11-60	vs. Philadelphia	[W 27-21]	John Henry Johnson	19-182	
0-29-61	vs. San Francisco	[W 20-10]	John Henry Johnson	15-103	
1-05-61	at Cleveland	[W 17-13]	John Henry Johnson	22-105	
9-30-62	vs. N.Y. Giants	[W 17-13] [L 31-27]	John Henry Johnson John Henry Johnson	22-105	
0-06-62	vs. Philadelphia	[W 13-7]	John Henry Johnson	22-128	
0-14-62	at N.Y. Giants	[W 20-17]	John Henry Johnson	22-123	
1-11-62	at St. Louis	[W 26-17]	John Henry Johnson	25-138	
9-22-63	vs. N.Y. Giants	[W 31-0]	John Henry Johnson	24-123	
1-10-63	vs. Cleveland	[W 9-7]	John Henry Johnson	27-131	
1-17-63	at Washington	[W 34-28]	John Henry Johnson	34-105	
2-08-63	at Dallas	[W 24-19]	Theron Sapp	20-119	
2-15-63	at N.Y. Giants	[L 33-17]	John Henry Johnson	14-104	
0-10-64	at Cleveland	[W 23-7]	John Henry Johnson	30-200	
0-25-64	vs. Philadelphia	[L 34-10]	Clarence Peaks	11-101	
1-01-64	vs. Cleveland	[L 30-17]	John Henry Johnson	16-100	
1-22-64	at N.Y. Giants	[W 44-17]	John Henry Johnson	23-106	
0-09-65	at Cleveland	[L 24-19]	Dick Hoak	15-107	
9-17-67	vs. Chicago	[W 41-13]	Willie Asbury	12-107	
0-29-67	at New Orleans	[W 14-15]	Don Shy	10-108	
0-13-68 0-20-68	at Washington	[L 16-13]	Dick Hoak Dick Hoak	12-115	
	vs. New Orleans	[L 16-12]		16-166	
1-17-68	vs. Cleveland	[L 45-24]	Earl Gros	13-109	
2-08-68	at Dallas	[L 28-7]	Dick Hoak	17-114	
ince 19	970 NFL Merger				
ate	Opponent	Score	Player	No./Yards	T
L-22-70	at Cincinnati	[L 34-7]	John Fuqua	17-119	
2-20-70	at Philadelphia	[L 30-20]	John Fuqua	20-218	
9-19-71	at Chicago	[L 17-15]	John Fuqua	17-114	
)-24-71	vs. Houston	[W 23-16]	John Fugua	16-113	
1-07-71	vs. Cleveland	[W 26-9]	John Fuqua	30-131	
)-15-72	vs. Houston	[W 24-7]	Franco Harris	19-115	
0-15-72	vs. New England	[W 24-7] [W 33-3]	John Fugua	17-111	
0-29-72	at Buffalo	[W 38-21]	Franco Harris	15-138	
L-05-72	vs. Cincinnati	[W 40-17]	Franco Harris	15-101	
1-12-72	vs. Kansas City	[W 16-7]	Franco Harris	17-134	
1-19-72	at Cleveland	[L 26-24]	Franco Harris	12-136	
1-26-72	vs. Minnesota	[W 23-10]	Franco Harris	17-128	
2-03-72	vs. Cleveland	[W 30-0]	Franco Harris	20-102	
9-16-73	vs. Detroit	[W 24-10]	John Fuqua	26-100	
0-21-73	vs. N.Y. Jets	[W 26-14]	Franco Harris	25-102	
2-03-73	at Miami	[L 30-26]	Franco Harris	15-105	
0-06-74	at Houston	[W 13-7]	Preston Pearson	15-117	
0-28-74	vs. Atlanta	[W 24-17]	Franco Harris	28-141	
1-17-74	at Cleveland	[W 26-16]	Franco Harris	23-156	
1-25-74	at New Orleans	[W 28-7]	Franco Harris	19-114	
2-08-74	at New England	[W 21-17]	Franco Harris	29-136	
		[44 57-74]			
20 74 **		[W 24-13]	Franco Harris	29-111	
	at Minnesota	[W 16-6]	Franco Harris	34-158	
L-12-75***					
2-29-74** 1-12-75*** 0-26-75	at Green Bay	[W 16-13]	Rocky Bleier	35-163	
1-12-75*** 0-26-75 1-02-75	at Green Bay at Cincinnati	[W 30-24]	Franco Harris	27-157	
l-12-75***)-26-75	at Green Bay		Rocky Bleier Franco Harris Franco Harris Franco Harris		

^{*}AFC Playoff game ***AFC Championship game ***Super Bowl • Team record

FOOTBALL STAFF

Date	Opponent	Score	Player	No./Yards	T
12-07-75	vs. Cleveland	[W 31-17]	Franco Harris	25-103	
12-13-75	vs. Cincinnati	[W 35-14]	Franco Harris	20-118	
2-20-75	at L.A. Rams	[L 10-3]	Franco Harris	21-126	
2-27-75*	vs. Baltimore	[W 28-10]	Franco Harris	27-153	
9-19-76	vs. Cleveland	[W 31-14]	Franco Harris	25-118	
0-17-76	vs. Cincinnati	[W 23-6]	Franco Harris	41-143	
0-24-76	at N.Y. Giants	[W 27-0]	Franco Harris	27-106	
0-31-76	vs. San Diego	[W 23-0]	Reggie Harrison	13-108	
1-07-76	at Kansas City	[W 45-0]	Franco Harris	23-117	
1-07-76	at Kansas City	[W 45-0]	Rocky Bleier	15-102	
1-14-76	vs. Miami	[W 14-3]	Franco Harris	22-110	
1-14-76	vs. Miami	[W 14-3]	Rocky Bleier	20-110	
2-05-76	vs. Tampa Bay	[W 42-0]	Rocky Bleier	29-118	
2-11-76	at Houston	[W 21-0]	Franco Harris	23-104	
2-11-76	at Houston	[W 21-0]	Rocky Bleier	22-107	
2-19-76*	at Baltimore	[W 40-14]	Franco Harris	18-132	
9-19-77	vs. San Francisco	[W 27-0]	Franco Harris	27-100	
1-20-77	vs. Dallas	[W 28-13]	Franco Harris	29-179	
2-04-77	vs. Seattle	[W 30-20]	Franco Harris	23-103	
0-08-78	vs. Atlanta	[W 31-7]	Franco Harris	20-104	
2-03-78	at Houston	[W 13-3]	Franco Harris	27-102	
2-30-78*	vs. Denver	[W 33-10]	Franco Harris	24-105	
9-23-79	vs. Baltimore	[W 17-13]	Sidney Thornton	13-129	
0-07-79	at Cleveland	[W 51-35]	Franco Harris	19-153	
0-22-79	vs. Denver	[W 42-7]	Franco Harris	17-121	
0-28-79	vs. Dallas	[W 14-3]	Franco Harris	18-102	
1-25-79	vs. Cleveland	[W 33-30]	Franco Harris	32-151	
2-16-79	vs. Buffalo	[W 28-0]	Franco Harris	21-100	
0-05-80	at Minnesota	[W 23-17]	Franco Harris	22-102	
1-30-80	vs. Miami	[W 23-10]	Franco Harris	28-116	
9-20-81	vs. N.Y. Jets	[W 38-10]	Russell Davis	13-100	
1-01-81	vs. San Francisco	[L 17-14]	Franco Harris	17-104	
1-29-81	vs. L.A. Rams	[W 24-0]	Franco Harris	18-114	
9-13-82	at Dallas	[W 36-28]	Franco Harris	24-103	
2-26-82	vs. New England	[W 37-14]	Franco Harris	23-101	
1-02-83	vs. Cleveland	[W 37-21]	Franco Harris	23-120	
9-11-83	at Green Bay	[W 25-21]	Franco Harris	22-118	
9-18-83	at Houston	[W 40-28]	Franco Harris	26-115	
9-25-83	vs. New England	[L 28-23]	Franco Harris	25-106	
0-23-83	at Seattle	[W 27-21]	Franco Harris	31-132	
2-10-83	at N.Y. Jets	[W 34-7]	Franco Harris	26-103	
0-14-84	at San Francisco	[W 20-17]	Frank Pollard	24-105	
0-28-84	vs. Atlanta	[W 35-10]	Frank Pollard	14-111	
1-25-84	vs. San Diego	[W 52-24]	Walter Abercrombie	19-109	
2-16-84	at L.A. Raiders	[W 13-7]	Walter Abercrombie	28-111	
1-17-85	at Houston	[W 30-7]	Frank Pollard	23-123	
1-17-85	at Houston	[W 30-7]	Walter Abercrombie	23-107	
0-26-86	vs. Cincinnati	[W 30-9]	Earnest Jackson	21-132	
0-26-86	vs. Cincinnati	[W 30-9]	Walter Abercrombie	22-109	
2-07-86	vs. Detroit	[W 27-17]	Earnest Jackson	28-147	
2-13-86	at N.Y. Jets	[W 45-24]	Earnest Jackson	23-101	
9-13-87	vs. San Francisco	[W 30-17]	Earnest Jackson	25-103	
0-04-87	at Atlanta	[W 28-12]	Earnest Jackson	29-104	
0-18-87	vs. Indianapolis	[W 21-7]	Earnest Jackson	24-134	
1-08-87	at Kansas City	[W 17-16]	Earnest Jackson	23-125	
2-06-87	vs. Seattle	[W 13-9]	Frank Pollard	22-106	
0-23-88	vs. Denver	[W 39-21]	Rodney Carter	11-105	
1-13-88	vs. Philadelphia	[L 27-26]	Merril Hoge	21-102	
2-18-88	vs. Miami	[W 40-24]	Warren Williams	16-117	
2-03-89	vs. Houston	[L 23-16]	Tim Worley	18-103	
2-17-89	vs. New England	[W 28-10]	Tim Worley	19-104	
2-31-89*	at Houston	[W 26-23]	Merril Hoge	17-100	
1-07-90*	at Denver	[L 24-23]	Merril Hoge	16-120	
2-09-90	vs. New England	[W 24-3]	Merril Hoge	19-117	
2-23-90	vs. Cleveland	[W 35-0]	Barry Foster	16-100	
9-08-91	at Buffalo	[L 52-34]	Barry Foster	9-121	
9-06-92	at Houston	[W 29-24]	Barry Foster	26-107	
9-13-92	vs. N.Y. Jets	[W 27-10]	Barry Foster	33-190	
9-27-92	at Green Bay	[L 17-3]	Barry Foster	12-117	
0-19-92	vs. Cincinnati	[W 20-0]	Barry Foster	24-108	
0-25-92	at Kansas City	[W 27-3]	Barry Foster	24-105	
1-01-92	vs. Houston	[W 21-20]	Barry Foster	31-118	
1-15-92	vs. Detroit	[W 17-14]	Barry Foster	25-106	
1-22-92	vs. Indianapolis	[W 30-14]	Barry Foster	28-168	
1-29-92	at Cincinnati	[W 21-9]	Barry Foster	25-102	
	vs. Seattle	[W 20-14]	Barry Foster	33-125	

Date	Opponent	Score	Player	No./Yards	TD
12-20-92	vs. Minnesota	[L 6-3]	Barry Foster	24-118	
12-27-92	vs. Cleveland	[W 23-13]	Barry Foster	26-103	
1-09-93*	vs. Buffalo	[L 24-3]	Barry Foster	20-104	1
9-19-93	vs. Cincinnati	[W 34-7]	Barry Foster	23-103	
10-10-93	vs. San Diego	[W 16-3]	Barry Foster	23-110	
10-17-93	vs. New Orleans	[W 37-14]	Leroy Thompson	16-101	
11-07-93	at Cincinnati	[W 24-16]	Barry Foster	25-120	
11-15-93	vs. Buffalo	[W 23-0]	Leroy Thompson	30-108	
09-18-94	vs. Indianapolis	[W 31-21]	Barry Foster	31-179	
10-03-94	vs. Houston	[W 30-14]	Barry Foster	21-115	
10-23-94	at N.Y. Giants	[W 10-6]	Bam Morris	29-146	
12-04-94	at Cincinnati	[W 38-15]	Bam Morris	24-108	
12-18-94	vs. Cleveland	[W 17-7]	Barry Foster	32-106	
01-07-95*	vs. Cleveland	[W 29-9]	Barry Foster	24-133	
11-13-95	vs. Cleveland	[W 20-3]	Erric Pegram	26-112	
L1-19-95 L2-03-95	at Cincinnati vs. Houston	[W 49-31]	Bam Morris	16-101	
	at Oakland	[W 21-7]	Bam Morris	18-102	
12-10-95 01-06-96*	vs. Buffalo	[W 29-10]	Erric Pegram	26-122	
09-08-96	vs. Baltimore	[W 40-21] [W 31-17]	Bam Morris Jerome Bettis	25-106 21-116	
09-16-96	vs. Buffalo	[W 24-6]	Jerome Bettis	20-133	
09-29-96	vs. Houston	[W 30-16]	Jerome Bettis	29-115	
10-07-96	at Kansas City	[W 17-7]	Jerome Bettis Jerome Bettis	27-103	
10-13-96	vs. Cincinnati	[W 20-10]	Jerome Bettis	28-109	
10-27-96	at Atlanta	[W 20-17]	Jerome Bettis	26-126	
11-03-96	vs. St. Louis	[W 42-6]	Jerome Bettis	19-129	
11-10-96	at Cincinnati	[L 34-24]	Jerome Bettis	21-111	
11-25-96	at Miami	[W 24-17]	Jerome Bettis	27-119	
12-01-96	at Baltimore	[L 31-17]	Jerome Bettis	24-105	
12-15-96	vs. San Francisco	[L 25-15]	Erric Pegram	20-103	
12-22-96	at Carolina	[L 18-14]	Kordell Stewart	7-102	
12-29-96*	vs. Indianapolis	[W 42-14]	Jerome Bettis	25-102	
09-07-97	vs. Washington	[W 14-13]	Jerome Bettis	27-134	
09-22-97	at Jacksonville	[L 30-21]	Jerome Bettis	21-114	
10-05-97	at Baltimore	[W 42-34]	Jerome Bettis	28-137	
10-12-97	vs. Indianapolis	[W 24-22]	Jerome Bettis	30-164	
10-19-97	at Cincinnati	[W 26-10]	Jerome Bettis	34-135	
11-03-97	at Kansas City	[L 13-10]	Jerome Bettis	17-103	
11-09-97	vs. Baltimore	[W 37-0]	Jerome Bettis	24-114	
11-16-97	vs. Cincinnati	[W 20-3]	Jerome Bettis	25-101	
11-30-97	at Arizona	[W 26-20]	Jerome Bettis	36-142	
12-07-97	vs. Denver	[W 35-24]	Jerome Bettis	24-125	
01-11-98**	vs. Denver	[L 24-21]	Jerome Bettis	23-105	
09-13-98	vs. Chicago	[W 17-12]	Jerome Bettis	21-131	
09-27-98	vs. Seattle	[W 13-10]	Jerome Bettis	28-138	
10-11-98	at Cincinnati	[L 25-20]	Kordell Stewart	7-103	
10-26-98	at Kansas City	[W 20-13]	Jerome Bettis Jerome Bettis	33-119 34-100	
11-09-98 12-20-98	vs. Green Bay vs. Cincinnati	[W 27-20] [L 25-24]	Jerome Bettis	21-104	
12-20-96	at Jacksonville		Jerome Bettis	26-139	
10-17-99	at Cincinnati	[L 21-3] [W 17-3]	Jerome Bettis	26-111	
12-26-99	vs. Carolina	[W 30-20]	Jerome Bettis	33-137	
09-17-00	at Cleveland	[L 23-20]	Jerome Bettis	24-133	
10-08-00	at N.Y. Jets	[W 20-3]	Jerome Bettis	25-107	
10-15-00	vs. Cincinnati	[W 15-0]	Jerome Bettis	29-101	
.0-22-00	vs. Cleveland	[W 22-0]	Jerome Bettis	33-105	
1-12-00	vs. Philadelphia	[L 26-23]	Jerome Bettis	30-134	
12-03-00	vs. Oakland	[W 21-20]	Jerome Bettis	24-128	
2-16-00	vs. Washington	[W 24-3]	Jerome Bettis	25-104	
09-30-01	at Buffalo	[W 20-3]	Jerome Bettis	22-114	
10-07-01	vs. Cincinnati	[W 16-7]	Jerome Bettis	23-153	
10-14-01	at Kansas City	[W 20-17]	Jerome Bettis	19-112	
10-21-01	at Tampa Bay	[W 17-10]	Jerome Bettis	17-143	
11-11-01	at Cleveland	[W 15-12]	Jerome Bettis	29-163	
2-23-01	vs. Detroit	[W 47-14]	Chris Fuamatu-Ma'afala	26-126	
.0-13-02	at Cincinnati	[W 34-7]	Jerome Bettis	21-109	
1-03-02	at Cleveland	[W 23-20]	Amos Zereoue	29-111	
1-10-02	vs. Atlanta	[T 34-34]	Amos Zereoue	37-123	
12-29-02	vs. Baltimore	[W 34-31]	Amos Zereoue	26-104	
12-07-03	vs. Oakland	[W 27-7]	Jerome Bettis	27-106	
12-21-03	vs. San Diego	[W 40-24]	Jerome Bettis	32-115	
9-26-04	at Miami	[W 13-3]	Duce Staley	22-101	
10-03-04	vs. Cincinnati	[W 28-17]	Duce Staley	25-123	
10-10-04	vs. Cleveland	[W 34-23]	Duce Staley	21-117	
10-31-04	vs. New England	[W 34-20]	Duce Staley	25-125	
11-07-04	vs. Philadelphia	[W 27-3]	Jerome Bettis	33-149	1
11-14-04	at Cleveland	[W 24-10]	Jerome Bettis	29-103	

late	Opponent	Score	Player	No./Yards	TE
1-21-04	at Cincinnati	[W 19-14]	Jerome Bettis	29-129	
1-28-04	vs. Washington	[W 16-7]	Jerome Bettis	31-100	
2-18-04	at N.Y. Giants	[W 33-30]	Jerome Bettis	36-140	
2-26-04	vs. Baltimore	[W 20-7]	Jerome Bettis	27-117	
1-02-05	at Buffalo	[W 29-24]	Willie Parker	19-102	
1-15-05*	vs. N.Y. Jets	[W 20-17]	Jerome Bettis	27-101	
9-11-05	vs. Tennessee	[W 34-7]	Willie Parker	22-161	
9-18-05	at Houston	[W 27-7]	Willie Parker	25-111	
0-23-05	at Cincinnati	[W 27-13]	Willie Parker	18-131	
2-11-05	vs. Chicago	[W 21-9]	Jerome Bettis	17-101	
2-24-05	at Cleveland	[W 41-0]	Willie Parker	17-130	
1-01-06	vs. Detroit	[W 35-21]	Willie Parker	26-135	
9-07-06	vs. Miami	[W 28-17]	Willie Parker	29-115	
9-24-06	vs. Cincinnati	[L 28-20]	Willie Parker	31-133	
0-15-06	vs. Kansas City	[W 45-7]	Willie Parker	21-109	
1-12-06	vs. New Orleans	[W 38-31]	Willie Parker	22-213	
2-07-06	vs. Cleveland	[W 27-7]	Willie Parker	32-223	
2-17-06	at Carolina	[W 37-3]	Willie Parker	23-132	
2-31-06	at Cincinnati	[W 23-17]	Willie Parker	37-134	
9-09-07	at Cleveland	[W 34-7]	Willie Parker	27-109	
9-16-07	vs. Buffalo	[W 26-3]	Willie Parker	23-126	
9-23-07	vs. San Francisco	[W 37-16]	Willie Parker	24-133	
0-07-07	vs. Seattle	[W 21-0]	Willie Parker	28-102	
0-28-07	at Cincinnati	[W 24-13]	Willie Parker	22-126	
1-11-07	vs. Cleveland	[W 31-28]	Willie Parker	25-105	
2-09-07	at New England	[L 34-13]	Willie Parker	21-124	
2-16-07	vs. Jacksonville	[L 29-22]	Willie Parker	14-100	
2-20-07	at St. Louis	[W 41-24]	Najeh Davenport	24-123	
9-07-08	vs. Houston	[W 38-17]	Willie Parker	25-138	
9-14-08	at Cleveland	[W 10-6]	Willie Parker	28-105	
0-19-08	at Cincinnati	[W 38-10]	Mewelde Moore	20-120	
1-16-08	vs. San Diego	[W 11-10]	Willie Parker	25:115	
2-28-08	vs. Cleveland	[W 31-0]	Willie Parker	23-116	
1-11-09*	vs. San Diego	[W 35-24]	Willie Parker	27-146	
0-04-09	vs. San Diego	[W 38-28]	Rashard Mendenhall	29-165	
1-09-09	at Denver	[W 28-10]	Rashard Mendenhall	22-155	
2-06-09	vs. Oakland	[L 27-24]	Rashard Mendenhall	20-103	
9-12-10	vs. Atlanta	[W 15-9]	Rashard Mendenhall	22-120	
9-26-10	at Tampa Bay	[W 38-13]	Rashard Mendenhall	19-143	
1-28-10	at Buffalo	[W 19-16]	Rashard Mendenhall	36-151	
1-23-11*	vs. N.Y. Jets	[W 24-19]	Rashard Mendenhall	27-121	
0-09-11	vs. Tennessee	[W 38-17]	Jonathan Dwyer	11-107	
0-05-11	vs. Jacksonville	[W 17-13]	Rashard Mendenhall	23-146	
2-24-11	vs. St. Louis	[W 17-13] [W 27-0]	Rashard Mendenhall	18-116	
1-08-12*	at Denver	[L 29-23]	Isaac Redman	17-121	
0-21-12	at Cincinnati	[W 24-17]		17-121	
0-21-12	vs. Washington	[W 24-17] [W 27-12]	Jonathan Dwyer Jonathan Dwyer	17-122	
			Isaac Redman	26-147	
1-04-12	at N.Y. Giants	[W 24-20] [W 38-31]	Isaac Kedman Le'Veon Bell	26-147 26-124	

Since 1970 NFL Merger

Total number of 100-yard rushers: 275
Total games: 268 Wins: 220 Losses: 47 Ties: 1
Total Home games: 156 Wins: 135 Losses: 20 Ties: 1

Total Away games: 111 Wins: 84 Losses: 27 Total Neutral games: 1 Wins: 1 Losses: 0

*AFC Playoff game ***AFC Championship game ***Super Bowl • Team record

	970 NFL Merger				
Date	Opponent	Score	Player	No./Yards	TE
11-27-49	at Philadelphia	[L 34-17]	Steve Van Buren	27-205	
12-18-60	at St. Louis	[L 38-7]	John David Crow	24-203	
11-09-69	at Chicago	[L 38-7]	Gale Sayers	27-109	
11-30-69	at St. Louis	[L 47-10]	Cleophus Edwards	13-128	
	170 NFL Merger	Coore	Diagram	No /Vordo	TO
Date 10-25-70	Opponent at Oakland	Score	Player Hewritt Dixon	No./Yards 19-106	11.
11-22-70	at Cincinnati	[L 31-14] [L 34-7]	Paul Robinson	18-119	
11-22-70	Cleveland	[W 26-9]	Leroy Kelly	22-102	
10-08-72	at Dallas	[L 17-13]	Calvin Hill	23-108	
10-29-72	at Buffalo	[W 38-21]	0.J. Simpson	22-189	
11-19-72	at Cleveland	[L 26-24]	Leroy Kelly	21-107	
10-14-73	at Cincinnati	[L 19-7]	Boobie Clark	28-112	
09-22-74	at Denver (ot)	[T 35-35]	Otis Armstrong	19-131	
09-28-75	Buffalo	[L 30-21]	0.J. Simpson	23-227	
10-19-75	Chicago	[W 34-3]	Mike Adamle	17-110	
10-04-76	at Minnesota	[L 17-6]	Chuck Foreman	27-148	
10-23-77	Houston	[W 27-10]	Ronnie Coleman	26-114	
11-13-77	Cleveland	[W 35-31]	Greg Pruitt	19-108	
11-27-77	at N.Y. Jets	[W 23-20]	Scott Dierking	23-107	
11-12-78	at L.A. Rams	[L 10-7]	John Capeletti	20-106	
12-10-79	at Houston	[L 20-17]	Earl Campbell	33-109	
11-23-80	at Buffalo	[L 28-13]	Joe Cribbs	24-110	
12-22-80	at San Diego	[L 26-17]	Chuck Muncie	26-114	
12-07-81	at Oakland	[L 30-27]	Kenny King	11-102	
12-12-82	at Buffalo	[L 13-0]	Joe Cribbs	30-143	
01-09-83* 10-16-83	San Diego Cleveland	[L 31-28]	Chuck Muncie	25-126 28-137	
10-16-83	Tampa Bay	[W 44-17] [W 17-12]	Boyce Green James Wilder	42-126	
11-24-83	at Detroit	[L 45-3]	Billy Sims	26-106	
12-04-83	Cincinnati	[L 23-10]	Pete Johnson	38-126	
01-01-84*	at L.A. Raiders	[L 38-10]	Marcus Allen	13-121	
12-09-84	Cleveland	[W 23-20]	Earnest Byner	15-103	
09-30-85	Cincinnati	[L 37-24]	James Brooks	18-133	
10-13-85	at Dallas	[L 27-13]	Tony Dorsett	21-113	
12-15-85	Buffalo	[W 30-24]	Greg Bell	19-123	
12-21-85	at N.Y. Giants	[L 28-10]	Joe Morris	36-202	
09-07-86	at Seattle	[L 30-0]	Curt Warner	21-114	
11-09-86	at Buffalo	[L 16-12]	Robb Riddick	25-108	
11-23-86	at Cleveland (ot)	[L 37-31]	Kevin Mack	24-106	
12-13-86	at N.Y. Jets	[W 45-24]	Freeman McNeil	23-137	
10-11-87	at L.A. Rams	[L 31-21]	Charles White	33-166	
11-01-87	at Miami	[L 35-24]	Troy Stradford	19-110	
11-15-87	Houston	[L 23-3]	Mike Rozier	29-112	
11-06-88	at Cincinnati	[L 42-7]	Ickey Woods	10-110	
12-11-88	at San Diego	[L 20-14]	Gary Anderson	26-170	
09-17-89	at Cincinnati	[L 41-10]	James Brooks	20-113	
10-08-89	Cincinnati	[L 26-16]	James Brooks	17-127	
10-29-89	Kansas City	[W 23-17]	Christian Okoye	23-101	
11-05-89	at Denver	[L 34-7]	Bobby Humphrey	25-105	
12-03-89	Houston	[L 23-16]	Lorenzo White	23-115	
11-18-90	at Cincinnati	[L 27-3]	James Brooks	20-105	
09-08-91	at Buffalo	[L 52-34]	Thurman Thomas	15-107	
11-03-91 11-28-91	at Denver at Dallas	[L 20-13]	Greg Lewis Emmitt Smith	19-111 32-109	
09-06-92	at Dallas at Houston	[L 20-10] [W 29-24]	Lorenzo White		
11-08-92	at Buffalo	[W 29-24] [L 28-20]	Thurman Thomas	13-100 37-155	
11-29-92	at Cincinnati	[W 21- 9]	Harold Green	16-116	
12-20-92	Minnesota	[L6-3]	Terry Allen	33-172	
01-09-93*	Buffalo	[L 24-3]	Kenneth Davis	10-104	
12-19-93	Houston	[L 26-17]	Gary Brown	20-100	
12-26-93	at Seattle	[L 16-6]	Jon Vaughn	26-131	
09-04-94	Dallas	[W 26-9]	Emmitt Smith	31-179	
09-25-94	at Seattle	[W 30-13]	Chris Warren	26-126	
09-03-95	Detroit	[L 23-20]	Barry Sanders	21-108	
09-24-95	Minnesota	[W 44-24]	Robert Smith	15-115	
12-16-95	New England	[L 41-27]	Curtis Martin	20-120	
12-10-96	at Baltimore	[L 31-17]	Bam Morris	28-100	
01-11-98*	Denver	[L 24-21]	Terrell Davis	26-139	
09-20-98	at Miami	[L 21-0]	Karim Abdul-Jabbar	33-108	
11-01-98	Tennessee	[L 41-31]	Eddie George	34-153	
09-18-99	at Baltimore	[W 23-20]	Errict Rhett	35-101	
11-07-99	at San Francisco	[W 27-6]	Charlie Garner	20-166	
12-02-99	at Jacksonville	[L 20-6]	James Stewart	30-145	
12-12-99	Baltimore	[L 31-24]	Priest Holmes	18-130	
09-03-00	Baltimore	[L 16-0]	Priest Holmes	29-119	

^{*}AFC Playoff game ***AFC Championship game ****Super Bowl • Team record

Date	Opponent	Score	Player	No./Yards	TD
11-19-00	Jacksonville	[L 34-24]	Fred Taylor	30-234	
11-26-00	Cincinnati	[W 48-28]	Corey Dillon	23-128	
10-14-01	at Kansas City	[W 20-17]	Priest Holmes	20-150	
09-29-02	Cleveland	[W 16-13]	Jamel White	16-105	
10-06-02	at New Orleans	[L 32-29]	Deuce McAllister	23-123	
11-10-02	Atlanta	[T 34-34]	Warrick Dunn	20-129	
09-14-03	at Kansas City	[L 41-20]	Priest Holmes	26-122	:
10-05-03	Cleveland	[L 33-13]	William Green	33-115	
12-14-03	at N.Y. Jets	[L 6-0]	Curtis Martin	30-174	
12-28-03	at Baltimore	[L 13-10]	Jamal Lewis	27-114	
10-03-04	Cincinnati	[W 28-17]	Rudi Johnson	24-123	
11-28-05	at Indianapolis	[L 26-7]	Edgerrin James	29-124	
11-18-07	at N.Y. Jets	[L 19-16]	Thomas Jones	30-117	
12-16-07	Jacksonville	[L 29-22]	Fred Taylor	25-147	
12-27-09	Baltimore	[W 23-20]	Ray Rice	30-141	
09-11-11	at Baltimore	[L 35-7]	Ray Rice	19-107	
10-02-11	at Houston	[L 17-10]	Arian Foster	30-155	
12-24-11	St. Louis	[W 27-0]	Steven Jackson	24-103	
09-23-12	at Oakland	[L 34-31]	Darren McFadden	18-113	
11-12-12	vs. Kansas City	[W 16-13]	Jamaal Charles	23-100	
09-29-13	at Minnesota	[L 34-27]	Adrian Peterson	23-140	
10-27-13	at Oakland	[L 21-18]	Terrelle Pryor	9-106	
11-03-13	at New England	[L 55-31]	Stevan Ridley	26-115	
12-8-13	Miami	[L 34-28]	Daniel Thomas	16-105	

Since 1970 NFL Merger

Total Games with 100-Yards Rushing: 94 Wins: 25 Losses: 67 Ties: 2 Total Home Games with 100-Yards Rushing: 38 Wins: 17 Losses: 20 Ties: 1 Total Away Games with 100-Yards Rushing: 55 Wins: 8 Losses: 46 Ties: 1 Total Nuetral Games with 100-Yards Rushing: 1 Wins: 0 Losses: 1 Ties: 0

100-Yard Receiving Games by Steelers

Date	Opponent	Score	Player	No./Yards	TDs
10-10-48	vs. Washington	[W 10-7]	Val Jansante	6-104	(
12-12-48	at L.A. Rams	[L 31-14]	Val Jansante	6-104	(
09-25-49	vs. N.Y. Giants	[W 28-7]	Elbie Nickel	4-107	
10-30-49	vs. Philadelphia	[L 38-7]	Val Jansante	8-110	
12-04-49	at Chicago Bears	[L 30-21]	Elbie Nickel	7-192	
10-01-51	vs. N.Y. Giants	[T 13-13]	Lynn Chandnois	3-104	
10-14-51	vs. San Francisco	[L 28-24]	Elbie Nickel	5-149	;
12-16-51	at Washington	[W 20-10]	Lynn Chandnois	6-102	
12-16-51	at Washington	[W 20-10]	Henry Minarik	8-121	1
11-09-52	vs. Detroit	[L 31-6]	Lynn Chandnois	8-109	(
11-16-52	at Cleveland	[L 29-28]	Ray Mathews	5-126	;
11-16-52	at Cleveland	[L 29-28]	Elbie Nickel	9-120	
11-30-52	vs. N.Y. Giants	[W 63-7]	Dick Hensley	7-154	;
12-14-52	at L.A. Rams	[L 28-14]	Elbie Nickel	10-202	
09-27-53	at Detroit	[L 38-21]	Elbie Nickel	6-107	;
10-11-53	vs. Chicago Cardinals	[W 31-28]	Lynn Chandnois	6-110	
11-08-53	at Cleveland	[L 34-16]	Ray Mathews	4-113	
10-17-54	vs. Cleveland	[W 55-27]	Ray Mathews	5-152	:
11-05-55	at Chicago Cardinals	[L 27-13]	Ray Mathews	6-156	
11-13-55	vs. Detroit	[L 31-28]	Lynn Chandnois	8-108	
11-27-55	vs. Washington	[L 23-14]	Sid Watson	7-128	
10-28-56	at Cleveland	[W 24-16]	Lowell Perry	2-112	
11-25-56	at Chicago Cardinals	[L 38-27]	Ray Mathews	7-119	
11-03-57	at Baltimore	[W 19-13]	Ray Mathews	6-165	:
10-26-58	at N.Y. Giants	[L 17-6]	Tank Younger	5-109	1
11-02-58	vs. Washington	[W 24-16]	Jimmy Orr	5-133	
11-09-58	at Philadelphia	[W 31-24]	Ray Mathews	3-115	
11-09-58	at Philadelphia	[W 31-24]	Tom Tracy	5-116	
11-23-58	at Chicago Cardinals	[W 27-20]	Jimmy Orr	3-116	
11-23-58	at Chicago Cardinals	[W 27-20]	Tom Tracy	5-125	
11-30-58	vs. Chicago Bears	[W 24-10]	Jimmy Orr	5-163	
12-07-58	at Washington	[T 14-14]	Jimmy Orr	4-123	
12-13-58	vs. Chicago Cardinals	[W 38-21]	Tom Tracy	7-106	
12-13-58	vs. Chicago Cardinals	[W 38-21]	Jack McClairen	9-139	
12-13-58	vs. Chicago Cardinals	[W 38-21]	Jimmy Orr	6-205	
10-04-59	vs. Washington	[L 23-17]	Pete Brewster	8-123	
10-25-59	vs. N.Y. Giants	[L 21-16]	Buddy Dial	4-146	
12-06-59	at Chicago Bears	[L 27-21]	Buddy Dial	4-106	
09-24-60	at Dallas	[W 35-28]	Preston Carpenter	5-116	i
10-02-60	at Cleveland	[L 28-20]	Preston Carpenter	3-100	

^{*}AFC Playoff game ***AFC Championship game ****Super Bowl • Team record • Game at Wembley Stadium (London)

	rd Receiving Game				_
Date	Opponent	Score	Player	No./Yards	TDs
10-23-60	at Washington	[T 27-27]	Buddy Dial	7-187	1
11-13-60	at N.Y. Giants	[L 27-24]	Buddy Dial	4-121	:
09-17-61	at Dallas	[L 27-24]	Buddy Dial	5-137	
10-22-61	vs. Cleveland	[L 30-28]	Buddy Dial	9-235	
11-05-61	at Cleveland	[W 17-13]	Bob Schnelker	7-160	1
11-12-61	vs. Dallas	[W 37-7]	Buddy Dial	6-148	2
11-19-61	at N.Y. Giants	[L 42-21]	Buddy Dial	7-117	2
12-17-61	at St. Louis	[L 20-0]	Red Mack	5-101	(
10-21-62	vs. Dallas	[L 42-27]	Buddy Dial	9-157	2
11-04-62	vs. Minnesota	[W 39-31]	Buddy Dial	6-103	(
12-02-62	vs. St. Louis	[W 19-7]	Buddy Dial	7-186	(
12-16-62	at Washington	[W 27-24]	Buddy Dial	2-101	1
09-15-63	at Philadelphia	[T 21-21]	Buddy Dial	7-116	(
10-05-63	at Cleveland	[L 35-23]	Red Mack	6-130	C
10-05-63	at Cleveland	[L 35-23]	Buddy Dial	7-144	2
10-13-63	at St. Louis	[L 24-23]	Red Mack	3-124	1
10-20-63	vs. Washington	[W 38-27]	Buddy Dial	6-155	1
10-27-63	vs. Dallas	[W 27-21]	Red Mack	3-129	1
10-27-63	vs. Dallas	[W 27-21]	Buddy Dial	7-162	3
11-10-63	vs. Cleveland	[W 9-7]	Buddy Dial	5-114	(
11-17-63	at Washington	[W 34-28]	Gary Ballman	8-161	1
12-01-63	vs. Philadelphia	[T 20-20]	Gary Ballman	7-128	á
12-08-63	at Dallas	[W 24-19]	Buddy Dial	2-103	1
12-15-63	at N.Y. Giants	[L 33-17]	Gary Ballman	6-104	:
09-27-64	vs. Dallas	[W 23-17]	Gary Ballman	5-135	1
11-08-64	at St. Louis	[L 34-30]	Gary Ballman	6-125	í
11-22-64	at N.Y. Giants	[W 44-17]	Gary Ballman	5-117	1
11-29-64	vs. St. Louis	[L 21-20]	Clendon Thomas	4-113	(
10-31-65	vs. Dallas	[W 22-13]	Gary Ballman	3-120	2
11-14-65	at Dallas	[L 24-17]	Roy Jefferson	4-108	(
11-28-65	vs. Cleveland	[L 42-21]	Gary Ballman	3-118	1
12-12-65	vs. Philadelphia	[L 47-13]	Gary Ballman	9-163	1
09-11-66	vs. N.Y. Giants	[T 34-34]	Gary Ballman	5-114	1
09-25-66	vs. Washington	[L 33-27]	Gary Ballman	2-128	2
11-13-66	vs. St. Louis	[W 30-9]	Roy Jefferson	4-105	1
12-18-66	at Atlanta	[W 57-33]	Roy Jefferson	5-142	1
10-07-67	at Cleveland	[L 21-10]	Dick Compton	10-108	0
10-22-67	vs. Dallas	[L 24-21]	J.R. Wilburn	12-142	1
11-19-67	at N.Y. Giants	[L 28-20]	Roy Jefferson	5-129	1
12-03-67	at Detroit	[W 24-14]	J.R. Wilburn	6-135	1
12-10-67	vs. Washington	[L 15-10]	J.R. Wilburn	9-133	Ċ
09-15-68	vs. N.Y. Giants	[L 34-20]	Roy Jefferson	5-113	Č
11-03-68	at Atlanta	[W 41-21]	Roy Jefferson	11-199	2
11-24-68	vs. San Francisco	[L 45-28]	Roy Jefferson	8-132	-
12-15-68	at New Orleans	[L 24-14]	Roy Jefferson	6-139	1
09-28-69	at Philadelphia	[L 41-27]	Roy Jefferson	7-123	
10-05-69	vs. St. Louis	[L 27-14]	Roy Jefferson	9-115	2
10-03-69	at Cleveland		Roy Jefferson	7-110	ž
11-02-69	vs. Green Bay	[L 42-31] [L 38-34]	Roy Jefferson	7-110	i i
				5-112	2
12-14-69	vs. N.Y. Giants	[L 21-17]	Roy Jefferson	5-112	4
	170 NFL Merger				
Date	Opponent	Score	Player	No./Yards	TDs
09-27-70	at Denver	[L 16-13]	Ron Shanklin	6-123	(
11-29-70	vs. Cleveland	[W 28-9]	John Fuqua	4-116	
1-29-70	vs. Cleveland	[W 28-9]	Ron Shanklin	3-121	2
12-06-70	vs. Green Bay	[L 20-12]	Dave Smith	3-111	
09-19-71	at Chicago	[L 17-15]	Ron Shanklin	6-113	(
09-26-71	vs. Cincinnati	[W 21-10]	Dave Smith	8-162	:
10-22-72	vs. New England	[W 33-3]	Ron Shanklin	5-111	1
11-19-72	at Cleveland	[L 26-24]	Ron Shanklin	5-108	(
12-03-72	vs. Cleveland	[W 30-0]	John McMakin	3-113	1
10-28-73	vs. Cincinnati	[W 20-13]	Ron Shanklin	3-104	:
12-14-74	vs. Cincinnati	[W 27-3]	John Stallworth	6-105	:
09-28-75	vs. Buffalo	[L 30-21]	John Stallworth	3-103	ĺ
10-05-75	at Cleveland	[W 42-6]	Lynn Swann	5-126	
10-05-75	at Cleveland	[W 42-6]	John Stallworth	4-109	1
11-02-75	at Cincinnati	[W 30-24]	Lynn Swann	6-116	i
01-18-76***		[W 21-17]	Lynn Swann	4-161	
12-19-76*	at Baltimore	[W 40-14]	Frank Lewis	2-103	
	at Houston	[L 27-10]	Lynn Swann	6-102	
In.no 77					í
10-09-77	vo Clavaland				
11-13-77	vs. Cleveland	[W 35-31]	John Stallworth	6-126	
	vs. Cleveland vs. Cleveland at Cincinnati	[W 35-31] [W 35-31] [W 28-3]	Lynn Swann Bennie Cunningham	5-126 5-129 4-107	1

^{*}AFC Playoff game ***AFC Championship game ***Super Bowl • Team record

late	Opponent	Score	Player	No./Yards	1
.0-08-78	vs. Atlanta	[W 31-7]	John Stallworth	6-114	
0-23-78	vs. Houston	[L 24-17]	Randy Grossman	9-116	
1-27-78	at San Francisco	[W 24-7]	Lynn Swann	8-134	
2-30-78*	vs. Denver	[W 33-10]	John Stallworth	10-156	
1-21-79***	at Dallas	[W 35-31]	John Stallworth	3-115	
1-21-79***	at Dallas	[W 35-31]	Lynn Swann	7-124	
9-30-79	at Philadelphia	[L 17-14]	John Stallworth	5-102	
0-14-79	at Cincinnati	[L 34-10]	John Stallworth	6-126	
1-04-79	vs. Washington	[W 38-7]	Lynn Swann	5-106	
1-04-79	vs. Washington	[W 38-7]	John Stallworth	6-126	
2-02-79	vs. Cincinnati	[W 37-17]	Lynn Swann	5-192	
1-20-80***	vs. L.A. Rams	[W 31-19]	John Stallworth	3-121	
9-07-80	vs. Houston	[W 31-17]	John Stallworth	5-125	
9-28-80	vs. Chicago	[W 38-3]	Jim Smith	6-131	
0-05-80	at Minnesota	[W 23-17]	Lynn Swann	6-107	
0-20-80	vs. Oakland	[L 45-34]	Jim Smith	6-102	
0-20-80	vs. Oakland	[L 45-34]	Theo Bell	5-114	
0-26-80	at Cleveland	[L 27-26]	Theo Bell	4-125	
1-16-80	vs. Cleveland	[W 16-13]	Lynn Swann	9-138	
1-30-80	vs. Miami	[W 23-10]	Theo Bell	4-173	
2-22-80	at San Diego		Theo Bell	5-127	
9-06-81		[L 26-17]	John Stallworth	5-127 6-107	
	vs. Kansas City	[L 37-33]			
9-20-81	vs. N.Y. Jets	[W 38-10]	John Stallworth	8-134	
0-04-81	at New Orleans	[W 20-6]	John Stallworth	7-158	
0-26-81	vs. Houston	[W 26-13]	Jim Smith	5-100	
1-15-81	at Atlanta	[W 34-20]	John Stallworth	6-127	
9-13-82	at Dallas	[W 36-28]	John Stallworth	7-137	
2-05-82	vs. Kansas City	[W 35-14]	John Stallworth	4-107	
1-02-83	vs. Cleveland	[W 37-21]	Lynn Swann	5-114	
1-09-83*	vs. San Diego	[L 31-28]	John Stallworth	8-116	
l-13-83	at Baltimore	[W 24-13]	Calvin Sweeney	6-104	
9-02-84	vs. Kansas City	[L 37-27]	John Stallworth	8-167	
9-02-84	vs. Kansas City	[L 37-27]	Louis Lipps	6-183	
9-16-84	vs. L.A. Rams	[W 24-14]	John Stallworth	6-100	
0-01-84	vs. Cincinnati	[W 38-17]	John Stallworth	6-119	
0-21-84	at Indianapolis	[L 17-16]	John Stallworth	5-101	
1-04-84	vs. Houston	[W 35-7]	John Stallworth	4-109	
1-25-84	vs. San Diego	[W 52-24]	John Stallworth	7-116	
1-25-84	vs. San Diego	[W 52-24]	Louis Lipps	7-118	
2-02-84	at Houston	[L 23-20]	John Stallworth	6-113	
1-06-85**	at Miami	[L 45-28]	John Stallworth	4-111	
9-08-85	vs. Indianapolis	[W 45-3]	Louis Lipps	9-154	
9-30-85	vs. Cincinnati	[L 37-24]	John Stallworth	11-151	
9-30-85	vs. Cincinnati	[L 37-24]	Louis Lipps	5-100	
1-10-85	at Kansas City	[W 36-28]	John Stallworth	7-126	
1-24-85	vs. Washington	[L 30-23]		5-121	
2-01-85	vs. Washington vs. Denver	[L 30-23]	Louis Lipps Calvin Sweeney	8-119	
2-15-85	vs. Buffalo	[W 30-24]	Louis Lipps	4-116	
2-07-86	vs. Detroit	[W 27-17]	Louis Lipps	8-150	
0-04-87	at Atlanta	[W 28-12]	Joey Clinkscales	6-150	
)-25-87	vs. Cincinnati	[W 23-20]	John Stallworth	7-100	
9-25-88	at Buffalo	[L 36-28]	Weegie Thompson	4-118	
-16-88	vs. Houston	[L 34-14]	Louis Lipps	8-109	
L-13-88	vs. Philadelphia	[L 27-26]	Louis Lipps	6-171	
2-04-88	at Houston	[W 37-34]	Louis Lipps	4-166	
9-17-89	at Cincinnati	[L 41-10]	Louis Lipps	5-122	
0-01-89	at Detroit	[W 23-3]	Louis Lipps	7-126	
)-29-89	vs. Kansas City	[W 23-17]	Louis Lipps	7-130	
-12-89	vs. Chicago	[L 20-0]	Louis Lipps	4-112	
2-24-89	at Tampa Bay	[W 31-22]	Louis Lipps	4-137	
0-14-90	at Denver	[W 34-17]	Louis Lipps	9-141	
2-30-90	at Houston	[L 34-14]	Eric Green	7-105	
9-01-91	vs. San Diego	[W 26-20]	Dwight Stone	4-124	
9-22-91	at Philadelphia	[L 23-14]	Eric Green	8-158	
9-13-92	vs. N.Y. Jets	[W 27-10]	Jeff Graham	6-146	
9-27-92	at Green Bay	[L 17-3]	Dwight Stone	5-101	
0-19-92	vs. Cincinnati	[W 20-0]	Jeff Graham	7-115	
0-24-93	at Cleveland	[L 28-23]	Fric Green	6-108	
1-28-93	at Houston	[L 23-3]	Jeff Graham	8-102	
2-19-93	vs. Houston		Jeff Graham	7-192	
		[L 26-17]			
2-26-93	at Seattle	[L 16-6]	Eric Green	7-119	
2-26-93	at Seattle	[L 16-6]	Dwight Stone	4-100	
2-24-94	at San Diego	[L 37-34]	Charles Johnson	4-165	

^{*}AFC Playoff game ***AFC Championship game ***Super Bowl • Team record

ate	Opponent	Score	Player	No./Yards	T
1-15-95**	vs. San Diego	[L 17-13]	Ernie Mills	8-106	
9-24-95	vs. Minnesota	[L 44-24]	Yancey Thigpen	10-141	
0-08-95	at Jacksonville	[L 20-16]	Yancey Thigpen	6-160	
1-05-95	at Chicago	[W 37-34]	Yancey Thigpen	10-108	
1-26-95	at Cleveland	[W 20-17]	Yancey Thigpen	5-106	
0-07-96	at Kansas City	[W 17-7]	Charles Johnson	6-125	
0-20-96	at Houston	[L 23-13]	Charles Johnson	5-155	
0-27-96	at Atlanta	[W 20-17]	Charles Johnson	8-110	
2-01-96	at Baltimore	[L 31-17]	Charles Johnson	8-117	
2-29-96*	vs. Indianapolis	[W 42-14]	Charles Johnson	5-109	
0-05-97	at Baltimore	[W 42-34]	Yancey Thigpen	7-162	
0-19-97	at Cincinnati	[W 26-10]	Yancey Thigpen	6-120	
0-26-97	vs. Jacksonville	[W 23-17]	Yancey Thigpen	11-196	
1-09-97	vs. Baltimore	[W 37-0]	Yancey Thigpen	6-130	
1-16-97	vs. Cincinnati	[W 20-3]	Yancey Thigpen	5-101	
-23-97	at Philadelphia	[L 23-20]	Charles Johnson	7-106	
2-07-97	vs. Denver	[W 35-24]	Yancey Thigpen	6-175	
1-01-98	vs. Tennessee	[L 41-31]	Courtney Hawkins	14-147	
-01-98	vs. Tennessee	[L 41-31]	Charles Johnson	9-115	
-02-00	vs. Tennessee	[L 47-36]	Bobby Shaw	7-131	
-29-01	vs. Tennessee	[W 34-7]	Plaxico Burress	6-151	
-18-01	vs. Jacksonville	[W 20-7]	Hines Ward	9-112	
-18-01	at Tennessee	[W 34-24]	Plaxico Burress	9-112 8-114	
-09-01	vs. N.Y. Jets	[W 18-7]	Hines Ward	10-124	
2-16-01	at Baltimore	[W 26-21]	Plaxico Burress	8-164	
2-16-01	at Baltimore	[W 26-21]	Bobby Shaw	2-100	
2-30-01	at Cincinnati	[L 26-23]	Plaxico Burress	6-102	
9-29-02	vs. Cleveland		Hines Ward	9-104	
0-13-02	at Cincinnati	[W 16-13]	Plaxico Burress	9-104 8-149	
	vs. Atlanta	[W 34-7]	Plaxico Burress Plaxico Burress	9-253	
-10-02		[T 34-34]			
-10-02	vs. Atlanta	[T 34-34]	Hines Ward	11-139	
-17-02	at Tennessee	[L 31-23]	Hines Ward	10-168	
-24-02	vs. Cincinnati	[W 29-21]	Hines Ward	5-125	
2-15-02	vs. Carolina	[W 30-14]	Plaxico Burress	6-120	
2-23-02	at Tampa Bay	[W 17-7]	Plaxico Burress	5-127	
L-05-03*	vs. Cleveland	[W 36-33]	Plaxico Burress	6-100	
L-05-03*	vs. Cleveland	[W 36-33]	Hines Ward	11-104	
9-07-03	vs. Baltimore	[W 34-15]	Plaxico Burress	6-116	
14-03	at Kansas City	[L 41-20]	Plaxico Burress	7-115	
9-14-03	at Kansas City	[L 41-20]	Hines Ward	9-146	
-30-03	vs. Cincinnati	[L 24-20]	Plaxico Burress	8-112	
L-30-03	vs. Cincinnati	[L 24-20]	Hines Ward	13-149	
19-04	at Baltimore	[L 30-13]	Hines Ward	6-151	
0-10-04	vs. Cleveland	[W 34-23]	Plaxico Burress	6-136	
-18-04	at N.Y. Giants	[W 33-30]	Antwaan Randle El	5-149	
-18-04	at N.Y. Giants	[W 33-30]	Hines Ward	9-134	
L-15-05*	vs. N.Y. Jets	[W 20-17]	Hines Ward	10-105	
L-23-05**	vs. New England	[L 41-27]	Hines Ward	5-109	
-25-05	vs. New England	[L 23-20]	Hines Ward	4-110	
-13-05	vs. Cleveland	[W 34-21]	Hines Ward	8-124	
-04-05	vs. Cincinnati	[L 38-31]	Hines Ward	9-135	
-24-05	at Cleveland	[W 41-0]	Hines Ward	7-105	
-08-06*	at Cincinnati	[W 31-17]	Cedrick Wilson	3-104	
-05-06***	vs. Seattle	[W 21-10]	Hines Ward	5-123	
-07-06	vs. Miami	[W 28-17]	Heath Miller	3-101	
-22-06	at Atlanta	[L 41-38]	Hines Ward	8-171	
-05-06	vs. Denver	[L 31-20]	Hines Ward	7-127	
-31-06	at Cincinnati	[W 23-17]	Santonio Holmes	4-124	
-30-07	at Arizona	[L 21-14]	Santonio Holmes	6-128	
-05-07	vs. Baltimore	[W 38-7]	Santonio Holmes	4-110	
-20-07	at St. Louis	[W 41-24]	Santonio Holmes	4-133	
-05-08*	vs. Jacksonville	[L 31-29]	Hines Ward	10-135	
-09-08	vs. Indianapolis	[L 24-20]	Hines Ward	8-112	
-16-08	vs. San Diego	[W 11-10]	Hines Ward	11-124	
-14-08	at Baltimore	[W 13-9]	Hines Ward	8-107	
-21-08	at Tennessee	[L 31-14]	Hines Ward	7-109	
-21-08	at lennessee at Arizona	[W 27-23]	Santonio Holmes	9-131	
-01-09	vs. Tennessee		Santonio Holmes Santonio Holmes	9-131 9-131	
		[W 13-10]			
-10-09	vs. Tennessee	[W 13-10]	Hines Ward	8-103	
1-27-09	at Cincinnati	[L 23-20]	Mike Wallace	7-102	
	vs. San Diego	[W 38-28]	Hines Ward	8-113	
0-04-09 0-18-09 0-18-09	vs. Cleveland vs. Cleveland	[W 27-14] [W 27-14]	Santonio Holmes Hines Ward	5-104 8-159	

^{*}AFC Playoff game ***AFC Championship game ****Super Bowl • Team record

100-Ya	rd Receiving Gam	es by Steelers (Cont	tinued)		
Date	Opponent	Score	Player	No./Yards	TDs
12-06-09	vs. Oakland	[L 27-24]	Santonio Holmes	8-149	1
12-20-09	vs. Green Bay	[W 37-36]	Heath Miller	7-118	0
12-20-09	vs. Green Bay	[W 37-36]	Hines Ward	7-126	0
09-12-10	vs. Atlanta	[W 15-9]	Hines Ward	6-108	0
09-26-10	at Tampa Bay	[W 38-13]	Mike Wallace	3-100	2
10-24-10	at Miami	[W 23-22]	Hines Ward	7-131	1
11-08-10	at Cincinnati	[W 27-21]	Mike Wallace	5-110	1
11-14-10	vs. New England	[L 39-26]	Mike Wallace	8-136	2
11-21-10	vs. Oakland	[W 35-3]	Mike Wallace	3-116	1
11-28-10	at Buffalo	[W 19-16]	Hines Ward	7-107	0
12-12-10	vs. Cincinnati	[W 23-7]	Hines Ward	8-115	0
12-19-10	vs. N.Y. Jets	[L 22-17]	Mike Wallace	7-102	0
12-23-10	vs. Carolina	[W 27-3]	Mike Wallace	4-104	1
01-02-11	at Cleveland	[W 41-9]	Mike Wallace	3-105	1
09-11-11	at Baltimore	[L 35-7]	Mike Wallace	8-107	0
09-18-11	vs. Seattle	[W 24-0]	Mike Wallace	8-126	1
09-25-11	at Indianapolis	[W 23-20]	Mike Wallace	5-144	1
10-23-11	at Arizona	[W 32-20]	Antonio Brown	7-102	0
10-23-11	at Arizona	[W 32-20]	Mike Wallace	3-118	1
11-06-11	vs. Baltimore	[L 23-20]	Antonio Brown	5-109	0
12-08-11	vs. Cleveland	[W 14-3]	Antonio Brown	5-151	1
09-23-12	at Oakland	[L 34-31]	Mike Wallace	8-123	1
10-11-12	at Tennessee	[L 26-23]	Isaac Redman (RB)	4-105	0
12-09-12	vs. San Diego	[L 34-24]	Mike Wallace	7-112	2
09-22-13	vs. Chicago	[L 40-23]	Antonio Brown	9-196	2
09-29-13	at Minnesota	[L 34-27]	Jerricho Cotchery	5-103	1
11-10-13	vs. Buffalo	[W 23-10]	Antonio Brown	6-104	0
11-17-13	vs. Oakland	[W 37-27]	Antonio Brown	7-147	2
12-08-13	vs. Miami	[L 34-28]	Antonio Brown	5-138	1
12-22-13	at Green Bay	[W 38-31]	Antonio Brown	6-105	0

Since 1970 NFL Merger

Total number of 100-yard receivers: 290

Total games: 261 Wins:140 Losses: 114 Ties: 7

Total Home games: 136 Wins: 80 Losses: 52 Ties: 4 Total Away games: 119 Wins: 55 Losses: 61 Ties: 3

Neutral games: 6 Wins: 5 Losses: 1

*AFC Playoff game ***AFC Championship game ****Super Bowl • Team record • Game at Wembley Stadium (London)

100-yara	Receiving	Games b	y Steelers	Upponent

Since 19	70 NFL Merger				
Date	Opponent	Score	Player	No./Yards	TDs
10-25-70	at Oakland	[L 31-14]	Raymond Chester	5-107	3
10-03-71	San Diego	[W 21-17]	Billy Parks	8-111	1
10-18-71	at Kansas City	[L 38-16]	Otis Taylor	6-190	2
10-31-71	at Baltimore	[L 34-21]	Ray Perkins	2-124	1
			Willie Richardson	4-100	2
11-14-71	at Miami	[L 24-21]	Paul Warfield	3-158	3
11-21-71	N.Y. Giants	[W 17-13]	Bob Tucker	5-108	0
09-17-72	Oakland	[W 34-28]	Mike Siani	4-111	2
09-16-73	Detroit	[W 24-10]	Ron Jessie	3-131	1
11-11-73	at Oakland	[W 17-9]	Fred Biletnikoff	4-105	1
12-29-74*	at Oakland	[W 24-13]	Cliff Branch	9-186	1
11-02-75	at Cincinnati	[W 30-24]	Charlie Joiner	5-114	1
09-12-76	at Oakland	[L 31-28]	Dave Casper (TE)	7-124	2
09-26-76	New England	[L 30-27]	Russ Francis	6-139	1
11-07-76	at Kansas City	[W 45-0]	Walter White	6-105	0
11-13-77	Cleveland	[W 35-31]	Reggie Pucker	4-104	0
12-10-77	at Cincinnati	[L 17-10]	Billy Brooks	6-166	0
12-16-78	at Denver	[W 21-17]	Haven Moses	5-116	1
10-22-79	Denver	[W 42-7]	Haven Moses	5-133	1
11-18-79	at San Diego	[L 35-7]	John Jefferson	5-106	1
11-25-79	Cleveland (ot)	[W 33-30]	Dave Logan	7-135	1
12-02-79	Cincinnati	[W 37-17]	Isaac Curtis	5-119	2
09-14-80	at Baltimore	[W 20-17]	Roger Carr	6-108	0
10-20-80	Oakland	[L 45-34]	Cliff Branch	5-123	2
10-26-80	at Cleveland	[L 27-26]	Dave Logan	8-131	0
11-02-80	Green Bay	[W 22-20]	Aundra Thompson	7-106	2
11-09-80	at Tampa Bay	[W 24-21]	Jimmie Giles	6-128	1
12-22-80	at San Diego	[L 26-17]	Kellen Winslow (TE)	10-171	0
09-27-81	at New England (ot)	[W 27-21]	Harold Jackson	5-126	0

^{*}AFC Playoff game ***AFC Championship game ***Super Bowl • Team record

Date	Opponent	es by Steelers Opp Score	Player	No./Yards	TDs
Jate 10-11-81	Upponent Cleveland	Score [W 13-7]	Ozzie Newsome (TE)	No./Yards 5-120	10:
1-15-81	at Atlanta	[W 34-20]	William Andrews	15-124	
1-13-01	at Atlanta	[W 34-20]	Alfred Jackson	5-109	:
2-20-81	at Houston	[L 21-20]	Dave Casper (TE)	6-139	
1-02-83	Cleveland	[W 37-21]	Ozzie Newsome (TE)	9-123	
		[Ricky Feacher	7-109	
1-09-83*	San Diego	[L 31-28]	Wes Chandler	9-124	(
			Kellen Winslow (TE)	7-102	i
9-13-82	at Dallas	[W 36-28]	Tony Hill	6-130	:
			Doug Cosbie	5-102	1
9-19-82	Cincinnati (ot)	[W 26-20]	Chris Collinsworth	9-144	(
11-28-82	at Seattle	[L 16-0]	Steve Largent	5-109	;
2-26-82	New England	[W 37-14]	Stanley Morgan	4-127	
9-11-83	at Green Bay	[W 25-21]	James Lofton	5-169	:
9-25-83	New England	[L 28-23]	Stephen Starring	2-108	
10-16-83	Cleveland	[W 44-17]	Ozzie Newsome (TE)	9-103	
.0-23-83	at Seattle	[W 27-21]	Paul Jones	6-118	
12-10-83	at N.Y. Jets	[W 34-7]	Lam Jones	7-146	:
9-16-84	L.A. Rams	[L 24-14]	Drew Hill	4-152	
0-07-84	Miami	[L 31-7]	Mark Clayton	5-110	-
1-25-84	San Diego	[W 52-24]	Wes Chandler	4-105	
2-09-84	at Houston	[L 23-20]	Tim Smith	7-108	-
2-30-84*	at Denver	[W 24-17]	Steve Watson	11-177	
1-06-85*	at Miami	[L 45-28]	Mark Duper	5-148	
2 00 05	-+ C Di	[1 [4 44]	Tony Nathan	8-114	(
12-08-85	at San Diego	[L 54-44]	Wes Chandler Charlie Joiner	5-154	
9-21-86	at Minnesota	[L 31-7]	Hassan Jones	6-110 6-140	(
1-16-86	at Minnesota Houston		Ernest Givins	6-140 8-156	
1-23-86	at Cleveland (ot)	[W 21-10] [L 37-31]	Webster Slaughter	6-134	
9-13-87	San Francisco	[W 30-17]	Jerry Rice	8-106	
1-01-87	Miami	[L 35-24]	Mark Duper	5-100	
1-01-07	Houston	[L 23-3]	Drew Hill	4-107	
1-22-87	at Cincinnati	[W 30-16]	Tim McGee	8-139	
2-13-87	at San Diego	[W 20-16]	Wes Chandler	7-116	
12-20-87	at Houston	[L 24-16]	Drew Hill	4-109	
9-11-88	at Washington	[L 30-29]	Ricky Sanders	5-145	
0-09-88	at Phoenix	[L 31-14]	Roy Green	4-119	i
0-16-88	Houston	[L 35-14]	Ernest Givins	5-104	
10-23-88	Denver	[W 39-21]	Ricky Nattiel	3-102	
1-06-88	at Cincinnati	[L 42-7]	Eddie Brown	7-216	
12-18-88	Miami	[W 40-24]	Scott Schwedes	4-110	
09-17-89	at Cincinnati	[L 41-10]	Tim McGee	6-100	(
10-01-89	at Detroit	[W 23-3]	Robert Clark	6-124	(
0-15-89	at Cleveland	[W 17-7]	Webster Slaughter	7-106	(
10-29-89	Kansas City	[W 23-17]	Stephone Paige	7-163	
1-19-89	San Diego	[W 20-17]	Anthony Miller	7-104	i
2-17-89	New England	[W 28-10]	Hart Lee Dykes	10-130	1
2-24-89	at Tampa Bay	[W 31-22]	Mark Carrier	6-101	
2-31-89*	at Houston	[W 26-23]	Ernest Givins	11-136	
1-07-90*	at Denver	[L 24-23]	Mark Jackson	5-111	1
9-23-90	at L.A. Rams	[L 20-3]	Mervin Fernandez	5-130	
9-08-91	at Buffalo	[L 52-34]	Don Beebe	10-112	
			Andre Reed	9-118	
9-22-91	at Philadelphia	[L 23-14]	Roy Green	6-114	1
.0-20-91	Seattle	[L 27-7]	Tom Kane	6-102	
1-10-91	at Cincinnati	[W 33-27]	Tim McGee	3-101	1
.1-17-91	Washington	[L 41-14]	Art Monk	8-130	
1-24-91	Houston	[W 26-14]	Haywood Jeffires	8-122	
1-28-91	at Dallas	[L 20-10]	Michael Irvin	8-157	
12-22-91	Cleveland	[W 17-10]	Webster Slaughter	11-138	
1-08-92	at Buffalo	[L 28-21]	Don Beebe	8-101	
11-15-92	Detroit	[W 17-14]	Willie Green	6-115	
9-12-93	at L.A. Rams	[L 27-0]	Henry Ellard	9-127	- 1
10-24-93	at Cleveland	[L 28-23]	Michael Jackson	2-106	:
11-28-93	at Houston	[L 23-3]	Haywood Jeffires	7-139	
12-13-93	at Miami	[W 21-20]	Terry Kirby (RB)	7-107	

^{*}AFC Playoff game ***AFC Championship game ****Super Bowl • Team record

late	Opponent	Score	Player	No./Yards	T
9-04-94	Dallas	[L 26-9]	Michael Irvin	8-139	
1-20-94	Miami (ot)	[W 16-13]	Irving Fryar	6-113	
2-04-94	at Cincinnati	[W 38-15]	Carl Pickens	4-105	
9-03-95	Detroit	[W 23-30]	Herman Moore	10-131	
0-19-95	Cincinnati	[L 27-9]	Carl Pickens	8-108	
1-05-95	at Chicago (ot)	[W 37-34]	Jeff Graham	5-111	
1-19-95	at Cincinnati	[W 49-31]	Carl Pickens	8-129	
2-24-95	at Green Bay	[L 24-19]	Robert Brooks	11-137	
1-03-96	St. Louis	[W 42-6]	Isaac Bruce	7-108	
1-10-96	at Cincinnati	[L 34-24]	Carl Pickens	12-103	
2-01-96	Baltimore	[L 31-17]	Derrick Alexander	7-198	
8-31-97	Dallas	[L 37-7]	Michael Irvin	7-153	
9-22-97	at Jacksonville	[L 30-21]	Jimmy Smith	10-164	
1-23-97	at Philadelphia	[L 23-20]	Irving Fryar	7-116	
1-30-97	at Arizona (ot)	[W 26-20]	Rob Moore	8-188	
2-07-97	Denver	[W 35-24]	Rod Smith	4-115	
1-03-98*	New England	[W 7-6]	Shawn Jefferson	9-104	
9-27-98	Seattle			7-139	
0-11-98	at Cincinnati	[W 13-10] [L 25-20]	Joey Galloway Carl Pickens	13-204	
1-26-98	at Detroit (ot)	[L 19-16]	Herman Moore	8-148	
2-06-98	New England	[L 23-9]	Terry Glenn	9-193	
2-20-98	Cincinnati	[L 25-24]	Darnay Scott	7-152	
			Brandon Bennett (RB)	3-119	
9-26-99	Seattle	[L 26-10]	Sean Dawkins	5-105	
0-10-99	at Buffalo	[L 24-21]	Eric Moulds	6-122	
0-25-99	Atlanta	[W 13-9]	Terance Mathis	12-166	
1-20-99	Cincinnati	[L 27-20]	Darnay Scott	4-123	
2-02-99	at Jacksonville	[L 20-6]	Jimmy Smith	10-124	
			Keenan McCardell	5-113	
2-12-99	Baltimore	[L 31-24]	Qadry Ismail	6-258	
2-26-99	Carolina	[W 30-20]	Patrick Jeffers	5-160	
9-03-00	Baltimore	[L 16-0]	Qadry Ismail	7-102	
9-24-00	Tennessee	[L 23-20]	Carl Pickens	2-105	
0-01-00	at Jacksonville	[W 24-13]	Keenan McCardell	11-137	
2-10-00	at N.Y. Giants	[L 30-10]	Amani Toomer	9-136	
2-24-00	at San Diego	[W 34-21]	Jeff Graham	5-113	
9-09-01	at Jacksonville	[L 21-3]	Jimmy Smith	8-126	
0-21-01	at Tampa Bay	[W 17-10]	Keyshawn Johnson	10-159	
1-25-01	at Tennessee	[W 34-24]	Derrick Mason	7-114	
1-25-01	ut remiessee	[11 24 24]	Kevin Duson	4-112	
2-02-01	Minnesota	[W 21-16]	Randy Moss	8-144	
1-10-02	Atlanta (ot)	[T 34-34]	Shawn Jefferson	9-131	
0-26-03	St. Louis	[L 33-21]	Torry Holt	7-174	
1-09-03	Arizona	[W 28-15]	Anquan Bolden	8-118	
1-17-03	at San Francisco	[L 30-14]	Terrell Owens	8-155	
1-30-03	Cincinnati	[L 24-20]	Chad Johnson	6-117	
2-28-03	at Baltimore (ot)	[L 13-10]	Marcus Robinson	6-102	
0-10-04	Cleveland	[W 34-23]	Andre' Davis	5-101	
0-17-04	at Dallas	[W 24-20]	Terry Glenn	7-140	
0-31-04	New England	[W 34-20]	David Givens	8-101	
9-25-05	New England	[L 23-20]	David Givens	9-130	
1-28-05	at Indianapolis	[L 26-7]	Marvin Harrison	4-128	
0-22-06	at Atlanta (ot)	[L 41-38]	Alge Crumpler (TE)	6-117	
1-05-06	Denver	[L 31-20]	Javon Walker	6-134	
1-12-06	New Orleans	[W 38-31]	Marques Colston	10-169	
1-19-06	at Cleveland	[W 24-20]	Braylon Edwards	7-137	
2-07-06	Cleveland	[W 27-7]	Joe Jurevicius	7-111	
2-24-06	Baltimore	[L 31-7]	Mark Clayton	7-108	
2-31-06	at Cincinnati (ot)	[W 23-17]	Chris Henry	4-124	
9-30-07	at Arizona	[L 21-14]	Larry Fitzgerald	11-123	
2-09-07	at New England	[L 34-13]	Randy Moss	7-135	
_ 55.01	z	[20,510]	Jabar Gaffney	7-133	
9-07-08	Houston	[W 38-17]	Andre Johnson	10-112	
9-07-08	Baltimore (ot)		Derrick Mason	8-137	
	٠,,	[W 23-20]			
0-05-08	at Jacksonville	[W 26-21]	Mike Walker	6-107	
1-09-08	Indianapolis	[L 24-20]	Reggie Wayne	6-114	
2-21-08	at Tennessee	[L 31-14]	Justin Gage	5-104	

^{*}AFC Playoff game **AFC Championship game ***Super Bowl • Team record

Steelers

STEELERS 100/300-Yard Performances

100-Yar	d Receiving Games	by Steelers Op	ponent (Continued)		
Date	Opponent	Score	Player	No./Yards	TDs
10-04-09	San Diego	[W 38-28]	Antonio Gates	9-124	2
11-09-09	at Denver	[W 28-10]	Brandon Marshall	11-112	0
11-22-09	at Kansas City (ot)	[L 27-24]	Chris Chambers	4-119	0
11-29-09	at Baltimore (ot)	[L 20-17]	Mark Clayton	7-129	0
12-06-09	0akland	[L 27-24]	Louis Murphy	4-128	1
12-20-09	Green Bay	[W 37-36]	Greg Jennings	5-118	1
09-12-10	Atlanta (ot)	[W 15-9]	Roddy White	13-111	0
11-08-10	at Cincinnati	[W 27-21]	Terrell Owens	10-141	2
11-28-10	at Buffalo (ot)	[W 19-16]	Fred Jackson (RB)	5-104	1
12-05-10	at Baltimore	[W 13-10]	Anquan Boldin	5-118	1
12-19-10	N.Y. Jets	[L 22-17]	Braylon Edwards	8-100	0
02-06-11***	vs. Green Bay	[L 31-25]	Jordy Nelson	9-140	1
01-09-12*	at Denver (ot)	[L 29-23]	Demaryius Thomas	4-204	1
09-09-12	at Denver	[L 31-19]	Demaryius Thomas	5-110	1
12-23-12	Cincinnati	[L 13-10]	A.J. Green	10-116	0
09-29-13	at Minnesota	[L 34-27]	Jerome Simpson	7-124	0
11-03-13	at New England	[L 55-31]	Rob Gronkowski	9-143	1
			Aaron Dobson	5-130	2
			Danny Amendola	4-122	1
11-17-13	Detroit	[W 37-27]	Calvin Johnson	6-179	2
11-24-13	at Cleveland	[W 27-11]	Josh Gordon	14-237	1

Since 1970 NFL Merger

Total Games with 100-Yards Receiving: 171 Wins: 85 Losses: 85 Ties: 1

Total Home Games with 100-Yards Receiving: 77 Wins: 46 Losses: 30 Ties: 1 Total Away Games with 100-Yards Receiving: 91 Wins: 39 Losses: 52

Total Neutral Games with 100-Yards Receiving: 3 Wins: 1 Losses: 2
AFC Playoff game *AFC Championship game ***Super Bowl • Team record • Game at Wembley Stadium (London)

Steelers

Opponents

78

84 108

87 106 108 0 379

57 121

2013 FINAL REGULAR-SEASON STATISTICS (Won 8, Lost 8)

9/8 L 16-9 Tennessee 61,588 9/16 L 20-10 at Cincinnati 64,588 9/16 L 20-30 chicago 61,579 9/29 L 34-27 at Minnesota 83,518 10/13 W 19-6 at N.Y. Jets 76,957 10/20 W 19-16 Baltimore 62,295 10/27 L 21-18 at 0akland 52,956 11/10 W 23-10 Buffalo 60,406 11/17 W 37-27 Detroit 57,905 11/17 W 37-27 Detroit 57,905 11/17 W 37-27 Detroit 57,905 11/18 L 22-20 at Baltimore 71,005 12/8 L 34-28 Miami 52,485 12/19 W 30-20 Cincinnati 45,875 12/22 W 38-31 at Green Bay 77,995 12/29 W 20-7 Cleveland 56,361 TEAM STATISTICS Pittsburgh Opponent Total First Downs 312 303 Rushing 81 106 Passing 207 174 Penalty 24 23 3rd Down-Made/Att 82/216 91/230 3rd Down-Pct. 38,0% 39,6% 4th Down-Made/Att 9/15 9/20 4th Down-Pct. 60,0% 45,0% Possession Avg. 30,53 29,07 1ctal Net Yards 5400 5402 Avg. Per Game 337-5 337-6 Total Plays 1023 1036 Avg. Per Game 86,4 115,6 Total Rushes 394 433 Avg. Per Game 86,4 115,6 Total Rushes 394 433 Avg. Per Game 251,1 222,1 Sacked/Yards Lost 43/289 34/198 Gross Yards 440 58/277 Sep3/329 Completion Pct. 64,3% 57,8% Had Intercepted 14 10 Rushing 9 18 Passing 28 21 Returns 4 2 SECORE BY PERIOD			IIIIAE	REGULAR-	JEAGU
9/8 L 16-9 Tennessee 61,585 9/16 L 20-10 at Cincinnati 64,585 9/16 L 20-30 chicago 61,575 9/22 L 40-23 Chicago 61,575 9/29 L 34-27 at Minnesota 83,516 10/13 W 19-6 at N.Y.Jets 76,957 10/20 W 19-16 Baltimore 62,295 11/10 W 23-10 Buffalo 60,406 11/17 W 37-27 Detroit 57,905 11/18 L 22-20 at Baltimore 71,005 12/8 L 34-28 Miami 52,485 12/18 L 34-28 Miami 52,485 12/19 W 30-20 Cincinnati 45,873 12/22 W 38-31 at Green Bay 77,995 12/29 W 20-7 Cleveland 56,361 TEAM STATISTICS Pittsburgh Opponent Total First Downs 312 303 Rushing 81 106 Passing 207 174 Penalty 24 23 3rd Down-Made/Att 82/216 91/230 3rd Down-Et. 38.0% 39.6% 4th Down-Made/Att 9/15 9/20 4th Down Pct. 60.0% 45.0% Possession Avg. 30.53 29.07 10tal Net Yards 5400 5402 Avg. Per Game 337-5 337-6 Total Plays 1023 1023 1036 Avg. Per Game 38-4 433 Avg. Per Game 86.4 115.6 Total Rushes 394 433 Avg. Per Game 25.1.1 222.1 Sacked/Yards Lost 43/289 34/198 Gross Yards 430 Net Punts/Average 76/41.1 79/43.0 Net Punts/Average 78/41.1 79/43.0	SCH	Ιŧι	ULE		
9/16 L 20-10 at Cincinnati 64,588 9/22 L 40-23 Chicago 61,578 9/29 L 34-27 at Minnesota 83,518 10/13 W 19-6 at NX. Jets 76,957 10/20 W 19-16 Baltimore 62,295 10/27 L 21-18 at Oakland 52,955 11/10 W 23-10 Buffalo 68,758 11/11 W 23-10 Buffalo 64,008 11/17 W 37-27 Detroit 57,905 11/24 W 27-11 at Cleveland 71,513 11/28 L 22-20 at Baltimore 71,503 11/28 L 34-28 Miami 52,488 12/15 W 30-20 Cincinnati 45,873 12/29 W 30-31 at Green Bay 77,995 13/27 W 38-31 at Green Bay 30,333 12/29 W 20-7 Cleveland 56,361 10tal First Downs 312 30,3 303 W 39,5% 40 Hown: Made/Att 82/216 91/230 37d Down Pct. 38.0% 39,5% 40 Hown: Made/Att 91/5 9/20 4th Down Made/Att 92/15 9/20 4th Down Pct. 60,0% 45,0% Possession Avg. 30,53 29,07 170tal Net Yards Avg. 30,53 29,07 170tal Net Yards Avg. 30,53 37,6 10tal Plays 1023 1036 Avg. Per Game 337,5 33,7,6 10tal Plays 1023 1036 Avg. Per Game 86,4 115,6 10tal Rushes 394 433 Net Yards Passing 4017 3553 Net Yards Rushing 1383 1849 Avg. Per Game 251,1 222,1 Sacked/Yards Lost 43/289 34/198 Gross Yards 4306 G	Date			Opponent	
9/22 L 40-23 Chicago 61,575 9/29 L 34-27 at Minnesota 83,518 10/13 W 19-6 at N.Y. Jets 76,957 10/20 W 19-16 Baltimore 62,295 10/27 L 21-18 at Oakland 52,950 11//3 L 55-31 at New England 68,756 11//3 L 55-31 at New England 68,756 11//3 W 23-10 Buffalo 60,406 11//17 W 37-27 Detroit 57,905 11/24 W 27-11 at Cleveland 71,513 11/28 L 32-20 at Baltimore 71,005 12/82 W 30-20 Cincinnati 45,873 12/22 W 38-31 at Green Bay 77,995 12/29 W 20-7 Cleveland 56,361 TEAM STATISTICS Pittsburgh Opponent Total First Downs 312 303 Rushing 81 106 Passing 207 174 Penalty 24 23 303 and Down Pct. 38,0% 39,6% 4th Down: Made/Att 9/15 9/20 4th Down Pct. 38,0% 39,6% 4th Down Pct. 38,0% 39,6% 4th Down Pct. 60,0% 45,0% Possession Avg 30:53 29,07 Total Net Yards Andey 1375 Total Plays 1023 1036 Avg, Per Game 337.5 337.6 Total Plays 1023 1036 Avg, Per Game 86.4 115,6 Total Rushes 394 433 Avg, Per Game 251.1 222.1 Sacked/Yards Lost 43/289 34/198 Gross Yards 430 437 Avg, Per Game 251.1 222.1 Sacked/Yards Lost 43/289 34/198 Gross Yards 430 67677 958/329 Completion Pct. 64.3% 57,8% Had Intercepted 14 10 Punts/Average 76/41.1 79/43.0 Net Funting Avg 35.2 35.8 Penalties/Yards 80/677 92/798 Fumbles/Ball Lost 16/10 21/10 Touchdowns 41 41 Rushing 9 18 Passing 28 21 Returns 4 2 SECORE BY PERIOD	9/8	L	16-9	Tennessee	61,585
9/29 L 34-27 at Minnesota 83,518 (10/13 W 19-6 at NY, Jets 76,957 (10/20 W 19-16 Baltimore 62,295 (10/27 L 21-18 at Oakland 52,955 (11/3 L 55-31 at New England 68,756 (11/3 L 55-31 at New England 68,756 (11/3 L 55-31 at New England 68,756 (11/3 L 57-905 (11/24 W 27-11 at Cleveland 71,513 (11/28 L 22-20 at Baltimore 71,005 (12/8 L 32-28 Miami 52,485 (12/29 W 30-20 Cincinnati 45,873 (12/29 W 30-20 Cincinnati 45,873 (12/29 W 30-20 Cincinnati 45,873 (12/29 W 20-7 Cleveland 56,361 (12/29 W 20-7 C	9/16	L	20-10		64,585
10/13 W 19-6 at NY. Jets 76,957 10/20 W 19-16 Baltimore 62,295 10/27 L 21-18 at Oakland 52,955 11/28 L 55-31 at New England 60,406 11/10 W 23-10 Buffalo 60,406 11/17 W 27-21 at Cleveland 71,503 11/28 L 22-20 at Baltimore 71,003 12/8 L 34-28 Miami 52,485 12/15 W 30-20 Cincinnati 45,873 12/29 W 20-7 Cleveland 56,361 TEAM STATISTICS Pittsburgh Opponent 10tal First Downs 312 303 Rushing 81 106 Pensing 207 174 Penalty 24 23 3rd Down-Made/Att 82/216 91/230 4th Down-Made/Att 82/216 91/230	9/22	L	40-23	Chicago	61,575
10/20 W 19-16 Baltimore 62,295 10/27 L 21-18 ar 0akland 52,955 11/3 L 55-31 at New England 68,756 11/10 W 23-10 Buffalo 68,756 11/17 W 37-27 Detroit 57,905 11/24 W 27-11 at Cleveland 71,513 11/28 L 22-20 at Baltimore 1,1513 11/28 L 34-28 Miami 52,489 12/15 W 30-20 Cincinnati 45,873 12/22 W 38-31 at Green Bay 77,995 12/22 W 38-31 at Green Bay 77,995 12/22 W 38-31 at Green Bay 77,995 12/29 W 20-7 Cleveland 56,361 TEAM STATISTICS Pittsburgh 0pponent Total First Downs 312 303 Rushing 81 106 798-8399 81 106 303 304 Down Made/Att 82/216 91/230 37d Down: Made/Att 82/216 91/230 37d Down Pct. 60.0% 45.0% Possession Avg. 30.53 29.07 1744 Down: Made/Att 9/15 9/20 4th Down Pct. 60.0% 45.0% Possession Avg. 30.53 29.07 1740 1000 1000 1000 1000 1000 1000 1000	9/29	L	34-27	at Minnesota	83,518
10/27 L 21-18 at Oakland 52,950 11/3 L 55-31 at New England 68,756 11/19 W 23-10 Buffalo 60,406 11/17 W 37-27 Detroit 57,905 11/28 L 22-20 at Baltimore 71,005 12/8 L 34-28 Miami 52,485 12/15 W 30-20 Cincinnati 45,872 12/29 W 20-7 Cleveland 56,361 Fittsburgh Opponent TEAM STATISTICS Pittsburgh Opponent Total First Downs 312 303 Rushing 81 106 Passing 207 174 Penalty 24 23 3rd Down Made/Att 9/15 9/20 4th Down Pct 38.0% 39.6% 4th Down Pct 60.0% 45.0% Avg, Per Game 337.5 337.6	10/13				76,957
11/3 L 55-31 at New England 68,756 11/10 W 23-10 Buffalo 60,406 11/17 W 37-27 Detroit 57,905 11/24 W 27-11 art Cleveland 71,005 11/28 L 22-20 at Baltimore 71,005 12/8 L 34-28 Miami 52,486 12/15 W 30-20 Cincinnati 45,873 12/29 W 20-7 Cleveland 56,361 TEAM STATISTICS Pittsburgh Opponent Total First Downs 312 303 Rushing 81 106 Passing 207 174 Penalty 24 23 37d Down Made/Att 82/216 91/230 37d Down Pct. 30.0% 39.6% 4th Down: Made/Att 82/215 91/20 4th Down: Made/Att 82/215 92/20 4th Down: Made/Att 82/	10/20	W	19-16	Baltimore	62,295
11/10 W 23-10 Buffalo 60,406 11/17 W 37-27 Detroit 57,905 11/24 W 27-11 at Cleveland 71,513 11/28 L 22-20 at Baltimore 71,503 11/28 L 22-20 at Baltimore 71,503 12/8 L 34-28 Miami 52,485 12/15 W 30-20 Cincinnati 45,873 12/29 W 20-7 Cleveland 56,361 TEAM STATISTICS Pittsburgh Opponent 10cal First Downs 312 303 Rushing 81 106 106 Pessing 207 174 22 Penalty 24 23 303 305 3rd Down: Made/Att 82/216 91/230 316 3rd Down: Made/Att 82/216 91/230 450% 4th Down: Made/Att 9/15 9/20 4th Down: Ma	10/27	L	21-18	at Oakland	52,950
11/17 W 37-27 Detroit 57,905 11/24 W 27-11 art Cleveland 71,513 11/28 L 22-20 at Baltimore 71,005 12/8 L 34-28 Miami 52,488 12/15 W 30-20 Cincinnati 45,873 12/22 W 38-31 at Green Bay 77,995 12/29 W 20-7 Cleveland 56,361 TEAM STATISTICS Pittsburgh Opponent Total First Downs 312 303 Rushing 81 106 Passing 207 174 Penalty 24 23 3rd Down: Made/Att 82/216 91/230 3rd Down: Made/Att 89/15 9/20 4th Down Pct 60.0% 45.0% 4th Down Made/Att 9/15 9/20 4th Down Made/Att 9/15 9/20 1otal Net Yards 5400 5402 <t< td=""><td>11/3</td><td>L</td><td>55-31</td><td>at New England</td><td>68,756</td></t<>	11/3	L	55-31	at New England	68,756
11/24 W 27-11 at Cleveland 71,513 11/28 L 22-20 at Baltimore 71,005 12/8 L 32-28 Miami 52,485 12/15 W 30-20 Cincinnati 45,872 12/22 W 38-31 at Green Bay 77,998 12/29 W 20-7 Cleveland 56,361 Fittsburgh Opponent Interpretation of Possions Rushing 81 106 Passing 207 174 Penalty 24 23 3rd Down Pot. 38.0% 39.6% 4th Down Made/Att 9/15 9/20 4th Down Pot. 38.0% 39.6% 4th Down Pot. 50.0% 39.6% 4th Down Pot. 50.0% 50.0% Possession Avg. 30.53 29:07 Total Net Yards 5400 5402 Avg. Per Game 337.5 337.6 Total Rushes	11/10	W	23-10	Buffalo	60,406
11/28 L 22-20 at Baltimore 71,005 12/8 L 34-28 Miami 52,485 12/15 W 30-20 Cincinnati 45,873 12/22 W 38-31 at Green Bay 77,992 12/29 W 20-7 Cleveland 56,361 TEAM STATISTICS Pittsburgh Opponent Total First Downs 312 303 Rushing 81 106 Pensity 24 23 3rd Down-Made/Att 82/216 91/230 3rd Down-Made/Att 82/216 91/230 4th Down-Made/Att 9/15 9/20 4th Down-Pct 60.0% 45.0% Possession Avg 30.53 29.07 10tal Net Yards 5400 5402 Avg, Per Game 337.5 337.6 10tal Ret Yards 540 53 5.2 Net Yards Rushing 1383 1849 Avg, Per Game 86.4	11/17			Detroit	
12/8 L 34-28 Miami 52,485 12/15 W 30-20 Cincinnati 45,873 12/22 W 38-31 at Green Bay 77,995 12/29 W 20-7 Cleveland 56,361 TEAM STATISTICS Pittsburgh Opponent Total First Downs 312 303 Rushing 81 106 Pensity 24 23 3rd Down: Made/Att 82/216 91/230 3rd Down Pct. 60.0% 45.0% 4th Down: Made/Att 9/15 9/20 4th Down: Made/Att 9/15 9/20 4th Down Pct. 60.0% 45.0% Possession Avg. 30:53 29:07 Total Net Yards 5400 5402 Avg. Per Game 337.5 337.6 Total Plays 1023 1036 Avg. Per Game 386.4 115.6 Total Rushes 394 433 Net Yards	11/24	W	27-11	at Cleveland	71,513
12/15 W 30-20 Cincinnati 45,873 12/22 W 38-31 at Green Bay 77,995 12/29 W 20-7 Cleveland 56,361 Pittsburgh Opponent Total First Downs 312 303 Rushing 81 106 Passing 207 174 Penalty 24 23 3rd Down Made/Att 82/216 91/230 3rd Down Pot. 38.0% 39.6% 4th Down: Made/Att 9/15 9/20 4th Down Pot. 5400 5402 Avg. Per Game 337.5 337.6 Total Net Yards 5400 5402 Avg. Per Game 86.4 115.6 Total Rushes 394 433 Avg. Per Game 86.4 115.6 Total Rushes	11/28	L	22-20	at Baltimore	71,005
12/22 W 38-31 at Green Bay 77,998 TEAM STATISTICS Pittsburgh Opponent Total First Downs 312 303 Rushing 81 106 Passing 207 174 Penalty 24 23 3rd Down Pct. 38.0% 39.6% 4th Down: Made/Att 82/216 91/230 4th Down: Made/Att 9/15 9/20 4th Down Pct. 60.0% 9/20 4th Down Pct. 60.0% 9/20 Avg. Per Game 337.5 337.6 Total Rus	12/8	L	34-28	Miami	52,489
TEAM STATISTICS	12/15	W	30-20	Cincinnati	45,873
TEAM STATISTICS	12/22	W	38-31	at Green Bay	77,999
Pittsburgh Opponent	12/29	W	20-7	Cleveland	56,361
Total First Downs 312 303 Rushing 81 106 Passing 207 174 Penalty 24 23 3rd Down: Made/Att 82/216 91/230 3rd Down Pct. 38.0% 39.6% 4th Down Pct. 60.0% 45.0% Possession Avg. 30:53 29:07 Total Net Yards 5400 5402 Avg. Per Game 337.5 337.6 Total Plays 1023 1036 Avg. Per Play 5.3 5.2 Net Yards Rushing 1383 1849 Avg. Per Game 86.4 115.6 Total Rushes 394 433 Net Yards Rushing 394 433 Net Yards Passing 4017 3553 Avg. Per Game 251.1 222.1 Sacked/Yards Lost 43/289 34/198 Gross Yards 4306 3751 Attempts/Completion Pct. 64.3% 57.8% Had Intercepted	TEA	М :	STATIS	TICS	
Rushing 81 106 Passing 207 174 Passing 207 174 Passing 207 174 Penalty 24 23 3rd Down: Made/Att 82/216 91/230 3rd Down: Made/Att 9/15 9/20 4th Down: Made/Att 9/15 9/20 4th Down: Made/Att 9/15 9/20 4th Down Pct. 60.0% 45.0% Possession Avg. 30:53 29:07 Total Net Yards 5400 5402 Avg. Fer Game 337.5 1023 1036 Avg. Fer Game 1023 1033 1849 Avg. Fer Game 86.4 115.6 Iotal Rushes 394 433 1849 Avg. Fer Game 251.1 222.1 Sacked/Yards Lost 43/289 34/198 Gross Yards 4306 3751 Attempts/Completions 586/327 569/329 Completion Pct. 64.3% 57.8%				Pittsburgh	Opponent
Passing 207 174 Penalty 24 23 37d Down Made/Att 82/216 91/230 37d Down Pct. 38.0% 39.6% 4th Down: Made/Att 9/15 9/20 4th Down Pct. 60.0% 45.0% Possession Avg. 30:53 29:07 Total Net Yards 5400 5402 Avg. Per Game 337.5 337.6 Total Plays 1023 1036 Avg. Per Game 86.4 115.6 Total Rushes 394 433 Avg. Per Game 251.1 222.1 Sacked/Yards Lost 43/289 34/198 Gross Yards 4306 375.1 Attempts/Completions 586/327 569/329 Completion Pct. 64.3% 57.8% Had Intercepted 14 10 Punts/Average 76/41.1 79/43.0 Net Punting Avg. 35.2 35.8 Penalties/Yards 80/677 92/798 Fumbles	Total Fi	st Do	owns	312	303
Penalty 24 23 3rd Down-Made/Att 82/216 91/230 3rd Down-Made/Att 82/216 91/230 4th Down-Made/Att 9/15 9/20 4th Down-Pct. 60.0% 45.0% Possession Avg. 30.53 29:07 Total Net Yards 5400 5402 Avg. Per Game 337.5 337.6 Total Plays 1023 1036 Avg. Per Play 5.3 5.2 Net Yards Rushing 1383 1849 Avg. Per Game 86.4 115.6 Total Rushes 394 433 Avg. Per Game 251.1 222.1 Sacked/Yards Passing 4017 3553 Avg. Per Game 251.1 222.1 Sacked/Yards Lost 430/289 34/198 Gross Yards 4306 3751 Attemptrs/Completions 586/327 569/329 Completion Pct. 64.3% 57.8% Had Intercepted 14 10 <	Rushin	g		81	106
3rd Down: Made/Att 82/216 91/230 3rd Down Pct. 38.0% 39.6% 4th Down: Made/Att 9/15 9/20 4th Down Pct. 60.0% 45.0% Possession Avg. 30:53 29:07 Total Net Yards 5400 5402 Avg. Per Game 337.5 337.6 Total Plays 1023 1036 Avg. Per Play 5.3 5.2 Net Yards Rushing 1383 1849 Avg. Per Game 86.4 115.6 Total Rushes 394 433 Net Yards Passing 4017 3553 Net Yards Passing 4017 3553 Net Yards Passing 437289 34/198 Gross Yards 4306 3751 Attempts/Completion 586/377 569/329 Completion Pct. 64.3% 57.8% Had Intercepted 14 10 Punts/Average 76/41.1 79/43.0 Vest Purting Avg. 35.2 35.8	Passing	3		207	174
3rd Down Pct. 38.0% 39.6% 4th Down: Made/Att 9/15 9/20 4th Down: Made/Att 9/15 9/20 4th Down: Made/Att 9/15 9/20 4th Down: Made/Att 45.0% 45.0% Possession Avg. 30:53 29:07 Total Net Yards 5400 5402 Avg. Per Game 337.5 337.6 Total Plays 1023 1036 Avg. Per Flay 5.3 5.2 Net Yards Rushing 1383 1849 Avg. Per Game 86.4 115.6 Total Rushes 394 433 Net Yards Passing 4017 3553 Avg. Per Game 251.1 222.1 Sacked/Yards Lost 43/289 34/198 Gross Yards 4306 3751 Attempts/Completions 586/327 569/329 Completion Pct. 64.3% 57.8% Had Intercepted 14 10 Puntis/Average 76/41.1 79/43.0 <t< td=""><td>Penalty</td><td>1</td><td></td><td>24</td><td>23</td></t<>	Penalty	1		24	23
4th Down: Made/Att 9/15 9/20 4th Down Pct. 60.0% 45.0% Possession Avg. 30.53 29.07 Total Net Yards 5400 5402 Avg. Per Game 337.5 337.6 Total Plays 1023 1036 Avg. Per Game 5.3 5.2 Net Yards Rushing 1383 1849 Avg. Per Game 86.4 115.6 Total Rushes 394 433 Avg. Per Game 251.1 222.1 Sacked/Yards Lost 4306 3751 Gross Yards 4306 3751 Attempts/Completions 586/327 569/329 Completion Pct. 64.3% 57.8% Had Intercepted 14 10 Punts/Average 76/41.1 79/43.0 Net Funting Avg. 35.2 35.8 Penalties/Yards 80/677 92/798 Fumbles/Ball Lost 16/10 21/10 Touchdowns 41 41 Res	3rd Dov	vn: M	lade/Att	82/216	91/230
4th Down Pct. 60.0% 45.0% Possession Avg. 30:53 29:07 Total Net Yards 5400 5402 Avg. Per Game 337.5 337.6 Total Plays 1023 1036 Avg. Per Play 5.3 5.2 Net Yards Rushing 1383 1849 Avg. Per Game 86.4 115.6 Total Rushes 394 433 Net Yards Passing 4017 3553 Avg. Per Game 251.1 222.1 Sacked/Yards Lost 43/289 34/198 Gross Yards 4306 3751 Attempts/Completions 586/327 569/329 Completion Pct. 64.3% 57.8% Had Intercepted 14 10 Punts/Average 76/41.1 79/43.0 Net Punting Avg. 35.2 35.8 Penalties/Yards 80/677 92/798 Fumbles/Ball Lost 16/10 21/10 Touchdowns 41 41	3rd Dov	vn Po	t.	38.0%	39.6%
Possession Avg. 30.53 29:07 Total Net Yards 5400 5402 Avg. Per Game 337.5 337.6 Total Plays 1023 1036 Avg. Per Play 5.3 5.2 Net Yards Rushing 1383 1849 Avg. Per Game 86.4 115.6 Total Rushes 394 433 Net Yards Passing 4017 3553 Avg. Per Game 251.1 222.1 Sacked/Yards Lost 43/289 34/198 Gross Yards 4306 3751 Attempts/Completions 586/377 569/329 Completion Pct. 64.3% 57.8% Had Intercepted 14 10 Punts/Average 76/41.1 79/43.0 Net Punting Avg. 35.2 35.8 Penalties/Yards 80/677 92/798 Fumbles/Ball Lost 16/10 21/10 Touchdowns 41 41 Rushing 9 18 Passing	4th Dov	vn: M	lade/Att	9/15	9/20
Total Net Yards 5400 5402 Avg, Per Game 337.5 337.6 Total Plays 1023 1036 Avg, Per Play 5.3 5.2 Net Yards Rushing 1383 1849 Avg, Per Game 86.4 115.6 Total Rushes 394 433 Net Yards Passing 4017 3553 Avg, Per Game 251.1 222.1 Sacked/Yards Lost 437289 34/198 Gross Yards 4306 3751 Attempts/Completions 586/327 569/329 Completion Pct. 64.3% 57.8% Had Intercepted 14 10 Punts/Average 76/41.1 79/43.0 Net Funting Avg. 35.2 35.8 Penalties/Yards 80/627 92/798 Fumbles/Ball Lost 16/10 21/10 Touchdowns 41 41 Rushing 9 18 Passing 28 21 Returns 4<	4th Dov	vn Po	t.	60.0%	45.0%
Avg, Per Game 337.5 337.6 Total Plays 1023 1036 Total Plays 5.3 5.2 Nex Per Play 5.3 1849 Avg, Per Game 86.4 115.6 Total Rushies 394 433 Avg, Per Game 251.1 222.1 Sacked/Yards Lost 43/289 34/198 Gross Yards 4306 3751 Attempts/Completions 586/327 569/329 Completion Pct. 64.3% 57.8% Had Intercepted 14 10 Punts/Average 76/41.1 79/43.0 Net Funting Avg. 35.2 35.8 Penalties/Yards 80/677 92/798 Fumbles/Ball Lost 16/10 21/10 Touchdowns 41 41 Rushing 9 18 Passing 28 21 Returns 4 2 SECORE BY PERIOD	Posses	sion	Avg.	30:53	29:07
Total Plays 1023 1036 Avg, Per Play 5.3 5.2 Net Yards Rushing 1383 1849 Avg, Per Game 86.4 115.6 Total Rushes 394 433 Net Yards Passing 4017 3553 Avg, Per Game 251.1 222.1 Sacked/Yards Lost 43/289 34/198 Gross Yards 4306 3751 Attempts/Completions 586/327 569/329 Completion Pct. 64.3% 57.8% Had Intercepted 14 10 Punts/Average 76/41.1 79/43.0 Net Punting Avg. 35.2 35.8 Penalties/Yards 80/677 92/798 Fumbles/Ball Lost 16/10 21/10 Touchdowns 41 41 Rushing 9 18 Passing 28 21 Returns 4 2	Total Ne	et Yar	ds	5400	5402
Avg, Per Play 5.3 5.2 Net Yards Rushing 1383 1849 Avg, Per Game 86.4 115.6 Total Rushes 394 433 Net Yards Passing 4017 3553 Avg, Per Game 251.1 222.1 Sackedr/Yards Lost 43/289 34/198 Gross Yards 4306 3751 Attempts/Completions 586/377 569/329 Completion Pct. 64.3% 57.8% Had Intercepted 14 10 Punts/Average 76/41.1 79/43.0 Net Punting Avg. 35.2 35.8 Penalties/Yards 80/677 92/798 Fumbles/Ball Lost 16/10 21/10 Touchdowns 41 41 Rushing 9 18 Passing 28 21 Returns 4 2	Avg. Pe	r Gan	ne	337.5	337.6
Net Yards Rushing 1383 1849 Avg, Per Game 86.4 115.6 Total Rushes 394 433 Net Yards Passing 4017 3553 Avg, Per Game 251.1 222.1 Sacked/Yards Lost 437289 34/198 Gross Yards 4306 3751 Attemptts/Completions 586/327 569/329 Completion Pct. 64.3% 57.8% Had Intercepted 14 10 Punts/Average 76/41.1 79/43.0 Net Funting Avg. 35.2 35.8 Penalties/Yards 80/627 92/798 Fumbles/Ball Lost 16/10 21/10 Touchdowns 41 41 Rushing 9 18 Passing 28 21 Returns 4 2 SECURE BY PERIOD	Total Pla	ays		1023	1036
Avg, Per Game 86.4 115.6 Total Rushes 394 433 Net Yards Passing 4017 3553 Avg, Per Game 251.1 222.1 Sacked/Yards Lost 430/289 34/198 Gross Yards 4306 3751 Attempts/Completions 586/327 569/329 Completion Pct. 64.3% 57.8% Had Intercepted 14 10 Punts/Average 76/41.1 79/43.0 Net Funting Avg. 35.2 35.8 Penalties/Yards 80/677 92/798 Fumbles/Ball Lost 16/10 21/10 Touchdowns 41 41 Rushing 9 18 Passing 28 21 Returns 4 2 SECURE BY PERIOD	Avg. Pe	r Pla	J	5.3	5.2
Total Rushes 394 433 Net Yards Passing 4017 3553 Avg. Per Game 251.1 222.1 Sacked/Yards Lost 43/289 34/198 Gross Yards 4306 3751 Attempts/Completions 586/327 569/329 Completion Pct. 64.3% 57.8% Hald Intercepted 14 10 Punts/Average 76/41.1 79/43.0 Net Punting Avg. 35.2 35.8 Penalties/Yards 80/677 92/798 Fumbles/Ball Lost 16/10 21/10 Touchdowns 41 41 Rushing 9 18 Passing 28 21 Returns 4 2 SCORE BY PERIOD	Net Yar	ds Ru	ıshing	1383	1849
Net Yards Passing 4017 3553 Avg. Per Game 251.1 222.1 Sacked/Yards Lost 43/289 34/198 Gross Yards 4306 3751 Attempts/Completions 586/377 569/329 Completion Pct. 64.3% 57.8% Had Intercepted 14 10 Punts/Average 76/41.1 79/43.0 Net Punting Avg. 35.2 35.8 Penalties/Yards 80/677 92/798 Fumbles/Ball Lost 16/10 21/10 Touchdowns 41 41 Rushing 9 18 Passing 28 21 Returns 4 2 SECIRE BY PERIOD	Avg. Pe	r Gan	ne	86.4	115.6
Avg, Per Game 251.1 222.1 Sacked/Yards Lost 43/289 34/198 Gross Yards 4306 3751 Attemptts/Completions 586/327 569/329 Completion Pct. 64.3% 57.8% Had Intercepted 14 10 Punts/Average 76/41.1 79/43.0 Net Funting Avg. 35.2 35.8 Penalties/Yards 80/677 92/798 Fumbles/Ball Lost 16/10 21/10 Touchdowns 41 41 Rushing 9 18 Passing 28 21 Returns 4 2 SCORE BY PERIOD	Total Ru	she	5	394	433
Sacked/Yards Lost 43/289 34/198 Gross Yards 4306 3751 Attempts/Completions 586/377 569/329 Completion Pct. 64.3% 57.8% Had Intercepted 14 10 Punts/Average 76/41.1 79/43.0 Net Punting Avg. 35.2 35.8 Penalties/Yards 80/677 92/798 Fumbles/Ball Lost 16/10 21/10 Touchdowns 41 41 Rushing 9 18 Passing 28 21 Returns 4 2 SECURE BY PERIOD	Net Yar	ds Pa	ssing	4017	3553
Gross Yards 4306 3751 Attempts/Completions 586/377 569/329 Completion Pct. 64.3% 57.8% Hald Intercepted 14 10 Punts/Average 76/41.1 79/43.0 Net Punting Avg. 35.2 35.8 Penalities/Yards 80/677 92/798 Fumbles/Ball Lost 16/10 21/10 Touchdowns 41 41 Rushing 9 18 Passing 28 21 Returns 4 2	Avg. Pe	r Gan	ne	251.1	222.1
Attempts/Completions 586/377 569/329 Completion Pct. 64.3% 57.8% Had Intercepted 14 10 Punts/Average 76/41.1 79/43.0 Net Punting Avg. 35.2 35.8 Penalties/Yards 80/677 92/798 Fumbles/Ball Lost 16/10 21/10 Touchdowns 41 41 Rushing 9 18 Passing 28 21 Returns 4 2 SECIRE BY PERIOD	Sacked	/Yard	ls Lost	43/289	34/198
Completion Pct. 64.3% 57.8% Had Intercepted 14 10 Punts/Average 76/41.1 79/43.0 Net Funting Avg. 35.2 35.8 Penalties/Yards 80/677 92/798 Fumbles/Ball Lost 16/10 21/10 Touchdowns 41 41 Rushing 9 18 Passing 28 21 Returns 4 2	Gross Y	ards		4306	3751
Had Intercepted 14 10 Punts/Average 76/41.1 79/43.0 Net Punting Avg. 35.2 35.8 Penalties/Yards 80/677 92/798 Fumbles/Ball Lost 16/10 21/10 Touchdowns 41 41 Rushing 9 18 Passing 28 21 Returns 4 2 SCORE BY PERIOD	Attemp	ts/Co	mpletions	586/377	569/329
Punts/Average 76/41.1 79/43.0 Net Punting Avg 35.2 35.8 Penalties/Yards 80/677 92/798 Fumbles/Ball Lost 16/10 21/10 Touchdowns 41 41 Rushing 9 18 Passing 28 21 Returns 4 2 SCORE BY PERIOD	Comple	tion	Pct.	64.3%	57.8%
Net Punting Avg. 35.2 35.8 Penalties/Yards 80/677 92/798 Fumbles/Ball Lost 16/10 21/10 Touchdowns 41 41 Rushing 9 18 Passing 28 21 Returns 4 2 SCORE BY PERIOD	Had Int	erce	oted	14	10
Penalties/Yards 80/677 92/798 Fumbles/Ball Lost 16/10 21/10 Touchdowns 41 41 Rushing 9 18 Passing 28 21 Returns 4 2 SCORE BY PERIOD	Punts/A	vera	ge	76/41.1	79/43.0
Fumbles/Ball Lost 16/10 21/10 Touchdowns 41 41 Rushing 9 18 Passing 28 21 Returns 4 2 SECRE BY PERSOD	Net Pur	nting	Avg.	35.2	35.8
Touchdowns 41 41 Rushing 9 18 Passing 28 21 Returns 4 2 SCORE BY PERIOD	Penalti	es/Ya	ırds	80/677	92/798
Rushing 9 18 Passing 28 21 Returns 4 2 SCORE BY PERIOD	Fumble	s/Ba	II Lost	16/10	21/10
Passing 28 21 Returns 4 2 SCORE BY PERIOD	Touchd	owns	3	41	41
Returns 4 2 SCORE BY PERIOD	Rushin	g		9	18
SCORE BY PERIOD	Passing	3		28	21
	Returns	\$		4	2
	SCO	IRIE	BY PEI	RIOD	
		_			L OT Pro

PASSI	NG							
r Au.	1110				_	Yo	_	Cm
Roethlisbe	raor		Att 84		Cmp 375	426		64.
McBriar	igei	J	1		1		30	100
Brown			1		1	1	.5	100
Steelers		5	86		377	430	6	64.
Opponents	;	5	69		329	375	51	57.
SCOR	ING							
	TD	Ru	Pa	Rt	PAT	FG	2Pt	Pts
Suisham	0	0	0		9/39 3		0	129
Cotchery	10	0	10	0	0/0	0/0	0	60
Brown Bell	9	0	8	1	0/0	0/0	0	54 48
Sanders	6	0	6	0	0/0	0/0	1	38
Polamalu	1	0	0	1	0/0	0/0	0	6
Roethlisberg	ger 1	1	0	0	0/0	0/0	0	6
Miller	1	0	1	0	0/0	0/0	0	6
Spaeth	1	0	1	0	0/0	0/0	0	6
Gay Allen	1	0	0	1	0/0	0/0	0	6
Johnson	1	n	1	n n	n/n	0/0	n	6
Moye	1	0	1	0	0/0	0/0	0	6
Steelers	41	9	28		9/39 3		1	379
Opponents	41	18	21	2 3	8/39 2	28/31	1	370
Sacks: Wor								
Keisel 4.0,								
Polamalu 2			D, Jo	nes 1	L.O Ste	elers:	34.0	0,
Opponents				1	2 0		a. 1	2
2-Pt. Conve	ersion	15: 5	teei	ers 1-	·2, upp	onent	5: 1	-2
RUSH	ING							
		No	_	Yds	Ave	Lon	Q	TD
Bell		No 244		Yds 860	Avg 3.5			TD
Bell Dwyer		244 49	ļ)	860 197	3.5 4.0	3	3	8
Dwyer Jones		244 49 48	} }	860 197 184	3.5 4.0 3.8	3	3 0 4	0
Dwyer Jones Roethlisbe	rger	244 49 48 27	l) }	860 197 184 99	3.5 4.0 3.8 3.7	4 3 1 1	3 0 4 9	8 0 0
Dwyer Jones Roethlisbe Sanders		244 49 48 27	} } ;	860 197 184 99 25	3.5 4.0 3.8 3.7 25.0	4 3 1 1 2	3 0 4 9	8 0 0 1
Dwyer Jones Roethlisbe Sanders Stephens-H		244 49 48 27 1	3	860 197 184 99 25 19	3.5 4.0 3.8 3.7 25.0 3.2	4 3 1 1 1 2	3 0 4 9 5	8 0 0 1 0
Dwyer Jones Roethlisbe Sanders		244 49 48 27)) ,	860 197 184 99 25	3.5 4.0 3.8 3.7 25.0 3.2 1.2	4 3 1 1 1 2	3 0 4 9 5 5	8 0 0 1
Dwyer Jones Roethlisbe Sanders Stephens-k Redman		244 49 48 27 1 1ng 6)))	860 197 184 99 25 19	3.5 4.0 3.8 3.7 25.0 3.2	3 1 1 1 2 2 2 2 2 2 2 2 2 2 2 2 2 2 2 2	3 0 4 9 5 5	8 0 0 1 0 0
Dwyer Jones Roethlisbe Sanders Stephens-H Redman Brown		244 49 48 27 1 ng 6 10 7		860 197 184 99 25 19 12 4	3.5 4.0 3.8 3.7 25.0 3.2 1.2 0.6 -5.0	4 3 1 1 1 2 1 2 1 1 1 1 1 1 1 1 1 1 1 1 1	3 0 4 9 5 5 8 0 5	8 0 0 1 0 0 0 0 0
Dwyer Jones Roethlisbe Sanders Stephens-Redman Brown Cotchery Suisham Steelers	Howlin	244 49 48 27 1 10 7 10 7 11 394	1	860 197 184 99 25 19 12 4 -5 -12	3.5 4.0 3.8 3.7 25.0 3.2 1.2 0.6 -5.0 -12.0	4 4 3 1 1 2 2 2 2 2 2 2 2 3 4 4 4 4 4 4 4 4 4 4 4	3 0 4 9 5 5 8 0 5 2 3	8 0 0 1 0 0 0 0 0 0 0 0
Dwyer Jones Roethlisbe Sanders Stephens-h Redman Brown Cotchery Suisham	Howlin	244 49 48 27 1 ng 6 10 7	1	860 197 184 99 25 19 12 4 -5	3.5 4.0 3.8 3.7 25.0 3.2 1.2 0.6 -5.0	4 4 3 1 1 2 2 2 2 2 2 2 2 3 4 4 4 4 4 4 4 4 4 4 4	3 0 4 9 5 5 8 0 5 2 3	8 0 0 1 0 0 0 0
Dwyer Jones Roethlisbe Sanders Stephens-Redman Brown Cotchery Suisham Steelers	Howlin	244 48 27 11 10 7 11 394 433	1	860 197 184 99 25 19 12 4 -5 -12	3.5 4.0 3.8 3.7 25.0 3.2 1.2 0.6 -5.0 -12.0	4 4 3 1 1 2 2 2 2 2 2 2 2 3 4 4 4 4 4 4 4 4 4 4 4	3 0 4 9 5 5 8 0 5 2 3	8 0 0 1 0 0 0 0 0 0 0 0
Dwyer Jones Roethlisbe Sanders Stephens-Redman Brown Cotchery Suisham Steelers Opponents	Howlin	244 48 27 11 10 7 11 394 433	1 1 1 1 1 1 1 1 1 1 1 1 1 1 1 1 1 1 1	860 197 184 99 25 19 12 4 -5 -12	3.5 4.0 3.8 3.7 25.0 3.2 1.2 0.6 -5.0 -12.0	6 4 3 3 1 1 2 1 2 2 2 2 3 1 4 4 9 3	3 0 4 9 5 5 8 0 5 2 3	8 0 0 1 0 0 0 0 0 0 0
Dwyer Jones Roethlisbe Sanders Stephens-Redman Brown Cotchery Suisham Steelers Opponents	Howlin	244 49 48 27 11 10 7 11 13 433		860 197 184 99 25 19 12 4 -5 -12 1383 1849	3.5 4.0 3.8 3.7 25.0 3.2 1.2 0.6 -5.0 -12.0 3.5 4.3	4 3 3 1 1 2 2 2 2 2 2 2 2 2 2 2 2 2 2 2 2	3 0 4 9 5 5 5 8 0 5 2 3	8 0 0 1 0 0 0 0 0 0 9 18
Dwyer Jones Roethlisbe Sanders Stephens-I Redman Brown Cotchery Suisham Steelers Opponents RISCI	Howlin	244 49 48 27 11 10 394 433 VG		860 197 184 99 25 19 12 4 -5 -12 1383 1849 Yds 740	3.5.4.0.6 3.8.3.7.7 25.0.6 -5.0.6 -12.0.3 4.3 4.3	4 4 3 3 3 3 1 1 1 2 2 2 2 2 2 2 2 2 2 2 2 2	3 0 4 9 5 5 8 0 5 2 3 8t	8 0 0 1 0 0 0 0 0 0 0 9 18
Dwyer Jones Roethlisbe Sanders Stephens-I Redman Brown Cotchery Suisham Steelers Opponents RIFO SI Brown Sanders Miller	Howlin	244 49 48 27 11 10 394 433 16 No 110 67 58		860 197 184 99 25 19 12 4 -5 -12 1383 1849 Yds 593	3.5.4.0.3.8.3.7.7.25.0.6.0.6.0.6.0.6.0.6.0.6.0.6.0.6.0.6.0.	3 3 3 1 1 2 2 2 2 2 2 2 2 2 2 2 2 2 2 2	3 0 4 9 5 5 8 0 5 2 3 8 6 5 1	8 0 0 1 0 0 0 0 0 0 0 9 18
Dwyer Jones Roethlisbe Sanders Stephens-I Redman Brown Steelers Opponents RIGOSI Brown Siller Cotchery	Howlin	244 49 48 27 11 10 7 11 13 43 39 44 43 11 67 58 46		860 197 184 99 25 19 12 4 -5 -12 1383 1849 Yds 593 602	3.5.4.0.4.0.6.3.6.3.6.3.6.3.6.3.6.3.6.3.6.3.6.3.6	3 3 3 1 1 2 2 2 2 2 2 2 2 2 2 2 2 2 2 2	3 0 4 9 5 5 8 0 5 5 8 0 5 2 3 8 4 8 6 5 1 6 6 6 7 8 7 8 8 8 8 8 8 8 8 8 8 8 8 8 8	8 0 0 1 0 0 0 0 0 0 0 9 18 TD 8 6 1
Dwyer Jones Roethlisbe Sanders Stephens-I Redman Brown Cotchery Suisham Steelers Opponents REDED Brown Sanders Miller Cotchery Bell	Howlin	244 48 27 11 10 394 433 16 No 110 67 58 48 49		860 197 184 99 25 19 12 4 -5 -12 1383 1849 Yds 593 602 399	3.5.4.0.4.0.3.8.3.7.7.25.0.3.2.2.1.2.0.0.3.5.3.5.4.3.3.5.4.3.3.5.4.3.3.5.4.3.3.5.4.3.3.5.4.3.3.5.4.3.5.5.5.5	3 4 4 4 4 4 4 4 4 4 4 4 4 4 4 4 4 4 4 4	3 0 4 9 5 5 8 6 5 8 6 5 1 6 3	8 0 0 1 0 0 0 0 0 0 0 0 9 18 TD 8 6 1 1 0 0
Dwyer Jones Roethlisbe Sanders Stephens-I Redman Brown Cotchery Suisham Steelers Opponents RECES Brown Sanders Miller Cotchery Bell Jones	Howlin	244 49 48 27 11 10 7 11 13 43 39 44 43 11 67 58 46		860 197 184 99 25 19 12 4 -5 -12 1383 1849 Yds 593 602 399 63	3.5.4.0.6.3.8.3.7.7.25.0.6.0.6.3.8.9.3.9.1.2.0.6.0.6.3.5.9.1.2.0.6.1.2.0.6.1.2.0.3.5.9.1.2.0.1.2.0.3.5.9.1.2.0.2.1.3.1.2.0.2.2.3.5.9.1.2.0.2.2.3.5.9.1.2.0.2.2.2.2.2.2.2.2.2.2.2.2.2.2.2.2.2	3 4 4 1 1 1 1 1 1 1 1 1 1 1 1 1 1 1 1 1	3 0 4 9 5 5 8 0 5 2 3 8t 8 6 5 t 1 6 3 5	8 0 0 1 0 0 0 0 0 0 0 0 9 18 TD 8 6 1 1 0 0
Dwyer Jones Roethlisbe Sanders Stephens-I Redman Brown Cotchery Suisham Steelers Opponents RIFOLD Brown Sanders Miller Cotchery Bell	Howlin	244 48 27 11 13 394 433 116 67 58 46 45		860 197 184 99 25 19 12 4 -5 -12 1383 1849 Yds 593 602 399	3.5.4.0.4.0.3.8.3.7.7.25.0.3.2.2.1.2.0.0.3.5.3.5.4.3.3.5.4.3.3.5.4.3.3.5.4.3.3.5.4.3.3.5.4.3.3.5.4.3.5.5.5.5	44 3 3 3 1 1 2 2 2 2 2 2 2 2 2 2 2 2 2 2 2	3 0 4 9 5 5 8 0 5 2 3 8t 8 6 5 t 1 6 3 5	8 0 0 1 0 0 0 0 0 0 0 0 9 18 TD 8 6 1 1 0 0
Dwyer Jones Roethlisbe Sanders Stephens-I Redman Brown Cotchery Suisham Steelers Opponents RECES Miller Cotchery Bell Jones Dwyer Johnson Paulson	Howlin	244 48 27 10 10 394 433 76 No 110 67 58 48 49 49 8		860 197 184 99 25 19 12 4 -5 -12 1383 1849 Yds 593 602 399 63 64	3.5.4.0.6.3.8.3.7.2.5.0.6.0.6.3.8.2.3.2.3.2.2.0.6.0.6.3.5.5.0.6.1.2.0.3.5.5.4.3.6.1.0.2.13.1.1.0.2.2.3.5.8.9.7.0.8.0.8.0.8.0.8.0.8.0.8.0.8.0.8.0.8.0	4 4 4 5 5 5 5 5 5 5 5 5 5 5 5 5 5 5 5 5	3 0 4 9 5 5 8 8 6 5 1 6 3 5 3 9	8 0 0 1 0 0 0 0 0 0 0 9 18 TD 8 6 1 1 0 0 0 0 0 0 0 0 0 0 0 0 0 0 0 0 0
Dwyer Jones Roethlisbe Sanders Stephens-I Redman Brown Cotchery Suisham Steelers Opponents REGGG Brown Gotchery Johnson Paulson Wheaton	Howlin	244 49 48 27 10 7 11 13 39 44 433 16 10 67 58 48 48 48 48 48 48 48 48 48 48 48 48 48		860 197 184 99 25 19 12 4 -5 -12 1383 1849 Yds 1499 740 3602 399 63 64 41 102 64	3.5.4.0.3.8.3.7.25.0.6.3.2.2.0.6.0.6.1.2.0.3.5.1.2.0.3.5.1.2.0.6.1.2.0.3.5.1.2.0.2.1.3.1.3.6.2.1.2.0.2.1.3.1.1.0.2.1.3.1.1.0.2.1.3.1.1.0.2.1.3.1.1.0.2.1.3.1.1.0.2.1.3.1.1.0.2.1.3.1.1.0.2.1.3.1.3.1.0.2.1.3.1.3.1.0.2.1.3.1.3.1.3.1.0.2.1.3.1.3.1.3.1.3.1.3.1.3.1.3.1.3.1.3.1	3 1 1 2 2 2 2 2 2 2 2 2 2 2 2 2 2 2 2 2	3 0 4 9 5 5 8 6 5 1 6 3 5 3 9 4 1	8 0 0 1 0 0 0 0 0 0 0 0 0 9 18 TD 8 6 1 1 0 0 0 0 0 0 0 0 0 0 0 0 0 0 0 0 0
Dwyer Jones Roethlisbe Sanders Stephens-I Redman Brown Cotchery Suisham Steelers Opponents RIFOFI Brown Sanders Miller Cotchery Bell Jones Dwyer Johnson Paulson Wheaton Johnson	Howlin	244 49 48 27 11 13 394 433 16 No 67 58 48 49 49 49 49 49 49 49 49 49 49 49 49 49		860 197 184 99 25 19 12 4 -5 -12 1383 1849 Yds 593 399 602 399 602 41 102 64 70	3.5.4 4.0.4 3.8.3 3.7.2 5.0.0 6.0.2 1.2.0 6.0.2 1.2.0 1.3.1 1.0.2 1.3.1 1.0.2 1.3.1 1.0.2 1.3.1 1.0.2 1.3.1 1.0.2 1.3.1 1.0.2	4 4 4 1 1 1 1 1 1 1 1 1 1 1 1 1 1 1 1 1	3 0 4 9 5 5 8 0 5 2 3 8 6 5 t 1 6 3 5 3 9 4 1 2	8 0 0 1 0 0 0 0 0 0 0 0 0 0 9 18 10 0 0 0 0 0 0 0 0 0 0 0 0 0 0 0 0 0
Dwyer Jones Roethlisbe Sanders Stephens-I Redman Brown Cotchery Suisham Steelers Opponents REGES Brown Sanders Miller Cotchery Bell Jones Dwyer Johnson Paulson Wheaton Johnson Redman	Howlin	244 49 48 27 11 13 394 433 16 No 67 58 48 49 49 44 44		860 197 184 99 25 19 12 4- 5- -12 1383 1849 Yds 593 602 399 63 64 41 102 64 70	3.5.4 4.0.4 3.8.3 3.7.2 5.0.0 6.0 6.1 6.1 6.1 6.1 6.1 6.1 6.1 6.1 6.1 6.1	4 4 3 3 1 1 2 2 2 2 2 2 2 2 2 2 2 2 2 2 2 2	3 0 4 9 5 5 8 0 5 2 3 8 6 5 t 1 6 3 5 3 9 4 1 2 7	8 0 0 1 0 0 0 0 0 0 0 0 9 18 TD 8 6 1 1 0 0 0 0 0 0 0 0 0 0 0 0 0 0 0 0 0
Dwyer Jones Roethlisbe Sanders Stephens-I Redman Brown Cotchery Suisham Steelers Opponents REGET Jones Dwyer Johnson Paulson Wheaton Johnson Redman Moye	Howlin	244 49 48 27 10 7 11 13 394 433 16 10 67 58 48 49 49 49 49 49 49 49 49 49 49 49 49 49	1	860 197 184 99 25 19 12 4 5 -12 1383 1849 Yds 593 602 399 63 64 41 10 64 70 14 20	3.5.4.0.3.8.4.0.3.8.3.7.25.0.0.6.3.2.3.2.3.2.3.2.3.2.3.2.3.2.3.2.3.3.5.3.2.3.2	4 4 4 4 5 5 5 5 5 5 5 5 5 5 5 5 5 5 5 5	3 0 4 9 5 5 8 0 5 2 3 8 t 8 6 5 t 1 6 3 5 3 9 4 1 2 7 9	8 0 0 1 0 0 0 0 0 0 0 0 9 18 TD 8 6 1 1 0 0 0 0 0 0 0 0 0 0 0 0 0 0 0 0 0
Dwyer Jones Stephens-Redman Brown Cotchery Suisham Steplens-Redman Brown Cotchery Suisham Stelers Opponents RIFCF Brown Sanders Miller Cotchery Bell Jones Dwyer Johnson Paulson Johnson Redman Moye Stephens-Redman-Roye Stephens-Redman-Redman-Roye Stephens-Redman-Redma	Howlin	244 49 48 27 10 7 11 13 394 433 16 10 67 58 48 49 49 49 49 49 49 49 49 49 49 49 49 49		860 197 184 99 25 19 12 4- 5- -12 1383 1849 Yds 593 602 399 63 64 41 102 64 70	3.5.4 4.0.4 3.8.3 3.7.2 5.0.0 6.0 6.1 6.1 6.1 6.1 6.1 6.1 6.1 6.1 6.1 6.1	4 4 4 1 1 1 2 2 3 3 4 4 1 1 1 2 2 3 3 3 3 4 4 1 1 1 2 2 3 3 3 3 3 4 4 1 1 1 2 2 3 3 3 3 3 3 3 3 4 3 4 3 3 3 3 3 3 3	3049558052 3 8 65t163539412797	8 0 0 1 0 0 0 0 0 0 0 0 9 18 TD 8 6 1 1 0 0 0 0 0 0 0 0 0 0 0 0 0 0 0 0 0
Dwyer Jones Roethlisbe Sanders Stephens-I Redman Brown Cotchery Suisham Steelers Opponents REGET Jones Dwyer Johnson Paulson Wheaton Johnson Redman Moye	Howlin	244 49 48 27 10 7 11 13 43 43 43 43 45 46 45 46 46 46 46 47 47 48 48 48 48 48 48 48 48 48 48 48 48 48		860 197 184 99 25 19 12 4 -5 -12 1383 1849 Yds 593 602 399 63 64 41 102 64 70 14 20 11	3.5.4 3.8.3 3.7.2 5.0.6 -5.0 -12.0 3.5.4 3.5 4.3 11.0 10.2 13.1 17.0 17.5 17	4 4 3 3 1 1 2 2 2 2 2 2 2 2 2 2 2 2 2 2 2 2	3 0 4 9 5 5 8 0 5 2 3 8 t 8 6 5 t 1 6 3 5 3 9 4 1 2 7 9	8 0 0 1 0 0 0 0 0 0 0 0 9 18 10 0 0 0 0 0 0 0 0 0 0 0 0 0 0 0 0 0
Dwyer Jones Roethlisbe Sanders Stephens-I Redman Brown Cotchery Suisham Steelers Opponents RIGOSI Brown Sanders Miller Cotchery Bell Jones Dwyer Johnson Paulson Wheaton Johnson Redman Moye Stephens-I Spaeth	Howlin	244 49 48 27 11 1394 433 116 No 110 67 58 48 48 48 48 48 48 48 48 48 48 48 48 48	1 1 1 1 1 1 1 1 1 1 1 1 1 1 1 1 1 1 1	860 197 184 99 25 19 12 4 -5 -12 1383 1849 Yds 1499 740 593 602 399 63 64 41 102 64 70 14 20 11 11	3.5.4.0.3.6.3.7.25.0.6.3.6.3.7.25.0.6.3.2.3.5.3.6.3.6.3.6.3.6.3.6.3.6.3.6.3.6.3.6	Lonning St. 1	3049558052 3 tt 8 65t1635394127971t	8 0 0 1 0 0 0 0 0 0 0 9 18 7D 8 6 1 1 0 0 0 0 0 0 0 0 0 0 0 0 0 0 0 0 0

377 4306 11.4

329

Opponents

3751 11.4

56 28

81t

mp				ong		k/Los 2/28		Ratir	
4.2				67 30	4	2/28 /0		92 118	
0.0			-	15		1/		118	
4.3	% 28	3 14	1	67	4	3/28	9	92	.3
7.8	% 21	L 10)	81t	3	4/19	8	82	.7
ı	TNT	ERGE	PTT	INS					
		110.7	No.	Yd	c A	vg	Long	_	D
9	Clark		2	5		•	37		0
)	Allen		2		3 21		40t		1
ļ	Polamal	u	2	3			19t		1
3	Timmon	s	2	2	6 13	.0	23		0
3	Allen		1	2	7 27	.0	27		0
;	Gay		1	2			21t		1
5	Steelers		10	20			40t		3
5	Oppone	nts	14	17	0 12	.1	57		1
;	PUN	TING							
,		No.	Yds	Avg	Net	TB	In	Lg	В
5	McBriar	40	1652		35.0	3	13	70	1
)	Mesko	34	1445	42.5	36.7	2	3	65	0
)	Roethlish		28	28.0	28.0	0	1	28	0
	Steelers		3125	41.1	35.7	5	17	70	1
	Oppone	nts 79	3397	43.0	35.8	8	22	61	0
	PUN	T RE	TURI	NS					
		R	et F	C Yo	is .	Avg	Long		TD
	Brown	:	32 2	3 40	9 1	2.8	671	t	1
	Steelers								
				3 40		2.8	671		1
	Oppone					2.8 8.9	671 43		0
	Oppone		35 1	16 3:	13				
	Oppone	nts :	35 1 R E U	16 3:	13	8.9		3	
	Oppone	nts : KOFF N	85 1 REU Io.	16 3: WRN	13 [5]	8.9 g L	43	3	0
	Oppone KIC	nts : KOFF N	RE1	16 3: <i>URN</i> Yds	Av. 22.1	8.9 g L	43 ong	3	0 D
	Jones Sanders Dwyer	KOFF	RETURN 10. 110 110 110 14	URN Yds 510 268 90	Av. 22.1 26.1	8.9 g L 2	43 .ong 42 46 27	3	0 D 0 0
	Jones Sanders Dwyer Wheaton	KOFF N	REI lo. 23 ! 10 4 2	Yds 510 268 90 37	13 Av 22.3 26.1 22.1	8.9 g L	.ong 42 46 27 25	3	0 0 0 0 0 0 0 0 0 0
	Jones Sanders Dwyer Wheaton Stephens	KOFF N	RET 10. 23 110 4 2 11	Yds 510 268 90 37 25	Av. 22.1 26.1 22.1 18.1 25.1	8.9 g L 3	43 .ong 42 46 27 25 25	3	0 D 0 0 0 0 0 0 0 0
	Jones Sanders Dwyer Wheator Stephens Brown	NOFF Normalized States of the	RET 10. 23 110 4 2 11 1	Yds 510 268 90 37 25 16	25.1 26.1 25.1 18.1 16.1	8.9 g L 2 3 5 5 5	43 42 46 27 25 25	3	0 0 0 0 0 0
	Jones Sanders Dwyer Wheator Stephens Brown Heyward	NOFF Normalized States of the	REI 10	Yds 510 268 90 37 25 16	22.1 26.1 22.1 18.1 25.1 16.1	8.9 g L 2 3 5 5 0	43 .ong 42 46 27 25 25 16 11	3	0 0 0 0 0 0
	Jones Sanders Dwyer Wheator Stephens Brown Heyward Palmer	N S	REI lo. 23 ! 10 4 2 1 1 1 1 1	Yds 510 268 90 37 25 16	25.1 26.1 25.1 18.1 16.1	8.9 L	43 42 46 27 25 25	3	0 0 0 0 0 0
	Jones Sanders Dwyer Wheator Stephens Brown Heyward	NOFF Normalized States of the	RET 10	Yds 510 268 90 37 25 16 11 5	Av. 22 26 18 25 16 11 5	8.9 L	43 .ong 42 46 27 25 25 16 11	3	0 0 0 0 0 0
	Jones Sanders Dwyer Wheator Stephens Brown Heyward Palmer Steelers Oppone	NOFF	RET 10	Yds 510 268 90 37 25 16 11 5	22.1 25.1 26.1 25.1 16.1 11.1 22.4	8.9 L	43 .ong 42 46 27 25 25 16 11 5	3	0 0 0 0 0 0 0
	Jones Sanders Dwyer Wheator Stephens Brown Heyward Palmer Steelers Oppone	KOFF N S S S T T T T T T T T T T	RET 100. 110	Yds 5510 268 90 37 25 16 11 5	Av., 22 26 22 18 25 16 11 5 22 22	8.9 L	43 ong 42 46 27 25 25 16 11 5 46 73	1	0 0 0 0 0 0 0 0
	Jones Sanders Dwyer Wheator Stephens Brown Heyward Palmer Steelers Oppone	KOFF N S S T T T T T T T T T T T	RET 100. 110	Yds 5510 268 90 37 25 16 11 5	22.1 25.1 26.1 25.1 16.1 11.1 22.4	8.9 L	43 .ong 42 46 27 25 25 16 11 5	50	0 0 0 0 0 0 0
	Jones Sanders Dwyer Wheator Stephens Brown Heyward Palmer Steelers Oppone	No. State of the s	RET	Yds 5510 268 90 37 25 16 11 5	Av ₁ 22 25 16 11 5 22 25 30-39	8.9 L	0.0ng 42 46 27 25 16 11 5 46 73	500	0 0 0 0 0 0 0 0
	Jones Sanders Dwyer Wheator Stephens Brown Heywar Palmer Steelers Oppone Suishan	KOFF N N N N N N N N N N N N	RET	Yds 510 268 90 37 25 16 11 5 9962 2225	Av ₁ 22 26 22 18 25 16 11 5 22 25 130-39 13/15	8.9 L	43 .ong 42 46 27 25 25 16 11 5 46 73	50 0 0	0 0 0 0 0 0 0 0 0
	Jones Sanders Dwyer Wheator Stephens Brown Heyward Palmer Steelers Oppone Suisham Steelers	NOTE OF THE PROPERTY OF THE PR	RET lo	Yds 5510 268 90 37 25 16 11 5 5 9962 2225 7-29 9/9 9/9 8/8	Av., 22 26 22 18 25 16 11 5 22 22 13/15 13/15 110/10	8.9 L	43 .ong 42 46 27 25 25 16 11 5 46 73 .o.49 8/8 8/8	50 0 0	0 0 0 0 0 0 0 0 0
	Oppone KTC Jones Sanderss Dwyer Wheator Stephens Brown Heywan Heywan Steelers Oppone Suishan Steelers Coppone Suishan (206,344	No. 1-1-10 GIU 1-1-10 GIU 1-1-10 GIU 1-1-10 GIU 1-1-10 GIU 1-10 GI	RET RET 100. 223 !! 100 : 110 : 111	Yds 510 268 90 37 25 16 11 5 9962 2225 9/9 9/9 8/8 456,4!	Av, 22 26 22 18 25 16 11 5 22 25 13/15 13/15 10/10 (G., 56) (3 66, 54N)	8.9 g L 22 33 55 55 57 77 78 86 86 10 11 11 11 11 11 11 11 11 11	43 .ong 42 46 27 25 16 11 5 46 73 .o-49 8/8 8/8 8/10 .o-49 .o-4	50 0 0	0 0 0 0 0 0 0 0 0 0 0/0 /0
	Oppone KICI Jones Sanderss Dwyer Wheator Stephens Brown Heywara Palmer Steelers Oppone FIEL Suishan Coppone Suishar (206,34 (486,27	No. 1. 1. 1. 1. 1. 1. 1. 1. 1. 1. 1. 1. 1.	RET	Yds 510 268 90 37 25 16 11 5 962 225 9/9 9/9 8/8 456,49 846,52 316,23	Av, 22 26 22 18 25 16 11 5 22 25 13/15 13/15 10/10 (6.56) (3 66,54N 36) (2 26 36) (2	8.9 g L 22 33 55 55 50 10 10 11 13 14 16 16 16 16 16 16 16 16 16 16	43 .ong 42 46 27 25 25 16 11 5 46 73 8/8 8/8 8/10	50 0 0 1	0 0 0 0 0 0 0 0 0 0 0/0 /0
	Oppone KTC Jones Sanders Sanders Dwyer Wheator Stephens Brown Heywarn Palmer Steelers Oppone F116 206,348 (486,27 (466,41	No. 2 (16,346) (16,6426) (16,6426)	RET	Yds 5510 268 90 37 25 16 11 5 962 2225 99/9 9/9 9/9 8/8 456,49 886,52 316,23 316,23 326)[(Av, 22 26 22 18 25 16 11 5 22 22 30-39 13/19 10/10 66 36.	8.9 L 22 23 3 5 5 5 5 5 5 5 5 5 5 5 5 5 5 5 5	43 .ong 42 46 27 25 25 16 11 5 46 73 8/8 8/8 8/10	50 0 0 1	0 0 0 0 0 0 0 0 0 0 0/0 /0
	Oppone KTC Jones Sanderss Dwyer Wheator Stephens Brown Palmer Steelers Oppone Suishan (206,34 (486,27 (466,41) Oppone	No. 2	RET	Yds 5510 268 90 37 25 16 11 5 962 2225 99/9 9/9 9/9 8/8 456,4: 286,52 316,2 316,3 326)([6]([32	Avy 22 26 22 18 25 16 11 5 22 25 13./15 10/10 66](3: 6,54N,36](2: 24N,466,436	8.9 L 22 2 3 3 5 5 5 5 5 5 5 5 5 5 5 5 5 5 5	43 .ong 42 46 27 25 25 16 11 5 46 73 8/8 8/8 8/10	50 0 0 1	0 0 0 0 0 0 0 0 0 0 0/0 /0
	Oppone KTC Jones Sanders Dwyer Wheator Steelers Oppone Suishan (206,34 (486,27 (406,41) Oppone (226,38	No. 1	RET	Yds 5510 268 90 37 25 16 11 5 962 225 37 25 16 11 5 99 99 99 99 99 98 88 84 86,5 31 31 32 32 33 36 37 37 37 37 37 37 37 37 37 37	Avy 22 26 22 18 25 16 11 5 22 25 13 15 13.	8.9 L 22 23 33 55 55 50 00 01 14 33 14(42) 16(6) 17 18 18 18 18 18 18 18 18 18 18 18 18 18	43 ong 42 46 27 25 16 11 5 46 73 0-49 8/8 8/8 8/10 6,476 6	50 0 0 1 41G)	0 0 0 0 0 0 0 0 0 0 0/0 /0
	Jones Sanders Dwyler Witch Jones Sanders Dwyler Witch Heywara Palmer Oppone FIEL Suishan (206,34 (486,27 (466,41 Oppone (226,38 (51N,50	No. 10 GO 10-10 GO 10	RET 10. 10. 11. 11. 11. 11. 11. 11. 11. 11	Yds 5510 268 90 37 25 16 11 5 9962 225 999 999 8/8 456,45 8316,2 316,2 316,3 316,2 316,3	Av, 22 26 22 18 25 16 11 15 22 22 30-39 13/15 13/15 10/10 66,54N. 66,54N. 66,436 686,45 66)(26	8.9 L 222333555555000000000000000000000000000	43 ong 42 46 27 25 16 11 5 46 73 0-49 8/8 8/8 8/10 N,390	50 0 0 1 41G)	0 0 0 0 0 0 0 0 0 0 0 0 0 0 0
	Oppone KTC Jones Sanders Dwyer Wheator Steelers Oppone Suishan (206,34 (486,27 (406,41) Oppone (226,38	No. 10-10-10-10-10-10-10-10-10-10-10-10-10-1	RET Inc. Inc. RET Inc. RET	Yds 510 268 90 37 25 16 11 5 9962 225 99/9 9/9 8/8 456,4: 456,4: (36),6: (36),6: (36),6: (36),6: (37),6: (37),6: (38	Av, 22 26 22 18 25 16 11 15 22 22 30-39 13/15 13/15 10/10 66,54N. 66,54N. 66,436 686,45 66)(26	8.9 L 222333555555000000000000000000000000000	43 ong 42 46 27 25 16 11 5 46 73 0-49 8/8 8/8 8/10 N,390	50 0 0 1 41G)	0 0 0 0 0 0 0 0 0 0 0/0 /0

2012 FINAL REGULAR-SEASON STATISTICS (Won 8, Lost 8)

SCF	ΙΕD	ULE		
Date	W-L	Score	Opponent	Attendance
9/9	L	31-19	at Denver	76,823
9/16	W	27-10	N.Y. Jets	64,511
9/23	L	34-31	at Oakland	62,373
10/7	W	16-14	Philadelphia	64,737
10/11	L	26-23	at Tennessee	69,143
10/21	W	24-17	at Cincinnati	63,411
10/28	W	27-12	Washington	62,371
11/4	W	24-20	at N.Y. Giants	80,991
11/12	W	16-13/0T	Kansas City	57,644
11/18	L	13-10	Baltimore	63,446
11/25	L	20-14	at Cleveland	69,661
12/2	W	23-20	at Baltimore	71,442
12/9	L	34-24	San Diego	61,359
12/16	L	27-24/0T	at Dallas	95,595
12/23	L	13-10	Cincinnati	63,236
12/30	W	24-10	Cleveland	51,831

TEAM STATIST	ICS	
	Pittsburgh	Opponent
Total First Downs	307	273
Rushing	80	78
Passing	202	169
Penalty	25	26
3rd Down: Made/Att	94/224	73/206
3rd Down Pct.	42.0%	35.4%
4th Down: Made/Att	6/13	8/11
4th Down Pct.	46.2%	72.7%
Possession Avg.	32:07	27:53
Total Net Yards	5324	4413
Avg. Per Game	332.8	275.8
Total Plays	1023	951
Avg. Per Play	5.2	4.6
Net Yards Rushing	1537	1450
Avg. Per Game	96.1	90.6
Total Rushes	412	391
Net Yards Passing	3787	2963
Avg. Per Game	236.7	185.2
Sacked/Yards Lost	37/225	37/196
Gross Yards	4012	3159
Attempts/Completions	574/354	523/299
Completion Pct.	61.7%	57.2%
Had Intercepted	14	10
Punts/Average	79/43.0	88/45.2
Net Punting Avg.	37.2	40.0
Penalties/Yards	92/938	100/882
Fumbles/Ball Lost	33/16	19/10
Touchdowns	36	33
Rushing	8	9
Passing	27	19
Returns	1	5

SCORE BY PERIOD							
	Q1	Q2	Q3	Q4	OT	Pts	
Steelers	57	114	71	91	3	336	
Opponents	60	103	78	70	3	314	

PASSING									
	Att	Cmp	Yds	Cmp%	TD	Int	Long	Sack/Lost	Rating
Roethlisberger	449	284	3265	63.3%	26	8	82t	30/182	97.0
Batch	70	45	475	64.3%	1	4	43	3/12	64.9
Leftwich	53	25	272	47.2%	0	1	37	3/24	54.9
Brown	2	0	0	0.0%	0	1	0	0/0	0.0
Sanders	0	0	0	0.0%	0	0	0	1/7	0.0
Steelers	574	354	4012	61.7%	27	14	82t	37/225	88.1
Opponents	523	299	3159	57.2%	19	10	71t	37/196	79.0

SCORI	ΝŒ							
	TD	Ru	Pa	Rt	PAT	FG	2Pt	Pts
Suisham	0	0	0	0	34/34	28/31	0	118
Miller	8	0	8	0	0/0	0/0	1	50
Wallace	8	0	8	0	0/0	0/0	0	48
Brown	5	0	5	0	0/0	0/0	0	30
Redman	2	2	0	0	0/0	0/0	0	12
Dwyer	2	2	0	0	0/0	0/0	0	12
Rainey	2	2	0	0	0/0	0/0	0	12
Pope	2	0	2	0	0/0	0/0	0	12
Timmons	1	0	0	1	0/0	0/0	0	Е
Mendenhall	1	0	1	0	0/0	0/0	0	Е
Sanders	1	0	1	0	0/0	0/0	0	е
Burress	1	0	1	0	0/0	0/0	0	Е
Leftwich	1	1	0	0	0/0	0/0	0	Е
Batch	1	1	0	0	0/0	0/0	0	Е
Johnson	1	0	1	0	0/0	0/0	0	Е
Steelers	36	8	27	1	34/34	28/31	1	336
Opponents	33	9	19	5	30/31	28/33	1	314
Sacks: Timn	Sacks: Timmons 6.0, Harrison 6.0, Worllds 5.0,							
Keisel 4.5, F	oot	e 4.0	, Wo	odle	y 4.0,	Hood 3	.0,	

McLendon 2.0, Heyward 1.5, Polamalu 1.0
Steelers: 37.0, Opponents: 37.0
2-Pt. Conversions: Steelers 1-2, Opponents: 1-2

RUSHING					
	No.	Yds	Avg	Long	TD
Dwyer	156	623	4.0	34	2
Redman	110	410	3.7	28	2
Mendenhall	51	182	3.6	20	0
Rainey	26	102	3.9	19	2
Roethlisberger	26	92	3.5	14	0
Batch	25	49	2.0	10	1
Leftwich	1	31	31.0	31t	1
Brown	7	24	3.4	13	0
Wallace	5	7	1.4	13	0
Johnson	2	7	3.5	5	0
Gilreath	1	7	7.0	7	0
Sanders	1	4	4.0	4	0
Suisham	1	-1	-1.0	-1	0
Steelers	412	1537	3.7	34	8
Opponents	391	1450	3.7	64t	9
DEGETIVE	10				

RECEIVI	NG				
	No.	Yds	Avg	Long	TD
Miller	71	816	11.5	43	8
Brown	66	787	11.9	60t	5
Wallace	64	836	13.1	82t	8
Sanders	44	626	14.2	37	1
Redman	19	244	12.8	55	0
Dwyer	18	106	5.9	15	0
Cotchery	17	205	12.1	24	0
Johnson	15	137	9.1	26	1
Rainey	14	60	4.3	14	0
Mendenhall	9	62	6.9	15	1
Paulson	7	51	7.3	9	0
Batch	4	31	7.8	15	0
Burress	3	42	14.0	18	1
Pope	3	9	3.0	7	2
Starks	0	0	0	0	0
Colon	0	0	0	0	0
Gilreath	0	0	0	0	0
Steelers	354	4012	11.3	82t	27

Opponents 299 3159 10.6 71t 19

INTERCEPTIONS							
	No.	Yds	Avg	Long	TD		
Timmons	3	80	26.7	53t	1		
Clark	2	26	13.0	26	0		
Allen	2	6	3.0	6	0		
Woodley	1	11	11.0	11	0		
Taylor	1	3	3.0	3	0		
Polamalu	1	1	1.0	1	0		
Steelers	10	127	12.7	53t	1		
Opponents	14	168	12.0	43t	2		

	No.	Yds	Avg	Net	TB	In	Lg	В
Butler	77	3374	43.8	37.8	6	26	79	1
Roethlisberge	er 1	26	26.0	26.0	0	1	26	0
Steelers	78	3400	43.0	37.6	6	27	79	1
Opponents	88	3979	45.2	40.0	8	35	64	0

PUNTING

PUNI RETURNS								
Ret	FC	Yds	Avg	Long	TD			
27	8	183	6.8	29	0			
9	9	93	10.3	63	0			
3	0	16	5.3	13	0			
2	2	8	4.0	5	0			
41	19	300	7.3	63	0			
30	20	306	10.2	63t	1			
	Ret 27 9 3 2 41	Ret FC 27 8 9 9 3 0 2 2 41 19	Ret FC Yds 27 8 183 9 9 93 3 0 16 2 2 8 41 19 300	Ret FC Yds Avg 27 8 183 6.8 9 9 93 10.3 3 0 16 5.3 2 2 8 4.0 41 19 300 7.3	Ret FC Yds Avg Long 27 8 183 6.8 29 9 9 93 10.3 63 3 0 16 5.3 13 2 2 8 4.0 5 41 19 300 7.3 63			

KICKUFF RETURNS							
No.	Yds	Avg	Long	TD			
39	1035	26.5	68	0			
1	27	27.0	27	0			
1	16	16.0	16	0			
1	8	8.0	8	0			
1	0	0.0	0	0			
43	1086	25.3	68	0			
46	1103	24.0	51	0			
	No. 39 1 1 1 1 43	No. Yds 39 1035 1 27 1 16 1 8 1 0	No. Yds Avg 39 1035 26.5 1 27 27.0 1 16 16.0 1 8 8.0 1 0 0.0 43 1086 25.3	No. Yds Avg Long 39 1035 26.5 68 1 27 27.0 27 1 16 16.0 16 1 8 8.0 8 1 0 0.0 0 43 1086 25.3 68			

FIELD	GO/A	LS			
	1-19	20-29	30-39	40-49	50+
Suisham	0/0	7/8	8/8	12/12	1/3
Steelers	0/0	7/8	8/8	12/12	1/3
Opponents	0/0	8/8	6/8	10/11	4/6
Suisham: (2	1G,35	G)(45G,4	ISG)(330)	
(20G,34G,34	1G)(29	G,28G,5	2G,54N)(42G,47G,	42G)
(48G,27G)(3	30G)(3	5G,31G,	23G)(220	s)()	
(46G,41G,42	2G)(49	G)(32G)	(24N,40	5,53N)(4	1G)
Opponents:	(26G)	(38G)(3	2G,43G)()	
(22G,38G,47	G,40G)(48G)(48G,45G)		
(51N,50G,23	3G)(22	G,33N,4	6G)(26G	41N,39G)
[286.326][4	15G.23	G)(51G.:	396)(500	5.21G)	

[41G,56N,43G][39N,51G]

Returns

2011 FINAL REGULAR-SEASON STATISTICS (Won 12, Lost 4)

201	1 1 F	INAL F	REGULAR-S	SEASOI
SCI	IFN	III E		
Date	W-L	Score	Opponent	Attendance
9/11	L	35-7	at Baltimore	71,434
9/18	W	24-0	Seattle	63,663
9/25	W	23-20	at Indianapolis	66,309
10/2	1	17-10	at Houston	71,585
10/9	W	38-17	Tennessee	63,875
10/16	W	17-13	Jacksonville	62,934
10/23	W	32-20	at Arizona	62,475
10/30	W	25-17	New England	64,424
11/6	L	23-20	Baltimore	64,851
11/13	W	24-17	at Cincinnati	63,262
11/27	W	13-9	at Kansas City	72,173
12/4	W	35-7	Cincinnati	63.697
12/4	W	14-3	Cleveland	60,754
12/19	L	20-3	at San Francisc	
12/24	W	27-0	St. Louis	60,081
1/1	W	13-9	at Cleveland	68,266
			TTOO	
II E/A	IVI S	STATIS		
Total Fi	rot Do		Pittsburgh 341	Opponent 264
		iwns	96	82
Rushin Passin	-		221	156
Passin; Penalti	_		24	26
,	•	ade/Att	90/196	86/221
3rd Do			45.9%	38.9%
		t. ade/Att	45.9% 3/8	8/13
4th Doi 4th Doi			37.5%	61.5%
4th Do Posses			32:33	27:27
		-	5957	4348
Total No Avg. Pe			372.3	271.8
avg. Pe Total Pl		ie	1015	964
	-			
Avg. Pe	-		5.9 1903	4.5
Net Yar		-	1903	1597 99.8
Avg. Pe			118.9 434	399.8
Total Ro Net Yar			434	399 2751
Net Yar Avg. Pe		U	4054 253.4	171.9
avg. Pe Sacked			253.4 42/279	35/230
Sacked Gross Y		S LOST	42/2/9	35/23U 2981
		mulation -	4333 539/341	530/289
		mpletions	63.3%	530/289
Comple Had Int			15	54.5%
			60/44.7	87/43.6
Punts/				
Net Pui	_	-	38.6	38.9
Penalti Fumble			101/854 16/13	96/777
				13/4
Touchd			36	23
Rushin	_		13	7
Passin	g		21	15

JUUKE DI		100				
	Q1	Q2	Q3	Q4	OT	Pts
Steelers	69	121	63	72	0	325
Opponents	43	71	56	57	0	227

STATIST	IU	5 <i>l</i>	W	on	12,	Losi	- 4,		
PASSI	NG								
			Att		Cmp	Υ	'ds	Cı	np?
Roethlisber	ger	5	13		324	40	77	6:	3.29
Batch			24		15	2	08	6	2.59
Sepulveda			1		1		33	10	0.0
Sanders			1		1		15	10	0.0
Steelers		5	39		341	43	33	63	3.39
Opponents		5	30		289	29	81	54	1.59
SCORI	ΝŒ								
	TD	Ru	Pa	Rt	PAT	FG	2Pt	Pts	
Suisham	0	0	0	0:	36/36	23/31	0	105	
Mendenhall	9	9	0	0	0/0	0/0	0	54	
Wallace	8	0	8	0	0/0	0/0	0	48	
Brown	3	0	2	1	0/0	0/0	0	18	
Redman	3	3	0	0	0/0	0/0	0	18	
Cotchery	2	0	2	0	0/0	0/0	0	12	
Miller	2	0	2	0	0/0	0/0	0	12	
Sanders	2	0	2	0	0/0	0/0	0	12	
Ward	2	0	2	0	0/0	0/0	0	12	
Clay	1	1	0	0	0/0	0/0	0	6	
Johnson	1	0	1	0	0/0	0/0	0	6	
Moore	1	0	1	0	0/0	0/0	0	6	
Polamalu	1	0	0	1	0/0	0/0	0	6	
Saunders	1	0	1	0	0/0	0/0	0	6	
Steelers	36	13	21	2 3	36/36	23/31	0	325	
Opponents		7	15			22/27	_	227	
Sacks: Harri				-					
Worilds 3.0,									
Hood 1.5, CI			-					0,	
Polamalu 1.									
2-Pt. Conve	rsio	ns: S	teel	ers (0-0, O _l	pponen	ts: 1	-2	
RUSHI	NE	7							
		No		Yd	s Av	/g Lo	ng	TD	
Mendenhall		228	3	928	3 4.	.1 (86	9	
Redman		110)	479	9 4	.4	27	3	
Moore		22	2	15	? ?.	.1 7	21	0	
Dwyer		16	6	12	3 7.	.7 :	76	0	
Roethlisber	ger	31	l	71	2	.3	11	0	
Wallace		į	_	5			21	0	
Brown		7	,	4	1 5	q ·	10	n	

RUSHING					
	No.	Yds	Avg	Long	TD
Mendenhall	228	928	4.1	68	9
Redman	110	479	4.4	27	3
Moore	22	157	7.1	21	0
Dwyer	16	123	7.7	76	0
Roethlisberger	31	70	2.3	11	0
Wallace	5	57	11.4	21	0
Brown	7	41	5.9	10	0
Clay	10	41	4.1	10t	1
Miller	1	6	6.0	6	0
Cotchery	1	3	3.0	3	0
Batch	3	-2	-0.7	0	0
Steelers	434	1903	4.4	76	13
Opponents	399	1597	4.0	42t	7
RECEIVI	VG				
	No.	Yds	Avg	Long	TD

RECEIVI	NG				
	No.	Yds	Avg	Long	TD
Wallace	72	1193	16.6	95t•	8
Brown	69	1108	16.1	79t	2
Miller	51	631	12.4	39	2
Ward	46	381	8.3	31	2
Sanders	22	288	13.1	32	2
Mendenhall	18	154	8.6	35	0
Redman	18	78	4.3	12	0
Cotchery	16	237	14.8	36	2
Johnson	12	91	7.6	25	1
Moore	11	104	9.5	24	1
Saunders	4	29	7.3	14	1
Mundy	1	33	33.0	33	0
Dwyer	1	6	6.0	6	0

341 4333 12.7

289 2981 10.3

95t 21

73t 15

Steelers

Opponents

Yds	Cmp%	TD	Int	Long	Sack/Lost	Rating	
4077	63.2%	21	14	95t•	40/269	90.1	
208	62.5%	0	1	46	2/10	72.9	
33	100.0%	0	0	33	0/0	118.8	
15	100.0%	0	0	15	0/0	118.8	
4333	63.3%	21	15	95t•	42/279	89.7	
2981	54.5%	15	11	73t	35/230	71.7	
INTERCEPTIONS							

	No.	Yds	Avg	Long	TD
Polamalu	2	33	16.5	33	0
Taylor	2	29	14.5	29	0
Gay	2	12	6.0	12	0
Clark	1	10	10.0	10	0
Lewis	1	9	9.0	9	0
Mundy	1	5	5.0	5	0
Woodley	1	1	1.0	1	0
Timmons	1	0	0.0	0	0
Steelers	11	99	9.0	33	0
Opponents	15	201	13.4	31	0

	No.	Yds	Avg	Net	TB	In	Lg	В
Kapinos	34	1530	45.0	38.3	1	10	59	0
Sepulveda	25	1153	46.1	39.1	5	8	66	1
Steelers	60	2683	44.7	38.6	6	18	66	1
Opponents	87	3789	43.6	38.9	3	30	63	0

FUNTA	1410	MIP.				
	Ret	FC	Yds	Avg	Long	TD
Brown	30	26•	325	10.8	60t	1
Sanders	3	0	22	7.3	10	0
Steelers	33	26	347	10.5	60t	1
Opponents	29	13	245	8.4	20	0

	No.	Yds	Avg	Long	TD
Brown	27	737	27.3	52	0
Sanders	5	93	18.6	25	0
Cotchery	1	19	19.0	19	0
Moore	1	10	10.0	10	0
Redman	1	18	18.0	18	0
Steelers	35	877	25.1	52	0
Opponents	43	1018	23.7	45	0

FIELD GOALS						
	1-19	20-29	30-39	40-49	50+	
Suisham	2/2	8/8	6/8	6/11	1/2	
Steelers	2/2	8/8	6/8	6/11	1/2	
Opponents	1/1	8/8	2/4	10/12	1/2	

Suisham: [][206,41N][486,36N,446,386]
[308,266][196][216,46N][416,426,396]
[336,216,236,44N] [366,306][396][216,496]
[50N][[1516,48N][216,496][45N,196,296]

Opponent: [296,306][][216,256][256][296]
[466,456]][466,42N][186,40N,436,516][436]
[416,496,406] [33B][206][226,386][52N,33N]
[266,456,496]

2010 FINAL REGULAR-SEASON STATISTICS (Won 12, Lost 4)

SCH	EDL	JLE		
Date	W-L	Score	Opponent	Attendance
9/12	W	15-9/0T	Atlanta	63,609
9/19	W	19-11	at Tennesee	69,143
9/26	W	38-13	at Tampa Bay	61,036
10/3	L	17-14	Baltimore	64,729
10/17	W	28-10	Cleveland	65,168
10/24	W	23-22	at Miami	69,867
10/31	L	20-10	at New Orleans	70,011
11/8	W	27-21	at Cincinnati	65,626
11/14	L	39-26	New England	64,359
11/21	W	35-3	Oakland	64,987
11/28	W	19-16/0T	at Buffalo	69,642
12/5	W	13-10	at Baltimore	71,418
12/12	W	23-7	Cincinnati	57,501
12/19	L	22-17	N.Y. Jets	62,568
12/23	W	27-3	Carolina	61,748
1/2	W	41-9	at Cleveland	68,303

TEAM STATIST	ICS	
	Pittsburgh	Opponent
Total First Downs	295	272
Rushing	106	61
Passing	175	182
Penalty	14	29
3rd Down: Made/Att	94/218	70/209
3rd Down Pct.	43.1%	33.5%
4th Down: Made/Att	2/5	10/16
4th Down Pct.	40.0%	62.5%
Possession Avg.	31:53	28:07
Total Net Yards	5525	4429
Avg. Per Game	345.3	276.8
Total Plays	993	974
Avg. Per Play	5.6	4.5
Net Yards Rushing	1924	1004
Avg. Per Game	120.3	62.8
Total Rushes	471	333
Net Yards Passing	3601	3425
Avg. Per Game	225.1	214.1
Sacked/Yards Lost	43/289	48/319
Gross Yards	3890	3744
Attempts/Completions	479/298	593/363
Completion Pct.	62.2%	61.2%
Had Intercepted	9	21
Punts/Average	74/44.3	81/40.4
Net Punting Avg.	37.3	36.4
Penalties/Yards	100/903	86/716
Fumbles/Ball Lost	22/9	28/14
Touchdowns	41	22
Rushing	15	5
Passing	22	15
Returns	4	2

SCORE B	Y PER	IOD				
	Q1	Q2	Q3	Q4	OT	Pts
Steelers	58	148	43	117	9	375
Opponents	49	42	39	102	0	232

PASSING									
	Att	Cmp	Yds	Cmp%	TD	Int	Long	Sack/Lost	Rating
Roethlisberger	389	240	3200	61.7%	17	5	56t	32/220	97.0
Batch	49	29	352	59.2%	3	3	46t	4/21	76.2
Dixon	32	22	254	68.8%	0	1	52	5/41	79.4
Leftwich	7	5	42	71.4%	0	0	14	2/7	86.6
Randle El	2	2	42	100.0%	2	0	39t	0/0	158.3
Steelers	479	298	3890	62.2%	22	9	56t	43/289	95.3
Opponents	593	363	3744	61.2%	15	21	67	48/319	73.1

opponents			393		303	ar.	44	
SCOR	(N[c							
	TD	Ru	Pa	Rt	PAT	FG	2Pt	Pts
Mendenha	II 13	13	0	0	0/0	0/0	0	78
Reed	0	0	0	0	19/19	15/22	0	64
Suisham	0	0	0	0	19/19	14/15	0	61
Wallace	10	0	10	0	0/0	0/0	0	60
Ward	5	0	5	0	0/0	0/0	0	30
Miller	2	0	2	0	0/0	0/0	0	12
Redman	2	0	2	0	0/0	0/0	0	12
Roethlisberg	er 2	2	0	0	0/0	0/0	0	12
Sanders	2	0	2	0	0/0	0/0	0	12
Woodley	1	0	0	1	0/0	0/0	0	E
Spaeth	1	0	1	0	0/0	0/0	0	ε
Keisel	1	0	0	1	0/0	0/0	0	ε
Polamalu	1	0	0	1	0/0	0/0	0	ε
Brown	1	0	0	1	0/0	0/0	0	ε
Moore	0	0	0	0	0/0	0/0	2	4
Steelers	41	15	22	4	38/38	29/37	2	375
Opponents	22	5	15	2	18/19	26/30	1	232
Sacks: Har	rison	10.5	5, Wo	odl	ey 10.0), Farrio	r 6.0	i,
Hood 3.0, H	(eise	13.0	, Tim	moi	ns 3.0,	Gay 2.0),	
McFadden	2.0, \	Voril	ds 2	.O, E	ason 1	.5, Foo	te 1.0	J,
Hampton 1	.0, M	adis	on 1	.O, F	olama	lu 1.0, 1	iaylo	r 1.0
Steelers: 4	8.0,	Оррс	nen	ts:	43.0			
2-Pt. Conv	ersio	ns: S	iteel	ers	2-2, Op	ponen	ts: 1	-3

RUSHING					
	No.	Yds	Avg	Long	TD
Mendenhall	324	1273	3.9	50t	13
Redman	52	247	4.8	23	0
Roethlisberger	34	176	5.2	31	2
Moore	33	99	3.0	18	0
Wallace	5	39	7.8	19	0
Dixon	5	32	6.4	21	0
Batch	7	30	4.3	24	0
Dwyer	9	28	3.1	7	0
Randle El	1	2	2.0	2	0
Ward	1	-2	-2.0	-2	0
Steelers	471	1924	4.1	50t	15
Opponents	333	1004	3.0	24	5
DEGETIVE					

RECEIVING								
	No.	Yds	Avg	Long	TD			
Wallace	60	1257	21.0	56t	10			
Ward	59	755	12.8	43	5			
Miller	42	512	12.2	36	2			
Sanders	28	376	13.4	35	2			
Moore	26	205	7.9	29	0			
Mendenhall	23	167	7.3	24	0			
Randle El	22	253	11.5	34	0			
Brown	16	167	10.4	26	0			
Spaeth	9	80	8.9	13	1			
Redman	9	72	8.0	16t	2			
Johnson	4	46	11.5	25	0			
Battle	0	0	0	0	0			
Steelers	298	3890	13.1	56t	22			
Opponents	363	3744	10.3	67	15			

INTERCEPTIONS								
	No.	Yds	Avg	Long	TD			
Polamalu	7	101	14.4	45t	1			
Clark	2	34	17.0	23	0			
Harrison	2	2	1.0	2	0			
McFadden	2	-3	-1.5	0	0			
Taylor	2	9	4.5	9	0			
Timmons	2	5	2.5	5	0			
Woodley	2	22	11.0	14t	1			
Keisel	1	79	79.0	79t	1			
Madison	1	-1	-1.0	-1	0			
Steelers	21	248	11.8	79t	3			
Opponents	9	122	13.6	62	1			

	No.	Yds	Avg	Net	TB	In	Lg	В
Sepulveda	56	2550	45.5	39.1	8	16	62	0
Kapinos	14	576	41.1	32.3	2	5	59	0
Suisham	3	115	38.3	34.3	0	1	39	0
Roethlisberge	r 1	35	35.0	15.0	1	0	35	0
Steelers	74	3276	44.3	37.3	11	22	62	0
Opponents	80	3275	40.4	36.4	5	36	67	1

FUNTA	1410	MILE				
	Ret	FC	Yds	Avg	Long	TD
Brown	19	1	110	5.8	21	0
Randle El	14	17	56	4.0	15	0
Sanders	4	1	60	15.0	38	0
Steelers	37	19	226	6.1	38	0
Opponents	32	25	294	9.2	38	0
KICKOFF RETURNS						
ALCAU	T N	710	MAG			
	M	_	V4a	A	1	TD

	No.	Yds	Avg	Long	TD
Sanders	25	628	25.1	48	0
Brown	17	397	23.4	89t	1
Redman	4	81	20.3	21	0
Moore	3	47	15.7	17	0
Steelers	49	1153	23.5	89t	1
Opponents	77	1540	20.0	97t	1

FIELD	GOA	LS			
	1-19	20-29	30-39	40-49	50+
Reed	2/2	6/7	5/5	0/4	2/4
Suisham	1/1	4/4	1/1	8/9	0/0
Steelers	3/3	10/11	6/6	8/13	2/4
Opponents	1/1	10/10	10/10	5/8	0/1
Steelers: (52	2G,55N	,36G,34I	G,40N)		
(36G,34G,25	5G,27G)(24G)(4	49N,45N)	()	
(226,396,18	3G)(19	G,51N)(25G,53G,	46N)	
(22G,26N)()	(45G,4	16G,48G,	,41G)(45	G,19G)	
(23G,35G,4:	1G)(42	G)(26G,	29G,41N)	(41G,240	3)
Opponent: (4	46N,49	G,39G,2	3G)(21G)	(40G,24I	G)
(46N,33G)(39G)(3	9G,23G,	22G,37G,	40G)	
(31G,23G)(51N,45	N)(31G,	36G)(410	G)	

[29G,32G,49G][24G][][25G,34G][27G][19G]

2009 FINAL REGULAR-SEASON STATISTICS (Won 9, Lost 7)

SCH	EU	ILE		
Date	W-L	Score	Opponent	Attendance
9/10	W	13-10/0T	Tennessee	65,110
9/20	L	17-14	at Chicago	62,231
9/27	L	23-20	at Cincinnat	i 64,538
10/4	W	38-28	San Diego	64,045
10/11	W	28-20	at Detroit	59,333
10/18	W	27-14	Cleveland	64,398
10/25	W	27-17	Minnesota	65,597
11/9	W	28-10	at Denver	76,716
11/15	L	18-12	Cincinnati	65,392
11/22	L	27-24/0T	at Kansas C	ity 70,26:
11/29	L	20-17/0T	at Baltimore	71,314
12/6	L	27-24	Oakland	61,820
12/10	L	13-6	at Cleveland	69,009
12/20	W	37-36	Green Bay	57,452
12/27	W	23-20	Baltimore	64,068
1/3	W	30-24	at Miami	70,102
TEA	M S	TATIST.	ICS	
			Pittsburgh	Opponent
Total Fi	st Dov	vns	331	274
Rushin	g		96	70
Passing	3		210	186
Penalty	l		25	18
3rd Dov	vn: Ma	de/Att	80/203	96/227
2 1 5	_			

	Pittsburgh	Opponent
Total First Downs	331	274
Rushing	96	70
Passing	210	186
Penalty	25	18
3rd Down: Made/Att	80/203	96/227
3rd Down Pct.	39.4%	42.3%
4th Down: Made/Att	8/12	7/10
4th Down Pct.	66.7%	70.0%
Possession Avg.	32:13	27:47
Total Net Yards	5941	4885
Avg. Per Game	371.3	305.3
Total Plays	1014	967
Avg. Per Play	5.9	5.1
Net Yards Rushing	1793	1438
Avg. Per Game	112.1	89.9
Total Rushes	428	372
Net Yards Passing	4148	3447
Avg. Per Game	259.3	215.4
Sacked/Yards Lost	50/348	47/314
Gross Yards	4496	3761
Attempts/Completions	536/351	548/319
Completion Pct.	65.5%	58.2%
Had Intercepted	14	12
Punts/Average	72/42.7	86/42.8
Net Punting Avg.	37.1	37.8
Penalties/Yards	85/769	102/903
Fumbles/Ball Lost	21/11	21/10
Touchdowns	41	37
Rushing	10	7
Passing	28	22
Returns	3	8

SCORE B	Y PER	IOD					
	Q1	Q2	Q3	Q4	OT	Pts	
Steelers	81	126	61	97	3	368	
Opponents	52	75	56	135	6	324	

PASSING									
	Att	Cmp	Yds	Cmp%	TD	Int	Long	Sack/Lost	Rating
Roethlisberger	506	337	4328	66.6%	26	12	60t	50/348	100.5
Dixon	26	12	145	46.2%	1	1	33t	0/0	60.6
Batch	2	1	17	50.0%	0	0	17	0/0	79.2
Moore	1	1	6	100.0%	1	0	6t	0/0	131.3
Holmes	1	0	0	0.0%	0	1	0	0/0	0.0
Steelers	536	351	4496	65.5%	28	14	60t	50/348	98.1
Opponents	548	319	3761	58.2%	22	12	83t	47/314	83.5

	TD	Ru	Pa	Rt	PAT	FG	2Pt	Pts
Reed	0	0	0	0	41/41	27/31	0	122
Mendenhall	8	7	1	0	0/0	0/0	0	48
Miller	6	0	6	0	0/0	0/0	0	36
Wallace	6	0	6	0	0/0	0/0	0	36
Ward	6	0	6	0	0/0	0/0	0	36
Holmes	5	0	5	0	0/0	0/0	0	30
Moore	2	0	2	0	0/0	0/0	0	12
Roethlisberger	2	2	0	0	0/0	0/0	0	12
Carter	1	0	0	1	0/0	0/0	0	6
Dixon	1	1	0	0	0/0	0/0	0	Е
Fox	1	0	0	1	0/0	0/0	0	Е
Parker	1	0	1	0	0/0	0/0	0	Е
Spaeth	1	0	1	0	0/0	0/0	0	Е
Woodley	1	0	0	1	0/0	0/0	0	е
Steelers	41	10	28	3	41/41	27/31	0	368
Opponents	37	7	22	8	32/32	22/29	2	324
Sacks: Wood	lley	13.	5, Ha	rris	on 10.0), Timm	ons	7.0,
Keisel 3.0, Farrior 3.0, Hampton 2.5, Smith 2.0,								
Carter 1.0, Gay 1.0, Hood 1.0, Kirschke 1.0, Taylor								
1.0 Steelers: 46.0, Opponents: 50.0								

RUSHING	;				
	No.	Yds	Avg	Long	TD
Mendenhall	242	1108	4.6	60	7
Parker	98	389	4.0	34	0
Moore	35	118	3.4	15	0
Roethlisberger	40	82	2.1	15	2
Wallace	5	48	9.6	21	0
Dixon	3	27	9.0	24t	1
Davis	2	15	7.5	14	0
Holmes	3	6	2.0	7	0
Steelers	428	1793	4.2	60	10
Opponents	372	1438	3.9	37	7
RECEIVI	VG				
	No.	Yds	Avg	Long	TD
Mand	OF	1167	122	E4	c

RECEIVI	NG				
	No.	Yds	Avg	Long	TD
Ward	95	1167	12.3	54	6
Holmes	79	1248	15.8	57	5
Miller	76	789	10.4	41	6
Wallace	39	756	19.4	60t	6
Mendenhall	25	261	10.4	26	1
Moore	21	153	7.3	19t	2
Parker	6	64	10.7	27t	1
Spaeth	5	25	5.0	9	1
Johnson	2	9	4.5	5	0
Grisham	1	14	14.0	14	0
Sweed	1	5	5.0	5	0
Logan	1	5	5.0	5	0
Steelers	351	4496	12.8	60t	28
Opponents	319	3761	11.8	83t	22

INTERCEPTIONS								
	No.	Yds	Avg	Long	TD			
Polamalu	3	17	5.7	16	0			
Clark	3	0	0.0	0	0			
Carter	2	53	26.5	48t	1			
Farrior	1	18	18.0	18	0			
Fox	1	82	82.0	82t	1			
Taylor	1	20	20.0	20	0			
Townsend	1	-1	-1.0	-1	0			
Steelers	12	189	15.8	82t	2			
Opponents	14	398	28.4	94	2			
DUNTTN								

r Sitt Into								
	No.	Yds	Avg	Net	TB	In	Lg	В
Sepulveda	72	3074	42.7	37.1	4	29	60	0
Steelers	72	3074	42.7	37.1	4	29	60	0
Opponents	86	3684	42.8	37.8	7	28	63	0
				37.8	,	28	63	
PUNT	:14	111:11	IS					

PONT RETORNS					
Ret	FC	Yds	Avg	Long	TD
30	15	280	9.3	25	0
3	9	3	1.0	2	0
2	1	6	3.0	3	0
1	0	1	1.0	1	0
36	25	290	8.1	25	0
33	18	325	9.8	55	0
	Ret 30 3 2 1 36	Ret FC 30 15 3 9 2 1 1 0 36 25	Ret FC Yds 30 15 280 3 9 3 2 1 6 1 0 1 36 25 290	Ret FC Yds Avg 30 15 280 9.3 3 9 3 1.0 2 1 6 3.0 1 0 1 1.0 36 25 290 8.1	Ret FC Yds Avg Long 30 15 280 9.3 25 3 9 3 1.0 2 2 1 6 3.0 3 3 9 1 1 1 4 1 6 1 1 1 3 2 2 2 2 2

KICKOFF RETURNS					
	No.	Yds	Avg	Long	TD
Logan	55	1466	26.7	83	0
Moore	4	44	11.0	13	0
Burnett	3	23	7.7	13	0
Wallace	1	26	26.0	26	0
Davis	1	13	13.0	13	0
Mendenhall	1	8	8.0	8	0
Spaeth	1	1	1.0	1	0
Steelers	66	1581	24.0	83	0
Opponents	74	1795	24.3	98t	4

LIELD	-1-/-1				
	1-19	20-29	30-39	40-49	50+
Reed	1/1	7/7	15/16	4/5	0/2
Steelers	1/1	7/7	15/16	4/5	0/2
Opponents	1/1	9/9	4/7	8/9	0/3
Reed:(326,3	3G)(3	8N,43N)	(19G,24	G,52N)(4	6G)
()(32G,39G)	(39G,2	27G)()(2	8G,33G,3	5G,34G)	
(36G)(44G)	(33G,5	3N)(27G	,42G)(3	7G,34G,43	3G)
(266,396,38	3G)(22	G,21G,3	3G)		
Opponents:	(37N,3	1B,45G)	(44G)		
(34G,52N)()	(46G,4	16G,49N)()(18G)	(40G)	
(51N,23G,3	2G,32G	,43G)(2	7G,22G)(24G,56N	,29G)
[48G,43G][2	29G,29	G)(34N)	(27G,350	G)(25G)	

[•] Team Record

2008 FINAL REGULAR-SEASON STATISTICS (Won 12, Lost 4)

SCH	EN	JLE		
Date	W-L	Score	Opponent	Attendance
9/7	W	38-17	Houston	64,001
9/14	W	10-6	at Cleveland	73,048
9/21	L	15-6	at Philadelphia	69,144
9/29	W	23-20/0T	Baltimore	64,038
10/5	W	26-21	at Jacksonville	65,908
10/19	W	38-10	at Cincinnati	65,860
10/26	L	21-14	N.Y. Giants	64,991
11/3	W	23-6	at Washington	90,512
11/9	L	24-20	Indianapolis	64,043
11/16	W	11-10	San Diego	62,051
11/20	W	27-10	Cincinnati	59,854
11/30	W	33-10	at New England	68,756
12/7	W	20-13	Dallas	60,594
12/14	W	13-9	at Baltimore	71,502
12/21	L	31-14	at Tennessee	69,143
12/28	W	31-0	Cleveland	63,553

	Pittsburgh	Opponent
Total First Downs	290	240
Rushing	93	73
Passing	179	149
Penaltu	18	18
3rd Down: Made/Att	92/224	71/226
3rd Down Pct	41.1%	31.4%
4th Down: Made/Att	3/12	10/21
4th Down Pct	25.0%	47.6%
Possession Avg.	31:29	28:31
Total Net Yards	4991	3795
Avg. Per Game	311.9	237.2
Total Plays	1015	974
Avg. Per Play	4.9	3.9
Net Yards Rushing	1690	1284
Avg. Per Game	105.6	80.3
Total Rushes	460	390
Net Yards Passing	3301	2511
Avg. Per Game	206.3	156.9
Sacked/Yards Lost	49/306	51/350
Gross Yards	3607	2861
Attempts/Completions	506/303	533/301
Completion Pct.	59.9%	56.5%
Had Intercepted	15	20
Punts/Average	78/39.8	91/42.5
Net Punting Avg.	35.6	38.5
Penalties/Yards	95/812	91/801
Fumbles/Ball Lost	28/10	22/9
Touchdowns	38	21
Rushing	16	7
Passing	19	12
Returns	3	2

SCORE B	Y PER	T(O)D				
	Q1	Q2	Q3	Q4	OT	Pts
Steelers	47	106	87	104	3	347
Opponents	54	65	29	75	0	223

PASSING									
	Att	Cmp	Yds	Cmp%	TD	Int	Long	Sack/Lost	Rating
Roethlisberger	469	281	3301	59.9%	17	15	65t	46/284	80.1
Leftwich	36	21	303	58.3%	2	0	50	3/22	104.3
Dixon	1	1	3	100.0%	0	0	3	0/0	79.2
Steelers	506	303	3607	59.9%	19	15	65t	49/306	81.8
Opponents	533	301	2861	56.5%	12	20	65t	51/350	63.4

Opponents			533		301	28	61	56
SCORI	NG	;						
	TD	Ru	Pa	Rt	PAT	FG	2Pt	Pts
Reed	0	0	0	0	36/37	27/31	0	117
Ward	7	0	7	0	0/0	0/0	0	42
Moore	6	5	1	0	0/0	0/0	0	36
Holmes	5	0	5	0	0/0	0/0	0	30
Parker	5	5	0	0	0/0	0/0	0	30
Russell	3	3	0	0	0/0	0/0	0	18
Washington	3	0	3	0	0/0	0/0	0	18
Miller	3	0	3	0	0/0	0/0	0	18
Roethlisberge	r 2	2	0	0	0/0	0/0	0	12
Carter	1	0	0	1	0/0	0/0	0	6
Leftwich	1	1	0	0	0/0	0/0	0	6
Woodley	1	0	0	1	0/0	0/0	0	6
Townsend	1	0	0	1	0/0	0/0	0	6
J.Harrison	0	0	0	0	0/0	0/0	0	2
Steelers	38	16	19	3	36/37	27/31	0	347
Opponents	21	7	12	2	21/21	24/27	0	223
Sacks: J. Ha	rris	on 16	6.0	, W	oodley	11.5, A	a. Sn	nith
5.5, Timmor	ıs 5.	0, Fa	rrio	3.5	, Kirscl	nke 2.0	, Foo	te
1.5, Eason 1	L.5, I	Keise	el 1.0), H	amptor	1.0, Fr	azie	r 1.0,
McFadden 1	.0, I	loke	0.5					
Steelers: 51	0, 1	Орро	nen	ts:	49.0			

Steelers: 51.0, Opponents: 49.0
2-Pt. Conversions: Steelers 0-1, Opponents: 0-0

RUSHING					
	No.	Yds	Avg	Long	TD
Parker	210	791	3.8	34t	5
Moore	140	588	4.2	32t	5
Roethlisberger	34	101	3.0	17	2
Russell	28	77	2.8	15	3
Mendenhall	19	58	3.1	12	0
C. Davis	12	35	2.9	11	0
Washington	5	18	3.6	8	0
Holmes	2	9	4.5	10	0
Leftwich	4	7	1.8	8t	1
Davenport	2	5	2.5	3	0
Ward	1	4	4.0	4	0
Berger	1	0	0.0	0	0
Dixon	2	-3	-1.5	-1	0
Steelers	460	1690	3.7	34t	16
Opponents	390	1284	3.3	41	7
RECETVII	V.G				

• •					
RECEIVI	VG				
	No.	Yds	Avg	Long	TD
Ward	81	1043	12.9	49	7
Holmes	55	821	14.9	48	5
Miller	48	514	10.7	22	3
Washington	40	631	15.8	65t	3
Moore	40	320	8.0	25	1
Spaeth	17	136	8.0	13	0
Sweed	6	64	10.7	17	0
C. Davis	5	27	5.4	14	0
McHugh	3	24	8.0	15	0
Parker	3	13	4.3	5	0
Mendenhall	2	17	8.5	11	0
Baker	1	6	6.0	6	0
Russell	1	-2	-2.0	-2	0
Roethlisberger	1	-7	-7.0	-7	0
Steelers	303	3607	11.9	65t	19
Onnonents	301	2861	9.5	65t	12

INTERCE	PTIO	NS			
	No.	Yds	Avg	Long	TD
Polamalu	7	59	8.4	23	0
Carter	3	64	21.3	32t	1
Townsend	2	27	13.5	25t	1
McFadden	2	0	0.0	0	0
Timmons	1	89	89.0	89	0
J. Harrison	1	33	33.0	33	0
Gay	1	12	12.0	12	0
Woodley	1	6	6.0	6	0
Clark	1	0	0.0	0	0
Taylor	1	0	0.0	0	0
Steelers	20	290	14.5	89	2
Opponents	15	234	15.6	83t	2
PUNTING	;				

	No.	Yds	Avg	Net	ТВ	In	Lg	В
Berger	66	2728	41.3	36.4	4	19	61	0
Ernster	12	379	31.6	31.3	0	4	43	0
Steelers	78	3107	39.8	35.6	4	23	61	0
Opponents	90	3868	42.5	38.5	6	28	64	1

24					
34	7	226	6.6	35	0
6	12	21	3.5	12	0
1	0	0	0.0	0	0
41	19	247	6.0	35	0
40	17	247	6.2	46	0
	1	1 0 41 19	1 0 0 41 19 247	1 0 0 0.0 41 19 247 6.0	1 0 0 0.0 0 41 19 247 6.0 35

	No.	Yds	Avg	Long	TD
Russell	16	371	23.2	43	0
Davenport	10	217	21.7	27	0
Moore	10	185	18.5	24	0
Mendenhall	6	115	19.2	27	0
C. Davis	6	106	17.7	24	0
Carter	1	16	16.0	16	0
Spaeth	1	3	3.0	3	0
Steelers	50	1013	20.3	43	0
Opponents	71	1357	19.1	40	0

FILLD	-1-/-1				
	1-19	20-29	30-39	40-49	50+
Reed	1/1	9/9	8/9	8/10	1/2
Steelers	1/1	9/9	8/9	8/10	1/2
Opponents	0/0	11/12	9/9	4/5	0/1
Reed- [446]	(486)(376 536	1 (496 19	G 46G)	

[386,236][216][356][426,246][51N,216,416,326] [376,386][206,256,206,40N,456][45N,246,416] [316,306][33N][226]

Opponents: (34G)(31G,38G)(31G,31G) (33G,20G)()(26G)(26G,35G,25G,24G)(44G,43G) (36G)(42N,22G)(26G)(29G,27N)(44G,33G) (28G,26G,28G)(42G)(53N)

FOOTBALL STAFF

2007 FINAL REGULAR-SEASON STATISTICS (Won 10, Lost 6)

SCH				
Date	W-L	000.0	Opponent	Attendance
9/9	W	34-7	at Cleveland	73,089
9/16	W	26-3	Buffalo	64,307
9/23	W	37-16	San Francisco	64,313
9/30	L	21-14	at Arizona	64,844
10/7	W	21-0	Seattle	64,478
10/21	L	31-28	at Denver	77,038
10/28	W	24-13	at Cincinnati	66,188
11/5	W	38-7	Baltimore	63,457
11/11	W	31-28	Cleveland	64,781
11/18	L	19-16/0T	at N.Y. Jets	77,659
11/26	W	3-0	Miami	57,704
12/2	W	24-10	Cincinnati	58,842
12/9	L	34-13	at New England	68,756
12/16	L	29-22	Jacksonville	58,793
12/20	W	41-24	at St. Louis	65,705
12/30	L	27-21	at Baltimore	71,353
TEA	M S	TATIS	TICS	
			Pittsburgh	Opponent
Total Fi	st Do	wns	298	249
Rushin	g		108	74
Passing	3		179	158
Penalty			11	17
3rd Dov	vn: Ma	ade/Att	103/220	87/215
3rd Dov	vn Pct		46.8%	40.5%
4th Dov	vn: Ma	ade/Att	7/13	6/19

	Pittsburgh	Opponent
Total First Downs	298	249
Rushing	108	74
Passing	179	158
Penalty	11	17
3rd Down: Made/Att	103/220	87/215
3rd Down Pct.	46.8%	40.5%
4th Down: Made/Att	7/13	6/19
4th Down Pct.	53.8%	31.6%
Possession Avg.	33:18	26:42
Total Net Yards	5239	4262
Avg. Per Game	327.4	266.4
Total Plays	1000	933
Avg. Per Play	5.2	4.6
Net Yards Rushing	2168	1438
Avg. Per Game	135.5	89.9
Total Rushes	511	361
Net Yards Passing	3071	2824
Avg. Per Game	191.9	176.5
Sacked/Yards Lost	47/347	36/243
Gross Yards	3418	3067
Attempts/Completions	442/282	536/292
Completion Pct.	63.8%	54.5%
Had Intercepted	14	11
Punts/Average	68/42.4	82/43.0
Net Punting Avg.	37.9	38.6
Penalties/Yards	80/651	73/556
Fumbles/Ball Lost	21/8	30/14
Touchdowns	46	31
Rushing	9	6
Passing	34	22
Returns	3	3
SCORE BY PER	IOD	

Q1 Q2 Q3 Q4 OT

Opponents

75 129

68 121

70 51

0 393

3 269

SCORI	ΝŒ							
	TD	Ru	Pa	Rt	PAT	FG	2Pt	Pts
Reed	0	0	0	0	44/44	23/25	0	113
Holmes	8	0	8	0	0/0	0/0	1	50
Ward	7	0	7	0	0/0	0/0	1	44
Davenport	7	5	2	0	0/0	0/0	0	42
Miller	7	0	7	0	0/0	0/0	0	47
Washington	5	0	5	0	0/0	0/0	0	30
Spaeth	3	0	3	0	0/0	0/0	0	18
Parker	2	2	0	0	0/0	0/0	0	17
Roethlisberge	r 2	2	0	0	0/0	0/0	0	17
Taylor	1	0	0	1	0/0	0/0	0	
Wilson	1	0	1	0	0/0	0/0	0	
Rossum	1	0	0	1	0/0	0/0	0	
Tuman	1	0	1	0	0/0	0/0	0	
McFadden	1	0	0	1	0/0	0/0	0	
Steelers	46	9	34	3	44/44	23/25	2	393
Opponents	31	6	22	3	29/30	18/22	0	269
Sacks: J. Ha	rris	on 8.	5, Fa	arrio	r 6.5, V	/oodle	4.0	,
Haggans 4.0), Fo	ote 3	3.0,	۹a. S	mith 2	.5, Kirs	chke	2.0
Keisel 2.0, 0	lark	1.0,	Tay	lor 1	.0, Har	npton ().5, H	loke
0.5, Carter C	1.5 S	teele	ers:	36.0), Орро	nents:	47.0	

No. Yds Avg Long TC	RUSHING	RUSHING						
Davenport 107 499 4.7 45 5 Roethlisberger 35 204 5.8 30t 2 Davis 17 68 4.0 12 0 Wilson 2 37 18.5 37 0 Russell 7 21 3.0 8 0 Holmes 5 17 3.4 11 0 Ward 3 11 3.7 7 0 Kreider 1 2 2.0 2 0 Washington 1 0 0.0 0 0 0 Batch 12 -7 -0.6 0 0 0 0 Steelers 511 2168 4.2 45 5 0 Opponents 361 1438 4.0 38 6		No.	Yds	Avg	Long	TE		
Roethilsberger 35 204 5.8 30t 2 Davis 17 68 4.0 12 0 Wilson 2 37 18.5 37 0 Russell 7 21 3.0 8 0 Holmes 5 17 3.4 11 0 Ward 3 11 3.7 7 0 Kreider 1 2 2.0 2 0 Washington 1 0 0 0 0 Batch 12 -7 -0.6 0 0 Steelers 511 2168 4.2 45 5 Opponents 361 1438 4.0 38 6	Parker	321	1316	4.1	32	2		
Davis 17 68 4.0 12 C Wilson 2 37 18.5 37 C Russell 7 21 3.0 8 C Holmes 5 17 3.4 11 1 C Ward 3 11 3.7 7 C C Kreider 1 2 2.0 2 C Washington 1 0 0.0 0 0 C C S Steelers 511 2168 4.2 45 S C Opponents 361 1438 4.0 38 E C	Davenport	107	499	4.7	45	5		
Wilson 2 37 18.5 37 C Russell 7 21 3.0 8 C Holmes 5 17 3.4 11 C Ward 3 11 3.7 7 C Kreider 1 2 2.0 2 C Washington 1 0 0.0 0 C Batch 12 -7 -0.6 0 C Steelers 511 2168 4.2 45 S Opponents 361 1438 4.0 38 6	Roethlisberger	35	204	5.8	30t	2		
Russell 7 21 3.0 8 C Holmes 5 17 3.4 11 C Ward 3 11 3.7 7 C Kreider 1 2 2.0 2 C Washington 1 0 0.0 0 0 0 Batch 12 -7 -0.6 0 0 C Steelers 511 2168 4.2 45 5 Opponents 361 1438 4.0 38 6	Davis	17	68	4.0	12	(
Holmes 5 17 3.4 11 0 Ward 3 11 3.7 7 0 Kreider 1 2 2.0 2 0 Washington 1 0 0.0 0 0 Batch 12 -7 0.6 0 0 Steelers 511 2168 4.2 45 9 Opponents 361 1438 4.0 38	Wilson	2	37	18.5	37	C		
Ward 3 11 3.7 7 C Kreider 1 2 2.0 2 C Washington 1 0 0.0 0 C Batch 12 -7 -0.6 0 C Steelers 511 2168 4.2 45 S G Opponents 361 1438 4.0 38 6	Russell	7	21	3.0	8	(
Kreider 1 2 2.0 2 C Washington 1 0 0.0 0 0 Batch 12 -7 -0.6 0 0 Steelers 511 2168 4.2 45 5 Opponents 361 1438 4.0 38 6	Holmes	5	17	3.4	11	C		
Washington 1 0 0.0 0 0 Batch 12 -7 -0.6 0 0 Steelers 511 2168 4.2 45 5 Opponents 361 1438 4.0 38 6	Ward	3	11	3.7	7	(
Batch 12 -7 -0.6 0 0 Steelers 511 2168 4.2 45 9 Opponents 361 1438 4.0 38 8	Kreider	1	2	2.0	2	C		
Steelers 511 2168 4.2 45 9 Opponents 361 1438 4.0 38 6	Washington	1	0	0.0	0	(
Opponents 361 1438 4.0 38 6	Batch	12	-7	-0.6	0	(
	Steelers	511	2168	4.2	45	9		
DESERVICE	Opponents	361	1438	4.0	38	E		
THE RESERVE THE PROPERTY OF TH	RECEIVI	VG						

2-Pt. Conversions: Steelers 2-2, Opponents: 0-1

RECEIVI	RECEIVING								
	No.	Yds	Avg	Long	TD				
Ward	71	732	10.3	25	7				
Holmes	52	942	18.1	83	8				
Miller	47	566	12.0	29	7				
Washington	29	450	15.5	40	5				
Parker	23	164	7.1	22	0				
Wilson	18	207	11.5	18	1				
Davenport	18	184	10.2	32t	2				
Davis	12	49	4.1	10	0				
Spaeth	5	34	6.8	13t	3				
Reid	4	54	13.5	25	0				
Kreider	1	15	15.0	15	0				
Haynes	1	12	12.0	12	0				
Tuman	1	9	9.0	9t	1				
Steelers	282	3418	12.1	83	34				
Opponents	292	3067	10.5	63t	22				

INTERCEPTIONS								
	No.	Yds	Avg	Long	TD			
Taylor	3	56	18.7	51t	1			
An. Smith	2	50	25.0	50	0			
Townsend	2	44	22.0	23	C			
McFadden	1	50	50.0	50t	1			
Harrison	1	20	20.0	20	C			
Foote	1	14	14.0	14	0			
Farrior	1	0	0.0	0	C			
Steelers	11	234	21.3	51t	2			
Opponents	14	110	7.9	29	0			

PUNT.	PUNTING							
	No.	Yds	Avg	Net	TB	In	Lg	В
Sepulveda	68	2880	42.4	37.9	2	28	59	0
Steelers	68	2880	42.4	37.9	2	28	59	0
Opponents	82	3525	43.0	38.6	6	25	66	0

PUNI KETUKNS							
	Ret	FC	Yds	Avg	Long	TD	
Rossum	36	8	232	6.4	49	0	
Wilson	2	1	6	3.0	6	0	
Gay	1	0	0	0.0	0	0	
Steelers	39	9	238	6.1	49	0	
Opponents	31	14	266	8.6	73t	1	

KICKOFF RETURNS							
	No.	Yds	Avg	Long	TD		
Rossum	38	885	23.3	98t	1		
Davenport	7	123	17.6	29	0		
Reid	6	127	21.2	30	0		
Eason	1	10	10.0	10	0		
Steelers	52	1145	22.0	98t	1		
Opponents	73	1647	22.6	100t	1		

FIELD GOALS									
	1-19	20-29	30-39	40-49	50				
Reed	0/0	9/9	10/10	4/5	0/				
Steelers	0/0	9/9	10/10	4/5	0/				
Opponents	1/1	8/8	5/5	2/4	2/				
Reed: (266, (366,496,3! (376,336,48 (216,296)	5G)(65 3G)(44	N)(40G) N,24G)((22G)(28 21G)(23	, 8G,35G,30 G,44G)					
Opponents: (31G,20G)(9 (48N,42G,29	52N)(2	5G,19G,	28G,38G	(43N,24					
• Team Rec	ord								

PASSING									
	Att	Cmp	Yds	Cmp%	TD	Int	Long	Sack/Lost	Rating
Roethlisberger	404	264	3154	65.3%	•32	11	83	47/347	•104.1
Batch	36	17	232	47.2%	2	3	59t	0/0	52.1
Sepulveda	1	1	32	100.0%	0	0	32	0/0	118.8
Parker	1	0	0	0.0%	0	0	0	0/0	39.6
Wilson	0	0	0	0.0%	0	0	0	0/0	0.0
Steelers	442	282	3418	63.8%	34	14	83	47/347	99.9
Opponents	536	292	3067	54.5%	22	11	63t	36/243	76.5

2006 FINAL REGULAR-SEASON STATISTICS (Won 8, Lost 8)

SCORING

SCHEDULE									
Date	W-L	Score	Opponent	Attendance					
9/7	W	28-17	Miami	64,927					
9/18	L	9-0	at Jacksonville	67,164					
9/24	L	28-20	Cincinnati	64,922					
10/8	L	23-13	at San Diego	67,837					
10/15	W	45-7	Kansas City	64,727					
10/22	L	41-38/0T	at Atlanta	71,151					
10/29	L	20-13	at Oakland	62,385					
11/5	L	31-20	Denver	64,661					
11/12	W	38-31	New Orleans	61,911					
11/19	W	24-20	at Cleveland	73,296					
11/26	L	27-0	at Baltimore	70,946					
12/3	W	20-3	Tampa Bay	59,843					
12/7	W	27-7	Cleveland	55,246					
12/17	W	37-3	at Carolina	73,798					
12/24	L	31-7	Baltimore	63,224					
12/31	W	23-17/0T	at Cincinnati	66,049					

TEAM STATISTICS

	TD	Ru	Pa	Rt	PAT	FG	2Pt	Pts
Reed	0	0	0	0	41/41	20/27	0	101
Parker	16	13	3	0	0/0	0/0	0	96
Ward	6	0	6	0	0/0	0/0	0	36
Miller	5	0	5	0	0/0	0/0	0	30
Washington	4	0	4	0	0/0	0/0	0	24
Holmes	3	0	2	1	0/0	0/0	0	18
Davenport	2	1	1	0	0/0	0/0	0	12
Roethlisberge	r 2	2	0	0	0/0	0/0	0	12
Porter	1	0	0	1	0/0	0/0	0	6
Tuman	1	0	1	0	0/0	0/0	0	6
Wallace	1	0	0	1	0/0	0/0	0	6
Wilson	1	0	1	0	0/0	0/0	0	6
Steelers	42	16	23	3	41/41	20/27	0	353
Opponents	36	9	21	6	36/36	21/27	0	315
Sacks: Porter 7.0, Haggans 6.0, Keisel 5.5, Aa.								
Smith 4.5, Farrior 4.0, Foote 4.0, Carter 2.0,								
Kirschke 2.0. Townsend 2.0. Brown 1.0.								

Rating

75.4 3/13 121.0

80.2

78.3

Sack/Lost

46/280

49/293

39/226

0/0 118.8

Polamalu 1.0 Steelers: 39.0, Opponents: 49.0 2-Pt. Conversions: Steelers 0-0, Opponents: 0-0

	Pittsburgh	Opponent
Total First Downs	327	269
Rushing	100	72
Passing	201	176
Penalty	26	21
3rd Down: Made/Att	93/217	86/219
3rd Down Pct.	42.9	39.3
4th Down: Made/Att	10/21	6/12
4th Down Pct.	47.6	50.0
Possession Avg.	31:13	28:47
Total Net Yards	5725	4805
Avg. Per Game	357.8	300.3
Total Plays	1041	976
Avg. Per Play	5.5	4.9
Net Yards Rushing	1992	1412
Avg. Per Game	124.5	88.3
Total Rushes	469	408
Net Yards Passing	3733	3393
Avg. Per Game	233.3	212.1
Sacked/Yards Lost	49/293	39/226
Gross Yards	4026	3619
Att./Completions	523/312	529/319
Completion Pct.	59.7	60.3
Had Intercepted	23	20
Punts/Average	65/41.3	86/43.8
Net Punting Avg.	65/36.7	86/38.0
Penalties/Yards	69/611	104/862
Fumbles/Ball Lost	27/14	16/9
Touchdowns	42	36
Rushing	16	9
Passing	23	21

01 02 03 04 0T Pts

66 107 58 116 6 353

312 4026

319 3619

SCORE BY PERIOD

523

529

Steelers

Opponents

RUSHING									
	No.	Yds	Avg	Long	TD				
Parker	337	1494	4.4	76	13				
Davenport	60	221	3.7	48	1				
Roethlisberger	32	98	3.1	20	2				
Haynes	15	78	5.2	13	0				
Ward	2	30	15.0	21	0				
Kuhn	2	18	9.0	16	0				
Batch	13	15	1.2	12	0				
Wilson	2	14	7.0	14	0				
Holmes	1	13	13.0	13	0				
Washington	3	8	2.7	8	0				
Kreider	1	5	5.0	5	0				
McFadden	1	-2	-2.0	-2	0				
Steelers	469	1992	4.2	76	16				
Opponents	408	1412	3.5	72t	9				
RECEIVI	VG								

RECEIVING									
	No.	Yds	Avg	Long	TD				
Ward	74	975	13.2	70t	6				
Holmes	49	824	16.8	67t	2				
Wilson	37	504	13.6	38t	1				
Washington	35	624	17.8	49t	4				
Miller	34	393	11.6	87t	5				
Parker	31	222	7.2	25t	3				
Haynes	18	95	5.3	16	0				
Davenport	15	193	12.9	32	1				
Kreider	8	62	7.8	15	0				
Tuman	7	73	10.4	21	1				
Morey	2	29	14.5	15	0				
Young	1	17	17.0	17	0				
Kuhn	1	15	15.0	15	0				
Steelers	312	4026	12.9	87t	23				
Opponents	319	3619	11.3	66t	21				

INTERCEPTIONS									
	No.	Yds	Avg	Long	TD				
Polamalu	3	51	17.0	49	0				
McFadden	3	39	13.0	39	0				
Porter	2	49	24.5	42t	1				
An. Smith	2	40	20.0	20	0				
Taylor	2	34	17.0	34	0				
Townsend	2	6	3.0	6	0				
Wallace	1	30	30.0	30t	1				
Kriewaldt	1	12	12.0	12	0				
Foote	1	11	11.0	11	0				
Farrior	1	1	1.0	1	0				
Haggans	1	0	0.0	0	0				
Clark	1	-1	-1.0	-1	0				
Steelers	20	272	13.6	49	2				
Opponents	23	441	19.2	100t	3				

PUNTING									
	No.	Yds	Avg	Net	TB	In	Lg	В	
Gardocki	65	2687	41.3	36.7	4	11	56	0	
Steelers	65	2687	41.3	36.7	4	11	56	0	
Opponents	86	3769	43.8	38.0	11	31	67	1	

PUNT RETURNS									
	Ret	FC	Yds	Avg	Long	TD			
Holmes	26	21	264	10.2	65t	1			
Colclough	4	0	6	1.5	3	0			
Wilson	2	1	4	2.0	3	0			
Reid	1	0	11	11.0	11	0			
Taylor	1	0	0	0.0	0	0			
Steelers	34	22	285	8.4	65t	1			
Opponents	38	10	219	5.8	47	0			

KICKOFF RETURNS									
	No.	Yds	Avg	Long	TD				
Davenport	21	448	21.3	40	0				
Holmes	18	436	24.2	42	0				
Morey	8	202	25.3	76	0				
Taylor	4	72	18.0	23	0				
Colclough	1	26	26.0	26	0				
Kirschke	1	0	0.0	0	0				
Reid	1	19	19.0	19	0				
Wilson	1	11	11.0	11	0				
Steelers	55	1214	22.1	76	0				
Opponents	70	1570	22.4	92t	1				

Kirschke		1	- () (0.0	C)	0		
Reid		1	19	9 19	9.0	19	3	0		
Wilson		1	1:	1 11	1.0	11	L	0		
Steelers		55	121	4 22	2.1	76	5	0		
Opponents	1	70	1570	22	2.4	921	t	1		
FIELD GOALS										
	1-19	20	-29	30-39	9	40-49	9	50+		
Reed	1/1		6/7	8/11	L	4/7	,	1/1		
Steelers	1/1		6/7	8/11	L	4/7	,	1/1		
Onnonents	1/1		8/8	9/11		3/5		0/2		

Reed	1/1	6/7	8/11	4/7	1/1			
Steelers	1/1	6/7	8/11	4/7	1/1			
Opponents	1/1	8/8	9/11	3/5	0/2			
Reed: (44N) (48B, 37G, 36G) (39G, 44G) (32G,								
28N) (28G)	[29G, 3	9G) (40N	1, 46G, 29	9G) (32G				
35N) (43G) (50G, 32N, 39G) (23G, 35B, 28G) (19G,								
45G, 26G) (3	35G)							

Opponents: [266] [316, 326, 426] [286, 336, 22G) (25G, 52N, 32G) (19G, 41G) (32G) (20G, 32N] (44N, 23G, 35G) (37G, 40G) (27G) (40N) [50N, 37G] [26G] [34G, 39N]

• Team Record

Opponents	49	98 6	5 100	3	315			
PASSING								
	Att	Cmp	Y	ds	Cmp%	TD	Int	Long
Roethlisberger	469	280	35	13	59.7	18	23	67t
Batch	53	31	. 49	92	58.5	5	0	87t
Wilson	1	1		21	100.0	0	0	21

59.7 23 23 87t

60.3 21 20 66t

6

2005 FINAL REGULAR-SEASON STATISTICS (Won 11, Lost 5)

Date	W-L	Score	Opponent	Attendance
9/11	W	34-7	Tennessee	62,931
9/18	W	27-7	at Houston	70,742
9/25	L	23-20	New England	64,868
10/10	W	24-22	at San Diego	68,537
10/16	L	23-17/0T	Jacksonville	63,891
10/23	W	27-13	at Cincinnati	66,104
10/31	W	20-19	Baltimore	64,178
11/6	W	20-10	at Green Bay	70,607
11/13	W	34-21	Cleveland	63,491
11/20	L	16-13/0T	at Baltimore	70,601
11/28	L	26-7	at Indianapolis	57,442
12/4	L	38-31	Cincinnati	63,044
12/11	W	21-9	Chicago	61,237
12/18	W	18-3	at Minnesota	64,136
12/24	W	41-0	at Cleveland	73,136
1/1	W	35-21	Detroit	63,794

	Pittsburgh	Opponent
Total First Downs	297	275
Rushing	120	75
Passing	144	179
Penalty	33	21
3rd Down: Made/Att	68/192	92/232
3rd Down Pct.	35.4%	39.7%
4th Down: Made/Att	5/12	6/17
4th Down Pct.	41.7%	35.3%
Possession Avg.	31:16	28:44
Total Net Yards	5149	4544
Avg. Per Game	321.8	284.0
Total Plays	960	998
Avg. Per Play	5.4	4.6
Net Yards Rushing	2223	1376
Avg. Per Game	138.9	86.0
Total Rushes	549	402
Net Yards Passing	2926	3168
Avg. Per Game	182.9	198.0
Sacked/Yards Lost	32/178	47/312
Gross Yards	3104	3480
Attempts/Completions	379/228	549/315
Completion Pct.	60.2%	57.4%
Had Intercepted	14	15
Punts/Average	69/41.7	80/43.3
Net Punting Avg.	34.5	34.7
Penalties/Yards	99/876	120/1031
Fumbles/Ball Lost	22/9	30/15
Touchdowns	45	27
Rushing	21	10
Passing	21	15
Returns	3	2

Q1

Opponents

SCOR	(N[:							
	TD	Ru	Pa	Rt	PAT	FG	2Pt	Pts
Reed	0	0	0	0	45/45	24/29	0	117
Ward	11	0	11	0	0/0	0/0	0	66
Bettis	9	9	0	0	0/0	0/0	0	54
Miller	6	0	6	0	0/0	0/0	0	36
Parker	5	4	1	0	0/0	0/0	0	30
Randle El	3	0	1	2	0/0	0/0	0	18
Roethlisberg	er 3	3	0	0	0/0	0/0	0	18
Haynes	3	3	0	0	0/0	0/0	0	18
Morgan	2	0	2	0	0/0	0/0	0	12
Staley	1	1	0	0	0/0	0/0	0	6
Polamalu	1	0	0	1	0/0	0/0	0	6
Batch	1	1	0	0	0/0	0/0	0	6
Foote	0	0	0	0	0/0	0/0	0	2
Steelers	45	21	21	3	45/45	24/29	0	389
Opponents	27	10	15	2	24/25	24/30	0	258
Sacks: Port	er 10).5, F	lagg	ans	9.0, Vo	n Oelho	offen	3.5,
Polamalu 3	.O, To	wns	end	3.0,	Foote 3	3.0, Kei	sel 3	.0,
Harrison 3.	0, Fa	rrior	2.0,	A.Sn	nith 2.0	, McFa	dden	1.0,
Kirschke 1.	0, Ca	rter :	1.0, I	raz	ier 1.0,	Colclou	ıgh 1	.0,
Steelers: 47.0, Opponents: 32.0								
2-Pt. Conve	ersio	ns: S	iteel	ers	0-0, 0	ponen	ts: 0	1-1
RUSHI	M							
W.F.III	111.							
		No).	Yd	ls Av	g Lo	ng	TD

2-Pt. Conversio	2-Pt. Conversions: Steelers 0-0, Opponents: 0-1								
RUSHING									
	No.	Yds	Avg	Long	TD				
Parker	255	1202	4.7	80t	4				
Bettis	110	368	3.3	39	9				
Haynes	74	274	3.7	20	3				
Staley	38	148	3.9	17	1				
Randle El	12	73	6.1	43	0				
Roethlisberger	31	69	2.2	13	3				
Batch	11	30	2.7	15	1				
Maddox	8	26	3.3	16	0				
Kreider	3	21	7.0	12	0				
Ward	3	10	3.3	7	0				
Herron	3	2	0.7	1	0				
Wilson	1	0	0.0	0	0				
Steelers	549	2223	4.0	80t	21				
Opponents	402	1376	3.4	36	10				
RECEIVI	٧G								
	No.	Yds	Avg	Long	TD				
Ward	69	975	14.1	85t	11				
Miller	39	459	11.8	50	6				
Randle El	35	558	15.9	63t	1				
Wilson	26	451	17.3	46	0				
Parker	18	218	12.1	48	1				
Haynes	11	113	10.3	18	0				
Morgan	9	150	16.7	31t	2				
Kreider	7	43	6.1	9	0				
Staley	6	34	5.7	9	0				
Bettis	4	40	10.0	16	0				
Tuman	3	57	19.0	27	0				
Kranchick	1	6	6.0	6	0				
Steelers	228	3104	13.6	85t	21				
Opponents	315	3480	11.0	80t	15				

INTERCE	INTERCEPTIONS										
	No.	Yds	Avg	Long	TD						
Норе	3	60	20.0	55	0						
Polamalu	2	42	21.0	36	0						
Townsend	2	26	13.0	26	0						
Porter	2	9	4.5	9	0						
Harrison	1	25	25.0	25	0						
Colclough	1	14	14.0	14	0						
Carter	1	3	3.0	3	0						
Smith	1	0	0.0	0	0						
McFadden	1	0	0.0	0	0						
Taylor	1	0	0.0	0	0						
Steelers	15	179	11.9	55	0						
Opponents	14	194	13.9	41t	1						
PUNTING	j										

	No.	Yds	Avg	Net	TB	In	Lg	В
Gardocki	67	2803	41.8	34.7	7	22	65	0
Roethlisberge	r 2	72	36.0	26.0	1	1	39	0
Steelers	69	2875	41.7	34.5	8	23	65	0
Opponents	80	3463	43.3	34.7	11	19	58	0

PUNT RETURNS										
	Ret	FC	Yds	Avg	Long	TD				
Randle El	44	12	448	10.2	81t	2				
Taylor	1	0	19	19.0	19	0				
lwuoma	1	0	3	3.0	3	0				
Harrison	0	1	0	0	0	0				
Steelers	46	13	470	10.2	81t	2				
Opponents	37	12	336	9.1	36	0				

	No.	Yds	Avg	Long	TD
Morgan	23	583	25.3	74	0
Colclough	22	473	21.5	63	0
Taylor	3	59	19.7	24	0
Wilson	3	53	17.7	29	0
Keisel	2	23	11.5	12	0
Randle El	1	16	16.0	16	0
Kreider	1	3	3.0	3	0
Harrison	1	-2	-2.0	-2	0
Steelers	56	1208	21.6	74	0
Opponents	77	1685	21.9	94	0

	- //				
	1-19	20-29	30-39	40-49	50+
Reed	0/0	9/9	9/9	6/9	0/2
Steelers	0/0	9/9	9/9	6/9	0/2
Opponents	0/0	8/8	5/8	11/13	0/1
Reed: [44G,	27G) (37G, 350	G) (33G, 5	2N, 24G)	
(40G) (29G,	46N) (27G, 390	G) (42G, 3	37G) (320	ò,
24G, 51B) (4				G) (41N)	
(23G) (21G,					
Opponents:					
32G, 41G) (2					
49G, 47G), (IG) (29G,	48G,
44G, 28G) (3	30G) (2	29G) (20	G, 32B)		

• Team Record

PASSING									
	Att	Cmp	Yds	Cmp%	TD	Int	Long	Sack/Lost	Rating
Roethlisberger	268	168	2385	62.7%	17	9	85t	23/129	98.6
Maddox	71	34	406	47.9%	2	4	32	8/43	51.7
Batch	36	23	246	63.9%	1	1	43	1/6	81.5
Randle El	3	3	67	100.0%	1	0	51t	0/0	158.3
Gardocki	1	0	0	0.0%	0	0	0	0/0	39.6
Steelers	379	228	3104	60.2%	21	14	85t	32/178	89.4
Opponents	549	315	3480	57.4%	15	15	80t	47/312	74.0

OT

9 258

99 121 103 66 0 389

2004 FINAL REGULAR-SEASON STATISTICS (Won 15,º Lost 1)

SCH	SCHEDULE									
Date	W-L	Score	Opponent	Attendance						
9/12	W	24-21	Oakland	60,147						
9/19	L	30-13	at Baltimore	69,859						
9/26	W	13-3	at Miami	72,225						
10/3	W	28-17	Cincinnati	62,402						
10/10	W	34-23	Cleveland	63,609						
10/17	W	24-20	at Dallas	64,162						
10/31	W	34-20	New England	64,737						
11/7	W	27-3	Philadelphia	64,975						
11/14	W	24-10	at Cleveland	73,703						
11/21	W	19-14	at Cincinnati	65,780						
11/28	W	16-7	Washington	63,707						
12/5	W	17-16	at Jacksonville	76,877						
12/12	W	17-6	N.Y. Jets	63,581						
12/18	W	33-30	at N.Y. Giants	78,836						
12/26	W	20-7	Baltimore	64,227						
1/2	W	29-24	at Buffalo	73,414						

Pittsburgh Opponent Total First Downs 310 248 Rushing 134 79 Passing 147 146 Penalty 29 23 3rd Down Pat. 42.9 32.6 4th Down: Made/Att 7/12 7/13 4th Down: Made/Att 7/12 7/13 4th Down Pct. 58.3 53.8 Possession Avg. 34.00 26.01 Total Net Yards 5184 4134 Avg. Per Game 324.0 258.4 Total Plays 5012 882 Avg. Per Flay 5.1 4.7 Net Yards Rushing 2464 1299 Avg. Per Game 154.0 81.2 Total Rushes 618 357 Net Yards Passing 2720 2835 Avg. Per Game 1700 172.2 Sacked/Yards Lost 36/250 41/225 Gross Yards 2970 3060 Att/Completions 358/228 484/269 <th>TEAM STATIST</th> <th>ICS</th> <th></th>	TEAM STATIST	ICS	
Rushing 134 79 Passing 147 146 Penalty 29 23 3rd Down Made/Att 94/219 63/193 3rd Down Pct. 42.9 32.6 4th Down: Made/Att 7/12 7/13 4th Down Pct. 58.3 53.8 Possession Avg. 34-00 26-01 Total Net Yards 5184 4134 Avg. Per Game 324.0 258.4 Total Plays 1012 882 Avg. Per Game 154.0 81.2 Total Rushes 618 357 Net Yards Rushing 2464 1299 Avg. Per Game 154.0 81.2 Total Rushes 618 357 Net Yards Passing 2720 2835 Avg. Per Game 170.0 177.2 Sacked/Yards Lost 36/250 41/225 Gross Yards 2970 3060 Att./Completions 358/228 484/269 Completion Pct. 63.7		Pittsburgh	Opponent
Passing 147 146 Penalty 29 23 3rd Down Made/Att 94/219 63/193 3rd Down Pct. 42.9 32.6 4th Down Pct. 42.9 32.6 4th Down Pct. 58.3 53.8 Possession Avg. 34.00 26.01 Total Net Yards 51.84 4134 Avg. Per Game 324.0 258.4 Total Plays 101.2 882 Avg. Per Play 5.1 4.7 Net Yards Rushing 2464 1299 Avg. Per Game 154.0 81.2 Total Rushes 618 357 Net Yards Passing 2720 2835 Avg. Per Game 170.0 177.2 Sacked/Yards Lost 36/250 41/225 Gross Yards 2970 3000 Att/Completions 358/228 484/269 Completion Pct. 63.7 55.6 Had Intercepted 13 19 Penalties/Yards <td< td=""><td>Total First Downs</td><td>310</td><td>248</td></td<>	Total First Downs	310	248
Penalty 29 23 3rd Down: Made/Att 94/219 63/193 3rd Down: Made/Att 94/219 63/193 3rd Down Pct. 42.9 32.6 4th Down: Made/Att 7/12 7/13 4th Down Pct. 58.3 53.8 Possession Avg. 34.00 26.01 Total Net Yards Avg. Per Game 324.0 256.4 Total Plays 1012 882 Avg. Per Game 324.0 256.4 Total Plays 1012 882 Avg. Per Game 154.0 81.2 Total Rushes 618 357 Net Yards Passing 2720 2835 Avg. Per Game 170.0 177.2 Sacked/Yards Lost 36/250 41/225 Gross Yards 2970 3060 Att/Completions 358/228 484/269 Completion Pct. 63.7 55.6 Had Intercepted 13 19 Punts/Average 67/43.0 79/42.7 Net Punting Avg. 67/37.4 79/36.3 Penalties/Yards 99/837 104/875 Fumbles/Ball Lost 20/8 28/13 Touchdowns 41 26 Rushing 16 8 Passing 20 144	Rushing	134	79
3rd Down: Made/Att 94/219 63/193 3rd Down: Made/Att 42.9 32.6 4th Down Pct. 42.9 32.6 4th Down: Made/Att 7/12 7/13 4th Down: Made/Att 51.8 4.134 4vg. Per Game 324.0 258.4 Total Plays 1012 882 Avg. Per Play 5.1 4,7 Net Yards Rushing 2464 1299 Avg. Per Game 154.0 81.2 Total Rushes 618 357 Net Yards Passing 2720 2835 Avg. Per Game 170.0 177.2 Sacked/Yards Lost 36/250 41/225 Gross Yards 2970 3060 Att./Completions 358/228 484/269 Completion Pct. 63.7 55.6 Had Intercepted 13 19	Passing	147	146
3rd Down Pct. 42.9 32.6 4th Down: Made/Att 7/12 7/13 4th Down: Made/Att 7/12 7/13 4th Down Pct. 58.3 53.8 Possession Avg. 34.00 26.01 Total Net Yards 5184 41.34 Avg. Per Game 324.0 258.4 Total Plays 5.1 4.7 Net Yards Rushing 2464 1299 Avg. Per Game 154.0 81.2 Total Rushes 618 357 Net Yards Passing 2720 2835 Avg. Per Game 170.0 177.2 Sacked/Yards Lost 367250 41/225 Gross Yards 2970 3060 Att./Completions 358/228 484/269 Completion Pct. 63.7 55.6 Had Intercepted 13 19 Punts/Average 67/32.4 79/36.3 Penalties/Yards 99/837 104/875 Fumbles/Ball Lost 20/8 28/13	Penalty	29	23
4th Down: Made/Att 7/12 7/13 4th Down: Made/Att 7/12 7/13 4th Down Pct. 58.3 53.8 Possession Avg. 34.00 26.01 Total Net Yards 51.84 4134 Avg. Per Game 324.0 258.4 Total Plays 1012 882 Avg. Per Play 5.1 4.7 Net Yards Rushing 2464 1299 Avg. Per Game 154.0 81.2 Total Rushes 618 357 Net Yards Passing 2720 2835 Avg. Per Game 170.0 177.2 Sacked/Yards Lost 36/250 41/225 Gross Yards 2970 3000 Att./Completions 358/228 484/269 Completion Pct. 63.7 55.6 Had Intercepted 13 19 Punts/Average 67/43.0 79/42.7 Net Punting Avg. 67/37.4 79/36.3 Penalties/Yards 99/837 104/875	3rd Down: Made/Att	94/219	63/193
4th Down Pct. 58.3 53.8 Possession Avg. 34.00 26.01 Total Net Yards 5184 4134 Avg. Per Game 324.0 258.4 Total Plays 1012 882 Avg. Per Play 5.1 4.7 Net Yards Rushing 2464 1299 Avg. Per Game 154.0 81.2 Total Rushes 618 357 Net Yards Passing 2720 2835 Avg. Per Game 170.0 172.2 Sacked/Yards Lost 36/250 41/225 Gross Yards 2970 3060 Att./Completions 358/228 484/269 Completion Pct. 63.7 55.6 Had Intercepted 13 19 Punts/Average 67/32.4 79/36.3 Penalties/Yards 99/837 104/875 Fumbles/Ball Lost 20/8 28/13 Touchdowns 41 26 Rushing 16 8 Passing <t< td=""><td>3rd Down Pct.</td><td>42.9</td><td>32.6</td></t<>	3rd Down Pct.	42.9	32.6
Possession Avg. 34:00 26:01 Total Net Yards 5184 4134 Avg. Per Game 324.0 258.4 Total Plays 1012 882 Avg. Per Play 5.1 4.7 Net Yards Rushing 2464 1299 Avg. Per Game 154.0 81.2 Total Rushes 618 357 Net Yards Passing 2720 2835 Avg. Per Game 170.0 177.2 Sacked/Yards Lost 367/250 41/225 Gross Yards 2970 3060 Att./Completions 358/228 484/269 Completion Pct. 63.7 55.6 Had Intercepted 13 19 Punts/Average 67/33.0 79/42.7 Net Punting Avg. 67/37.4 79/36.3 Penalties/Yards 99/837 104/875 Fumbles/Ball Lost 20/8 28/13 Touchdowns 41 26 Rushing 16 8 Passing	4th Down: Made/Att	7/12	7/13
Total Net Yards 5184 4134 Awg, Per Game 324.0 258.4 Total Plays 1012 882 Awg, Per Play 5.1 4.7 Net Yards Rushing 2464 1299 Awg, Per Game 154.0 81.2 Total Rushes 618 357 Net Yards Passing 2720 2835 Awg, Per Game 170.0 177.2 Sacked/Yards Lost 367/250 41/225 Gross Yards 2970 3060 Att./Completions 358/228 484/269 Completion Pct. 63.7 55.6 Had Intercepted 13 19 Punts/Average 67/33.0 79/42.7 Net Punting Avg. 67/37.4 79/36.3 Penalties/Yards 99/837 104/875 Fumbles/Ball Lost 20/8 28/13 Touchdowns 41 26 Rushing 16 8 Passing 20 14	4th Down Pct.	58.3	53.8
Avg, Per Game 324.0 258.4 Total Plays 1012 882 Avg, Per Play 5.1 4.7 Net Yards Rushing 2464 1299 Avg, Per Game 154.0 81.2 Total Rushes 618 357 Net Yards Passing 2720 2835 Avg, Per Game 170.0 177.2 Sacked/Yards Lost 36/250 41/225 Gross Yards 2970 3060 Att/Completions 358/228 484/269 Completion Pet. 63.7 55.6 Had Intercepted 13 19 Punts/Average 67/43.0 79/42.7 Net Punting Avg. 67/37.4 79/36.3 Penalties/Yards 99/837 104/875 Fumbles/Ball Lost 20/8 28/13 Touchdowns 41 26 Rushing 16 8 Passing 20 14	Possession Avg.	34:00	26:01
Total Plays 1012 882 Avg, Per Play 5.1 4.7 Net Yards Rushing 2464 1299 Avg, Per Game 154.0 81.2 Total Rushes 618 357 Net Yards Passing 2720 2835 Avg, Per Game 170.0 177.2 Sacked/Yards Lost 36/250 41/225 Gross Yards 2970 3060 Att/Completions 358/228 484/269 Completion Pet. 63.7 55.6 Had Intercepted 13 19 Punts/Average 67/43.0 79/42.7 Net Punting Avg. 67/32.4 79/36.3 Penalties/Yards 99/837 104/875 Fumbles/Ball Lost 20/8 28/13 Touchdowns 41 26 Rushing 16 8 Passing 20 14	Total Net Yards	5184	4134
Avg, Per Play 5.1 4.7 Net Yards Rushing 2464 1299 Avg, Per Game 154.0 81.2 Total Rushes 618 357 Net Yards Passing 2720 2835 Avg, Per Game 170.0 177.2 Sacked/Yards Lost 367250 41/225 Gross Yards 2970 3060 Att./Completions 358/228 484/269 Completion Pct. 63.7 55.6 Had Intercepted 13 19 Punts/Average 67/33.0 79/42.7 Net Punting Avg. 67/33.4 79/36.3 Penalties/Yards 99/837 104/875 Fumbles/Ball Lost 20/8 28/13 Touchdowns 41 26 Rushing 16 8 Passing 20 14	Avg. Per Game	324.0	258.4
Net Yards Rushing 2464 1299 Avg. Per Game 154.0 81.2 Total Rushes 618 357 Net Yards Passing 2720 2835 Avg. Per Game 170.0 177.2 Sacked/Yards Lost 367250 41/225 Gross Yards 2970 3060 Att./Completions 358/228 484/269 Completion Pct. 63.7 55.6 Had Intercepted 13 19 Punts/Average 67/32.4 79/42.7 Net Punting Avg. 67/32.4 79/36.3 Penalties/Yards 99/837 104/875 Fumbles/Ball Lost 20/8 28/13 Touchdowns 41 26 Rushing 16 8 Passing 20 14	Total Plays	1012	882
Avg, Per Game 154.0 81.2 Total Rushes 618 357 Net Yards Passing 2720 2835 Avg, Per Game 170.0 177.2 Sacked/Yards Lost 36/250 41/225 Gross Yards 2970 3060 Att/Completions 358/228 484/269 Completion Pet. 63.7 55.6 Had Intercepted 13 19 Punts/Average 67/43.0 79/42.7 Net Punting Avg. 67/37.4 79/36.3 Penalties/Yards 99/837 104/875 Fumbles/Ball Lost 20/8 28/13 Touchdowns 41 26 Rushing 16 8 Passing 20 14	Avg. Per Play	5.1	4.7
Total Rushes 618 357 Net Yards Passing 2720 2835 Avg. Per Game 170.0 177.2 Sacked/Yards Lots 36/250 41/225 Gross Yards 2970 3060 Att/Completions 358/228 484/269 Completion Pct. 63.7 55.6 Had Intercepted 13 19 Punts/Average 67/43.0 79/42.7 Net Punting Avg. 67/37.4 79/36.3 Penalties/Yards 99/837 104/875 Fumbles/Ball Lost 20/8 28/13 Touchdowns 41 26 Rushing 16 8 Passing 20 14	Net Yards Rushing	2464	1299
Net Yards Passing 2720 2835 Avg. Per Game 170.0 177.2 Sacked/Yards Lost 36/250 41/225 Gross Yards 2970 3060 Att./Completions 358/228 484/269 Completion Pct. 63.7 55.6 Had Intercepted 13 19 Punts/Average 67/30.0 79/42.7 Net Punting Avg. 67/37.4 79/36.3 Penalties/Yards 99/837 104/875 Fumbles/Ball Lost 20/8 28/13 Touchdowns 41 26 Rushing 16 8 Passing 20 14	Avg. Per Game	154.0	81.2
Avg, Per Game 170.0 177.2 Sacked/Yards Lost 367250 41/225 Gross Yards 2970 3060 Att/Completions 358/228 484/269 Completion Pct. 63.7 55.6 Had Intercepted 13 19 Punts/Average 67/33.0 79/42.7 Net Punting Avg. 67/37.4 79/36.3 Penalties/Yards 99/837 104/875 Fumbles/Ball Lost 20/8 28/13 Touchdowns 41 26 Rushing 16 8 Passing 20 14	Total Rushes	618	357
Sacked/Yards Lost 36/250 41/225 Gross Yards 2970 3060 Att/Completions 358/228 484/269 Completion Pct. 63.7 55.6 Had Intercepted 13 19 Punts/Average 67/32.4 79/42.7 Net Punting Avg. 67/37.4 79/36.3 Penalties/Yards 99/837 104/875 Fumbles/Ball Lost 20/8 28/13 Touchdowns 41 26 Rushing 16 8 Passing 20 14	Net Yards Passing	2720	2835
Gross Yards 2970 3060 Att/Completions 358/228 484/269 Completion Pct. 63.7 55.6 Had Intercepted 13 19 Punts/Average 67/43.0 79/42.7 Net Punting Avg. 67/37.4 79/36.3 Penalties/Yards 99/837 104/87.5 Fumbles/Ball Lost 20/8 28/13 Touchdowns 41 26 Rushing 16 8 Passing 20 14	Avg. Per Game	170.0	177.2
Att/Completions 358/228 484/269 Completion Pct. 63.7 55.6 Had Intercepted 13 19 Punts/Average 67/43.0 79/42.7 Net Punting Avg. 67/37.4 79/36.3 Penalties/Yards 99/837 104/875 Fumbles/Ball Lost 20/8 28/13 Touchdowns 41 26 Rushing 16 8 Passing 20 14	Sacked/Yards Lost	36/250	41/225
Completion Pct. 63.7 55.6 Had Intercepted 13 19 Punts/Average 67/43.0 79/42.7 Net Punting Avg. 67/37.4 79/36.3 Penalties/Yards 99/837 104/875 Fumbles/Ball Lost 20/8 28/13 Touchdowns 41 26 Rushing 16 8 Passing 20 14	Gross Yards	2970	3060
Had Intercepted 13 19 Punts/Average 67/43.0 79/42.7 Net Punting Avg. 67/37.4 79/36.3 Penalties/Yards 99/837 104/875 Fumbles/Ball Lost 20/8 28/13 Touchdowns 41 26 Rushing 16 8 Passing 20 14	Att./Completions	358/228	484/269
Punts/Average 67/43.0 79/42.7 Net Punting Avg. 67/37.4 79/36.3 Penalties/Yards 99/837 104/875 Fumbles/Ball Lost 20/8 28/13 Touchdowns 41 26 Rushing 16 8 Passing 20 14	Completion Pct.	63.7	55.6
Net Punting Avg 67/37.4 79/36.3 Penalties/Yards 99/837 104/875 Fumbles/Ball Lost 20/8 28/13 Touchdowns 41 26 Rushing 16 8 Passing 20 14	Had Intercepted	13	19
Penalties/Yards 99/837 104/875 Fumbles/Ball Lost 20/8 28/13 Touchdowns 41 26 Rushing 16 8 Passing 20 14	Punts/Average	67/43.0	79/42.7
Fumbles/Ball Lost 20/8 28/13 Touchdowns 41 26 Rushing 16 8 Passing 20 14	Net Punting Avg.	67/37.4	79/36.3
Touchdowns 41 26 Rushing 16 8 Passing 20 14	Penalties/Yards	99/837	104/875
Rushing 16 8 Passing 20 14	Fumbles/Ball Lost	20/8	28/13
Passing 20 14	Touchdowns	41	26
	Rushing	16	8
Returns 5 4	Passing	20	14
	Returns	5	4

SCORE BY PERIOD						
	Q1	Q2	Q3	Q4	OT	Pts
Steelers	123	90	47	112	0	372
Opponents	79	42	66	64	0	251

SCORI	NG							
	TD	Ru	Pa	Rt	PAT	FG	2Pt	Pts
Reed	0	0	0	0	40/40	28/33	0	124
Bettis	13	13	0	0	0/0	0/0	0	78
Burress	5	0	5	0	0/0	0/0	0	30
Ward	5	1	4	0	0/0	0/0	0	30
Randle El	3	0	3	0	0/0	0/0	0	18
Tuman	3	0	3	0	0/0	0/0	0	18
Haynes	2	0	2	0	0/0	0/0	0	12
Riemersma	2	0	2	0	0/0	0/0	0	12
Farrior	1	0	0	1	0/0	0/0	0	6
Harrison	1	0	0	1	0/0	0/0	0	6
Kreider	1	0	1	0	0/0	0/0	0	6
Polamalu	1	0	0	1	0/0	0/0	0	6
Roethlisberge	r 1	1	0	0	0/0	0/0	0	6
Staley	1	1	0	0	0/0	0/0	0	6
Stuvaints	1	0	0	1	0/0	0/0	0	6
Townsend	1	0	0	1	0/0	0/0	0	6
Steelers	41	16	20	5	40/40	28/33	1	372
Opponents Sacks: A. Sn		8 8.0,F	14 orte		24/24),Hagga		0	251

Townsend 4.0, Farrior 3.0, Foote 3.0, Colclough 1.5, Harrison 1.0, Hoke 1.0, Kirschke 1.0, Polamalu 1.0, von Oelhoffen 1.0, Williams 1.0, Kriewaldt 0.5, Steelers: 41.0, Opponents: 36.0

2-Pt. Conversions: Steelers: 0-1, Opponents: 1-2

RUSHING No. Yds Avg Long Bettis 250 941 3.8 29 13 Staley 55 Haynes 272 4.9 18 0 Parker 32 186 5.8 58 n Roethlisberger 56 144 2.6 20 1 Randle El 8 34 4.3 12 0 Ward 7 25 3.6 1 16t Kreider 18 4.5 6 Maddox 9 15 1.7 10 0 Brown TM 2 2 በ 2 1 Λ St. Pierre 4 -3 -.8 2 0 Steelers 618 2464 4.0 58 16 357 1299 35 Opponents 3.6 8 RECEIVING

	No.	Yds	Avg	Long	TD
Ward	80	1004	12.6	58	4
Randle El	43	601	14.0	39	3
Burress	35	698	19.9	48	5
Haynes	18	142	7.9	26	2
Kreider	10	75	7.5	13	1
Mays	9	137	15.2	46	0
Tuman	9	89	9.9	26	3
Riemersma	7	82	11.7	26t	2
Staley	6	55	9.2	21	0
Bettis	6	46	7.7	20	0
Rasby LG	5	52	10.4	13	0
Parker	3	16	5.3	12	0
Cushing	1	17	17.0	17	0
Morey	1	8	8.0	8	0
Steelers	228	2970	13.0	58	20
Opponents	269	3060	11.4	58t	14

INTERCE	INTERCEPTIONS								
	No.	Yds	Avg	Long	TD				
Polamalu	5	58	11.6	26t	1				
Farrior	4	113	28.3	41	1				
Townsend	4	54	13.5	39t	1				
Hope	1	41	41.0	41	0				
Scott	1	23	23.0	23	0				
Porter	1	3	3.0	3	0				
Foote	1	1	1.0	1	0				
Taylor	1	0	0.0	0	0				
Williams	1	0	0.0	0	0				
Steelers	19	293	15.4	41	3				
Opponents	13	190	14.6	51t	3				

PUNTING

 No.
 Yds
 Avg
 Net
 TB
 In
 Lg
 B

 Gardocki
 67 2879
 43.0
 37.4
 6 24 61
 0
 24 61
 0
 0
 0
 10
 0
 0
 0
 0
 0
 0
 0
 0
 0
 0
 0
 0
 0
 0
 0
 0
 0
 0
 0
 0
 0
 0
 0
 0
 0
 0
 0
 0
 0
 0
 0
 0
 0
 0
 0
 0
 0
 0
 0
 0
 0
 0
 0
 0
 0
 0
 0
 0
 0
 0
 0
 0
 0
 0
 0
 0
 0
 0
 0
 0
 0
 0
 0
 0
 0
 0
 0
 0
 0
 0
 0
 0
 0
 0
 0
 0
 0
 0
 0
 0
 0
 0
 0
 0
 0

PUNT R	PUNT RETURNS									
	Ret	FC	Yds	Avg	Long	TD				
Randle El	42	13	347	8.3	60	0				
Colclough	1	0	13	13.0	13	0				
laynes	1	0	5	5.0	5	0				
Steelers	44	13	365	8.3	60	0				
Opponents	34	8	252	7.4	33	0				

KICKOFF RETURNS							
	No.	Yds	Avg	Long	TD		
Colclough	26	566	21.8	48	0		
Randle El	21	527	25.1	41	0		
Taylor	11	184	16.7	22	0		
Cushing	3	45	15.0	20	0		
Kirschke	1	13	13.0	13	0		
Steelers	62	1335	21.5	48	0		
Opponents	74	1595	21.6	91t	1		

FIELD	GOA	LS			
	1-19	20-29	30-39	40-49	50+
Reed	1/1	8/9	12/13	5/8	2/2
Steelers	1/1	8/9	12/13	5/8	2/2
Opponents	0/0	7/8	11/12	5/6	0/1
Reed: (42G)	(48N)	[40G,44I	N,45N,51	G)(47G,2	6G)

[516][196,296][33N,426,316][206,24N][326] [336,366,326][376][346][336,216,366,286] [236,406][226,216,316,376,336] Opponents: [286,386][356,276,346][346] [346][246,346,466][476,396][436,256][336] [316][32N,206,296,366,60N][436,416]

(22G)(44N)(37G,28N)

• Team Record

PASSING									
	Att	Cmp	Yds	Cmp%	TD	Int	Long	Sack/Lost	Rating
Roethlisberger	295	196	2621	66.4	17	11	58	30/213	98.1
Maddox	60	30	329	50.0	1	2	39	6/37	58.3
Bettis	1	1	10	100.0	1	0	10t	0/0	147.9
Randle El	1	1	10	100.0	1	0	10t	0/0	147.9
St. Pierre	1	0	0	0.0	0	0	0.0	0/0	39.6
Steelers	358	228	2970	63.7	20	13	58	36/250	93.2
Opponents	484	269	3060	55.6	14	19	58t	41/225	68.0

2003 FINAL REGULAR-SEASON STATISTICS (Won 6, Lost 10)

Date	W-L	Score	Opponent	Attendance
9/7	W	34-15	Baltimore	63,157
9/14	L	41-20	at Kansas City	78,416
9/21	W	17-10	at Cincinnati	64,596
9/28	L	30-13	Tennessee	63,244
10/5	L	33-13	Cleveland	64,595
10/12	L	17-14	at Denver	75,974
10/26	L	33-21	St. Louis	62,665
11/2	L	23-16	at Seattle	66,507
11/9	W	28-15	Arizona	59,520
11/17	L	30-14	at San Francisco	67,877
11/23	W	13-6	at Cleveland	73,658
11/30	L	24-20	Cincinnati	58,797
12/7	W	27-7	Oakland	53,079
12/14	L	6-0	at N.Y. Jets	77,900
12/21	W	40-24	San Diego	52,527
12/28	L	13-10/0T	at Baltimore	70,001

	TD	Ru	Pa	Rt	PAT	FG	2Pt	Pts
Reed	0	0	0	0	31/32	23/32	0	100
Ward	10	0	10	0	0/0	0/0	0	60
Bettis	7	7	0	0	0/0	0/0	1	44
Burress	4	0	4	0	0/0	0/0	0	24
Randle El	3	0	1	2	0/0	0/0	0	18
Zereoue	2	2	0	0	0/0	0/0	0	12
Bruener	1	0	1	0	0/0	0/0	0	ε
Doering	1	0	1	0	0/0	0/0	0	E
lope	1	0	1	0	0/0	0/0	0	E
reider	1	1	0	0	0/0	0/0	0	ε
iemersma	1	0	1	0	0/0	0/0	0	E
cott	1	0	0	1	0/0	0/0	0	ε
ownsend	1	0	0	1	0/0	0/0	0	E
Steelers	33	10	19	4	31/32	23/32	1	300
pponents	38	14	20	4	32/35	21/24	1	327
acks: von()elh	offer	1 8.0	, Gil	don 6.0), Bell 5	.0, P	orte
5.0, Bailey 2	2.0,	Polar	malu	2.0	, Smith	2.0, Al	exan	der
1.0, Haggan	s 1.	О, На	mpt	on :	1.0, Log	an 1.0,		
Townsend 1	.0, 5	teel	ers:	35.	O, Oppo	nents:	42.0	ď

INTERC	INTERCEPTIONS							
	No.	Yds	Avg	Long	TD			
Alexander	4	63	15.8	34	0			
Scott	3	50	16.7	26t	1			
Townsend	3	24	8.0	25t	1			
Bell	1	61	61.0	42	0			
Farrior	1	9	9.0	9	0			
Washington	1	7	7.0	7	0			
Gildon	1	1	1.0	1	0			
Steelers	14	215	15.4	42	2			
Opponents	17	386	22.7	75t	3			
PUNTII	VG							
-	lo Vde	Ava	Not	TD In	la P			

TEAM STATIS	TICS	
	Pittsburgh	Opponent
Total First Downs	275	270
Rushing	77	89
Passing	174	155
Penalty	24	26
3rd Down: Made/Att	82/227	71/209
3rd Down Pct.	36.1	34.0
4th Down: Made/Att	11/22	7/16
4th Down Pct.	50.0	43.8
Possession Avg.	30:42	29:18
Total Net Yards	4792	4783
Avg. Per Game	299.5	298.9
Total Plays	1020	968
Avg. Per Play	4.7	4.9
Net Yards Rushing	1488	1741
Avg. Per Game	93.0	108.9
Total Rushes	446	449
Net Yards Passing	3304	3042
Avg. Per Game	206.5	190.1
Sacked/Yards Lost	42/244	35/203
Gross Yards	3548	3245
Att./Completions	532/306	484/294
Completion Pct.	57.5	60.7
Had Intercepted	17	14
Punts/Average	85/41.4	91/40.6

RUSHIN	G				
	No.	Yds	Avg	Long	TD
Bettis	246	811	3.3	21	7
Zereoue	132	433	3.3	22	2
Randle El	15	75	5.0	32	0
Haynes	20	63	3.2	15	0
Ward	11	61	5.5	25	0
Kreider	7	29	4.1	9	1
Maddox	13	12	0.9	6	0
Batch	1	11	11.0	11	0
Burress	1	-7	-7.0	-7	0
Steelers	446	1488	3.3	32	10
Opponents	449	1741	3.9	78t	14
RECEIV	ING				
	No.	Yds	Avg	Long	TD

PUNT RETURNS										
	Ret	FC	Yds	Avg	Long	TD				
Randle El	45	12	542	12.0	84t	2*				
Doering	0	0	9	0.0	9	0				
Steelers	45	12	551	12.2	84t	2				
Opponents	47	12	296	6.3	45	0				

Opponents 91 3694 40.6 32.1 11 23 61 0

Steelers

10 4 0

1

0

1

0

0

1

19

84 3518 41.9 36.0 8 27 69 1 84 3518 41.9 36.0 8 27 69 1

Kreider	7	29	4.1	9
Maddox	13	12	0.9	6
Batch	1	11	11.0	11
Burress	1	-7	-7.0	-7
Steelers	446	1488	3.3	32
Opponents	449	1741	3.9	78t
RECEIV	ING			
	No.	Yds	Avg	Long
Ward	95	1163	12.2	50
Burress	60	860	14.3	47
Zereoue	40	310	7.8	29
Randle El	37	364	9.8	32t
Doering	18	240	13.3	53
Bettis	13	86	6.6	16
Tuman	12	113	9.4	23
Riemersma	10	138	13.8	24
Kreider	9	107	11.9	26
Haynes	7	57	8.1	13
Mays	2	17	8.5	9
Bruener	2	12	6.0	11
Норе	1	81	81.0	81t
Steelers	306	3548	11.6	81t
Opponents	294	3245	11.0	61t

KICKOFF RETURNS									
	No.	Yds	Avg	Long	TD				
Taylor	37	831	22.5	53	0				
Randle El	24	466	19.4	34	0				
Mays	4	79	19.8	27	0				
Kreider	3	29	9.7	15	0				
Steelers	68	1405	20.7	53	0				
Opponents	66	1359	20.6	100t	1				

R)(3 (23	0G,37G)(WL)(45W			•
1/1 G)(2 R)(3	7/7 20G,51G) 0G,37G) WL)(45W	5/5 (24WR,3 (24G,26G VR)(45WI	8/9 3G)) R,23G,46	0/2 3)
G)(2 R)(3 I(23	20G,51G) 0G,37G)(WL)(45W	(24WR,3 (24G,26G VR)(45WI	3G)) R,23G,46	G)
R)(3 (23	0G,37G)(WL)(45W	(24G,26G VR) (45WI) R,23G,46I	•
(23	WL)(45W	/R)(45WI	, R,23G,460	•
•	,,			•
SH,4	4G.48SH	1.40G)[4:	3WL.20W	1)
G)				
4G)	()(19G,2	2G)[47G)	
G)(3	6G,46G,3	4G)(20G)		
(270	5,31G)(4	4G)(28G,	41G)(310	5)
SH,4	17G)			
	, 4G) G)(3 (270	, 4G)()(19G,2 G)(36G,46G,3 (27G,31G)(4- SH,47G)	,46)()(196,226)(476 5)(366,466,346)(206) (276,316)(446)(286, 5H,47G)	4G)[](19G,22G](47G) G](36G,46G,34G)(20G) [27G,31G](44G](28G,41G)(31G SH,47G)

5	C	0	R	E	В	Y	P	E	R	Ι	D	ı

Net Punting Avg.

Penalties/Yards

Touchdowns

Rushing

Passing

Returns

Fumbles/Ball Lost

 01
 02
 03
 04
 0T
 Pts

 Steelers
 50
 94
 93
 63
 0
 300

 Opponents
 61
 98
 71
 94
 3
 327

36.0

111/1005

24/11

33

10

4

32.1 96/709

24/11

38

14

20

4

PASSING									
	Att	Cmp	Yds	Cmp%	TD	Int	Long	Sack/Lost	Rating
Maddox	519	298	3414	57.4	18	17	53	41/242	75.3
Miller	1	1	81	100.0	1	0	81t	0/0	158.3
Batch	8	4	47	50.0	0	0	22	1/2	68.2
Randle El	4	3	6	75.0	0	0	9	0/0	77.1
Steelers	532	306	3548	57.5	19	17	81t	42/244	76.4
Opponents	484	294	3245	60.7	20	14	61t	35/203	82.4

2002 FINAL REGULAR-SEASON STATISTICS (Won 10, Lost 5, Tied 1)

Date	W-L	Score	Opponent	Attendance
9/9	L	30-14	at New England	68,436
9/15	L	30-17	Oakland	62,260
9/29	W	16-13/0T	Cleveland	62,864
10/6	L	32-29	at New Orleans	67,734
10/13	W	34-7	at Cincinnati	63,900
10/21	W	28-10	Indianapolis	62,800
10/27	W	31-18	at Baltimore	69,638
11/3	W	23-20	at Cleveland	73,718
11/10	T	34-34/0T	Atlanta	62,779
11/17	L	31-23	at Tennessee	68,804
11/24	W	29-21	Cincinnati	60,473
12/1	W	25-23	at Jacksonville	55,260
12/8	L	24-6	Houston	58,551
12/15	W	30-14	Carolina	58,586
12/23	W	17-7	at Tampa Bay	65,684
12/29	W	34-31	Baltimore	61,961

TEAM STATES		
	Pittsburgh	Opponent
Total First Downs	343	279
Rushing	119	77
Passing	200	178
Penalty	24	24
3rd Down: Made/Att	94/223	98/225
3rd Down Pct.	42.2	43.6
4th Down: Made/Att	14/23	7/13
4th Down Pct.	60.9	53.8
Possession Avg.	32:47	27:13
Total Net Yards	5952	4835
Avg. Per Game	372.0	302.2
Total Plays	1097	982
Avg. Per Play	5.4	4.9
Net Yards Rushing	2120	1375
Avg. Per Game	132.5	85.9
Total Rushes	512	359
Net Yards Passing	3832	3460
Avg. Per Game	239.5	216.3
Sacked/Yards Lost	34/204	50/313
Gross Yards	4036	3773
Att./Completions	551/350	573/336
Completion Pct.	63.5	58.6
Had Intercepted	22	19
Punts/Average	63/41.0	77/40.3
Net Punting Avg.	33.2	35.0
Penalties/Yards	90/712	106/927
Fumbles/Ball Lost	26/14	22/17
Touchdowns	43	41
Rushing	15	16
Passing	26	19
Returns	2	6

SCORE BY PERIOD

	Ų1	Ų2	Û3	Ų4	OT	Pts
Steelers	113	124	61	89	3	390
Opponents	79	73	86	107	0	345

Att	Cmp	Yds	Cmp%	TD	Int	Long	Sack/Lost	Rating
377	234	2836	62.1	20	16	72t	26/148	85.2
166	109	1155	65.7	6	6	64t	7/46	82.8
8	7	45	87.5	0	0	25	1/10	90.1
551	350	4036	63.5	26	22	72t	34/204	84.6
573	336	3773	58.6	19	19	64	50/313	75.6
	Att 377 166 8 551	Att Cmp 377 234 166 109 8 7 551 350	Att Cmp Yds 377 234 2836 166 109 1155 8 7 45 551 350 4036	Att Cmp Yds Cmp% 377 234 2836 62.1 166 109 1155 65.7 8 7 45 87.5 551 350 4036 63.5	Att Cmp Yds Cmp% TD 377 234 2836 62.1 20 166 109 1155 65.7 6 8 7 45 87.5 0 551 350 4036 63.5 26	Att Cmp Yds Cmp% TD Int 377 234 2836 62.1 20 16 166 109 1155 65.7 6 6 8 7 45 87.5 0 0 551 350 4036 63.5 26 22	Att Cmp Yds Cmp% TD Int Long 377 234 2836 62.1 20 16 72t 166 109 1155 65.7 6 6 64t 8 7 45 87.5 0 0 25 551 350 4036 63.5 26 22 72t	Att Cmp Yds Cmp% TD Int Long Sack/Lost 377 234 2836 62.1 20 16 72t 26/148 166 109 1155 65.7 6 6 64t 7/46 8 7 45 87.5 0 0 25 1/10 551 350 4036 63.5 26 22 72t 34/204

SCORING											
	TD	Ru	Pa	Rt	PAT	FG	2Pt	Pts			
Ward	12	0	12	0	0/0	0/0	3•	78			
Peterson	0	0	0	0	25/26	12/21	0	61			
Reed	0	0	0	0	10/11	17/19	0	61			
Bettis	9	9	0	0	0/0	0/0	0	54			
Burress	7	0	7	0	0/0	0/0	1	44			
Zereoue	4	4	0	0	0/0	0/0	0	24			
Randle El	3	0	2	1	0/0	0/0	0	18			
Mathis	2	0	2	0	0/0	0/0	0	12			
Stewart	2	2	0	0	0/0	0/0	0	12			
Kreider	1	0	1	0	0/0	0/0	1	8			
Tuman	1	0	1	0	0/0	0/0	0	6			
Scott	1	0	0	1	0/0	0/0	0	6			
Bruener	1	0	1	0	0/0	0/0	0	6			
Steelers	43	15	26	2	35/37	29/40	5	390			
Opponents	41	16	19	6	37/38	20/26	0	345			
Sacks: Por	ter 9.	0, Gi	ldon	9.0	, Hagga	ns 6.5,	Smit	th			
5.5, Bailey 3.0, Hampt								fen			

Steelers: 50.0, Opponents: 34.0 2-Pt. Conversions: Steelers 5-6, Opponents 1-3

RUSHIN	G				
	No.	Yds	Avg	Long	TD
Zereoue	193	762	3.9	42	4
Bettis	187	666	3.6	41t	9
Stewart	43	191	4.4	28t	2
Ward	12	142	11.8	39	0
Randle El	19	134	7.1	24	0
Fuamatu-Ma'a	fala 23	115	5.0	17	0
Haynes	10	51	5.1	20	0
Maddox	19	43	2.3	21	0
Kreider	6	16	2.7	5	0
Steelers	512	2120	4.1	42	15
Opponents	359	1375	3.8	59t	16
RECEIV	ING				

RECEIVI	VG				
	No.	Yds	Avg	Long	TD
Ward	112	1329	11.9	72t	120
Burress	78	1325	17.0	62t	7
Randle El	47	489	10.4	36	2
Zereoue	42	341	8.1	54	0
Mathis	23	218	9.5	22	2
Kreider	18	122	6.8	15	1
Bruener	13	66	5.1	10	1
Bettis	7	57	8.1	15	0
Tuman	4	63	15.8	27	1
Haynes	3	10	3.3	7	0
Fuamatu-Ma'afa	la 2	12	6.0	6	0
Cushing	1	4	4.0	4	0
Steelers	350	4036	11.5	72t	26
Opponents	336	3773	11.2	64	19

INTERG	INTERCEPTIONS										
	No.	Yds	Avg	Long	TD						
Porter	4	153	38.3	84	0						
Alexander	4	37	9.3	25	0						
Washington	3	51	17.0	28	0						
Townsend	3	3	1.0	2	0						
Flowers	2	31	15.5	25	0						
Scott	2	30	15.0	30t	1						
Logan	1	46	46.0	46	0						
Steelers	19	351	18.5	84	1						
Opponents	22	421	19.1	70t	2						

PUNIING										
	No.	Yds	Avg	Net	TB	In	Lg	В		
Miller	55	2267	41.2	33.1	5	14	62	1		
Rouen	7	316	45.1	38.7	1	1	55	0		
Steelers	62	2583	41.6	33.2	6	15	62	1		
Opponents	77	3102	40.3	35.0	6	17	63	1		
PUNT	PUNT RETURNS									

II GALL II	1410									
	Ret	FC	Yds	Avg	Long	TD				
Randle El	42	13	347	8.3	60	(
Colclough	1	0	13	13.0	13	C				
Haynes	1	0	5	5.0	5	C				
Steelers	44	13	365	8.3	60	(
Opponents	34	8	252	7.4	33	(

	No.	Yds	Avg	Long	TD
Randle El	32	733	22.9	99t	1
Mays	32	671	21.0	35	0
Poteat	5	103	20.6	25	0
Kreider	1	18	18.0	18	0
Bailey	1	12	12.0	12	0
Allred	1	7	7.0	7	0
Steelers	72	1544	21.4	99t	1
Opponents	78	1671	21.4	96t	1

FIELD GOALS										
	1-19	20-29	30-39	40-49	50+					
T. Peterson	1/1	2/3	6/10	3/7	0/0					
J. Reed	0/0	5/5	5/5	6/7	1/2					
Steelers	1/1	7/8	11/15	9/14	1/2					
Opponents	0/0	7/7	2/3	11/15	0/1					
Peterson:(3	9N)(46	G)(19G	27G,24E	3,31G)(34	G,					
32WL,30G)(48SH)	[34G](43	3G,41WR	28G,42G)	(34G,					
40RU,34G,4	8B)(31	LWR,37W	/R)							
Reed:(33G,51SH,43G,45G)										
(25G,29G,30	3,46G,3	3G,50G)(40G,31G	43SH)(36	G,41G,					
236)(266)(23G,48	8G)								

Opponents:[456,286,276][416,456,46WL,276] [286,286,455H][406,486,316,486][465H][485H, 416][286][366,406,56B][39WR,436][436]

,	_	۵	

2001 FINAL REGULAR-SEASON STATISTICS (Won 13, Lost 3)

Date	W-L	Score	Opponent	Attendance
9/9	L	21-3	at Jacksonville	63,785
9/30	W	20-3	at Buffalo	72,874
10/7	W	16-7	Cincinnati	62,335
10/14	W	20-17	at Kansas City	78,413
10/21	W	17-10	at Tampa Bay	65,588
10/29	W	34-7	Tennessee	63,763
11/4	L	13-10	Baltimore	62,906
11/11	W	15-12/0T	at Cleveland	73,218
11/18	W	20-7	Jacksonville	62,644
11/25	W	34-24	at Tennessee	68,801
12/2	W	21-16	Minnesota	62,661
12/9	W	18-7	N.Y. Jets	62,884
12/16	W	26-21	at Baltimore	69,506
12/23	W	47-14	Detroit	62,809
12/30	L	26-23/0T	at Cincinnati	63,751
1/6	W	28-7	Cleveland	59,189

TEAM STATIS	TICS	
	Pittsburgh	Opponent
Total First Downs	314	254
Rushing	148	70
Passing	150	160
Penalty	16	24
3rd Down: Made/Att	106/232	68/199
3rd Down Pct.	45.7	34.2
4th Down: Made/Att	6/12	4/17
4th Down Pct.	50.0	23.5
Possession Avg.	34:10	25:50
Total Net Yards	5887	4137
Avg. Per Game	367.9	258.6
Total Plays	1065	919
Avg. Per Play	5.5	4.5
Net Yards Rushing	2774	1195
Avg. Per Game	173.4	74.7
Total Rushes	580	339
Net Yards Passing	3113	2942
Avg. Per Game	194.6	183.9
Sacked/Yards Lost	31/182	55/367
Gross Yards	3295	3309
Att./Completions	454/274	525/295
Completion Pct.	60.4	56.2
Had Intercepted	12	16
Punts/Average	63/41.4	87/42.3
Net Punting Avg.	63/34.6	87/36.3
Penalties/Yards	86/737	71/585
Fumbles/Ball Lost	28/9	27/12
Touchdowns	38	26
Rushing	17	5
Passing	16	19
Returns	5	2
CCODE DV DE	OTOD	

01 02 03 04 0T Steelers 60 108 102 79 3 :						
	Q1	Q2	Q3	Q4	OT	Pts
Steelers	60	108	102	79	3	352
Onnonents	33	81	13	82	3	212

SCORING								
	TD	Ru	Pa	Rt	PAT	FG	2Pt	Pts
Brown	0	0	0	0	34/37	30/44	0	124
Burress	6	0	6	0	0/0	0/0	0	36
Stewart	5	5	0	0	0/0	0/0	0	30
Bettis	4	4	0	0	0/0	0/0	0	24
Fuamatu-Ma'afa	la 4	3	1	0	0/0	0/0	0	24
Ward	4	0	4	0	0/0	0/0	0	24
Edwards	2	1	0	1	0/0	0/0	0	12
Scott	2	0	0	2	0/0	0/0	0	12
Shaw	2	0	2	0	0/0	0/0	0	12
Zereoue	2	1	1	0	0/0	0/0	0	12
Bowers	1	1	0	0	0/0	0/0	0	6
Cushing	1	0	1	0	0/0	0/0	0	6
Gildon	1	0	0	1	0/0	0/0	0	6
Kreider	1	1	0	0	0/0	0/0	0	6
Maddox	1	1	0	0	0/0	0/0	0	6
Tuman	1	0	1	0	0/0	0/0	0	6
Washingtor	1	0	0	1	0/0	0/0	0	6
Steelers	38	17	16	5	34/37	30/44	0	352

Sacks: Gildon 12.0, Bell 9.0, Porter 9.0, A. Smith 8.0, von Oelhoffen 4.0, Alexander 2.0, Bailey 2.0, Holmes 2.0, Logan 2.0, Townsend 2.0, Flowers 1.0, Hampton 1.0, Washington 1.0,

Opponents 26 5 19 2 23/24 9/20 2 212

Steelers: 55.0, Opponents: 31.0 2-Pt. Conversions: Steelers 0-1, Opponents 1-2

RUSHING					
	No.	Yds	Avg	Long	TD
Bettis	225	1072	4.8	48	4
Stewart	96	537	5.6	48t	5
Fuamatu-Ma'afala	120	453	3.8	46	3
Zereoue	85	441	5.2	32	1
Bowers	18	84	4.7	21t	1
Ward	10	83	8.3	36	0
Kreider	7	29	4.1	12	1
Edwards	5	28	5.6	12t	1
Witman	5	24	4.8	14	0
Maddox	6	9	1.5	8	1
Martin	1	8	8.0	8	0
Steelers	578	2768	4.8	48t	17
Opponents	339	1195	3.5	36	5

RECEIVIN	IG				
	No.	Yds	Avg	Long	TD
Ward	94	1003	10.7	34	4
Burress	66	1008	15.3	43	6
Shaw	24	409	17.0	90t	2
Edwards	19	283	14.9	57	0
Fuamatu-Ma'afala	16	127	7.9	54	1
Zereoue	13	154	11.8	62	1
Bruener	12	98	8.2	21	0
Bettis	8	48	6.0	16	0
Tuman	7	96	13.7	32t	1
Witman	6	32	5.3	12	0
Cushing	5	24	4.8	9	1
Kreider	2	5	2.5	5	0
Blackwell	1	8	8.0	8	0
Bowers	1	0	0.0	0	0

274 3295 12.0

3309 11.2 90t 16

PASSING									
	Att	Cmp	Yds	Cmp%	TD	Int	Long	Sack/Lost	Rating
Stewart	442	266	3109	60.2	14	11	90t	29/175	81.7
Maddox	9	7	154	77.8	1	1	57	1/4	116.2
Bettis	2	1	32	50.0	1	0	32t	0/0	135.4
Ward	1	0	0	0.0	0	0	0	1/3	39.6
Steelers	454	274	3295	60.4	16	12	90t	31/182	83.4
Opponents	525	295	3309	56.2	19	16	80t	55/367	74.5

Steelers

Opponents

INTERCEPTIONS								
	No.	Yds	Avg	Long	TD			
Scott	5	204	40.8	62	2			
Alexander	4	39	9.8	22	0			
Townsend	2	7	3.5	7	0			
Logan	2	2	1.0	2	0			
Washington	1	15	15.0	15	0			
Clancy	1	3	3.0	3	0			
Gildon	1	0	0.0	0	0			
Steelers	16	270	16.9	62	2			
Opponents	12	101	8.4	39	0			

FUNTA	11.							
	No.	Yds	Avg	Net	ТВ	In	Lg	В
Miller	59	2505	42.5	34.9	5	23	64	1
K. Brown	3	106	35.3	27.3	0	0	46	0
Steelers	62	2611	42.1	34.6	5	23	64	1
Opponents	87	3677	42.3	36.3	5	28	57	0

PUNT RETURNS								
	Ret	FC	Yds	Avg	Long	TD		
Poteat	36	14	292	8.1	39	0		
Edwards	10	0	83	8.3	28	0		
Shaw	4	1	45	11.3	23	0		
Steelers	50	15	420	8.4	39	0		
Opponents	28	14	334	11.9	62	0		

KICKOFF RETURNS								
	No.	Yds	Avg	Long	TD			
Edwards	20	462	23.1	81	0			
Poteat	16	250	15.6	30	0			
Jackson	6	125	20.8	25	0			
Blackwell	2	36	18.0	20	0			
Logan	1	9	9.0	9	0			
Shaw	1	2	2.0	2	0			
Steelers	46	884	19.2	81	0			
Opponents	73	1561	21.4	95t	1			
FIELD G	DALS							

	1-19	20-29	30-39	40-49	50+
K. Brown	0/0	7/7	15/20	6/15	2/2
Steelers	0/0	7/7	15/20	6/15	2/2
Opponents	0/0	3/5	4/6	2/7	0/2
Brown: (416	(33N	,30G,520	G)(26G,4	2G,48G)(42G,
55G)(35G)(4	48N,42	G,27G)(38G,41N,	33N,48N,	35N)
(31G,27G,37	7G,37G	,45N,32	G)(48G,2	(8G)	
(39G,47N,3	7G)(40	N)(26G,	33G,40N	,44N,38G	,20G)
(22G,33G,32	2N)(48	N,37G,3	8N,31G)	(38G)	
Opponents:	(22N)	(49N,23	G)(51N)(31G)(48I	٧)
(25G,39G)(4	40G)(4	7N)(490	(25G,3	BN)(51N)	
[48N][48N]	(32N,2	8N,34G,	31G)		

2000 FINAL REGULAR-SEASON STATISTICS (Won 9, Lost 7)

SCHEDULE							
Date	W-L	Score	Opponent	Attendance			
9/3	L	16-0	Baltimore	55,049			
9/17	L	23-20	at Cleveland	73,018			
9/24	L	23-20	Tennessee	51,769			
10/1	W	24-13	at Jacksonville	64,351			
10/8	W	20-3	at N.Y. Jets	78,441			
10/15	W	15-0	Cincinnati	54,328			
10/22	W	22-0	Cleveland	57,659			
10/29	W	9-6	at Baltimore	69,405			
11/5	L	9-7	at Tennessee	68,498			
11/12	L	26-23/0T	Philadelphia	56,702			
11/19	L	34-24	Jacksonville	50,925			
11/26	W	48-28	at Cincinnati	63,925			
12/3	W	21-20	Oakland	55,811			
12/10	L	30-10	at N.Y. Giants	78,164			
12/16	W	24-3	Washington	58,183			
12/24	W	34-21	at San Diego	50,809			

TEAM STATISTICS						
	Pittsburgh	Opponent				
Total First Downs	283	252				
Rushing	124	82				
Passing	128	153				
Penalty	31	17				
3rd Down: Made/Att	86/229	78/222				
3rd Down Pct.	37.6	35.1				
4th Down: Made/Att	5/10	8/17				
4th Down Pct.	50.0	47.1				
Possession Avg.	31:27	28:33				
Total Net Yards	4766	4713				
Avg. Per Game	297.9	294.6				
Total Plays	1009	985				
Avg. Per Play	4.7	4.8				
Net Yards Rushing	2248	1693				
Avg. Per Game	140.5	105.8				
Total Rushes	527	425				
Net Yards Passing	2518	3020				
Avg. Per Game	157.4	188.8				
Sacked/Yards Lost	43/220	39/229				
Gross Yards	2738	3249				
Att./Completions	439/217	521/280				
Completion Pct.	49.4	53.7				
Had Intercepted	10	17				
Punts/Average	91/43.3	84/43.3				
Net Punting Avg.	91/37.5	84/35.5				
Penalties/Yards	81/667	105/876				
Fumbles/Ball Lost	24/11	25/18				
Touchdowns	35	24				
Rushing	19	9				
Passing	12	13				
Returns	4	2				

SCURE BY PERIOD								
	Q1	Q2	Q3	Q4	OT	Pts		
Steelers	58	99	67	97	0	321		
Opponents	67	76	50	59	3	255		

PASSING	i								
	Att	Cmp	Yds	Cmp%	TD	Int	Long	Sack/Lost	Rating
Stewart	289	151	1860	52.2	11	8	45t	30/150	73.6
Graham	148	66	878	44.6	1	1	77t	13/70	63.4
Bettis	2	0	0	0.0	0	1	0	0/0	0.0
Steelers	439	217	2738	49.4	12	10	77t	43/220	68.9
Opponents	521	280	3249	53.7	13	17	79	39/229	67.6

SCORI	SCORING							
	TD	Ru	Pa	Rt	PAT	FG	2Pt	Pts
Brown	0	0	0	0	32/33	25/30	0	107
Bettis	8	8	0	0	0/0	0/0	0	48
Stewart	7	7	0	0	0/0	0/0	0	42
Shaw	4	0	4	0	0/0	0/0	0	24
Ward	4	0	4	0	0/0	0/0	0	24
Huntley	3	3	0	0	0/0	0/0	1	20
Bruener	3	0	3	0	0/0	0/0	0	18
Porter	1	0	0	1	0/0	0/0	0	8
Blackwell	1	0	0	1	0/0	0/0	0	Е
Fuamatu-Ma'afal	la 1	1	0	0	0/0	0/0	0	Е
Gildon	1	0	0	1	0/0	0/0	0	Е
Hawkins	1	0	1	0	0/0	0/0	0	Е
Poteat	1	0	0	1	0/0	0/0	0	Е
Steelers	35	19	12	4	32/33	25/30	1	321
Opponents	24	9	13	2	24/24	29/34	0	255
Sacks: Gildo	Sacks: Gildon 13.5, Porter 10.5, A. Smith 4.0,							
Townsend 3	.5. A	llexa	nder	1.5	5. Battle	es 1.0. F	Flowe	ers

1.0, Holmes 1.0, von Oelhoffen 1.0, Vrabel 1.0, Steelers: 39.0, Opponents: 43.0

2-Pt. Conversions: Steelers 1-2, Opponents 0-0

RUSHING									
	No.	Yds	Avg	Long	TD				
Bettis	355	1341	3.8	30	8				
Stewart	78	436	5.6	45t	7				
Huntley	46	215	4.7	30t	3				
Fuamatu-Ma'af	ala 21	149	7.1	23	1				
Ward	4	53	13.3	23	0				
Kreider	2	24	12.0	22	0				
Zereoue	6	14	2.3	11	0				
Graham	8	7	0.9	7	0				
Witman	3	5	1.7	2	0				
Edwards	3	4	1.3	15	0				
Miller	1	0	0.0	0	0				
Steelers	527	2248	4.3	45t	19				
Opponents	425	1693	4.0	46	9				

RECEIVING									
	No.	Yds	Avg	Long	TD				
Ward	48	672	14.0	77t	4				
Shaw	40	672	16.8	45t	4				
Burress	22	273	12.4	39	0				
Hawkins	19	238	12.5	33	1				
Edwards	18	215	11.9	27	0				
Bruener	17	192	11.3	30t	3				
Bettis	13	97	7.5	25	0				
Fuamatu-Ma'a	fala 11	107	9.7	25	0				
Huntley	10	91	9.1	19	0				
Kreider	5	42	8.4	14	0				
Witman	5	33	6.6	11	0				
Cushing	4	17	4.3	5	0				
Geason	3	66	22.0	36	0				
Blackwell	2	23	11.5	14	0				
Steelers	217	2738	12.6	77t	12				
Opponents	280	3249	11.6	79	13				

INTERCEPTIONS										
	No.	Yds	Avg	Long	TD					
Washington	5	59	11.8	31	0					
Scott	5	49	9.8	33	0					
Alexander	3	31	10.3	15	0					
Codie	1	14	14.0	14	0					
Kirkland	1	1	1.0	1	0					
Flowers	1	0	0.0	0	0					
Porter	1	0	0.0	0	0					
Steelers	17	154	9.1	33	0					
Opponents	10	150	15.0	63t	2					

PUNTING										
	No.	Yds	Avg	Net	ТВ	In	Lg	Е		
Miller	903	3944	43.8	37.5	8	34	67	1		
Steelers	90	3944	43.8	37.5	8	34	67	1		
Opponents	84	3641	43.3	35.5	8	29	65	C		

	Ret	FC	Yds	Avg	Long	TD
Poteat	36	7	467	13.0	54	1
Hawkins	4	11	15	3.8	9	C
Shaw	2	1	17	8.5	10	C
Edwards	0	1	0	_	_	0
Steelers	42	20	499	11.9	54	1
Opponents	44	14	371	8.4	27	0

	No.	Yds	Avg	Long	TD
Poteat	24	465	19.4	31	0
Edwards	15	298	19.9	37	0
Blackwell	10	281	28.1	98t	1
Ward	7	186	26.6	57	0
Kreider	1	0	0.0	0	0
Tuman	1	-1	-1.0	-1	0
Steelers	58	1221	21.1	98t	1
Opponents	69	1496	21.7	62	0

FIELD GUALS									
	1-19	20-29	30-39	40-49	50+				
K. Brown	1/1	8/8	9/10	6/9	1/2				
Steelers	1/1	8/8	9/10	6/9	1/2				
Opponents	2/2	9/11	6/7	11/13	1/1				
Brown: (45N) (41G,31G) (32G,32G,50N) (19G)									
(43G,29G)(3	36G,28	G) (44G,	20G,31G,	26G,33G)					
(24G)(38G,5	2G,40	G) (40G,4	42N)(440	G,28G)					
(32G,36N,44	4N)(28	G) (32G,	28G)						
Opponents:	[23G,2	6G,33G)	(23G,280	5,19G)(24	ŀG,				
40G,40G)(19G,48G)(29B,40G)(42N)(51G,49G)									
(21G,24N,3	LG,29G)(26G,4	5G,38N,4	2G,42G)					

(36G,33G)(40G,42G,44N)(38G,40G,21G)(32G)

1999 FINAL REGULAR-SEASON STATISTICS (Won 6, Lost 10)

Date	W-L	Score	Opponent	Attendance
9/12	W	43-0	at Cleveland	73,138
9/19	W	23-20	at Baltimore	68,965
9/26	L	29-10	Seattle	57,881
10/3	L	17-3	Jacksonville	57,308
10/10	L	24-21	at Buffalo	71,038
10/17	W	17-3	at Cincinnati	59,669
10/25	W	13-9	Atlanta	58,141
11/7	W	27-6	at San Francisco	68,657
11/14	L	16-15	Cleveland	58,213
11/21	L	16-10	at Tennessee	66,619
11/28	L	27-20	Cincinnati	50,907
12/2	L	20-6	at Jacksonville	68,806
12/12	L	31-24	Baltimore	46,715
12/18	L	35-19	at Kansas City	78,697
12/26	W	30-20	Carolina	39,428
1/2	L	47-36	Tennessee	48,025

SCOR	SCORING										
	TD	Ru	Pa	Rt	PAT	FG	2Pt	Pts			
Brown	0	0	0	0	30/31	25/29	0	105			
Huntley	8	5	3	0	0/0	0/0	0	48			
Ward	7	0	7	0	0/0	0/0	1	44			
Bettis	7	7	0	0	0/0	0/0	0	44			
Edwards	5	0	5	0	0/0	0/0	0	30			
Shaw	3	0	3	0	0/0	0/0	0	18			
Stewart	3	2	1	0	0/0	0/0	0	18			
Davis	1	0	0	1	0/0	0/0	0	6			
Porter	1	0	0	1	0/0	0/0	0	6			
Steelers	35	14	19	2	30/31	25/29	1	317			
Opponents	36	10	20	6	34/35	20/26	5	320			
Sacks: Gild	on 8	.5, Eı	mmo	ns	6.0, Flo	wers 5.	0, R	oye			
4.5, Oldhar	n 3.0	, Ste	ed 3	.O, ŀ	(irkland	d 2.0, Po	orter	2.0,			
Vrabel 2.0,	Vrabel 2.0, L. Brown 1.0, Henry 1.0, Shields 1.0,										
Steelers: 39.0, Opponents: 37.0											
2-Pt. Conv	ersio	ns: S	iteel	ers	1-4, O	pponen	ts O-	1			

RUSHING

Bettis

Huntley

Stewart

Zereoue

Tomczak

Witman Fuamatu-Ma'afala 1 Ward

Gonzalez

Steelers

Edwards

Hawkins

Ward

Shaw

Huntley

Blackwell

Bruener

Witman

Stewart

Lyons Cline Cushing

Johnson Zereoue

Steelers

Opponents

Bettis

Opponents

RECEIVING

Miller

No. 299

> 93 5

56

18

16

2

2

2

495

451

No.

61

61

30

28

27

21 1

20

18

12

9 1

2

2

301

	U	U/U	U/U	U	44	Emi
,	0	0/0	0/0	0	30	Sco
	0	0/0	0/0	0	18	Oldi
	0	0/0	0/0	0	18	Roy
1	1	0/0	0/0	0	6	Dav
1	1	0/0	0/0	0	6	Ste
ı	2 3	0/31 2	5/29	1	317	Орр
ı	6 3	4/35 2	0/26	5	320	P
10	ns 6.0), Flow	ers 5.0,	R	oye	P
			2.0, Por			
			hields 1	1.0	,	Mille
	s: 37			_		Ste
ele	ers 1	4, Upp	onents	0	1	Орр
						P
		-		_	_	P
	Yds	Avg			TD	
1	091	3.6			7	Edw
	567	6.1			5	Hav
	258	4.6			2	Sha
	48	2.7			0	Blac
	19	1.2			0	War
	18	3.0			0	Ste
	4	4.0			0	Орр
	-2	-1.0			0	
	-3	-1.5			0	K
	-9	-4.5			0	
	991	4.0			14	Hun
1	958	4.3	82t		10	Blac
						Edw
						Zere
	Yds	Avg			TD	Lyo
	714	11.7	41		5	Clin
	638	10.5			7	Clin
	285	9.5			0	Fua
	387	13.8			3	Vrat
	253	9.4			3	War
	110	5.2			0	Stee
	186	9.3	26		0	Орр
	176	9.8			0	
	106	8.8			0	F
	113	12.6			1	
	81	10.1			0	K. B
	45	11.3			0	Stee
	29	14.5	22		0	Орр
	23	11.5			0	K. B
	17	8.5			0	ſ48
	3118	10.4			19	(41
	1467	12.0			20	(,, ,

INTERCE					
	No.	Yds	Avg	Long	TD
Shields	4	75	18.8	25	0
Washington	4	1	0.3	1	0
Kirkland	1	23	23.0	23	0
Emmons	1	22	22.0	22	0
Scott	1	16	16.0	16	0
Oldham	1	9	9.0	9	0
Roye	1	2	2.0	2	0
Davis	1	1	1.0	1	0
Steelers	14	149	10.6	25	0
Opponents	18	304	16.9	58t	3

	No.	Yds	Avg	Net	ТВ	In	Lg	E
Miller	84	3795	45.2	38.1	10	27	75	(
Steelers	84	3795	45.2	38.1	10	27	75	C
Opponents	92	3737	40.6	34.3	10	32	78	(

PUNT RETURNS									
	Ret	FC	Yds	Avg	Long	TD			
Edwards	25	4	234	9.4	48	0			
Hawkins	11	6	49	4.5	14	0			
Shaw	4	3	53	13.3	17	0			
Blackwell	1	1	39	39.0	39	0			
Ward	1	0	2	2.0	2	0			
Steelers	42	14	377	9.0	48	0			
Opponents	39	13	392	10.1	94t	1			

KICKOFF	KICKOFF RETURNS											
	No.	Yds	Avg	Long	TD							
Huntley	15	336	22.4	41	0							
Blackwell	14	282	20.1	37	0							
Edwards	13	234	18.0	44	0							
Zereoue	7	169	24.1	35	0							
Lyons	3	42	14.0	17	0							
Cline LG	2	8	4.0	8	0							
Cline TM	2	8	4.0	8	0							
Fuamatu-Ma'afala	a 1	9	9.0	9	0							
Vrabel	1	6	6.0	6	0							
Ward	1	24	24.0	24	0							
Steelers	57	1,110	19.5	44	0							
Opponents	67	1,209	18.0	75	0							

FIELD	GOA	LS					
	1-19	20-29	30-39	40-49	50+		
K. Brown	2/2	5/5	9/10	8/11	1/1		
Steelers	2/2	5/5	9/10	8/11	1/1		
Opponents	2/2	8/9	4/6	5/8	1/1		
K. Brown: (1	9G,28	G,19G)(3	32G,28G,	36G)(33G	i)		
(48G)(43G)(51G,25G)(28G,38G,31N)							
(41G,32G,47	PG)(44	N,24G)(35G,33G	(40G,380	3)		

(31G,46N)(42G,49B,47G)(46G) Opponents: (45G,28G)(45G,51G,41G,26G,30N, 38G)(27G,41G)(29G,36N)(37G,41N)(47N)(19G, 20G,49N)(39G)(29G)

	Pittsburgh	Opponent
Total First Downs	295	260
Rushing	111	92
Passing	159	142
Penalty	25	26
3rd Down: Made/Att	90/234	64/203
3rd Down Pct.	38.5	31.5
4th Down: Made/Att	7/24	8/16
4th Down Pct.	29.2	50.0
Possession Avg.	31:28	28:32
Total Net Yards	4874	4884
Avg. Per Game	304.6	305.3
Total Plays	1067	953
Avg. Per Play	4.6	5.1
Net Yards Rushing	1991	1958
Avg. Per Game	124.4	122.4
Total Rushes	495	451
Net Yards Passing	2883	2926
Avg. Per Game	180.2	182.9
Sacked/Yards Lost	37/235	39/241
Gross Yards	3118	3167
Att./Completions	535/301	463/245
Completion Pct.	56.3	52.9
Had Intercepted	18	14
Punts/Average	84/45.2	92/40.6
Net Punting Avg.	91/37.5	84/35.5
Penalties/Yards	119/945	101/813
Fumbles/Ball Lost	19/7	29/14
Touchdowns	35	36
Rushing	14	10
Passing	19	20
Returns	2	6

	Ψı	ΨŁ	ψJ	Ψ÷	UI	1 (3
Steelers	102	72	60	83	0	317
Opponents	100	102	59	59	0	320

PASSING									
	Att	Cmp	Yds	Cmp%	TD	Int	Long	Sack/Lost	Rating
Stewart	275	160	1464	58.2	6	10	42	22/131	64.9
Tomczak	258	139	1625	53.9	12	8	49	15/104	75.8
Bettis	1	1	21	100.0	1	0	21t	0/0	158.3
Gonzalez	1	1	8	100.0	0	0	8	0/0	100.0
Steelers	535	301	3118	56.3	19	18	49	37/235	71.1
Opponents	463	245	3167	52.9	20	14	88t	40/247	76.5

1998 FINAL REGULAR-SEASON STATISTICS (Won 7, Lost 9)

SCH	EDL	JLE		
Date	W-L	Score	Opponent	Attendance
9/6	W	20-13	at Baltimore	68,847
9/13	W	17-12	Chicago	59,084
9/20	L	21-0	at Miami	73,948
9/27	W	13-10	Seattle	58,413
10/11	L	25-20	at Cincinnati	59,979
10/18	W	16-6	Baltimore	58,620
10/26	W	20-13	at Kansas City	79,431
11/1	L	41-31	Tennessee	58,222
11/9	W	27-20	Green Bay	60,507
11/15	L	23-14	at Tennessee	41,104
11/22	W	30-15	Jacksonville	59,124
11/26	L	19-16/0T	at Detroit	78,139
12/6	L	23-9	New England	58,632
12/13	L	16-3	at Tampa Bay	65,335
12/20	L	25-24	Cincinnati	52,017
12/28	L	21-3	at Jacksonville	74,143

TEAM STATIST	TEAM STATISTICS							
	Pittsburgh	Opponent						
Total First Downs	268	266						
Rushing	106	88						
Passing	135	155						
Penalty	27	23						
3rd Down: Made/Att	87/224	89/236						
3rd Down Pct.	38.8	37.7						
4th Down: Made/Att	3/15	8/18						
4th Down Pct.	20.0	44.4						
Possession Avg.	30:20	29:40						
Total Net Yards	4586	4963						
Avg. Per Game	286.6	310.2						
Total Plays	1014	1002						
Avg. Per Play	4.5	5.0						
Net Yards Rushing	2034	1642						
Avg. Per Game	127.1	102.6						
Total Rushes	490	479						
Net Yards Passing	2552	3321						
Avg. Per Game	159.5	207.6						
Sacked/Yards Lost	35/229	41/238						
Gross Yards	2781	3559						
Att./Completions	489/274	482/268						
Completion Pct.	56.0	55.6						
Had Intercepted	20	16						
Punts/Average	82/43.5	76/45.8						
Net Punting Avg.	82/36.8	76/38.9						
Penalties/Yards	79/691	106/854						
Fumbles/Ball Lost	18/12	28/13						
Touchdowns	26	30						
Rushing	8	8						
Passing	13	17						
Returns	5	5						

SCORE BY PERIOD								
	Q1	Q2	Q3	Q4	OT	Pts		
Steelers	40	86	70	67	0	263		
Opponents	24	112	63	101	3	303		

SCORI	NŒ							
	TD	Ru	Pa	Rt	PAT	FG	2Pt	Pts
N. Johnson	0	0	0	0	21/21	26/31	0	99
C. Johnson	7	0	7	0	0/0	0/0	2	46
Bettis	3	3	0	0	0/0	0/0	0	18
Fuamatu-Ma'afal	a 3	2	1	0	0/0	0/0	0	18
Bruener	2	0	2	0	0/0	0/0	0	12
Stewart	2	2	0	0	0/0	0/0	0	12
Washington	2	0	0	2	0/0	0/0	0	12
Blackwell	1	0	1	0	0/0	0/0	1	8
Coleman	1	0	1	0	0/0	0/0	0	6
Hawkins	1	0	1	0	0/0	0/0	0	6
Huntley	1	1	0	0	0/0	0/0	0	6
Lake	1	0	0	1	0/0	0/0	0	6
McAfee	1	0	0	1	0/0	0/0	0	6
Oldham	1	0	0	1	0/0	0/0	0	6
George	0	0	0	0	2/2	0/1	0	2
Steelers	26	8	13	5	23/23	26/32	3	263
Opponents	30	8	17	5	23/24	32/41	0	303
Sacks: Gildo	n 1	1.0, I	lenr	y 4.	0, Emn	nons 3.	5, Ha	rri-

son 3.5, Roye 3.5, D. Jones 3.0, Kirkland 2.5, Vrabel 2.5, Gibson 2.0, Holmes 1.5, Flowers 1.0, Lake 1.0, Steed 1.0, Oldham 0.5, Perry 0.5, Steelers: 41.0, Opponents: 35.0

2-Pt. Conversions: Steelers 3-3, Opponents 2-6

Rushing					
	No.	Yds	Avg	Long	TD
Bettis	316	1185	3.8	42	3
Stewart	81	406	5.0	56	2
Huntley	55	242	4.4	48	1
McAfee	18	111	6.2	14	0
Hawkins	10	41	4.1	14	0
Fuamatu-Ma'a	fala 7	30	4.3	10t	2
Ward	1	13	13.0	13	0
C. Johnson	1	4	4.0	4	0
Witman	1	2	2.0	2	0
Steelers	490	2034	4.2	56	8
Opponents	479	1642	3.4	37t	8
DECETVI	MC				

оррононко			٠	٠. ٠	•
RECEIVIN	G				
	No.	Yds	Avg	Long	TD
Hawkins	66	751	11.4	53	1
C. Johnson	65	815	12.5	55t	7
Blackwell	32	297	9.3	24t	1
Bruener	19	157	8.3	20	2
Bettis	16	90	5.6	26	0
Ward	15	246	16.4	45	0
Witman	13	74	5.7	15	0
Dunn	9	87	9.7	24	0
Fuamatu-Ma'afala	9	84	9.3	26t	1
Lester	9	46	5.1	9	0
McAfee	9	27	3.0	11	0
Coleman	4	49	12.3	13t	1
Lyons	3	19	6.3	11	0
Huntley	3	18	6.0	7	0
Stewart	1	17	17.0	17	0

1

274

268

4.0

2781 10.1

3559 13.3

INTERCE	PTIO	NS			
	No.	Yds	Avg	Long	TD
Washington	5	178	35.6	78t	2
Lake	4	33	8.3	27	1
Perry	2	69	34.5	40	0
Holmes	1	36	36.0	36	0
Oldham	1	14	14.0	14	0
Emmons	1	2	2.0	2	0
Flowers	1	2	2.0	2	0
Kirkland	1	1	1.0	1	0
Steelers	16	335	20.9	78t	3
Opponents	20	169	8.5	33	2

	No.	Yds	Avg	Net	TB	In	Lg	В
Miller	81	3530	43.6	36.8	12	34	73	0
Stewart	1	35.0	35.0	35.0	0	1	35	0
Steelers	82	3565	43.5	36.8	12	35	73	0
Opponents	76	3482	45.8	38.9	13	22	71	1

PUNTING

PUNT R	14(1)	:INE				
	Ret	FC	Yds	Avg	Long	TD
Hawkins	15	8	175	11.7	47	0
Coleman	10	3	53	5.3	12	0
Arnold	4	1	19	4.8	8	0
Blackwell	4	4	22	5.5	13	0
Steelers	33	16	269	8.2	47	0
Opponents	30	18	310	10.3	46	0

KICKOF	F RET	URNS			
	No.	Yds	Avg	Long	TD
Dunn	21	525	25.0	44	0
Blackwell	20	382	19.1	43	0
Huntley	6	119	19.8	26	0
Arnold	3	78	26.0	31	0
Lyons	2	-4	-2.0	6	0
Gibson	1	9	9.0	9	0
McAfee	1	10	10.0	25	0
Roye	1	0	0.0	0	0
Steelers	55	1112	20.2	44	0
Opponents	64	1212	18.9	53	0

	1-19	20-29	30-39	40-49	50+
N. Johnson	0/0	10/10	5/5	11/14	0/2
George	0/0	0/0	0/1	0/0	0/0
Steelers	0/0	10/10	5/6	11/14	0/2
Opponents	1/1	9/9	9/10	12/17	1/4
N. Johnson:	(27G,4	19G)(49	G)(47B)(33G,42N,	25G)
(40G,40G)(4	11G,42	G,40G)(34G,22G)	(52N)(4	5G,
21G)(38G,2	9G,410	G)(30G,3	8G,53N,2	25G)(49G	,
26G,43G)(2	7G)(22	G)(47N,	24G)		
George: [36]	BJ				

Opponents: (416,42N,42N,45N,256) (196,366) (476,52N) (446,486) (416,406) (206,286) (436,326) (51N,426,376) (466,246,226) (1(456,516,43N,356,426) (216,296,356) (396,376,338,216) (336,376,436,53N,46N,216)

Team Record

0

55t 13

86t 17

FIELD GOALS

PASSIN	3								
	Att	Cmp	Yds	Cmp%	TD	Int	Long	Sack/Lost	Rating
Stewart	458	252	2560	55.0	11	18	55t	33/211	62.9
Tomczak	30	21	204	70.0	2	2	42	2/18	83.2
Ward	1	1	17	100.0	0	0	17	0/0	118.8
Steelers	489	274	2781	56.0	13	20	55t	35/229	64.3
Opponents	482	268	3559	55.6	17	16	86t	41/238	77.1

Bishop

Steelers

Opponents

463

FOOTBALL STAFF

Tomczak

Quinn

Steelers

Opponents

24

2

466

554

16 185

1 10

253 3215

295 3681

1997 FINAL REGULAR-SEASON STATISTICS (Won 11, Lost 5)

SCH	141	111-							sco	111	5							INTER	7141	ניזיי	(1)			
Date	W-L	Score	C	Opponent		At	tend	ance		TE	Ru	Pa	Rt	PAT	FG 2	Pt P	ts		N	о.	Yds	Avg	Long	Т
8/31	L	37-7	0	Dallas			60	,396	N. Johns	on (0 0	0	0 40	/40 2	2/25	0 10	16	Woolford		4	91	22.8	34	
9/7	W	14-13	٧	Vashingto	n		58	,059	Stewart	1:	11	0		0/0	0/0	0 6	66	Perry		4	77	19.3	42	
9/22	L	30-21	а	at Jacksor	rville	е	73	,016	Bettis	9	7	2	0	0/0	0/0	0 5	54	Lake		3	16	5.3	11	
9/28	W	37-24	T	ennesse	е		57	,507	Thigpen	7	0	7	0	0/0	0/0	1 4	14	Oldham		2	16	8.0	8	
10/5	W	42-34	а	at Baltimo	re		64	,421	Bruener	6	6 0	6		0/0	0/0		36	Kirkland		2	14	7.0	11	
10/12	W	24-22	- 11	ndianapo	lis			,925	Hawkins		-	3	0	0/0	0/0		18	Scott		2	-4	-2.0	0	
10/19	W	26-10		at Cincinn	ati			,020	Blackwe			1	1	0/0	0/0	-	12	Henry		1	36	36.0	36	
10/26	W	23-17/0		lacksonvi				,011	C. Johns			2		0/0	0/0		12	Bell		1	10	10.0	7	
11/3	L	13-10	а	t Kansas	City	1		,301	Jones	ä		1	0	0/0	0/0		12	Conley		1	-3	3.0	3	
11/9	W	37-0		Baltimore				,669	Gildon	1		0	1	0/0	0/0	0	6	Steelers		20	253	12.7	42	
11/16	W	20-3		Cincinnati				,226	Lake	1		0		0/0	0/0	0	6	Opponents	1	L9	270	14.2	43	
11/23	L	23-20		at Philade	lphia	a		,166	Steelers	44				/40 2		1 3		DUNTT	NC					
11/30	W	26-20/0	Ta	at Arizona				,341	Opponer			24		/28 2		1 30	7	PUNTI	NG					
12/7	W	35-24		Denver				,739	Sacks: L										No. Y	ds	Avg	Net T	B In	Lg
12/13		24-21/0		at New En	_	ıd		,013	4.5, Conl								1	Miller	64 27	29 4	12.6 3	5.0 1	.1 17	72
12/21	L	16-6	а	at Tenness	see		50	,677	4.0, Lloy									Steelers	64 27	29 4	12.6 3	5.0 1	1 17	72
ΤΕΛ	м	TATE	٠,	TCC					Gibson 1						1.0,			Opponents	66 28	04 4	12.5	7.9	4 17	59
ILA	IIVI &	IAIL	-						Steelers 2-Pt. Cor						nente '	2.2		PUNT I	-)-6411	DΝ	6			
				Pittsbur	rgh	0	ppor		2-1 (. 001	IVEISI	Jiis. J	icei	C13 1-2	, орро	iieiits i	2-3	_	FUNT						
Total Fir		wns		326			28		RUS	HIN	G								Ret	FC		Avg	_	g T
Rushing	-			154			82						· · ·	_	_	_		Blackwell	23	6	149	6.5	15	i
Passing	_			157			17		D		N		Yds	Avg			D	Coleman	5	2	5	1.0	5	i
Penalty	_			15			26		Bettis		37		1665	4.4	34		7	Hawkins	4	2	68	17.0		
3rd Dov				98/21	6	1	102/2		Stewart			2	476 235	5.4	74t		1	Steelers	32	10	222	6.9	30	1
3rd Dov				44.7			44.		Jones			3	41	3.3	9		1	Opponents	23	6	271	11.8	38	ś
4th Dov				11/18	3		7/1		McAfee			5	17	3.4			0	KICKO	EE D	47	IDMG			
4th Dov				61.1			53.		Hawkins Blackwe			2	14	7.0	11		0	ATCAU			14116			
Posses		-		32:05			27:5		Tomczak			7	13	1.9	17		0		N	0.	Yds	Avg	Long	T
Total Ne				5542			470					r 5	11	2.2	4		0	Blackwell	3	32	791	24.7	97t	
Avg. Per		е		346.4			294		Witman Lester			2	9	4.5	6		0	Coleman	2	24	487	20.3	28	
Total Pla				1058			100		Thigpen			1	3	3.0	3		0	Adams	1	10	215	21.5	31	
Avg. Pei	-			5.2			4.7		Marsh			1	2	2.0	2		0	Vrabel		1	0	0.0	0	
Net Yard				2479			131		Miller			1	-7	-7.0	-7		0	Witman		1	10	10.0	10	
Avg. Pei		е		154.9	j		82.		Steelers		57		2479	4.3	74t		9	Steelers	6	57	1493	22.3	97t	
Total Ru				572			40		Opponer	ate.	40		1318	3.3	47		5	Opponents	- 7	74	1556	21.0	97t	
Net Yard		-		3063			338		орропе	its	40	13	1310	3.3			_	FIELD	COM					
Avg. Pei				191.4			211		REC	#17	ING							FIELD	GUAL	.5				
Sacked		s Lost		20/15			48/2					_	V-1-	A	1				1-19	20-	29 30	1-39	40-49	50
Gross Y				3215			368	-	T1 :		N		Yds	Avg	Long		D	N. Johnson	1/1	6	/6	8/8	6/8	1/
Att./Con				466/25	3	į	554/2		Thigpen			9	1398		69t		7	Steelers	1/1	6	/6	8/8	6/8	1
Comple				54.3			53.		C. Johns			16	568	12.3	49		2	Opponents	1/1	13/	14 11	/12	3/6	1.
Had Inte				19			20		Hawkins			8	555	12.3	44t		3	N. Johnson	(40B)	46N	,48G,2	5G,44G)(23G)	
Punts/A				64/42.			66/4		Bruener Jones			.8	117 96	6.5	18t		6 1	(43G,32G)(19G)(2	7G)(52G,22	G,39G)	(34G,2	5G)
Net Pur				64/35.			66/3								25 19t			(46G,40G)(40G,390	G)(5	1N)(36	G,34G,	31G)	
Penaltie				95/88			90/7		Bettis			.5	110 168	7.3	46		2	(23G,36G)						
Fumble		LOST		25/14	+		26/1		Blackwe Lester			.2 0	168	5.1	46 14		0	Opponents:						20G,
Touchd				44			31					4	29	7.3	14			45G,38N,27						
Rushin	•			19			5		Lyons McAfee			2	44	22.0	30		0	(376,276,3						NI)
Passing	_			22			24		Marsh			2	14	7.0	30		0	(256)(236,		نکارد	20,196	,46NJ[აას,ბპ	IN J
Returns	5			3			2		Adams			1	39	39.0	39		0	(346,296,2						
SCO	IRE	BY PE	R	IOD					Sadowsl	di .		1	12	12.0	12		0	• Team Red	cord					
					•		-	2	Botkin	u		1	11	11.0	11		0							
		0				04	OT	Pts	Witman			1	3	3.0	3		0							
Steeler		6	•		6 10		15	372	Steelers		25		3215	12.7	69t		2							
Oppone	ents	6	9	106 6	5 (67	0	307	Opponer	nte	29		3681	12.7	55		4							
									opponer	113	29		2001	12.3	55		•							
PAS	SIL	IG																						
c																								
			ltt	Cmp			Yds	Cm			Int	L	ong		/Lost	Rat								
Stewart	t	44	40	236	5	30	020	53	3.6 2:	1	17		69t	20	/152	7	5.2							
Inmera	. 1 .		2.4	10	:	1	OF	C.C		1	2		20+		0/0	C	0.0							

2 28t

0 10

69t

0 0 22 19

66.7 1

50.0

54.3 22

53.2 24 20 55

68.9

74.8

73.5

0/0

20/152

48/294

0/0 64.6

1996 FINAL REGULAR-SEASON STATISTICS (Won 10, Lost 6)

SCH	EDL	ILE		
Date	W-L	Score	Opponent	Attendance
9/1	L	24-9	at Jacksonville	70,210
9/8	W	31-17	Baltimore	57,241
9/16	W	24-6	Buffalo	59,002
9/29	W	30-16	Houston	58,608
10/7	W	17-7	at Kansas City	79,189
10/13	W	20-10	Cincinnati	58,875
10/20	L	23-13	at Houston	50,337
10/27	W	20-17	at Atlanta	58,760
11/3	W	42-6	St. Louis	58,148
11/10	L	34-24	at Cincinnati	57,265
11/17	W	28-3	Jacksonville	58,879
11/25	W	24-17	at Miami	73,489
12/1	L	31-17	at Baltimore	51,822
12/8	W	16-3	San Diego	56,368
12/15	L	25-15	San Francisco	59,823
12/22	L	18-14	at Carolina	72,217

	Pittsburgh	Opponent
Total First Downs	296	286
Rushing	138	80
Passing	146	174
Penalty	12	32
3rd Down: Made/Att	84/208	77/213
3rd Down Pct.	40.4	36.2
4th Down: Made/Att	4/10	4/11
4th Down Pct.	40.0	36.4
Possession Avg.	30:08	29:52
Total Net Yards	5140	4362
Avg. Per Game	321.3	272.6
Total Plays	1002	1009
Avg. Per Play	5.1	4.3
Net Yards Rushing	2299	1415
Avg. Per Game	143.7	88.4
Total Rushes	525	411
Net Yards Passing	2841	2947
Avg. Per Game	177.6	184.2
Sacked/Yards Lost	21/149	51/369
Gross Yards	2990	3316
Att./Completions	456/246	547/322
Completion Pct.	53.9	58.9
Had Intercepted	19	23
Punts/Average	72/40.7	86/43.8
Net Punting Avg.	72/33.7	86/38.1
Penalties/Yards	84/665	97/746
Fumbles/Ball Lost	27/14	28/17
Touchdowns	39	27
Rushing	18	7
Passing	15	17
Returns	6	3

84	115	92	53	0	344
67	85	42	63	0	257
	84 67				

SCORI	Νſε							
	TD	Ru	Pa	Rt	PAT	FG	2Pt	Pts
N. Johnson	0	0	0	0	37/37	23/30	0	106
Bettis	11	11	0	0	0/0	0/0	0	66
Stewart	8	5	3	0	0/0	0/0	0	48
Hastings	6	0	6	0	0/0	0/0	0	36
C. Johnson	3	0	3	0	0/0	0/0	1	20
Lake	2	0	0	2	0/0	0/0	0	12
Pegram	2	1	0	1	0/0	0/0	0	12
Thigpen	1	0	0	1	0/0	0/0	0	12
Woodson	2	0	0	2	0/0	0/0	0	12
Lester	1	1	0	0	0/0	0/0	0	6
Mills	1	0	1	0	0/0	0/0	0	6
Perry	1	0	0	1	0/0	0/0	0	6
Bruener	0	0	0	0	0/0	0/0	1	2
Steelers	39	18	15	6	37/37	23/30	2	344
Opponents	27	7	17	3	26/26	21/26	3	257
Sacks: Brov	/n 1	3.0, 0	Sildo	n 7.	0, Kirkl	and 4.0	, Buc	kner
3.0, Gibson	2.5,	Emm	nons	2.5	, Lake 2	2.0, Bell	2.0,	Ra-
votti 2.0, 0lo				•		•		
1.0, Woodso								
1.0, Lloyd 1		-				0.5, TN	11.0	,
Steelers: 51	L. 0, I	Oppo	nen	ts:	21.0			

2-Pt. Conversions: Steelers 2-2, Opponents 0-1	Ĺ

RUSHING	j				
	No.	Yds	Avg	Long	TD
Bettis	320	1431	4.5	50t	11
Pegram	97	509	5.2	27	1
Stewart	39	171	4.4	80t	5
Hastings	4	71	17.8	37	0
Witman	17	69	4.1	15	0
Mills	2	24	12.0	15	0
Lester	8	20	2.5	5t	1
McAfee	7	17	2.4	5	0
Richardson	5	17	3.4	8	0
Arnold	1	-3	-3.0	-3	0
Miller	2	-4	-2.0	0	0
Tomczak	22	-7	-0.3	6	0
Edge	1	-16	-16.0	-16	0
Steelers	525	2299	4.4	80t	18
Opponents	411	1415	3.4	33t	7
DECETVI	NG				

RECEIV	ING				
	No.	Yds	Avg	Long	TD
Hastings	72	739	10.3	38	6
C. Johnson	60	1008	16.8	70t	3
Bettis	22	122	5.5	16	C
Stewart	17	293	17.2	48	3
Pegram	17	112	6.6	14	0
Thigpen	12	244	20.3	39	2
Bruener	12	141	11.8	36	0
Mills	7	92	13.1	22	1
Lester	7	70	10.0	19	C
Arnold	6	76	12.7	26	(
McAfee	5	21	4.2	9	0
Botkin	4	36	9.0	17	0
Witman	2	15	7.5	11	(
Hayes	2	14	7.0	7	(
Holliday	1	7	7.0	7	(
Steelers	246	2990	12.2	70t	15
Opponents	322	3316	10.3	53	17

INTERCEPTIONS										
	No.	Yds	Avg	Long	TD					
Woodson	6	121	20.2	43t	1					
Perry	5	115	23.0	28	1					
Kirkland	4	12	3.0	6	0					
Brown	2	20	10.0	16	0					
Figures	2	13	6.5	13	0					
Lake	1	47	47.0	47t	1					
Olsavsky	1	5	5.0	5	0					
Williams	1	1	1.0	1	0					
Fuller	1	0	0.0	0	0					
Steelers	23	334	14.5	47t	3					
Opponents	19	234	12.3	61t	2					

	No.	Yds	Avg	Net	TB	In	Lg	В
Miller	55	2256	41.0	33.6	8	18	61	0
Edge	17	675	39.7	34.1	3	7	48	0
Steelers	72	2931	40.7	33.7	11	25	61	0
Opponents	86	3771	43.8	38.1	12	25	64	0

PUNTING

PUNT RETURNS										
	Ret	FC	Yds	Avg	Long	TD				
Hastings	37	12	242	6.5	33	0				
Arnold	2	0	6	3.0	5	0				
Jones	1	0	3	3.0	3	0				
Steelers	40	12	250	6.3	33	0				
Opponents	32	15	284	8.9	46	0				

KICKOFF RETURNS									
	No.	Yds	Avg	Long	TD				
Arnold	19	425	22.4	30	0				
Pegram	17	419	24.6	91t	1				
Mills	8	146	18.3	27	0				
Johnson	6	111	18.5	31	0				
Hastings	1	42	42.0	42	0				
Perry	1	8	8.0	8	0				
Witman	1	20	20.0	20	0				
Steelers	53	1171	22.1	91t	1				
Opponents	69	1509	21.9	90t	1				

Opponents		69 1	1509	21.9	90t	1
FIELD	GOA	LS				
	1-19	20-2	9 30	1-39	40-49	50+
N. Johnson	0/0	10/1	2 8	3/10	5/7	0/1
Steelers	0/0	10/1	2 8	3/10	5/7	0/1
Opponents	1/1	7/	7	6/7	6/9	1/2
Johnson: (4	8G,290	G,23G)	(35G)	(30G,	37B24B)	

336,366,366)[216,326,288,436][336,226][266, 388,296][276,206][(166,42N][51N][476,47N] [226][496,396,216]

Opponents: {526}(296)(316,456)(47N)
{43N}(196)(226,326,486)(416)(256,276)
{326,346}(406)(56N,416,48N)(406)(256)
{39N,226}(356,306,296)

PASSING	i								
	Att	Cmp	Yds	Cmp%	TD	Int	Long	Sack/Lost	Rating
Tomczak	401	222	2767	55.4	15	17	70t	16/105	71.8
Stewart	30	11	100	36.7	0	2	15	3/37	18.8
Miller	25	13	123	52.0	0	0	17	2/7	65.9
Steelers	456	246	2990	53.9	15	19	70t	21/149	68.0
Opponents	547	322	3316	58.9	17	23	53	51/369	69.2

1995 FINAL REGULAR-SEASON STATISTICS (Won 11, Lost 5)

001	12.1			
SCH	ייירו	JLE		
Date	W-L	Score	Opponent	Attendance
9/3	W	23-20	Detroit	58,002
9/10	W	34-17	at Houston	44,122
9/18	L	23-10	at Miami	72,874
9/24	L	44-24	Minnesota	57,853
10/1	W	31-16	San Diego	57,012
10/8	L	20-16	at Jacksonville	72,042
10/19	L	27-9	Cincinnati	56,684
10/29	W	24-7	Jacksonville	54,516
11/5	W	37-34/0T	at Chicago	61,838
11/13	W	20-3	Cleveland	58,67
11/19	W	49-31	at Cincinnati	54,636
11/26	W	20-17	at Cleveland	67,269
12/2	W	21-7	Houston	56,013
12/10	W	29-10	at Oakland	53,516
12/16	W	41-27	New England	57,158
12/24	L	24-19	at Green Bay	60,649
TEA	M S	TATIS	TICS	
			Pittsburgh	Opponent
Total Fi	st Do	wns	344	272
Rushin	g		117	67
Passing	3		193	181
Penalty			34	24
3rd Dov	vn: Ma	de/Att	97/230	68/202

	Pittsburgh	Opponent
Total First Downs	344	272
Rushing	117	67
Passing	193	181
Penalty	34	24
3rd Down: Made/Att	97/230	68/202
3rd Down Pct.	42.2	33.7
4th Down: Made/Att	11/20	8/13
4th Down Pct.	55.0	61.5
Possession Avg.	32:36	27:24
Total Net Yards	5769	4561
Avg. Per Game	360.6	285.1
Total Plays	1110	943
Avg. Per Play	5.2	4.8
Net Yards Rushing	1852	1321
Avg. Per Game	115.8	82.6
Total Rushes	494	370
Net Yards Passing	3917	3240
Avg. Per Game	244.8	202.5
Sacked/Yards Lost	24/176	42/272
Gross Yards	4093	3512
Att./Completions	592/348	531/314
Completion Pct.	58.8	59.1
Had Intercepted	21	22
Punts/Average	59/40.1	85/43.3
Net Punting Avg.	59/33.3	85/36.3
Penalties/Yards	109/839	101/931
Fumbles/Ball Lost	24/13	30/12
Touchdowns	44	37
Rushing	17	9
Passing	21	24
Returns	6	4

SCORE BY	PER	IOD		
		U5		

	Q1	Q2	Û3	Q4	OT	Pts
Steelers	72	137	60	135	3	407
Opponents	33	124	109	61	0	327

SCORI	ΝŒ							
	TD	Ru	Pa	Rt	PAT	FG	2Pt	Pts
N. Johnson	0	0	0	0	39/39	340/41	0	141
Morris	9	9	0	0	0/0	0/0	0	54
Mills	8	0	8	0	0/0	0/0	0	48
Pegram	6	5	1	0	0/0	0/0	0	38
Thigpen	5	0	5	0	0/0	0/0	1	30
Bruener	3	0	3	0	0/0	0/0	0	18
Hastings	2	0	1	1	0/0	0/0	0	12
Stewart	2	1	1	0	0/0	0/0	0	12
Avery	1	0	1	0	0/0	0/0	0	6
Buckner	1	0	0	1	0/0	0/0	0	6
Lake	1	0	0	1	0/0	0/0	0	6
Lester	1	1	0	0	0/0	0/0	0	6
Mays	1	0	0	1	0/0	0/0	0	6
McAfee	1	1	0	0	0/0	0/0	0	6
Oldham	1	0	0	1	0/0	0/0	0	6
J. Williams	1	0	1	0	0/0	0/0	0	6
W. Williams	1	0	0	1	0/0	0/0	0	6
Steelers	44	17	21	6	39/39	34/41	1	407

Steelers 44 17 21 6 39/39 34/41 1 407 pponents 37 9 24 4 34/34 23/25 0 327 Sacks: Greene 9.0, Seals 8.5, Lloyd 6.5, Brown 5.5, Buckner 3.0, Gildon 3.0, Henry 2.0, Lake 1.5, Kirkland 1.0, Olsavsky 1.0, Steed 1.0, Steelers: 42.0, Opponents: 24.0

2-Pt. Conversions: Steelers 1-5, Opponents 1-3

RUSHING

	No.	Yds	Avg	Long	TE
Pegram	213	813	3.8	38	Ę
Morris	148	559	3.8	30t	9
McAfee	39	156	4.0	22t	1
J. Williams	29	110	3.8	31	(
Stewart	15	86	5.7	22t	1
O'Donnell	24	45	1.9	14	(
Mills	5	39	7.8	20	(
Tomczak	11	25	2.3	11	(
Hastings	1	14	14.0	14	(
Lester	5	9	1.8	3	1
Avery	1	3	3.0	3	(
Miller	1	2	2.0	2	(
Thigpen	1	1	1.0	1	(
C. Johnson	1	-10	-10.0	-10	(
Steelers	494	1852	3.7	38	17
Opponents	370	1321	3.6	58t	9

RECETVING

KEGETVI	1115				
	No.	Yds	Avg	Long	TD
Thigpen	85	1307	15.4	43	5
Hastings	48	502	10.5	36	1
Mills	39	679	17.4	62t	8
C. Johnson	38	432	11.4	33	0
Bruener	26	238	9.2	29	3
Pegram	26	206	7.9	22	1
J. Williams	24	127	5.3	20	1
McAfee	15	88	5.9	18	0
Stewart	14	235	16.8	71t	1
Hayes	11	113	10.3	32	0
Avery	11	82	7.5	18t	1
Morris	8	36	4.5	13	0
Barnes	3	48	16.0	25	0
Steelers	348	4093	11.8	71t	21
Opponents	314	3512	11.2	76t	24

PASSING									
	Att	Cmp	Yds	Cmp%	TD	Int	Long	Sack/Lost	Rating
O'Donnell	416	246	2970	59.1	17	7	71t	15/126	87.7
Tomczak	113	65	666	57.5	1	9	29	6/42	44.3
Miller	56	32	397	57.1	2	5	42t	2/8	53.9
Stewart	7	5	60	71.4	1	0	32	0/0	136.9
Steelers	592	348	4093	58.8	21	21	71t	24/176	76.9
Opponents	531	314	3512	59.1	24	22	76t	42/272	76.7

INTERCEPTIONS									
	No.	Yds	Avg	Long	TD				
W. Williams	7	122	17.4	63t	1				
Perry	4	71	17.8	26	0				
Lloyd	3	85	28.3	52	0				
Mays	2	35	17.5	32t	1				
Bell	2	4	2.0	4	0				
Lake	1	32	32.0	32t	1				
Oldham	1	12	12.0	12	0				
Greene	1	0	0.0	0	0				
Seals	1	0	0.0	0	0				
Steelers	22	361	16.4	63t	3				
Opponents	21	185	8.8	60t	3				

PUNTING

 No.
 Yds
 Avg
 Net
 TB
 In
 Lg B

 Stark
 59 2368
 40.1
 33.3
 11
 20
 64
 0

 Steelers
 59 2368
 40.1
 33.3
 11
 20
 64
 0

 Opponents
 85 3682
 43.3
 36.3
 6
 19
 66
 0

PUNT RETURNS

Ret FC Yds TD Avg Long Hastings 48 8 474 9.9 72t 1 Steelers 48 8 474 99 72t 1 Opponents 22 9 186 8.5 16 0

KICKOFF RETURNS

	No.	Yds	Avg	Long	TD
Mills	54	1306	24.2	57	0
McAfee	5	56	11.2	25	0
Pegram	4	85	21.3	28	0
Bruener	2	19	9.5	10	0
Johnson	2	47	23.5	40	0
Gibson	1	10	10.0	10	0
T. Greene	1	7	7.0	7	0
Steelers	69	1530	22.2	57	0
Opponents	88	1544	17.5	62	0

FIELD GOALS

1-19 20-29 30-39

40-49 50+

1994 FINAL REGULAR-SEASON STATISTICS (Won 12, Lost 4)

SCHEDULE								
Date	W-L	Score	Opponent	Attendance				
9/4	L	26-9	Dallas	55,049				
9/11	W	17-10	at Cleveland	73,018				
9/18	W	31-21	Indianapolis	51,769				
9/25	L	30-13	at Seattle	64,351				
10/3	W	30-14	Houston	78,441				
10/16	W	14-10	Cincinnati	54,328				
10/23	W	10-6	at N.Y. Giants	57,659				
10/30	L	20-17/0T	at Arizona	69,405				
11/6	W	12-9/0T	at Houston	68,498				
11/14	W	23-10	Buffalo	56,702				
11/20	W	16-13/0T	Miami	50,925				
11/27	W	21-3	at L.A. Raiders	63,925				
12/4	W	38-15	at Cincinnati	55,811				
12/11	W	14-3	Philadelphia	78,164				
12/18	W	17-7	Cleveland	58,183				
12/24	L	37-34	at San Diego	50,809				

TEAM STATISTICS								
	Pittsburgh	Opponent						
Total First Downs	307	262						
Rushing	138	76						
Passing	148	156						
Penalty	21	30						
3rd Down: Made/Att	89/228	72/225						
3rd Down Pct.	39.0	32.0						
4th Down: Made/Att	4/10	11/19						
4th Down Pct.	40.0	57.9						
Possession Avg.	31:58	28:02						
Total Net Yards	5144	4326						
Avg. Per Game	321.5	270.4						
Total Plays	1048	1008						
Avg. Per Play	4.9	4.3						
Net Yards Rushing	2180	1452						
Avg. Per Game	136.3	90.8						
Total Rushes	546	421						
Net Yards Passing	2964	2874						
Avg. Per Game	185.3	179.6						
Sacked/Yards Lost	39/283	55/382						
Gross Yards	3247	3256						
Att./Completions	463/266	532/280						
Completion Pct.	57.5	52.6						
Had Intercepted	9	17						
Punts/Average	97/39.7	97/42.2						
Net Punting Avg.	97/35.7	97/37.0						
Penalties/Yards	119/974	91/763						
Fumbles/Ball Lost	18/8	31/14						
Touchdowns	35	23						
Rushing	15	7						
Passing	17	12						
Returns	3	4						

SCORE BY PERIOD							
	Q1	Q2	Q3	Q4	OT	Pts	
Steelers	64	106	20	120	6	316	
Opponents	50	86	31	64	3	234	

SCORI	SCORING								
	TD	Ru	Pa	Rt	PAT	FG	2Pt	Pts	
Anderson	0	0	0	0	32/32	24/29	0	104	
Morris	7	7	0	0	0/0	0/0	0	42	
Foster	5	5	0	0	0/0	0/0	0	30	
Green	4	0	4	0	0/0	0/0	0	24	
Thigpen	4	0	4	0	0/0	0/0	0	24	
Johnson	3	0	3	0	0/0	0/0	0	18	
J. Williams	3	1	2	0	0/0	0/0	0	18	
Hastings	2	0	2	0	0/0	0/0	0	12	
McAfee (LG)	2	2	0	0	0/0	0/0	0	12	
McAfee (TM)	1	1	0	0	0/0	0/0	0	6	
Woodson	2	0	0	2	0/0	0/0	0	12	
Hayes	1	0	1	0	0/0	0/0	0	6	
Mills	1	0	1	0	0/0	0/0	0	6	
O'Donnell	1	1	0	0	0/0	0/0	0	6	
G. Williams	1	0	0	1	0/0	0/0	0	6	
Stone	0	0	0	0	0/0	0/0	1	2	
Steelers	35	15	17	3	32/32	24/29	1	316	
Opponents	23	7	12	4	22/22	24/29	0	234	
Sacks: Gree	ne 1	4.0,	Lloy	d 1	0.0, Bro	own 8.5	, Sea	als	

Sacks: Greene 14.0, Lloyd 10.0, Brown 8.5, Seals 7.0, Kirkland 3.0, Woodson 3.0, Buckner 2.0, Gildon 2.0, Steed 2.0, Williams 1.5, Figures 1.0, Lake 1.0, Steelers: 55.0, Opponents: 39.0

2-Pt. Conversions: Steelers 1-3, Opponents 1-1

RUSHING									
	No.	Yds	Avg	Long	TD				
Foster	216	851	3.9	29t	5				
Morris	198	836	4.2	20	7				
J. Williams	68	317	4.7	23	1				
O'Donnell	31	80	2.6	18	1				
McAfee (LG)	18	51	2.8	13	2				
McAfee (TM)	16	56	3.50	13	1				
Tomczak	4	22	5.5	13	0				
Mills	3	18	6.0	17	0				
Stone	2	7	3.5	4	0				
Avery	2	4	2.0	5	0				
Anderson	1	3	3.0	3	0				
Johnson	4	-1	-0.2	7	0				
Royals	1	-13	-13.0	-13	0				
Steelers	546	2180	4.0	29t	15				
Opponents	421	1452	3.4	46	7				
RECETVI	MC								

RECEIVING									
	No.	Yds	Avg	Long	TD				
J. Williams	51	378	7.4	23	2				
Green	46	618	13.4	46	4				
Johnson	38	577	15.2	84t	3				
Thigpen	36	546	15.2	60t	4				
Morris	22	204	9.3	49	0				
Hastings	20	281	14.1	46	2				
Foster	20	124	6.2	27	0				
Mills	19	384	20.2	43	1				
Stone	7	81	11.6	25	0				
Hayes	5	50	10.0	17	1				
McAfee (LG)	1	4	4.0	4	0				
Avery	1	2	2.0	2	0				
Keith	1	2	2.0	2	0				
Steelers	266	3247	12.2	84t	17				
Opponents	280	3249	11.6	76t	12				

PASSING	3								
	Att	Cmp	Yds	Cmp%	TD	Int	Long	Sack/Lost	Rating
O'Donnell	370	212	2443	57.3	13	9	60t	35/250	78.9
Tomczak	93	54	804	58.1	4	0	84t	4/33	100.8
Steelers	463	266	3247	57.5	17	9	84t	39/283	83.3
Opponents	532	280	3256	52.6	12	17	76t	55/382	65.6

INTERCEPTIONS										
	No.	Yds	Avg	Long	TD					
Perry	7	112	16.0	42	0					
Woodson	4	109	27.3	37t	2					
Kirkland	2	0	0.0	0	0					
Brown	1	9	9.0	9	0					
Lloyd	1	8	8.0	8	0					
Lake	1	2	2.0	2	0					
G. Jones	1	0	0.0	0	0					
Steelers	17	240	14.1	42	2					
Opponents	9	106	11.8	35t	1					
PUNTIN	5									

PUNIING								
	No.	Yds	Avg	Net	ТВ	In	Lg	В
Royals	97	3849	39.7	35.7	6	35	64	0
Steelers	97	3849	39.7	35.7	6	35	64	0
Opponents	97	4096	42.2	37.0	4	31	59	0
DUNT	.12	201.5	V.D.					

EIU	1111				
Ret	FC	Yds	Avg	Long	TD
39	9	319	8.2	42	0
15	7	90	6.0	15	0
2	0	15	7.5	12	0
56	16	424	7.6	42	0
39	23	263	6.7	19	0
	Ret 39 15 2 56	Ret FC 39 9 15 7 2 0 56 16	Ret FC Yds 39 9 319 15 7 90 2 0 15 56 16 424	Ret FC Yds Avg 39 9 319 8.2 15 7 90 6.0 2 0 15 7.5 56 16 424 7.6	39 9 319 8.2 42 15 7 90 6.0 15 2 0 15 7.5 12 56 16 424 7.6 42

	No.	Yds	Avg	Long	TD
Johnson	16	345	21.6	71	C
Woodson	15	365	24.3	54	0
Stone	11	182	16.5	31	C
McAfee (LG)	7	113	16.1	29	0
Thigpen	5	121	24.2	31	0
Morris	4	114	28.5	45	0
Mills	2	6	3.0	6	C
Zgonina	2	8	4.0	8	0
Steelers	55	1141	20.7	71	0
Opponents	68	1530	22.5	95t	2

FIELU GUALS						
	1-19	20-29	30-39	40-49	50+	
Anderson	1/1	7/8	8/9	7/9	1/2	
Steelers	1/1	7/8	8/9	7/9	1/2	
Opponents	1/1	4/5	10/13	7/8	2/2	
Anderson: (4	41G)(4	6N,25G)	(46G)(3	1G,38G)(42G,	
25G,22G)(29G)(23G)(50G,39G,37G,40G)(39G,						
39G,30G)(19G,48G,39G)(49N,54N,27N)(41G)						
(49G,32N)(2	28G,28	(G)				

Opponents: (406,316,216,326)[236,32N] [](316,406,316)[48N](476)[196,496] [206,26N,516](326,496,386)[526,32B] [346,36N,486](326)[216](376,406,326)

8	
	467

1993 FINAL REGULAR-SEASON STATISTICS (Won 9, Lost 7)

SCH	EDL	ILE		
Date	W-L	Score	Opponent	Attendance
9/5	L	24-13	San Francisco	57,502
9/12	L	27-0	at L.A. Rams	50,588
9/19	W	34-7	Cincinnati	53,682
9/27	W	45-17	at Atlanta	65,477
10/10	W	16-3	San Diego	55,264
10/17	W	37-14	New Orleans	56,056
10/24	L	28-23	at Cleveland	78,118
11/7	W	24-16	at Cincinnati	51,202
11/15	W	23-0	Buffalo	60,265
11/21	L	37-13	at Denver	74,840
11/28	L	23-3	at Houston	61,238
12/5	W	17-14	New England	51,358
12/13	W	21-20	at Miami	70,232
12/19	L	26-17	Houston	57,592
12/26	L	16-6	at Seattle	51,814
1/2	W	16-9	Cleveland	49,208

SCORI	Νſε							
	TD	Ru	Pa	Rt	PAT	FG	2Pt	Pts
Anderson	0	0	0	0	32/32	28/30	0	116
Foster	9	8	1	0	0/0	0/0	0	54
Green	5	0	5	0	0/0	0/0	0	30
Hoge	5	1	4	0	0/0	0/0	0	30
Stone	3	1	2	0	0/0	0/0	0	18
Thigpen	3	0	3	0	0/0	0/0	0	18
Thompson	3	3	0	0	0/0	0/0	0	18
Davidson	1	0	0	1	0/0	0/0	0	6
Kirkland	1	0	0	1	0/0	0/0	0	6
Mills	1	0	1	0	0/0	0/0	0	6
Woodson	1	0	0	1	0/0	0/0	0	6
Steelers	32	13	16	3	32/32	28/30	0	308
Opponents	30	6	16	8	29/30	24/29	0	281
Sacks: Gree	ene 1	12.5,	Eva	ns 6	.5, Llo	yd 6.0, I	Lake	5.0,
Brown 3.0,	Davi	dson	2.5	, Wo	odson	2.0, Ste	ed 1	5,
Kirkland 1.0), G.	Willia	ams	1.0,	Henry	1.0, St	eeler	s:
42.0, Oppo	nent	s: 48	3.0					
2-Pt. Conve	ersio	ns: S	iteel	ers	0-0, 0	ponen	ts 0-	0

INTERC	INTERCEPTIONS										
	No.	Yds	Avg	Long	TD						
Woodson	8	138	17.3	63t	1						
Perry	4	61	15.3	30	0						
Lake	4	31	7.8	26	0						
Johnson	3	51	17.0	26	0						
Figures	1	78	78.0	78	0						
Henry	1	10	10.0	10	0						
Davidson	1	6	6.0	6	0						
Steelers	24	386	16.1	78	1						
Opponents	12	216	18.0	97t	2						
PUNTIN	G										

	No.	Yds	Avg	Net	TB	In	Lg	В
Royals	89	3781	42.5	34.2	3	28	61	0
Steelers	89	3781	42.5	34.2	3	28	61	0
Opponents	82	3600	43.9	38.1	6	23	58	0
PUNT	:14	TURI	٧s					

RUSHIN	G				
	No.	Yds	Avg	Long	TD
Thompson	205	763	3.7	36	3
Foster	177	711	4.0	38	8
Hoge	51	249	4.9	30	1
Stone	12	121	10.1	38t	1
O'Donnell	26	111	4.3	27	0
Worley	10	33	3.3	8	0
Mills	3	12	4.0	19	0
Cuthbert	1	7	7.0	7	0
Woodson	1	0	0.0	0	0
Tomczak	5	-4	-0.8	2	0
Steelers	491	2003	4.1	38t	13
Opponents	399	1368	3.4	37	6
RECEIVE	NG				
	No.	Yds	Avg	Long	TD
Green	63	942	15.0	71t	5
Stone	41	587	14.3	44	2
Graham	38	579	15.2	51	0
Thompson	38	259	6.8	28	0
Hoge	33	247	7.5	18	4
Mills	29	386	13.3	30	1

	Ret	FC	Yds	Avg	Long	TD
Woodson	41	11	338	8.2	39	0
Figures	5	2	15	3.0	6	0
Steelers	46	13	353	7.7	39	0
Opponents	50	16	678	13.6	91t	3
KICKO	FF RI	= 1(U	RNS			
	N	0.	Yds	Avg	Long	TD
Woodson	1	15	294	19.6	44	0
Hastings	1	12	177	14.8	22	0

Steelers

Opponents 0/0

1/1

Thompson		4	7	7 1	9.3	2	7	0
Worley		4	8!	5 2	1.3	2	6	0
Hoge		3	33	3 1	1.0	1	5	0
Cooper		1	- 1	2	2.0		2	0
Thigpen		1	2	3 2	3.0	2	3	0
Williams		1	19	9 1	9.0	1	9	0
Steelers		52	87	3 1	6.9	4	4	0
Opponents		54	116	5 2	1.6	97	t	1
FIELD	GOA	LS						
	1-19	20	-29	30-3	9	40-4	9	50+
Anderson	1/1		8/9	14/1	4	5/	6	0/0

8/9 14/14

7/7 9/10

5/6 0/0

6/9

		Pitts	burgh	1	Oppor	nent		
Total First Downs		3	07		26	7		
Rushing		1	116			74		
Passing		1	80		16	3		
Penalty		1	1		30)		
3rd Down: Made/At	t	92/	235		68/2	01		
3rd Down Pct.		3	9.1		33.	8		
Total Net Yards		52	235		453	31		
Avg. Per Game		32	7.2		283	.2		
Total Plays		10	179		96	2		
Avg. Per Play		4	.9		4.7	7		
Net Yards Rushing		20	003		136	8		
Avg. Per Game		12	125.2					
Total Rushes		4	91		399			
Net Yards Passing		32	232	3163				
Avg. Per Game		20	2.2	197.7				
Sacked/Yards Lost		48/	374		42/2	77		
Gross Yards		36	606		344	10		
Att./Completions		540	/299		521/	277		
Completion Pct.		5	5.4		53.	2		
Had Intercepted		1	2		24	ļ		
Punts/Average		89/	42.5		82/4	3.9		
Net Punting Avg.		89/	34.2		82/3	8.1		
Penalties/Yards		100	/861		77/6	52		
Fumbles/Ball Lost		28	/15		37/	14		
Touchdowns		3	32		30)		
Rushing		1	3		6			
Passing		1	6		16	5		
Returns			3		8			
SCORE BY	PER	IOD						

Penalties/Yards		100	/861		77/6	52	Mills	29	386	13.3	30	1
Fumbles/Ball Lost		28	/15		37/	14	Foster	27	217	8.0	21	1
Touchdowns		3	32		30)	Thigpen	9	154	17.1	39t	3
Rushing		1	13		6		Cooper	9	112	12.4	38	0
Passing		1	16		16	3	Davenport	4	51	12.8	19	0
Returns			3		8		Hastings	3	44	14.7	18	0
							Worley	3	13	4.3	9	0
SCORE BY	PER	1(1)1					Jorden	1	12	12.0	12	0
	01	02	03	04	OT	Pts	Cuthbert	1	3	3.0	3	0
Steelers	38	110	79	81	0	308	Steelers	299	3606	12.1	71t	16
Opponents	75	102	40	64	0	281	Opponents	277	3440	12.4	66t	16
DACCING												

PASSING									
	Att	Cmp	Yds	Cmp%	TD	Int	Long	Sack/Lost	Rating
O'Donnell	486	270	3208	55.6	14	7	71t	41/331	79.5
Tomczak	54	29	398	53.7	2	5	39t	7/43	51.3
Steelers	540	299	3606	55.4	16	12	71t	48/374	76.7
Opponents	521	277	3440	53.2	16	24	66t	42/277	64.9

1 0

1992 FINAL REGULAR-SEASON STATISTICS (Won 11, Lost 5)

SCH		LE		
Date	W-L	Score	Opponent	Attendance
9/6	W	29-24	at Houston	63,713
9/13	W	27-10	N.Y. Jets	56,050
9/20	W	23-6	at San Diego	46,127
9/27	L	17-3	at Green Bay	58,724
10/11	L	17-9	at Cleveland	78,080
10/19	W	20-0	Cincinnati	55,411
10/25	W	27-3	at Kansas City	76,175
11/1	W	21-20	Houston	58,074
11/8	L	28-20	at Buffalo	80,924
11/15	W	17-14	Detroit	52,242
11/22	W	30-14	Indianapolis	51,101
11/29	W	21-9	at Cincinnati	54,253
12/6	W	20-14	Seattle	47,015
12/13	L	30-6	at Chicago	52,904
12/20	L	6-3	Minnesota	53,613
12/27	W	23-13	Cleveland	53,776

TEAM STATISTICS								
	Pittsburgh	Opponent						
Total First Downs	284	266						
Rushing	119	99						
Passing	143	146						
Penalty	22	21						
3rd Down: Made/Att	73/211	65/195						
3rd Down Pct.	34.6	33.3						
Total Net Yards	4906	4658						
Avg. Per Game	306.6	291.1						
Total Plays	989	949						
Avg. Per Play	5.0	4.9						
Net Yards Rushing	2156	1841						
Avg. Per Game	134.8	115.1						
Total Rushes	518	425						
Net Yards Passing	2750	2817						
Avg. Per Game	171.9	176.1						
Sacked/Yards Lost	36/248	40/296						
Gross Yards	3046	3065						
Att./Completions	431/249	478/252						
Completion Pct.	57.8	52.7						
Had Intercepted	14	22						
Punts/Average	74/42.1	74/42.0						
Net Punting Avg.	74/35.6	84/34.4						
Penalties/Yards	106/941	104/814						
Fumbles/Ball Lost	28/18	34/21						
Touchdowns	31	24						
Rushing	13	6						
Passing	15	15						
Returns	3	3						
00005 BY 05	0700							

SCORE B	Y PER	IUU				
	Q1	Q2	Q 3	Q4	OT	Pts
Steelers	58	90	51	100	0	299
Opponents	33	86	56	50	0	225

PASSING									
	Att	Cmp	Yds	Cmp%	TD	Int	Long	Sack/Lost	Rating
O'Donnell	313	185	2283	59.1	13	9	51	27/208	83.6
Brister	116	63	719	54.3	2	5	42	13/88	61.0
Foster	1	0	0	0.0	0	0	0	0/0	39.6
Royals	1	1	44	100.0	0	0	44	0/0	118.8
Steelers	431	249	3046	57.8	15	14	51	40/296	77.7
Opponents	478	252	3065	52.7	15	22	81	36/248	64.0

Opponents

SCORI	N[:							
	TD	Ru	Pa	Rt	PAT	FG	2Pt	Pts
Anderson	0	0	0	0	29/31	28/36	0	113
Foster	11	11	0	0	0/0	0/0	0	66
Cooper	3	0	3	0	0/0	0/0	0	18
Mills	3	0	3	0	0/0	0/0	0	18
Stone	3	0	3	0	0/0	0/0	0	18
Green	2	0	2	0	0/0	0/0	0	12
Jorden	2	0	2	0	0/0	0/0	0	12
Davenport	1	0	0	1	0/0	0/0	0	6
Graham	1	0	1	0	0/0	0/0	0	6
Griffin	1	0	0	1	0/0	0/0	0	6
Hoge	1	0	1	0	0/0	0/0	0	6
O'Donnell	1	1	0	0	0/0	0/0	0	6
Thompson	1	1	0	0	0/0	0/0	0	6
Woodson	0	0	0	1	0/0	0/0	0	6
Steelers	31	13	15	3	29/31	28/36	0	299
Opponents	24	6	15	3	24/24	19/28	0	225
Sacks: Lloy	d 6.	5, Wo	ods	on (6.0, Wil	liams 4	.5, E	vans
3.0, Little 3	.0, W	lilliar	ns 3	.0, 1	Nickers	on 2.0,	Lake	2.0
Jones 2.0,			2.0,	Ho	we 2.0,	Steele	rs: 4	0.0,
Opponents	: 36.	.0						

2-Pt. Conversions: Steelers 0-0, Opponents 0-0

RUSHING	;				
	No.	Yds	Avg	Long	TD
Foster	390	1690	4.3	69	11
Thompson	35	157	4.5	25	1
Hoge	41	150	3.7	15	0
Stone	12	118	9.8	30	0
Mills	1	20	20.0	20	0
Brister	10	16	1.6	8	0
D'Donnell	27	5	0.2	9	1
Williams	2	0	0.0	2	0
Steelers	518	2156	4.2	69	13
Opponents	435	1841	4.2	44	6
RECEIVI	NG				

KECEIVI	NG				
	No.	Yds	Avg	Long	TD
Graham	49	711	14.5	51	1
oster	36	344	9.6	42	0
Stone	34	501	14.7	49	3
Mills	30	383	12.8	22	3
loge	28	231	8.3	20	1
hompson	22	278	12.6	29	0
Cooper	16	197	12.3	27	3
Green	14	152	10.9	24	2
Davenport	9	136	15.1	31	0
Jorden	6	28	4.7	8	2
Didio	3	39	13.0	18	0
Williams	1	44	44.0	44	0
higpen	1	2	2.0	2	0
Steelers	249	3046	12.2	51	15

252 3065 12.2

INTERC	EPTIO	NS			
	No.	Yds	Avg	Long	TD
Perry	6	69	11.5	34	0
Johnson	5	67	13.4	35	0
Woodson	4	90	22.5	57	0
Griffin	3	98	32.7	65t	1
Little	2	6	3.0	6	0
Lloyd	1	35	35.0	35	0
Williams	1	4	4.0	4	0
Shelton	0	15	-	15	0
Steelers	22	384	17.5	65t	1
Opponents	14	235	16.8	77t	1

PUNTING

No. Yds Avg Net TB In Lg B 73 3119 42.7 35.6 9 22 58 1 73 3119 42.7 35.6 9 22 58 1 Opponents 74 3107 42.0 34.4 10 12 84 1

PUNT RETURNS							
	Ret	FC	Yds	Avg	Long	TD	
Woodson	32	13	364	11.4	80t	1	
Steelers	32	13	364	11.4	80t	1	
Opponents	39	7	308	7.9	36	0	

KICKUFF	REI	UME			
	No.	Yds	Avg	Long	TD
Woodson	25	469	18.8	32	0
Stone	12	219	18.3	28	0
Thompson	2	51	25.5	33	0
Thigpen	2	44	22.0	29	0
Hoge	2	28	14.0	17	0
Bentley	1	17	17.0	17	0
Mills	1	11	11.0	11	0
Cooper	1	8	8.0	8	0
Campbell	1	0	0.0	0	0
Williams	1	0	0.0	0	0
Steelers	48	847	17.6	33	0
Opponents	52	1052	20.2	48	0

FIELD	G(O/A)	LS			
	1-19	20-29	30-39	40-49	50+
Anderson	0/0	12/13	12/15	4/6	0/2
Steelers	0/0	12/13	12/15	4/6	0/2
Opponents	1/1	5/7	8/11	3/7	2/2

• Team Record

1991 FINAL REGULAR-SEASON STATISTICS (Won 7, Lost 9)

SCH	EDL	JLE		
Date	W-L	Score	Opponent	Attendance
9/1	W	26-20	San Diego	55,848
9/8	L	52-34	at Buffalo	79,545
9/15	W	20-6	New England	53,703
9/22	L	23-14	at Philadelphia	65,511
10/6	W	21-3	at Indianapolis	55,383
10/14	L	23-20	N.Y. Giants	57,608
10/20	L	27-7	Seattle	54,678
10/27	L	17-14	at Cleveland	78,285
11/3	L	20-13	at Denver	70,973
11/10	W	33-27/0T	at Cincinnati	55,503
11/17	L	41-14	Washington	56,813
11/24	W	26-24	Houston	45,795
11/28	L	20-10	at Dallas	62,253
12/8	L	31-6	at Houston	59,225
12/15	W	17-10	Cincinnati	35,420
12/22	W	17-10	Cleveland	47,070

TEAM STATISTICS							
	Pittsburgh	Opponent					
Total First Downs	254	320					
Rushing	82	98					
Passing	158	194					
Penalty	14	28					
3rd Down: Made/Att	62/197	94/218					
3rd Down Pct.	31.5	43.1					
Total Net Yards	4581	5168					
Avg. Per Game	286.3	323.0					
Total Plays	915	1039					
Avg. Per Play	5.0	5.0					
Net Yards Rushing	1627	1582					
Avg. Per Game	101.7	98.9					
Total Rushes	394	466					
Net Yards Passing	2954	3586					
Avg. Per Game	186.4	224.1					
Sacked/Yards Lost	45/359	38/257					
Gross Yards	3313	3843					
Att./Completions	476/259	535/334					
Completion Pct.	54.4	62.4					
Had Intercepted	19	16					
Punts/Average	75/39.9	65/41.6					
Net Punting Avg.	75/36.3	84/35.3					
Penalties/Yards	116/933	84/685					
Fumbles/Ball Lost	37/14	27/11					
Touchdowns	32	38					
Rushing	8	14					
Passing	20	21					
Returns	4	3					
SCORE BY PE	RIOD						

JUURE D	FER	LUL				
	Q1	Q2	Q3	Q4	OT	Pts
Steelers	42	53	67	124	6	292
Opponents	61	116	54	113	0	344

	TD	Ru	Pa	Rt	PAT	FG	2Pt	Pts
Anderson	0	0	0	0.3	31/31	23/33	0	100
Green	6	0	6	0	0/0	0/0	0	36
Stone	5	0	5	0	0/0	0/0	0	30
W. Williams	4	4	0	0	0/0	0/0	0	24
Hoge	3	2	1	0	0/0	0/0	0	18
Cooper	2	0	2	0	0/0	0/0	0	12
Foster	2	1	1	0	0/0	0/0	0	12
Lipps	2	0	2	0	0/0	0/0	0	12
Mills	2	0	1	1	0/0	0/0	0	12
Calloway	1	0	1	0	0/0	0/0	0	е
Cash	1	0	1	0	0/0	0/0	0	Е
Hinkle	1	0	0	1	0/0	0/0	0	е
O'Donnell	1	1	0	0	0/0	0/0	0	Е
Shelton	1	0	0	1	0/0	0/0	0	е
J. Williams	1	0	0	1	0/0	0/0	0	Е
Steelers	32	8	20	4	31/31	23/33	0	292
Opponents	38	14	21	3 3	88/38	26/41	0	344

Sacks: J. Williams 9.0, Lloyd 8.0, Willis 7.0, Hinkle 2.0, G. Williams 2.0, Evans 2.0, Jones 2.0, Veasey 2.0, Nickerson 1.0, Lake 1.0, Johnson 1.0, Woodson 1.0, Steelers: 38.0, Opponents: 45.0 2-Pt. Conversions: Steelers 0-0, Opponents 0-0

RUSHIN	G				
	No.	Yds	Avg	Long	TD
Hoge	165	610	3.7	24	2
Foster	96	488	5.1	56t	1
Williams	57	262	4.6	21	4
Worley	22	117	5.3	16	0
O'Donnell	18	82	4.6	22	1
Thompson	20	60	3.0	14	0
Brister	11	17	1.5	8	0
Stone	1	2	2.0	2	0
Stryzinski	4	-11	-2.8	0	0
Steelers	394	1627	4.1	56t	8
Opponents	466	1582	3.4	33	14
RECEIV	ING				

RECEIVING									
	No.	Yds	Avg	Long	TD				
Lipps	55	671	12.2	35	2				
Hoge	49	379	7.7	25	1				
Green	41	582	14.2	49	6				
Stone	32	649	20.3	89t	5				
Calloway	15	254	16.9	33t	1				
W. Williams	15	139	9.3	29	0				
Thompson	14	118	8.4	32	C				
Cooper	11	147	13.4	47t	2				
Foster	9	117	13.0	31	1				
Cash	7	90	12.9	20	1				
Mularkey	6	67	11.2	21	C				
Mills	3	79	26.3	35t	1				
Graham	2	21	10.5	15	0				
Steelers	259	3313	12.8	89t	20				

334 3843 11.5

66t 21

PASSING									
	Att	Cmp	Yds	Cmp%	TD	Int	Long	Sack/Lost	Rating
O'Donnell	286	156	1963	54.5	11	7	89t	30/214	78.8
Brister	190	103	1350	54.2	9	9	65t	15/145	72.9
Steelers	476	259	3313	54.4	20	16	89t	45/359	76.4
Opponents	535	334	3843	62.4	21	19	66t	38/257	82.3

Opponents

INTERCEPTIONS								
	No.	Yds	Avg	Long	TD			
Everett	4	53	13.3	27	0			
Woodson	3	72	24.0	41	0			
Shelton	3	57	19.0	57t	1			
Hinkle	2	68	34.0	57t	1			
Vincent	2	52	26.0	27	0			
Griffin	1	22	22.0	22	0			
Little	1	5	5.0	5	0			
Jones	1	0	0.0	0	0			
Johnson	1	0	0.0	0	0			
Lloyd	1	0	0.0	0	0			
Steelers	19	329	17.3	57t	2			
Opponents	16	182	11.4	40	2			

PONTING								
	No.	Yds	Avg	Net	TB	In	Lg	В
Stryzinski	74	2996	40.5	36.3	3	10	63	1
Steelers	74	2996	39.9	36.3	3	10	63	1
Opponents	65	2705	41.6	35.3	2	17	59	0

DIINTTNG

PUNT RETURNS							
	Ret	FC	Yds	Avg	Long	TD	
Woodson	28	12	320	11.4	40	0	
Graham	8	2	46	5.8	13	0	
Cash	1	0	6	6.0	6	0	
Mills	1	0	0	0.0	0t	1	
Vincent	1	0	1	1.0	1	0	
Steelers	39	14	373	9.6	40	1	
Opponents	29	27	210	7.2	24	0	

KICKOFF RETURNS							
	No.	Yds	Avg	Long	TD		
Woodson	44	880	20.0	47	0		
Mills	11	284	25.8	54	0		
Stone	6	75	12.5	25	0		
Graham	3	48	16.0	23	0		
McGovern	1	0	0.0	0	0		
Thompson	1	8	8.0	8	0		
Williams	1	19	19.0	19	0		
Steelers	67	1314	19.6	54	0		
Opponents	43	825	19.2	63	0		
	DALC						

FIELD GOALS						
	1-19	20-29	30-39	40-49	50+	
Anderson	0/0	8/10	9/11	5/6	1/6	
Steelers	0/0	8/10	9/11	5/6	1/6	
Opponents	3/3	8/9	7/12	7/13	1/4	

1990 FINAL REGULAR-SEASON STATISTICS (Won 9, Lost 7)

SCHEDULE						
Date	W-L	Score	Opponent	Attendance		
9/9	L	13-3	at Cleveland	78,298		
9/16	W	20-9	Houston	54,814		
9/23	L	20-3	at L.A. Raiders	50,657		
9/30	L	28-6	Miami	54,691		
10/7	W	36-14	San Diego	53,486		
10/14	W	34-17	at Denver	74,285		
10/21	L	27-7	at San Francisc	0 64,301		
10/29	W	41-10	L.A. Rams	56,466		
11/4	W	21-9	Atlanta	57,093		
11/18	L	27-3	at Cincinnati	60,064		
11/25	W	24-7	at N.Y. Jets	57,806		
12/2	L	16-12	Cincinnati	58,200		
12/9	W	24-3	New England	48,354		
12/16	W	9-6	at New Orleans	68,582		
12/23	W	35-0	Cleveland	51,665		
12/30	L	34-14	at Houston	56,906		
TEAM STATISTICS						

	16-12	Cincinnati	58,200	Woodson
	24-3	New England	48,354	Steelers
1	9-6	at New Orleans	68,582	Opponents
	35-0	Cleveland	51,665	Sacks: G. Wi
	34-14	at Houston	56,906	Davidson 3.5
5	TATIS	TICS		Hinkle 2.0, N 1.0, Lake 1.0
		Pittsburgh	Opponent	2-Pt. Conver
οv	wns	263	257	RUSHI
		93	102	Referre
		150	130	

	Pittsburgh	Opponent
Total First Downs	263	257
Rushing	93	102
Passing	150	130
Penalty	20	25
3rd Down: Made/Att	74/187	81/205
3rd Down Pct.	39.6	39.5
Total Net Yards	4525	4115
Avg. Per Game	282.8	257.2
Total Plays	897	940
Avg. Per Play	5.0	4.4
Net Yards Rushing	1880	1615
Avg. Per Game	117.5	100.9
Total Rushes	456	446
Net Yards Passing	2645	2500
Avg. Per Game	165.3	156.3
Sacked/Yards Lost	33/242	34/228
Gross Yards	2887	2728
Att./Completions	408/237	460/236
Completion Pct.	58.1	51.3
Had Intercepted	20	9
Punts/Average	66/37.2	64/40.9
Net Punting Avg.	66/34.1	64/33.7
Penalties/Yards	110/928	89/719
Fumbles/Ball Lost	40/17	33/18
Touchdowns	33	26
Rushing	11	13
Passing	20	9
Returns	2	4

S	CO	RE	ВУ	1:1	ŀ) (t	D				
				Ç	1	Q	2	Û3	Q4	OT	

Steelers	64	71	54 103	0	292
Opponents	58	86	56 40	0	240

PASSING									
	Att	Cmp	Yds	Cmp%	TD	Int	Long	Sack/Lost	Rating
Brister	387	223	2725	57.6	20	14	90	28/213	81.6
Strom	21	14	162	66.7	0	1	22	5/29	69.9
Steelers	408	237	2887	58.1	20	15	90	33/242	81.0
Opponents	460	236	2728	51.3	9	24	66t	34/228	54.3

Opponents

SCORI	Νſε							
	TD	Ru	Pa	Rt	PAT	FG	2Pt	Pts
Anderson	0	0	0	0	32/32	20/25	0	92
Hoge	10	7	3	0	0/0	0/0	0	60
Green	7	0	7	0	0/0	0/0	0	42
W. Williams	4	3	1	0	0/0	0/0	0	24
Lipps	3	0	3	0	0/0	0/0	0	18
Mularkey	3	0	3	0	0/0	0/0	0	18
Bell	1	0	1	0	0/0	0/0	0	ε
Calloway	1	0	1	0	0/0	0/0	0	ε
Foster	1	1	0	0	0/0	0/0	0	ε
Johnson	1	0	0	1	0/0	0/0	0	ε
Stone	1	0	1	0	0/0	0/0	0	ε
Woodson	1	0	0	1	0/0	0/0	0	ε
Steelers	33	11	20	2	32/32	20/25	0	292
Opponents	23	13	9	1	26/26	18/28	0	222
Sacks: G. W	illiar	ns 6	.O, W	illis	5.0, LI	oyd 4.5	,	
Davidson 3	.5, E	vans	3.0,	Fre	eman 2	2.0, Jen	kins	2.0
Hinkle 2.0,	Nick	erso	n 2.0), Jo	nes 2.0	J, J. Wil	liams	s

0, Steelers: 34.0, Opponents: 33.0 rsions: Steelers 0-0, Opponents 0-0

RUSHIN	G				
	No.	Yds	Avg	Long	TD
Hoge	203	772	3.8	41t	7
Worley	109	418	3.8	38	0
Williams	68	389	5.7	70t	3
Foster	36	203	5.6	38	1
Brister	25	64	2.6	11	0
Bell	5	18	3.6	12	0
Stryzinski	3	17	5.7	9	0
Strom	4	10	2.5	10	0
Lipps	1	-5	-5.0	-5	0
Stone	2	-6	-3.0	10	0
Steelers	456	1880	4.1	70t	11
Opponents	446	1615	3.6	31	13
RECEIVI	NG				

	No.	Yds	Avg	Long	TD
Lipps	50	682	13.6	37	3
Hoge	40	342	8.6	27	3
Green	34	387	11.4	46	7
Mularkey	32	365	11.4	28	3
Hill	25	391	15.6	66	0
Stone	19	332	17.5	90	1
Bell	12	137	11.4	43	1
Calloway	10	124	12.4	20t	1
Worley	8	70	8.8	27	0
W. Williams	5	42	8.4	13	1
0'Shea	1	13	13.0	13	0
Foster	1	2	2.0	2	0
Steelers	237	2887	12.2	90	20

236 2728 11.6

66t

INTERCEPTIONS									
	No.	Yds	Avg	Long	TD				
Woodson	5	67	13.4	34	0				
Griffin	4	75	18.8	36	0				
Woodruff	3	110	36.7	59	0				
Everett	3	2	0.7	2	0				
Johnson	2	60	30.0	34	1				
Little	1	35	35.0	35	0				
Hinkle	1	19	19.0	19	0				
Lloyd	1	9	9.0	9	0				
Willis	1	5	5.0	5	0				
Jones	1	3	3.0	3	0				
Hall	1	0	0.0	0	0				
Lake	1	0	0.0	0	C				
Steelers	24	385	16.0	59	1				
Opponents	15	124	8.3	24	C				

II GATIL												
	No.	Yds	Avg	Net	TB	In	Lg	В				
Stryzinski	65	2454	37.8	34.1	5	18	51	1				
Steelers	65	2454	37.8	34.1	5	18	51	1				
Oppopente	64	2616	40 0	22.7	2	12	63	4				

PUNT RETURNS										
	Ret	FC	Yds	Avg	Long	TD				
Woodson	38	8	398	10.5	52t	1				
Hill	1	0	0	0.0	0	0				
Steelers	39	8	398	10.2	52t	1				
Opponents	16	32	105	6.6	39	0				
5ppc 25 52 255 5.5 55 5										

KICKUFF RETURNS									
	No.	Yds	Avg	Long	TD				
Woodson	35	764	21.8	49	0				
Stone	5	91	18.2	24	0				
J. Williams	3	31	10.3	20	0				
Foster	3	29	9.7	13	0				
Griffin	2	16	8.0	14	0				
Green	1	16	16.0	16	0				
Lipps	1	9	9.0	9	0				
Steelers	50	956	19.1	49	0				
Opponents	56	1245	22.2	99t	1				

3	FIELD	FIELD GOALS										
0		1-19	20-29	30-39	40-49	50+						
1	Anderson	1/1	3/3	8/8	8/11	0/2						
1	Steelers	1/1	3/3	8/8	8/11	0/2						
1	Opponents	0/0	4/4	4/5	9/17	1/2						
U												

TICS (Won 9, Lost 7)

004					000	,
SCH	EUL	ILE			SCOR	ı
Date	W-L	Score	Opponent	Attendance		1
9/10	L	51-0	Cleveland	57,928	Anderson	
9/17	L	41-10	at Cincinnati	53,885	Hoge	
9/24	W	27-14	Minnesota	50,744	Lipps	
10/1	W	23-3	at Detroit	43,804	Worley	
10/8	L	26-16	Cincinnati	52,785	Carter	
10/15	W	17-7	at Cleveland	78,840	Hill	
10/22	L	27-0	at Houston	59,091	Mularkey	
10/29	W	23-17	Kansas City	54,194	Wallace	
11/5	L	34-7	at Denver	74,739	W. Williams	
11/12	L	20-0	Chicago	56,505	Woodson	
11/19	W	20-17	San Diego	44,203	Steelers	1
11/26	W	34-14	at Miami	59,936	Opponents	:
12/3	L	23-16	Houston	40,541	Sacks: Llog	Jd
12/10	W	13-0	at N.Y. Jets	41,037	J. Williams	3.
12/17	W	28-10	New England	26,594	Lake 1.0, 0	ls
12/24	W	31-22	at Tampa Bay	29,690	Steelers: 3	
TEA	M C	TATIS	TTCC		2-Pt. Conv	er
ILA	W	IAIZ		•	RUSH	i
Total Fir	ct Dov	wnc	Pittsburgh 244	Opponent 323		_
Rushing		WIIS	106	112	Worley	
Passing	,		117	177	Hoge	
Penalty			21	34	Lipps	
3rd Dow	m. Ma	do/Att	66/209	106/229	W. Williams	
3rd Dow			31.6	46.3	Stone	
Total Ne			2178	3541	Brister	
Avg. Per			249.8	346.8	Blackledge	
Total Pla		-	955	1077	Carter	
Avg. Per	•		4.2	5.2	Wallace	
Net Yard		hina	1818	2008	Tyrrell	
Avg. Per		-	113.6	125.5	Strom	
Avg. rei Total Ru		3	500	498	Newsome	
Net Yard		oin.a	2178	3541	Steelers	
Avg. Per			157.4	188.8	Opponents	
Avg. rei Sacked/			43/220	39/229		
Gross Ya		LUST	2738	3249	RECE1	ľ
			404/210	548/290		
Att./Com			52.0	548/290	Lipps	
Complet					Carter	
Had Inte			13	21	Hoge	
Punts/A	_		83/40.6	69/40.5	Hill	
Net Pun			83/34.1	84/33.8		
Penaltie			116/986	96/785	Mularkey	
Fumbles		Lost	32/18	40/21	Worley	
Touchdo			29	38	Stone	
Rushing	•		17	16	W. Williams	
Passing			10	17	Stock	

Returns			2			5	
SCORE BY PERIOD							
	Q1	Q2	Q3	Q4	OT	Pts	
Steelers	57	91	72	45	0	265	
Opponents	78	110	60	78	0	326	

SCORI	NŒ	;						
	TD	Ru	Pa	Rt	PAT	FG	2Pt	Pts
Anderson	0	0	0	0	28/28	21/30	0	91
Hoge	8	8	0	0	0/0	0/0	0	48
Lipps	6	1	5	0	0/0	0/0	0	36
Worley	5	5	0	0	0/0	0/0	0	30
Carter	4	1	3	0	0/0	0/0	0	24
Hill	1	0	1	0	0/0	0/0	0	6
Mularkey	1	0	1	0	0/0	0/0	0	6
Wallace	1	1	0	0	0/0	0/0	0	6
W. Williams	1	1	0	0	0/0	0/0	0	6
Woodson	1	0	0	1	0/0	0/0	0	6
Steelers	28	17	10	1	28/28	21/30	0	259
Opponents	34	16	17	1	37/38	19/27	0	302
Sacks: Lloy	d 7.0	o, Wi	llis 6	.5,	Johnso	n 4.5,		
J. Williams 3.0, G. Williams 3.0, Little 2.0, Jones 2.0,								
Lake 1.0, Olsavsky 1.0, Nickerson 1.0,								
Steelers: 31	1.0,	Орро	nen	ts:	51.0			
2-Pt. Conve	rsio	ns: S	iteel	ers	0-0, O _l	ponen	ts 0-	0

RUSHING							
	No.	Yds	Avg	Long	TD		
Worley	195	770	3.9	38	5		
Hoge	186	621	3.3	31	8		
Lipps	13	180	13.8	58t	1		
W. Williams	37	131	3.5	13	1		
Stone	10	53	5.3	32	0		
Brister	27	25	0.9	15	0		
Blackledge	9	20	2.2	11	0		
Carter	11	16	1.5	7	1		
Wallace	5	10	2.0	5	1		
Tyrrell	1	3	3.0	3	0		
Strom	4	-3	-0.8	0	0		
Newsome	2	-8	-4.0	0	0		
Steelers	500	1818	3.6	58t	17		
Opponents	498	2008	4.0	65t	16		
RECEIVI	NG						

	No.	Yds	Avg	Long	TD
Lipps	50	944	18.9	79t	5
Carter	38	267	7.0	22t	3
Hoge	34	271	8.0	22	0
Hill	28	455	16.3	53	1
Mularkey	22	326	14.8	34	1
Worley	15	113	7.5	19	0
Stone	7	92	13.1	16	0
W. Williams	6	48	8.0	16	0
Stock	4	74	18.5	27	0
Thompson	4	74	18.5	28	0
0'Shea	1	8	8.0	8	0
Brister	1	-10	-10.0	-10	0
Steelers	210	2662	12.7	79t	10
Opponents	290	3721	12.8	66t	17

INTERCEPTIONS									
	No.	Yds	Avg	Long	TD				
Woodruff	4	57	14.3	35	0				
Everett	3	68	22.7	32	0				
Lloyd	3	49	16.3	31	0				
Woodson	3	39	13.0	39	0				
Little	3	23	7.7	13	0				
Griffin	1	15	15.0	15	0				
Hall	1	6	6.0	6	0				
Hinkle	1	4	4.0	4	0				
Johnson	1	0	0.0	0	0				
Lake	1	0	0.0	0	0				
Steelers	21	261	12.4	39	0				
Opponents	13	103	7.9	21	1				

PUNTI	NG							
	No.	Yds	Avg	Net	TB	In	Lg	E
Newsome	82	3368	41.1	34.1	9	15	57	:
Steelers	82	3368	41.1	34.1	9	15	57	:
Onnonents	69	2793	40 5	33.8	9	16	62	1

_					
Ret	FC	Yds	Avg	Long	TD
29	2	207	7.1	20	0
5	0	22	4.4	12	0
4	0	27	6.8	9	0
2	0	22	11.0	13	0
40	2	278	7.0	20	0
45	19	361	8.0	42	0
	5 4 2 40	5 0 4 0 2 0 40 2	5 0 22 4 0 27 2 0 22 40 2 278	5 0 22 4.4 4 0 27 6.8 2 0 22 11.0 40 2 278 7.0	5 0 22 4.4 12 4 0 27 6.8 9 2 0 22 11.0 13 40 2 278 7.0 20

KICKUFF RETURNS								
	No.	Yds	Avg	Long	TD			
Woodson	36	982	27.3	84t	1			
Stone	7	173	24.7	73	0			
Thompson	4	41	10.3	15	0			
J. Williams	4	31	7.8	22	0			
J. Johnson	3	43	14.3	19	0			
Griffin	1	21	21.0	21	0			
Hinnant	1	13	13.0	13	0			
Steelers	56	1304	23.3	84t	1			
Opponents	53	1096	20.7	42	0			

FIELD GUALS								
1-19	20-29	30-39	40-49	50+				
2/2	5/5	5/8	9/15	0/0				
2/2	5/5	5/8	9/15	0/0				
0/0	11/11	3/8	3/6	2/2				
	2/2 2/2	2/2 5/5 2/2 5/5	2/2 5/5 5/8 2/2 5/5 5/8	2/2 5/5 5/8 9/15 2/2 5/5 5/8 9/15				

PASSING									
	Att	Cmp	Yds	Cmp%	TD	Int	Long	Sack/Lost	Rating
Brister	342	187	2365	54.7	9	10	79t	45/452	73.1
Blackledge	60	22	282	36.7	1	3	30	4/25	36.9
Carter	1	1	15	100.0	0	0	15	2/7	118.8
Strom	1	0	0	0.0	0	0	0	0/0	39.6
Steelers	404	210	2662	52.0	10	13	79t	51/484	67.7
Onnonente	548	290	3721	52 9	17	21	661	31/180	68.8

1988 FINAL REGULAR-SEASON STATISTICS (Won 5, Lost 11)

Date	W-L	Score	Opponent	Attendance
9/4	W	24-21	Dallas	56,813
9/11	L	30-29	at Washington	54,083
9/18	L	17-12	Cincinnati	56,647
9/25	L	36-28	at Buffalo	78,735
10/2	L	23-9	Cleveland	56,410
10/9	L	31-14	at Phoenix	53,278
10/16	L	34-14	Houston	52,229
10/23	W	39-21	Denver	49,811
10/30	L	24-20	at N.Y. Jets	64,862
11/6	L	42-7	at Cincinnati	56,403
11/13	L	27-26	Philadelphia	46,026
11/20	L	27-7	at Cleveland	77,131
11/27	W	16-10	Kansas City	42,057
12/4	W	37-34	at Houston	47,791
12/11	L	20-14	at San Diego	33,816
12/18	W	40-24	Miami	36,051

TEAM STATISTICS							
	Pittsburgh	Opponent					
Total First Downs	292	319					
Rushing	120	110					
Passing	150	181					
Penalty	22	28					
3rd Down: Made/Att	78/216	98/225					
3rd Down Pct.	36.1	43.6					
Total Net Yards	5204	5805					
Avg. Per Game	325.3	362.8					
Total Plays	1030	1067					
Avg. Per Play	5.1	5.4					
Net Yards Rushing	2228	1864					
Avg. Per Game	139.3	116.5					
Total Rushes	499	516					
Net Yards Passing	2976	3941					
Avg. Per Game	186.0	246.3					
Sacked/Yards Lost	42/331	19/145					
Gross Yards	3307	4086					
Att./Completions	489/226	532/309					
Completion Pct.	46.2	58.1					
Had Intercepted	20	20					
Punts/Average	71/41.5	67/40.7					
Net Punting Avg.	71/32.8	67/35.0					
Penalties/Yards	99/803	79/705					
Fumbles/Ball Lost	40/19	35/13					
Touchdowns	36	49					
Rushing	17	20					
Passing	15	25					
Returns	4	4					
SCORE BY PE	RIOD						

SCURE BY PERIOD							
	Q1	Q2	Q3	Q4	OT	Pts	
Steelers	85	94	47	110	0	336	
Opponents	64	138	103	116	0	421	

	41	4-	ΨJ	ΨŦ	٠.	
Steelers	85	94	47	110	0	336
Opponents	64	138	103	116	0	421

PASSING									
	Att	Cmp	Yds	Cmp%	TD	Int	Long	Sack/Lost	Rating
Brister	370	175	2634	47.3	11	14	89t	36/292	65.3
Blackledge	79	38	494	48.1	2	3	34	4/25	60.8
Bono	35	10	110	28.6	1	2	15	1/8	25.9
Carter	3	2	56	66.7	0	0	40	0/0	109.7
Lipps	2	1	13	50.0	1	1	13t	1/6	70.8
Steelers	489	226	3307	46.2	15	20	89t	42/331	62.0
Opponents	532	309	4086	58.1	25	20	86t	19/145	82.5

SCORI	ΝŒ							
	TD	Ru	Pa	Rt	PAT	FG	2Pt	Pts
Anderson	0	0	0	0	34/35	28/36	0	118
Brister	6	6	0	0	0/0	0/0	0	36
Hoge	6	3	3	0	0/0	0/0	0	36
Lipps	6	1	5	0	0/0	0/0	0	36
Carter	5	3	2	0	0/0	0/0	0	30
Jackson	3	3	0	0	0/0	0/0	0	18
Stone	2	0	1	1	0/0	0/0	0	12
Blackledge	1	1	0	0	0/0	0/0	0	6
Gothard	1	0	1	0	0/0	0/0	0	6
Jordan	1	0	0	1	0/0	0/0	0	6
Lockett	1	0	1	0	0/0	0/0	0	6
Thompson	1	0	1	0	0/0	0/0	0	6
W. Williams	1	0	1	0	0/0	0/0	0	6
Woodruff	1	0	0	1	0/0	0/0	0	6
Woodson	1	0	0	1	0/0	0/0	0	6
Steelers	36	17	15	4	34/36	28/36	0	336
Opponents 47 20 25 2 47/48 26/32 0 409								
Sacks: Johnson 4.0, Nickerson 3.5, G. Williams 3.5,								
Carr 3.5, Jones 1.5, Reese 1.0, Woodson 0.5, Lloyd								
0.5, Hinkle	0.5, Hinkle 0.5, Thomas 0.5,							
Steelers: 19	Steelers: 19.0, Opponents: 42.0							

2-Pt. Conversions: Steelers 0-0, Opponents 0-0

RUSHING					
	No.	Yds	Avg	Long	TD
Hoge	170	705	4.1	20	3
Williams	87	409	4.7	33	0
Jackson	74	315	4.3	29t	3
Carter	36	216	6.0	64t	3
Brister	45	209	4.6	20	6
Lipps	6	129	21.5	39t	1
Stone	40	127	3.2	11	0
Pollard	31	93	3.0	7	0
Blackledge	8	25	3.1	10	1
Newsome	2	0	0.0	0	0
Steelers	499	2228	4.5	64t	17
Opponents	516	1864	3.6	64	20

RECEIV	ING				
	No.	Yds	Avg	Long	TD
Lipps	50	973	19.5	89t	5
Hoge	50	487	9.7	40	3
Carter	32	363	11.3	33	2
Lockett	22	365	16.6	44	1
Thompson	16	370	23.1	50	1
Gothard	12	121	10.1	26	1
Stone	11	196	17.8	72t	1
W. Williams	11	66	6.0	21	1
Johnson	10	237	23.7	60	0
Jackson	9	84	9.3	24	0
Pollard	2	22	11.0	19	0
Hinnant	1	23	23.0	23	0
Steelers	226	3307	14.6	89t	15
Opponents	309	4086	13.2	86t	25

INTERC	PTIO	NS			
	No.	Yds	Avg	Long	TD
Woodruff	4	109	27.3	78t	1
Woodson	4	98	24.5	29	0
Everett	3	31	10.3	29	0
Griffin	2	63	31.5	33	0
Jordan	1	28	28.0	28t	1
Carr	1	27	27.0	27	0
Gowdy	1	24	24.0	24	0
Hinkle	1	1	1.0	1	0
Little	1	0	0.0	0	0
Nickerson	1	0	0.0	0	0
Sanchez	1	0	0.0	0	0
Steelers	20	381	19.1	78t	2
Opponents	20	367	18.4	75t	1

PUNTING

No. Yds Avg Net TB In Lg B Newsome 65 2950 45.4 32.8 10 9 62 0 65 2950 45.4 32.8 10 9 62 6 Opponents 67 2726 40.7 35.0 3 16 63 0

PUNIK	PUNI KETUKNS						
	Ret	FC	Yds	Avg	Long	TD	
Woodson	33	6	281	8.5	28	C	
Lipps	4	2	30	7.5	11	0	
Sanchez	2	4	11	5.5	6	C	
Steelers	39	12	322	8.3	28	C	
Opponents	40	9	418	10.5	32	C	

KICKOFF RETURNS						
	No.	Yds	Avg	Long	TD	
Woodson	37	850	23.0	92t	1	
Stone	29	610	21.0	92t	1	
Sanchez	4	71	17.8	19	0	
Boyle	1	19	19.0	19	0	
Jackson	1	10	10.0	10	0	
W. Williams	1	10	10.0	10	0	
Blankenship	1	5	5.0	5	0	
Steelers	74	1575	21.3	92t	2	
Opponents	63	1351	21.4	90t	1	

FIELD GOALS

	1-19	20-29	30-39	40-49	50+
Anderson	1/1	11/11	9/10	6/12	1/2
Steelers	1/1	11/11	9/10	6/12	1/2
Opponents	3/3	6/7	9/10	7/10	1/2

FOOTBALL STAFF

1987 FINAL REGULAR-SEASON STATISTICS (Won 8, Lost 7)

SCH	יויירו	ILE		
Date	W-L	Score	Opponent	Attendance
9/13	W	30-17	San Francisco	55,73
9/20	L	34-10	at Cleveland	79,543
9/27		Cancelled	N.Y. Jets (F	Player Strike
10/4	W	28-12	at Atlanta	16,667
10/11	L	31-21	at L.A. Rams	20,219
10/18	W	21-7	Indianapolis	34,627
10/25	W	23-20	Cincinnati	53,692
11/1	L	35-24	at Miami	52,578
11/8	W	17-16	at Kansas City	45,249
11/15	L	23-3	Houston	56,177
11/22	W	30-16	at Cincinnati	59,910
11/29	L	20-16	New Orleans	47,896
12/6	W	13-9	Seattle	48,883
12/13	W	20-16	at San Diego	51,60
12/20	L	24-16	at Houston	38,683
12/26	L	19-13	Cleveland	56,394
TEA	M S	TATIS	TICS	
			Pittsburgh	Opponent
Total Fir	st Dov	vns	263	289
Rushing	g		114	94
Passing	3		126	170
Penalty			23	25
2nd Day	m. Ma	do/Ass	00/220	70/222

	Pittsburgh	Opponent
Total First Downs	263	289
Rushing	114	94
Passing	126	170
Penalty	23	25
3rd Down: Made/Att	86/229	78/222
3rd Down Pct.	39.5	34.0
Total Net Yards	4410	4920
Avg. Per Game	294.0	328.0
Total Plays	973	962
Avg. Per Play	4.5	5.1
Net Yards Rushing	2144	1610
Avg. Per Game	142.9	107.3
Total Rushes	517	455
Net Yards Passing	2266	3310
Avg. Per Game	151.1	220.7
Sacked/Yards Lost	27/198	26/196
Gross Yards	2464	3506
Att./Completions	429/198	481/290
Completion Pct.	46.2	60.3
Had Intercepted	25	27
Punts/Average	82/40.2	70/39.2
Net Punting Avg.	82/31.2	70/33.4
Penalties/Yards	105/801	95/771
Fumbles/Ball Lost	37/8	41/17
Touchdowns	31	34
Rushing	11	8
Passing	13	22
Returns	7	4

SCORE BY PERIOD							
	Q1	Q2	Q 3	Q4	OT	Pts	
Steelers	50	88	51	96	0	285	
Opponents	45	79	77	98	0	299	

	TD	Ru	Pa	Rt	PAT	FG	2Pt	Pts
Anderson	0	0	0	0	21/21	22/27	0	87
Carter	3	0	3	0	0/0	0/0	0	18
Malone	3	3	0	0	0/0	0/0	0	18
Pollard	3	3	0	0	0/0	0/0	0	18
Abercrombie	2	2	0	0	0/0	0/0	0	12
Alston	2	0	2	0	0/0	0/0	0	12
Stallworth	2	0	2	0	0/0	0/0	0	12
Trout	0	0	0	0	10/10	0/2	0	10
Bono	1	1	0	0	0/0	0/0	0	Е
Clinkscales	1	0	1	0	0/0	0/0	0	е
Gothard	1	0	1	0	0/0	0/0	0	Е
Gowdy	1	0	0	1	0/0	0/0	0	6
Hall	2	0	0	2	0/0	0/0	0	6
Hairston	1	0	1	0	0/0	0/0	0	Е
Hoge	1	0	1	0	0/0	0/0	0	Е
Jackson	1	1	0	0	0/0	0/0	0	Е
Lockett	1	0	1	0	0/0	0/0	0	Е
Sanders	1	1	0	0	0/0	0/0	0	Е
Shell	2	0	0	2	0/0	0/0	0	6
Thompson	1	0	1	0	0/0	0/0	0	6
Woodruff	1	0	0	1	0/0	0/0	0	6
Woodson	1	0	0	1	0/0	0/0	0	6
Steelers	29	11	13	5	31/31	22/29	0	273
Opponents	31	8	22	1	31/33	20/26	0	281
Sacks: Merriweather 5.5, Gary 4.0, Willis 3.0, Carr 3.0, Hinkle 2.0, Team 2.0, Little 1.5, Cole 1.0, Dawkins 1.0, J. Williams 1.0, Warren 1.0, G. Williams 1.0, Steelers: 26.0, Opponents: 27.0								

RUSHING	3				
	No.	Yds	Avg	Long	TD
Jackson	180	696	3.9	39	1
Pollard	128	536	4.2	33	3
Abercrombie	123	459	3.7	28t	2
Malone	34	162	4.8	42t	3
Stone	17	135	7.9	51	0
Sanders	11	65	5.9	14	1
BoNo.	8	27	3.4	23	1
Collier	4	20	5.0	12	0
Newsome	2	16	8.0	16	0
Carter	5	12	2.4	4	0
Hoge	3	8	2.7	5	0
Reeder	2	8	4.0	4	0
Steelers	517	2144	4.1	51	11
Opponents	455	1610	3.5	58	8
RECEIVI	NG				

RECEIVING									
	No.	Yds	Avg	Long	TD				
Stallworth	41	521	12.7	45	2				
Abercrombie	24	209	8.7	24	0				
Thompson	17	313	18.4	63	1				
Sweeney	16	217	13.6	34	0				
Carter	16	180	11.3	26t	3				
Pollard	14	77	5.5	17	0				
Clinkscales	13	240	18.5	57	1				
Lee	12	124	10.3	24	0				
Lipps	11	164	14.9	27	0				
Lockett	7	116	16.6	25	1				
Steelers	198	2464	12.4	63	13				

290 3506 12.1

PASSING									
	Att	Cmp	Yds	Cmp%	TD	Int	Long	Sack/Lost	Rating
Malone	336	156	1896	46.4	6	19	63	18/151	46.7
Bono	74	34	438	45.9	5	2	57	6/30	76.3
Brister	12	4	20	33.3	0	3	10	2/14	2.8
Collier	7	4	110	57.1	2	1	49	1/3	101.8
Steelers	429	198	2464	46.2	13	25	63	27/198	50.3
Opponents	481	290	3506	60.3	22	27	52t	26/196	74.6

Opponents

INTERCEPTIONS								
	No.	Yds	Avg	Long	TD			
Woodruff	5	91	18.2	33t	1			
Hall	3	29	9.7	25t	1			
Everett	3	22	7.3	21	0			
Hinkle	3	15	5.0	8	0			
Gowdy	2	50	25.0	45t	1			
Merriweather	2	26	13.0	15	0			
Griffin	2	2	1.0	2	0			
Shell	1	50	50.0	50t	1			
Woodson	1	45	45.0	45t	1			
Riley	1	4	4.0	4	0			
Sheffield	1	2	2.0	2	0			
Cole	1	0	0.0	0	0			
Edwards	1	0	0.0	0	0			
Williams	1	0	0.0	0	0			
Steelers	27	336	12.4	50t	5			
Opponents	25	330	13.2	49	1			

PUNTING								
	No.	Yds	Avg	Net	TB	In	Lg	В
Newsome	64	2678	41.8	31.5	13	8	57	1
Bruno	16	619	38.7	30.4	4	5	56	1
Steelers	80	3297	41.2	31.2	17	13	57	2
Opponents	70	2741	39.2	33.4	8	17	55	0

PUNI KETUKNS								
	Ret	FC	Yds	Avg	Long	TD		
Woodson	16	1	135	8.4	20	0		
Lipps	7	1	46	6.6	12	0		
Anderson	7	1	38	5.4	10	0		
Everett	4	2	22	5.5	11	0		
Lockett	2	1	3	1.5	5	0		
Steelers	36	6	244	6.8	20	0		
Opponents	46	7	395	8.6	44	0		

	No.	Yds	Avg	Long	TD
Woodson	36	982	27.3	84t	1
Stone	7	173	24.7	73	0
Thompson	4	41	10.3	15	0
J. Williams	4	31	7.8	22	0
J. Johnson	3	43	14.3	19	0
Griffin	1	21	21.0	21	0
Hinnant	1	13	13.0	13	0
Steelers	56	1304	23.3	84t	1
Opponents	53	1096	20.7	42	0

FIELD GOALS							
	1-19	20-29	30-39	40-49	50+		
Anderson	0/0	8/9	4/4	8/12	2/2		
Trout	0/0	0/1	0/1	0/0	0/0		
Steelers	0/0	8/10	4/5	8/12	2/2		
Opponents	0/0	6/6	10/10	4/7	0/3		

1986 FINAL REGULAR-SEASON STATISTICS (Won 6, Lost 10)

SCHEDULE								
Date	W-L	Score	Opponent	Attendance				
9/7	L	30-0	at Seattle	61,461				
9/15	L	21-10	Denver	57,305				
9/21	L	31-7	at Minnesota	56,795				
9/28	W	22-16	at Houston	42,001				
10/5	L	27-24	Cleveland	57,327				
10/13	L	24-22	at Cincinnati	54,283				
10/19	L	34-0	New England	54,743				
10/26	W	30-9	Cincinnati	50,815				
11/2	W	27-3	Green Bay	52,831				
11/9	L	16-12	at Buffalo	72,000				
11/16	W	21-10	Houston	49,724				
11/23	L	37-31	at Cleveland	76,452				
11/30	L	13-10	at Chicago	61,425				
12/7	W	27-17	Detroit	45,042				
12/13	W	45-24	at N.Y. Jets	58,044				
12/21	L	24-19	Kansas City	47,150				

10.01	1 20 Hambab city	,200
TEAM ST	ATISTICS	
	Pittsburgh	Opponent
Total Firet Down	202	202

	oba.b	орронон
Total First Downs	292	303
Rushing	125	97
Passing	140	176
Penalty	27	30
3rd Down: Made/Att	86/232	81/228
3rd Down Pct.	37.1	35.5
Total Net Yards	4811	5252
Avg. Per Game	300.7	328.3
Total Plays	1075	1050
Avg. Per Play	4.5	5.0
Net Yards Rushing	2223	1872
Avg. Per Game	138.9	117.0
Total Rushes	564	471
Net Yards Passing	2588	3380
Avg. Per Game	161.8	211.3
Sacked/Yards Lost	20/159	43/289
Gross Yards	2747	3669
Att./Completions	491/238	536/311
Completion Pct.	48.5	58.0
Had Intercepted	20	20
Punts/Average	89/38.7	82/39.0
Net Punting Avg.	89/30.6	82/31.0
Penalties/Yards	104/853	108/899
Fumbles/Ball Lost	28/16	31/13
Touchdowns	35	39
Rushing	18	10
Passing	16	22
Returns	1	7

SCORE BY PERIOD

	Ų1	Q2	ÛЗ	Ų4	OT	Pts
Steelers	51	83	90	77	6	307
Opponents	67	129	54	77	9	336

PASSING									
	Att	Cmp	Yds	Cmp%	TD	Int	Long	Sack/Lost	Rating
Malone	425	216	2444	50.8	15	18	48	13/97	62.5
Brister	60	21	291	35.0	0	2	58	6/57	37.6
Campbell	4	0	0	0.0	0	0	0	1/5	39.6
Newsome	2	1	12	50.0	1	0	12t	0/0	108.3
Steelers	491	238	2747	48.5	16	20	58	20/159	59.7
Opponents	536	311	3669	58.0	22	20	55t	43/289	77.1

Opponents

SCORING									
TD	Ru	Pa	Rt	PAT	FG	2Pt	Pts		
0	0	0	0	32/32	21/32	0	95		
e 8	6	2	0	0/0	0/0	0	48		
5	5	0	0	0/0	0/0	0	30		
5	5	0	0	0/0	0/0	0	30		
5	0	5	0	0/0	0/0	0	30		
4	1	3	0	0/0	0/0	0	24		
3	2	1	0	0/0	0/0	0	18		
1	1	0	0	0/0	0/0	0	6		
1	0	1	0	0/0	0/0	0	ε		
1	0	0	1	0/0	0/0	0	ε		
1	0	1	0	0/0	0/0	0	ε		
1	0	1	0	0/0	0/0	0	ε		
35	18	16	1	32/34	21/32	0	307		
39	10	22	7	36/38	22/39	0	324		
s 12	.0, G	ary 6	5.5, 1	Merriw	eather	6.0,			
Hinl	kle 4	.5, G	. Wil	liams 3	3.5, Dur	n 2.	5,		
am	1.0,	Little	0.5	, Cole (0.5				
	TD 0 ie 8 5 5 4 3 1 1 1 1 35 39 is 12 Hinl	TD Ru 0 0 0 ie 8 6 5 5 5 5 5 0 4 1 3 2 1 1 0 0 1 0 1 0 35 18 39 10 is 12.0, G Hinkle 4	TD Ru Pa 0 0 0 0 ie 8 6 2 5 5 0 0 5 5 0 5 0 4 1 3 3 2 1 1 1 0 1 1 0 1 1 0 1 35 18 16 39 10 22 s 12.0, Garg Hinkle 4.5, G	TD Ru Pa Rt 0 0 0 0 0 e 8 6 2 0 5 5 0 0 5 5 0 0 5 0 5 0 0 1 1 0 0 1 1 0 0 1 0 1 0 1 0 1 0 1 39 18 16 1 39 10 22 7 Hinkle 4.5, G. Will	TD Ru Pa Rt PAT 0 0 0 0 32/32 e8 6 2 0 0/0 5 5 0 0 0/0 5 5 0 0 0/0 4 1 3 0 0/0 1 1 0 0 0/0 1 0 1 0 0/0 1 0 1 0 0/0 1 0 1 0 0/0 1 0 1 0 0/0 1 0 1 0 0/0 1 0 1 0 0/0 1 0 1 0 0/0 1 0 1 0 0/0 1 0 1 0 0/0 1 0 1 0 0/0 1 1 0 0/0 1 1 0 0 0/0 1 1 0 0 0/0 1 1 0 0/0 1 1 0 0 0 0/0 1 1 0 0 0 0/0 1 1 0	TD Ru Pa Rt PAT FG 0 0 0 0 0 32/32 21/32 e8 6 6 2 0 0 0/0 0/0 5 5 0 0 0 0/0 0/0 5 0 5 0 0 0 0/0 0/0 4 1 3 0 0/0 0/0 1 1 0 0 0 0/0 0/0 1 0 1 0 0/0 0/0 1 0 0 1 0/0 0/0 1 0 0 1 0/0 0/0 1 0 0 1 0/0 0/0 1 0 1 0 0/0 0/0 1 0 1 1 0 0/0 0/0 1 0 0/0 0/0 1 0 0 0 0/0 1 0 0 0/0 0/0 1 0 0 0/	TD Ru Pa Rt PAT F6 2Pt 0 0 0 0 0 32/32 21/32 0 0 8 6 0 2 0 0 0/0 0/0 0 5 5 0 0 0 0/0 0/0 0 5 5 0 0 0 0/0 0/0 0 6 1 3 0 0 0/0 0/0 0 1 1 0 0 0 0/0 0/0 0 1 0 0 1 0/0 0/0 0 1 0 0 1 0/0 0/0 0 1 0 0 1 0/0 0/0 0 1 0 0 1 0/0 0/0 0 1 0 0 1 0/0 0/0 0 1 0 0 1 0/0 0/0 0 1 0 0 1 0/0 0/0 0 1 0 0 1 0/0 0/0 0 1 0 0 1 0/0 0/0 0 1 0 1 0 0/0 0/0 0 1 0 1 1 0/0 0/0 0 1 0 1 1 0/0 0/0 0 1 0 1 1 0/0 0/0 0 1 0 1 1 0/0 0/0 0 1 0 1 1 0/0 0/0 0 1 0 1 1 0/0 0/0 0 1 0 1 1 0 0/0 0/0 0 1 0 1 1 0 0/0 0/0 0 1 0 1 1 0 0/0 0/0 0 1 0 1 1 0 0/0 0/0 0 1 0 1 1 0 0/0 0/0 0 1 0 1 1 0 0/0 0/0 0 1 0 1 1 0 0/0 0/0 0 1 0 1 1 0 0/0 0/0 0 1 0 1 1 0 0/0 0/0 0 1 0 1 1 0 0/0 0/0 0 1 0 0 0 0/0 0/0 0 1 0 0 0/0 0/0 0 1 0 0 0/0 0/0 0 1 0 0 0 0/0 0/0 0 1 0 0 0/0 0/0 0 1 0 0 0/0 0/0 0 1 0 0 0/0 0/0 0 1 0 0 0/0 0/0 0 1 0 0 0/0 0/0 0 1 0 0 0/0 0/0 0 1 0 0 0/0 0/0 0 1 0 0 0/0 0/0 0 1 0 0 0/0 0/0 0 1 0 0 0/0 0/0 0 1 0 0 0/0 0/0 0 1 0 0 0/0 0/0 0 1 0 0 0/0 0/0 0 1 0 0 0/0 0/0 0 1 0 0 0 0/0 0/0 0 1 0 0 0/0 0/0 0 1 0 0 0/0 0/0 0 1 0 0 0 0/0 0 1 0 0 0 0/0 0 1 0 0 0 0 0/0		

Steelers: 43.0, Opponents: 20.0

2-Pt. Conversions: Steelers 0-0, Opponents 0-0

RUSHING											
	No.	Yds	Avg	Long	TD						
Jackson	216	910	4.2	31	5						
Abercrombie	214	877	4.1	38t	6						
Erenberg	42	170	4.0	17	1						
Malone	31	107	3.5	45	5						
Pollard	24	86	3.6	12	0						
Hughes	14	32	2.3	8	0						
Reeder	6	20	3.3	6	0						
Sanders	4	12	3.0	13	0						
Brister	6	10	1.7	9	1						
Seitz	3	2	0.7	2	0						
Lipps	4	-3	-0.8	8	0						
Steelers	564	2223	3.9	45	18						
Opponents	471	1872	4.0	61t	10						
DEGETIC											

RECEIVI	RECEIVING											
	No.	Yds	Avg	Long	TE							
Abercrombie	47	395	8.4	27	2							
Lipps	38	590	15.5	48	3							
Stallworth	34	466	13.7	40t	1							
Erenberg	27	217	8.0	19	3							
Sweeney	21	337	16.0	58	1							
Gothard	21	246	11.7	34	1							
Thompson	17	191	11.2	20	5							
Jackson	17	176	9.9	28	0							
Hughes	10	98	9.8	22	(
Sanders	2	19	9.5	10	0							
Pollard	2	15	7.5	10	(
Reeder	2	4	2.0	3	0							
Steelers	238	2747	11.5	58	16							

311 3669 11.8

55t

INTERCEPTIONS										
	No.	Yds	Avg	Long	TD					
Sanchez	3	71	23.7	67t	1					
Williams	3	44	14.7	25	0					
Shell	3	29	9.7	17	0					
Woods	3	26	8.7	23	0					
Clayton	3	18	6.0	14	0					
Hinkle	3	7	2.3	6	0					
Merriweather	2	14	7.0	11	0					
Swain	0	9	1.0	1	0					
Steelers	20	218	10.9	67t	1					
Opponents	20	244	12.2	37t	2					

PUNTING

No. Yds Avg Net TB In Lg B Newsome 86 3447 40.1 38.7 11 18 64 0 Steelers 86 3447 40.1 38.7 11 18 64 0 Opponents 82 3194 39.0 31.0 7 17 69 0

PUNT RETURNS

	Ret	FC	Yds	Avg	Long	TD
Woods	33	12	294	8.9	41	0
Lipps	3	1	16	5.3	10	0
Steelers	36	13	310	8.6	41	0
Opponents	34	14	364	10.7	44	0

KICKOFF RETURNS

	No.	Yds	Avg	Long	TD
Sanchez	25	591	23.6	64	0
Elder	21	425	20.2	36	0
Sanders	8	148	18.5	29	0
Reeder	4	52	13.0	17	0
Hughes	2	16	8.0	16	0
Seitz	2	25	12.5	14	0
Merriweather	1	27	27.0	27	0
Woods	1	17	17.0	17	0
Rostosky	1	3	3.0	3	0
Sweeney	1	0	0.0	0	0
Steelers	66	1304	19.8	64	0
Opponents	56	1362	24.3	100t	3

FIELD GOALS

	1-19	20-29	30-39	40-49	50+
Anderson	0/1	6/7	6/7	9/14	0/3
Steelers	0/1	6/7	6/7	9/14	0/3
Opponents	2/2	6/10	7/11	7/13	0/3

1985 FINAL REGULAR-SEASON STATISTICS (Won 7, Lost 9)

SCHEDULE								
Date	W-L	Score	Opponent	Attendance				
9/8	W	45-3	Indianapolis	55,279				
9/16	L	17-7	at Cleveland	79,042				
9/22	W	20-0	Houston	58,752				
9/30	L	37-24	Cincinnati	59,541				
10/6	L	24-20	at Miami	72,820				
10/13	L	27-13	at Dallas	62,932				
10/20	W	23-10	St. Louis	56,478				
10/27	L	26-21	at Cincinnati	55,421				
11/3	W	10-9	Cleveland	51,976				
11/10	W	36-28	at Kansas City	46,126				
11/17	W	30-7	at Houston	45,977				
11/24	L	30-23	Washington	59,293				
12/1	L	31-23	Denver	56,797				
12/8	L	54-44	at San Diego	52,098				
12/15	W	30-24	Buffalo	35,953				
12/21	L	28-10	at N.Y. Giants	66,785				

SCORING									
	TD	Ru	Pa	Rt	PAT	FG	2Pt	Pts	
Anderson	0	0	0	0	40/40	33/42	0	139	
Lipps	15	1	12	• 2	0/0	0/0	0	90	
Abercromb	ie 9	7	2	0	0/0	0/0	0	54	
Stallworth	5	0	5	0	0/0	0/0	0	30	
Erenberg	3	0	3	0	0/0	0/0	0	18	
Pollard	3	3	0	0	0/0	0/0	0	18	
Woodley	2	2	0	0	0/0	0/0	0	12	
Malone	1	1	0	0	0/0	0/0	0	6	
Thompson	1	0	1	0	0/0	0/0	0	6	
Merriweath	er 1	0	0	1	0/0	0/0	0	6	
Steelers	40	14	23	3	40/40	33/42	0	379	
Opponents	42	19	18	6	39/40	19/25	0	349	
Sacks: Will	s 5.5	5, Hir	nkle !	5.0,	Merriw	eather	4.0,	Gary	
3.0, Goodm	an 3	.O, C	ole 3	.0,0	Catano	3.0, Du	nn 2	.5,	
Team 2.0, 0	Team 2.0, Carr 1.0, Nelson 1.0, Little 1.0, Woods								
1.0, Sims 1.0, Steelers: 36.0, Opponents: 33.0									
2-Pt. Conve	ersio	ns: S	Steel	ers	0-0, Op	ponen	ts O-	0	

INTERCEPTIONS									
	No.	Yds	Avg	Long	TD				
Woodruff	5	80	16.0	33	0				
Williams	4	47	11.8	29	0				
Shell	4	40	10.0	26	0				
Merriweather	2	36	18.0	35t	1				
Swain	2	4	2.0	4	0				
Little	2	0	0.0	3	0				
Cole	1	4	4.0	4	0				
Steelers	20	211	10.6	35t	0				
Opponents	27	409	15.2	57t	5				
DUNTTNE									

4-1 Fin-	. 5		Pittsburgh	Oppon				
TEAM STATISTICS								
2/21	L	28-10	at N.Y. Giants	66,				

TEAM STATISTICS							
	Pittsburgh	Opponent					
Total First Downs	315	273					
Rushing	125	105					
Passing	165	144					
Penalty	25	24					
3rd Down: Made/Att	92/237	71/207					
3rd Down Pct.	38.8	34.3					
Total Net Yards	5350	4659					
Avg. Per Game	334.4	291.2					
Total Plays	1086	990					
Avg. Per Play	4.9	4.7					
Net Yards Rushing	2177	1876					
Avg. Per Game	136.1	117.3					
Total Rushes	541	470					
Net Yards Passing	3173	2783					
Avg. Per Game	198.3	173.9					
Sacked/Yards Lost	33/224	36/305					
Gross Yards	3397	3088					
Att./Completions	512/254	484/287					
Completion Pct.	49.6	59.3					
Had Intercepted	27	20					
Punts/Average	79/39.1	86/40.9					
Net Punting Avg.	79/32.5	86/32.9					
Penalties/Yards	85/665	89/679					
Fumbles/Ball Lost	31/9	34/14					
Touchdowns	40	43					
Rushing	14	19					
Passing	23	18					
Returns	3	6					

RUSHING No. Yds Avg Long Pollard 233 991 4.3 56 3 Abercrombie 227 851 3.8 32t 7 Malone 15 80 5.3 25 1 Woodley 17 71 4.2 13 Erenberg 4.2 16 67 12 0 Spencer 13 56 4.3 11 Campbell 9 28 3.1 14 0 Morse 8 17 2.1 q 0 Lipps 3 16 5.3 15t 1

541 2177

4.0 56 14

Steelers

upponents	4/0	1876	4.0	771	19					
RECEIVING										
	No.	Yds	Avg	Long	TD					
Stallworth	75	937	12.5	41	5					
Lipps	59	1134	19.2	51	12•					
Erenberg	33	326	9.9	35	3					
Pollard	24	250	10.4	20	0					
Abercrombie	24	209	8.7	27	2					
Sweeney	16	234	14.6	69	0					
Thompson	8	138	17.3	42	1					
Gothard	6	83	13.8	24	0					
Cunningham	6	61	10.2	17	0					
Spencer	3	25	8.3	13	0					
Steelers	254	3397	13.4	69	23					
Opponents	287	3088	10.8	75t	18					

PUNTING

 No.
 Yds
 Avg
 Net
 TB
 In
 Lg
 B

 Newsome
 78
 3088
 39.6
 32.5
 7
 17
 59
 0

 Steelers
 78
 3088
 39.6
 32.5
 7
 17
 59
 0

 Opponents
 86
 3515
 40.9
 32.9
 10
 17
 65
 0

PUNT RETURNS

	Ret	FC	Yds	Avg	Long	TD
Lipps	36	2	437	12.1	71t	2
Woods	13	2	46	3.5	10	0
Steelers	49	4	483	9.9	71t	2
Opponents	43	8	380	8.8	31	0

KICKOFF RETURNS									
	No.	Yds	Avg	Long	TD				
Spencer	27	617	22.9	40	0				
Erenberg	21	441	21.0	35	0				
Lipps	13	237	18.2	24	0				
Washington	3	34	11.3	14	0				
Tuggle	1	8	8.0	8	0				
Steelers	65	1337	20.6	40	0				

65 1566 24.1 95 0

FIELD GOALS								
	1-19	20-29	30-39	40-49	50+			
Anderson	1/1	12/13	14/15	5/9	1/4			
Steelers	1/1	12/13	14/15	5/9	1/4			
Opponents	2/2	2/3	11/12	4/5	0/3			

• Team Record

Opponents

SCORE BY PERIOD 01 02 Steelers 58 134

Opponents

01 02 03 04 0T Pts 58 134 83 104 0 379 72 129 53 101 0 355

PASSING									
	Att	Cmp	Yds	Cmp%	TD	Int	Long	Sack/Lost	Rating
Malone	233	117	1428	50.2	13	7	45t	10/80	75.6
Woodley	183	94	1357	51.4	6	14	69	13/84	54.7
Campbell	96	43	612	44.8	4	6	51	10/60	53.7
Steelers	512	254	3397	49.6	23	27	69	33/224	64.0
Opponents	484	287	3088	59.3	18	20	75t	36/305	73.3

1984 FINAL REGULAR-SEASON STATISTICS (Won 9, Lost 7)

SCHEDULE						
Date	W-L	Score	Opponent	Attendance		
9/2	L	37-27	Kansas City	56,709		
9/6	W	23-17	at N.Y. Jets	70,564		
9/16	W	24-14	L.A. Rams	58,104		
9/23	L	20-10	at Cleveland	77,312		
10/1	W	38-17	Cincinnati	57,098		
10/7	L	31-7	Miami	59,103		
10/14	W	20-17	at San Francisc	0 59,110		
10/21	L	17-16	at Indianapolis	60,026		
10/28	W	35-10	Atlanta	55,971		
11/4	W	35-7	Houston	48,892		
11/11	L	22-20	at Cincinnati	52,497		
11/19	L	27-24	at New Orleans	66,005		
11/25	W	52-24	San Diego	55,586		
12/2	L	23-20	at Houston	39,786		
12/9	W	23-20	Cleveland	55,825		
12/16	W	13-7	at L.A. Raiders	83,056		

STATISTICS

	Pittsburgh	Opponent
Total First Downs	302	282
Rushing	117	87
Passing	167	167
Penalty	18	28
3rd Down: Made/Att	92/227	75/225
3rd Down Pct.	40.5	33.3
Total Net Yards	5420	4916
Avg. Per Game	338.8	307.3
Total Plays	1052	1016
Avg. Per Play	5.2	4.8
Net Yards Rushing	2179	1617
Avg. Per Game	136.2	101.1
Total Rushes	574	454
Net Yards Passing	3241	3299
Avg. Per Game	202.6	206.2
Sacked/Yards Lost	35/278	47/390
Gross Yards	3519	3689
Att./Completions	443/240	515/299
Completion Pct.	54.2	58.1
Had Intercepted	25	31
Punts/Average	70/41.2	90/42.4
Net Punting Avg.	70/34.7	90/32.5
Penalties/Yards	112/948	107/945
Fumbles/Ball Lost	40/15	30/11
Touchdowns	45	35
Rushing	13	12
Passing	25	19
Returns	7	4

SCORE BY PERIOD

	Q1	Q2	Û3	Q4	OT	Pts
Steelers	50	147	95	95	0	387
Opponents	26	105	69	107	3	310

SCORING								
	TD	Ru	Pa	Rt	PAT	FG	2Pt	Pts
Anderson	0	0	0	0	45/45	24/32	0	117
Stallworth	11	0	11	0	0/0	0/0	0	66
Lipps	11	1	9	1	0/0	0/0	0	66
Pollard	6	6	0	0	0/0	0/0	0	36
Erenberg	3	2	1	0	0/0	0/0	0	18
Malone	3	3	0	0	0/0	0/0	0	18
Thompson	3	0	3	0	0/0	0/0	0	18
Washington	2	0	0	2	0/0	0/0	0	12
Abercrombi	e 1	1	0	0	0/0	0/0	0	6
Shell	1	0	0	1	0/0	0/0	0	6
Cunninghar	n 1	0	1	0	0/0	0/0	0	6
Woodruff	1	0	0	1	0/0	0/0	0	6
Steelers	43	13	25	5	45/45	24/32	0	375
Opponents	35	12	19	3	34/35	22/28	0	310
Sacks: Merr	Sacks: Merriweather 15.0, E.Nelson 7.0, Hinkle 5.5,							
Willis 5.0, Ga	Willis 5.0, Gary 4.0, Goodman 2.5, Cole 2.0, E. Williams							

2.0, Little 1.0, Dunn 1.0, Clayton 1.0, Team 1.0, Steelers: 47.0, Opponents: 35.0 2-Pt. Conversions: Steelers 0-0, Opponents 0-0

RUSHIN	G				
	No.	Yds	Avg	Long	TD
Pollard	213	851	4.0	52	6
Abercrombie	145	610	4.2	31	1
Erenberg	115	405	3.5	31t	2
Corley	18	89	4.9	23	0
Veals	31	87	2.8	9	0
Lipps	3	71	23.7	36t	1
Malone	25	42	1.7	13t	3
Gillespie	7	18	2.6	9	0
Woodley	11	14	1.3	7	0
Spencer	1	0	0.0	0	0
Colquitt	1	0	0.0	0	0
Capers	1	-3	-3.0	-3	0
Campbell	3	-5	-5.0	-5	0
Steelers	574	2179	3.8	52	13
Opponents	454	1617	3.6	31	12

RECEIVING								
	No.	Yds	Avg	Long	TD			
Stallworth	80	1395	17.4	51	11			
Lipps	45	860	19.1	80t	9			
Erenberg	38	358	9.4	25	1			
Pollard	21	186	8.9	18	0			
Thompson	17	291	17.1	59	3			
Abercrombie	16	135	8.4	59	0			
Capers	7	81	11.6	19	0			
Kolodziejski	5	59	11.8	22	0			
Cunningham	4	64	16.0	29	1			
D. Nelson	2	31	15.5	19	0			
Sweeney	2	25	12.5	16	0			
Garrity	2	22	11.0	12	0			

Garrity	2	22	11.0	12
Gillespie	1	12	12.0	12
Steelers	240	3519	14.7	80t
Opponents	299	3689	12.3	68

PASSING	;								
	Att	Cmp	Yds	Cmp%	TD	Int	Long	Sack/Lost	Rating
Malone	272	147	2137	54.0	16	17	61t	25/211	73.4
Woodley	156	85	1273	54.5	8	7	80t	10/67	79.9
Campbell	15	8	109	53.3	1	1	25t	0/0	71.3
Steelers	443	240	3519	54.2	25	25	80t	35/278	75.6
Opponents	515	299	3689	58.1	19	31	68	47/390	67.5

INTERCEPTIONS										
	No.	Yds	Avg	Long	TD					
Shell	7	61	8.7	52t	1					
Washington	6	138	23.0	69t	2					
Woodruff	5	56	11.2	42t	1					
Hinkle	3	77	25.7	43	0					
E. Williams	3	49	16.3	44	0					
Merriweather	2	9	4.5	8	0					
Woods	2	0	0.0	0	0					
C. Brown	1	31	31.0	31	0					
Cole	1	12	12.0	12	0					
Clayton	1	0	0.0	0	0					
Steelers	31	433	14.0	69t	4					
Opponents	25	371	14.8	70	1					

PUNTING

No. Yds Avg Net TB In Lg B Colquitt 70 2883 41.2 34.7 5 21 62 0 70 2883 41.2 34.7 5 21 62 0 Steelers Opponents 90 3818 42.4 32.5 10 13 60 0

PUNT RETURNS								
	Ret	FC	Yds	Avg	Long	TD		
Lipps	53	0	656	12.4	76t	1		
Woods	6	0	40	6.7	14	0		
Clayton	1	0	0	0.0	0	0		
Long	1	0	0	0.0	0	0		
Steelers	61	0	696	11.4	76t	1		
Opponents	37	0	351	9.5	58t	1		

KICKOFF RETURNS								
	No.	Yds	Avg	Long	TD			
Erenberg	28	575	20.5	47	0			
Spencer	18	373	20.7	40	0			
Veals	4	40	10.0	18	0			
Corley	1	15	15.0	15	0			
Gillespie	1	12	12.0	12	0			
C. Brown	1	11	11.0	11	0			
Catano	1	0	0.0	0	0			
Steelers	54	1026	19.0	47	0			
Oppopente	61	1220	21 0	07+	- 1			

FIELD GOALS

	1-19	20-29	30-39	40-49	50+
Anderson	0/0	8/9	6/9	8/11	2/3
Steelers	0/0	8/9	6/9	8/11	2/3
Opponents	2/2	5/5	8/10	6/9	1/2

• Team Record

0

25

1983 FINAL REGULAR-SEASON STATISTICS (Won 10, Lost 6)

Date	W-L	Score	Opponent	Attendance
9/4	L	14-10	Denver	58,233
9/11	W	25-21	at Green Bay	58,154
9/18	W	40-28	at Houston	44,150
9/25	L	28-23	New England	58,282
10/2	W	17-10	Houston	56,901
10/10	W	24-14	at Cincinnati	56,086
10/16	W	44-17	Cleveland	59,263
10/23	W	27-21	at Seattle	61,615
10/30	W	17-12	Tampa Bay	57,468
11/6	W	26-3	San Diego	58,191
11/13	W	24-13	at Baltimore	57,319
11/20	L	17-14	Minnesota	58,417
11/24	L	45-3	at Detroit	77,724
12/4	L	23-10	Cincinnati	55,832
12/10	W	34-7	at N.Y. Jets	53,996
12/18	L	30-17	at Cleveland	72,313

TEAM STATISTICS						
	Pittsburgh	Opponent				
Total First Downs	312	278				
Rushing	156	100				
Passing	141	151				
Penalty	15	27				
3rd Down: Made/Att	99/231	77/216				
3rd Down Pct.	42.9	35.6				
Total Net Yards	5014	4728				
Avg. Per Game	313.4	295.5				
Total Plays	1075	1006				
Avg. Per Play	4.7	4.7				
Net Yards Rushing	2610	1833				
Avg. Per Game	163.1	114.6				
Total Rushes	614	509				
Net Yards Passing	2404	2895				
Avg. Per Game	150.3	180.9				
Sacked/Yards Lost	52/350	50/361				
Gross Yards	2754	3256				
Att./Completions	409/211	447/238				
Completion Pct.	51.6	53.2				
Had Intercepted	23	28				
Punts/Average	80/41.9	88/41.1				
Net Punting Avg.	80/35.0	88/33.1				
Penalties/Yards	99/836	96/782				
Fumbles/Ball Lost	42/20	34/17				
Touchdowns	39	37				
Rushing	17	14				
Passing	15	19				
Returns	7	4				
SCORE BY PE	RIOD					

OUUME D.						
	Q1	Q2	Q3	Q4	OT	Pts
Steelers	95	105	30	125	0	355
Opponents	80	78	72	73	0	303

SCOR.	ilN[e							
	TD	Ru	Pa	Rt	PAT	FG	2Pt	Pts
Anderson	0	0	0	0	38/39	27/31	0	119
Abercromb	ie 7	4	3	0	0/0	0/0	0	42
F. Harris	7	5	2	0	0/0	0/0	0	42
Sweeney	5	0	5	0	0/0	0/0	0	30
Pollard	4	4	0	0	0/0	0/0	0	24
Stoudt	4	4	0	0	0/0	0/0	0	24
Cunningha	m 3	0	3	0	0/0	0/0	0	18
Hinkle	1	0	0	1	0/0	0/0	0	E
Johnson	1	0	0	1	0/0	0/0	0	ε
Clayton	1	0	0	1	0/0	0/0	0	E
Merriweath	ner 1	0	0	1	0/0	0/0	0	ε
Capers	1	0	1	0	0/0	0/0	0	E
Garrity	1	0	1	0	0/0	0/0	0	ε
Steelers	36	17	15	4	38/39	27/31	0	337
Opponents	37	14	19	4	36/37	15/20	0	303
Sacks: Will	is 14	.O, G	ary i	7.5, I	Dunn 6	.O, Cole	5.0	
Lambert 4.	0, Ne	Ison	3.0,	Bea	ısley 2	.5, Rive	ra 2.	0,
Clayton 2.0								
Merriweath	ner 0.	5, St	eele	rs: 5	0.0, 0	pponer	ıts: 5	2.0

RUSHING	j				
	No.	Yds	Avg	Long	TD
F. Harris	279	1007	3.6	19	5
Pollard	135	608	4.5	32	4
Stoudt	77	479	6.2	23	4
Abercrombie	112	446	4.0	50t	4
Hawthorne	5	47	9.4	20	0
T. Harris	2	15	7.5	10	0
0dom	2	7	3.5	4	0
Bradshaw	8	7	0.9	7	0
Sweeney	3	5	1.7	2	0
Steelers	614	2610	4.3	50t	17
Opponents	509	1833	3.6	30	14
RECEIVI	NG				

2-Pt. Conversions: Steelers 0-0, Opponents 0-0

RECEIVI	NG				
	No.	Yds	Avg	Long	TD
Sweeney	39	577	14.8	42	5
Cunningham	35	442	12.6	25	3
F. Harris	34	278	8.2	29t	2
Abercrombie	26	391	15.0	51t	3
Hawthorne	19	300	15.8	52	0
Garrity	19	279	14.7	38	1
Pollard	16	127	7.9	17	0
Capers	10	185	18.5	36	1
Stallworth	8	100	12.5	20	0
Skansi	3	39	13.0	21	0
Rodgers	2	36	18.0	25	0
Steelers	211	2754	13.1	52	15
Opponents	238	3256	13.7	76t	19

INTERCE	PTIO	NS			
	No.	Yds	Avg	Long	TD
Woods	5	53	10.6	31	0
Shell	5	18	3.6	18	0
Blount	4	32	8.0	21	0
Woodruff	3	85	28.3	47	0
Johnson	3	84	28.0	34t	1
Merriweather	3	55	18.3	31t	1
Lambert	2	-1	-0.5	0	0
Clayton	1	70	70.0	70t	1
Washington	1	25	25.0	25	0
Hinkle	1	14	14.0	14t	1
Steelers	28	435	15.5	70t	4
Opponents	23	252	11.0	41t	2

PUNTI	NG							
	No.	Yds	Avg	Net	TB	In	Lg	В
Colquitt	80	3352	41.9	35.0	7	20	58	0
Steelers	80	3352	41.9	35.0	7	20	58	0
Opponents	88	3615	41.1	33.1	14	10	61	0

EΤU	RNS				
Ret	FC	Yds	Avg	Long	TD
43	9	363	8.4	57	0
5	0	46	9.2	13	0
3	0	12	4.0	6	0
51	9	421	8.3	57	0
44	5	418	9.5	81t	1
	Ret 43 5 3 51	Ret FC 43 9 5 0 3 0 51 9	43 9 363 5 0 46 3 0 12 51 9 421	Ret FC Yds Avg 43 9 363 8.4 5 0 46 9.2 3 0 12 4.0 51 9 421 8.3	Ret FC Yds Avg Long 43 9 363 8.4 57 5 0 46 9.2 13 3 0 12 4.0 6 51 9 421 8.3 57

KICKOF	FRET	URNS			
	No.	Yds	Avg	Long	TD
0dom	39	758	19.4	35	0
T. Harris	18	289	16.1	32	0
Bingham	1	15	15.0	15	0
Kohrs	1	6	6.0	6	0
Steelers	59	1068	18.1	35	0
Opponents	65	1507	23.2	97t	1

PALLED	-1-7-1				
	1-19	20-29	30-39	40-49	50+
Anderson	2/2	8/9	9/10	8/10	0/0
Steelers	2/2	8/9	9/10	8/10	0/0
Opponents	1/1	6/7	6/6	2/5	0/1

PASSING	j								
	Att	Cmp	Yds	Cmp%	TD	Int	Long	Sack/Lost	Rating
Stoudt	381	197	2553	51.7	12	21	52	51/339	60.6
Malone	20	9	124	45.0	1	2	38	1/11	42.5
Bradshaw	8	5	77	62.5	2	0	24	0/0	133.9
Steelers	409	211	2754	51.6	15	23	52	52/350	61.9
Opponents	447	238	3256	53.2	19	28	76t	50/361	64.9

1982 FINAL REGULAR-SEASON STATISTICS (Won 6, Lost 3)

SCHEDULE								
Date	W-L	Score	Opponent	Attendance				
9/13	W	36-28	at Dallas	63,431				
9/19	W	26-20	Cincinnati	53,973				
9/26	Can	celled	N.Y. Giants					
10/3	Can	celled	at Denver•					
10/11	Can	celled	Philadelphia)				
10/17	Can	celled	at Washingtor	1•				
10/31	Can	celled	at Cincinnati)				
11/7	Can	celled	Houston •					
11/14	Can	celled	N.Y. Jets					
11/21	W	24-10	at Houston	42,338				
11/28	L	16-0	at Seattle	55,553				
12/5	W	35-14	Kansas City	52,090				
12/12	L	13-0	at Buffalo	58,391				
12/19	L	10-9	at Cleveland	67,139				
12/26	W	37-14	New England	50,515				
1/2	W	37-21	Cleveland	52,312				
• Game	canc	elled for _l	olayer strike					

SCORI	Νſε							
	TD	Ru	Pa	Rt	PAT	FG	2Pt	Pts
Anderson	0	0	0	0	22/22	10/12	0	52
Stallworth	7	0	7	0	0/0	0/0	0	42
Smith	4	0	4	0	0/0	0/0	0	24
Hawthorne	3	0	3	0	0/0	0/0	0	18
Cunningham	2	0	2	0	0/0	0/0	0	12
Pollard	2	2	0	0	0/0	0/0	0	12
Harris	2	2	0	0	0/0	0/0	0	12
Abercrombie	2	2	0	0	0/0	0/0	0	12
Thornton	1	1	0	0	0/0	0/0	0	6
Pinney	1	0	1	0	0/0	0/0	0	6
Steelers	24	7	17	0	22/22	10/12	0	198
Opponents	17	5	12	0	17/17	9/14	0	146
Sacks: Beas	ley	6.0,	Duni	n 6.	O, Cole	5.0, La	mbei	rt
4.0, Ham 3.0), To	ews	2.5,	Koh	rs 2.0,	Goodm	an 1	.5,
Shell 1.0, Hi	nkle	1.0,	Woo	odru	ff 1.0,	Willis 1	.0,	
Steelers: 34	.0,	Орро	nen	ts:	19.0			
2-Pt. Conve	rsio	ns: S	teel	ers	0-0, Op	ponen	ts 0-	0
DUGUT	٧,							

RUSHIN	•				
	No.	Yds	Avg	Long	TD
Harris	140	604	4.3	21	2
Pollard	62	238	3.8	18	2
Abercrombie	21	100	4.8	34	2
Davis	24	72	3.0	9	0
Hawthorne	15	68	4.5	11	0
Thornton	6	33	5.5	13	1
Stoudt	11	28	2.5	8	0
Swann	1	25	25.0	25	0
Bradshaw	8	10	2.3	6	0
Stallworth	1	9	9.0	9	0
Steelers	289	1187	4.1	34	7
Opponents	236	762	3.2	33	5
RECEIVI	NG				
	No.	Yds	Avg	Long	TD
Harris	No. 31	Yds 249	Avg 8.0	Long 20	TD 0
Harris Stallworth			_	_	
	31	249	8.0	20	0
Stallworth	31 27	249 441	8.0 16.3	20 74t	7
Stallworth Cunningham	31 27 21	249 441 277	8.0 16.3 13.2	20 74t 31	0 7 2
Stallworth Cunningham Swann	31 27 21 18	249 441 277 265	8.0 16.3 13.2 14.7	20 74t 31 60	0 7 2 0
Stallworth Cunningham Swann Smith	31 27 21 18 17	249 441 277 265 387	8.0 16.3 13.2 14.7 22.8	20 74t 31 60 51	0 7 2 0 4
Stallworth Cunningham Swann Smith Hawthorne	31 27 21 18 17 12	249 441 277 265 387 182	8.0 16.3 13.2 14.7 22.8 15.2	20 74t 31 60 51 46t	0 7 2 0 4 3
Stallworth Cunningham Swann Smith Hawthorne Pollard	31 27 21 18 17 12	249 441 277 265 387 182 39	8.0 16.3 13.2 14.7 22.8 15.2 6.5	20 74t 31 60 51 46t 11	0 7 2 0 4 3
Stallworth Cunningham Swann Smith Hawthorne Pollard Sweeney	31 27 21 18 17 12 6 5	249 441 277 265 387 182 39 50	8.0 16.3 13.2 14.7 22.8 15.2 6.5 10.0	20 74t 31 60 51 46t 11	0 7 2 0 4 3 0
Stallworth Cunningham Swann Smith Hawthorne Pollard Sweeney Abercrombie	31 27 21 18 17 12 6 5	249 441 277 265 387 182 39 50	8.0 16.3 13.2 14.7 22.8 15.2 6.5 10.0 14.0	20 74t 31 60 51 46t 11 17	0 7 2 0 4 3 0
Stallworth Cunningham Swann Smith Hawthorne Pollard Sweeney Abercrombie Davis	31 27 21 18 17 12 6 5	249 441 277 265 387 182 39 50 14	8.0 16.3 13.2 14.7 22.8 15.2 6.5 10.0 14.0 11.0	20 74t 31 60 51 46t 11 17 14	0 7 2 0 4 3 0 0
Stallworth Cunningham Swann Smith Hawthorne Pollard Sweeney Abercrombie Davis Thornton	31 27 21 18 17 12 6 5 1	249 441 277 265 387 182 39 50 14 11	8.0 16.3 13.2 14.7 22.8 15.2 6.5 10.0 14.0 11.0 4.0	20 74t 31 60 51 46t 11 17 14	0 7 2 0 4 3 0 0

INTER	INTERCEPTIONS								
		No.	Yd	s .	Avg	L	ong	1	D
Woodruff		5	5	3 1	0.6		30		0
Shell		5	2	7	5.2		18		0
Johnson		2		5	2.5		5		0
Toews		1	2	0 2	0.0		20		0
Woods		1	1	2 1	2.0		12		0
Lambert		1		6	6.0		6		0
Ham		1	1	2	2.0		2		0
Blount		1		2	2.0		2		0
Steelers		17	12	7	7.5		30		0
Opponents		16	16	8 1	0.5		28		0
PUNTI	M								
PUNIT	111.								
	No.	Yds	Avg	Ne	t I	ГВ	In	Lg	В
Goodson	49	1981	40.4	35.	1	4	11	66	1

Opponents 5	3 20	19 3	8.1 30	0.6 4	9 !	54
PUNT R	= 1[U]	RNS	;			
	Ret	FC	Yds	Avg	Long	TI
Sydnor	22	3	172	7.8	21	(
Woods	13	2	142	10.9	20	(
Merriweather	1	0	3	3.0	3	(
Steelers	36	5	317	8.8	21	- (
Opponents	28	4	182	6.5	17	-

Steelers 49 1981 40.4 35.1 4 11 66 1

AZOKOII	10-71	KETOKKO							
	No.	Yds	Avg	Long	TD				
Bohannon	14	329	23.5	57	0				
Abercrombie	7	139	19.9	46	0				
French	2	38	19.0	26	0				
Sydnor	2	37	18.5	20	0				
Moser	1	18	18.0	18	0				
Donnalley	1	8	8.0	8	0				
Swann	1	0	0.0	0	0				
Steelers	28	569	20.3	57	0				
Opponents	36	821	22.8	39	0				

FIELD GUALS								
	1-19	20-29	30-39	40-49	50+			
Anderson	0/0	4/4	1/2	5/5	0/1			
Steelers	0/0	4/4	1/2	5/5	0/1			
Opponents	0/0	2/2	4/5	2/5	1/2			

	Pittsburgh	Opponent
Total First Downs	171	174
Rushing	69	92
Passing	91	142
Penalty	11	14
3rd Down: Made/Att	47/121	47/126
3rd Down Pct.	39.0	37.3
Total Net Yards	2970	2874
Avg. Per Game	330.0	319.3
Total Plays	583	599
Avg. Per Play	5.1	4.8
Net Yards Rushing	1187	762
Avg. Per Game	131.9	84.7
Total Rushes	289	236
Net Yards Passing	1783	2112
Avg. Per Game	198.1	234.7
Sacked/Yards Lost	19/139	34/273
Gross Yards	1922	2385
Att./Completions	275/141	329/176
Completion Pct.	51.3	53.5
Had Intercepted	16	17
Punts/Average	49/40.4	53/38.1
Net Punting Avg.	49/35.1	53/30.6
Penalties/Yards	59/459	44/345
Fumbles/Ball Lost	18/7	17/8
Touchdowns	25	17
Rushing	7	5
Passing	17	12
Returns	1	6

 01
 02
 03
 04
 0T
 Pts

 Steelers
 47
 54
 38
 59
 6
 204

 Opponents
 13
 43
 38
 52
 0
 146

PASSING									
	Att	Cmp	Yds	Cmp%	TD	Int	Long	Sack/Lost	Rating
Bradshaw	240	127	1768	52.9	17	11	74t	18/131	81.4
Stoudt	35	14	154	40.0	0	5	24	1/8	14.2
Steelers	275	141	1922	51.3	17	16	74t	19/139	70.3
Opponents	329	176	2385	53.5	12	17	75t	34/273	67.5

1981 FINAL REGULAR-SEASON STATISTICS (Won 8, Lost 8)

Date	W-L	Score	Opponent	Attendance
9/6	L	37-33	Kansas City	53,30
9/10	L	30-10	at Miami	74,190
9/20	W	38-10	N.Y. Jets	52,97
9/27	W	27-21	New England	53,34
10/4	W	20-6	at New Orleans	64,57
10/11	W	13-7	Cleveland	53,25
10/18	L	34-7	at Cincinnati	57,090
10/26	W	26-13	Houston	52,73
11/1	L	17-14	San Francisco	52,87
11/8	L	24-21	at Seattle	59,05
11/15	W	34-20	at Atlanta	57,48
11/22	W	32-10	at Cleveland	77,95
11/29	W	24-0	L.A. Rams	51,85
12/7	L	30-27	at Oakland	51,769
12/13	L	17-10	Cincinnati	50,62
12/20	L	21-20	at Houston	41,05
TEA	M S	TATIS	TICS	
			Pittsburgh	Opponent
Total Fir	st Dov	/ns	318	323
Rushin	g		137	114

	Pittsburgh	Opponent
Total First Downs	318	323
Rushing	137	114
Passing	156	181
Penalty	25	28
3rd Down: Made/Att	83/203	90/231
3rd Down Pct.	40.9	39.0
Total Net Yards	5598	5652
Avg. Per Game	349.9	353.3
Total Plays	1042	1084
Avg. Per Play	5.4	5.2
Net Yards Rushing	2372	1869
Avg. Per Game	148.3	116.8
Total Rushes	554	500
Net Yards Passing	3226	3783
Avg. Per Game	201.6	236.4
Sacked/Yards Lost	27/231	40/325
Gross Yards	3457	4107
Att./Completions	461/247	542/302
Completion Pct.	53.6	55.5
Had Intercepted	19	30
Punts/Average	84/43.3	78/42.1
Net Punting Avg.	84/35.3	78/35.8
Penalties/Yards	97/840	112/960
Fumbles/Ball Lost	39/22	31/16
Touchdowns	47	35
Rushing	21	10
Passing	25	22
Returns	1	3

SCORE BY PERIOD							
	Q1	Q2	Q3	Q4	OT	Pts	
Steelers	90	97	84	79	6	356	
Opponents	33	97	58	109	3	297	

SCORING									
	TD	Ru	Pa	Rt	PAT	FG	2Pt	Pts	
Trout	0	0	0	0	38/46	12/17	0	74	
Harris	9	8	1	0	0/0	0/0	0	54	
Smith	7	0	7	0	0/0	0/0	0	42	
Stallworth	5	0	5	0	0/0	0/0	0	30	
Swann	5	0	5	0	0/0	0/0	0	30	
Thornton	4	4	0	0	0/0	0/0	0	24	
Cunninghan	n 3	0	3	0	0/0	0/0	0	18	
Malone	3	2	1	0	0/0	0/0	0	18	
Pollard	2	2	0	0	0/0	0/0	0	12	
Hawthorne	2	2	0	0	0/0	0/0	0	12	
Bradshaw	2	2	0	0	0/0	0/0	0	12	
Davis	1	1	0	0	0/0	0/0	0	6	
Blount	1	0	0	1	0/0	0/0	0	6	
Grossman	1	0	1	0	0/0	0/0	0	6	
Pinney	1	0	1	0	0/0	0/0	0	6	
Moser	1	0	1	0	0/0	0/0	0	6	
Steelers	47	21	25	1	38/46	12/17	0	356	
Opponents	34	10	22	3	33/35	18/33	0	291	
Cooks, Dun	. 0 1) V.	h [2000101			_	

Sacks: Dunn 8.0, Kohrs 5.5, Beasley 5.0, Greene 4.5, Banaszak 4.0, Greenwood 3.0, Goodman 3.0, Cole 2.5, Lambert 2.0, Winston 1.5, Woodruff 1.0, Steelers: 40.0, Opponents: 27.0

2-Pt. Conversions: Steelers 0-0, Opponents 0-0

RUSHING								
	No.	Yds	Avg	Long	TD			
Harris	242	987	4.1	50	8			
Pollard	123	570	4.6	29	2			
Davis	47	270	5.7	28	1			
Thornton	56	202	3.6	17t	4			
Bradshaw	38	162	4.3	16	2			
Malone	16	68	4.3	19	2			
Hawthorne	25	58	2.3	16	2			
Stallworth	1	17	17.0	17	0			
Smith	1	15	15.0	15	0			
Stoudt	3	11	3.7	10	0			
Colquitt	1	8	8.0	8	0			
Moser	1	4	4.0	4	0			
Steelers	554	2372	4.3	50	21			
Opponents	500	1869	3.7	60	10			
RECEIVI	NG							

RECEIVI	RECEIVING										
	No.	Yds	Avg	Long	TD						
Stallworth	63	1098	17.4	55	5						
Cunningham	41	574	14.0	30	3						
Harris	37	250	6.8	26	1						
Swann	34	505	14.9	44	5						
Smith	29	571	19.7	46t	7						
Pollard	19	156	8.2	26	0						
Thornton	8	78	9.8	30	0						
Davis	4	34	8.5	19	0						
Hawthorne	4	23	5.8	12	0						
Grossman	3	19	6.3	14t	1						
Sweeney	2	53	26.5	32	0						
Malone	1	90	90.0	90t	1						
Moser	1	5	5.0	5t	1						
Pinney	1	1	1.0	1t	1						
Steelers	247	3457	14.0	90t	25						
Oppopente	302	4108	13.6	73t	22						

PASSING									
	Att	Cmp	Yds	Cmp%	TD	Int	Long	Sack/Lost	Rating
Bradshaw	370	201	2887	54.3	22	14	90t	17/155	83.9
Malone	88	45	553	51.1	3	5	30	10/76	58.6
Stoudt	3	1	17	33.3	0	0	17	0/0	53.5
Steelers	461	247	3457	53.6	25	19	90t	27/231	78.9
Opponents	544	302	4107	55.5	22	30	73t	40/325	70.3

INTERCEPTIONS									
·	No.	Yds	Avg	Long	TD				
Blount	6	106	17.7	50t	1				
Lambert	6	76	12.7	31	0				
Shell	5	52	10.4	25	0				
Thomas	4	18	4.5	16	0				
Washington	3	46	15.3	35	0				
Johnson	2	8	4.0	8	0				
Cole	1	29	29.0	29	0				
Ham	1	23	23.0	23	0				
Woodruff	1	17	17.0	17	0				
Winston	1	1	1.0	1	0				
Steelers	30	376	12.5	50t	1				
Opponents	19	226	11.9	34	0				

PUNTING								
	No.	Yds	Avg	Net	TB	In	Lg	В
Colquitt	84	3641	43.3	35.3	16*	25	74	0
Steelers	84	3641	43.3	35.3	16	25	74	0
Opponents	78	3286	42.1	35.8	4	12	62	0

PUNT RETURNS									
	Ret	FC	Yds	Avg	Long	TD			
Smith	30	1	204	6.8	28	0			
Anderson	20	8	208	10.4	33	0			
Steelers	50	9	412	8.2	33	0			
Opponents	34	10	358	10.5	87t	2			

	No.	Yds	Avg	Long	TD
Anderson	37	825	22.3	35	0
Hawthorne	7	138	19.7	30	0
Moser	3	76	25.3	29	0
Dirden	3	45	15.0	18	0
Davis	1	8	8.0	8	0
Malone	1	3	3.0	3	0
Thornton	1	1	1.0	1	0
Steelers	53	1096	20.7	35	0
Opponents	52	1253	24.1	51	0

FIELD GOALS							
	1-19	20-29	30-39	40-49	50+		
Trout	4/5	4/4	1/2	3/5	0/1		
Steelers	4/5	4/4	1/2	3/5	0/1		
Opponents	0/0	5/5	7/10	6/14	0/4		

*Team Record

В

1980 FINAL REGULAR-SEASON STATISTICS (Won 9, Lost 7)

SCORING

SCH	SCHEDULE							
Date	W-L	Score	Opponent	Attendance				
9/7	W	31-17	Houston	54,386				
9/14	W	20-17	at Baltimore	54,914				
9/21	L	30-28	at Cincinnati	52,490				
9/28	W	38-3	Chicago	53,987				
10/5	W	23-17	at Minnesota	47,583				
10/12	L	17-16	Cincinnati	53,668				
10/20	L	45-34	Oakland	53,940				
10/26	L	27-26	at Cleveland	79,095				
11/2	W	22-20	Green Bay	52,165				
11/9	W	24-21	at Tampa Bay	71,636				
11/16	W	16-13	Cleveland	54,563				
11/23	L	28-13	at Buffalo	79,659				
11/30	W	23-10	Miami	51,384				
12/4	L	6-0	at Houston	53,960				
12/14	W	21-16	Kansas City	50,013				
12/22	L	26-17	at San Diego	51,785				

	TD	Ru	Pa	Rt	PAT	FG	2Pt	Pts
Bahr	0	0	0	0	39/42	19/28	0	96
Smith	9	0	9	0	0/0	0/0	0	54
Swann	7	0	7	0	0/0	0/0	0	42
Harris	6	4	2	0	0/0	0/0	0	36
Hawthorne	4	4	0	0	0/0	0/0	0	24
Thornton	4	3	1	0	0/0	0/0	0	24
Bradshaw	2	2	0	0	0/0	0/0	0	12
Bell	2	0	2	0	0/0	0/0	0	12
Bleier	2	1	1	0	0/0	0/0	0	12
Cunninghan	n 2	0	2	0	0/0	0/0	0	12
Stallworth	1	0	1	0	0/0	0/0	0	6
Sweeney	1	0	1	0	0/0	0/0	0	6
Davis	1	1	0	0	0/0	0/0	0	6
Winston	1	0	0	1	0/0	0/0	0	6
Steelers	42	15	26	1	39/42	19/28	0	352
Opponents	37	9	25	3	34/37	19/29	0	313
Sacks: Greenwood 5.0, Greene 3.5, Furness 3.5,								
Banaszak 2.5. Beasleu 1.0. Cole 1.0. Ham 1.0. Dunn								

0.5, Steelers: 18.0, Opponents: 37.0

No Vde

TD

Ava Long

INTERCEPTIONS									
	No.	Yds	Avg	Long	TD				
Shell	7	135	19.3	67	0				
Wagner	6	27	4.5	6	0				
Blount	4	28	7.0	17	0				
Ham	2	16	8.0	15	0				
Lambert	2	1	0.5	1	0				
Thomas	2	0	0.0	0	0				
Cole	1	34	34.0	34	0				
Johnson	1	19	19.0	19	0				
Woodruff	1	0	0.0	0	0				
Steelers	26	260	10.0	67	0				
Opponents	24	226	9.4	36	2				
DIINTTN	=								

ī	EAM STAT	STICS
		Dise-L

	Pittsburgh	Opponent
Total First Downs	308	302
Rushing	111	101
Passing	177	171
Penalty	20	30
3rd Down: Made/Att	101/224	94/232
3rd Down Pct.	45.1	40.5
Total Net Yards	5554	5134
Avg. Per Game	347.1	320.9
Total Plays	1033	1036
Avg. Per Play	5.4	5.0
Net Yards Rushing	1986	1762
Avg. Per Game	124.1	110.1
Total Rushes	512	486
Net Yards Passing	3568	3372
Avg. Per Game	223.0	210.8
Sacked/Yards Lost	18/145	37/264
Gross Yards	3832	3517
Att./Completions	484/250	532/280
Completion Pct.	51.7	52.6
Had Intercepted	24	26
Punts/Average	66/40.2	73/40.7
Penalties/Yards	111/933	93/806
Fumbles/Ball Lost	38/18	23/14
Touchdowns	42	37
Rushing	15	9
Passing	26	25
Returns	1	3

SCORE BY PERIOD

Steelers

Opponents

Q1 Q2

RUSHING

	140.	ius	Avg	Luiig	10
Harris	208	789	3.8	26	4
Bleier	78	340	4.4	19	1
Thornton	78	325	4.2	28	3
Hawthorne	63	226	3.6	15	4
Davis	33	132	4.0	12	1
Bradshaw	36	111	3.1	18	2
Stoudt	9	35	3.9	12	0
Colquitt	1	17	17.0	17	0
Pollard	4	16	4.0	12	0
Smith	1	-1	-1.0	-1	0
Swann	1	-4	-4.0	-4	0
Steelers	512	1986	3.9	28	15
Opponents	486	1762	3.6	37	9
RECEIV	ING				
	No.	Yds	Avg	Long	TD

Opponents	486	1762	3.6	37	9
RECEIVI	NG				
	No.	Yds	Avg	Long	TD
Swann	44	710	16.1	68t	7
Smith	37	711	19.2	45t	9
Harris	30	196	6.5	31	2
Bell	29	748	25.8	72	2
Grossman	23	293	12.7	35	0
Bleier	21	174	8.3	17	1
Cunningham	18	232	12.9	35	2
Thornton	15	131	8.7	29t	1
Sweeney	12	282	23.5	34	1
Hawthorne	12	158	13.2	33	0
Stallworth	9	197	21.9	50t	1
Steelers	250	3832	15.3	72	26
Opponents	280	3517	12.6	69t	25

	Ra	t FC	Yde	۸v	a 1	ona	TD			
PUNT RETURNS										
Opponents	73	2970	40.7	10	18	61	1			
Steelers	66	2656	40.2	5	13	54	0			
Bradshaw	5	173	34.6	0	0	44	0			
Colquitt	61	2483	40.7	5	13	54	U			

TB

Yds

PUNT RETURNS										
	Ret	FC	Yds	Avg	Long	TD				
Bell	34	6	339	10.0	27	C				
Smith	7	0	28	4.0	11	0				
Cobb	3	0	19	6.3	13	C				
Pollard	1	0	5	5.0	5	0				
Steelers	45	6	391	8.7	27	0				
Opponents	34	6	217	6.4	33	0				

KICKUFF KETUKNA									
	No.	Yds	Avg	Long	TD				
Pollard	22	494	22.5	34	0				
Anderson	14	379	27.1	63	0				
Hawthorne	9	169	18.8	36	0				
Davis	9	160	17.7	24	0				
Bell	3	50	16.7	21	0				
Sweeney	3	42	14.0	25	0				
Cobb	1	19	19.0	19	0				
Thornton	1	15	15.0	15	0				
Winston	1	13	13.0	13	0				
Blount	1	9	9.0	9	0				
Valentine	1	0	0.0	0	0				
Steelers	65	1350	20.8	63	0				
Opponents	68	1339	19.7	41	0				

FIELD GOALS								
	1-19	20-29	30-39	40-49	50+			
Bahr	2/2	8/9	7/10	2/6	0/1			
Steelers	2/2	8/9	7/10	2/6	0/1			
Opponents	0/0	8/9	7/11	3/6	1/3			

PASSING									
	Att	Cmp	Yds	Cmp%	TD	Int	Long	Sack/Lost	Rating
Bradshaw	424	218	3339	51.4	24	22	68t	33/245	75.0
Stoudt	60	32	493	53.3	2	2	72	4/19	78.0
Steelers	484	250	3832	51.7	26	24	72	37/264	75.4
Opponents	532	280	3517	52.6	25	26	69t	18/145	68.8

Q3 Q4 OT Pts

0 313

79 115 76 82 0 352

Penalties/Yards

Touchdowns

Rushing

Passing

Returns

Steelers

Opponents

Fumbles/Ball Lost

SCORE BY PERIOD

Q1 Q2

89 114

104

Q3 Q4 OT Pts

62 145 6 416

0 262

STATISTICS (Won 12, Lost 4)

SCORING

TD Ru Pa Rt PAT

0 0 0 0 50*/52 18/30 0 104

12 11 1 0 0/0 0/0 0 72

FG 2Pt Pts

197	9 F	INAL F	REGULAR-	SEASON	STA
SCH	ΕD	ULE			s
Date	W-L	Score	Opponent	Attendance	
9/3	W	16-13/0T	at New England	60,978	Bah
9/9	W	38-7	Houston	49,792	Harr
9/16	W	24-21	at St. Louis	50,416	Thor
9/23	W	17-13	Baltimore	49,483	Stall
9/30	L	17-14	at Philadelphia	70,352	Swa
10/7	W	51-35	at Cleveland	81,260	Cuni
10/14	L	34-10	at Cincinnati	52,381	Blei
10/22	W	42-7	Denver	49,699	Smit
10/28	W	14-3	Dallas	50,199	Haw
11/4	W	38-7	Washington	49,462	Wins
11/11	W	30-3	at Kansas City	70,132	A. Ar
11/18	L	35-7	at San Diego	51,910	Gros
11/25	W	33-30/0T	Cleveland	48,773	Mos
12/2	W	37-17	Cincinnati	46,521	Brov
12/10	L	20-17	at Houston	55,923	Stee
12/16	W	28-0	Buffalo	48,002	Орр
					Sac
TEA	Иξ	TATIS	TICS		5.5,
			Pittsburgh	Opponent	Lam
Total Fir	st Do	wns	337	260	Toev
Rushing	3		141	95	Орр
Passing			179	135	R
Penalty			17	30	
3rd Dow	/n: M	ade/Att	106/245	76/247	
3rd Dow	n Pc	t.	43.2	30.8	Harr
Total Ne	t Yar	ds	6258	4270	Tho
Avg. Per	Gam	e	391.1	266.9	Blei
Total Pla	iys		1080	1035	Haw
Avg. Per	Play		5.8	4.1	A. Ar
Net Yard	ls Ru	shing	2603	1709	Brad
Avg. Per	Gam	e	162.7	106.8	Mos
Total Ru	shes		561	506	Krud
Net Yard	ls Pa	ssing	3655	2561	Smit
Avg. Per	Gam	e	228.4	160.1	Swa
Sacked/	Yard	s Lost	27/222	49/351	Stee
Gross Ya	ards		3877	2912	Орр
Att./Com	nplet	ions	492/272	480/226	R
Complet	•		55.3	47.1	R
Had Inte			26	27	
Punts/A	vera	e.	68/40.2	100/40.0	Stall

ouston	49,792	Harris	12	11	1	U	U/U	U/U	U	12
t St. Louis	50,416	Thornton	10	6	4	0	0/0	0/0	0	60
altimore	49,483	Stallworth	8	0	8	0	0/0	0/0	0	48
t Philadelphia	70,352	Swann	6	1	5	0	0/0	0/0	0	36
Cleveland	81,260	Cunningham	ո 4	0	4	0	0/0	0/0	0	24
t Cincinnati	52,381	Bleier	4	4	0	0	0/0	0/0	0	24
enver	49,699	Smith	2	0	2	0	0/0	0/0	0	12
allas	50,199	Hawthorne	1	1	0	0	0/0	0/0	0	6
ashington	49,462	Winston	1	0	0	1	0/0	0/0	0	6
Kansas City	70,132	A. Anderson	1	1	0	0	0/0	0/0	0	6
San Diego	51,910	Grossman	1	0	0	1	0/0	0/0	0	6
leveland	48,773	Moser	1	1	0	0	0/0	0/0	0	6
incinnati	46,521	Brown	1	0	1	0	0/0	0/0	0	6
t Houston	55,923	Steelers	52	25	26	1 50	0/52 18	3/30	0 4	416
uffalo	48,002	Opponents	31	9	19	3 28	3/31 1	6/26	0 2	262
		Sacks: Gree	nwo	od 7	.0, F	urnes	s 7.0, E	anasza	k	
CS		5.5, Ham 5.0), Di	ınn !	5.0, 0	Freene	5.0, S	hell 4.0	,	
Pittsburgh	Opponent	Lambert 3.5	, Co	le 2.	5, Be	asley	1.0, W	inston 1	0,	
337	260	Toews 1.0, V	Vhit	e 1.0	, Val	entine	0.5, \$1	eelers:	49	.0,
141	95	Opponents:	27.0	0						
179	135	DUDUT	π.	-						
17	30	RUSHI	ΝĮ							
106/245	76/247			No).	Yds	Avg	Long		TD
43.2	30.8	Harris		26	7 :	1186	4.4	71t		11
6258	4270	Thornton		11	8	585	5.0	75		6
391.1	266.9	Bleier		9	2	434	4.7	70t		4
1080	1035	Hawthorne		2	8	123	4.4	19		1
5.8	4.1	A. Anderson		1	8	118	6.6	31		1
2603	1709	Bradshaw		2	1	83	4.0	28		0
162.7	106.8	Moser		1	1	33	3.0	8		1
561	506	Kruczek			4	20	5.0	22		0
3655	2561	Smith			1	12	12.0	12		0
228.4	160.1	Swann			1	9	9.0	9t		1
27/222	49/351	Steelers		56	1 :	2603	4.6	75		25
3877	2912	Opponents		50	6	1709	3.4	34		9
492/272	480/226									
55.3	47.1	RECEI	"	VG						
26	27			No).	Yds	Avg	Long		TD
68/40.2	100/40.0	Stallworth		7	0 :	1183	16.9	65t		8
108/866	95/744	Swann		4	1	808	19.7	65		5
47/26	32/15	Cunningham	n	3	6	512	14.2	41		4
52	31	Harris		3	6	291	8.1	21		1
25	9	Bleier		3	1	277	8.9	28		0
26	19	Smith		1	7	243	14.3	25		2
1	3	Thornton		1	6	231	14.4	32		4
		Grossman		1	2	217	18.1	54		1
(OD		Hawthorne			8	47	5.9	17		0

INTER	H3:	TTO	VS			
		No.	Yds	Avg	Long	TD
Lambert		6	29	4.8	23	0
Shell		5	10	2.0	8	0
Wagner		4	31	7.8	19	0
Winston		3	48	16.0	41t	1
Blount		3	1	0.3	1	0
Ham		2	8	4.0	6	0
Woodruff		1	31	31.0	31	0
Johnson		1	20	20.0	20	0
L. Anderson		1	19	19.0	19	0
Banaszak		1	3	3.0	3	0
Steelers		27	200	7.4	41t	1
Opponents		26	401	15.4	77t	1
PUNTI	NG					
	No.	Yds	Avg	TB	In Lg	В

Opponents	100 3	995	40.0	6 2	3 59	C
PUNT R	ETU	RNS	;			
	Ret	FC	Yds	Avg	Long	TD
Bell	45	7	378	8.4	27	C
Smith	16	1	146	9.1	38	0
Woodruff	1	0	0	0.0	0	C
Swann	1	3	-1	-1.0	-1	0
Steelers	63	11	523	8.3	38	0
Opponents	31	10	276	8.9	68	0

Colquitt 68 2733 40.2 8 19 61 68 2733 40.2

Steelers

8 19 61

KICKOFF RETURNS										
	No.	Yds	Avg	Long	TD					
L. Anderson	34	732	21.5	44	0					
A. Anderson	13	200	15.4	26	0					
Hawthorne	2	46	23.0	23	0					
Moser	1	6	6.0	6	0					
Cole	1	3	3.0	3	0					
Steelers	51	987	19.4	44	0					
Opponents	81	1668	20.6	38	0					

FIELD GOALS									
	1-19	20-29	30-39	40-49	50+				
Bahr	0/0	6/6	6/11	6/12	0/1				
Steelers	0/0	6/6	6/11	6/12	0/11				
Opponents	0/0	7/8	5/8	4/9	0/1				
*Team Record									

PASSING	i								
	Att	Cmp	Yds	Cmp%	TD	Int	Long	Sack/Lost	Rating
Bradshaw	472	259	3724	54.9	26	25	65t	24/196	77.0
Kruczek	20	13	153	65.0	0	1	31	3/26	67.3
Steelers	492	272	3877	55.3	26	26	65t	27/222	76.6
Opponents	480	226	2912	47.1	19	27	64t	49/351	56.4

Bell

Moser

Brown

Steelers

Opponents

3

1 6 6.0 6 0

1

226

272 3877 14.3

61 20.3

2912 12.9

1.0 1t

31 0

65t

64t 19

1978 FINAL REGULAR-SEASON STATISTICS (Won 14, Lost 2)

SCHEDULE						
Date	W-L	Score	Opponent	Attendance		
9/3	W	28-17	at Buffalo	64,147		
9/10	W	21-10	Seattle	48,277		
9/17	W	28-3	at Cincinnati	50,260		
9/24	W	15-9	Cleveland	49,513		
10/1	W	28-17	at N.Y. Jets	52,058		
10/8	W	31-7	Atlanta	48,202		
10/15	W	34-14	at Cleveland	81,302		
10/23	L	24-17	Houston	48,021		
10/29	W	27-24	Kansas City	48,185		
11/5	W	20-14	New Orleans	48,525		
11/12	L	10-7	at L.A. Rams	63,089		
11/19	W	7-6	Cincinnati	47,578		
11/27	W	24-7	at San Francisc	o 51,657		
12/3	W	13-3	at Houston	54,267		
12/9	W	35-13	Baltimore	41,957		
12/16	W	21-17	at Denver	74,104		
TEA	M S	TATIS	TICS			

	Pittsburgh	Opponent
Total First Downs	316	264
Rushing	133	105
Passing	149	119
Penalty	34	40
3rd Down: Made/Att	112/233	90/231
3rd Down Pct.	48.1	39.0
Total Net Yards	4987	4168
Avg. Per Game	311.7	260.5
Total Plays	1046	999
Avg. Per Play	4.8	4.2
Net Yards Rushing	2297	1774
Avg. Per Game	143.6	110.6
Total Rushes	641	513
Net Yards Passing	2690	2394
Avg. Per Game	168.1	149.6
Sacked/Yards Lost	25/271	44/361
Gross Yards	2961	2755
Att./Completions	380/212	442/221
Completion Pct.	55.8	50.0
Had Intercepted	22	27
Punts/Average	66/40.0	82/39.4
Penalties/Yards	108/943	106/954

SCURE BY PERIOD									
	Q1	Q2	Q3	Q4	OT	Pts			
Steelers	63	135	76	79	6	356			
Opponents	6	63	57	62	0	195			

35/17

46

16

28

2

33/21

22

11

10

1

Fumbles/Ball Lost

Touchdowns

Rushing

Passing

Returns

PASSING									
	Att	Cmp	Yds	Cmp%	TD	Int	Long	Sack/Lost	Rating
Bradshaw	368	207	2915	56.3	28	20	70	21/222	84.8
Kruczek	11	5	46	45.5	0	2	21	4/49	17.8
Harris	1	0	0	0.0	0	0	0	0/0	39.6
Steelers	380	212	2961	55.8	28	22	70	25/271	81.6
Opponents	442	221	2755	50.0	10	27	49	44/361	52.0

SCORI	Νſε							
	TD	Ru	Pa	Rt	PAT	FG	2Pt	Pts
Gerela	0	0	0	0	44/45	12/26	0	80
Swann	11	0	11	0	0/0	0/0	0	66
Stallworth	9	0	9	0	0/0	0/0	0	54
Harris	8	8	0	0	0/0	0/0	0	48
Bleier	6	5	1	0	0/0	0/0	0	36
Thornton	3	2	1	0	0/0	0/0	0	18
Cunninghar	n 2	0	2	0	0/0	0/0	0	12
Smith	2	0	2	0	0/0	0/0	0	12
Bradshaw	1	0	0	0	0/0	0/0	0	6
Bell	1	0	1	0	0/0	0/0	0	6
L. Anderson	1	0	0	1	0/0	0/0	0	6
Shell	1	0	0	1	0/0	0/0	0	6
Grossman	1	0	1	0	0/0	0/0	0	6
Steelers	46	16	28	2	44/45	12/26	0	356
Opponents	22	11	10	1	21/22	14/26	0	195
Sacks: Greenwood 8.5, Greene 4.5, Ham 4.0, Dunn								
4.0, Toews 3.5, Lambert 3.5, Shell 3.0, Cole 3.0,								
Banaszak 3	Banaszak 3.0, White 2.0, Wagner 2.0, Beasley 1.0,							
0ldham 1.0	, Wir	stor	1.0	,				

Steelers: 44.0, Opponents: 25.0

RUSHIN	RUSHING									
	No.	Yds	Avg	Long	TD					
Harris	310	1082	3.5	37	8					
Bleier	165	633	3.8	24	5					
Thornton	71	264	3.7	27	2					
Moser	42	153	3.6	15	0					
Bradshaw	32	93	2.9	17	1					
Deloplaine	11	49	4.5	19	0					
Maxson	4	9	2.3	7	0					
Swann	1	7	7.0	7	0					
Kruczek	5	7	1.4	8	0					
Steelers	641	2297	3.6	37	16					
Opponents	513	1774	3.5	30	11					
RECEIV	ING									

RECEIVI	RECEIVING									
	No.	Yds	Avg	Long	TD					
Swann	61	880	14.1	62	11					
Stallworth	41	798	19.5	70	9					
Grossman	37	448	12.1	26	1					
Harris	22	144	6.5	15	0					
Bleier	17	168	9.9	32	1					
Cunningham	16	321	20.1	48	2					
Smith	6	83	13.8	29t	2					
Bell	6	53	8.8	15t	1					
Thornton	5	66	13.2	24	1					
Moser	1	-1	-1.0	-1	0					
Bradshaw	0	1	-	1	0					
Steelers	212	2961	14.0	70	28					
Opponents	221	2755	12.5	49	10					

INTERCEPTIONS									
	No.	Yds	Avg	Long	TD				
Dungy	6	95	15.8	65	0				
Blount	4	55	13.8	35	0				
Lambert	4	41	10.3	24	0				
Johnson	4	24	6.0	21	0				
Shell	3	21	7.0	20	0				
Ham	3	7	2.3	7	0				
Wagner	2	34	17.0	20	0				
Toews	1	12	12.0	12	0				
Steelers	27	289	10.7	65	0				
Opponents	22	212	9.6	31	0				
PUNTING	3								

	No.	Yds	Avg	ТВ	In	Lg	В
Colquitt	66	2642	40.0	4	14	58	0
Steelers	66	2642	40.0	4	14	58	0
Opponents	82	3228	39.4	6	18	60	1

PUNT RETURNS

	FC	Yds	Avg	Long	TD
21	2	152	7.2	18	0
20	0	148	7.4	18	0
9	0	65	7.2	13	0
7	0	80	11.4	24	C
1	0	6	6.0	6	0
58	2	451	7.8	24	0
38	9	239	6.3	42	0
	20 9 7 1 58	20 0 9 0 7 0 1 0 58 2	20 0 148 9 0 65 7 0 80 1 0 6 58 2 451	20 0 148 7.4 9 0 65 7.2 7 0 80 11.4 1 0 6 6.0 58 2 451 7.8	20 0 148 7.4 18 9 0 65 7.2 13 7 0 80 11.4 24 1 0 6 6.0 6 58 2 451 7.8 24

KICKOFF RETURNS								
	No.	Yds	Avg	Long	TD			
L. Anderson	37	930	25.1	95t	1			
Maxson	2	33	16.5	21	0			
Thornton	1	37	37.0	37	0			
Deloplaine	1	19	19.0	19	0			
Smith	1	16	16.0	16	0			
Moser	1	8	8.0	8	0			
Mullins	1	0	0.0	0	0			
Steelers	44	1043	23.7	95t	1			
Opponents	60	1336	22.3	40	0			

FIELD GOALS											
	1-19	20-29	30-39	40-49	50+						
Bahr	2/2	8/9	7/10	2/6	0/1						
Steelers	2/2	8/9	7/10	2/6	0/1						
Opponents	0/0	8/9	7/11	3/6	1/3						

Dungy Kruczek

Steelers

Opponents

8

341

357

3 43

2 19 28.6

173 2632

157 2254 37.5 0 2 18

50.7 17 21 65t

43.9

0 0 13

16 31 65t 0/0 16.1

0/0 39.6 67.3

43.7

27/245

32/285

1977 FINAL REGULAR-SEASON STATISTICS (Won 9, Lost 5)

SCH	1411	ILE							SCOR	ING	;						
Date	W-L	Score	0-					ance			Ru	Pa	D.	PAT	EC	2Pt	Dec
9/19	W	27-0		pone	ncisco			,046	Harris	11	11	0	0	0/0	0/0	0	66
9/25	L	16-7		ıklanı				,398	Gerela	0	0	0	-	4/37	9/14	0	61
10/2	W	28-14		Cleve				,588	Stallworth		0	7	0	0/0	0/0	0	42
10/2	L	27-10		Hous				,226	Swann	7	0	7	0	0/0	0/0	0	42
	W							,950		4	4	0		0/0			
10/17	W	20-14		ncinn					Bleier				0		0/0	0	24
10/23		27-10		usto				,517	Bradshaw	3	3	0	0	0/0	0/0	0	18
10/30	L	31-21		Balti				,225	Cunningha		0	2	0	0/0	0/0	0	12
11/6	L	21-7		Denv				,967	Thornton	2	2	0	1	0/0	0/0	0	12
11/13	W	35-31		evela	nd			,055	Lewis	1	0	1	0	0/0	0/0	0	6
11/20	W	28-13		llas				,761	Steelers	37	20	17		4/37	9/14		283
11/27	W	23-20		N.Y. J	lets			,385	Opponent		9	16			14/22		243
12/4	W	30-20		attle				,429	Sacks: Fu								
12/10	L	17-10	at	Cinci	nnati		36	,133	4.0, Green								
12/18	W	10-9	at	San [Diego		50	,727	1.0, Toews	1.0,	Steel	ers: 3	32.0,	Орро	nents:	27.0	ı
TEA	M S	TATI	STI	CS					RUSH	INE	;						
				Pittsl	burgh	0	ppor	nent			No		Yds	Av	-	-	TD
Rushing	g			17	22		80		Harris		300		162	3.9		1t	11
Passing	ļ.				24		11	2	Bleier		135		465	3.4		6	4
Penalty				2	0		36		Harrison		36		175	4.9		33	0
3rd Dov	vn: Ma	de/Att		65/	201	6	64/1	88	Bradshaw		31		171	5.		26	3
3rd Dov	vn Pct.			32	2.3		34.	0	Thornton		27	,	103	3.8	8 1	8	2
Total Ne	t Yard	s		46	45		369	12	Maxson		18	3	56	3.:	1	8	0
Avg. Per	Game	•		33	1.8		263	.7	L. Smith		14	1	55	3.9	9 1	6	0
Total Pla	ays			94	49		88	2	Stallworth		6	5	47	7.5	8 1	.5	0
Avg. Per	Play			4	.9		4.2	2	Swann		2	2	6	3.0	0 1	4	0
Net Yard	ds Rus	hing		22	58		172	:3	Dungy		3	3	8	2.	7	6	0
Avg. Per	Game			16	1.3		123	.1	Delopaine		2	2	7	3.	5	5	0
Total Ru	shes			58	31		49	3	Graff		į	5	3	0.0	6	4	0
Net Yard	is Pas	sing		23	87		196	9	Kruzcek		1	l	0	0.0	0	0	0
Avg. Per		-		17	0.5		140	.6	Walden		1	L	0	0.0	0	0	0
Sacked	/Yards	Lost		27/	245	3	32/2	85	Steelers		581	L 2	258	3.9	9 6	1t	20
Gross Ya	ards			26	32		225	4	Opponent	s	493	3 1	1723	3.	.5 39 9		
Att./Con	•				/173	3		157	RECE	W	NG						
Comple Had Inte).7 1		44. 31	-			No		Yds	Av	g Lor	ng	TD
Punts/A				73/	36.3	7	9/4	0.3	Swann		50)	789	15.		17	7
Penaltie				122	/973	8	32/7	84	Stallworth		44	1	784	17.	8 4	9t	7
Fumble					/28		28/13		Cunningha	am	20)	347	17.4	4 4	3t	2
Touchdo				3			29		Bleier		18	3	161	8.9	9 3	80	0
Rushing				2			9		Lewis		11	L	263	23.9	9 6	5t	1
Passing					7		16		Harris		11	L	62	5.0	6 1	.5	0
Returns							4		Maxson				70	14.		34	0
									Grossman				57	11.4		20	0
SCO	RE	BY PI	RH	00					J. Smith		4	1	80	20.1	0 2	26	0
		n	1	02	03	04	OT	Pts	Harrison		3	3	11	3.	7	7	0
Steelers	s			109		97	0	283	Thornton		1	L	5	5.0	0	5	0
Oppone			9	71		69	0	243	Pough		1		3	3.0		3	0
- Phone		-		•			٠		Steelers		173		632	15.	2 6	5t	17
									Opponent	s	157		254			5t	16
PAS	STN	G							- PP00110		-51			- "			
	71		Att	С	mp	Y	'ds	Cm	p% TD		int	Lo	ng	Sac	k/Lost	R	atin
Bradsha	aw		14		.62	25			1.6 17		19		5t		26/235		71.
Graff			12		6		47		0.0 0		0		21		1/10		20.
Dunau			0		2		43		2.5 0		2		10		0/0		10

INTERC	:PTIO	NS			
	No.	Yds	Avg	Long	TD
Blount	6	65	10.8	37	0
Allen	5	76	15.2	48	0
Ham	4	17	4.3	9	0
Edwards	3	116	38.7	51	0
Dungy	3	37	12.3	29	0
Shell	3	14	4.7	8	0
White	2	27	13.5	19	0
Thomas	2	10	5.0	12	0
Winston	2	7	3.5	7	0
Lambert	1	5	5.0	5	0
Steelers	31	374	12.1	51	0
Opponents	21	299	14.2	47t	1

PUNTI	NG										
	No.	Yds	Avg	TB	In	Lg	В				
Walden	67	2482	37.0	5	13	65	0				
Engles	5	169	33.8	0	1	48	0				
Steelers	72	2651	36.8	5	14	65	1				
Opponents	79	3180	40.3	7	15	63	0				
PUNT RETURNS											
	Re	t FC	Yds	Av	g	Long	TD				
J. Smith	31	5 0	294	8.	2	30	0				

	Ret	FC	Yds	Avg	Long	TD					
J. Smith	36	0	294	8.2	30	0					
Swann	9	0	88	9.8	31	0					
Deloplaine	1	0	7	7.0	7	0					
Steelers	46	0	389	8.5	31	0					
Opponents	34	11	380	11.2	87t	1					
KICKOFF RETURNS											

KIOKOTT KETOKNO												
	No.	Yds	Avg	Long	TD							
J. Smith	16	381	23.8	37	0							
L. Smith	16	365	22.8	33	0							
Pough	7	106	15.1	22	0							
Maxson	5	120	24.0	43	0							
Deloplaine	1	18	18.0	18	0							
Steelers	45	990	22.0	43	0							
Opponents	48	1080	22.5	48	0							

FIELD GOALS											
	1-19	20-29	30-39	40-49	50+						
Gerela	0/0	4/5	2/2	3/6	0/1						
Steelers	0/0	4/5	2/2	3/6	0/1						
Opponents	1/1	6/8	2/4	5/8	0/1						

1976 FINAL REGULAR-SEASON STATISTICS (Won 10, Lost 4)

SCH	EDU	LE		SCHEDULE											
Date	W-L	Score	Opponent	Attendance											
9/12	L	31-28	at Oakland	51,371											
9/19	W	31-14	Cleveland	49,169											
9/26	L	30-27	New England	47,379											
10/4	L	17-6	at Minnesota	47,809											
10/10	L	18-16	at Cleveland	76,411											
10/17	W	23-6	Cincinnati	48,311											
10/24	W	27-0	at N.Y. Giants	69,783											
10/31	W	23-0	San Diego	45,484											
11/7	W	45-0	at Kansas City	71,516											
11/14	W	14-3	Miami	48,945											
11/21	W	32-16	Houston	47,947											
11/28	W	7-3	at Cincinnati	55,142											
12/5	W	42-0	Tampa Bay	43,385											
12/11	W	21-0	at Houston	44,743											

TEAM STATISTICS									
	Pittsburgh	Opponent							
Total First Downs	271	182							
Rushing	163	68							
Passing	94	96							
Penalty	14	17							
3rd Down: Made/Att	81/208	61/210							
3rd Down Pct.	38.9	29.0							
Total Net Yards	4637	3322							
Avg. Per Game	331.2	237.3							
Total Plays	957	866							
Avg. Per Play	4.8	3.8							
Net Yards Rushing	2971	1457							
Avg. Per Game	212.2	104.1							
Total Rushes	653	452							
Net Yards Passing	1666	1865							
Avg. Per Game	119.0	133.2							
Sacked/Yards Lost	27/269	41/313							
Gross Yards	1935	2178							
Att./Completions	277/143	373/158							
Completion Pct.	51.6	42.4							
Had Intercepted	12	22							
Punts/Average	76/39.2	94/37.4							
Penalties/Yards	111/836	80/637							
Fumbles/Ball Lost	40/19	42/24							
Touchdowns	43	14							
Rushing	33	5							
Passing	10	9							
Returns	0	0							

SCORE B	Y PER	עטו				
	Q1	Q2	Q3	Q4	OT	Pt
Steelers	37	57	69	116	0	27
Opponents	15	44	36	43	0	13

SCORI	NG							
	TD	Ru	Pa	Rt	PAT	FG	2Pt	Pts
Harris	14	14*	0	0	0/0	0/0	0	84
Gerela	0	0	0	0	40/43	14/26	0	82
Bleier	5	5	0	0	0/0	0/0	0	30
Harrison	4	4	0	0	0/0	0/0	0	24
Stallworth	3	1	2	0	0/0	0/0	0	18
Bradshaw	3	3	0	0	0/0	0/0	0	18
Swann	3	0	3	0	0/0	0/0	0	18
Lewis	2	1	1	0	0/0	0/0	0	12
Deloplaine	2	2	0	0	0/0	0/0	0	12
Kruczek	2	2	0	0	0/0	0/0	0	12
Bell	1	0	1	0	0/0	0/0	0	6
Grossman	1	0	1	0	0/0	0/0	0	6
Cunninghan	n 1	0	1	0	0/0	0/0	0	6
Pough	1	0	1	0	0/0	0/0	0	6
Fuqua	1	1	0	0	0/0	0/0	0	6
Toews	0	0	0	0	0/0	0/0	1	2
Steelers	43	33	10	0	40/43	14/26	1	342
Opponents	14	5	9	0	12/14	14/24	0	138
Sacks: Gree	ne 6	.O, H	am -	4.5,	Green	wood 4.	5,	

Holmes 4.0, Lambert 3.5, White 3.0, Russell 3.0, Banaszak, 3.0, Toews 2.5, Furness 2.5, Wagner 2.0, Shell 1.5, Allen 0.5, Edwards 0.5, Steelers: 41.0, Opponents: 27.0

RUSHING					
	No.	Yds	Avg	Long	TD
Harris	289	1128	3.9	30	14*
Bleier	220	1036	4.7	28	5
Harrison	54	235	4.4	27	4
Bradshaw	31	219	7.1	17	3
Kruczek	18	106	5.9	22t	2
Deloplaine	17	91	5.4	19	2
Fuqua	15	63	4.2	12	1
Lewis	2	24	12.0	16t	1
Pough	2	8	4.0	6	0
Walden	3	7	2.3	7	0
Bell	1	5	5.0	5	0
Swann	1	2	2.0	2	0
Stallworth	0	47	47.0	47t	1
Steelers	653	2971	4.5	47t	33
Opponents	452	1457	3.2	30	5
RECEIVI	MG				

RECEIVING											
	No.	Yds	Avg	Long	TD						
Swann	28	516	18.4	47	3						
Bleier	24	294	12.3	32	0						
Harris	23	151	6.6	39	0						
Lewis	17	306	18.0	64	1						
Grossman	15	181	12.1	35	1						
Stallworth	9	111	12.3	25	2						
Pough	8	161	20.1	50	1						
Brown	7	97	13.9	35	0						
Cunningham	5	49	9.8	20	1						
Bell	3	43	14.3	19	1						
Harrison	2	19	9.5	10	0						
Fuqua	1	4	4.0	4	0						
Deloplaine	1	3	3.0	3	0						
Steelers	143	1935	13.5	64	10						
Opponents	158	2178	13.8	69t	9						

PASSING									
	Att	Cmp	Yds	Cmp%	TD	Int	Long	Sack/Lost	Rating
Bradshaw	192	92	1177	47.9	10	9	50	16/164	65.3
Kruczek	85	51	758	60.0	0	3	64	11/105	74.7
Steelers	277	143	1935	51.6	10	12	64	27/269	68.2
Opponents	373	158	2178	42.4	9	22	69t	41/313	45.2

INTERCEPTIONS									
	No.	Yds	Avg	Long	TD				
Edwards	6	95	15.8	55	0				
Blount	6	75	12.5	28	0				
Thomas	2	43	21.5	38	0				
Lambert	2	32	16.0	22	0				
Ham	2	13	6.5	13	0				
Wagner	2	0	0.0	0	0				
Shell	1	4	4.0	4	0				
Russell	1	0	0.0	0	0				
Steelers	22	262	11.9	55	0				
Opponents	12	106	8.8	30	0				
PUNTING	6								

	No.	Yds	Avg	ТВ	In	Lg	В	
Walden	76	2982	39.2	13	33	58	1	
Steelers	76	2982	39.2	13	33	58	1	
Opponents	94	3513	37.4	4	11	63	1	
PUNT RETURNS								

	Ret	FC	Yds	Avg	Long	TD
Bell	39	2	390	10.0	35	0
Deloplaine	17	0	150	8.8	36	0
Fuqua	11	0	77	7.0	13	0
Swann	3	0	11	3.8	7	0
Edwards	1	0	8	8.0	8	0
Steelers	71	2	636	9.0	36	0
Opponents	36	0	206	5.7	32	0

KICKOFF RETURNS									
No.	Yds	Avg	Long	TD					
18	369	20.5	29	0					
17	385	22.6	39	0					
4	75	18.8	26	0					
1	26	26.0	26	0					
1	0	0.0	0	0					
41	855	20.9	39	0					
61	1284	21.0	47	0					
	18 17 4 1 1	18 369 17 385 4 75 1 26 1 0 41 855	18 369 20.5 17 385 22.6 4 75 18.8 1 26 26.0 1 0 0.0 41 855 20.9	18 369 20.5 29 17 385 22.6 39 4 75 18.8 26 1 26 26.0 26 1 0 0.0 0 4 855 20.9 39					

FILLD BUALS									
	1-19	20-29	30-39	40-49	50+				
Gerela	1/1	3/7	6/10	4/7	0/1				
Steelers	1/1	3/7	6/10	4/7	0/1				
Opponents	1/1	4-5	0/2	8/13	1/3				

*Team Record

TICS (Won 12, Lost 2)

SCH	1-1-11	II E			SCOR
Date	W-L	Score	0	Attendance	JUUN
9/21	W-L	37-0	Opponent	37,987	Gerela
9/21	L	30-21	at San Diego Buffalo	49,348	Swann
9/28 10/5	W	42-6	at Cleveland	73.595	Harris
10/5	W	20-9	Denver	49,164	Collier
10/12	W	34-3	Chicago	47,579	Stallworth
10/19	W	16-13	at Green Bay	52,815	Harrison
11/2	W	30-24	at Cincinnati	58,418	Bradshaw
11/2	W	24-17	Houston	49,460	Bleier
11/16	W	28-3	Kansas Citu	48,803	Lewis
11/24	W	32-9	at Houston	49,947	Mullins
11/24	W	20-7	at N.Y. Jets	52,618	Grossman
12/7	W	31-17	Cleveland	47,962	Garrett
12/13	W	35-14	Cincinnati	48.889	I . Brown
12/20	1	10-3	at L.A. Rams	69,389	Fugua
IL/LO	-	10-3	at E.A. Italiis	03,303	Thomas
TEA	M S	TATIS	STICS		White
			Pittsburgh	Opponent	Steelers
Total Fir	et Dov	vne	288	214	Opponents
Rushing		VIIS	149	91	Sacks: Hol
Passing	•		125	97	wood 6.0.
Penaltu			14	26	2.5, Banas
3rd Dov		do/Att	92/205	79/216	Steelers: 4
3rd Dov			44.9	36.6	
Total Ne			4887	3661	RUSH
Avg. Per			349.1	261.5	
Total Pla		7	949	870	Harris
Avg. Per	-		5.1	4.2	Bleier
Net Yard		hina	2633	1825	Fugua
Avg. Per		-	188.1	130.4	Bradshaw
Total Ru		7	581	431	Harrison
Net Yard		eina	2254	1836	Collier
Avg. Per			161.0	131.1	Lewis
Sacked			31/290	43/358	Swann
Gross Ya		Look	2544	2194	Hanratty
Att./Con		nns	337/191	396/183	Steelers
Comple			56.7	46.2	Opponent
Had Inte			27	12	
Punts/A			69/39.4	90/40.1	RECE
Penaltie	_		89/756	85/700	
· criaitic					_
Fumble	s/Rall	Inst	34/23	22/10	Swann

Total Rushes		5	581		431			
Net Yards Passing		22	254		1836			
Avg. Per Game		16	161.0			131.1		
Sacked/Yards Lost	Sacked/Yards Lost		31/290			43/358		
Gross Yards		25	544		219	94		
Att./Completions		337	/191		396/	183		
Completion Pct.		5	6.7		46	.2		
Had Intercepted 27 12						2		
Punts/Average	69/39.4 90/40.				0.1			
Penalties/Yards		89/756 8			85/7	00		
Fumbles/Ball Lost		34	34/23		22/10			
Touchdowns		4	46		19			
Rushing		2	22		8			
Passing		ä	21		9			
Returns			3		2			
SCORE BY		700						
SCURE BY	1-11	e (U)U						
	Q1	Q2	Q3	Q4	OT	Pts		
Steelers	63	118	81	111	0	373		
Opponents	9	62	23	68	0	162		

	TD	Ru	Pa	Rt	PAT	FG	2Pt	Pts
Gerela	0	0	0	0 4	14/46	17/21	0	95
Swann	11	0	11	0	0/0	0/0	0	66
Harris	11	10	1	0	0/0	0/0	0	66
Collier	4	3	0	1	0/0	0/0	0	24
Stallworth	4	0	4	0	0/0	0/0	0	24
Harrison	3	3	0	0	0/0	0/0	0	18
Bradshaw	3	3	0	0	0/0	0/0	0	18
Bleier	2	2	0	0	0/0	0/0	0	12
Lewis	2	0	2	0	0/0	0/0	0	12
Mullins	1	0	0	1	0/0	0/0	0	6
Grossman	1	0	1	0	0/0	0/0	0	6
Garrett	1	0	1	0	0/0	0/0	0	6
L. Brown	1	0	1	0	0/0	0/0	0	6
Fuqua	1	1	0	0	0/0	0/0	0	6
Thomas	1	0	0	1	0/0	0/0	0	6
White	0	0	0	0	0/0	0/0	1	2
Steelers	46	22	21	3 4	14/46	17/21	1	373
Opponents	19	8	9	2	15/19	11/18	0	162
Sacks: Hol	mes	8.5,1	Whit	e 7.5	, Furn	ess 6.5	, Gre	en-
wood 6.0, Greene 3.0, Ham 3.0, Russell 3.0, Toews								

RUSHIN	G				
	No.	Yds	Avg	Long	TD
Harris	262	1246	4.8	36	10
Bleier	140	528	3.8	17	2
Fuqua	74	285	3.9	18	1
Bradshaw	35	210	6.0	27	3
Harrison	43	191	4.4	17	3
Collier	21	124	5.9	23	3
Lewis	2	36	18.0	24	0
Swann	3	13	4.3	11	0
Hanratty	1	0	0.0	0	0
Steelers	581	2633	4.5	36	22
Opponents	431	1825	4.2	88t	8
RECEIVI	NG				

RECEIV	RECEIVING										
	No.	Yds	Avg	Long	TD						
Swann	49	781	15.9	43t	11						
Harris	28	214	7.6	44t	1						
Stallworth	20	423	21.2	59	4						
Fuqua	18	146	8.1	21	0						
Lewis	17	308	18.1	40	2						
L. Brown	16	244	15.3	27	1						
Bleier	15	65	4.3	13	0						
Garrett	13	178	13.7	45	1						
Grossman	11	135	12.3	21	1						
Shell	2	39	19.5	20	0						
Collier	1	7	7.0	7	0						
Harrison	1	4	4.0	4	0						
Steelers	191	2544	13.3	59	21						
Opponents	183	2194	12.0	59t	9						

PASSING									
	Att	Cmp	Yds	Cmp%	TD	Int	Long	Sack/Lost	Rating
Bradshaw	286	165	2055	57.7	18	9	59	31/290	88.2
Gilliam	48	24	450	50.0	3	3	53	0/0	77.6
Walden	3	2	39	66.7	0	0	20	0/0	109.7
Steelers	337	191	2544	56.7	21	12	59	31/290	86.5
Opponents	396	183	2194	46.2	9	27	51	43/358	43.0

INTERCEPTIONS								
	No.	Yds	Avg	Long	TD			
Blount	11*	121	11.0	47	0			
Wagner	4	122	30.5	65	0			
Edwards	3	68	22.7	47	0			
Thomas	3	44	14.7	14	0			
Lambert	2	35	17.5	24	0			
Allen	2	0	0.0	0	0			
Shell	1	29	29.0	29	0			
Ham	1	2	2.0	2	0			
Steelers	27	421	15.6	65	0			
Opponents	12	47	3.9	25	0			
DUNTTN								

PUNTING	j				
	No.	Yds	Avg	Long	В
Walden	69	2717	39.4	67	1
Steelers	69	2717	39.4	67	1
Opponents	90	3612	40.1	68	1
DUNT DE	TIIDA	IC.			

	Ret	FC	Yds	Avg	Long	TD
Edwards	25	3	267	10.7	25	0
D. Brown	22	9	217	9.9	48	0
Swann	7	1	64	9.1	21	0
Steelers	54	13	548	10.5	48	0
Opponents	36	3	199	5.5	19	0
	-					
KICKO	3 3 1 3 1	<u> 10</u>	RNS			

	No.	Yds	Avg	Long	TD
Collier	22	523	23.8	94t	1
Blount	8	139	17.4	23	0
D. Brown	6	126	21.0	26	0
Harris	1	27	27.0	27	0
Fuqua	1	0	0.0	0	0
Steelers	38	815	21.4	94t	1
Opponents	64	1304	20.4	40	0

GO/A	LS			
1-19	20-29	30-39	40-49	50+
4/4	7/7	5/7	1/2	0/1
4/4	7/7	5/7	1/2	0/1
0/0	5/5	5/7	1/6	0/0
	1-19 4/4 4/4	4/4 7/7 4/4 7 /7	1-19 20-29 30-39 4/4 7/7 5/7 4/4 7/7 5/7	1-19 20-29 30-39 40-49 4/4 7/7 5/7 1/2 4/4 7/7 5/7 1/2

*Team Record

1974 FINAL REGULAR-SEASON STATISTICS (Won 10, Lost 3, Tied 1)

SCH	EDU	LE		
Date	W-L	Score	Opponent	Attendance
9/15	W	30-0	Baltimore	48,890
9/22	Т 3	35-35/0T	at Denver	51,068
9/29	L	17-0	Oakland	48,304
10/6	W	13-7	at Houston	30,049
10/13	W	34-24	at Kansas City	65,517
10/20	W	20-16	Cleveland	48,100
10/28	W	24-17	Atlanta	48,094
11/3	W	27-0	Philadelphia	47,996
11/10	L	17-10	at Cincinnati	57,532
11/17	W	26-16	at Cleveland	77,739
11/25	W	28-7	at New Orleans	71,907
12/1	L	13-10	Houston	41,195
12/8	W	21-17	at New England	d 52,107
12/14	W	27-3	Cincinnati	42,878

TEAM STATIS	TICS	
	Pittsburgh	Opponent
Total First Downs	251	200
Rushing	136	87
Passing	98	83
Penalty	17	30
3rd Down: Made/Att	89/227	68/208
3rd Down Pct.	39.2	32.7
Total Net Yards	4375	3074
Avg. Per Game	312.5	219.6
Total Plays	950	863
Avg. Per Play	4.6	3.6
Net Yards Rushing	2417	1608
Avg. Per Game	172.6	114.9
Total Rushes	546	472
Net Yards Passing	1958	1466
Avg. Per Game	139.2	104.7
Sacked/Yards Lost	18/196	52/406
Gross Yards	2154	1872
Att./Completions	386/166	339/147
Completion Pct.	43.0	43.4
Had Intercepted	21	25
Punts/Average	78/39.0	91/41.2
Penalties/Yards	104/978	76/575
Fumbles/Ball Lost	33/19	38/22
Touchdowns	35	22
Rushing	19	7
Passing	12	14
Returns	4	1

SCURE BY	441	TOD				
	Q1	Q2	Q 3	Q4	OT	Pt
Steelers	69	102	78	56	0	30
Opponents	41	74	44	30	0	18

SCORI	ΝŒ							
	TD	Ru	Pa	Rt	PAT	FG	2Pt	Pts
Gerela	0	0	0	0	33/35	20/29	0	93
Harris	6	5	1	0	0/0	0/0	0	36
Pearson	4	4	0	0	0/0	0/0	0	24
Lewis	4	0	4	0	0/0	0/0	0	24
S. Davis	3	2	1	0	0/0	0/0	0	18
Swann	3	0	2	1	0/0	0/0	0	18
Fuqua	2	2	0	0	0/0	0/0	0	12
Bleier	2	2	0	0	0/0	0/0	0	12
Bradshaw	2	2	0	0	0/0	0/0	0	12
Gilliam	1	1	0	0	0/0	0/0	0	е
Edwards	1	0	0	1	0/0	0/0	0	Е
Blount	1	0	0	1	0/0	0/0	0	е
Shanklin	1	0	1	0	0/0	0/0	0	Е
Thomas	1	0	0	1	0/0	0/0	0	Е
Brown	1	0	1	0	0/0	0/0	0	Е
Stallworth	1	0	1	0	0/0	0/0	0	е
Mullins	1	0	1	0	0/0	0/0	0	6
Harrison	1	1	0	0	0/0	0/0	0	е
Greenwood	0	0	0	0	0/0	0/0	1	2
Steelers	35	19	12	4	33/35	20/29	1	305
Opponents	22	7	14	1	21/22	12/17	0	189
Sacks: Holn	nes	11.5	, Gre	enw	ood 11	L.O, Gre	ene!	9.0,
White 8.5, R	uss	ell 5.	0, Fu	ırne	ss 3.0,	Lambe	rt 2.	Ο,
Ham 1.0, Ke	llun	n 0.5	, Toe	ws I	0.5, Ste	elers:	52.0	,
Oppenents:	18.	0						
RUSHI	м.							
ar Filir	W							

RUSHIN	G				
	No.	Yds	Avg	Long	TE
Harris	208	1006	4.8	54	5
Bleier	88	373	4.2	18	2
Pearson	70	317	4.5	53	4
S. Davis	71	246	3.5	22	2
Bradshaw	34	224	6.6	34	2
Fuqua	50	156	3.2	14	2
Gilliam	14	41	2.9	13	1
Harrison	6	30	5.0	15	1
Lewis	2	25	12.5	22	(
Swann	1	14	14.0	14	0
Hanratty	1	-6	-6.0	-6	(
Stallworth	1	-9	-9.0	-9	0
Steelers	546	2417	4.4	54	19
Opponents	472	1608	3.4	47t	7
RECEIVI	NG				

	No.	Yds	Avg	Long	TD
Lewis	30	365	12.2	31t	4
Harris	23	200	8.7	31t	1
Shanklin	19	324	17.1	35	1
Brown	17	190	11.2	35	1
Stallworth	16	289	16.8	56	1
Grossman	13	164	12.6	32	0
Swann	11	208	18.9	54t	2
S. Davis	11	152	13.8	61t	1
earson	11	118	10.7	31	0
Bleier	7	87	12.3	24	0
uqua	6	68	11.3	18	0
Mullins	1	7	7.0	7t	1
Harrison	1	2	2.0	2	0
teelers	166	2154	13.0	61t	12
Opponents	147	1872	12.7	52	14

PASSING									
	Att	Cmp	Yds	Cmp%	TD	Int	Long	Sack/Lost	Rating
Gilliam	212	96	1274	45.3	4	8	61t	7/79	55.4
Bradshaw	148	67	785	45.3	7	8	56	10/104	55.1
Hanratty	26	3	95	11.5	1	5	35	1/13	15.4
Steelers	386	166	2154	43.0	12	21	61t	18/196	49.0
Opponents	339	174	1872	43.4	14	25	52	52/406	44.1

INTERCEPTIONS							
	No.	Yds	Avg	Long	TD		
Edwards	5	153	30.6	59	1		
Thomas	5	22	4.4	14	0		
Ham	5	13	2.6	10	0		
Blount	2	74	37.0	52t	1		
Lambert	2	19	19.0	19	0		
Wagner	2	13	6.5	9	0		
Greene	1	26	26.0	26	0		
Kellum	1	0	0.0	0	0		
Russell	1	0	0.0	0	0		
Shell	1	0	0.0	0	0		
Steelers	25	320	12.8	59	2		
Opponents	21	222	10.6	62	1		
PUNTIN	G						

PONTANE					
	No.	Yds	Avg	Lg	В
Walden	78	3040	39.0	65	0
Steelers	78	3040	39.0	65	0
Opponents	91	3749	41.2	62	0

	171.7	1111-				
	Ret	FC	Yds	Avg	Long	TD
Swann	41	3	577	14.1	59	1
Edwards	16	0	128	8.0	19	0
Conn	10	0	69	6.9	18	C
Steelers	67	3	774	11.6	69	1
Opponents	47	4	413	8.8	74	0

	No.	Yds	Avg	Long	TD
S. Davis	12	269	22.4	34	(
Pearson	12	258	21.5	25	0
Blount	5	152	30.4	60	(
Harrison	4	72	18.0	27	(
Bleier	3	67	22.3	35	(
Edwards	2	31	15.5	19	(
Swann	2	11	5.5	11	(
Conn	1	34	34.0	34	(
Allen	1	7	7.0	7	(
Steelers	42	901	21.5	60	(
Opponents	56	1275	22.8	45	(

FIELD	77:1	.5			
	1-19	20-29	30-39	40-49	50+
Gerela	0/0	8/9	8/12	4/7	0/1
Steelers	0/0	8/9	8/12	4/7	0/1
Opponents	1/1	3/4	6/7	2/5	0/0

1973 FINAL REGULAR-SEASON STATISTICS (Won 10, Lost 4)

SCH	EDL	LE		
Date	W-L	Score	Opponent	Attendance
9/16	W	24-10	Detroit	48,913
9/23	W	33-6	Cleveland	49,936
9/30	W	36-7	at Houston	39,331
10/7	W	38-21	San Diego	48,795
10/14	L	19-7	at Cincinnati	55,819
*10/21	W	26-14	N. Y. Jets	48,682
10/28	W	20-13	Cincinnati	45,761
11/5	W	21-16	Washington	48,969
11/11	W	17-9	at Oakland	47,535
11/18	L	23-13	Denver	48,580
11/25	L	21-16	at Cleveland	67,773
12/3	L	30-26	at Miami	68,901
12/9	W	33-7	Houston	38,004
12/15	W	37-14	at San Francisc	0 52,752

* Game played at Three Rivers Stadium was technically an away game. The Jets could not host a home game due to the World Series being played at Shea Stadium.

TEAM STATIS	TICS	
	Pittsburgh	Opponent
Total First Downs	217	210
Rushing	111	95
Passing	89	91
Penalty	17	24
3rd Down: Made/Att	84/223	69/207
3rd Down Pct.	37.7	33.3
Total Net Yards	4070	3324
Avg. Per Game	290.7	237.4
Total Plays	894	880
Avg. Per Play	4.6	3.8
Net Yards Rushing	2143	1652
Avg. Per Game	153.1	118.0
Total Rushes	555	488
Net Yards Passing	1927	1672
Avg. Per Game	137.6	119.4
Sacked/Yards Lost	30/230	33/251
Gross Yards	2157	1923
Att./Completions	309/140	359/164
Completion Pct.	45.3	45.7
Had Intercepted	26	37
Punts/Average	62/41.1	75/42.4
Penalties/Yards	84/817	86/757
Fumbles/Ball Lost	36/14	41/18
Touchdowns	37	22
Rushing	12	8
Passing	20	11
Returns	5	3

SCORE BY PERIOD

Q3 Q4 OT Pts Steelers 60 93 83 111 0 347 Opponents 56 56 27 71 0 210

SCORI	Ne							
	TD	Ru	Pa	Rt	PAT	FG	2Pt	Pts
Gerela	0	0	0	0	36/37	29/43	0	123
Shanklin	10	0	10	0	0/0	0/0	0	60
P. Pearson	4	2	2	0	0/0	0/0	0	24
Bradshaw	3	3	0	0	0/0	0/0	0	18
Harris	3	3	0	0	0/0	0/0	0	18
B. Pearson	3	0	3	0	0/0	0/0	0	18
Lewis	3	0	3	0	0/0	0/0	0	18
S. Davis	3	2	1	0	0/0	0/0	0	18
Fuqua	2	2	0	0	0/0	0/0	0	12
McMakin	1	0	1	0	0/0	0/0	0	6
Edwards	1	0	0	1	0/0	0/0	0	6
Wagner	1	0	0	1	0/0	0/0	0	6
Ham	1	0	0	1	0/0	0/0	0	6
Russell	1	0	0	1	0/0	0/0	0	6
Rowser	1	0	0	1	0/0	0/0	0	6
White	0	0	0	0	0/0	0/0	1	2
Steelers	37	12	20	5	36/37	29/43	1	347
Opponents	22	8	11	3	21/21	19/29	0	210
Sacks: Gree	nwo	od 8.	5, W	hite	7.5, Ho	Imes 7	.0,	

RUSHIN	G				
	No.	Yds	Avg	Long	TD
Harris	188	698	3.7	35	3
P. Pearson	132	554	4.2	47	2
Fuqua	117	457	3.9	25	2
S. Davis	67	266	4.0	27	2
Bradshaw	34	145	4.3	21	3
Gilliam	6	23	3.8	14	0
Shanklin	3	1	0.3	10	0
Bleier	3	0	0.0	1	0
Hanratty	3	0	0.0	0	0
Walden	1	0	0.0	0	0
Lewis	1	-1	-1.0	0	0
Steelers	555	2143	3.9	47	12
Opponents	488	1652	3.4	50	8

Greene 4.0, Russell 2.0, Ham 1.0, Furness 1.0, H. Davis 1.0, Keating 1.0, Steelers: 33.0, Opponents: 30.0

орронена	400	IUJL	3.4	30	·
RECEIVI	NG				
	No.	Yds	Avg	Long	TD
Shanklin	30	711	23.7	67	10
Lewis	23	409	17.8	53t	3
B. Pearson	23	317	13.8	46t	3
Fuqua	17	150	8.8	22	0
McMakin	13	195	15.0	44	1
P. Pearson	11	173	15.7	36	2
Harris	10	69	6.9	19	0
S. Davis	7	31	4.4	9	1
Brown	5	88	17.6	45	0
D. Davis	1	14	14.0	14	0
Steelers	140	2157	15.4	67	20

1923 11.7

INTERC	INTERCEPTIONS									
	No.	Yds	Avg	Long	TD					
Wagner	8	134	16.8	38	0					
Edwards	6	186	31.0	86t	1					
Rowser	6	131	21.8	71t	1					
Blount	4	82	20.5	24	0					
Russell	3	54	18.0	45t	1					
Ham	2	30	15.0	27	0					
H. Davis	2	23	11.5	15	0					
Toews	2	13	6.5	8	0					
White	2	10	5.0	8	0					
Thomas	1	10	10.0	10	0					
Dockery	1	0	0.0	0	0					
Steelers	37	673	18.2	86t	3					
Onnonents	26	512	197	55	2					

PUNTING					
	No.	Yds	Avg	Long	В
Walden	62	2548	41.1	57	1
Steelers	62	2548	41.1	57	1
Opponents	75	3182	42.4	60	1

PUNT RETURNS										
	Ret	FC	Yds	Avg	Long	TD				
Edwards	34	5	376	9.9	44	0				
Meyer	18	2	80	4.4	18	0				
Bleier	0	2	0	0.0	0	0				
Steelers	52	9	416	8.0	44	0				
Opponents	37	8	308	8.3	62	0				
ктеко	KICKOFF RETURNS									

VICKOLL	KICKUFF KETUKNS										
	No.	Yds	Avg	Long	TD						
P. Pearson	16	308	19.3	28	0						
S. Davis	15	404	26.9	48	0						
Bleier	3	47	15.7	20	0						
Harris	1	23	23.0	23	0						
Fuqua	1	22	22.0	22	0						
Hanneman	1	20	20.0	20	0						
Edwards	1	10	10.0	10	0						
Webster	1	9	9.0	9	0						
Mansfield	1	0	0.0	0	0						
Steelers	40	843	21.1	48	0						
Opponents	59	1357	23.0	46	0						

FIELD GOALS									
	1-19	20-29	30-39	40-49	50+				
Gerela	9/10	10/12	5/9	5/12	0/0				
Steelers	9/10	10/12	5/9	5/12	0/0				
Opponents	6/6	4/4	2/6	7/10	0/3				

PASSING	i								
	Att	Cmp	Yds	Cmp%	TD	Int	Long	Sack/Lost	Rating
Bradshaw	180	89	1183	49.4	10	15	67	24/186	54.7
Hanratty	69	31	643	44.9	8	5	53t	3/27	86.6
Gilliam	60	20	331	33.3	2	6	46t	3/7	24.3
Steelers	309	140	2157	45.3	20	26	67	30/230	55.3
Opponents	359	164	1923	45.7	11	37	84t	33/251	33.3

Opponents

1972 FINAL REGULAR-SEASON STATISTICS (Won 11, Lost 3)

SCHEDULE								
Date	W-L	Score	Opponent	Attendance				
9/17	W	34-28	Oakland	50,141				
9/24	L	15-10	at Cincinnati	54,292				
10/1	W	25-19	at St. Louis	49,140				
10/8	L	17-13	at Dallas	65,582				
10/15	W	24-7	Houston	42,929				
10/22	W	33-3	New England	46,081				
10/29	W	38-21	at Buffalo	45,882				
11/5	W	40-17	Cincinnati	50,350				
11/12	W	16-7	Kansas City	50,350				
11/19	L	26-24	at Cleveland	83,009				
11/26	W	23-10	Minnesota	50,348				
12/3	W	30-0	Cleveland	50,350				
12/10	W	9-3	at Houston	36,528				
12/17	W	24-2	at San Diego	52,873				

	Pittsburgh	Opponent
Total First Downs	228	219
Rushing	131	79
Passing	79	116
Penalty	18	24
3rd Down: Made/Att	63/188	66/208
3rd Down Pct.	33.5	31.7
Total Net Yards	4231	3771
Avg. Per Game	302.2	269.4
Total Plays	853	896
Avg. Per Play	5.0	4.2
Net Yards Rushing	2520	1715
Avg. Per Game	180.0	122.5
Total Rushes	497	445
Net Yards Passing	1711	2056
Avg. Per Game	122.2	146.9
Sacked/Yards Lost	32/247	40/337
Gross Yards	1958	2393
Att./Completions	324/156	411/206
Completion Pct.	48.1	50.1
Had Intercepted	12	28
Punts/Average	66/43.6	74/40.3
Penalties/Yards	81/728	77/712
Fumbles/Ball Lost	27/14	37/20
Touchdowns	37	18
Rushing	22	6
Passing	12	9
Returns	3	3

	Q1	Q2	Q3	Q4	OT	Pts
Steelers	66	103	73	101	0	343
Opponents	28	40	46	61	0	175

SCOR	SCORING										
	TD	Ru	Pa	Rt	PAT	FG	2Pt	Pts			
Gerela	0	0	0	0	35/36	28/41	0	119			
Harris	11	10	1	0	0/0	0/0	0	66			
Bradshaw	7	7	0	0	0/0	0/0	0	42			
Lewis	5	0	5	0	0/0	0/0	0	30			
Fuqua	4	4	0	0	0/0	0/0	0	24			
Shanklin	3	0	3	0	0/0	0/0	0	18			
H. Davis	1	0	0	1	0/0	0/0	0	6			
Blount	1	0	0	1	0/0	0/0	0	6			
Ham	1	0	0	1	0/0	0/0	0	6			
L. Brown	1	0	1	0	0/0	0/0	0	6			
S. Davis	1	1	0	0	0/0	0/0	0	6			
Mullins	1	0	1	0	0/0	0/0	0	6			
McMakin	1	0	1	0	0/0	0/0	0	6			
Anderson	0	0	0	0	0/0	0/0	1	2			
Steelers	37	22	12	3	35/36	28/41	1	343			
Opponents	18	6	9	3	17/18	16/27	1	175			
Sacks: Gree	ene :	11.0,	Whi	te 1	0.0, Gre	enwoo	d 4.0	٥,			

E. Holmes 4.0, McGee 2.0, Anderson 2.0, Ham 2.0, Wagner 2.0, Hanneman 2.0, Russell 1.0, Steelers: 40.0, Opponents: 32.0

RUSHIN	RUSHING									
	No.	Yds	Avg	Long	TD					
Harris	188	1055	5.6*	75t	10					
Fuqua	150	665	4.4	47	4					
Bradshaw	58	346	6.0	20t	7					
Pearson	67	264	3.9	21	0					
S. Davis	20	85	4.3	28t	1					
Lewis	3	68	22.7	41	0					
Bankston	7	20	2.9	11	0					
Bleier	1	17	17.0	17	0					
McMakin	1	0	0.0	0	0					
Gilliam	2	0	0.0	0	0					
Steelers	497	2520	5.1	75t	22					
Opponents	444	1719	3.9	94t	6					
RECEIV	ING									

	No.	Yds	Avg	Long	TD
Shanklin	38	669	17.9	57t	3
Lewis	27	391	14.5	52	5
McMakin	21	277	13.2	78t	1
Harris	21	180	8.6	29	1
Fuqua	18	152	8.4	28	0
Pearson	11	79	7.2	15	0
Smith	10	98	9.8	25	0
Young	6	86	14.3	33	0
L. Brown	1	13	13.0	13t	1
Bankston	1	5	5.0	5	0
S. Davis	1	5	5.0	5	0
Mullins	1	3	3.0	3	0
Steelers	156	1958	12.6	78t	12
Opponents	206	2393	11.6	70t	9

PASSING									
	Att	Cmp	Yds	Cmp%	TD	Int	Long	Sack/Lost	Rating
Bradshaw	308	147	1897	47.7	12	12	78t	29/237	64.3
Gilliam	11	7	48	63.6	0	0	9	2/8	73.3
Hanratty	4	2	23	50.0	0	0	14	1/2	67.7
Walden	1	0	0	0.0	0	0	0	0/0	39.6
Steelers	324	156	1958	48.1	12	12	78t	32/247	64.3
Opponents	411	206	2393	50.1	9	28	70t	40/337	47.0

INTERCEPTIONS							
	No.	Yds	Avg	Long	TD		
Ham	7	83	11.8	32t	1		
Wagner	6	77	12.9	35	0		
Bowser	4	30	7.5	23	0		
Blount	3	75	25.0	34	0		
Anderson	3	68	22.7	41	0		
H. Davis	2	32	16.0	28	0		
Beatty	2	16	8.0	16	0		
Edwards	1	14	14.0	14	0		
Steelers	28	395	14.1	41	1		
Opponents	12	195	16.3	65t	1		
PUNTIN	G						

PUNTIN	G				
	No.	Yds	Avg	Lg	В
Walden	65	2846	43.8	72	2
Gerela	1	29	29.0	29	0
Steelers	66	2875	43.6	72	2
Opponents	74	2982	40.3	65	1
PUNT RE	TURI	IS			

PONT RETORNS										
	Ret	FC	Yds	Avg	Long	TD				
Edwards	22	19	202	9.2	52	0				
Lewis	5	1	56	11.2	26	0				
Bleier	2	0	1	0.5	1	0				
Pearson	1	0	3	3.0	3	0				
Steelers	30	20	262	8.7	52	0				
Opponents	37	10	169	4.6	30	0				

KICKOF	KICKOFF RETURNS									
	No.	Yds	Avg	Long	TD					
Pearson	13	292	22.4	42	0					
Harris	8	183	22.9	32	0					
S. Davis	7	207	29.6	82	0					
Bleier	2	40	20.0	20	0					
Bankston	1	20	20.0	20	0					
Edwards	1	18	18.0	18	0					
McMakin	1	0	0.0	0	0					
Steelers	33	760	23.0	82	0					
Opponents	54	1190	22.0	47	0					

FIELD GOALS											
	1-19	20-29	30-39	40-49	50+						
Gerela	9/9	8/10	8/12	3/9	0/1						
Steelers	9/9	8/10	8/12	3/9	0/1						
Opponents	3/3	4/6	6/9	3/6	0/3						

*Team Record

1971 FINAL REGULAR-SEASON STATISTICS (Won 6, Lost 8)

SCHEDULE								
Date	W-L	Score	Opponent	Attendance				
9/19	L	17-15	at Chicago	55,049				
9/26	W	21-10	Cincinnati	48,448				
10/3	W	21-17	San Diego	44,339				
10/10	L	27-17	at Cleveland	83,391				
10/18	L	38-16	at Kansas City	49,533				
10/24	W	23-16	Houston	45,872				
10/31	L	34-21	at Baltimore	60,238				
11/7	W	26-9	Cleveland	50,202				
11/14	L	24-21	at Miami	66,435				
11/21	W	17-13	N.Y. Giants	50,008				
11/28	L	22-10	Denver	39,710				
12/5	L	29-3	at Houston	37,778				
12/12	W	21-13	at Cincinnati	60,022				
12/19	L	23-14	L.A. Rams	45,233				

SCOR	WE							
	TD	Ru	Pa	Rt	PAT	FG	2Pt	Pt
Gerela	0	0	0	0	27/27	17/27	0	78
Shanklin	6	0	6	0	0/0	0/0	0	36
Bradshaw	5	5	0	0	0/0	0/0	0	30
Smith	5	0	5	0	0/0	0/0	0	30
Fuqua	5	4	1	0	0/0	0/0	0	30
Pearson	3	0	2	1	0/0	0/0	0	18
Staggers	1	0	0	1	0/0	0/0	0	6
Rowser	1	0	0	1	0/0	0/0	0	6
Hanratty	1	1	0	0	0/0	0/0	0	6
L. Brown	1	0	1	0	0/0	0/0	0	6
Steelers	28	10	15	3	27/27	17/27	0	246
Opponents	32	13	16	3	30/32	22/35	0	292
Sacks: N/A	Stee	lers:	37.0), O _l	ponen	ts: 33.	0	
DIIGU	м.							

INTERCEPTIONS									
	No.	Yds	Avg	Long	TD				
Rowser	4	94	23.5	70	1				
Allen	3	45	15.0	29	0				
Wagner	2	53	26.5	29	0				
Blount	2	16	8.0	16	0				
Ham	2	4	2.0	4	0				
Calland	2	0	0.0	0	0				
Edwards	1	20	20.0	20	0				
Anderson	1	14	14.0	14	0				
Steelers	17	246	14.5	70	1				
Opponents	26	350	13.5	44	1				
PUNTING	3								
	No.	Yds	Avg	Long	В				
Walden	79	3455	43.7	57	0				

TEAM STATISTICS							
	Pittsburgh	Opponent					
Total First Downs	226	225					
Rushing	98	81					
Passing	111	132					
Penalty	17	12					
Total Net Yards	3882	4248					
Avg. Per Game	277.3	303.4					
Total Plays	867	881					
Avg. Per Play	4.5	4.8					
Net Yards Rushing	1758	1482					
Avg. Per Game	125.6	105.9					
Total Rushes	416	440					
Net Yards Passing	2124	2766					
Avg. Per Game	151.7	197.6					
Sacked/Yards Lost	37/322	33/294					
Gross Yards	2446	3060					
Att./Completions	414/214	408/235					
Completion Pct.	51.7	57.6					
Had Intercepted	26	17					
Punts/Average	79/43.9	77/41.5					
Penalties/Yards	88/898	81/784					
Fumbles/Ball Lost	37/21	27/9					
Touchdowns	28	32					
Rushing	10	13					
Passing	15	16					
Returns	3	3					

SCORE BY PERIOD

Steelers Opponents Q1 Q2

RUSHIN	G				
	No.	Yds	Avg	Long	TD
Fuqua	155	625	4.0	30	4
Pearson	131	605	4.6	27	0
Bankston	70	274	3.9	30	0
Bradshaw	53	247	4.7	39	5
Walden	1	14	14.0	14	0
Staggers	1	5	5.0	5	0
Hanratty	1	3	3.0	3	1
Shanklin	2	1	0.5	2	0
Leahy	1	-6	-6.0	-6	0
Smith	1	-10	-10.0	-10	0
Steelers	416	1758	4.2	39	10
Opponents	440	1482	3.4	28	13
RECEIV	ING				
	No.	Yds	Avg	Long	TD
Shanklin	49	652	13.3	42	6
Fuqua	49	427	8.7	40	1
Smith	47	663	14.1	49	5

Steelers		ra	3433	43.r	ər	U			
Opponents		77	3195	41.5	73	1			
PUNT R	PUNT RETURNS								
	Ret	FC	Yds	Avg	Long	TD			
Staggers	31	14	262	8.5	67	1			
Wagner	2	3	2	1.0	2	0			
Edwards	1	0	0	0.0	0	0			
Fuqua	1	0	0	0.0	0	0			
Bleier	0	1	0	0.0	0	0			
Steelers	35	18	264	7.5	67	1			
Opponents	45	15	319	7.1	47	1			
KTCKO	EE D	-11	DNG						

79 3455 43.7

Steelers

0

57 0

RECEIVING										
	No.	Yds	Avg	Long	TD					
Shanklin	49	652	13.3	42	6					
Fuqua	49	427	8.7	40	1					
Smith	47	663	14.1	49	5					
Pearson	20	246	12.3	44	2					
Adams	20	160	8.0	21	0					
Bankston	17	148	8.7	31	0					
Staggers	8	103	12.9	20	0					
Lewis	3	44	14.8	22	0					
L. Brown	1	3	3.0	3t	1					
Steelers	214	2446	11.4	49	15					
Opponents	235	3060	13.0	86	16					

KICKOFF RETURNS								
	No.	Yds	Avg	Long	TD			
Brumfield	12	271	22.6	35	0			
Staggers	10	261	26.1	47	0			
Edwards	9	198	22.0	29	0			
Pearson	7	205	29.3	77	0			
Bankston	5	76	15.2	23	0			
Blount	4	76	19.0	23	0			
Bleier	1	21	21.0	21	0			
Clack	1	12	12.0	12	0			
Steelers	49	1120	22.9	77	0			
Opponents	45	1002	22.3	57	0			
FIELD G	FIELD GOALS							

PASSING	;								
	Att	Cmp	Yds	Cmp%	TD	Int	Long	Sack/Lost	Rating
Bradshaw	373	203	2259	54.4	13	22	49	33/287	59.7
Hanratty	29	7	159	24.1	2	3	40	3/32	33.3
Leahy	11	3	18	27.3	0	1	18	1/3	1.7
Walden	1	1	10	100.0	0	0	10	0/0	108.3
Steelers	414	214	2157	51.7	15	26	49	37/322	52.8
Opponents	408	235	3060	57.6	16	17	86	33/294	66.8

Q3 Q4 OT Pts 53 60 57 76 0 246

69 117 42 64 0 292

	1-19	20-29	30-39	40-49	50+
Gerela	5/6	5/7	4/7	3/6	0/1
Steelers	5/6	5/7	4/7	3/6	0/1
Opponents	6/6	11/13	4/5	1/10	0/1

66 1

39 0

66 1

61 1

15

0

52 0

0

Avg Long TD

4.3 33 0

5.5

45.2

52 17.3

3517 41.9

70 5.4

1 0 52 52.0

1970 FINAL REGULAR-SEASON STATISTICS (Won 5, Lost 9)

SCH	SCHEDULE							
Date	W-L	Score	Opponent	Attendance				
9/20	L	19-7	Houston	45,538				
9/27	L	16-13	at Denver	50,705				
10/3	L	15-7	at Cleveland	84,349				
10/11	W	23-10	Buffalo	42,140				
10/18	W	7-3	at Houston	42,799				
10/25	L	31-14	at Oakland	54,423				
11/2	W	21-10	Cincinnati	38,968				
11/8	W	21-17	N.Y. Jets	50,028				
11/15	L	31-14	Kansas City	50,081				
11/22	L	34-7	at Cincinnati	59,276				
11/29	W	28-9	Cleveland	50,214				
12/6	L	20-12	Green Bay	46,418				
12/13	L	27-16	at Atlanta	54,126				
12/20	L	30-20	at Philadelphia	55,252				

TEAM STATISTICS

RUSHING										
	TD	Ru	Pa	Rt	PAT	FG	2Pt	Pts		
Fuqua	9	7	2	0	0/0	0/0	0	54		
Mingo	0	0	0	0	17/17	5/18	0	32		
Shanklin	4	0	4	0	0/0	0/0	0	24		
Watson	0	0	0	0	7/9	5/10	0	22		
Hughes	3	0	3	0	0/0	0/0	0	18		
Pearson	2	2	0	0	0/0	0/0	0	12		
Bankston	2	2	0	0	0/0	0/0	0	12		
Smith	2	0	2	0	0/0	0/0	0	12		
Hoak	1	1	0	0	0/0	0/0	0	6		
Bradshaw	1	1	0	0	0/0	0/0	0	6		
Staggers	1	0	1	0	0/0	0/0	0	6		
Beatty	1	0	0	1	0/0	0/0	0	6		
Steelers	26	13	12	1	24/26	10/28	0	210		
Opponents	32	8	21	3	29/32	15/32	3	272		
Sacks: N/A	Stee	lers:	Sacks: N/A Steelers: 28.0, Opponents: 26.0							

INTERCEPTIONS								
	No.	Yds	Avg	Long	TD			
Calland	7	38	5.4	21	0			
Allen	4	48	12.0	30	0			
Russell	3	64	21.3	37	0			
Rowser	3	27	9.0	12	0			
Beatty	2	49	24.5	30	1			
Hillebrand	2	14	7.0	14	0			
Austin	1	22	22.0	22	0			
Blount	1	4	4.0	4	0			
Steelers	23	266	11.5	37	1			
Opponents	32	318	9.9	57	1			
PUNTING								
	No.	Yds	Avg	Lg	В			

75 3393

3

78 3445 44.2

85

PUNT RETURNS

Ret FC Yds

37 7 159

51 19 281

13 12

Walden

Bradshaw

Opponents

Bryant

Staggers

Blount

Steelers

	Pittsburgh	Opponent
Total First Downs	206	225
Rushing	84	91
Passing	97	120
Penalty	25	14
Total Net Yards	3752	3996
Avg. Per Game	268.0	285.4
Total Plays	844	906
Avg. Per Play	4.4	4.4
Net Yards Rushing	1715	1679
Avg. Per Game	122.5	119.9
Total Rushes	432	487
Net Yards Passing	2037	2317
Avg. Per Game	145.5	165.5
Sacked/Yards Lost	28/275	26/238
Gross Yards	2312	2555
Att./Completions	384/150	393/191
Completion Pct.	39.1	48.6
Had Intercepted	32	23
Punts/Average	78/44.2	85/41.9
Penalties/Yards	82/835	76/790
Fumbles/Ball Lost	30/14	29/14
Touchdowns	26	32

RUSHIN	G				
	No.	Yds	Avg	Long	TD
Fuqua	138	691	5.0	85	7
Pearson	173	503	2.9	30	2
Bradshaw	32	233	7.3	22	1
Bankston	26	122	4.7	31	2
Hoak	40	115	2.6	13	1
Bryant	3	25	8.3	24	0
Wilburn	5	25	5.0	10	0
Cole	9	8	0.9	6	0
Smith	1	6	6.0	6	0
Hanratty	4	-5	-1.3	0	0
Hughes	1	-8	-8.0	-8	0
Steelers	432	1715	4.0	85	13
Opponents	487	1679	3.4	40	8
RECEIVE	ING				
	No.	Yds	Avg	Long	TD
Shanklin	30	691	23.0	81	4
Smith	30	458	15.3	87	2

-						-			
Opponents	51	11	304	6.0	31	0			
KICKOFF RETURNS									
	No		Yds	Avg	Long	TD			
Blount	18	3	535	29.7	91	0			
Staggers	14	1	333	23.8	46	0			
Pearson	4	1	114	28.5	35	0			
Sharp	:	L	9	9.0	9	0			
Wenzel		L	6	6.0	6	0			
Calland	:	L	0	0.0	0	0			
Washington		L	0	0.0	0	0			
Steelers	40)	997	24.9	91	0			
Opponents	49	9	1068	21.8	100	1			

SCORE BY PERIOD							
	Q1	Q2	Q 3	Q4	OT	Pts	
Steelers	33	76	50	51	0	210	
Opponents	63	65	82	62	0	272	

13

12

8

3

Rushing

Passing

Returns

Shanklin	30	691	23.0	81	4
Smith	30	458	15.3	87	2
Hughes	24	332	13.8	72	3
Fuqua	23	289	12.6	57	2
Bryant	8	154	19.3	63	0
Bankston	7	30	4.3	20	0
Staggers	6	118	19.7	31	1
Wilburn	6	77	12.8	15	0
Pearson	6	71	11.8	18	0
Hoak	4	25	6.3	18	0
Adams	3	36	12.0	17	0
Cole	3	31	10.3	20	0
Steelers	150	2312	15.4	87	12
Opponents	191	2555	13.4	65	21

FIELD GOALS								
	1-19	20-29	30-39	40-49	50+			
Mingo	2/2	1/6	0/0	2/7	0/3			
Watson	2/2	2/2	0/1	1/4	0/1			
Steelers	4/4	3/8	0/1	3/11	0/4			
Opponents	7/9	1/3	4/7	2-12	1/1			

PASSING									
	Att	Cmp	Yds	Cmp%	TD	Int	Long	Sack/Lost	Rating
Bradshaw	218	83	1460	38.1	6	24	87	25/242	31.3
Hanratty	163	64	792	39.3	5	8	72	3/33	44.8
Hoak	2	2	40	100.0	1	0	27	0/0	158.3
Walden	1	1	20	100.0	0	0	20	0/0	118.8
Steelers	384	150	2312	39.1	12	32	87	28/247	35.4
Opponents	393	191	2555	48.6	21	23	65	26/238	63.1

FOOTBALL STAFF

1969 FINAL REGULAR-SEASON STATISTICS (Won 1, Lost 13)

SCHEDULE								
Date	W-L	Score	Opponent	Attendance				
9/21	W	16-13	Detroit	51,360				
9/28	L	41-27	at Philadelphia	60,658				
10/5	L	27-14	St. Louis	45,011				
10/12	L	10-7	at N.Y. Giants	62,987				
10/18	L	42-31	at Cleveland	84,078				
10/26	L	14-7	Washington	47,557				
11/2	L	38-34	Green Bay	46,403				
11/9	L	38-7	at Chicago	45,856				
11/16	L	24-3	Cleveland	47,670				
11/23	L	52-14	at Minnesota	47,202				
11/30	L	47-10	at St. Louis	43,721				
12/7	L	10-7	Dallas	24,990				
12/14	L	21-17	N.Y. Giants	21,069				
12/21	L	27-24	at New Orleans	72,256				
TEA	M S	TATIS	STICS					

	TD	Ru	Pa	Rt	PAT	FG	2Pt	Pts
Mingo	0	0	0		26/26		0	62
Jefferson	9	0	9	0	0/0	0/0	0	54
Gros	7	4	3	0	0/0	0/0	0	42
Hoak	3	2	1	0	0/0	0/0	0	18
Henderson	3	0	3	0	0/0	0/0	0	18
Bankston	1	1	0	0	0/0	0/0	0	6
Shiner	1	1	0	0	0/0	0/0	0	6
Williams	1	0	1	0	0/0	0/0	0	6
McCall	1	0	0	1	0/0	0/0	0	6
Steelers	26	8	17	1	26/26	12/26	0	218
Opponents	50	17	27	6	49/50	17/25	2	404
Sacks: N/A S	Stee	lers:	33.0	0, 0	pponer	nts: 52.	0	

INTERC	INTERCEPTIONS									
	No.	Yds	Avg	Long	TD					
Hohn	5	64	12.8	24	0					
Martha	5	37	7.4	15	0					
Shorter	3	47	15.7	23	0					
Stenger	3	36	12.0	19	0					
Russell	2	48	24.0	26	0					
May	2	4	2.0	2	0					
Calland	2	0	0.0	0	0					
Hillebrand	1	14	14.0	14	0					
Hinton	1	7	7.0	7	0					
Woodson	1	0	0.0	0	0					
Steelers	25	257	10.3	26	0					
Opponents	29	535	18.4	77t	3					
PUNTIN	G									

No.

77

77

Walden

Steelers

Opponents

Yds Avg Long

61

55 0

0

3254 42.3

3254 42.3

2608 40.1

	Pittsburgh	Opponent
Total First Downs	210	260
Rushing	81	101
Passing	115	142
Penalty	14	17
Total Net Yards	3626	4401
Avg. Per Game	259.0	314.4
Total Plays	843	898
Avg. Per Play	4.3	4.9
Net Yards Rushing	1542	1732
Avg. Per Game	110.1	123.7
Total Rushes	400	455
Net Yards Passing	2084	2669
Avg. Per Game	148.9	190.6
Sacked/Yards Lost	52/374	33/304
Gross Yards	2458	2973
Att./Completions	391/176	410/227
Completion Pct.	45.0	55.4
Had Intercepted	29	25
Punts/Average	77/42.3	65/40.1
Penalties/Yards	67/659	74/772
Fumbles/Ball Lost	36/16	25/9
Touchdowns	26	50
Rushing	8	17
Passing	17	27
Returns	1	6

RUSHIN	G				
	No.	Yds	Avg	Long	TD
Hoak	151	531	3.5	13	2
Gros	116	343	3.0	16	4
Bankston	62	259	4.2	15	1
Hanratty	10	106	10.6	31	0
McCall	30	98	3.3	14	0
Nix	10	70	7.0	20	0
Shiner	14	55	3.9	18	1
Jefferson	4	46	11.5	22	0
Wilburn	2	29	14.5	35	0
Campbell	1	5	5.0	5	0
Steelers	400	1542	3.9	35	8
Opponents	455	1732	3.8	54	17
RECEIV	ING				
	No.	Yds	Avg	Long	TD

PUNT R	14(1)	RNS	;			
	Ret	FC	Yds	Avg	Long	TD
Campbell	28	7	133	4.8	23	0
Jefferson	4	2	23	5.8	9	0
Martha	3	2	0	0.0	0	0
Hoak	1	1	9	9.0	9	0
Davis	1	0	0	0.0	0	0
Beatty	0	1	0	0.0	0	0
Steelers	37	13	165	4.5	23	0
Opponents	41	15	396	9.7	83t	1
KICKO	FF RI	ŧτU	RNS			
	N	0.	Yds	Avø	Long	TD

Punts/Average		(1)	42.3		65/4	U.1	Henders
Penalties/Yards		67	659		74/7	72	Cropper
Fumbles/Ball Los	st	36	/16		25/	/9	Adams
Touchdowns		ž	26		50)	Banksto
Rushing			8		17	,	Williams
Passing		1	7		27	,	McCall
Returns			1		6		Campbe
COORE DI	/ DED	7.1.					Alley
SCORE BY	PER	יינייי					Steelers
	Q1	Q2	Q3	Q4	OT	Pts	Oppone
Steelers	57	47	35	79	0	218	
Opponents	63	114	85	142	0	404	

	No.	Yds	Avg	Long	TD
Jefferson	67	1079	16.1	63	9
Wilburn	20	373	18.7	53	0
Hoak	20	190	9.5	26	1
Gros	17	131	7.7	20	3
Hilton	12	231	19.3	34	0
Henderson	12	188	15.7	45	3
Cropper	9	116	12.9	19	0
Adams	6	80	13.3	19	0
Bankston	6	6	1.0	8	0
Williams	3	14	4.7	6t	1
McCall	2	2	1.0	5	0
Campbell	1	32	32.0	32	0
Alley	1	16	16.0	16	0
Steelers	176	2458	14.0	63	17
Opponents	227	2973	13.1	58	27

KICKO	KICKOFF RETURNS									
	N	o	Yd	s	Avg	Long	TD			
Campbell	2	6	52	2	20.1	46	0			
McCall	2	1	53	2	25.3	101t	1			
Bankston		4	8	9	22.3	41	0			
Jefferson		4	8	0	20.0	27	0			
Woodson		1	1	8	18.0	18	0			
Davis		3		0	0.0	0	0			
Kolb		1		0	0.0	0	0			
Steelers	6	0	124	1	21.0	101t	1			
Opponents	4	6	96	2	20.9	96t	1			
FIELD GOALS										
	1-19	20-	29	30-	39	40-49	50+			

1/4

5/7 6/9

5/6 1/4 4/7 2/9 0/0

2/9 0/0

3/6 0/0

Opponents 3/3 *Team Record

Mingo

PASSING	;								
	Att	Cmp	Yds	Cmp%	TD	Int	Long	Sack/Lost	Rating
Shiner	209	97	1422	46.4	7	10	63	24/157	60.3
Hanratty	126	52	716	41.3	8	13	41	20/168	41.7
Nix	53	25	290	47.2	2	6	47	7/39	37.2
Hoak	3	2	30	66.7	0	0	16	1/10	99.3
Steelers	391	176	2458	45.0	17	29	63	52/374	49.4
Onnonento	410	227	2072	EE A	27	25	FO	22/204	75.0