

2018 West Virginia Power Media Guide



Table of Contents General Information - Pages 2-7

West Virginia Power Staff	
Appalachian Power Park Information	3
Appalachian Power Park Ground Rules	Δ
Media Policies and Information	5
Pre-Game Schedule	
Pittsburgh Pirates Top 10 Prospects	6
Dittsburgh Director Affiliator	6
Pittsburgh Pirates Affiliates Charleston Media Outlets	0
Charleston Media Oddets	/
2018 Staff & Players - Pages 8-24	
Manager Wyatt Toregas	C
Coaching Staff	10
Support Staff	10
Darron Cammunity Cammitmant Drawns	1 1 11
Power Community Commitment Program	12 21
Player Profiles	12-21
201 / MLD Drait	
2017 Season Recap - Pages 23-27 Season Review	2.4
Season Review	24
Game-by-Game Results	23-26
Season Štatistics	21
Toom History Dages 20 46	
Team History - Pages 28-46 All-Time Charleston SAL Roster	20.35
Charleston Baseball Wall of Fame	25-33 36
West Virginia Power in MLB.	30
Charleston WV Voor by Voor Degults	20.40
Charleston, WV Year-by-Year Results	39-40
Charleston League & Affiliation History All-Time Charleston SAL Records	41 42
Charleston SAL Records	41-42
Charleston SAL Managerial History	42
West Virginia Power Year-by-Year Records	43
West Virginia Power All-Time Records vs. Opponents West Virginia Power Midseason All-Stars	43
west Virginia Power Midseason All-Stars	43
	/1/1
West Virginia Power Annual All-Stars	
West Virginia Power Postseason Results	44
West Virginia Power Annual All-Stars	44
West Virginia Power Postseason Results West Virginia Power Team Records.	44
West Virginia Power Postseason Results West Virginia Power Team Records League Information - 47-60	44 45-46
West Virginia Power Postseason Results West Virginia Power Team Records League Information - 47-60 League Office Contact Information	44 45-46
West Virginia Power Postseason Results West Virginia Power Team Records League Information - 47-60 League Office Contact Information	44 45-46 48 49-53
West Virginia Power Postseason Results West Virginia Power Team Records League Information - 47-60 League Office Contact Information	44 45-46 48 49-53 54-60

West Virginia Power Staff



Mailing/ Office Address

Appalachian Power Park 601 Morris St. Suite 201

Charleston, WV 25301

Telephone: (304) 344-2287 Fax: (304) 344-0083 Website: www.wvpower.com

Class-A Affiliate of the Pittsburgh Pirates since 2009

Owned and operated by	West Virginia Baseball LLC.
Managing Partner.	Tim Wilcox

Front Office Staff

Trone office stan								
Executive Vice-President	Ken Fogel							
General Manager	Tim Mueller							
Assistant General Manager	Jeremy Taylor							
Social Media and Merchandise Manager	Hannah Frenchick							
Accountant	Darren Holstein							
Broadcast and Media Relations Manager	David Kahn							
Broadcast and Media Relations Assistant	John Kocsis							
Head Groundskeeper								
Box Office Manager								
Suites Coordinator	Krisa Lamb							
Director of Ticket Sales	George Levandoski							
Assistant, Operations	Jesus Paez							
Assistant, Food and Beverage								
Director of Food and Beverage	Aaron Simmons							
Community Relations Manager								





The 2018 West Virginia Power Media Guide was compiled and edited by David Kahn and John Kocsis. All players, information and statistics are current through April 1, 2018. Certain statistics are courtesy MLBAM. Photo credits to Robin Black, Sam Santilli, the Pittsburgh Pirates and the West Virginia Power.



Appalachian Power Park



Address

601 Morris Street Suite 201 Charleston, WV 25301

Dimensions

Left Field – 330' Center Field - 400' Right Field – 320'

> Capacity 4500 Seats 8500 Total

Grand Opening: April 13, 2005 vs. Hagerstown (8-3 win)

Architect: HNTB

General Contractor: BBL Carlton

Field Renovation: Carolina Green Corporation (2014)

Playing Surface: Grass 65% Clay

17.5% Silt 17.5% Sand

Grass: 100% Kentucky Bluegrass

Warning Track: SAF Track

Suites: 11 plus Suddenlink Legends Club

Video: Daktronics

Directions

Take I-64/ I-77 to Exit 100 (Leon Sullivan Way)
Turn Left at the first light onto Washington Street
Turn Left at second light onto Morris Street
Proceed one block to Appalachian Power Park

Team Clubhouses

Home and Visiting team clubhouses are located in the lower level of the 601 Morris Street building. Proper credentials and passes are required for entrance into either clubhouse.

Appalachian Power Park

Ground Rules

- 1. Any batted or thrown ball that enters the dugout or strikes any equipment inside the dugout area is considered to be a dead ball and one base will be awarded.
- 2. Any thrown ball that strikes the protective screen in front of the dugouts will be considered a live ball. Should it enter the dugout area and return to the field of play or become lodged it will be considered a dead ball and one base will be awarded.
- 3. Any batted or thrown ball that becomes lodged under a bullpen area bench is considered to be a dead ball.
- 4. Any batted or thrown ball that becomes lodged in the tarp or enters the tarp cylinder shall be considered a dead ball
- 5. No defensive player shall be permitted to place any footing on the tarp or tarp cylinder. A player may lean on the tarp.
- 6. A fairly batted or thrown ball lodged in the protective padding on the outfield wall shall result in two bases awarded.
- 7. A batted ball that hits the padding and bounces over the wall shall result in two bases awarded.
- 8. Any batted ball that becomes lodged in or beneath the outfield gate will be considered a dead ball and two bases shall be awarded
- 9. A fly ball that hits the yellow line on the outfield wall and then goes over the wall is a home run. A fly ball that hits the yellow line on the outfield wall and then goes back on the field is in play. Any ball that strikes a sign above the yellow line and returns to the field of play is deemed a home run.



Media Policies and Information

PRESS CREDENTIALS

Press credentials will be issued only to accredited members of the media. Requests should be mailed, faxed or emailed on company letterhead to West Virginia Power Media Relations, 601 Morris St.- Suite 201, Charleston, WV, 25301, faxed to 304-344-0083 or emailed to dkahn@wvpower.com.

PHOTOGRAPHERS

Photographers are allowed in the camera wells on the field during games provided they have on display a proper field photo pass issued by the West Virginia Power. Any secondary use of any picture, audio description, film/tape or drawing of an event at Appalachian Power Park (including, but not limited to, the use in delayed editorial or non-editorial, advertising, sales promotion or merchandising) by a holder of a media pass is prohibited without prior specific written approval of the West Virginia Power.

CLUBHOUSE

The clubhouse and dugouts will be closed to all media one hour prior to all games and will reopen 10 minutes following the end of the game to those with proper credentials. At times, certain additional restrictions may be imposed. The training room, weight room, and players' lounge are closed to media at all times.

FIELD AND DUGOUTS

The playing field and dugouts must be clear of all media representatives 30 minutes prior to game time and remain so until after the game unless otherwise instructed.

PRESS BOX

The press box is behind home plate with a room for media on the third base side.

INTERVIEWS

Pre-game interviews should be arranged prior to and following Power batting practice on game and practice days. Post-game interviews are available 10 minutes after the game.

MEDIA NOTES

Game information and statistics are available in the press box approximately two hours before game time. Anyone needing information earlier should contact the media relations department. Box scores and play-by-play sheets are available in the press box after the game.

MEDIA GUIDES

West Virginia Power media guides will be provided upon request from a media relations representative.

Appalachian Power Park

Standard Game Starting Times

Monday thru Friday	7:05 P.M.
Saturday	
Sunday	

Standard Batting Practice Times

	2:05 PM Start	7:05 PM Start
Home Batting Practice-	Until 12:00 P.M.	Until 5:00 P.M.
Visiting Batting Practice-	12:00-12:50 P.M.	5:00-5:50 P.M.
Equipment Removal-	12:50-12:55 P.M.	5:50-5:55 P.M.
Visitor Infield-	12:55-1:10 P.M.	5:55-6:10 P.M.
Home Infield-	1:10-1:25 P.M.	6:10-6:25 P.M.
Field Preparation	1:25-1:55 P.M.	6:25-6:55 P.M.

^{***}Subject to change without notice***

Pittsburgh Pirates Top 10 Prospects for 2018 as ranked by Baseball America



- 1. Mitch Keller RHP
- 2. Austin Meadows OF
- 3. Shane Baz RHP
- 4. Ke'Bryan Hayes 3B
- 5. Kevin Newman-SS
- 6. Cole Tucker SS
- 7. Luis Escobar RHP
- 8. Nick Kingham RHP
- 9. Taylor Hearn LHP
- 10. Lolo Sanchez OF

Former Power players

Pittsburgh Pirates Organization

Level	Team	League	Phone
MLB	Pittsburgh Pirates	National	412-323-5000
AAA:	Indianapolis Indians	International	317-269-3542
AA:	Altoona Curve	Eastern	814-943-5400
Hi-A:	Bradenton Marauders	Florida State	941-747-3031
A:	West Virginia Power	South Atlantic	304-344-2287
SS-A:	West Virginia Black Bears	New York-Penn	304-293-7910
Rookie:	Bristol Pirates	Appalachian	276-206-9946
Rookie:	Pirates	Gulf Coast	

West Virginia Power Media Outlets

Charleston Gazette

Contact: Derek Redd Phone: 304-348-4807

Email: dmsports@dailymail.com

Register-Herald

Contact: Gary Fauber Phone: 304-255-4475

Email: sports@register-herald.com

Putnam Review

Contact: Christian Deiss Phone: 304-382-1133

Email: jstevensskiwv@gmail.com

LM Communications

Contact: Jammie Ferrell Phone: 304-722-3300

Email: jammie@wjypam.com

Bristol Broadcasting

Contact: Jeff Whitehead Phone: 304-342-3136

Email: jeff@wqbe.com

West Virginia Radio Corporation

Contact: Dale Cooper Phone: 304-342-8131

Email: dcooper@wvradio.com

Kindred Communications

Contact: Woody Woodrum Phone: 304-523-8401

Email: woodywoodrum@gmail.com

W.H.S Radio

Contact: Maris Lowery Phone: 304-253-7311

Email: maris@wvradio.com

WCHS-TV & WVAH-TV

Contact: Mark Martin Phone: 304-539-3897

Email: markmartin@sbgtv.com

WSAZ-TV

Contact: Keith Morehouse Phone: 304-690-3046

Email: keith.morehouse@wsaz.com

WOWK-TV

Contact: Drew Goldfarb Phone: 304-720-6550

Email: sports@wowktv.com

WV Public Broadcasting

Contact: Dave Mistich Phone: 304-556-4910

Email: dmistich@wvpubcast.org

PiratesProspects.com

Contact: Tim Williams Phone: 540-290-2014

Email: media@piratesprospects.com

Seamheads.com

Contact: Ronnie Foreman Phone: 304-941-6217

Email: ronnie.foreman@gmail.com

Sportsnerdz.com

Contact: Joshua Petry Phone: 304-415-2074

Email: admin@sportznerdz.com

The Media Center

Contact: Dan Shreve Phone: 304-720-5445

Email: dshreve@themediacenter.tv

STAFF & PLAYERS



West Virginia Power Field Staff

Wyatt Toregas - Manager

After guiding the Power to a 69-67 record in 2017, Toregas returns to the helm in Charleston for 2018. Prior to joining the Power last season, the 35-year-old spent two seasons as the first-ever manager of the West Virginia Black Bears, the Pittsburgh Pirates' short-season affiliate in the New York-Penn League. In the club's inaugural campaign after relocating from Jamestown in 2015, Toregas led the Black Bears to the NYPL title. Through three years as a skipper, the Virginia Tech product boasts a 149-139 mark. Toregas embarked on his coaching career in 2011, when he became the first base coach for the Indianapolis Indians, the Pirates' Triple-A affiliate.



Toregas played eight seasons professionally (2004-2011) with the Cleveland Indians and Pirates. The Fairfax, Virginia, native was drafted in the 24th round of the 2004 MLB Draft following three successful seasons as a Hokie, where he sported a .316 batting average with 22 home runs and 150 RBI in 167 games. Throughout his eight-year playing career, Toregas competed in 22 contests at the Major League level.

Born on December 2, 1982, Toregas currently resides in Ashburn, Virginia, with his wife Holly and two children, Ava and Alexander. He is a member of Chickasaw Nation, a Native American nation located in Oklahoma. His heritage comes from his grandmother, Jalna Wenonah "Maw" Wolf Toregas, who was an actress and ballroom dancer. She lived to be 103 years old.

Minor League Managerial Record										
Year	Team	League	Affiliation	Games	Wins	Losses	Winning %			
2015	WV Black Bears	NYP	PIT	76	42	34	.553			
2016	WV Black Bears	NYP	PIT	76	38	38	.500			
2017	West Virginia Power	SAL	PIT	136	69	67	.507			
Three	Seasons			288	149	39	517			

	N	Iajor	Le	agu	ıe P	lay	/ing	g St	atis	stic	S			
Ye	ar Club	AVG	G	AB	R	н	2B	3B	HR	RBI	BB	so	SB	
20	09 Cleveland	.176	19	51	1	9	1	0	0	6	6	12	0	

Williof League I laying Statistics												
Year	Club AVG	G	AB	R	Н	2B	3B	HR	RBI	BB	SO	SB
2004	Mahoning Valley (A-) .294	_	214	38	63	18	1	7	48	11	26	1
2005	Lake County (A) .231	104	411	57	95	22	0	5	42	37	76	0
2006	2 (Akron/Kinston) .294	92	309	46	91	24	0	8	52	34	61	1
2007	Akron (AA) .250	86	284	36	71	16	0	6	39	27	45	3
2008	2 (Buffalo/Akron) .259	97	317	37	82	17	0	14	60	32	52	2
2009	Columbus (AAA) .284	60	208	22	59	10	0	7	29	16	43	0
2010	3 Teams .227	38	128	15	29	5	0	5	14	15	20	0
	Columbus (AAA) .200	14	50	3	10	1	0	2	6	1	9	0
	Akron (AA) .203	17	59	3	12	3	0	1	6	6	8	0
	Mahoning Valley (A-) .368	7	19	9	7	1	0	2	2	8	3	0
2011	Indianapolis (AAA) .133	22	60	6	8	3	0	0	8	4	15	0

2011 Pittsburgh

Totals (8 seasons)

Totals

.000

West Virginia Power Field Staff



Joel Hanrahan - Pitching Coach

Joel Hanrahan makes his Power coaching debut in 2018, jumping up from Morgantown where he spent last season as an assistant pitching coach with the West Virginia Black Bears. In 2017, the 36-year-old helped the pitching staff to a 3.32 ERA, good for sixth-best in the New York-Penn League, led by Scooter Hightower, who finished with a 1.94 mark through 88 innings, both second-best amongst the league's talented arms.

Born in Des Moines, Iowa, Hanrahan chose to forgo a scholarship to play baseball at the University of Nebraska, and instead was selected in the second round (57th overall) in 2000 by the Los Angeles Dodgers. The two-time All-Star never cracked the bigs with the Dodgers, instead making his MLB debut in 2007 with the Washington Nationals. The journeyman also had stints with the Boston Red Sox, Pirates and Detroit Tigers before retiring in 2016 after several Tommy John surgeries prohibited him from making another MLB appearance.

Minor and Major League Playing Statistics

Y	ears	W-L	ERA	G	SV	IP	BB	SO
MiLB Totals:	(10 years)	67-49	4.19	193	0	984.1	464	860
MLB Totals:	(7 years)	22-18	3.85	362	100	404.2	198	441



Chris Petersen - Hitting Coach

Chris Petersen is also a newcomer to the Power in 2018. Petersen previously coached the 10U Vipers Travel Ball team in Sarasota, where he currently resides. The Boston native was selected in the ninth round of the 1992 draft by the Chicago Cubs out of Georgia Southern University. Throughout his 13-year career, Petersen ascended to the Majors for a seven-game stretch in 1999 during his tenure with the Colorado Rockies. He also logged time for the Atlanta Braves, Pirates and Arizona Diamondbacks. Petersen competed in the 1990 College World Series with Georgia Southern, as the

5th-seeded Panthers emerged from the Midwest Regional to advance to Omaha.

Minor and Ma	aior League	Plaving	Statistics
1,111101 001100 1,1	.,, -, -, -, -, -, -, -, -, -, -, -, -, -	[~

Year	Club	AVG	G	AB	R	Н	2B	3B	HR	RBI	BB	so	SB
MiLB	Totals: (11 yrs.)	.233	1163	3742	450	873	132	20	31	328	346	851	61
MLB	Totals: (1 year)	.154	7	13	1	2	0	0	0	2	2	3	0

West Virginia Power Field Staff

Matt DenBleyker - Trainer

DenBleyker returns to the Power for his second season after spending 2016 with the West Virginia Black Bears. He was born in Eatontown, NJ and currently resides in Bradenton, FL. He joined the Pirates organization in 2014.

DenBleyker holds a Bachelor's Degree in Athletic Training from Montclair State University and a Master's Degree in Organizational Leadership for Higher Education at Rider University. He has worked in the NFL with the Tampa Bay Buccaneers.



Nick Pressley - Strength and Conditioning

Pressley enters his first season in West Virginia in 2018. The Lincoln Memorial University graduate joins the Power Staff after two years as an assistant strength coach with the University of Tennessee.

Prior to his time in Knoxville, Pressley was the Head Strength and Conditioning Coach at Karns High School. Pressley also spent the

last five years as a Strength Coach at the Johnny Long Training Academy.



Power Community Commitment Program

Near the conclusion of each regular season, the Pittsburgh Pirates present an award to a player from each affiliate in recognition of his commitment to the community and the program. The Pirates fly each award winner to Pittsburgh to receive the award as part of a special on-field ceremony at PNC Park that also includes the presentation of the team's annual Roberto Clemente Award to the Pirates Major League player selected for his character and charitable contributions to his community.

Below is the list of West Virginia Power Community Commitment Program (PCCP) award winners.

2009: Josue Pelev 2010: Mike Williams 2011: Tyler Waldron

2012: Zach Von Rosenberg 2013: Jonathan Schwind Jordan Steranka

2014: Kawika Emsley-Pai 2015: Tyler Filliben

Daniel Zamora 2016: Seth McGarry

2017: Eduardo Verá 2018 West Virginia Power Media Guide



Trae Arbet - Infielder

Height: 5-11 Weight: 195 Bats: R Throws: R Born: 7/1/94 in Santa Barbara, CA Acquired: 5th round selection in the 2013 draft from Great Oak (CA) High School Minor Leagues: Averaged. 244 in 2017 with seven home runs and 34 RBI in the first half to earn a South Atlantic League Mid-Season All-Star spot... Hit two home runs with four RBI on April 12 against Asheville... Recorded a season-high five RBI twice... Compiled a season-best eight-game hitting streak from April 30-May 10, 2017, going 10-25 (.400) in that stretch... Played only two games in 2016 with the West Virginia Black Bears before dislocating his shoulder.

Personal: Hit .309 with 18 RBI in 26 games in 2013 as a senior... Named to the 2013 Rawlings-Perfect Game Second Team All-American and California All-Region First Team... Bleacher Report ranked him as the sixth-best shortstop in the draft... Selected to the 2012 All-Tournament Team for the West Coast Clippers in the EvoShield National Championship.

Chippers	in the Evolution rational Cha	impronsii.	ъ.																
Year	Team	League	AVG	G	AB	R	Н	2B	3B	HR	RBI	BB	IBB	SO	SB	CS	OBP SLC	E	
2016	West Virginia Black Bears	NYP	.000	2	4	0	0	10	0	0	0	0	0	2	0	0	.000 .000	1	
2017	West Virginia Power	SAL	.232	88	323	44	75	17	4	9	50	13	0	93	3	3	.287 .393	12	2
Totals	(5 Seasons)		.235	227	839	110	197	52	8	13	93	33	0	252	12	13	.294 .362	. 68	8

Jose Barraza - Catcher

Height: 6-1 Weight: 246 Bats: L Throws: R Born: 7/28/94 in Fresno, CA Acquired: Signed as a minor league free agent on 12/22/2016

Minor Leagues: Compiled a season-best seven-game hitting streak from July 2-July 11, going 9-27 (.333) in that span... Signed by the Pittsburgh Pirates to a minor league contract on December 22, 2016... Released by the White Sox on March 19, 2015, after hitting .287 with five home runs and 19 RBI in 37 games in 2014... Spent the 2013 season on the disabled list.

Personal: Originally drafted in the seventh round of the 2012 draft by the Chicago White Sox out of Sunnyside HS (CA)... Hit. 493 in 2012 with eight HR/25 RBI, becoming Sunnyside's first California All-State selection in program history... Also struck out 104 batters and was named the CMAC Co-Player of the Year... Spent 2015-2016 playing independent ball with the Lake Erie Crushers, where he hit. 294 and .264, respectively, in his two seasons in Avon, Ohio.



Shane Baz - Pitcher

Height: 6-2 Weight: 199 Bats: R Throws: R Born: 6/17/99 in Houston, TX Acquired: 1st round (12th overall) selection in the 2017 draft from Concordia Lutheran (TX) High School Minor Leagues: Ranked as the third-best prospect in the Pirates' system in 2018 by MLB.com... In 2017, Baseball America tabbed him as the third-best prospect in the GCL... Tossed four scoreless outings of three innings in the GCL... Recorded a strikeout in each of his 10 starts.

Personal: Became the first high school pitcher the Pirates selected in the first round of the MLB Draft since Jameson Taillon in 2010... Rated the 11th-best prospect in the 2017 draft by Baseball America... Was a two-way player at Concordia Lutheran High School, the same school that Ke'Bryan Hayes graduated from in 2015... Verbally committed to TCU before getting drafted by the Pirates... Earned multiple accolades after going 6-2 with 96 strikeouts and a .431 average at the plate in 2010... Threw a partity the interest of the pirates and the picture of the pirates and the picture of t

no-lititer his senior season... Enjoys playing ping pong with his father.

Year Team League W-L ERA G GS SV IP H R ER HR BB SO OPPAVG
2017 GCL Pirates GCL 0-3 3.80 10 10 0 0 23.2 26 12 10 2 14 19 .289

Totals (1 Season) 0-3 3.80 10 10 0 23.2 26 12 10 2 14 19 .20

Ben Bengtson - Infielder

Height: 5-11 Weight: 214 Bats: R Throws: R Born: 7/28/95 in Concord, NH Acquired: 23rd round selection in the 2017 draft out of the University of Hartford Minor Leagues: Drove in 11 of his 20 RBI in the month of August 2017...Launched his first professional home run on July 16, 2017.

College: Averaged .323 with 36 RBI and an .880 OPS in 44 games during his junior season... Went 4-for-4 with six RBI at Arizona on March 12, 2017... Was named a member of the New England Intercollegiate Baseball Association (NEIBA) All-New England First Team in 2017 and the America East All-Conference First Team in 2016 and 2017... His 51 RBI in 2016 led the America East Conference... Tallied two grand slams on May 14, 2016, versus University of Massachusetts-Lowell.

Personal: Named Concord Monitor Player of the Year, USA Today's New Hampshire Shortstop of the

 Year and All-State First Team in 2014 after breaking a high school record with a .526 batting average.

 Year
 League AVG
 AB
 R
 H
 2B
 3B
 HR RBI BB IBB
 SO
 SD
 CS
 OBP SLG

 2017
 Bristol Pirates
 APP
 .257
 40
 140
 22
 36
 5
 1
 4
 9
 2
 2
 3.81
 .393

otals (1 Season) .257 40 140 22 36 5 1 4 19 20 0 49 2 2 .381 .393 8

Cody Bolton - Pitcher



Height: 6-2 Weight: 201 Bats: R Throws: R Born: 6/19/98 in Tracy, California Acquired: 6th round selection in the 2017 draft out of Tracy (CA) High School Minor Leagues: Tossed three innings in seven of his nine starts... Punched out a career-high four batters on August 26 against GCL Yankees East... Recorded a 1.13 ERA in July, striking out eight batters in as many innings during the month.

Personal: Became the third professional baseball player drafted in Tracy High School history... Struck out 97 batters over 68 innings while recording a 9-2 record, a 1.13 ERA and four complete games over nine starts (14 games) during his senior season... Named a 2017 Rawlings-Perfect Game Second-Team All-American and California All-Region First-Team selection... Competed in the 2016 WWBA World Championship as a part of the Indians Scout Team... Tabbed as the 2015 and 2017 TCAL Pitcher of the Year... Compiled a 24-6 record with a 1.42 ERA and 201 strikeouts during his high school career.

Year Team 2017 GCL Pirates League W-L ERA G GS SV IP H R ER HR BB SO OPPAVG GCL 0-2 3.16 9 9 0 25.2 23 11 9 1 8 22 .240

Totals (1 Season) 0-2 3.16 9 9 0 25.2 23 11 9 1 8 22 .240

Garrett Brown - Outfielder



(2 Seasons)

Height: 5-11 Weight: 194 Bats: L Throws: R Born: 3/23/93 in Hendersonville, NC Acquired: 23rd round selection in the 2016 draft out of Western Carolina (NC) University Minor Leagues: Named the SAL's Player of the Week for the week of July 17-23 after going 10-22 (.455) at the dish with two triples and eight RBI in that stretch... Compiled a 10-game hitting streak from July 16-27, 2017, stroking a .412 (16-38) clip... Posted a .259 average with 19 RBI in 2016. College: Played football and baseball at Western Carolina University... Set career highs in batting average (.321), extra-base hits (19) and a career-long hitting streak (14 games) in 2016... In football, he had 138 rushing yards on 28 carries and completed six-of-seven pass attempts in 2014. Personal: Named the 2010 Asheville Citizen-Times All-Western North Carolina Football Player of the Year after accounting for a WNC-record 55 touchdowns and throwing for a Buncombe County record

3,429 passing yards in his senior year.

Team

League AVG G AB R H 2B 3B HR RB B B B SO SB CS OBP SLG E
Bristol Pirates APP .259 54 205 24 53 5 3 1 19 9 1 43 8 1 .303 .327 1

WV Black Bears/Power NY/SAL .275 63 204 29 56 5 2 1 22 11 0 40 17 6 .321 .333 4

.267 117 409 53 109 10 5 2 41 20 1 83 25 7 .312 .330 5

Dylan Busby - Infielder



Year

2016 2017

2017

Height: 6-2 Weight: 196 Bats: R Throws: R Born: 11/28/95 in Sarasota, FL Acquired: 3rd round selection in the 2017 draft out of Florida State University Minor Leagues: Ended 2017 on a six-game hitting streak, going 7-26 (.269)...Smashed his only professional home run on September 5 against Williamsport.

College: Named to the 2017 College World Series All-Tournament and 2016 and 2017 ACC Championship All-Tournament Teams... Finished Florida State career with 38 home runs, 165 RBI and a .556 slugging percentage... First FSU player ever with three + RBI in five consecutive games... Paced Noles in 2016 in homers (14) and triples (5) while recording 23 multi-hit games and 16 multi-RBI games... Most Outstanding Player at the Tallahassee Regional, posting a .417 stroke and 1.118 SLG.

Personal: Selected for the Florida Athletic Coaches Association Baseball Classic after his senior season and earned First Team All-Area... Father, Wayne, played six years in White Sox and Cubs systems.

Team

League AVG G AB R H 2B 3B HR BI BIB SO SB CS OBP SLG E

West Virginia Black Bears NYP .188 41 160 20 30 8 0 1 14 11 1 48 7 4 .266 .256 7

Totals (1 Season) .188 41 160 20 30 8 0 1 14 11 1 48 7 4 .266 .256

Joel Cesar - Pitcher



Height: 5-10 Weight: 200 Bats: R Throws: R Born: 1/26/96 in Puerto Plata, D.R. Acquired: Signed as a non-drafted free agent on October 30, 2015

Minor Leagues: Appeared in 22 games out of the bullpen with the West Virginia Black Bears in 2017, converting seven of his eight save opportunities... Held batters to a .165 clip against him while registering 27 strikeouts to 18 walks over 27.0 innings... Converted both of his save opportunities in September while striking out four batters and not allowing a run during the month... Transitioned from a starter to the closer role between 2016 and 2017... Played in the DSL in 2016, but started just two games before getting injured and missing the rest of the campaign.

Personal: Signed as a 19-year-old out of the Dominican Republic by the Pittsburgh Pirates on October 30, 2015.

 Year
 Team
 League W-L
 ERA
 G
 GS
 SV
 IP
 H
 R
 ER
 HR
 BS
 SO
 OPPAVG

 2016
 DSL Pirates
 DSL
 0-0
 2.70
 2
 2
 0
 6.2
 4
 3
 2
 1
 7
 5
 .174

 2017
 West Virginia Black Bears
 NY
 1-1
 3.68
 24
 2
 7
 33.2
 20
 15
 13
 3
 25
 32
 .167

Oneil Cruz - Infielder

Height: 6-6 Weight: 202 Bats: R Throws: R Born: 10/4/98 in Nizao, D.R.
Acquired: Traded from the Dodgers with Angel German in exchange for Tony Watson on 7/31/17

Minor Leagues: Entered 2018 as the Pirates' 14th-best prospect according to MLB.com... Traded along with RHP Angel German to the Pirates in exchange for LHP Tony Watson from the Dodgers on July 31, 2017... Rated as the best infield arm in the Pirates system after the 2017 season by Baseball America... Went 5-5 with a home run, a double and three RBI on July 20, 2017, for the Great Lake Loons against Cedar Rapids...Went 3-4 with a home run and three RBI in his Power debut against Delmarva on August 5... Had a season-high four hits on June 11 and August 15... Registered his only two-triple game on June 22 against the DSL Diamondbacks.

Personal: Born in Nizao, Dominican Republic... Signed by the Dodgers at 16 years old on July 2,

2015... Pirates also tried to sign him before he accepted the Dodgers' deal.

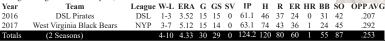
League AVG G AB R H 2B 3B HRRBI BB IBB SO SB CS OBP SLG Year Team 2016 DSL Dodgers DSL .294 55 187 28 55 18 5 0 23 22 0 44 11 5 .367 .444 16 Great Lakes Loons/WV Power MID/SAL .237 105 397 60 94 11 10 44 36 1 132 8 2017 1 176 19 12 (2 Seasons) .255 160 584 88 149 29 10 67 58

Sergio Cubilete - Pitcher

Height: 6-3 Weight: 221 Bats: R Throws: R Born: 3/19/95 in Azua, D.R. Acquired: Signed as a non-drafted free agent on 2/12/16

Minor Leagues: Made 14 starts for the West Virginia Black Bears in 2017, pitching five innings or more in 10 of his 14 starts... Recorded a career-high eight strikeouts against Mahoning Valley on August 19 over six innings... Pitched more than four innings and allowed one run or less in six games in 2017... Tossed 21.1 innings over six July appearances while logging a 2.53 ERA... Started 15 games in the DSL in 2016, going 1-3 with a 3.52 ERA and 27 strikeouts over 61.1 innings... Registered five starts of five innings or more... Held batters to a .207 average... Finished tied for the league lead in games started in 2016 (15).

Personal: Born in Azua, Dominican Republic... Signed by the Pittsburgh Pirates as an international free agent at age 20 on February 12, 2016.



Michael De La Cruz - Outfielder

Height: 5-11 Weight: 174 Bats: L Throws: L Born: 7/10/96 in Santo Domingo, D.R. Acquired: Signed as a non-drafted free agent on July 10, 2012

Minor Leagues: Ended 2017 on a seven-game hitting streak, going 9-28 (.321) over that stretch... Had two career-high four RBI games in 2015 on June 29 and July 22... Clocked his first professional home run on August 28, 2014 against the GCL Phillies... Finished the 2013 season with a career-high .292 batting average and 20 RBI in the DSL... Led the DSL with 58 walks in 2013... Recorded a career-high 10-game hitting-streak from July 17-31, 2013, batting .316 (12-38) during that span... Finished 4-4 with a triple on July 9 against the DSL Cardinals... Notched his only career three-stolen base game on June 21 against the DSL Brewers.

Personal: Born in Santo Domingo Centro, Dominican Republic... Signed as an international free agent on his 16th birthday by the Pittsburgh Pirates on July 10, 2012.

Ver Team League AVG G AB R H 2B 3B HR RBI BB IBB SO SB CS OBP SLG E 2016 Bristol Pirates APP 220 51 164 25 36 4 2 0 11 26 0 52 10 0 328 2.68 7 2017 West Virginia Black Bears NP 2.20 17 65 6 13 1 0 0 6 6 0 20 1 3 2.68 215 1 Totals (5 Scasons)

Jason Delay - Catcher

Height: 5-11 Weight: 193 Bats: R Throws: R Born: 3/7/95 in Johns Creek, GA
Acquired: 4th round selection in the 2017 draft out of Vanderbilt (TN) University
Minor Leagues: Logged a seven-game hitting streak with Bristol from July 29-August 10, 2017,
batting 11-29 (379) over that stretch... Posted a .308 (8-for-26) clip and a .400 on-base percentage
against left-handed pitchers in rookie ball... Hit first professional home run on July 12 vs. Johnson City.
College: Became the highest drafted catcher from Vanderbilt since Scotti Madison in the third round of
the 1980 draft... Hit .309 with 41 RBI and a team-high 18 doubles in 59 games as a senior, the most by
a Vandy catcher since Curt Casali in 2011... Started at catcher as a sophomore in the 2015 CWS.
Personal: Named the Northview MVP in 2013 and Offensive MVP in 2012... Tabbed as the CABA
World Series MVP... Originally selected in the 11th round of the 2016 draft by the Giants, but did not
sign... Has the ability to solve a rubix cube... Mother, Vicky, is a breast cancer survivor.

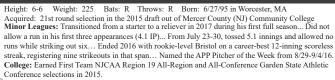
Year Team League AVG G AB R H 2B 3B HR RBI BB IBB SO SB CS OBP SLG E

 Year
 Team
 League
 AV G
 G
 AB
 R
 H
 2B
 3B
 HR RBI BB IBB SO
 SB
 CS
 OBP SLG
 E

 2017
 Bristol/West Virginia Black Bears APP/NYP
 .228
 34
 123
 16
 28
 6
 0
 1
 12
 13
 0
 15
 0
 0
 .345
 .301
 1:



Nicholas Economos - Pitcher



Personal: Became the fourth MCCC player to be drafted by MLB in the last five seasons... Mother, Rachel, was a softball pitcher at Division III Worcester State and is currently in the school's Hall of Fame. She now runs pitching clinics at Worcester State that his grandfather started years ago.

Year	Team	League	W-L	ERA	G	GS	SV	IP	Н	R	ER	HR	BB	SO	OPP AVG
2016	Bristol Pirates	APP	2-5	5.65	13	13	0	57.1	65	41	36	6	20	39	.283
2017	West Virginia Black Bears	NYP	2-2	5.61	19	0	0	33.2	32	23	21	4	14	38	.241
Totals	(3 Seasons)		5-8	5.21	43	21	1	122.2	120	79	71	13	45	106	.253

Drew Fischer - Pitcher

Height: 6-4 Weight: 200 Bats: R Throws: R Born: 6/3/96 in Winnetka, IL Acquired: 35th round selection in the 2017 draft out of Amherst (MA) College Winnet Laurense: Finished the month of Illy 2017, with a 3.0 record and a 75 FPA over

Minor Leagues: Finished the month of July 2017 with a 3-0 record and a 3.75 ERA over 12 innings... Did not allow a run over the first 5.2 innings of his MiLB career... Struck out a career-high five batters on August 20 at Greeneville.

College: Was the first pitcher since David McCarthy (CLE) to get drafted out of Amherst and the 18th player selected in program history... Tossed 25.2 innings while striking out 30 batters and maintaining a team-best 1.40 ERA in 2017... Had a .091 ERA with RISP in 2017... Competed in the NESCAC Championship all three years and went to Regionals of the NCAA D-III Championship.

Personal: Attended New Trier HS with teammate Dylan Horvitz, who was also drafted in 2017 by the

Personal: Attended New Trier HS with teammate Dylan Horvitz, who was also drafted in 2017 by the Chicago White Sox.

 Year
 Team
 League W-L ERA G GS SV IP H R R ER HR BB SO OPPAVG

 2017
 Bristol Pirates
 APP 3-1 5.00 17 0 1 27.0 28 19 15 3 20 31 .267

3-1 5.00 17 0 1 27.0 28 19 15 3 20 31 Brent Gibbs - Catcher

Height: 6-1 Weight: 198 Bats: R Throws: R Born: 9/27/94 in Alton, IL Acquired: 7th round selection in the 2016 draft out of Central Arizona College Minor Leagues: Launched his first professional home run in his South Atlantic League debut on May 14 and added a career-best three RBI against Charleston... Posted a first-half average of .294 while slugging .441... Fared well against lefties in 2017, sporting a slash line of .326/.396/.488 versus a .188/.231/.277 line versus right-handed pitchers.

College: Notched the tenth-highest average in the Arizona Community College Athletic Conference of .396 in 2016... Had five home runs, 38 RBI and a .497 OBP... Was a 2013 Rawlings All-American.

Personal: Was an All-Illinois player at Alton HS as a senior after batting .412 with 33 RBI and a school-record 22 doubles to earn team MVP honors... Tabbed as a three-time All-Southwestern

Conference honoree and two-time *The Telegraph* Player of the Year.

League AVG G AB R H 2B 3B HR RBI BB IBB SO SB CS OBP SLG E Year .236 19 55 12 13 4 0 0 6 7 0 9 2 1 .371 .309 3 2016 Bristol Pirates APP .229 40 144 15 33 7 0 6 0 49 0 2017 West Virginia Power 3 11 0 .282 .340 .231 59 199 27 46 11 Totals (2 Seasons)

Robbie Glendinning - Infielder

Height: 6-2 Weight: 197 Bats: R Throws: R Born: 10/6/95 in Scarborough, Australia Acquired: 21st round selection in the 2017 draft out of the University of Missouri Minor Leagues: Had his first multi-RBI game on July 20 against State College...Recorded a six-game hitting streak from July 17 to July 28, going 7-for-23 (304).

College: Set single-season school records at Northern Iowa Area Community College (NIACC) in hits (107), doubles (27) and runs (75), and career records in hits (195), home runs (33), doubles (42), RB1 (141)... Guided NIACC to the NJCAA World Series during both seasons... Earned All-NJCAA Region XI First Team... Finished career at NIACC with a .390 average, 33 homers and 141 RB1, the fifth-most in school history, before transferring to Mizzou... Recorded 22 XBH, second-most on the team in 2017.

Personal: Became the first NIACC player in the Cape Cod League, suiting up for the Wareham Category in 2016. Persteen Company alwayd bestell at the Literative Company and the Category in the Cape Cod League, suiting up for the Wareham Category in 2016.

Gatemen in 2016.... Brother, Cameron, played baseball at the University of New Orleans.

League AVG G AB R H 2B 3B HR RBI BB 18B SO SB CS OBP SLG E

2017 West Virginia Black Bears NYP .198 29 96 10 19 3 0 0 0 6 17 0 41 2 3 .342 .229 6

(1 Season) .198 29 96 10 19 3 0 0 6 17 0 41 2 3 .342 .229 6

Yoel Gonzalez - Catcher

Height: 6-0 Weight: 211 Bats: R Throws: R Born: 8/1/96 in San Cristobal, D.R.

Acquired: Signed as a non-drafted free agent on 8/1/12

Minor Leagues: Recorded a career-high 'A58 slugging percentage between the New York-Penn League and the South Atlantic League in 2017, his first full season... Went 5-for-6 with four RBI on July 4 for the Black Bears against Mahoning Valley... Notched a 3-for-4 night with a home run and three RBI on August 2 against Lexington... Finished 2017 with a .367 stroke against left-handed pitchers versus a .200 clip versus right-handers... Posted a .292 on-base percentage in 2016, the highest number he posted in rookie ball... Went 4-4 with two RBI on August 19, 2016, against Johnson City... Slammed his first professional home run on July 30, 2013, against the DSL Mets.

Personal: Signed on August 1, 2012, by the Pittsburgh Pirates as an international free agent at 16 years

old.																			
Year	Team	League	AVG	G	AB	R	Н	2B	3B	HR	RBI	BB	IBB	SO	SB	CS	OBP	SLG	E
2016	Bristol Pirates	APP	.218	31	101	7	22	3	0	1	14	11	0	32	2	0	.292	.277	2
2017	WV Black Bears/Power	SAL	.271	41	144	17	39	10	1	5	27	4	0	41	0	1	.293	.458	11
Totals	(5 Seasons)		.212	192	655	67	139	27	2	9	79	54	1	142	4	4	.275	.301	30

Raul Hernandez - Catcher

Height: 5-11 Weight: 203 Bats: R Throws: R Born: 12/20/95 in Maturin, Venezuela Acquired: Signed as a non-drafted free agent on 7/2/14

Minor Leagues: Split 2017 between four Pirates affiliates... Played five games for the Power in 2017, all on the road, after suiting up 11 times in 2016... Hit .259 in 18 games for the Black Bears in 2017. Spent 2016 between the GCL, Bradenton and the Power... Threw out four of 11 potential base stealers for the Power in 2016... Collected his first career home run on July 14, 2016, against GCL Yankees East... Notched a career-high tying four RBI on July 22, 2016, versus GCL Yankees West... Posted a career-best 19 RBI in 2015 in the DSL, boasting a .304 average with 11 doubles... Finished 2015 hitting safely in nine of his last 10 games, going 14-for-36 (.389) in that span.

Personal: Signed as an international free agent out of Venezuela on July 2, 2014, as an 18-year-old.



Scooter Hightower - Pitcher

Height: 6-4 Weight: 220 Bats: R Throws: R Born: 10/15/93 in Clarksville, TN Acquired: 15th round selection in the 2015 draft out of Columbia State (TN) Community College Minor Leagues: Ranked among the New York-Penn League leaders in ERA (2nd), innings (2nd), strikeouts (4th) and WHIP (0.98, fourth) in 2017... Threw seven consecutive quality starts from July 19 to August 21, posting a 2-0 record with a 1.57 ERA over 46 innings with 37 strikeouts while holding opponents to a .194 average... Named the NYPL Pitcher of the Week from June 19-25... Credits 2017 success to switching curveball to a slider in offseason... Transitioned to a starter prior to 2017. College: Named an NJCAA D-I Second-Team All-American in 2015 with a 10-1 record and a 1.79 ERA... Led Chargers to 2014 JUCO WS after tossing 104.1 innings with 86 strikeouts, earning TCCAA

Pitcher of the Year honors...Tied for second at CSCC in wins (20) and first in single-season Ks (113), while holding all-time records in single-season (104.1) and career innings (184.1) and career Ks (199). Year Team League W-L ERA G GS SV IP H R ER HR BB SO OPPAN 2016 WV Black Bears/Power NY/SA 4-5 2.38 18 0 0 45.1 48 16 12 0 7 45 .268

Icai	1 Calli	League	**-1	LILLI	•	GD	D 1		•••		LIL	1111	DD	50	OIIII
2016	WV Black Bears/Power	NY/SA	4-5	2.38	18	0	0	45.1	48	16	12	0	7	45	.268
2017	West Virginia Black Bears	NYP	4-1	1.94	16	15	0	88.0	77	30	19	3	9	80	.230
Totals	(3 Seasons)		12-8	2.42	48	19	2	182.1	169	65	49	6	23	180	.240

Max Kranick - Pitcher

Height: 6-2 Weight: 201 Bats: R Throws: R Born: 7/21/97 in Scranton, PA Acquired: 11th round selection in the 2016 draft out of Valley View (PA) High School Minor Leagues: Entered 2018 as the 29th-best prospect in the Pirrates system according to MLB.com... Missed most of 2017 with shoulder fatigue... Spun a career-best six innings against Greeneville on August 22, 2017... Appeared in nine games (six starts) in 2016, finishing with a 1-2 record and a 2.43 ERA in 33.1 innings in the GCL... Struck out 21 batters while allowing just four walks... Allowed one unearned run in 10 innings of relief.

Personal: Posted a 16-3 record with a 1.17 ERA over 138.1 career innings at Valley View High School (PA) while recording 201 strikeouts to just 37 walks... Baseball America ranked him the 84th-best prospect in the 2016 draft... Struck out 15 batters in a shutout of Scranton Prep on April 14, 2016... Named a 2016 Rawlines-Perfect Game Second Team All-American.

Year	Team	League	W-L	ERA	\mathbf{G}	GS	SV	IP	Н	R	ER	HR	BB	so	OPP AVG
2016	GCL Pirates	GCL	1-2	2.43	9	6	0	33.1	31	13	9	1	4	21	.246
2017	GCL/Bristol Pirates	GC/AP	1-0	1.11	5	5	0	24.1	22	10	3	1	6	18	.244
Totals	(2 Seasons)		2-2	1.87	14	11	0	57.2	53	23	12	2	10	39	.245

Edison Lantigua - Outfielder

Bats: L Throws: L Born: 1/9/97 in Puerto Plata, D.R. Weight: 189 Acquired: Signed as a non-drafted free agent on 7/3/13

Minor Leagues: Stole eight of 10 attempted bases in 2017... Named to the 2017 Appalachian League Postseason All-Star team as a utility player... Ranked as the Pirates' 35th-best prospect according to Prospect 1500 in 2017... Notched his first career multi-home run game on June 25 against Greeneville... Had a season-high four hits on August 10, 2017, against Johnson City... Recorded a career-high seven triples in 2016, second most in the GCL... Suffered a thumb injury in 2015 that limited him to 37 games and held him to a career-low .207 batting average... Averaged .299 in 2014 in the DSL with a career-best 30 RBI and an OPS of .823... Swatted .343 (24-for-70) from June 21-July 21 with 14 RBI

Personal: Signed out of the Dominican Republic as an international free agent at the age of 16.

League AVG G AB R H 2B 3B HR RBI BB IBB SO SB CS OBP SLG E GCL Pirates GCL .261 45 165 15 43 5 7 0 19 21 0 40 5 2 .348 .376 0

Bristol Pirates APP .307 48 176 28 54 14 2 4 18 30 62 .411 .477 2017 1 .273 177 626 84 171 37 14 6 78 83 Totals (4 Seasons)

Mason Martin - Outfielder

Weight: 213 Bats: L Throws: R Born: 6/2/99 in Kennewick, WA Acquired: 17th round selection in the 2017 draft out of Southridge (WA) High School Minor Leagues: Ranked 26th on MLB.com's 2018 Preseason Top 30 Pirates Prospects list...Won 2017 GCL MVP and Postseason All-Star accolades... Led the GCL in on-base percentage (.457) and OPS (1.087), with the latter marking the third highest in the GCL's 52-year history... Averaged .413 with seven home runs and 15 RBI in 14 games in July... Recorded his first career multi-home run game on July 20 against the GCL Blue Jays...Had a 13-game hitting streak from July 14-August 2, boasting a 20-44 (.455) clip with 13 extra-base hits... Named a 2017 Baseball America Rookie All-Star. Personal: Listed as Baseball America's 19th-best first base prospect heading into the 2017 draft... Committed to Gonzaga before signing with the Pirates... Soared to a .507 average with five

GCI Pirates

Totals Season)

Calvin Mitchell - Outfielder

Height: 6-0 Weight: 209 Bats: L Throws: L Born: 3/8/99 in San Diego, CA Acquired: 2nd round selection in the 2017 draft out of Rancho Bernardo (CA) High School Minor Leagues: Entered 2018 as the Pirates' 16th-best prospect according to MLB.com... Smashed his first career home run on June 28 against the GCL Braves... Drove in a career-high four runs on August 26 against GCL Yankees East.

Personal: Committed to the University of San Diego, but chose to sign with Pittsburgh... Finished his senior year with a .369 batting average, 11 home runs and 34 RBI... Was the second high school player in his area selected in draft after Michael Mercado (Tampa Bay, 40th)... Ranked as 78th (BA), 79th (MLB) and 23rd-best prospect (Keith Law) heading in 2017... Attended same school as current Pirate Trevor Williams, Rangers lefty Cole Hamels and former big leaguer Hank Blalock... Coached by Sam

Blalock, Hank's uncle, who has had 24 players drafted in 42 years... Father pitched at Fresno State.

League AVG G AB R H 2B 3B HR RBI BB IBB SO SB CS OBP SLG E

GCL .245 43 159 17 39 11 0 2 20 24 4 35 2 3 .351 .352 1 Team GCL Pirates

.245 43 159 17 39 11 0 2 20 24 4 35 2 3 .351 .352 1 (1 Season)

Eddie Muhl - Pitcher

Weight: 237 Bats: R Throws: R Born: 6/20/95 in Sherman Oaks, CA Acquired: 25th round selection in the 2017 draft out of George Washington University Minor Leagues: Did not allow an earned run in his first eight outings over 9.1 innings... Used primarily as a specialist against right-handed hitters, holding them to a .203 average while maintaining a 0.84 WHIP and a 0.54 ERA in 16.2 innings.

College: Ended collegiate career as the all-time saves leader (40)... Given the Jackie Robinson award in 2017... Tied for the NCAA lead in saves (17) in 2015, an Atlantic-10 and George Washington record... Strung together 18.2 consecutive scoreless innings from the end of 2014 to mid-March of 2015... Named to ABCA All-East Region second team, A-10 Conference first team in 2015 and 2016. Personal: His aunt, Kas Allen, played basketball for George Washington and is in the GW Athletics Hall of Fame.

2.13 18 0 1 25.1 29 13 6 2

League W-L ERA G GS SV IP H R ER HR BB SO OPPAVG Vear Team 2017 Bristol Pirates 0-2 2.13 18 0 1 25.1 29 13 6 2 6 12

2018 West Virginia Power Media Guide

Year

2016

Vear 2017

Year

2017

Team

Braeden Ogle - Pitcher

Height: 6-2 Weight: 199 Bats: L Throws: L Born: 7/30/97 in Palm City, FL
Acquired: 4th round selection in the 2016 draft out of Jensen Beach High School (FL).

Minor Leagues: Ranked as the 29th-best prospect in the Pirates system entering 2018 by MLB.com...

Allowed just one unearned run over his final 10 innings in 2017, striking out 12 batters and holding
them to a .152 average... Had his season cut short when he had knee surgery to repair a torn meniscus.

Personal: Rated the 69th-best prospect in the 2016 draft by Baseball America and 83rd by MLB.com...
Committed to the University of Florida before signing with Pittsburgh...Became the second player
drafted in program history (Taylor Blatch, Minnesota, 2013)... Struck out 59 batters in 35 innings while
boasting a 5-1 record and a 1.40 ERA in nine appearances during his senior year at Jensen Beach High
School (FL)... Dad, Chris, was a defensive tackle and offensive lineman at Clemson in the late 1980's
and early 1990's.

Year	Team	League	W-L	ERA	G	GS	SV	IP	Н	R	ER	HR	BB	SO	OPP AVC
2016	GCL Pirates	GCL	0-2	2.60	8	8	0	27.2	18	11	8	2	11	20	.188
2017	Bristol Pirates	APP	2-3	3.14	10	10	0	43.0	40	17	15	1	16	35	.242
Totals	(2 Seasons)		2-5	2.93	18	18	0	70.2	58	28	23	3	27	55	.222

Jared Oliva - Outfielder

Height: 6-2 Weight: 187 Bats: R Throws: R Born: 11/27/95 in Santa Clarita, CA Acquired: 7th round selection in the 2017 draft out of the University of Arizona Minor Leagues: Recorded a nine-game hitting streak from July 17-29, going 17-44 (.386) over that stretch... Notched four three-hit games last season... Boasted a .322 average with 11 RBI at home. College: Walked on to team... Brought his average from .240 his sophomore year to .321 his junior year to pair with a .385 on-base percentage and 54 RBI in 2017, earning an ABCA All-West Region First Team nod... Led Arizona in RBI in the 2016 CWS, securing All-Tournament Team honors. Personal: Ranked as the 140th-best prospect in the 2017 draft by Baseball America... Hit .325 as a senior at Valencia High School (CA)... His father, David, played in the Red Sox system from 1982-86 after earning NCBA Player of the Year honors in 1982 at Santa Clara... His uncle, Steve, played in the

Braves organization from 1974-78... Brother, Nicholas, played defensive end at New Mexico State.

Year Team League AVG G AB R H 2B 3B HR RBI BB IBB SO SB CS OBP SLG E
2017 West Virginia Black Bears NYPL 2.66 56 222 30 59 10 7 0 17 17 2 57 15 4 .327 .374 1

Totals (1 Season) .266 56 222 30 59 10 7 0 17 17 2 57 15 4 .327 .374 1

Adam Oller - Pitcher

Height: 6-3 Weight: 215 Bats: R Throws: R Born: 10/17/94 in Conroe, TX
Acquired: 20th round selection in the 2016 draft out of Northwestern State (LA) University
Minor Leagues: Held opponents to a .189 average in 2017, fourth-lowest in NYPL... Did not allow ER
over first 12.1 IP... Went 5-2 with a 1.01 road ERA in 2017... Finished July with 1.42 ERA and 11 Ks...
Tabbed as 2017 Mid-Season All-Star... Had career-high 10 Ks on 9/2/17 vs. AUB to earn POTW.
College: Won Southland Conference Pitcher of the Year in 2016 after going 8-1 with a 1.23 ERA over
109 IP... 108.1 IP in 2015 tied for second-most in school history with brother Josh... Named 2014
Southland Conference Freshman of the Year after going 6-2 with a 2.44 ERA in 16 games (13 starts).
Personal: Named Concordia Lutheran's Athlete of the Year and first team All-District, All-State in
senior year... Uncle, Greg Koch, was inducted into the NFL Hall of Fame after 11 years as an offensive
lineman (GB, MIN, MIA)... Interested in becoming a veterinarian after baseball.

Year	Team	League	W-L	ERA	G	GS	SV	IP	Н	R	ER	HR	BB	SO	OPP AVG
2016	Bristol Pirates	APP	2-2	4.45	13	9	2	54.2	63	28	27	7	9	46	.285
2017	West Virginia Black Bears	NYP	5-3	1.59	17	2	1	45.1	30	10	8	1	9	50	.188
Totals	(2 Seasons)		7-5	3.15	30	11	3	100.0	93	38	35	8	18	96	.244

Evan Piechota - Pitcher

Height: 6-0 Weight: 234 Bats: R Throws: R Born: 10/19/93 in Livonia, MI Acquired: Signed as a minor league free agent on July 4, 2016, from independent Utica Unicorns Minor Leagues: Ranked second in the Appalachian League in ERA (2.75) and WHIP (1.10)... Collected a career-high seven strikeouts on August 8 and August 24, 2017, against Danville and Elizabethton, respectively... Did not give up a run during his first 12.2 career innings.

Collece: Won 25 agmes during colleciate career at Madonna University... Tossed four shutouts an

College: Won 25 games during collegiate career at Madonna University... Tossed four shutouts and six complete games in 2015, earning All-Conference Academic, First Team and Scholar Athlete honors along with a Champions of Character team award.

Personal: Hit .360 as a senior with 28 RBI and posted an 8-1 record with a 0.72 ERA and 66 strikeouts... Awarded All-KLAA, District, Region, Collegiate Baseball All-American honors and team MVP in 2011... Played at Comerica Park in the Michigan HS Baseball Coaches' All-Star Game.

Year	Team	League	W-L	ERA	G	GS	SV	IP	Н	R	ER	HR	BB	SO	OPP AVG
2016	GCL/WV Black Bears/Bristol	G/N/A	3-1	2.45	14	0	1	25.2	27	7	7	3	4	19	.273
2017	WV Black Bears/Bristol	NY/AP	1-2	2.90	17	7	1	59.0	60	22	19	5	6	51	.263
Totals	(2 Seasons)		4-3	2.76	31	7	2	84.2	87	29	26	8	10	70	.266

John Pomeroy - Pitcher



player by Perfect Game and just outside top 100 by Baseball America after earning All-League, State and league MVP honors as a senior... Spun a 16-strikeout no-hitter in 2012 playoffs... Also played basketball... Sister, Hannah, played softball at Western Oregon... Enjoys quad riding and video games.

League W-L ERA G GS SV IP H R ER HR BB SO OPPAVG

2016 Bristol Pirates APP 0-2 7.90 14 0 1 13.2 9 14 12 1 19 18 .191
2017 INJURED DID NOT PLAY
Totals (1 Season) 0-2 7.90 14 0 1 13.2 9 14 12 1 19 18 .191

Vear

Team

Brett Pope - Infielder

Height: 6-0 Weight: 176 Bats: L Throws: R Born: 5/28/96 in Statesville, NC Acquired: 22nd round selection in the 2017 draft out of Western Carolina (NC) University Minor Leagues: Hit: 333 against left-handed pitchers versus. 168 against righties... Had a pair of two RBI games in 2017 on July 8 against Batavia and August 23 against State College. College: Made 56 starts at shortstop in 2017 and hit: 342, second-best on the team, while leading team

with 27 multi-hit games, including eight straight from 4/1-4/14... Reached base safely in 18 straight games in 2017... Played with former Power player Garrett Brown in 2016... Named second team All-Conference in 2017 and 2016 NCAA Clemson Regional All-Tournament after going 8-13 (.615). Personal: Garnered conference and Iredell County Player of the Year accolades in 2014... Averaged .393 with 36 RBI in his high school career... Holds the career steals record (56-of-58) and single-season

doubles mark (16) at West Iredell HS... His father, Robbie, played baseball at Catawba College (NC).

Year Team League AVG G AB R H 2B 3B HR RBI BB IBB SO SB CS OBP SLG E

2017 West Virginia Black Bears NYP .205 39 122 13 25 4 0 0 0 10 16 0 21 8 4 .295 .238 11

Totals (1 Season) .205 39 122 13 25 4 0 0 10 16 0 21 8 4 .295

Kevin (Lolo) Sanchez - Outfielder

Height: 5-11 Weight: 168 Bats: R Throws: R Born: 4/23/99 in Santo Domingo, D.R. Acquired: Signed as a non-drafted free agent on 7/2/15

Minor Leagues: Ranked as the Pirates 10th-best prospect according to MLB.com and Baseball America, the latter of which listed Sanchez as a "Breakout Prospect" for 2018... Reached base safely in 26 consecutive games from July 29 to the end of the season, tied for second-longest in the league... Compiled a .297 batting average (11-37) over an eight-game hitting streak from August 4-15, including two of his four home runs... Launched his first career home run on June 30, 2017...

Registered a career-best four hits twice on July 12 and July 24 against GCL Yankees West and the GCL Tigers, respectively... Spent 2016 in the DSL, averaging .235 with 10 RBI over 45 games.

Personal: Was top Pirates international signing in 2015 when he signed on July 2 out of the Dominican

Ike Schlabach - Pitcher

Height: 6-4 Weight: 219 Bats: R Throws: L Born: 12/27/96 in Columbus, OH Acquired: 19th round selection in the 2013 draft out of Timber Creek High School (TX) Minor Leagues: Made 14 starts, including five quality starts, for the Black Bears in 2017 and recorded a career-best 6-4 record and a 2.83 ERA over 70 innings with 49 strikeouts while holding opponents to a .205 batting average, third-best among New York-Penn League arms and first among the starters... Earned a 2017 NYPL Mid-Season All-Star nod... Struck out a career-high six batters on August 9 against Brooklyn... Went 1-6 with a 5.22 ERA in 13 starts for rookie-level Bristol over 60.1 innings... Shifted his secondary pitch in 2016 from a change-up to a slider, picked up fastball velocity and changed his leg kick to become more repeatable... Posted 0-2 record with a 5.40 ERA in GCL in 2015. Personal: Became the first student picked in the MLB draft from Timber Creek High School... Boasted a 5-1 record with a 1.98 ERA during his junior season.

 Year
 Team
 League W-L
 ERA
 G GS SV
 IP H
 R
 ER HR BB
 SO
 OPPAVG

 2016
 Bristol Pirates
 APP
 1-6
 5.22
 13
 13
 0
 60.1
 67
 41
 35
 6
 22
 31
 2.289

 2017
 West Virginia Black Bears
 NYP
 6-4
 2.83
 14
 14
 0
 70.0
 53
 24
 22
 5
 22
 49
 2.05

 Totals
 (3 Seasons)
 7-12
 4.06
 31
 31
 0
 142
 13
 13
 64
 12
 50
 88
 248

Matt Seelinger - Pitcher

Height: 5-10 Weight: 198 Bats: R Throws: R Born: 4/19/95 in Westbury, NY Acquired: 28th round selection in the 2017 draft out of Farmingdale State (NY) College Minor Leagues: Did not allow a run in his first 10 appearances, which spanned 13 innings... Had a 0.55 ERA against righties, only allowing five hits against them in 2017, versus a 3.29 ERA versus left-handed hitters... Struck out a career-high four strikeouts on July 21 and August 2 against State College. College: Became the first baseball player drafted from Farmingdale State College... Went 4-1 with a 1.39 ERA as a senior and struck out 69 batters in 51.2 innings to earn All-Conference First Team honors... Led the conference in strikeouts and BAA (.159), while also topping the team in innings in 2017... Tabbed as the Skyline Conference Pitcher of the Year in 2016 after going 4-1 with a 3.24 ERA over 58.1 innings with 63 strikeouts... Coached by former Pirate Keith Osik (played w/ PIT '96-02). Personal: Dad didn't allow him to pitch from age 13-16, so played SS and OF until junior year of HS.

 Year
 Team
 League W-L ERA G GS SV IP
 H R ER HR BB SO OPPAVG

 2017
 West Virginia Black Bears
 NYPL 0-1 1.80 20 0 4 30.0 17 7 6 1 9 37 .168

Totals (1 Season) 0-1 1.80 20 0 4 30.0 17 7 6 1 9 37 .168

Chris Sharpe - Outfielder

Height: 6-0 Weight: 185 Bats: R Throws: R Born: 6/6/96 in Burlington, MA Acquired: 14th round selection in the 2017 draft out of the University of Massachusetts-Lowell Minor Leagues: Drove in a career-best four runs and smashed his first professional home run on July 23 against Batavia... Collected a career-high three hits on July 4 against Mahoning Valley... Recorded a 12-game hitting streak from August 3-19, stroking a 340 (16-for-47) clip with six RBI and a .926 OPS. College: Posted a .338/.432/.685 slash line with seven homers and 25 RBI in 33 games as a sophomore in 2017, improving upon 2016 average by 110 points...Recorded 20-game on-base streak before suffering injury that sidelined him until after the draft... Became 21st player drafted in program history. Personal: Was the highest River Hawk drafted since Jack Leathersich (2011, fifth round)... Baseball America rated him as the 34th-best prospect in the New England area for the 2017 draft... Hit over .400 in his career at Burlington High School...Also played football.

 Year
 Team
 League
 AVG
 G
 AB
 R
 H
 2B
 3B
 HR
 RB
 IB
 BB
 BB
 CS
 OBP SLG
 F

 2017
 West Virginia Black Bears
 NYPL
 .234
 39
 158
 19
 37
 8
 1
 3
 15
 19
 1
 49
 6
 6
 .330
 .354
 2

Totals (1 Season) 234 39 158 19 37 8 1 3 15 19 1 49 6 6 .330 .354 2

Raul Siri - Infielder

Height: 5-9 Weight: 178 Bats: R Throws: R Born: 10/21/94 in Santiago, D.R. Acquired: Signed as a non-drafted free agent on 7/3/13

Minor Leagues: Recorded his first career grand slam and second career four-RBI game on September 1, 2017, against Auburn... Posted his highest slugging percentage mark at .338 since he played in the DSL in 2014 (.521)... Put together an eight-game hitting streak from August 1-10, 2016, boasting a .429 (12-for-28) clip with eight RBI... Started 2015 with a seven-game hitting streak from June 22-29, batting .370 (10-for-27)... Averaged .387 against left-handed pitchers versus .195 against righties in the GCL... Recorded career-high numbers in his rookie season in the DSL with a .324 average, four home runs and 32 RBI in 2014... Earned a 2014 DSL Mid-Season All-Star nod... Led the league in doubles (25) and extra base hits (34)...Put together an 11-game hitting streak from July 3-15, sporting a .405 (17-for-42) clip... Hit .392 in 34 away games versus .241 at home in 2014.

 Year
 Team
 League
 AVG
 G
 AB
 R
 H
 2B
 3B
 HR RBI
 BB IBB
 SO
 SB
 CS
 OBP SLG
 E

 2016
 Bristol Pirates
 APP
 223
 59
 202
 33
 45
 10
 1
 3
 21
 26
 0
 51
 11
 2
 .313
 .327
 18

 2017
 West Virginia Black Bears
 NYL
 .241
 55
 195
 30
 47
 8
 1
 3
 19
 28
 0
 50
 15
 13
 .345
 .338
 21

 Totals
 (4 Seasons)
 258
 232
 818
 140
 211
 51
 9
 6
 55
 113
 1
 172
 47
 22
 .357
 .386
 69

Beau Sulser - Pitcher

Height: 6-1 Weight: 198 Bats: R Throws: R Born: 5/5/94 in Santa Ysabel, CA Acquired: 10th round selection in the 2017 draft out of Darmouth (NH) College Minor Leagues: Totaled a career-high five strikeouts in two innings on July 6 against Mahoning Valley... Went 2-1 with a 3.75 ERA in nine July contests, striking out 16 batters over 12 innings. College: Finished senior year at Dartmouth with 6-1 record, 1.40 ERA (third-best in nation), 45 IP and 52 Ks, winning the Alfred E. Watson Trophy for top male athlete at Dartmouth... Named 2017 Ivy League Pitcher of the Year... Was second consecutive Darmouth pitcher drafted by Pirates (Michael Danielak, 28th round, 2016)... Posted 4-1 record with 2.82 ERA in 2016... Spun first CG SHO in 2016... Sat out 2015 with an injury... Had career-best 11 Ks vs. Columbia in 2014.

Personal: Led Romana HS to Valley League title as a sophomore and set CIF record by hitting safely in 30 straight games... Romana Pitcher of the Year as a senior... Brother, Cole, was an Indians' 2013 pick.

 Year
 Team
 League W-L ERA G GS SV IP
 H R ER HR BB SO OPPAYO

 2017
 West Virginia Black Bears
 NYPL 2-4 5.31 18 6 1 40.2 54 26 24 4 7 3 33 .309

Totals (1 Season) 2-4 5.31 18 6 1 40.2 54 26 24 4 7 33 .309

Lucas Tancas - Outfielder

Height: 6-2 Weight: 214 Bats: R Throws: R Born: 11/12/93 in San Juan Capistrano, CA Acquired: 26th round selection in the 2017 draft out of Long Beach State Minor Leagues: Swatted. 330 in August with three HRs and 12 RBL... Hit first pro HR on 7/18 against Auburn... Compiled 11-game hitting streak from 8/7-21, going 17-43 (.395)... Hit .312 in 25 home games vs. 245 on the road... Averaged. 319 after All-Star break opposed to a .254 clip prior to break. College: Ended his collegiate career hitting .304 with a team-high nine home runs and 37 RBI, along with nine stolen bases in 2017 at Long Beach State... Was named Player of the Week on April 11, 2017, after going 8-for-12 against UC Riverside... Medically redshirted after breaking his hand during first season at LBS... Averaged team-high .340 with 16 RBI at Irvine Valley College before transferring. Personal: Batted .312 as junior at Capistrano Valley HS with a .450 OBP... Also wrestled and played football in high school... Was recruited by Oregon, Cal State Fullerton and USF as well.

Totals (1 Season) .276 51 199 24 55 9 1 4 19 8 0 38 3 5 .327 .392

Gavin Wallace - Pitcher

Height: 6-5 Weight: 213 Bats: R Throws: R Born: 11/14/95 in Madison, NJ Acquired: 15th round selection in the 2017 draft out of Fairfield (CT) University Minor Leagues: Compiled a 2-0 record while maintaining a 1.14 ERA in August... Ranked 10th in NYPL in ERA... Spun 12 consecutive scoreless IP from 7/21-8/6... Had season-high seven Ks on 9/6. College: Named the 2017 New England Intercollegiate Baseball Association Pitcher of the Year and Fairfield's Male Athlete of the Year... Became the 14th Fairfield player to be selected in the draft and the highest pick since Keefe Cato (second round, 1979)... Went 8-5 with a 3.08 ERA, seven complete games (tied for most in D-I and the most by a Stag in 17 years) and 76 Ks as a junior in 2017.

Personal: Went 4-3 with a 1.70 ERA as a senior at Madison HS... Also played basketball... Brother, Mike, played for the Power in 2017... Cousin, Bobby, was drafted in third round of the 2008 draft by

the Twins... Cousin, Ryan, plays soccer at Siena... Cousin, Caroline, plays soccer at Holy Cross.

Year Team League W-L ERA G GS SV IP H R ER HR BB SO OPPAVG

2017 West Virginia Black Bears NYP 3-2 2.65 15 13 0 68.0 60 26 20 0 5 41 ...229

Totals (1 Season) 3-2 2.65 15 13 0 68.0 60 26 20 0 5 41 .22

Mason Ward - Pitcher

Height: 6-2 Weight: 195 Bats: L Throws: L Born: 7/5/95 in Canton, GA
Acquired: 34th round selection in the 2017 draft out of Kennesaw State (GA) University
Minor Leagues: Held hitters to a .186 batting average in August over 12.2 innings in seven
appearances... Posted a 2.08 ERA in nine home games versus a 5.91 ERA in eight road outings...
Struck out a career-best four batters on August 24 at Elizabethton.
College: Went 4-2 with a career-best 3.26 ERA, 49.2 innings, 40 strikeouts and nine appearances

(eight starts)... Made 18 appearances in 2015, compiling a 3-0 mark with an 8.66 ERA in 17.2 relief innings... Held batters to a .189 average in 10.1 innings during his freshman year.

Personal: After finishing at Kennesaw State in 2017, went to Top Speed and pitched 10 innings, going 2-0 with a 1.80 ERA in the Golden State Collegiate Baseball League before getting drafted... Was one of two Cherokee County (NJ) natives drafted in 2017 (Drew Walters, second round, Atlanta).

 Year
 Team
 League W-L ERA G GS SV IP H R ER HR BB SO OPPAVG

 2017
 Bristol Pirates
 APP 0-1 3.80 17 0 0 23.2 21 12 10 1 7 25 .236

Totals 0-1 3.80 17 0 0 23.2 21 12 10 1 7 25 .236

Blake Weiman - Pitcher

Height: 6-4 Weight: 204 Bats: R Throws: L Born: 11/5/95 in Wheat Ride, CO Acquired: 8th round selection in the 2017 draft out of the University of Kansas Minor Leagues: Pitched 10 scoreless innings to begin his career, striking out 13 batters while holding batters to a .167 average in that span... Notched a 2-0 record with a 3.27 ERA across 11 June innings with 13 strikeouts to one walk while holding batters to a .143 average.

College: Concluded three-year career at Kansas with 11-1 record and 2.38 ERA... Finished 2017 with 5-1 record and 2.80 ERA, leading the Kansas bullpen with 55 strikeouts... Named the Millard G. Jantz KU Academic Newcomer of the Year in 2015.

Personal: Became the 27th Jayhawk drafted in top 10 rounds... Tabbed as 2014 Colorado Pitcher of the Year... Was undefeated as a junior and senior with 10 combined wins... Father, J.D., played football at New Mexico State and Fort Lewis College... Mother, Lynda, played volleyball at Peru State.

League W-L ERA G GS SV IP H R ER HR BB SO OPPAVG

 Year
 Team
 League W-L
 ERA
 G
 GS
 SV
 IP
 H
 R
 ER
 HR
 BB
 SO
 OPP AV

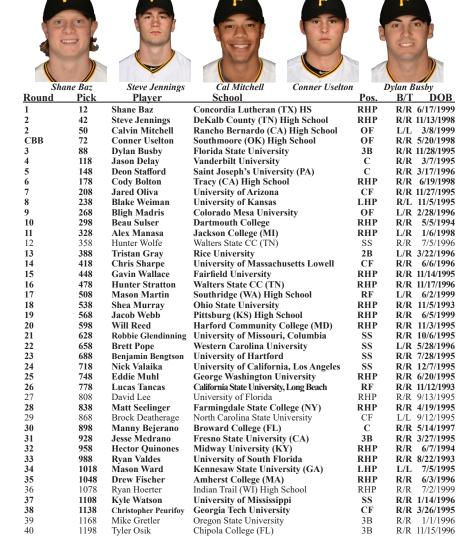
 2017
 West Virginia Black Bears
 NYP
 4-3
 3.78
 21
 0
 1
 33.1
 36
 15
 14
 2
 4
 35
 .273

Totals (1 Season) 4-3 3.78 21 0 1 33.1 36 15 14 2 4 35 .273

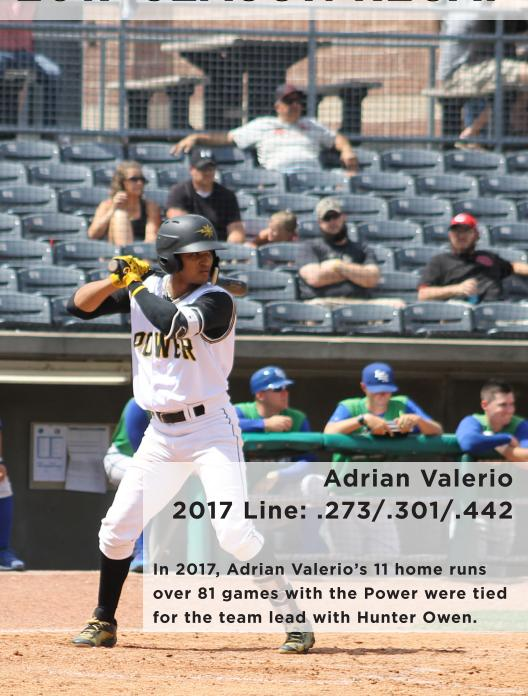
21



Listed below are all of the Pittsburgh Pirates draft pick from the 2017 amateur draft. **Bold** indicates a signed player. This year's MLB Draft will take place June 4-6 and the Pirates are scheduled to have the 10th pick in the first round.



2017 SEASON RECAP



2017 West Virginia Power Season Recap

The West Virginia Power spent the summer of 2017 fighting tooth and nail for a South Atlantic League playoff berth. The 136 game season took nearly every twist and turn that one could possibly think of as it continued the old adage that 'It's not about the destination. It's about the journey.'

The initial Power roster had two top-30 prospects in shortstop Stephen Alemais and pitcher Luis Escobar, with just over half of the 25-man roster familiar with new Power skipper Wyatt Toregas, who was at the helm of the West Virginia Black Bears in 2016.

After Opening Day was rained out, the Power lost seven of their first eight contests, but began climbing back by winning six straight road games against Lexington and Hickory, a stretch highlighted by grand slams from Alexis Bastardo and Carlos Munoz.



Despite an 11-14 April mark, a few Power players shined in the season's first month, including Ty Moore, who tallied hits in his first 11 games and stroked a .377 clip during April, while Trae Arbet led the team with four home runs and hit .303.

The Power finally snatched their first home series win in May by taking two of three from the Crawdads, but Mother Nature reared its ugly head for the rest of the month, cancelling a three-game series in Augusta due to rain or unplayable grounds. It marked the first time in the franchise's history that an entire series was cancelled. The club's 13-11 record in May was boosted by the resurgence of Albert Baur, who reached safely in his first 31 games of the season, a new franchise record.

The Power finished the first half of the season with a 30-36 record and in fifth place in the Northern Division, eight games off the pace, but had four players tabbed as first-half All-Stars: Arbet, Moore, Jordan Jess and Cam Vieaux. On July 15, Escobar represented the Pittsburgh Pirates in the 2017 SiriusXM Futures Game at Marlins Park in Florida. The 21-year-old threw a scoreless inning with one walk during his outing.

While Escobar was shining on a prominent platform, the Power descended in the second half, dropping 9 of 14 games to open July to put themselves 11 games under .500.

However, the Power soon turned things around, especially at Appalachian Power Park, where they ripped off a 13-game home winning streak from July 17 to August 17, matching the franchise record set in 2013.

Their 19-10 August stretch moved the team into a tie for first place. Unfortunately, despite being winners in 22 of their final 34 games, the Power's playoff hopes were dashed in the final game of the regular season when Greensboro defeated Hickory 2-1 to edge out West Virginia by .002 in winning percentage.

West Virginia went 39-31 in the second half of the season and finished the campaign at 69-67. The Power



closed the season with a .256 team batting average, fifth-best in the league. Baur led the Power with a .298 batting average and 65 runs batted in, while Hunter Owen and Adrian Valerio paced the team with 11 home runs apiece. Garrett Brown finished the season with a teamhigh 14 stolen bases.

The Power pitching staff completed the season with a 3.62 ERA, seventh-best in the 14-team league. Eduardo Vera, a reliever-turned-starting pitcher, led the team with a 3.33 earned run average. Escobar ended the season with 168 strikeouts, eclipsing Tyler Glasnow's mark of 164 in 2013. The right-hander also led the club with ten wins.

Off the field, West Virginia players participated in the Pirates Community Commitment Program, spending 372 hours volunteering over the course of the season. Vera was honored with the Pirates Community Commitment Award for most outstanding service on the Power roster after contributing over 30 hours to the Charleston community throughout the year.

2017 West Virginia Power Regular Season Results

Date	Орр.	W/L	Score	Winning Pitcher	Losing Pitcher	Save	Rec	Pos	GB Attn.	Time
4/06	ROM		poned due	e to inclement weathe	er- To be made up as	s a doublehead				
4/07-1	ROM	L	3-0 (7)	Wilson (1-0)	Anderson (0-1)	Kennedy (1)	0-1			1:55
4/07-2	ROM	Ļ	3-2 (7)	Lawlor (1-0)	Eckelman (0-1)		0-2	T-4	2.0 1,001	2:24
4/08 4/09	ROM ROM	L L	8-3	Burrows (1-0)	Nunez (0-1) Prohoroff (0-1)		0-3 0-4	T-4 T-6	3.0 1,752 4.0 1,728	2:49 3:05
4/10	ASH	Ĺ		Kennedy (1-0) Oakley (1-0)	Ratledge (0-1)		0-5	7	4.0 1,720	2:58
4/11	ASH	Ĺ		Hammer (1-0)	Wallace (0-1)		0-6	7	5.0 999	3:13
4/12	ASH	W	8-4	Eckelman (1-0)	Julio (1-1)		1-6	T-6	4.0 1,111	2:45
4/13	@ LEX	L	14-4	Garabito (1-0)	Nunez (0-2)		1-7	T-6	5.0 6,942	2:59
4/14	@ LEX	W	5-1	Escobar (1-0)	Gomez (0-2)		2-7	T-6	4.0 2,862	2:49
4/15	@ LEX	W	3-2	Garcia (1-0)	Sheller (0-1)	Prohoroff (1)	3-7	6	3.5 3,161	2:27
4/16	@ LEX	W	13-5	Anderson (1-1)	Watson (0-2)	Vera (1)	4-7	T-5	3.0 1,612	2:42
4/17 4/18	@ HIC @ HIC	W	19-3 8-3	Marvel (1-0) Cederlind (1-0)	A. Rodriguez (0-2) Evans (0-2)		5-7 6-7	T-4 T-4	2.0 925 2.0 925	3:00 2:48
4/19	@ HIC	W	8-5	Escobar (2-0)	J. Hernandez (0-2)		7-7	T-2	2.0 825	2:54
4/20	LWD	Ĺ		Jess (0-1)	Hibbs (3-0)		7-8	T-4	2.5 1,907	2:45
4/21	LWD	L	1-0 ` ′	Llovera (1-0)	Vera (0-1)		7-9	T-5	3.0 2,111	2:13
4/22	LWD	Post		e to inclement weathe				pril 23	3, 2017	
4/23-1	LWD	L	2-1 (7)	Marvel (1-1)	Fanti (1-1)	Morris (1)	7-10			2:15
4/23-2	LWD	W		Hartleib (1-0)	Paulino (1-1)	0 (0)	8-10	T-5	4.0 987	2:08
4/24 4/25	CSC CSC	L	6-5 3-1	Sosebee (1-1) Lane (4-0)	Eckelman (1-2) Escobar (2-1)	Gomez (3) Mundell (1)	8-11 8-12	6 6	4.5 888 5.0 777	2:54 3:08
4/26	CSC	W	3-1	Frawley (1-0)	Morris (0-1)	Hartlieb (1)	9-12	6	4.5 3.108	2:05
4/27	@ ROM	W	6-1	Anderson (2-1)	Burrows (1-1)	Vera (2)	10-12	5	3.5 1,352	2:27
4/28	@ ROM	L	9-4	Lawlor (2-0)	Marvel (1-2)	()	10-13	6	3.5 2,685	3:06
4/29	@ ROM	L	6-1	Wilson (2-0)	Nunez (0-3)	Caicedo (1)	10-14	6	4.5 4,051	2:42
4/30	@ ROM	W	8-2	Escobar (3-1)	Walker (0-2)		11-14	6	4.5 2,643	2:44
5/02	HIC	L	5-2	J. Hernandez (1-3)	Eckelman (1-3)	Ball (1)	11-15	6	4.5 986	2:26
5/03 5/04	HIC	W	6-4 5-1	Anderson (3-1)	Cody (0-3)	Vera (3)	12-15 13-15	6 6	4.5 799	2:14
5/04	HIC LEX	W	12-6	Marvel (2-2) Cederlind (2-0)	Matuella (0-1) Eckert (0-2)		14-15	5	4.5 1,492 4.0 1.776	2:40 2:54
5/06	LEX	L	9-8	Bramblett (1-0)	Wallace (0-2)	Garvin (1)	14-16	6	5.0 1,770	3:08
5/07	LEX	W	9-3	Vieaux (1-0)	Watson (1-5)	Ou. 1 (1)	15-16	5	4.5 1.501	2:52
5/08	LEX	L	6-3	Davlia (3-0)	Anderson (3-2)	Vines (3)	15-17	6	4.5 1,788	2:45
5/10	@ ASH	L	4-3	Dennis (1-0)	Marvel (2-3)	Lawrence (6)	15-18	6	5.0 1,653	2:36
5/11	@ ASH	W	2-1	Frawley (2-0)	Pint (1-4)	Hartlieb (2)	16-18	T-5	4.5 3,090	2:38
5/12	@ ASH			to rain- Will not be re		0	10.10	_	F 0 0 000	0.44
5/13 5/14	CSC CSC	L W	6-1 10-2	Green (3-3) Vera (1-1)	Escobar (3-2) Rosa (0-1)	Sosebee (1)	16-19 17-19	5 5	5.0 2,222 5.0 1,099	2:41 2:05
5/14	CSC	L	4-1	Perez (1-2)	Hartlieb (1-1)	Mundell (2)	17-20	5	5.0 1,033	2:39
5/16	CSC	W	6-2	Wallace (1-2)	Orozco (1-3)	Prohoroff (2)	18-20	5	5.0 4,925	2:38
5/18	@ COL	L	3-2 (10)	Uceta (2-0)	Jess (0-2)	` '	18-21	5	6.0 4,798	3:11
5/19	@ COL	W	3-1	Vieaux (2-0)	Taylor (0-5)	Hartlieb (3)	19-21	5	6.0 6,569	2:23
5/20	@ COL	W	9-3	Vera (2-1)	Simon (1-2)		20-21	5	5.0 7,007	2:43
5/21 5/22	@ COL	W	6-3	Prohoroff (1-1)	H. Gonzalez (2-3)		21-21	5	4.0 6,222	2:50
5/23	@ AUG @ AUG			to rain- Will not be re to rain- Will not be re						
5/24	@ AUG			to rain- Will not be re						
5/25	HAG			e to rain- To be made		der on May 25,	2017			
5/26-1	HAG	W	2-1 (7)	Escobar (4-2)	Sharp (2-3)	Frawley (1)	22-21	5	3.5 3,941	1:46
5/26-2	HAG	L	5-2 (7)	Howard (2-0)	Nunez (0-4)		22-22	5	4.5 3,941	2:01
5/27	HAG	L	3-1	Simonds (3-0)	Vera (2-2)	Held (1)	22-23	5	5.5 1,976	2:32
5/28 5/29	HAG @CSC	L	7-2 3-2	Bourque (1-3) Vieaux (2-1)	Anderson (3-3) Orozco (2-3)	Mundell (5)	22-24 22-25	5 5	6.5 1,887 6.5 3,754	2:34 2:34
5/30	@CSC	W	4-2	Escobar (5-2)	Keller (3-5)	Hartlieb (4)	23-25	5	6.5 2,760	2:36
5/31	@CSC	W	5-3	Nunez (1-4)	Nelson (0-5)		24-25	5	5.5 5,634	2:18
6/01	@ ROM	L	5-4	Frawley (2-1)	Davidson (1-2)		24-26	5	6.5 2,065	2:35
6/02	@ ROM	W	3-1	Anderson (4-3)	Walker (2-3)	Eckelman (1)	25-26	5	5.5 2,495	2:48
6/03	@ ROM	L	4-3	Wentz (2-3)	Vieaux (2-2)	Kennedy (3)	25-27	5	6.5 4,899	2:16
6/04	@ ROM	W	8-7	Frawley (3-1)	Burrows (3-3)	Wallace (1)	26-27	5	5.5 1,201	3:02
6/06 6/07	DEL DEL	L W	7-5 3-2	Seabrooke (3-4) Nunez (2-4)	Cederlind (2-1) Wells (4-3)	Bray (6) Frawley (2)	26-28 27-28	5 5	6.0 2,010 6.0 1,775	2:59 1:52
6/08	DEL	L	6-2	Humpal (3-4)	Anderson (4-4)	Trawiey (2)	27-29	5	5.5 1,812	2:45
6/09	GBO	Ĺ	7-4 (10)		Hartlieb (1-2)	Keller (7)	27-30	5	6.5 4,001	2:46
6/10	GBO	W	5-3	Eckelman (2-3)	Neumann (0-1)	Frawley (3)	28-30	5	6.5 4,564	2:32
6/11	GBO	L	12-1	Mertz (3-1)	Marvel (2-4)		28-31	5	6.5 1,100	2:45
6/12	GBO	L		Smith (3-0)	Wallace (1-3)	Keller (8)	28-32	5	7.5 2,489	3:16
6/13	@CSC	L	5-3	Espinal (2-1)	Vera (2-3)	Harris (1)	28-33	5	8.0 2,790	2:39
6/14 6/15	@CSC @CSC	L W	5-2 2-0	Perez (2-3) Escobar (6-2)	Vieaux (2-3) Orozco (3-5)	Diehl (1) Hartlieb (5)	28-34 29-34	5 5	7.5 3,787 7.0 4,061	2:52 2:48
6/16	@ KAN	L	8-2	Flores (7-4)	Marvel (2-5)	ai iiiob (0)	29-35	5	8.0 880	2:39
6/17	@ KAN	W	6-1	Eckelman (3-3)	Hickman (0-1)		30-35	5	7.0 1,978	2:52
6/18	@ KAN	L	5-2	Anderson (4-5)	Escorcia (3-3)	Morrison (10)	30-36	5	8.0 615	2:21

2017 West Virginia Power Regular Season Results

Date	Орр.	W/L	Score	Winning Pitcher	Losing Pitcher	Save	Rec	Pos	GB	Attn.	Time
6/22	LEX	W	9-6	Agustin (1-0)	Bender (1-2)	Hartlieb (6)	1-0	T-1	-	1,963	2:55
6/23	LEX			to rain- To be made up		on June 24, 2011					0.07
6/24-1 6/24-2	LEX LEX	L W	9-4 (7) 4-1 (7)	Gomez (4-7) Marvel (3-5)	Cederlind (2-2) Eckert (2-5)	Jess (1)	1-1 2-1	T-3	1.0	4,236	2:27 1:53
6/25	LEX	Ľ	5-2	Davila (6-3)	Nunez (2-5)	Veras (3)	2-2	T-4		1,720	2:18
6/26	@ AUG	L	2-0	Mazza (4-6)	Eckelman (3-4)	Ruotolo (6)	2-3	T-4		1,748	2:25
6/27	@ AUG	L	9-0	Woods (4-6)	Escobar (6-3)	Riggs (2)	2-4	T-5		1,858	2:47
6/28	@ AUG	W	4-0	Wallace (2-3)	Vizcaino (2-1)	Anderson (1)	3-4	T-5		1,791	2:27
6/29 6/30	@ AUG HIC	W L	6-5 (11) 11-8	Eckelman (4-4)	Santos (0-2) Eusebio (0-1)	Fontenot (4)	4-4 4-5	T-3 T-4	3.0 4.0	2,991 3,001	3:41 3:17
7/01	HIC	W	11-2	Dignacco (2-0) Nunez (3-5)	Matuella (0-5)	i ontenot (4)	5-5	3		2,039	3:03
7/02	HIC	W	10-3	Vera (3-3)	Mendez (4-5)		6-5	T-3	2.0	1,119	2:39
7/03	HIC	L	5-2	Cody (4-6)	Escobar (6-4)	Fontenot (5)	6-6	T-4	3.0	6,186	3:01
7/04	@ LEX	L	9-5	Tatum (2-0)	Potter (0-1)		6-7	T-4	4.0	7,313	2:49
7/05 7/06	@ LEX	L	8-5	Vines (8-4) to rain- To be made up	Marvel (3-6)	on 7/21	6-8	5	4.5	2,245	2:44
7/07	@ LEX @ ROM	W	3-2 (15)	Potter (1-1)	Lewis (0-1)	011 7/31	7-8	5	3.5	2,038	4:13
7/08	@ ROM	Ľ	2-0	Wilson (6-4)	Vera (3-4)		7-9	5	4.0	3,085	1:55
7/09	@ ROM	L	6-1	Rangel (1-2)	Cederlind (2-3)		7-10	6	3.5	1,466	2:31
7/10	@ ROM	W	11-3	Marvel (4-6)	Walker (3-9)		8-10	5	3.5	1,262	2:52
7/12	AUG	L	2-0	Eillison (4-1)	Escobar (6-5)	Ruotolo (9)	8-11	6		1,548	2:46
7/13 7/14	AUG AUG	L W	6-4 7-6	Adon (2-8) Agustin (2-0)	Nunez (3-6) Riggs (1-4)	Ruotolo (10)	8-12 9-12	6 6	3.5	1,855 3,200	3:18 3:09
7/15	GBO	L	5-3	King (8-5)	Wallace (2-4)	Smith (4)	9-13	6	3.5	2,852	2:51
7/16	GBO	Ĺ	7-3	Beggs (8-5)	Marvel (4-7)	Bautista (1)	9-14	7		1,285	2:52
7/17	GBO	W	4-0	Escobar (7-5)	Lee (4-10)	Eusebio (1)	10-14	6	3.5	2,424	2:36
7/19	@ KAN	W	7-4 (11)	Anderson (5-5)	Dopico (2-3)	Prohoroff (3)	11-14	T-5	3.0	375	3:35
7/20 7/21	@ KAN	W L	6-5 5-4	Mazzoccoli (1-0)	Escorcia (4-4)	Eusebio (2)	12-14 12-15	5 5	2.0	761 459	3:14 2:54
7/22	@ KAN LEX	W	16-2	VanVossen (4-1) Marvel (5-7)	Jess (0-3) Gomez (4-9)	Foster (5)	13-15	5		1,865	2:57
7/23	LEX	W	7-1	Escobar (8-5)	Davila (6-6)		14-15	4	3.0	666	2:29
7/24	LEX	W	8-7 (11)	Anderson (6-5)	Tatum (3-2)		15-15	4	3.0	2,113	3:48
7/25	LEX	W	7-3	Vera (4-4)	Davis (5-4)		16-15	4	3.0	2,874	2:45
7/27 7/28	@ HAG @ HAG	L	6-3	Bourque (5-5)	Wallace (2-5)	an 7/20	16-16	4	3.0	1,761	2:51
7/29-1	@ HAG	L L	3-0	to rain- To be made up Davis (2-3)	Marvel (5-8)	011 1/29	16-17				1:54
7/29-2	@ HAG	w	4-1	Anderson (7-5)	Sharp (5-9)	Jess (2)	17-17	5	3.5	1,890	1:48
7/30	@ HAG	L	2-1	Fuentes (4-3)	Mazzoccoli (1-1)	` '	17-18	5		1,046	2:53
7/31-1	@ LEX	L	5-2 (7)	A. Hernandez (1-1)	Vera (4-5)		17-19				1:53
7/31-2	@ LEX	L	2-1 (7)	Jess (0-4)	Silva (1-0)	0 (0)	17-20	5		2,323	1:58
8/01 8/02	@ LEX @ LEX	L W	2-1 11-8	Bender (4-3) Meyer (1-0)	Wallace (2-6) Watson (1-7)	Camp (2)	17-21 18-21	5 T-5	5.0 4.0	3,237 1,517	2:17 2:52
8/03	DEL	W	5-4	Marvel (6-8)	Peluffo (6-5)	Eusebio (3)	19-21	T-5		2,121	2:45
8/04	DEL	W	5-2	Anderson (8-5)	Wells (9-5)	(*)	20-21	5		2,039	2:13
8/05	DEL	W	6-3	Escobar (9-5)	Humpal (6-10)	Mazzoccoli (1)		4		3,002	2:23
8/06	DEL	W	6-2	Vera (5-5)	Muckenhirn (4-9)	Assessation (4)	22-21	4	2.0	905	2:16
8/07 8/08	LWD LWD	W	8-2 2-1	Wallace (3-6) Prohoroff (2-1)	Requena (9-4) Brown (2-2)	Augustin (1)	23-21 24-21	4 T-2	1.0	1,234 1,737	2:16 2:34
8/09	LWD	W	8-5	Nunez (4-6)	Llovera (1-2)	German (1)	25-21	2	1.0	899	2:58
8/10	@ HAG	L	3-1	Davis (3-4)	Escobar (9-6)	Howard (4)	25-22	2	2.0	1,438	2:30
8/11	@ HAG	L	7-0	DeRosier (2-2)	Vera (5-6)		25-23	2	3.0	1,603	2:46
8/12	@ HAG			to rain- To be made up			00.00			000	0.40
8/13-1 8/13-2	@ HAG @ HAG	W	5-2 (7) 5-3 (7)	Wallace (4-6) Meyer (2-0)	Bourque (5-7) Braymer (1-1)	Prohoroff (4)	26-23 27-23	T-3	3.0	962 962	2:18 1:59
8/15	LEX	W	3-2	Agustin (3-0)	Tatum (3-4)		28-23		3.0	888	2:33
8/16	LEX	L	9-3	Eckert (5-8)	Escobar (9-7)		28-24	3	3.0	777	2:46
8/17	LEX	L	9-0	Davila (8-6)	Vera (5-7)	Watson (1)	28-25	4		1,112	2:30
8/18	@ GRV	W	10-8	Eckelman (5-4)	J. Diaz (5-5)	Eusebio (4)	29-25	4	3.0	5,397	3:33
8/19 8/20	@ GRV @ GRV	W L	7-4 7-1	Meyer (3-0) H. Requena (9-3)	Mata (3-6) Nunez (4-7)		30-25 30-26	T-3 T-3	2.0	5,498 5,424	3:04 2:42
8/21	@ GRV	Ĺ	8-7	H. Smith (1-0)	Prohoroff (2-2)			T-3	3.0	6,636	3:17
8/22	CSC			to rain- To be made up		on 8/23				-,	
8/23-1	CSC	W	7-0	Vera (6-7)	Vargas (1-3)		31-27			1,213	1:42
8/23-2	CSC	L	3-0	Morris (5-2)	Eckelman (5-5)	Wivinis (1)	31-28	3		1,213	1:55
8/24 8/25	CSC HAG	W	2-1 5-4	Mazzoccoli (2-1) Eusebio (1-1)	Sosebee (2-3) Morse (0-3)		32-28 33-28	3 3		1,851 2,556	2:27 3:17
8/26	HAG	Ľ	13-2	Ramirez (1-2)	Nunez (4-8)		33-29	3		6,638	3:08
8/27	HAG	W	2-1	Mazzoccoli (3-1)	Hayward (4-2)		34-29	3		2,126	2:46
8/29	@ LWD			to rain- To be made up	as a doubleheader	on 8/30					
8/30-1	@ LWD	W	3-2 (7)	Vera (7-7)	Carrasco (1-3)		35-29	т.		F 400	1:34
8/30-2 8/31	@ LWD @ LWD	W L	2-0 (7) 3-2	Wallace (5-6) Llovera (2-4)	Falter (8-7) Meyer (3-1)	Hibbs (19)	36-29 36-30		-	5,423 8,837	1:52 2:44
9/01	@ DEL	W	3-2 4-3	Nunez (5-8)	Dietz (3-10)	Eusebio (5)	37-30	1		3,210	2:44
9/02	@ DEL	W	6-0 (5)	Escobar (10-7)	MacNabb (0-1)	(0)	38-30	1		1,956	1:58
9/03	@ DEL	L	3-1	Dube (2-2)	Eckelman (5-6)	Bray (18)	38-31		-	2,947	2:22
9/04	@ DEL	W	3-2	Vera (8-7)	Harvey (0-1)	Eusebio (6)	39-31	T-1	-	3,329	2:22

2017 West Virginia Power Statistics

D	~
Ratting	Statistics
Daume	Statistics

BATTERS	AVG	G	AB	R	Н	2B	3B	HR	RBI	BB	SO	SB	CS	OBP	SLG	OPS	E
Alemais, Stephen	.223	29	121	14	27	6	2	3	12	5	32	5	3	.266	.380	.646	5
Arbet, Trae	.232	88	323	44	75	17	4	9	50	13	93	3	3	.287	.393	.680	12
Bastardo, Alexis	.253	49	166	16	42	6	1	3	19	9	34	11	2	.298	.355	.653	2
*Baur, Albert	.298	106	392	56	117	31	0	8	65	41	84	0	0	.367	.439	.805	5
*Brown, Garrett	.275	58	193	27	53	5	2	1	20	9	38	15	4	.314	.337	.651	4
*Cruz, Oneil	.218	16	55	9	12	2	1	2	8	8	22	0	0	.317	.400	.717	8
*Eagan, Clark	.261	119	436	62	114	21	5	8	59	28	58	5	8	.317	.388	.704	2
Fernandez, Victor	.228	52	158	22	36	4	4	1	10	10	35	8	3	.285	.323	.608	2
Gibbs, Brent	.229	40	144	15	33	7	0	3	11	6	49	0	0	.282	.340	.622	2
Gonzalez, Yoel	.248	30	105	13	26	6	0	5	19	4	30	0	0	.282	.448	.729	7
Harvey, Chris	.208	15	53	4	11	3	1	0	5	4	25	0	0	.276	.302	.578	1
Hernandez, Raul	.188	5	16	0	3	0	0	0	1	1	3	0	0	.235	.188	.423	0
King, Nick	.167	13	42	1	7	2	0	0	3	2	14	0	0	.239	.214	.453	1
Mahala, Kevin	.230	98	317	37	73	11	1	4	27	35	94	3	2	.311	.309	.620	11
*Moore, Ty	.266	61	229	27	61	15	0	2	32	26	48	4	2	.350	.358	.708	2
*Munoz, Carlos	.275	100	349	46	96	23	1	5	49	54	41	0	2	.386	.390	.776	1
*Nagle, Ryan	.272	51	169	23	46	7	0	3	17	10	34	0	0	.315	.367	.682	0
Owen, Hunter	.292	83	291	49	85	21	4	11	45	24	68	3	2	.388	.505	.893	16
Pabst, Arden	.242	67	231	24	56	12	0	4	24	18	50	0	1	.299	.346	.646	6
Ratledge, Logan	.234	28	107	19	25	5	0	3	12	15	19	4	4	.328	.364	.692	2
*Rosario, Henrry	.268	12	41	4	11	1	0	2	7	1	10	1	0	.286	.439	.725	0
Santos, Sandy	.181	40	116	16	21	4	0	4	10	17	55	7	4	.301	.319	.620	2
Valerio, Adrian	.273	81	326	55	89	18	2	11	34	11	63	8	7	.301	.442	.743	13
Walker, Andrew	.274	26	84	9	23	1	0	0	7	8	25	2	1	.344	.286	.630	6
Team Total	.256	136	4464	592	1142	228	28	92	546	359	1024	79	48	.323	.381	.704	128

KEY: * - Left-handed Hitter # - Switch Hitter

Pitching Statistics

				1 10	VIII.	5		ulib	LICS									
PITCHERS	W-L	ERA	G	GS	CG	SHO	SV	SVO	IP	H	R	ER	HR	BB	SO	WP	DP	AVG
*Agustin, Ronny	3-0	3.06	20	0	0	0	1	2	35.1	21	15	12	1	17	52	5	3	.174
Anderson, Matt	8-5	3.10	25	11	0	0	1	2	81.1	58	34	28	7	35	90	9	5	.198
Bastardo, Alexis	0-0	21.60	1	0	0	0	0	0	1.2	4	4	4	2	1	0	0	0	.444
Cederlind, Blake	2-3	7.76	25	7	0	0	0	2	58.0	67	54	50	9	34	55	12	3	.289
Eckelman, Matt	5-6	4.63	37	3	0	0	1	3	72.0	72	40	37	7	26	63	3	5	.260
Escobar, Luis	10-7	3.83	26	25	1	1	0	0	131.2	97	60	56	9	60	168	25	7	.200
Eusebio, Julio	1-1	1.00	19	0	0	0	6	8	27.0	16	7	3	0	13	34	7	1	.167
Frawley, Matt	3-1	1.62	19	0	0	0	3	5	33.1	21	7	6	1	4	32	1	2	.184
*Garcia, Hector	1-0	1.93	5	0	0	0	0	0	9.1	9	3	2	0	1	11	0	1	.257
German, Angel	0-0	1.80	9	0	0	0	1	1	10.0	9	2	2	0	8	9	2	0	.237
Hartlieb, Geoff	1-2	0.83	20	0	0	0	6	6	32.2	22	7	3	1	6	26	0	5	.191
*Jess, Jordan	0-4	2.92	30	0	0	0	2	5	49.1	45	23	16	4	11	59	2	2	.242
Kemp, Shane	0-0	6.75	2	0	0	0	0	0	5.1	5	5	4	1	3	4	0	0	.294
Marvel, James	6-8	3.99	20	20	0	0	0	0	94.2	92	52	42	10	29	75	5	5	.254
Mazzoccoli, Pasquale	3-1	1.75	14	0	0	0	1	1	25.2	12	6	5	1	7	22	2	2	.143
Meyer, Stephan	3-1	2.84	6	6	1	1	0	0	38.0	31	14	12	2	16	26	2	6	.231
*Nunez, Oddy	5-8	3.71	25	24	0	0	0	0	114.0	102	55	47	9	32	94	10	6	.239
Potter, Andrew	1-1	5.87	6	0	0	0	0	0	7.2	5	7	5	1	7	5	0	1	.179
Prohoroff, Dylan	2-2	4.76	40	0	0	0	4	6	58.2	57	35	31	5	25	65	3	5	.257
Ratledge, Logan	0-1	36.00	1	0	0	0	0	0	1.0	3	4	4	0	2	1	0	0	.500
Vera, Eduardo	8-7	3.33	27	19	3	1	3	3	132.1	133	54	49	13	14	109	4	8	.258
*Vieaux, Cam	2-3	2.73	11	11	0	0	0	0	62.2	61	20	19	1	13	33	1	8	.272
Wallace, Mike	5-6	3.47	26	10	1	0	1	1	98.2	89	46	38	9	27	77	4	7	.241
Team Total	69-67	3.62	136	136	6	6	30	45	1180.1	1031	554	475	93	391	1110	97	82	.235

KEY: * - Left-handed Pitcher

2017 West Virginia Power Mid-Season All-Stars

*INF Trae Arbet LHP Jordan Jess *OF Ty Moore LHP Cam Vieaux



*Starter

TEAM HISTORY



Austin Meadows 2014 WV Power Alumnus

In 2014, Austin Meadows boasted a .322 average over 38 games in Charleston while mashing three homers and 15 RBI. The 2013 first round pick was named a 2015 and 2016 Organizational All-Star and finished 2017 with AAA Indianapolis.

Aalbers, Brady- 1998 Abbott, David- 2001 Abrell, Tom- 1987 Abreu, Francisco- 1987 Acevedo, Jose- 1997-98 Acey, Jeremy- 2004 Affeldt, Jeremy- 1999 Aguero, Ramon- 2009 Aguilar, Omar- 2007 Agustin, Ronny- 2017 Agrazal, Dario-2016 Akers, Chad - 1994 Alemais, Stephen- 2016-17 Allen, Cedric - 1995 Allen, Larry- 1987 Allen, Marlon- 1995 Allie, Stetson- 2012-13 Alonso, John-2007-08 Alou, Felipe- 1999 Altman, Gene- 1997 Alvarado, Gabriel- 2009-10 Alvarez, Henry- 2000 Amato, Gary- 2009 Amedee, Jess- 2016 Ammons, Cary- 1999 Anderson, Calvin- 2009 Anderson, Tanner- 2016 Anderson, Matt- 2017 Andrade, Herberto- 1989 Angel, Jason - 1993 Anundsen, Evan- 2008 Aponte, Francisco- 2012-14 Arbet, Trae - 2017 Arias, Alex-1988 Arias, Amador- 1992 Arland, Mark- 1990-91 Arminio, Sam- 1997 Arnold, Eric- 2003-04 Arribas, Daniel- 2016 Ashton, Jeff- 1993 Atchley, Justin- 1996 Audain, Miguel- 1987 Averette, Robert- 1997-98 Avila, Eric- 2011-12

B

Baca, Marc- 2010
Baderdeen, Kevin- 1998
Baerlocher, Ryan- 2000
Bailey, Ben - 1996
Baker, Aaron - 2010
Baker, Jacob- 2000
Baker, Joshua- 2005
Baker, Nathan- 2010

Ayala, Bobby- 1990

Ayres, Yancy- 1999

Balentine, Bryant- 1992 Balthazar, Doyle- 1987 Bankston, Maurice- 2009-10 Baranowski, Brannon- 2000 Barba, Ryan- 2006 Barnes, Barrett- 2013-14 Barnes, Justin- 2005 Baron, Casey- 2007 Barrios, Yhonathan- 2014 Bass, Brian- 2000 Bastardo, Alexis - 2017 Bates, Dallas- 2005 Baur, Albert - 2017 Bauer, Peter- 2001 Bautista, Francisco- 1999 Baxter, Dave- 1990 Beckman, Ryan- 2011 Bell, Lenny- 1988 Bell, Mike-2006 Bell, Josh- 2012-13 Benedict, Matt- 2012 Benitez, Luis- 1989 Benscko, Justin-2011 Beresford, Simon- 2005 Bernal, Hector- 2006 Bernhardt, Cesar- 1987 Berry, Mark- 1990 Bess, Johnny - 1993 Biela, Butch- 2009 Black, Victor-2010-11 Blevins, Clay- 2005 Boggs, Robert- 1997 Bomback, Danny- 2009 Borcherding, Mark- 1990 Borden, Buddy- 2014 Borders, Todd- 1988-89 Bormann, John- 2016 Bouchie, Andy- 2007 Bowman, Michael- 2008 Braddock, Zach- 2007-08 Brady, Joshua- 2005 Bragga, Matt - 1995 Bramhall, Bobby- 2007 Brantley, Michael- 2006-07 Braun, Ryan- 2005 Braxton, Glen- 1987 Breedlove, Lance- 2013 Brewer, Brent- 2007-08 Brewer, Clint- 1998 Brewer, Colten- 2015 Brito, Jesus-2010 Brito, Juan- 1999 Broach, Donald- 1997 Brolsma, Owen- 2009 Brothers, John - 1993 Brown, Garrett - 2017 Brown, Ray - 1995

Brubaker, JT- 2016
Brunelle, Rod- 1987
Brunson, Will - 1993
Bryant, Adam - 1996
Bryson, Rob- 2008
Bukvich, Ryan- 2000
Burch, Matt- 1999
Burgos, John - 1994
Burnette, Jake- 2013-16
Burns, Daren- 1989
Burress, Andy- 1997
Bustamante, Rafael- 1990-91

<u>C</u>

Cabrera, Ramon- 2010 Caceres, Wilmy- 1998 Caddell, Carl-1998 Cakora, Matt- 1988-89 Cain, Colton- 2011 Cain, Lorenzo- 2006 Calderon, Henry- 1999 Callahan, Damon - 1995-96 Callas, Pete- 1987 Campbell, Wylie- 1997 Campos, Frank- 1988-89 Canan, Dick- 1988 Canizal, Kiki-2004 Cardwell, Brian- 2001 Carle, Shane- 2014 Carlsen, Bob- 1992 Carlyle, Buddy- 1997 Carmona, William - 1994 Carr, Terence- 1990 Caruthers, Clay - 1995 Carvajal, Jhonny – 1994-95 Carvajal, Jodaneli- 2012 Castro, Orlando- 2011-13 Caufield, Chuck- 2007 Cavazzoni, Kenneth- 1992 Cecil, Tim- 1990 Cederlind, Blake- 2017 Chadwick, John-2002 Chambers, Evan- 2010 Chapman, Stephen- 2006-07 Chourio, Adenson- 2009-10 Chourio, Junior- 2003 Clay, Mike- 2000 Claybrook, Steve- 1996-97 Cline, Matt- 2008 Coa, Jesus-2000 Cody, Chris- 2008 Cogan, Tony- 2000 Cohoon, Don- 1987-1988 Cole, Marvin- 1989 Coleman, Dewayne- 1988 Coley, Austin- 2015

Collins, Danny- 2014

Comolli, Mark - 2001-03 Concepcion, Dave - 1996 Conner, Decomba – 1995 Connors, Chad - 1994 Cooper, Jordan- 2012 Copley, Travis- 1998 Cordero, Julian- 2006 Cordova, Ben- 2000 Core, Danny- 2004 Corey, Mark- 1997 Cormier, Richard- 2005 Corporan, Carlos- 2005 Corredor, Nestor- 2005-06 Corrente, David - 2003 Cosby, Rob- 2001-02 Costello, Ryan - 2003 Courtright, John- 1992 Cox, Darron- 1990-91 Cox, Tyler- 2009 Cradle, Cobi - 1993-94 Craig, Dale- 1989 Creasy, Jason- 2013 Crespo, Manny- 2001 Crew, Ryan- 2006 Crowell, Jim- 1998 Crowell, Kurt- 2008 Crumlich, D.J.- 2013 Cruz, Oneil - 2017 Cuevas, Johnny- 1987 Culberson, Calvain- 1990-91 Cumpton, Brandon-2011 Cunningham, Jarek- 2010 Curry, Matt- 2011 Curry, Mike- 1999 Cushman, Dwayne - 1996

D'Alessandro, Sal- 1987 D'Arnaud, Chase- 2009 Dalton, Matt- 2004 Danner, Andy- 1997-98 Davenport, Ron- 2001 Davis, Braz-1988 Davis, James - 1996 Davis, Lance - 1996 Davis, Marcus- 2009 Davis, Morrin- 2004 Debruhl, Randy - 1994 Decarlo, Derek- 2005 Decker, Kevin-2011 De La Rosa, Anderson-2007-08 Fermaint, Charlie-2005, 2007 George, Jordan-2016 De Leon, Emmanuel- 2012 Delfino, Lee- 2001-02 Delgado, Joseph- 1999 De Los Santos, Rafael- 2009 Diaz, Chris- 2013-14 Diaz, Elias- 2011-12

Diaz, Francisco- 2012-15 Diaz, Robinson-2004 DiBartolomeo, Steve- 1989 Dickert, Reed- 2008 Dickson, Cody- 2014 DiPace, Dan- 1999 Dismuke, Jamie- 1992 Dodson, Zack- 2011-12 Donnelly, Brendan - 1995 Dorsch, Eric- 2015 Doss, Jason- 1989 Doty, Sean- 1990-92 Douglass, Ryan- 1999-00 Doyle, Tom - 1995 Dragicevich, Scott - 2003 Duenas, Tony- 1988 Duff, Scott- 1990-91 Duke, Mitch - 1994 Duncan, Enrique- 1991 Durazo, Ernie- 2002 DuRupau, Montana- 2015

Eagan, Clark - 2017 Eckelman, Matt- 2017 Eddie, Steve- 1994-95 Eddings, Jay- 1988-89 Eggleston, Darren- 1988 Emsley-Pai, Kawika-2011, 2013-15 Ennis, Justin-2010-12 Erhardt, Herb- 1991 Erickson, Casey- 2009 Erickson, Jason- 2010 Esarey, Brad-2002-04 Escobar, Alcides- 2005 Escobar, Elvis- 2014-15 Escobar, Luis-2017 Espinal, Edwin- 2014 Espinal, Sergio- 1988 Etheridge, Roger - 1993-94 Etheridge, Wes- 2008 Etler, Todd- 1994 Eusebio, Julio- 2016-17

Farrell, Jeremy- 2009 Farris, Eric- 2008 Felix, Hersy- 1999 Ferguson, Shawn- 2006-07 Fernandez, Victor - 2017 Ferry, Michael- 1991 Festa, Tony- 2005-06 Field, Nate-2000 Filotei, Bobby- 1992 Filliben, Tyler- 2015-16

Flores, Neomar- 2002 Fonseca, David- 2008 Foster, Zachary- 2010-11 Ford, Darren- 2006-07 Ford, Matt- 2001 Forgione, Erik- 2015 Fortunato, Raul- 2013 Fox, Chad - 1993 Franco, Matt- 1989 Franklin, Joel - 1995 Franklin, Micah - 1993 Fransoso, Michael - 2014 Frawley, Matt- 2016-17 Frederickson, Evan- 2008 Freeman, Wesley- 2010-12 Freitas, Jeremy- 1999-00 Frerichs, Corey- 2008 Frye, Dan- 1992-93 Fryer, Eric- 2008 Fuesser, Zac- 2011-12 Fuller, Brendan- 2002-03 Fuller, Jon- 1990 Fuselier, Alex-2012 Fussell, Denny - 1995

Gallardo, Yovani- 2005 Galloway, Mike- 2004 Gamache, Dan- 2012 Gamel, Mat- 2005-06 Gann, Stephen- 1994-95 Garcia, Eddy- 1996-97 Garcia, Edward- 2009 Garcia, Fermin- 1992-93 Garcia, Hector- 2017 Garcia, Jose- 2008 Garcia, Raul- 2000 Garcia, Rene- 1987 Garcia, Sandro- 1998 Garcia, Willy- 2012 Garcia, Yeudy- 2015 Gardner, Jimmie- 1987 Gardner, John- 1988-89 Gardner, Nathan- 1998 Garrett, Scott- 1997-98 Garrison, Steve- 2006 Gassner, Dave- 2001 Gast, John- 1991 Gatewood, Henry- 1988 Gehrke, Jay- 2000 German, Angel- 2017 Gettis, Byron- 1999-00 Gibralter, Steve- 1991 Gibbs, Brent - 2017 Gilfillan, Jason- 1999-00 Gill, Chris- 1990-91, 1993

Gillum, K.C.- 1990,1992 Gindl, Caleb- 2008 Giron, Emiliano- 1995-96 Giron, Roberto - 1997 Glasnow, Tyler- 2013 Glen, Willie-2001 Gobble, Jimmy - 2000 Godwin, Tyrell- 2002 Gomez, Henry- 1988 Gomez, Pat- 1988 Gonzalez, Bengie-2009-10 Gonzalez, Edwin - 1999 Gonzalez, Elevys- 2010 Gonzalez, Felipe- 2014 Gonzalez, Julian - 2000 Gonzalez, Ricky - 1993-94 Gonzalez, Yoel - 2017 Goodhart, Steve - 1996-97 Goodwin, David E.- 1989 Goodwin, David M.- 1999 Gordon, Keith- 1991 Gourley, Walker- 2013 Gower, Tim - 1997 Gracesqui, Frank- 2001 Graham, Derrick- 1992 Green, Taylor- 2007 Grimes, Lee- 1988 Grossman, Robbie- 2009 Grovatt, Dan- 2011 Grovom, Carl- 1987 Gsellman, Bob - 1987 Gutierrez, Said- 2001 Guzman, Alexis- 2001 Guerrero, Junior - 1999 Gushue, Taylor- 2015 Guthrie, David - 1997 Guzman, Juan - 2000

Hafner, Ryan-2012-13 Hagan, Danny - 1994 Hammargren, Roy- 1991-92 Hammond, Gregory- 1991-92 Hammond, Steve- 2005 Hampton, Mike - 1995-96 Hand, Donovan- 2007 Hanson, Alen-2012 Hanson, David - 2003 Haring, Brett - 1998 Harlan, Thomas-2013 Harper, Jeremy- 2004 Harper, Jesse- 2002 Harrison, Mike- 1992 Hart, Corey - 1999 Hartlieb, Geoff- 2017 Harvell, Pete – 1994-95 Harvey, Chris - 2017

Harvey, Gregory- 1992 Hassey, Brad - 2003 Haydel, Lee- 2008 Hayes, Ke'Bryan- 2016 Haynes, Kyle- 2013 Hearn, Taylor-2016 Hebel, Jon - 1994 Hecker, Steve- 2002 Helton, Bret- 2016 Hendrix, Jim- 1987 Heredia, Luis-2013-14 Herider, Jeremy - 1995 Hernandez, Jose-2010 Hernandez, Ramon-1992 Hernandez, Raul- 2016-17 Herrera, Dilson-2013 Hightower, Scooter- 2016 Hill, Logan- 2016 Hinkle, Brad- 2009 Hinsz, Gage- 2016 Hinton, Robert- 2005 Hirsch, Henry- 2014 Hoffman, Trevor- 1990 Holliday, Hugh - 1997 Hollis, Jackson- 1990 Holden, Brandon- 2010 Holmberg, Kenny- 2006-07 Holmes, Clav- 2013 Hook, Chris- 1990-1991 Hopper, Norris - 1999-00 Horne, Brian - 1996 Houin, Scott- 2008 Houston, Rvan – 2002-03 Howard, Justin- 2011 Hrusovsky, John- 1992 Huber, Erik- 2009 Hughston, Casey- 2016

Ingram, Darron - 1996 Inman, Will- 2006 Iribarren, Hernan- 2005 Irvine, Pat- 2010 Irwin, Phillip- 2010 Isenberg, Kurt- 2004

Jackson, Danny- 1990 Jackson, Jeremy - 1999 Jagoditsh, David- 2013 James, Justin- 2004 Jarvis, Kevin-1992 Jefferson, Mike-2012 Jeffress, Jeremy-2007 Jenkins, Demetrish - 1993, 1995 Landecker, Adam- 2014 Jensen, John-1988 Jesperson, Bob- 1991-94

Jess, Jordan - 2017 Jimenez, Rich- 2001-02 Joe, Connor-2015 Johnson, Brian - 2000 Johnson, Dave- 2005 Johnson, Jeremiah- 2002 Johnston, Clint- 2003-04 Jones, Eugene- 1990,1992 Jones, JaCoby-2014 Jones, Kevin- 1990 Jose, Elio-1988 Jova, Maikel – 2001-03

Kaanoi, Kahi - 2000 Karch, Eric- 2016 Katin, Brendan- 2005 Keenan, Brad – 1993-94 Keene, Kurt- 2001 Keller, Jeremy - 1997 Keller, Mitch- 2016 Kelley, Christian- 2016 Kelly, Ryan- 2009-10 Kemp, Shane - 2017 Kendall, Phil- 1992 Kendall, Will- 2014 Keselica, Sean- 2016 Kilcrease, Nathan- 2012 Kilcrease, Robbie- 2012 King, Doug- 1990-91 King, J.T. - 2007 King, Nick - 2017 Kingham, Nick- 2012 Klamm, Ted - 1994 Kloosterman, Gregory- 2005 Knapp, John- 1987 Knicely, Jeremy- 2003 Knotts, Alan- 2009 Koppe, Clint – 1995, 1997 Kopriva, Dan - 1993 Kramer, Ken- 2015 Kratz, Erik - 2003 Kretzschmar, Matt- 2006-07 Krol, Noah- 2009 Kuchno, John- 2013 Kummerfeldt, Jason - 1993 Kurtz-Nicholl, Jesse - 2000

Labarca, Argenis - 1994 Ladell, Cleveland- 1992 Lakind, Jared- 2014-2015 Lamar, Johnny - 1994 Lambertus, Pedro- 2008 Langford, Richard- 1992-93 Lapka, Rick - 1996

Lapoint, Tony- 1987 LaPorta, Matt- 2007 Larkin, Stephen – 1996-97 LaRue, Jason – 1996-97 Larue, Shaun - 1996 Lashmet, Chris- 2012 Latimore, Quincy- 2009 Laureano, Melkin- 2009-10 Laureano, Wilfrido 2006 Lawler, Patrick- 2007 Leach, Brian- 2009 League, Brandon- 2003 LeBlanc, Eric - 1996-97 Leday, A.J. - 1996 Lee, Wayne - 1999 Lefave, Andrew- 2007 Leffler, Tyler - 2017 Leonard, Mathew- 1989 Leslie, Reggie- 1991 Levy, Tye - 1998 Lewis, Dwayne - 1996 Lewis, Taylor- 2012 Lewis, William- 2005 Lidvard, Dustin- 2007 Ligons, Merrell - 1999 Lluberes, Rafael- 2006 Loftin, Bo - 1993 Lofton, James - 1995 Lopez, Cesar- 2013 Lopez, Junior- 2015 Lopez, Porfirio- 2011 Lora, Tom - 2000 Lorin, Brett- 2009-10 Lopez, Marc- 1988 Lopez, Junior- 2015 Lopez, Porfirio- 2011-12 Lott, Brian - 1995 Louis, Joshua-2006 Lozada, Charlie- 2005 Lucroy, Jonathan- 2008 Ludwig, Pat- 2012-13 Luetge, Lucas- 2008 Luplow, Jordan- 2015 Lutz, Chris- 1989 Lyles, Chase- 2011 Lyons, Curt - 1994

\mathbf{M}

 Maas, Steve - 1999
 Medina, Rodney- 2002

 Maberry, Louis – 1992-93, 1995
 Medrano, Ryan - 1998

 Macaluso, Michael- 2004
 Medrano, Steve - 2000

 MacDonald, Mike- 2004
 Meier, Pat - 1994

 MacRae, Scott - 1996
 Mehl, Steve- 1987

 Maffei, Justin- 2014
 Melo, Ramon - 1999

 Magdaleno, Ricky - 1993
 Melvin, Bill- 1987

 Maggi, Drew- 2011
 Mercado, Wilkins - 20

 Magre, Pete – 1994-95
 Mercedes, Roque- 200

Mahala, Kevin - 2017 Main, Kevin- 1987 Malave, Ronny- 2006 Maldonado, Martin-2007 Mallard, Randi - 1997 Malley, Mike- 1990 Malpica, Martin- 2001 Mancha, Tony - 1999 Mannon, Adam- 2005 Manship, Jeffrey - 1993 Marcum, Shaun- 2004 Marion, Rvan- 2006 Markray, Thad - 1998 Marn, Kevin - 1998 Marquez, Jairo- 2010-11 Marte, Starling- 2009 Martin, Forrest- 2005 Martin, Matthew - 1993 Martin, Norberto- 1987 Martinez, Casey- 2001-02 Martinez, Yoffri- 2009 Marvel, James - 2017 Mason, Lamont - 1996 Mastny, Tom- 2004 Mathisen, Wyatt- 2013-14 Matthews, Michael - 2000 Mattox, Gene - 1996 Mayorson, Manny- 2001-02 Mazzoccoli, Pasquale - 2017 McCarthy, Steve- 1990-91 McClain, Charles- 1992 McClendon, Mike- 2007 McClune, Austin- 2009 McGarry, Seth- 2016 McGowan, Dustin- 2002 McGuire, Reese- 2014 McKnight, Scott- 2006 McMillan, Tim- 1987 McPherson, Kyle- 2009-10 McRae, Alex-2015 Markwell, Diegomar- 2001 McAuley, Jim - 2000 McCulloch, Andy- 2001 McKenzie, Scott - 1994 McKinney, Brett- 2014 McMillan, Josh- 2001 Meadows, Austin-2014 Medina, Johndaniel- 2013 Medina, Rodney- 2002-04 Medrano, Steve - 2000 Meier, Pat - 1994 Mehl, Steve- 1987 Melo, Ramon - 1999 Melvin, Bill- 1987 Mercado, Wilkins - 2000 Mercedes, Roque- 2007-08

Merklinger, Daniel- 2008 Merrell, Phil - 1998 Mesa, Carlos- 2012 Metzler, Rod - 1999 Meyer, Stephan - 2017 Miller, Brad- 2007 Miller, Derek- 2005-06 Miller, James- 1992 Miller, Quinton- 2009-10 Minutelli, Gino- 1991 Mojica, Jimmy- 2007 Montalbo, Brian- 2005 Montero, Joan- 2012 Montero, Yunior- 2016 Montgomery, Andre- 1997 Montgomery, Joe - 1996 Moore, Griffin- 1999 Moore, Ty- 2016-17 Mora, Ramon- 2003-04 Morales, Armando- 1992, 1994 Morgan, Kyle- 2009-10 Moreno, Diego- 2009 Moroff, Max- 2013 Morrow, Alvin- 2001 Morrow, Nick- 1995 Mort, Kevin- 2011 Moses, Mike- 1994 Mowday, Chris- 2001-02 Mulderig, Jerry- 2014 Mullino, Ray- 1988 Mumma, Brad- 2004 Munoz, Carlos- 2016-17 Murphy, Jim- 1989 Murphy, Robbie - 1997 Murray, Josh- 2005 Myles, Candon- 2014

N

Nagle, Ryan- 2016-17 Nagy, Jeffrey - 1993 Navarro, Eliecer- 2010-11 Needham, Kevin - 1997 Negron, Miguel – 2001-03 Neubart, Adam - 2000 Neumann, Nick-2015 Neverauskas, Dovydas-2014-2015 Newman, Howard - 1997-98 Newman, Kevin- 2015 Ngoepe, Gift- 2011 Nichols, Brian- 1990 Nieto, Tony - 1995 Nieves, Ernie- 1990-92 Nin, Sandy- 2003 Nix, Jim- 1992-93 Noris, Rogelio- 2010-11 Nunez, Oddy - 2017

Nunley, Robert- 2001, 2004

0

O'Hearn, Brandon - 1997-98 O'Laughlin, Chad - 1993 O'Quinn, Steven- 1987 O'Toole, Ryan - 1998 Obermueller, Wes - 2000 Oliver, Johnny - 1998 Ordaz, Luis- 1994-95 Ortiz, Wilson- 2009 Osuna, Jose-2012 Otamendi, Andy-2014 Owen, Hunter - 2017 Owens, Justin- 2003 Owens, Rudy- 2009 Owens, Stephen- 1988 Oyas, Daniel - 1994 Ozuna, Francisco- 2001, 2003

P

Pabst, Arden - 2017 Pagan, Carlos - 1999 Palazzolo, Steve-2006 Pamus, Javier - 1999 Parejo, Freddy- 2005 Parillo, Brandon- 2006 Parnell, Mark- 1992 Pasma, Curtis- 2008 Parsons, Jason - 1996-97 Patrick, Brian- 2004 Patellis, Anthony - 1996 Pawelczyk, Kyle-2006 Payne, Vince-2011-12 Peel, Jack- 1987 Peley, Josue- 2009-10 Pena, Eduardo- 2009 Peralta, Juan-2004 Peralta, Wily- 2008 Perez, Clario- 2012-14 Perkins, Vince- 2003 Periard, Alexandre- 2007 Perna, Bobby- 1991-92 Perozo, Danny- 1990 Perry, Eric- 1988 Peterson, Adam- 2003 Picart, Greg- 2009 Pichardo, Carlos - 1999-00 Pickett, Ricky- 1993-94 Pifer, Gary- 1987 Pimentel, Cesilio-2016 Plemmons, Scott- 1990 Polanco, Gregory- 2012 Polo, Tito- 2015-16 Ponce, Ashley-2012-14 Pose, Scott-1990 Potter, Andrew - 2017 Pounders, Brooks-2011 Poytress, Josh- 2012

Presto, Nick - 1997 Preston, Doyle - 1995 Pribanic, Aaron- 2009 Price, Corey - 1997-98 Priest, Eddie- 1997 Prohoroff, Dylan - 2017 Pueschner, Craig - 1993 Pugh, Tim- 1990 Puffer, Brandon - 1998

Q

Quick, Ben- 2001 Quinones, Eliezer- 1991-92 Quinones, Rene- 1992 Quiroz, Guillermo- 2001

<u>R</u>

Raffo, Thomas- 1991 Ramirez, Charlie - 1999-00 Ramirez, Harold- 2014 Ramirez, Ismael- 2002-03 Ramirez, Luis- 2007 Ramlow, Mike- 2007-08 Ramirez, Nicolas- 1988 Ramos, Jhonathan- 2010-11 Ramsey, Fernando- 1988 Rasheed, Hasan- 2005 Rasp, Ronnie- 1989 Ratledge, Logan- 2016-17 Ray, John- 1990-91 Raymundo, Gregg - 2000 Reed, Brian- 2004 Reed, Chris - 1993-94 Reed, Sean- 1989 Reeder, Mike- 1988 Reese, Pokey- 1992 Regalado, Jose- 2015 Reiman, Joey- 2004 Renkert, Dane- 2005-06 Renwick, Tyler- 2001 Reyes, Alfredo-2016 Reyes. Pablo- 2015 Rich, Dominic- 2001 Richardson, Grant- 2005 Rico, Erik- 2003-04 Rider, Jimmy- 2013 Riedling, John - 1996 Riggs, Kevin- 1990-1991 Rincones, Rafael - 2000 Rindal, Curt- 2008 Rios, Alexis- 2001 Rivas, Amaury- 2008 Rivera, Francisco - 1998 Rivera, Maximo- 2014 Rivera, Willie- 2003-04 Roberson, Kevin- 1989 Roberts, Kevin- 2005-06

Roberts, Ryan- 2004 Roberts, Randy- 1996 Robinson, Dustin- 1998 Robinson, Randy- 1987 Robinson, Scott- 1992 Rodriguez, Guilder- 2005 Rodriguez, Joely-2013 Rodriguez, Serafin - 1998 Rogers, Mark- 2005 Rojas, Christian - 1996 Rojas, Moises - 1999 Rojas Jr., Mel- 2011 Romero, Davis- 2004 Romero, Felix- 2002-04 Romero, Jose-2007 Roper, John- 1991 Rosario, Francisco- 2002 Rosario, Jossy- 1988-89 Rosario, Miguel- 2014-15 Rose, Teddy - 1997 Ross, Don - 1999-00 Roth, Billy-2016 Rowland, Robby- 2012, 2014 Roy, Jeff- 2014-2015 Rubinstein, David- 2010 Ruiz, Willy - 1999-00 Rumfield, Toby - 1993 Runyan, Paul - 1995-96 Rush, Eddie- 1990 Russo, Mike - 1999 Rutledge, Trey - 1994 Ruyak, Todd - 1993 Rvan, B.J. - 1998 Ryan, Patrick- 2006-07

Sadler, Casey- 2011

Salas, Jose- 2003

Salome, Angel- 2005-06 Sanders, Rodriguez- 1994-95 Sanchez, Isaac- 2014 Sanchez, Toby - 1998 Sanchez, Tony- 2009 Sandoval, Jesus- 1987 Sandoval, Marcos- 2001, 2003-04 Santana, Edgar- 2015 Santana, Manny - 2000 Santana, Ruben- 1988 Santos, Chad - 2000 Santos, Sandy - 2017 Satre, Jason- 1990 Savary, Scott - 1994 Savas, Garry- 2005 Scarsone, Steve- 1987

Schafer, Logan- 2008

Schneider, John- 2003

Schwind, Jon- 2012-13

Scioneaux, Tate- 2016 Scott, Thomas - 1996-97 Scruggs, Ron- 1987 Seidel, R.J. - 2008 Sellers, Roger - 1998 Sendelbach, Logan-2016 Sequea, Jacobo - 1998 Septimo, Agustin-2005 Serfass, Jake- 2005 Sexton, Chris - 1994 Sever, John-2015 Shackelford, Brian - 1999 Shanks, E.J. - 2007 Sharp, Scott - 1995 Sheffield, Chris-2001-03 Shelton, Harry- 1988 Shepard, David - 1997-98 Silvia, Brian - 1993 Singer, Kirk-2012 Singh, Rinku-2011-12 Singleton, Justin-2001 Simpson, Chase- 2015 Sisk, Aaron- 2001 Siriveaw, Nom- 2003 Skinner, John - 1994 Smalls, Roberto- 1989 Smith, Bubba - 1994 Smith, David-2003-04 Smith, Josh- 2013 Smith, Mike- 2001 Smith, Toby - 1999 Smith, Woody-1989 Snavely, Christian - 2004 Snijders, Ulrich- 2008 Snyder, Mike- 2001-02 Sodders, Randy- 1989 Solano, Francisco - 1999 Solano, Manny - 1998 Solomon, David - 1995 Sopko, Mark- 2004 Sorg, Jay - 1996 Sosa, Junior- 2012-13 Sossamon, Tim- 1987 Spain, Bobby- 2009 Sparks, Jeff - 1996 Spillman, Jeromie- 2001-02 Spradlin, Jerry- 1990 Stanczyk, Ben- 2005 Stephenson, Eric- 2002-03 Steranka, Jordan-2013 Stewart, Carl - 1993 Stiles, Brad - 2000 Stodolka, Mike - 2000 St. Peter, Bill- 1989 Stevenson, Trent- 2011-12 Stewart, Carl- 1991-92 Strickland, Bob- 1987-88

Strickland, Hunter- 2009-10 Street, Sam- 2015 Suchy, Michael - 2015 Suiter, Jerrick- 2015 Sutton, Jared-2007-08

T

Tablado, Raul-2001-03 Taillon, Jameson- 2011 Talanoa, Charles- 2003 Tam Sing, Trace- 2015 Tarpley, Stephen- 2015 Tatar, Kevin- 1991 Taveras, Jose - 1999 Taylor, Corey - 1998 Taylor, Gene- 1992 Taylor, Sammy - 1994 Taylor, Scott- 1988-89 Teague, Scott- 1989 Tempesta, Nick-2002 Templet, Jordy-2004 Thatcher, Joe- 2006 Thomas, Eric- 2005 Thomas, Rod - 1994-96 Thorpe, Tracy- 2001-03 Tidwell, Dave - 1997-98 Tolman, Mitchell- 2016 Tomko, Brett - 1995 Toneguzzi, Chris- 2007 Tonis, Mike-2000 Toomey, Chris - 1998 Topa, Justin-2014 Towle, Justin - 1994-95 Townsend, Jason- 2011 Toy, Tracy-1987 Trepagnier, Bryton-2013 Tressler, Aaron- 2004 Tucker, Cole- 2015-16 Turner, Kyle - 2000 Tuttle, Dave- 1992-93 Tuttle, Jason-2005 Tweedlie, Brad - 1994-95 Tyson, Nick-2008

Umbria, Jose- 2001 Urena, Luis-2013 Uribe, Miliciades- 1989

Valdez, Santo- 2002 Valenzuela, Derek - 1994 Valerio, Adrian - 2017 Vann, Eric - 1999 Vass, Michael - 2008 Vasquez, Andy- 2010-11 Vasquez, Christopher- 1991, 1994 Wright, Scott - 1996

Vejil, Aaron- 1994-95 Velez, Noel- 1990 Vera, Eduardo-2017 Vieaux, Cam - 2017 Villanueva, Gil- 1987 Vivas, Julio- 2015-16 Vondran, Steve- 1990-91 Von Rosenberg, Zack-2011-12, 2014

Wahpepah, Joshua- 2005 Walbeck, Matt- 1988 Waldron, Tyler- 2011 Walker, Bernie- 1990 Walker, Andrew- 2009 Walker, Andrew - 2017 Wallace, Mike - 2017 Ward, Chris - 1996 Ward, Monty - 1999 Washington, Kraig- 1989 Watson, Todd- 1990 Weems, Danny- 1987 Weinheimer, Wayne- 1989 Weiss, Erich- 2014 Weiss, Mark - 1995 Welch, David- 2006 Welker, Duke- 2009-10 Wendte, Travis- 2007 Wentz, Bradley- 1988 Wentz, Lenny- 1991-1992 Wesley, John-2003-04 Wheeler, Zelous- 2008 White, Cole- 2011 White, Jimmy - 1995 Whitehead, Braxton - 1998 Whitson, Anthony- 1989 Whittaker, Tim- 2002 Wilburn, Trey- 1990 Wilder, Dave- 1988 Wilkerson, Steven- 1994-95 Wilkerson, Wayne- 1992-93 Willcutt, Bradley- 2006 Willemburg, Brett- 2009 Williams, Eric- 1989 Williams, Jerrone- 1989 Williams, Mike M. - 1998 Williams, Mike-2010 Wilson, Allen- 1987 Wilson, Brian - 1995-96 Wilson, Dan- 1990-91 Wilson, Steffan- 2008 Wolfe. Joseph- 2004 Wooley, Robert- 2005-06 Wooten, Robert- 2008 Wright, Benny- 1990 Wright, Brae- 2007

Wright, Terry - 1995 Wycklendt, Anthony- 2007

Yen, Buddy - $\frac{\mathbf{Y}}{2000}$ Yepez, Jose- 2002-03 Yoho, Nathan- 2005-06 Yost IV, Ned-2006

Zamora, Daniel- 2016 Zastoupil, Richard- 1992 Zieour, Neesan- 2001-02 Zinsman, Zephaniah- 2003 Zurita, Tom - 2000

Charleston Baseball Wall of Fame

Class of 2007

Rod "The Toastman" Blackstone Jim Bunning Trevor Hoffman *Dave "Cobra" Parker* Willie Randolph Wheeler Bob



Class of 2008

Dave Augustine

Don Cook

John Dickensheets
Joe Nuxhall

Michael Paterno



Class of 2009

Cal Bailey Ryan Braun Art Howe Tommy John Tony LaRussa Jim Lett Kent Tekulve



Class of 2011

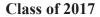
Bob Levine Timothy Pollitt

Class of 2014

Omar MorenoWatt Powell

Class of 2015

1990 Charleston Wheelers





Lanny Frattare
Bruce Kison
Rowdy Alley



Rod Blackstone, a.k.a. The Toastman, has been a Charleston baseball staple since 1990. The Toastman has been entertaining fans and heckling players with crowd cheers, including his signature call, "T-O-A-S-T, You are TOAST! You are TOAST! The season ticket holder takes in the game from the same spot every night at Appalachian Power Park: Section 107, Row A, Seat 1.

West Virginia Power in MLB

Only players making Major League debut AFTER playing for West Virginia are included

		der of their MLB Debuts	
PLAYER	YEAR(S)	PLAYER	YEAR(S)
Ryan Braun	2005	Tony Sanchez	2009
Yovani Gallardo	2005	Duke Welker	2009-10
Joe Thatcher	2006	Vic Black	2010-11
Hernan Iribarren	2005	Rob Wooten	2008
Mat Gamel	2005-06	Casey Sadler	2011
Alcides Escobar	2005	Rudy Owens	2009
Ángel Salomé	2005-06	Gregory Polanco	2012
Matt LaPorta	2007	Zelous Wheeler	2008
Carlos Corporan	2005	Dilson Herrera	2013
Michael Brantley	2006-07	Hunter Strickland	2009-10
Jonathan Lucroy	2008	Guilder Rodríguez	2005
Zach Braddock [*]	2007-08	Diego Moreno	2009
Lorenzo Cain	2006	Ryan Kelly	2009
Mike McClendon	2007	Ramon Cabrera	2010
Darren Ford	2006-07	Elias Diaz	2011
Jeremy Jeffries	2007	Yhonathan Barrios	2014
Mark Řogers	2005	Alen Hanson	2012
Chase d'Arnaud	2009	Jameson Taillon	2011
Eric Fryer	2008	Brooks Pounders	2011
Steve Garrison	2006	Tyler Glasnow	2013
Eric Farris	2008	Josh Bell	2012-13
Taylor Green	2007	Max Moroff	2013
Logan Schafer	2008	JaCoby Jones	2014
Martín Maldonado	2007	Joely Řodriguez	2013
Lucas Luetge	2008	Shane Carle	2014
Wily Peralta	2008	Willy Garcia	2012
Starling Marté	2009	Jose Osuna	2012
Kyle McPherson	2009-10	Dovydas Neverauskas	2014-15
Phil Irwin	2010	Gift Ngoepe	2011
Robbie Grossman	2009	John Bormann	2016
Donovan Hand	2007	Edgar Santana	2015
Caleb Gindl	2008	Jordan Luplow	2015
Brandon Cumpton	2011		




Ryan Braun 2005



Josh Bell 2012-2013

FRANCHISE RECORDS



2013 WV Power Alumnus

In 2013, Tyler Glasnow went 9-3 with a 2.18 ERA and a then-Power record 164 strikeouts over 111.1 innings and 24 starts en route to being named a Midseason and Postseason All-Star. The Newhall, Calif., native made his MLB debut on July 7, 2016, at St. Louis.

Charleston, WV Year-By-Year Results

	Charlesto	, , , ,	, icai	- D y-	· I car ixc	
Year	Team		Record	Pct.	Place	League
1910 1911	Charleston Statesmen		62-53	.539	2nd	Mountain States
	Charleston Statesmen		57-58	.496	5th	
1912	Charleston Senators		18-22	.450	DNF	Mountain States
1913	Charleston Senators		84-50	.627	T 1st	Ohio State
1914	Charleston Senators		79-62	.560	2nd	Ohio State
1915	Charleston Senators		58-63	.479	4th	Ohio State
1916	Charleston Senators	N T	29-35	.453	DNF	Ohio State
1917-19		No team	04 44	(5)	1-4	M: 441 - 441 - 441 -
1931	Charleston Senators		84-44	.656	1st	Middle Atlantic
1932	Charleston Senators		70-54	.565	T 1st	Middle Atlantic
1933 1934	Charleston Senators Charleston Senators		67-67 55-67	.500	5th 7th	Middle Atlantic Middle Atlantic
			55-67	.451		
1935	Charleston Senators		49-65	.430	7th	Middle Atlantic
1936	Charleston Senators		71-58	.550	2nd	Middle Atlantic
1937	Charleston Senators		60-66	.476	6th	Middle Atlantic
1938	Charleston Senators		70-60	.538	2nd	Middle Atlantic
1939	Charleston Senators		70-60	.538	2nd	Middle Atlantic
1940	Charleston Senators		64-62	.508	2nd	Middle Atlantic
1941	Charleston Senators		75-51	.595	1st	Middle Atlantic Middle Atlantic
1942	Charleston Senators	M- 4	75-51	.595	1st	Middle Atlantic
1943-19 1949	Charleston Senators	No team	67-68	.496	4th	Central
1949	Charleston Senators Charleston Senators				5th	Central
1950	Charleston Senators Charleston Senators		58-73 69-70	.443 .496	oin 4th	Central
1951	Charleston Senators Charleston Senators		46-107	.301	8th	American Association
1952	Charleston Senators		60-94	.390	8th	American Association
1955	Charleston Senators		59-94	.386	8th	American Association
1955	Charleston Senators		50-104	.325	8th	American Association
1956	Charleston Senators		74-79	.323	6th	American Association
1957	Charleston Senators		67-87	.435	7th	American Association
1958	Charleston Senators		89-62	.589	1st	American Association
1959	Charleston Senators		77-84	.478	5th	American Association
1960	Charleston Senators		65-88	.425	6th	American Association
1961	Charleston Senators		88-66	.571	2nd	International
1962	Charleston Indians		67-73	.479	5th	Eastern
1963	Charleston Indians		83-57	.593	1st	Eastern
1964	Charleston Indians		70-70	.500	4th	Eastern
1965-19		No team	70 70	.500	1411	Lustern
1971	Charleston Charlies	110 team	80-64	.557	2nd	International
1972	Charleston Charlies		80-64	.556	2nd	International
1973	Charleston Charlies		85-60	.586	1st	International
1974	Charleston Charlies		62-81	.434	3rd	International
1975	Charleston Charlies		72-67	.518	4th	International
1976	Charleston Charlies		62-73	.459	6th	International
1977	Charleston Charlies		78-62	.557	2nd	International
1978	Charleston Charlies		85-55	.607	1st	International
1979	Charleston Charlies		65-74	.468	6th	International
1980	Charleston Charlies		67-72	.486	5th	International
1981	Charleston Charlies		62-72	.482	5th	International
1982	Charleston Charlies		59-81	.421	8th	International
1983	Charleston Charlies		74-66	.529	3rd	International
1984-19		No team		,		
1987	Charleston Wheelers		37-33	.475	2nd	South Atlantic

Charleston, WV Year-By-Year Results

Year	Team	Record	Pct.	Place	League
1988	Charleston Wheelers	51-86	.372	5th	South Atlantic
1989	Charleston Wheelers	58-76	.433	6th	South Atlantic
1990	Charleston Wheelers	77-66	.538	4th	South Atlantic
1991	Charleston Wheelers	90-52	.648	1st	South Atlantic
1992	Charleston Wheelers	77-64	.546	2nd	South Atlantic
1993	Charleston Wheelers	76-64	.543	2nd	South Atlantic
1994	Charleston Wheelers	65-75	.464	5th	South Atlantic
1995	Charleston Alley Cats	77-65	.542	4th	South Atlantic
1996	Charleston Alley Cats	58-84	.408	4th	South Atlantic
1997	Charleston Alley Cats	76-62	.541	1st	South Atlantic
1998	Charleston Alley Cats	44-96	.314	4th	South Atlantic
1999	Charleston Alley Cats	61-80	.433	3rd	South Atlantic
2000	Charleston Alley Cats	53-80	.398	14th	South Atlantic
2001	Charleston Alley Cats	51-87	.370	16th	South Atlantic
2002	Charleston Alley Cats	61-79	.436	15th	South Atlantic
2003	Charleston Alley Cats	57-76	.429	12th	South Atlantic
2004	Charleston Alley Cats	84-56	.600	3rd	South Atlantic
2005	West Virginia Power	60-78	.435	6th	South Atlantic
2006	West Virginia Power	74-62	.544	2nd	South Atlantic
2007	West Virginia Power	82-54	.603	1st	South Atlantic
2008	West Virginia Power	77-62	.534	3rd	South Atlantic
2009	West Virginia Power	67-70	.489	4th	South Atlantic
2010	West Virginia Power	65-74	.468	5th	South Atlantic
2011	West Virginia Power	69-69	.500	5th	South Atlantic
2012	West Virginia Power	61-79	.436	6th	South Atlantic
2013	West Virginia Power	82-58	.586	1st	South Atlantic
2014	West Virginia Power	54-81	.400	6th	South Atlantic
2015	West Virginia Power	87-52	.621	1st	South Atlantic
2016	West Virginia Power	71-68	.511	1st	South Atlantic
2017	West Virginia Power	69-67	.507	4th	South Atlantic

Charleston League & Affiliation History

Year	Team	League (Class)	MLB Affiliate
1910	Charleston Senators	Virginia Valley League (D)	None
1911-1912	Charleston Senators	Mountain States League (D)	None
1913-1916	Charleston Senators	Ohio State League (D)	None
1931-1933	Charleston Senators	Middle Atlantic League (C)	None
1934-1938	Charleston Senators	Middle Atlantic League (C)	DET
1939	Charleston Senators	Middle Atlantic League (C)	BOS
1940-1942	Charleston Senators	Middle Atlantic League (C)	CLE
1949-1951	Charleston Senators	Central League (A)	CIN
1952-1954	Charleston Senators	American Association (AAA)	CHW
1955	Charleston Senators	American Association (AAA)	None
1956-1959	Charleston Senators	American Association (AAA)	DET
1960	Charleston Senators	American Association (AAA)	WSH
1961	Charleston Marlins	International League (AAA)	STL
1962	Charleston Indians	Eastern League (Å)	CLE
1963-1964	Charleston Indians	Eastern League (AA)	CLE
1971-1976	Charleston Charlies	International League (AAA)	PIT
1977-1979	Charleston Charlies	International League (AAA)	HOU
1980	Charleston Charlies	International League (AAA)	TEX
1981-1983	Charleston Charlies	International League (AAA)	CLE
1987	Charleston Wheelers		None
1988-1989		South Atlantic League (A)	CHC
1990-1994		South Atlantic League (A)	CIN
1995-1998		South Atlantic League (A)	CIN
1999-2000		South Atlantic League (A)	KC
2001-2004		South Atlantic League (A)	TOR
2005-2008		South Atlantic League (A)	MIL
2009-Present	West Virginia Power	South Atlantic League (A)	PIT

Charleston, WV SAL Records

Single Season - Offense

I. A. Lefave 3.45 2007* I. D. Ford 69 2006 2. E. Fryer .335 2008* 2. M. Curry 61 1999 3. T. Green .327 20007 3. S. Pose 49 1990 4. G. Polanco .325 2013 4. T. Polo 46 2015 5. J. LaRue .315 1997 T. Wright 46 1995 6. M. Curry .311 1999 6. J. Carvajal 44 1995 8. A. Hanson .309 2013 8. B. Brewer 42 2007 9. L Cain .307 2006 J. Knapp 42 1987 C. Gindl .307 2008 10. Three tied w/1 10. Three tied w/41 Doubles	Average			Stolen Bases			
2. E. Fryer	1. A. Lefave	_	2007*	1. D. Ford 69	2006		
4. G. Polanco		.335	2008*	2. M. Curry 61	1999		
5. J. LaRue 3.15 1997	3. T. Green	.327	2007	3. S. Pose 49	1990		
6. M. Curry Jall 1999 J. Parsons 311 1997 J. Parsons 311 1997 T. C. Cradle 43 1994 J. Parsons 311 1997 T. C. Cradle 43 1994 J. Parsons 311 1997 T. C. Cradle 43 1994 J. L. Cain 307 2006 J. Knapp 42 1987 C. Gindl 307 2008 J. Knapp 42 1987 C. Gindl 307 2008 J. Knapp 42 1987 J. Knapp 42 1987 J. S. Chapman 24 2007 J. Knapp 42 1987 J. J. LaRue 50 1997 J. S. Chapman 24 2007 J. J. LaRue 50 1997 J. C. Gindl 38 2008 J. J. Parsons 20 1997 J. C. Gindl 38 2008 J. J. Bell 37 2013 J. C. Gindl 38 2008 J. J. C. Gindl 38 2008 J. J. Cunningham 37 2010 J. C. Gindl 38 2008 J. J. Howard 37 2010 J. C. Gindl 38 2008 J. J. Howard 37 2010 J. C. Gindl 38 2008 J. J. Howard 37 2010 J. C. Gindl 38 2008 J. J. Howard 37 2010 J. C. Gindl 38 2008 J. J. Howard 37 2010 J. C. Gindl 38 2008 J. J. Howard 37 2010 J. J. Larun 40 J. J. Larun	4. G. Polanco	.325	2013	4. T. Polo 46	2015		
6. M. Curry Jall 1999 J. Parsons 311 1997 J. Parsons 311 1997 T. C. Cradle 43 1994 J. Parsons 311 1997 T. C. Cradle 43 1994 J. Parsons 311 1997 T. C. Cradle 43 1994 J. L. Cain 307 2006 J. Knapp 42 1987 C. Gindl 307 2008 J. Knapp 42 1987 C. Gindl 307 2008 J. Knapp 42 1987 J. Knapp 42 1987 J. S. Chapman 24 2007 J. Knapp 42 1987 J. J. LaRue 50 1997 J. S. Chapman 24 2007 J. J. LaRue 50 1997 J. C. Gindl 38 2008 J. J. Parsons 20 1997 J. C. Gindl 38 2008 J. J. Bell 37 2013 J. C. Gindl 38 2008 J. J. C. Gindl 38 2008 J. J. Cunningham 37 2010 J. C. Gindl 38 2008 J. J. Howard 37 2010 J. C. Gindl 38 2008 J. J. Howard 37 2010 J. C. Gindl 38 2008 J. J. Howard 37 2010 J. C. Gindl 38 2008 J. J. Howard 37 2010 J. C. Gindl 38 2008 J. J. Howard 37 2010 J. C. Gindl 38 2008 J. J. Howard 37 2010 J. J. Larun 40 J. J. Larun	5. J. LaRue	.315	1997		1995		
J. Parsons 311 1997 7. C. Cradle 43 1994 8. A. Hanson 309 2013 8. B. Brewer 42 2007 9. L. Cain 307 2008 10. Three tied w/41			1999	C			
8. A. Hanson	•			3			
Page	8. A. Hanson						
C. Gindl .307 2008 10. Three tied w/41	9. L Cain						
Note				FF	1,0,		
Home Runs							
1. S. Chapman 24 2007 2. D. Gamache 40 2012 2. J. Parsons 20 1997 3. C. Gindl 38 2008 3. S. Wilson 19 2008 4. J. Bell 37 2013 4. A. Baker 18 2010 J. Cunningham 37 2010 5. W. Garcia 18 2012 J. Howard 37 2011 6. Five tied w/ 17 D. Rubinstein 37 2010 7. Wear 2008 Runs 36 2008 7. S. Wilson 100 2008 2008 2008 2009 7. S. Wilson 100 2008 2008 2009 7. C. Gamache 40 2012 2010 8. Five tied w/ 36 2012 3010 8. Five tied w/ 36 2012 3010 9. M. Gamel 88 2006 2007 2010 2010 8. A. Salome 85 2006 3010 3010 3010 8. A. Salome 85 2012 3010 3010 3010 9. First 2006 2007 3010 3010 3010 9. C. Caufield 84 2007 3010 3010 3010 9. C. Caufield 156 2008 2010 3010 3010 3010 9. C. Caufield 149 2007 3010 3010 3010 9. C. Caufield 149 2007 3010 3010 3010 9. A. Lefave 146 2007 3010 3010 3010 9. A. Lefave 146 2007 3010 3010 3010 3010 9. A. Lefave 146 2007 3010 3010 3010 3010 9. A. Lefave 146 2007 3010 3010 3010 3010 9. C. Caufield 100 2007 2010 3010 3010 3010 3010 9. A. Lefave 146 2007 3010 3010 3010 3010 3010 9. A. Lefave 146 2007 3010 3010 3010 3010 3010 9. A. Lefave 146 2007 3010 3010 3010 3010 3010 3010 3010 3010 3010 9. C. Caufield 100 2007 2010 3	Н	Iome Runs			1997		
2. J. Parsons 20 1997 3. C. Gindl 38 2008 3. S. Wilson 19 2008 4. J. Bell 37 2013 4. A. Baker 18 2010 J. Cunningham 37 2011 5. W. Garcia 18 2012 J. Howard 37 2011 6. Five tied w/ 17 D. Rubinstein 37 2010 **Runs Batted In** **Runs Batted In** **I. J. Parsons** **102 1997 2. S. Wilson 100 2008 3. S. Chapman 89 2007 4. Z. Wheeler 89 2008 5. M. Gamel 88 2006 6. M. Snyder 87 2002 7. T. Green 86 2007 8. A. Salome 85 2006 6. A. Salome 85 2012 7. T. Green 86 2007 8. A. Salome 85 2012 7. C. Caufield 84 2007 8. A. Salome 85 2012 7. Six tied w/ Eight **I. L. Cain** **I S. Pose** **I S. Po	1. S. Chapman	24	2007				
3. S. Wilson 19 2008 4. J. Bell 37 2013 4. A. Baker 18 2010 J. Cunningham 37 2010 5. W. Garcia 18 2012 J. Howard 37 2011 6. Five tied w/ 17 D. Rubinstein 37 2010 7. Runs Batted In 8. Five tied w/ 36 7. J. J. Parsons 102 1997 7. S. Wilson 100 2008 J. A. Visquez 13 2011 7. Wheeler 89 2008 J. A. Visquez 13 2011 7. M. Gamel 88 2006 J. K. Gordon 10 1991 7. T. Green 86 2007 J. Latimore 10 2009 7. T. Green 86 2007 J. Wilson 10 1997 8. A. Salome 85 2006 J. Latimore 10 2009 8. A. Salome 85 2012 J. Wilson 9. S. Larkin 10 1995 8. A. Salome 85 2012 J. Wilson 9. Solotal Property 1. S. Pose 114 1990* 7. C. Caufield 84 2007 J. Six tied w/ Eight 1996 7. L. Cain 162 2006 J. S. Larkin 94 1996 7. L. Cain 154 2008 J. E. Chambers 92 2010 7. L. Haydel 154 2008 J. E. Chambers 92 2010 7. S. Six tied w/ Eight 1996 7. S. Perna 150 1992 J. C. Johnston 83 2004 8. A. Lefave 149 1997 J. D. Grovatt 78 2011 8. M. Snyder 184 2002 8. N. Morrow 77 1995 9. A. Lefave 146 2007 9. D. Frye 76 1993 10. S. Pose 143 1990 M. Snyder 76 2002 8. Runs 1. S. Pose 106 1990* 1. J. LaRue 149 1997 J. D. Grovatt 78 2011 8. M. Snyder 184 2002 8. N. Morrow 77 1995 9. A. Lefave 146 2007 9. D. Frye 76 2002 8. Runs 1. S. Pose 106 1990* 1. J. Larkin 93 1993 J. S. K. Roberson 149 1998 1. J. Larkin 93 1993 J. S. K. Roberson 149 1989* 1. J. Larkin 93 1993 J. S. K. Roberson 149 1989* 1. S. Wilson 91 2008 J. T. Sourtied w/ 144 1996 1. S. Wilson 91 2008 J. K. Roberson 149 1989* 1. S. Wilson 91 2008 J. Frye 166 1996 1. C. Caim 91 2008 J. K. Roberson 149 1989* 1. S. Wilson 91 2008 J. Frye 160 J. Four tied w/ 144 1996 1. L. Caim 91 2008 J. K. Roberson 149 1989* 1. S. Larkin 88 1997		20					
4. A. Baker 18 2010 J. Cunningham 37 2010 5. W. Garcia 18 2012 J. Howard 37 2011 6. Five tied w/ 17 8. Five tied w/ 36 1. J. Parsons 102 1997 2. S. Wilson 100 2008 3. S. Chapman 89 2007 J. A. Hanson 13 2012* 4. Z. Wheeler 89 2008 J. K. Gordon 10 1991 5. M. Gamel 88 2006 S. Larkin 10 1997 7. T. Green 86 2007 J. Larkin 10 1997 8. A. Salome 85 2002 J. Latimore 10 2009 8. A. Salome 85 2012 J. K. Gordon 10 1991 10. C. Caufield 84 2007 J. Six tied w/ Eight Hits Walks 1. L. Cain 162 2006 J. S. C. S. Goodhart 94 1996 4. A. Hanson 151 2012 J. S. Goodhart 94 1996 4. A. Hanson 151 2012 J. S. Goodhart 94 1996 4. A. Hanson 151 2012 J. C. C. C. C. Gindl 156 2008 3. L. Haydel 154 2008 J. E. Chambers 92 2010* 4. A. Hanson 151 2012 J. C. C. Sexton 91 1994 5. B. Perna 150 1992 S. C. Johnston 83 2004 6. C. Caufield 149 2007 B. Perna 83 1991 J. LaRue 149 1997 J. D. Grovatt 78 2011 8. M. Snyder 184 2002 R. N. Morrow 77 1995 9. A. Lefave 146 2007 9. D. Frye 76 1993 10. S. Pose 143 1990 M. Snyder 76 2002 Runs 1. S. Pose 106 1990* 2. C. Caufield 100 2007 3. A. Hanson 99 2012 R. R. Grossman 164 2009 4. D. Ford 93 2006 J. R. Soott 156 1996 6. L. Caim 91 2006 S. K. Roberson 149 1989* 6. L. Caim 91 2006 S. K. Roberson 149 1989* 6. L. Caim 91 2006 S. K. Roberson 149 1989* 6. L. Caim 91 2008 7. S. Wilson 91 2008 8. A. Lefave 90 2007 9. S. Larkin 88 1997							
5. W. Garcia 18 2012 J. Howard 37 2010 Runs Batted In 1. J. Parsons 102 1997 2. S. Wilson 100 2008 3. S. Chapman 89 2007 4. Z. Wheeler 89 2008 5. M. Gamel 88 2006 6. M. Snyder 87 2002 7. T. Green 86 2007 8. A. Salome 85 2006 6. A. Salome 85 2012 7. C. Caufield 84 2007 7. Six tied w/ Eight 1. L. Cain 162 2006 8. L. Haydel 154 2008 9. L. Hits 1. L. Cain 156 2008 9. L. Haydel 154 2007 9. D. Frye 76 1994 9. A. Lefave 146 2007 9. D. Frye 76 1993 9. A. Lefave 146 2007 9. D. Frye 76 1993 10. S. Pose 143 1990 9. A. Lefave 146 2007 9. D. Frye 76 1993 9. A. Lefave 146 2007 9. D. Frye 76 1993 9. A. Lefave 146 2007 9. D. Frye 76 1993 9. A. Lefave 146 2007 9. D. Frye 76 1993 9. A. Lefave 146 2007 9. D. Frye 76 1993 9. A. Lefave 146 2007 9. D. Frye 76 1993 9. A. Lefave 146 2007 9. D. Frye 76 1993 9. A. Lefave 146 2007 9. D. Frye 76 1993 9. A. Lefave 146 2007 9. D. Frye 76 1993 9. A. Lefave 146 2007 9. D. Frye 76 1993 9. A. Lefave 146 2007 9. D. Frye 76 1993 9. A. Lefave 140 1900 9. S. Larkin 91 2006 9. S. Larkin 88 1997	4. A. Baker	18					
Runs Batted In S. Five tied w/ 36				C			
Runs Batted In S. Five tied w/ 36 S. Five tied w/ 36			2012				
Triples Company Comp					2010		
Triples Color				o. Tive fled w/ 50			
2. S. Wilsoli 100 2008 3. S. Chapman 89 2007 4. Z. Wheeler 89 2008 5. M. Gamel 88 2006 6. M. Snyder 87 2002 7. T. Green 86 2007 8. A. Salome 85 2006 6. Polanco 85 2012 7. Six tied w/ Eight Hits Valks				Triples			
3. S. Chapman 89 2008 A. Vasquez 13 2011* 4. Z. Wheeler 89 2008 2. K. Gordon 10 1991 5. M. Gamel 88 2006 S. Larkin 10 1997 6. M. Snyder 87 2002 Q. Latimore 10 2009 7. T. Green 86 2007 Q. Latimore 10 2009 8. A. Salome 85 2012 6. A. Rios 9 2001 10. C. Caufield 84 2007 7. Six tied w/ Eight 84 2007 114 1990* 10. C. Caufield 156 2008 2. S. Goodhart 94 1996* 1990* 1990* 1990* 1990* 2010* 1990*					2012*		
5. M. Gamel 88 2006 2. K. Gordon 10 1991 6. M. Snyder 87 2002 Q. Latimore 10 2009 7. T. Green 86 2007 T. Wright 10 1995* 8. A. Salome 85 2006 G. Polanco 85 2012 T. Six tied w/ Eight Hits Walks 1. L. Cain 162 2006 J. S. Coodhart 94 1996* 3. L. Haydel 154 2008 J. E. Chambers 92 2010* 4. A. Hanson 151 2012 4. C. Sexton 91 1994 5. B. Perna 150 1992 5. C. Johnston 83 2004 6. C. Caufield 149 2007 B. Perna 83 1991 J. LaRue 149 1997 T. D. Grovatt 78 2011 8. M. Snyder 184 2002 8. N. Morrow 77 1995 9. A. Lefave 146 2007 9. D. Frye 76 1993 10. S. Pose 143 1990 M. Snyder 76 2002 Runs 1. S. Pose 106 1990* 2. C. Caufield 100 2007 J. R. Brewer 76 1993 10. S. Pose 143 1990 M. Snyder 76 2002 Runs 1. S. Pose 106 1990* 2. C. Caufield 100 2007 J. R. Grossman 164 2009 3. A. Hanson 99 2012 J. R. Grossman 164 2009 4. D. Ford 93 2006 J. T. Sanchez 160 1998 D. Jenkins 93 1993 J. T. Sanchez 160 1998 D. Jenkins 93 1993 J. K. Roberson 149 1989* 7. S. Wilson 91 2008 J. K. Roberson 149 1989* 7. S. Wilson 91 2008 A. Lefave 90 2007 J. Larkin 88 1997		~ -					
5. M. Gamel 88 2002 S. Larkin 10 1997 7. T. Green 86 2007 Q. Latimore 10 2009 8. A. Salome 85 2006 T. Wright 10 1995* G. Polanco 85 2012 6. A. Rios 9 2001 10. C. Caufield 84 2007 7. Six tied w/ Eight Walks I. L. Cain 162 2006 1. S. Pose 114 1990* 2. C. Gindl 156 2008 2. S. Goodhart 94 1996 3. L. Haydel 154 2008 3. E. Chambers 92 2010* 4. A. Hanson 151 2012 4. C. Sexton 91 1994 5. B. Perna 150 1992 5. C. Johnston 83 2004 6. C. Caufield 149 2007 B. Perna 83 1991 J. LaRue 149 1997 7. D. Grovatt 78 2011 8. M. Snyder 184 2002 8. N. Morrow 77 1995 9. A. Lefave				4 -			
6. M. Snyder 87 2002 7. T. Green 86 2007 T. Wright 10 1995* 8. A. Salome 85 2006 T. Wright 10 1995* G. Polanco 85 2012 6. A. Rios 9 2001 Hits Walks L. C. Caufield 162 2006 1. S. Pose 114 1990* 2. C. Gindl 156 2008 2. S. Goodhart 94 1996 3. L. Haydel 154 2008 3. E. Chambers 92 2010* 4. A. Hanson 151 2012 4. C. Sexton 91 1994 5. B. Perna 150 1992 5. C. Johnston 83 2004 6. C. Caufield 149 2007 B. Perna 83 1991 J. LaRue 149 1997 7. D. Grovatt 78 2011 8. M. Snyder 184 2002 8. N. Morrow 77 1995 9. A. Lefave 146							
8. A. Salome 85 2006 G. Polanco 85 2012 G. Polanco 85 2012 G. Polanco 85 2012 G. C. Caufield 84 2007 Hits Walks	•						
G. Polanco 85 2012 6. A. Rios 9 2001 10. C. Caufield 84 2007 7. Six tied w/ Eight Hits Walks				*			
Hits Walks 1. L. Cain 162 2006 1. S. Pose 114 1990* 2. C. Gindl 156 2008 3. E. Chambers 92 2010* 2. Haydel 154 2008 3. E. Chambers 92 2010* 4. A. Hanson 151 2012 4. C. Sexton 91 1994* 5. B. Perna 150 1992 5. C. Johnston 83 2004 6. C. Caufield 149 2007 B. Perna 83 1991 J. LaRue 149 1997 7. D. Grovatt 78 2011 8. M. Snyder 184 2002 8. N. Morrow 77 1995* 9. A. Lefave 146 2007 9. D. Frye 76 1993 10. S. Pose 143 1990 M. Snyder 76 2002 2002 2006 3. T. Sanchez 160 1998* 2006 4. T. Scott 156 1996* 2006* 5. K. Roberson 149 1998* 5. K. Roberson 149 1998* 7. S. Wilson 91 2008 6. C. Rojas 147 1996* 7. Four tied w/ 144* 9. S. Larkin 88 1997* 7. Four tied w/ 144* 1996* 144*							
Hits Walks 1. L. Cain 162 2006 1. S. Pose 114 1990* 2. C. Gindl 156 2008 3. E. Chambers 92 2010* 4. A. Hanson 151 2012 4. C. Sexton 91 1994 5. B. Perna 150 1992 5. C. Johnston 83 2004 6. C. Caufield 149 2007 B. Perna 83 1991 J. LaRue 149 1997 7. D. Grovatt 78 2011 8. M. Snyder 184 2002 8. N. Morrow 77 1995 9. A. Lefave 146 2007 9. D. Frye 76 1993 10. S. Pose 143 1990 M. Snyder 76 2002 10. S. Pose 143 1990 M. Snyder 76 2002 10. S. Pose 100 2007 10. S. Pose 100					2001		
1. L. Cain 162 2006 1. S. Pose 114 1990* 2. C. Gindl 156 2008 2. S. Goodhart 94 1996 3. L. Haydel 154 2008 3. E. Chambers 92 2010* 4. A. Hanson 151 2012 4. C. Sexton 91 1994 5. B. Perna 150 1992 5. C. Johnston 83 2004 6. C. Caufield 149 2007 B. Perna 83 1991 J. LaRue 149 1997 7. D. Grovatt 78 2011 8. M. Snyder 184 2002 8. N. Morrow 77 1995 9. A. Lefave 146 2007 9. D. Frye 76 1993 10. S. Pose 143 1990 M. Snyder 76 2002 Runs 1. S. Pose 146 1990* 1. B. Brewer 170 2007* 2. C. Caufield 100 2007 2. R. Grossman 164 2009 3. A	10. C. Caufield	84	2007	7. Six tied W/ Eight			
2. C. Gindl 156 2008 2. S. Goodhart 94 1996 3. L. Haydel 154 2008 3. E. Chambers 92 2010* 4. A. Hanson 151 2012 4. C. Sexton 91 1994 5. B. Perna 150 1992 5. C. Johnston 83 2004 6. C. Caufield 149 2007 B. Perna 83 1991 J. LaRue 149 1997 7. D. Grovatt 78 2011 8. M. Snyder 184 2002 8. N. Morrow 77 1995 9. A. Lefave 146 2007 9. D. Frye 76 1993 10. S. Pose 143 1990 M. Snyder 76 2002 Runs 1. S. Pose 146 100 2007 1. B. Brewer 170 2007* 2. C. Caufield 100 2007 2. R. Grossman 164 2009 4. D. Ford 93 2006 3. T. Sanchez 160 1998 D. Jenkins 93 1993 4. T. Scott 156 1996 6. L. Cain 91 2006 5. K. Roberson 149 1989* 7. S. Wilson 91 2008 6. C. Rojas 147 1996 8. A. Lefave 90 2007 9. S. Larkin 88 1997		Hits					
3. L. Haydel 154 2008 3. E. Chambers 92 2010* 4. A. Hanson 151 2012 4. C. Sexton 91 1994 5. B. Perna 150 1992 5. C. Johnston 83 2004 6. C. Caufield 149 2007 B. Perna 83 1991 J. LaRue 149 1997 7. D. Grovatt 78 2011 8. M. Snyder 184 2002 8. N. Morrow 77 1995 9. A. Lefave 146 2007 9. D. Frye 76 1993 10. S. Pose 143 1990 M. Snyder 76 2002 Runs Strikeouts							
1994 1994 1994 1995 1994 1995 1995 1996 1996 1996 1996 1997 1996 1997 1997 1997 1998 1997 1998							
5. B. Perna 150 1992 5. C. Johnston 83 2004 6. C. Caufield 149 2007 B. Perna 83 1991 J. LaRue 149 1997 7. D. Grovatt 78 2011 8. M. Snyder 184 2002 8. N. Morrow 77 1995 9. A. Lefave 146 2007 9. D. Frye 76 1993 10. S. Pose 143 1990 M. Snyder 76 2002 Runs 1. S. Pose 106 1990* M. Snyder 76 2002 Runs 1. S. Pose 106 1990* M. Snyder 76 2002 ** La B. Brewer 170 2007* 2002 ** La B. Brewer 170 2007* 3. A. Hanson 99 2012 2. R. Grossman 164 2009* 4. D. Ford 93 1993 4. T. Scott 156 1996 5. L. Cain 91 2006							
6. C. Caufield J. LaRue 149 1997 7. D. Grovatt 78 2011 8. M. Snyder 184 2002 8. N. Morrow 77 1995 9. A. Lefave 146 2007 9. D. Frye 76 1993 10. S. Pose 143 1990 M. Snyder 76 2002 Runs 1. S. Pose 106 1990* 1. B. Brewer 170 2007* 3. A. Hanson 99 2012 3. A. Hanson 99 2012 4. D. Ford 93 D. Jenkins 93 1993 4. T. Scott 156 1996 6. L. Cain 91 2006 5. K. Roberson 149 1989* 7. S. Wilson 91 2008 8. A. Lefave 90 2007 9. S. Larkin 88 1997							
8. M. Snyder 184 2002 8. N. Morrow 77 1995 9. A. Lefave 146 2007 9. D. Frye 76 1993 10. S. Pose 143 1990 M. Snyder 76 2002 Runs 1. S. Pose 106 1990* 2. C. Caufield 100 2007 3. A. Hanson 99 2012 2. R. Grossman 164 2009 4. D. Ford 93 2006 3. T. Sanchez 160 1998 D. Jenkins 93 1993 4. T. Scott 156 1996 D. Jenkins 93 1993 5. K. Roberson 149 1989* 6. L. Cain 91 2006 5. K. Roberson 149 1989* 7. S. Wilson 91 2008 6. C. Rojas 147 1996 8. A. Lefave 90 2007 7. Four tied w/ 144 9. S. Larkin 88 1997				B. Perna 83	1991		
9. A. Lefave 146 2007 9. D. Frye 76 1993 10. S. Pose 143 1990 M. Snyder 76 2002 Runs Strikeouts	J. LaRue	149	1997				
Runs Strikeouts Strikeout							
Runs Strikeouts Strikeout							
1. S. Pose 106 1990* Strikeouts 2. C. Caufield 100 2007 1. B. Brewer 170 2007* 3. A. Hanson 99 2012 2. R. Grossman 164 2009 4. D. Ford 93 2006 3. T. Sanchez 160 1998 D. Jenkins 93 1993 4. T. Scott 156 1996 6. L. Cain 91 2006 5. K. Roberson 149 1989* 7. S. Wilson 91 2008 6. C. Rojas 147 1996 8. A. Lefave 90 2007 7. Four tied w/ 144 9. S. Larkin 88 1997	10. S. Pose	143	1990	W. Shydel 70	2002		
1. S. Pose 106 1990* 2. C. Caufield 100 2007 1. B. Brewer 170 2007* 2. C. Caufield 100 2007 2. R. Grossman 164 2009 3. A. Hanson 99 2012 3. T. Sanchez 160 1998 4. D. Ford 93 2006 4. T. Scott 156 1996 6. L. Cain 91 2006 5. K. Roberson 149 1989* 7. S. Wilson 91 2008 6. C. Rojas 147 1996 8. A. Lefave 90 2007 7. Four tied w/ 144 9. S. Larkin 88 1997				Strikeouts			
2. C. Cathleid 100 2007 2. R. Grossman 164 2009 3. A. Hanson 99 2012 3. T. Sanchez 160 1998 4. D. Ford 93 2006 3. T. Sanchez 160 1998 D. Jenkins 93 1993 4. T. Scott 156 1996 6. L. Cain 91 2006 5. K. Roberson 149 1989* 7. S. Wilson 91 2008 6. C. Rojas 147 1996 8. A. Lefave 90 2007 7. Four tied w/ 144 9. S. Larkin 88 1997					2007*		
4. D. Ford D. Jenkins 93 2006 3. I. Sanchez 160 1998 D. Jenkins 93 1993 4. T. Scott 156 1996 6. L. Cain 91 2006 5. K. Roberson 149 1989* 7. S. Wilson 91 2008 6. C. Rojas 147 1996 8. A. Lefave 90 2007 7. Four tied w/ 144 9. S. Larkin 88 1997				2. R. Grossman 164	2009		
D. Jenkins 93 1993 4. 1. Scott 156 1996 6. L. Cain 91 2006 5. K. Roberson 149 1989* 7. S. Wilson 91 2008 6. C. Rojas 147 1996 8. A. Lefave 90 2007 7. Four tied w/ 144 9. S. Larkin 88 1997							
6. C. Rojas 147 1996 7. S. Wilson 91 2008 6. C. Rojas 147 1996 8. A. Lefave 90 2007 7. Four tied w/ 144 9. S. Larkin 88 1997							
7. S. Wilson 91 2008 7. Four fied w/ 144 9. S. Larkin 88 1997							
9. S. Larkin 88 1997					1770		
				,			

Charleston, WV SAL Records

Single	Season	- Pitching

	Wins	~	S	trikeouts			
1. J. Ray	16	1991	1. J. Roper	189	1991		
A. Colev	16	2015*	2. L. Escobar	168	2017*		
2. T. Pugh	15	1990*	3. C. Stewart	167	1992		
3. J. Ray	14	1990	4. T. Glasnow	164	2013		
J. Roper	14	1991	D. McGowan	163	2002		
B. Carlyle	14	1997*	6. T. Pugh	153	1990		
6. T. Sosasaman	13	1987	7. T. Duenas	150	1988		
C. Allen	13	1995	8. C. Grovom	147	1987		
	ERA		J. Courtright	147	1992		
1. W. Inman	1.71	2006	10. T. Mastny	143	2004		
2. T. Pugh	1.91	1990		Saves			
Y. Garcia	2.10	2015*	1. M. Lister	32	1993		
4. R. Baerlocher	2.14	2000					
J. Harper	2.16	2002	2. S. Doty	20	1991		
6. T. Matsny	2.17	2004	E. Giron	20	1995		
7. E. Gonzalez	2.24	1999	4. J. Spradlin	17	1990		
8. J. Roper	2.27	1991	A McCulloch	17	2001		
9. T. Duenas	2.30	1988	N. Neumann	17	2015		
10. R. Mullino	2.31	1988	7. R. Rasp	15	1989		
Inn	ings Pitche	d	S. Duff	15	1991		
1. J. Roper	186.2	1991	S. Wilkerson	15	1994		
2. T. Pugh	177.1	1990	D. Cushman	15	1996		
J. Courtright	173.0	1992					
4. H. Gomez	172.0	1988					
J. Ray	171.1	1991					
6. C. Allen	170.1	1995					
7. C. Grovom	170.0	1987	* 5		Y 1		
8. D. Weems	164.2	1987	* Denotes SA	_			
C. Stewart	164.2	1992		Offense- 2.7 PA per game			
10. T. Duenas	164.1	1988	Pitching- Minimus	m 0.8 IP p	er team game		

Charleston SAL Manager History

_		9	
Manager	Years	Record	Win %
Hal Dyer	1987	66-73	.474
Brad Mills	1988	51-86	.372
Greg Mahlberg	1989	58-76	.432
Jim Lett	1990	77-66	.538
Dave Miley	1991	92-50	.647
P.J. Carey	1992	77-64	.546
Tom Nieto	1993-1994	141-139	.504
Razor Shines	1995	77-65	.542
Tommy Thompson	1996 (First Half)	29-41	.414
Donnie Scott	1996 (Second Half)	29-43	.403
Barry Lyons	1997-1998	120-158	.432
Tom Poquette	1999	61-80	.433
Joe Szekely	2000	53-80	.398
Rolando Pino	2001	51-87	.370
Paul Elliott	2002	61-79	.436
Mark Meleski	2003	57-76	.429
Ken Joyce	2004	84-56	.600
Ramon Aviles	2005	60-78	.435
Mike Guerrero	2006-2007	156-116	.598
Jeff Isom	2008	77-62	.554
Gary Green	2009-2010	132-144	.478
Gary Robinson	2011	69-69	.500
Rick Sofield	2012	61-79	.436
Michael Ryan	2013-2014	136-139	.494
Brian Esposito	2015	87-52	.621
Wyatt Toregas	2017-Present	69-67	.507

West Virginia Power Year-by-Year Results

YEAR	1ST HALF (GB)	2ND HALF (GB)	OVERALL (GB)	PCT.	MANAGER
2005	25-45 (-17.0)	35-33 (-6.5)	60-78 (-20.5)	.435	Ramon Aviles
2006	39-30 (-5.0)	35-32 (-10.5)	74-62 (8.5)	.544	Mike Guerrero
2007	48-20 (+11.0)	34-34 (-8.5)	82-54 (+12.0)	.603	Mike Guerrero
2008	32-37 (-11.0)	45-25 (+3.0)	77-62 (-2.5)	.554	Jeff Isom
2009	27-43 (-16.0)	40-27 (-4.0)	67-70 (-14.0)	.489	Gary Green
2010	31-39 (-11.0)	34-35 (-8.0)	65-74 (-19.0)	.468	Gary Green
2011	35-33 (-5.0)	34-36 (-5.5)	69-69 (-10.5)	.500	Gary Robinson
2012	23-47 (-23.0)	38-32 (-3.0)	61-79 (-22.5)	.436	Rick Sofield
2013	37-33 (-2.5)	45-25 (+3.0)	82-58 (+0.5)	.586	Michael Ryan
2014	20-48 (-23.0)	34-33 (-7.5)	54-81 (-32.5)	.400	Michael Ryan
2015	37-32 (-7.5)	50-20 (+10)	87-52 (+5.5)	.621	Brian Esposito
2016	35-34 (-7.5)	36-34 (-9.0)	71-68 (-11.5)	.511	Brian Esposito
2017	30-36 (-8.0)	39-31 (-)	69-67 (-6.0)	.507	Wyatt Toregas
ALL-TIME	419-477	499-397	918-822	.528	

BOLD indicated years West Virginia made SAL Playoffs

All-Time Regular Season Records vs. Opponents

TEAM	HOME	AWAY	OVERALL	TEAM	HOME	AWAY	OVERALL
Delmarva	55-41	32-35	87-76	Asheville	21-31	26-30	47-61
Greensboro	50-37	41-45	91-82	Augusta	14-11	19-27	33-38
Hagerstown	43-41	36-52	79-93	Charleston	22-25	19-29	41-54
Hickory	41-27	26-34	67-61	Greenville	22-9	16-22	38-31
Kannapolis	29-30	42-34	71-64	Lexington	69-60	73-56	142-116
Lakewood	55-45	37-36	92-81	Rome	10-13	20-23	30-36
Lake County ²	20-16	22-12	42-28	Columbia	6-2	5-6	11-8
				$Columbus^{1}$	6-2	1-3	7-5
				Bowling Green3	1-3	4-4	5-7
				Savannah4	23-16	14-16	37-32

West Virginia Power Midseason All-Stars

2006 (Eastlake, OH)	
2007 (Rollie, GA)	Darren Ford (OF), Mike McClendon (RHP), E.J. Shanks (RHP)
2008 (Greenshoro, NC)	Lee Haydel (OF), Jonathan Lucroy (C)
2000 (Greensboro, 110)	
	Calvin Anderson (INF), Chase d'Arnaud (INF), Rudy Owens (LHP)
	Ramon Cabrera (C), Aaron Baker (INF)
2011 (Salisbury, MD)	Brandon Cumpton (RHP), Dan Grovatt (OF), Jameson Taillon (RHP)
2012 (Charleston, SC)	
2014 (Hickory, NC)	
2015 (Asheville, NC)	
	Junior Lopez (RHP), Chase Simpson (INF)
2016 (Lexington, KY)	
	Trae Arbet (INF), Jordan Jess (LHP)
	Ty Moore (OF), Cam Vieaux (LHP)

¹ The Columbus Catfish moved to Bowling Green, KY, following the 2008 season.
² The Lake County Captains moved to the Midwest League following the 2009 season.

The Bowling Green Hot Rods moved to the Midwest League following the 2009 season.

The Savannah Sand Gnats moved to Columbia, SC, following the 2015 season.

	West V	/irgini	ia Power A	Annual Al	l-Stars	
2006		Angel Sa	lome (C) 20 1	12	Alen Hanson	1 (SS)
			\ /		Gregory Polanco	
		W1ll I1	\ /		Josh Bel	. /
	L	orenzo C	Cain (OF)		Tyler Glasnow (RHP)
	Т				JaCoby Jone	
		•				
	•••••				Yeudy Garcia (
	Stef	fan Wils	on (INF)		Michael Suchy	7 (OF)
		Caleb Gi	ndl (OF) 201	16	Mitch Keller (RHP)
	Ru				·	. /
	West Vi	irginia	a Power Po	ostseason	Results	
2007					Crawdads (Pirates)	
DATE	SITE	RESULT		LOSER	SAVE	ATT.
September 5	Hickory	W, 12-2	Alexandre Periard	Michael Crotta	None	2,671
September 7	West Virginia	L, 13-7	Rafael Delossantos	Shawn Ferguson		2,190
September 8	West Virginia	W, 9-4	Donovan Hand	Jared Hughes	None	1,479
•		West Vi	irginia wins Best-of-T	Three Series 2-1		
	2007 South At	lantic Leag	ue Championship Se	eries vs. Columbus	Catfish (Rays)	
DATE	SITE	RESULT	WINNER	LOSER	SAVE	ATT.
September 10	West Virginia	L, 5-2	Heath Rollins	Alexandre Periare	d Neal Frontz	1,172
September 11	West Virginia	L, 5-2	Jeremy Hall	Shawn Ferguson	None	2,231
September 13	Columbus	L, 6-0	Wilton Noel	Jared Sutton	None	1,317
	Columbus wins	Best-of-Fiv	e Series 3-0 to win So	outh Atlantic League	· Championship	
2008 S	outh Atlantic L	eague Divis	ion Championship S	eries vs. Lake Cou	nty Captains (Indians)
DATE	SITE		WINNER	LOSER	SAVE	ATT.
September 3	West Virginia	L, 10-4	Joseph Mahalic	R.J. Seidel	None	1,783
September 5	Lake County	W, 10-0	Evan Anundsen	Christopher Arch		3,853
September 6	Lake County	W, 4-1 West Vi	Mike Ramlow irginia wins Best-of-T	Jonathan Holt Three Series 2-1	Rob Wooten	2,137
20	008 South Atlan	rtic League	Championship Serie	es vs. Augusta Gree	niackets (Giants)	
						ATT
DATE September 8	SITE	RESULT L, 9-3	WINNER Craig Clark	LOSER R.J. Seidel	SAVE None	ATT. 1,349
September 9	Augusta Augusta	L, 5-1	Madison Bumgarne		Mitch Lively	1,549
September 11	West Virginia	L, 3-1 L, 4-3	Scott Barnes		Andrew De La Garza	2,715
			e Series 3-0 to win Se			_,,
2013	South Atlantic	League Div	ision Championship	Series vs. Hagersto	own Suns (Nationals)	
DATE	SITE	RESULT	WINNER	LOSER	SAVE	ATT.
September 4	West Virginia	L, 6-1	Austin Voth	Tyler Glasnow	None	4,839
September 6	Hagerstown	W, 6-3	Jhondaniel Medina	Justin Thomas	Cesar Lopez	1,598
September 7	West Virginia	L, 6-2 Hagers	Kylin Turnbull stown wins Best-of-T	Luis Heredia hree Series 2-1	Ronald Pena	998
2015	South Atlantic	League Divi	ision Chamnionshin	Series vs. Hickory	Crawdads (Rangers)	
						ATETE
DATE September 0	SITE West Virginia	RESULT W, 4-2		LOSER Vohander Mende	SAVE Nick Neumann	ATT. 4,356
September 9 September 11	West Virginia Hickory	W, 4-2 L, 6-3	Austin Coley Dillon Tate	Stephen Tarpley	z Nick Neumann Scott Williams	2,409
September 12		L, 0-3	Collin Wiles	Vendy Garcia	Scott Williams	1 288

1,288

Hickery wins Best-of-Three Series 2-1

Yeudy Garcia

Scott Williams

Collin Wiles

September 12 Hickory

L, 1-0

West Virginia Power Records

		Single	Season -	Offense		
	Average	singre	Secison	Ojjense	Stolen Bases	
(min. 2.7	PA/league ga	ames)	1.	D. Ford	69	2006
1. A. Lefave	.345	2007*	2.	T. Polo	46	2015
2. E. Fryer	.335	2008*	3.	B. Brewer	42	2007
3. T. Green	.327	2007	4.	G. Polanco	40	2012
4. G. Polanco	.325	2012	5.	H. Iribarren	38	2005
5. A. Hanson	.309	2012	6.	W. Gourley	36	2013
6. L Cain	.307	2006	7.	E. Chambers	35	2010
C. Gindl	.307	2008		R. Grossman	35	2009
W. Gourley	.304	2013		A. Hanson	35	2012
M. Brantley	.300	2006	10). Two tied w/ 3		
10. A. Baur	.298	2017			Doubles	
	ome Runs			D. Gamache	40	2012
1. S. Chapman	24	2007		C. Gindl	38	2008
2. J. Jones	23	2014	3.	J. Bell	37	2013
3. S. Wilson	19	2008		J. Cunninghar		2010
4. A. Baker	18	2010		J. Howard	37	2011
W. Garcia	18	2012		D. Rubinstein		2010
5. S. Allie	17	2013	7.	L. Cain	36	2006
M. Gamel	17	2006		J. Osuna	36	2012
A. Lefave	17	2007		J. Luplow	36	2015
6. Three tied w/ 16			10). Three tied w/		
				4 **	Triples	20124
Rui	ns Batted In		1.	A. Hanson	13	2012*
1. S. Wilson	100	2008	2	A. Vasquez	13	2011*
2. S. Chapman	89	2007		Q. Latimore	10	2009
3. Z. Wheeler	89	2008	4.	A. Escobar	8	2005
4. M. Gamel	88	2006		L. Haydel	8	2008
5. T. Green	86	2007	7	H. Iribarren	8	2005
6. G. Polanco	85	2012	/.	B. Brewer	7 m 7	2007
A. Salome	85	2006		J. Cunninghar	n / 7	2010
8. C. Caufield	84	2007		C. Hughston	7	2016
9. C. Gindl	81	2008	1.0	M. Rojas Jr.	•	2011
10. A. Baker	79	2010	10). Five tied w/6	Walks	
	Hits		1.	E. Chambers	92	2010*
1. L. Cain	162	2006		J. Howard	78	2011
 C. Gindl L. Haydel 	156 154	2008 2008		R. Grossman	75 71	2009
4. A. Hanson	151	2012		M. Tolman K. Holmberg	71 70	2016 2007
4. C. Caufield	149	2007		M. Moroff	65	2013
5. A. Lefave	146	2007		D. Maggi	64	2011
6. M. Gamel	142	2006	8.	C. Gindl	63	2008
G. Polanco 8. A. Escobar	142 141	2012 2005		C. Simpson	63	2015
H. Iribarren	141	2005	9.	Three tied w/	61	
	Runs				Strikeouts	
1. C. Caufield	100	2007	1.	B. Brewer	170	2007*
2. A. Hanson	99	2012*		R. Grossman	164	2009
3. D. Ford	93	2006		C. Hughston	154	2016
4. L. Cain	91 91	2006		C. Gindl R. Noris	144 144	2008 2010
S. Wilson 6. A. Lefave	91	2008 2007		S. Chapman	137	2010
7. C. Gindl	86	2007		D. Ford	133	2006
8. G. Polanco	84	2012	8.	J. Cunninghar		2010
9. R. Grossman	83	2009		W. Garcia	131	2012
10. Two tied w/ 80			10). J. Brito	123	2010

West Virginia Power Records

Single Season - Pitching			Miscellaneous				
_	Wins	0	Longest Nine Inning Game (Time)				
1. A. Colev	16	2015*	1. 8/24/07 @ HIC 3:46 12-11 L				
2. E. Anundsen	12	2008	2. 6/07/14 @ HIC 3:43 8-7 L				
Yeudy Garcia	12	2015	3. 6/25/09 @ GBO 3:40 11-10 W 4. 4/28/16 @ LEX 3:38 11-10 L				
4. Stephen Tarpley	11	2016	4. 4/28/16 @ LEX 5:38 11-10 L 5. 7/02/16 COL 3:37 7-6 W				
5. W. Inman	10	2006	6. 6/09/06 @ HIC 3:34 9-8 W				
R. Owens	10	2009	7. 7/12/11 HIC 3:33 11-5 L				
L. Escobar	10	2017	8/18/17 @ GVL 3:33 10-8 W				
	ERA		8. 4/24/13 @ CSC 3:32 6-5 L 9. 7/10/09 DEL 3:31 15-5 W				
(min 0.8 IP			9. //10/09 DEL 3.31 13-3 W				
1. W. Inman	1.71	2006	Longest Game (Time)				
2. Y. Garcia	2.10	2015*	1. 8/25/11 @ GBO 5:09 \ 5-4 L (19)				
3. M. Keller	2.46	2016	2. 5/27/11 @ DEL 5:05 5-4 L (19)				
4. S. Tarpley	2.48	2015	3. 7/22/10 SAV 4:57 7-6 W (15)				
5. Y. Gallardo	2.74	2005	4. 7/17/05 @ HAG 4:54 8-5 W (14)				
6. B. Borden	3.16	2014	5. 6/30/14 LAK 4:45 8-7 L (15) 6. 6/24/14 @ DEL 4:30 6-5 W (14)				
7. E. Vera	3.33	2017	4/07/06 DEL 4:30 0-3 W (14)				
8. P. Irwin	3.35	2010	7/17/06 @ LEX 4:30 5-1 L (16)				
9. A. Periard	3.55	2007	8/07/15 @ ASH 4:30 7-5 W (12)				
10. K. McPherson	3.59	2010	10. 4/20/11 @ LWD 4:20 4-3 L (15)				
	ikeouts		Y (G (G)				
1. L. Escobar	168	2017*	Longest Game (Innings)				
2. T. Glasnow	164	2013	1. 5/27/11 @ DEL 19 Innings 5-4 L 8/25/11 @ GBO 19 Innings 5-4 L				
3. W. Inman	134	2006	3. 4/27/07 @ LEX 17 Innings 8-5 W				
4. M. Keller	131	2016	4. 7/17/06 @ LEX 16 Innings 5-1 L				
K. McPherson	124	2010	5. 5/26/05-1 LC 15 Innings 7-4 L				
6. B. Borden	122	2014	6/06/05 @ LAK 15 Innings 9-8 W				
7. N. Kingham	117	2012	7/22/10 @ SAV 15 Innings 7-6 W				
8. Z. Von Rosenberg		2011	6/11/11 @ LWD 15 Innings 4-3 L				
9. G. Kloosterman	113	2005	6/30/14 LWD 15 Innings 8-7 L 7/07/17 @ ROM 15 Innings 3-2 W				
10. Y. Garcia	112	2015	7/07/17 @ KOW 13 mmigs 3-2 W				
	Saves		Home Attendance- Season				
1. N. Neumann	17	2015	Year Openings Attendance Per Game 1, 2007 67 248,766 3,713				
N. Kilcrease	15	2012	1. 200 7 67 248,766 3,713 2. 2006 64 239,721 3,746				
3. R. Hinton	14	2005	3. 2005 66 233,143 3,532				
4. J. Medina	13	2013	4. 2008 64 213,030 3,329				
J. Townsend	13	2011	5. 2009 63 177,691 2,820				
6. J. Eusebio	11	2016	6. 2010 67 172,344 2,572				
B. Stanczyk	11	2005	7. 2011 65 165,994 2,554				
8. C. Frerichs	10	2008	8. 2015 65 160,429 2,468 0. 2012 67 157,875 2,208				
J. Thatcher	10	2006	9. 2012 67 157,875 2,308 10. 2013 64 149,198 2,331				
10. Three tied w/ nin			10. 2013 04 147,176 2,331				
	gs Pitched 150.0*	2016	Home Attendance- Game				
 D. Agrazal A. Coley 	147.2	2016 2015	1. 10,103 6/09/05 LEX 6-0 Loss				
3. E. Anundsen	147.2	2008	2. 9,140 5/27/08 LAK 6-5 Loss				
4. G. Kloosterman	142.2	2005	3. 7,976 6/03/08 LEX 6-3 Loss 4. 7,458 6/21/07 KAN 9-0 Win				
5. A. McRae	137.1	2015	5. 6,897 6/26/08 LEX 8-7 Loss				
6. E. Vera	137.1	2017	6. 6,833 7/04/15 DEL 5-1 Win				
7. L. Escobar	131.2	2017	7. 6,744 7/04/05 LEX 8-2 Win				
8. C. Dickson	129.1	2017	8. 6,730 7/09/09 DEL 5-3 Win				
9. J. Erickson	128.0	2010	9. 6,676 8/17/06 HIC 7-1 Win				
B. Borden	128.0	2014	10. 6,638 8/26/17 HAG 13-2 Loss				
	120.0		* Denotes SAL League Leader				

Offense- 2.7 PA per league game Pitching- Minimum 0.8 IP per league game

LEAGUE INFORMATION



South Atlantic League Information



Mailing/Office Address

13575 58th Street North, Suite 201 Clearwater, FL 33760-3721

Telephone: 727-538-4270 Fax: 727-499-6853

www.southatlanticleague.com E-mail: office@saloffice.com

League Office

President	Eric Krupa
First Vice President	James W. (Chip) Moore
Second Vice President	Craig Brown

South Atlantic League Divisional Structure

Northern Division Southern Division

Delmarva Shorebirds Asheville Tourists
Greensboro Grasshoppers Augusta GreenJackets
Hagerstown Suns Columbia Fireflies
Hickory Crawdads Charleston RiverDogs

Kannapolis Intimidators

Lakewood Blue Claws

Charleston Reverbe
Greenville Drive
Lexington Legends

West Virginia Power Rome Braves

2017 South Atlantic League Playoffs

SAL Division Championship Series

September 6/7

Greenville 4 Charleston 1 (Greenville leads series 1-0) Kannapolis 4 Greensboro 0 (Kannapolis leads series 1-0)

September 8

Kannapolis 3 Greensboro 1 (Kannapolis wins series 2-0)

Charleston 2 Greenville 1 (Series tied 1-1)

September 9

Greenville 5 Charleston 0 (Greenville wins series 2-1)

SAL Championship Series

September 12

Greenville 8 Kannapolis 7 (Greenville leads series 1-0)

September 13

Greenville 2 Kannapolis 0 (Greenville leads series 2-0)

September 14

Kannapolis 5 Greenville 4 (Greenville leads series 2-1)

September 15

Greenville 8 Kannapolis 3 (Greenville wins series 3-1)

2017 South Atlantic League Regular Season Standings

FIRST HALF STANDINGS							
Northern Division							
	\mathbf{W}	L	PCT	GB	Home	Away	Div
*Kannapolis Intimidators	39	29	.574	-	18-17	21-12	24-22
Lakewood BlueClaws	40	30	.571	-	20-14	20-16	30-22
Hagerstown Suns	38	31	.551	1.5	21-14	17-17	25-20
Greensboro Grasshoppers	37	31	.544	2.0	23-14	14-17	25-23
West Virginia Power	30	36	.455	8.0	12-24	18-12	10-14
Delmarva Shorebirds	29	39	.426	10.0	15-16	14-23	22-26
Hickory Crawdads	27	43	.386	13.0	13-22	14-21	17-26
Southern Division							
*Greenville Drive	41	28	.594	_	21-13	20-15	28-21
Columbia Fireflies	40	28	.588	0.5	23-14	17-14	28-13
Rome Braves	38	32	.543	3.5	15-17	23-15	21-17
Lexington Legends	34	35	.493	7.0	16-17	18-18	20-22
Charleston RiverDogs	34	36	.486	7.5	20-18	14-18	21-22
Asheville Tourists	29	39	.426	11.5	10-21	19-18	13-23
Augusta GreenJackets	23	42	.354	16.0	14-17	9-25	22-35
Northern Division	SE	CONI) HALF	STANDING	GS		
	W	L	PCT	GB	Home	Away	Div
#Greensboro Grasshoppers	38	30	.559	-	18-14	20-16	29-22
West Virginia Power	39	31	.557	-	22-12	17-19	22-13
Hickory Crawdads	37	33	.529	2.0	18-17	19-16	23-16
Hagerstown Suns	35	32	.522	2.5	16-16	19-16	26-25
Lakewood BlueClaws	33	36	.478	5.5	18-16	15-20	27-29
Delmarva Shorebirds	30	39	.435	8.5	13-24	17-15	20-34
Kannapolis Intimidators	29	40	.420	9.5	12-23	17-17	20-28
Southern Division							
#Charleston RiverDogs	42	27	.609	_	20-12	22-15	27-20
Asheville Tourists	39	31	.557	3.5	23-15	16-16	31-25
Greenville Drive	38	32	.543	4.5	20-16	18-16	25-25
Rome Braves	36	33	.522	6.0	22-15	14-18	28-21
Augusta GreenJackets	32	38	.457	10.5	14-21	18-17	25-27
Lexington Legends	28	40	.412	13.5	14-21	14-19	13-22
Columbia Fireflies	28	42	.400	14.5	10-22	18-20	20-29

2017 South Atlantic League Regular Season Standings

FINAL OVERALL STANDINGS							
Northern Division							
	\mathbf{W}	L	PCT	GB	Home	Away	Div
Greensboro Grasshoppers	75	61	.551	-	41-28	34-33	54-45
Hagerstown Suns	73	63	.537	2.0	37-30	36-33	51-45
Lakewood BlueClaws	73	66	.525	3.5	38-30	35-36	57-51
West Virginia Power	69	67	.507	6.0	34-36	35-31	32-27
Kannapolis Intimidators	68	69	.496	7.5	30-40	38-29	44-50
Hickory Crawdads	64	76	.457	13.0	31-39	33-37	40-42
Delmarva Shorebirds	59	78	.431	16.5	28-40	31-38	42-60
Southern Division							
	W	L	PCT	GB	Home	Away	Div
Greenville Drive	79	60	.568	-	41-29	38-31	53-46
Charleston RiverDogs	76	63	.547	3.0	40-30	36-33	48-42
Rome Braves	74	65	.532	5.0	37-32	37-33	49-38
Asheville Tourists	68	70	.493	10.5	33-36	35-34	44-48
Columbia Fireflies	68	70	.493	10.5	33-36	35-34	48-42
Lexington Legends	62	75	.453	16.0	30-38	32-37	33-44
Augusta GreenJackets	55	80	.407	22.0	28-38	27-42	47-62

ATTENDANCE REPORT

	Openings	Openings	Lost Total	Average
Greensboro Grasshoppers	67	3	350,743	5,235
Lakewood BlueClaws	65	5	338,544	5,208
Greenville Drive	67	4	328,222	4,899
Columbia Fireflies	66	4	315,034	4,773
Charleston RiverDogs	68	2	305,622	4,494
Lexington Legends	65	2	281,210	4,326
Delmarva Shorebirds	64	6	207,131	3,236
Augusta GreenJackets	65	5	178,269	2,743
Asheville Tourists	68	2	184,019	2,706
Rome Braves	68	1	161,444	2,374
Hickory Crawdads	64	5	136,225	2,129
West Virginia Power	65	5	133,679	2,057
Hagerstown Suns	61	10	84,181	1,380
Kannapolis Intimidators	64	6	69,112	1,080

Total Attendance: 3,073,435

All-Star Game at Columbia, SC (Spirit Communications Park): 4,012

Playoff Attendance (9 GAMES): 23,713

2017 South Atlantic League Regular Season Batting Leaders

	BATTING	TOP 10	(minimu	m 2.7	PA/leag	ue game	es)	
BATTER	CLUB	AVG	` <i>G</i>	AB	R	H	HR	RBI
Rivera, Emmanuel	LEX	.310	122	464	60	144	12	72
Nelson, James	GBO	.309	102	395	41	122	7	59
*Baur, Albert	WV	.298	106	392	56	117	8	65
*Florial, Estevan	CSC	.297	91	344	64	102	11	43
#Ventura, Randy	ROM	.294	95	381	46	112	1	16
Cendrola, Lorenzo	GVL	.285	93	354	47	101	4	34
							14	
*Abreu, Willie	ASH	.283	119	477	73	135		78
*Billingsley, Cole	DEL	.282	120	461	66	130	3	31
Pache, Cristian	ROM	.281	119	469	60	132	0	42
Espinal, Santiago	GVL	.280	123	492	64	138	4	46
	GAMES						RCENTAGE	
#Taveras, Leody Remillard, Zach	HIC KAN	134 133			noz, Carlos ner, Brand		WV CSC	.386 .380
Roman, Mitch	KAN	133			ial, Esteva		CSC	.373
#Perkins, Blake	HAG	129			r, Albert		WV	.367
*Palmeiro, Preston	DEL	127			a, Emman	uel	LEX	.364
						aan a n	on one on	
#Taveras, Leody	AT BATS HIC	522		*Hall	SLU , Darick	GGING P	ERCENTAGE LWD	.533
Roman, Mitch	KAN	516			, Darick vin, Rolda	ni	GVL	.489
Espinal, Santiago	GVL	492			ıl, Estevan		CSC	.483
*Palmeiro, Preston	DEL	491			am, Isiah		CSC	.468
*Melendez, Manuel	ASH	488		River	a, Emman	uel	LEX	.468
117	ME DUNC					STOLEN	DACEC	
*Hall, Darick	OME RUNS LWD	27		Hill,	Tvler	STOLEN	GVL	42
Grim, Gerrion	DEL	17			eu, Willie		ASH	40
*Johnson, Daniel	HAG	17			pp, Aaron		GBO	34
*Lee, Khalil	LEX	17			, Cristian		ROM	32
3 oth	ers tied at 16.			*Mel	endez, Ma	nuel	ASH	32
*11 11 15 1	RBI	0.6				RUNS S	CORED	
*Hall, Darick #Gilliam, Isiah	LWD CSC	96 85		#Perk	ins, Blake	KUNS S	HAG	105
*Scott, Ryan	GVL	79			am, Isiah		CSC	80
*Abreu, Willie	ASH	78			endez, Ma	nuel	ASH	78
*Palmeiro, Preston	DEL	77			eu, Willie		ASH	73
	*******			#Tave	eras, Leody	/	HIC	73
Rivera, Emmauel	HITS LEX	144				TOTAL	BASES	
Espinal, Santiago	GVL	138		*Hall	, Darick	101.11	LWD	227
*Abreu, Willie	ASH	135		*Abre	eu, Willie		ASH	221
Fabian, Sandro	AUG	133			a, Emman	uel	LEX	217
Pache, Cristian	ROM	132			g, Jake		DEL	212
r	OUBLES			#Gilli	am, Isiah		CSC	208
*Ring, Jake	DEL	36				STRIKI	EOUTS	
Baldwin, Roldani	GVL	35		*Lee,	Khalil		LEX	171
#Gilliam, Isiah	CSC	33			o, Micker		KAN	149
McKenna, Ryan	DEL	33			kovic, Jac	ob	ASH	145
*Abreu, Willie	ASH	32			pp, Aaron		GBO	142
	FRIPLES	9		*Gun	solus, Mite	eneii	GVL	141
*Tejeda, Anderson Pache, Cristian	HIC ROM	8				BASE ON	IRALLS	
*Hoekstra, Kurt	ROM	7		#Perk	ins, Blake	DAISE OF	HAG	72
Crinella, Frank	DEL	7			solus, Mite	chell	GVL	69
#Taveras, Leody	HIC	7		*Lee,	Khalil		LEX	65
					pp, Aaron		GBO	59
	A-BASE HITS			*Wag	ner, Brand	lon	CSC	57
*Hall, Darick	LWD	56						
*Ring, Jake	DEL	54 52						
*Abreu, Willie #Gilliam, Isiah	ASH CSC	52						
Baldwin, Ronaldi	GVL	50		.	C II	1 1	// G : 1	TT'
,				*- L	eft Han	aed	# - Switch	1 Hitter

2017 South Atlantic League Regular Season Pitching Leaders

PIT	CHING T	OP 10 (m	inimum 0.	.8 IP/league g	games)			
PITCHER	CLUB	W-L	ERA	IP	H	BB	so	
*Wells, Alex	DEL	11-5	2.38	140.0	118	10	113	
Wilson, Bryse	ROM	10-7	2.50	137.0	105	37	139	
*Fanti, Nick	LWD	9-2	2.54	120.1	87	28	121	
*Wentz, Joey	ROM	8-3	2.60	131.2	99	46	152	
Requena, Alejandro	LWD	9-4	2.74	128.0	109	25	104	
Perez, Freicer	CSC	10-3	2.74	123.2	96	45	117	
· · · · · · · · · · · · · · · · · · ·	LWD	8-7	2.99	114.1	117	23	105	
*Falter, Bailey								
*Mazza, Domenic	AUG	7-9	3.01	119.2	109	20	97	
Medina, Adonis	LWD	4-9	3.01	119.2	103	39	133	
King, Michael	GBO	11-9	3.14	149.0	141	21	106	
WIN					NGS PIT			
*Mills, McKenzie	HAG	12 11		impal, Lucas		DEL		150.0 149.1
King, Michael Requena, Hildemaro	GBO GVL	11		ggs, Dustin ng, Michael		GBO GBO		149.1
*Wells, Alex	DEL	11		io, Erick		ASH		148.1
5 others tie	d at 10.			ntos, Antonio		ASH		147.0
SAVES					WALKO			
Hibbs, Will	LWD	20	Wo	oods, Stephen	WALKS	AUG		64
Bray, Jake	DEL	18		cobar, Luis		WV		60
Ruotolo, Patrick	AUG	17	Pir	nt, Riley		ASH		59
4 others tie	d at 13.			eabrooke, Travis		DEL		54
GAM	FS		*D	avila, Garrett]	LEX		52
Fernandez, Julian	ASH	51		HOME I	RUNS AL	LOWE	ED	
Oakley, Kenny	ASH	45		ggs, Dustin		GBO		23
Riggs, Nolan	AUG	44		io, Erick		ASH		18
Ruotolo, Patrick 2 others tie	AUG	44		ntos, Antonio Vells, Alex		ASH DEL		17 16
2 others ne	u at 43.		V		hers tied a			10
GAMES ST	ARTED ASH	27	0.	Of! I	LOSSES	LEX		12
Santos, Antonio Walker, Jeremy	ROM	27		mez, Ofreidy Ison, Nick		CSC		12
6 others tie		27	110		hers tied a			12
GAMES FII Ruotolo, Patrick	AUG	43	*17*	Vells, Alex	WHIP	DEL		0.91
Hibbs, Will	LWD	36		anti, Nick		LWD		0.91
Bray, Jake	DEL	35		llson, Bryse		ROM		1.04
Humphreys, Reid	ASH	31		quena, Alejandro		LWD		1.05
Mundell, Garrett	CSC	26	*N	fazza, Domenic		AUG		1.08
STRIKE	OUTS							
Escobar, Luis	WV	168		OPPON	ENT'S A	VERAC	ŝΕ	
*Wentz, Joey	ROM	152		cobar, Luis		WV		.200
Wilson, Bryse	ROM	139		anti, Nick		LWD		.200
Medina, Adonis *Fanti, Nick	LWD LWD	133 121		Ventz, Joey Ilson, Bryse		ROM ROM		.209
Tallu, INICK	LWD	121		rez, Freicer		CSC		.213
COMPLETE								
Gonzalez, Harol	COL	3						
*Mazza, Domenic Vera, Eduardo	AUG <i>WV</i>	3 3	*17	scorcia, Kevin	HOLDS	KAN		12
7 others tie		3		ennis, Matt		ASH		9
, omers th				ggs, Nolan		AUG		9
SHUTO			Fe	rnandez, Julian		ASH		8
*Mazza, Domenic	AUG	2	*L	ane, Trevor	•	COL		8
14 others ti	ed at 1.							

*-Left-Handed

2017 SAL Awards & Postseason All-Stars

Most Valuable Player: Most Outstanding Pitcher: Most Outstanding Major League Prospect: Darick Hall - Lakewood Joey Wentz - Rome Estevan Florial - Charleston

Pos.	Player	Club	MLB Parent Club
C	Roldani Baldwin	Greenville	Boston
1B	Darick Hall	Lakewood	Philadelphia
2B	Jake Noll	Hagerstown	Washington
SS	Emmanuel Rivera	Lexington	Kansas City
3B	Jose Gomez	Asheville	Colorado
UT INF	James Nelson	Greensboro	Miami
OF	Daniel Johnson	Hagerstown	Washington
OF	Estevan Florial	Charleston	New York (AL)
OF	Willie Abreu	Asheville	Colorado
UT OF	Jake Ring	Delmarva	Baltimore
DH	Micker Adolfo	Kannapolis	Chicago (AL)
RHP	Bryse Wilson	Rome	Atlanta
LHP	Joey Wentz	Rome	Atlanta
RP	Will Hibbs	Lakewood	Philadelphia
Manager	Darren Fenster	Greenville	Boston
Coach	Dan Meyer	Rome	Atlanta

The South Atlantic League Postseason All-Star Team is voted on annually by the 14 South Atlantic League Team's Field Managers, General Managers, Sports Writers and Broadcasters, with a total of 56 votes tallied each season.

The Postseason All-Stars are announced towards the conclusion of every season by South Atlantic League President Eric Krupa.



Asheville Tourists

Augusta GreenJackets



Colorado Rockies affiliate since 1994 McCormick Field 30 Buchanan Place

> Asheville, NC 28801 Phone: 828-258-0428 Fax: 828-258-0320

Website: www.theashevilletourists.com email: info@theashevilletourists.com

Field Staff

Manager	Robinson Cancel
Pitching Coach	Ryan Kibler
	Norberto Martin

2018 Schedule (7)

4/19	Charleston	7:05 pm
4/20	Charleston	7:05 pm
4/21	Charleston	2:05 pm
4/22	Charleston	2:05 pm
7/27	Charleston	7:05 pm
7/28	Charleston	6:05 pm
7/29	Charleston	2:05 pm

2017 Series:

2 - 3

Power vs. Tourists All-Time Series: 47-61

All-Time Record at Home:

21-31

All-Time Record at Asheville:

26-30





San Francisco Giants affiliate since 2005 SRP Park

187 Railroad Ave.

North Augusta, SC 29841 Phone: 803-349-9467 Fax: 706-736-1122

Website: www.greenjacketsbaseball.com email: info@greenjacketsbaseball.com

Field Staff

Manager	Jolbert Cabrera
Pitching Coach	Clay Rapada
Hitting Coach	Thomas Neal

2018 Schedule (11)

5/01	Charleston	7:05 pm
5/02	Charleston	7:05 pm
5/03	Charleston	7:05 pm
6/11	Augusta	7:05 pm
6/12	Augusta	7:05 pm
6/13	Augusta	7:05 pm
6/14	Augusta	7:05 pm
8/02	Charleston	7:05 pm
8/03	Charleston	7:05 pm
8/04	Charleston	6:05 pm
8/05	Charleston	2:05 pm

2017 Series:

3-4

Power vs. GreenJackets All-Time Series:

33-38

All-Time Record at Home:

14-11

All-Time Record at Augusta:

19-27



Charleston RiverDogs

Columbia Fireflies



New York Yankees affiliate since 2005 Joseph P. Riley Jr. Park 360 Fishburne St. Charleston, SC 29403 Phone: 843-723-7241 Fax: 843-723-2641

Website: www.riverdogs.com email: admin@riverdogs.com

Field Staff

Manager	Julio Mosquera
Pitching Coach	
Hitting Coach	

2018 Schedule (11)

4/16	Charleston, SC	7:05 pm
4/17	Charleston, SC	7:05 pm
4/18	Charleston, SC	11:05 am
8/18	Charleston, WV	6:05 pm
8/19	Charleston, WV	2:05 pm
8/20	Charleston, WV	7:05 pm
8/21	Charleston, WV	7:05 pm
8/31	Charleston, SC	7:05 pm
9/01	Charleston, SC	6:05 pm
9/02	Charleston, SC	5:05 pm
9/03	Charleston, SC	2:05 pm

2017 Series:

8-8

Power vs. RiverDogs All-Time Series: 41-54

All-Time Record at Home: 22-25

All-Time Record at Charleston: 19-29





New York Mets affiliate since 2007 Spirit Communications Park 1640 Freed Street Columbia, SC 29201

Phone: 803-726-4487 Fax: 803-726-3126 Website: www.columbiafireflies.com email: info@columbiafireflies.com

Field Staff

Manager	Pedro Lopez
Pitching Coach	
Hitting Coach	Ender Chavez

2018 Schedule (10)

	ZUIU Delleuule	(10)
5/21	Columbia	7:05 pm
5/22	Columbia	7:05 pm
5/23	Columbia	11:05 am
5/24	Columbia	7:05 pm
7/30	Columbia	7:05 pm
7/31	Columbia	7:05 pm
8/01	Columbia	7:05 pm
8/15	Charleston	7:05 pm
8/16	Charleston	7:05 pm
8/17	Charleston	7:05 pm

2017 Series:

3-1

Power vs. Fireflies All-Time Series:

11-8

All-Time Record at Home:

6-2

All-Time Record at Columbia:



Delmarva Shorebirds

Greensboro Grasshoppers



Baltimore Orioles affiliate since 1997 Arthur W. Perdue Stadium 6400 Hobbs Rd. Salisbury, MD 21804 Phone: 410-219-3112 Fax: 410-219-9164

Website: www.theshorebirds.com email: info@theshorebirds.com

Field Staff Manager.....Buck Britton

Pitching	Coach	Justin Lord
Hitting (Coach	Bobby Rose
2018 Schedule (7)		
6/15	Charleston	7:05 pm
6/16	Charleston	6:05 pm
6/17	Charleston	2:05 pm
7/14	Charleston	6:05 pm
7/15	Charleston	2:05 pm
7/16	Charleston	7:05 pm
7/17	Charleston	12:05 pm

2017 Series: 8-3

Power vs. Birds All-Time Series: 87-76

All-Time Record at Home: 55-41

All-Time Record at Delmarva: 32-35





Miami Marlins affiliate since 2003 First National Bank Field 408 Bellmeade St. Greensboro, NC 27401 Phone: 336-268-2255

Fax: 336-273-7350 Website: www.gsohoppers.com email: info@gsohoppers.com

Field Staff

Manager	Todd Pratt
	Mark DiFelice
	Frank Moore

2018 Schedule (6)

6/01	Greensboro	7:00 pm
6/02	Greensboro	7:00 pm
6/03	Greensboro	7:00 pm 2:00 pm
8/07	Greensboro	7:00 pm
8/08	Greensboro	7:00 pm
8/09	Greensboro	7:00 pm

2017 Series: 2-5

Power vs. Grasshoppers All-Time Series: 91-82

All-Time Record at Home:

All-Time Record at GBO: 41-55



Greenville Drive

Hagerstown Suns



Boston Red Sox affiliate since 2005 Fluor Field 945 S. Main St. Greenville, SC 29601 Phone: 864-240-4500 Fax: 864-240-4501

Website: www.greenvilledrive.com email: info@greenvilledrive.com

Field Staff

Manager	Iggy Suarez
Pitching Coach	
Hitting Coach	
Titting Coacii	willon veras

2018 Schedule (4)

4/05	Charleston	7:05 pm
4/06	Charleston	7:05 pm
4/07	Charleston	2:05 pm
4/08	Charleston	2:05 pm

2017 Series: 2-2.

Power vs. Drive All-Time Series: 38-31

All-Time Record at Home: 22-9

All-Time Record at Greenville: 16-22





Washington Nationals affiliate since 2007 Municipal Satdium 274 East Memorial Boulevard Hagerstown, MD 21740 Phone: 301-791-6266 Fax: 301-791-6066

Website: www.hagerstownsuns.com email: info@hagerstownsuns.com

Field Staff

Manager	Patrick Anderson
	Tim Redding
	Amaury Garcia

2018 Schedule (14)

	2010 201104410 (11)	
5/09	Hagerstown	7:05 pm
5/10	Hagerstown	7:05 pm
5/11	Hagerstown	7:05 pm
6/30	Hagerstown	6:05 pm
7/01	Hagerstown	2:05 pm
7/02	Hagerstown	7:05 pm
7/03	Hagerstown	7:05 pm
7/07	Charleston	6:05 pm
7/08	Charleston	2:05 pm
7/09	Charleston	7:05 pm
8/27	Charleston	7:05 pm
8/28	Charleston	7:05 pm
8/29	Charleston	7:05 pm
8/30	Charleston	7:05 pm

2017 Series:

Power vs. Suns All-Time Series: 79-93

All-Time Record at Home: 43-41

All-Time Record at Hagerstown: 36-52



Hickory Crawdads

Kannapolis Intimidators



Texas Rangers affiliate since 2009 LP Frans Stadium 2500 Clement Blvd. Hickory, NC 28601 Phone: 828-322-3000 Fax: 828-322-6137

Website: www.hickorycrawdads.com email: crawdad@hickorycrawdads.com

Field Staff

Manager	Matt Hagen		
Pitching Coach			
Hitting Coach	Chase Lambin		
111111111111111111111111111111111111111			

2018 Schedule (20)

	2016 Schedule (20)	
4/12	Hickory	7:00 pm
4/13	Hickory	7:00 pm
4/14	Hickory	6:00 pm
4/15	Hickory	3:00 pm
5/4	Charleston	7:05 pm
5/5	Charleston	6:05 pm
5/6	Charleston	2:05 pm
5/7	Charleston	7:05 pm
6/08	Hickory	7:00 pm
6/09	Hickory	6:00 pm
6/10	Hickory	3:00 pm
6/21	Hickory	7:00 pm
6/22	Hickory	7:00 pm
6/23	Hickory	7:00 pm
6/27	Charleston	7:05 pm
6/28	Charleston	7:05 pm
6/29	Charleston	7:05 pm
7/11	Hickory	7:00 pm
7/12	Hickory	7:00 pm
7/13	Hickory	7:00 pm

2017 Series:

Power vs. Crawdads All-Time Series: 67-61 All-Time Record at Home:

All-Time Record at Home: 41-27 All-Time Record at Hickory:

26-34





Chicago White Sox affiliate since 2003 Intimidators Stadium 2888 Moose Rd. Kannapolis, NC 28083 Phone: 704-932-3267 Fax: 704-938-7040

Website: www.intimidatorsbaseball.com email: info@intimidatorsbaseball.com

Field Staff

Manager	Justin Jirschele
	Jose Bautista
	Jamie Dismuke

2018 Schedule (8)

5/25	Charleston	7:05 pm
5/26	Charleston	6:05 pm
5/27	Charleston	2:05 pm
5/28	Charleston	2:05 pm
7/23	Kannapolis	7:05 pm
7/24	Kannapolis	7:05 pm
7/25	Kannapolis	7:05 pm
7/26	Kannapolis	7:05 pm

2017 Series:

3-3

Power vs. Intimidators All-Time Series: 71-64

All-Time Record at Home: 29-30

All-Time Record at Kannapolis: 42-34



Lakewood Blueclaws

Lexington Legends



Philadelphia Phillies affiliate since 2001

FirstEnergy Park 2 Stadium Way Lakewood, NJ 08701 Phone: 732-901-7000 Fax: 732-901-3967

Website: www.blueclaws.com email: info@blueclaws.com

Field Staff

Manager	Marty Malloy
Pitching Coach	
Hitting Coach	

2018 Schedule (10)

<i>')</i> I
7:05 pm
7:05 pm
10:35 am
4:05 pm
1:05 pm
6:35 pm
6:35 pm
2:05 pm
7:05 pm
7:05 pm

2017 Series:

6-4

Power vs. BlueClaws All-Time Series: 92-81

All-Time Record at Home: 55-45

All-Time Record at Lakewood: 37-36





Kansas City Royals affiliate since 2013 Whitaker Bank Ballpark

207 Legends Lane Lexington, KY 40505 Phone: 859-252-4487 Fax: 859-252-0747

Website: www.lexingtonlegends.com email: webmaster@lexingtonlegends.com

Field Staff

Manager	Scott Thorman
Pitching Coach	Scott Thorman Mitch Stetter
Hitting Coach	Jesus Azuaje

2018 Schedule (20)

1/27	T'	7.05
4/27	Lexington	7:05 pm
4/28	Lexington	6:35 pm
4/29	Lexington	2:05 pm
5/17	Charleston	7:05 pm
5/18	Charleston	7:05 pm
5/19	Charleston	6:05 pm
5/20	Charleston	2:05 pm
5/29	Lexington	7:05 pm
5/30	Lexington	1:05 pm
5/31	Lexington	7:05 pm
6/5	Charleston	7:05 pm
6/6	Charleston	7:05 pm
6/7	Charleston	7:05 pm
7/4	Charleston	7:05 pm
7/5	Charleston	7:05 pm
7/6	Charleston	7:05 pm
7/19	Lexington	7:05 pm
7/20	Lexington	7:05 pm
7/21	Lexington	6:35 pm
7/22	Lexington	2:05 pm
	2017 Comings	. · · ·

2017 Series: 13-12

Power vs. Legends All-Time Series: 142-116

All-Time Record at Home: 69-60

All-Time Record at Lexington:



Rome Braves



Atlanta Braves affiliate since 2003 State Mutual Stadium 755 Braves Blvd. Rome, GA 30161 Phone: 706-378-5100 Fax: 706-368-6525

Website: www.romebraves.com email: rome.braves@braves.com



Field Staff

	edule (12)
Hitting Coach	Bobby Moore
Pitching Coach	Dan Meyer
Manager	Ralph Wheeler

	2018 Schedule	(12)
4/23	Charleston	7:05 pm
4/24	Charleston	10:35 am
4/25	Charleston	7:05 pm
4/26	Charleston	7:05 pm
8/10	Rome	7:00 pm
8/11	Rome	6:00 pm
8/12	Rome	2:00 am
8/13	Rome	7:00 pm
8/23	Rome	7:00 pm
8/24	Rome	7:00 pm
8/25	Rome	6:00 am
8/26	Rome	2:00 pm

2017 Series: 6-10

Power vs. Braves All-Time Series: 30-36

All-Time Record at Home: 10-13

All-Time Record at Rome:

South Atlantic League Media Relations Contacts

Club	Contact	Office	Fax				
West Virginia	David Kahn	304-344-2287	304-344-0083				
	dkahn@wvpower.com						
Asheville	Doug Maurer	828-258-0428	828-258-0320				
	dmaurer@theashevilletourists.com						
Augusta	Joe Laurendi	706-922-9467	706-736-1122				
	jlaurendi@greenjacketsbaseb						
Charleston	Matt Dean	843-577-3647	843-723-2641				
	mdean@riverdogs.com						
Delmarva	Will DeBoer	410-219-3112	410-219-9164				
a ,	wdeboer@theshorebirds.com	22 (2 () 22 = =	22 (222 222				
Greensboro	Katie Dannemiller	336-268-2255	336-273-7350				
C	katie@gsohoppers.com Cameron White	964 240 4500	964 240 4501				
Greenville		864-240-4500	864-240-4501				
Hagerstown	cameron@greenvilledrive.con Shawn Murnin	n 301-791-6266	301-791-6066				
Hagerstown	shawn.murnin@hagerstownsuns.com						
Hickory	Ashley Salinas	828-322-3000	828-322-6137				
Hickory	asalinas@hickorycrawdads.com						
Kannapolis	Trevor Wilt	704-932-3267	704-938-7040				
	twilt@intimidatorsbaseball.co		70.700.7010				
Lakewood	Greg Giombarrese	732-901-7000	732-901-3967				
	ggiombarrese@blueclaws.com	n					
Lexington	Emma Tiedemann	859-252-4487	859-252-0747				
· ·	etiedemann@lexingtonlegend.	s.com					
Rome	Jim Jones	706-368-9388	706-368-6525				
	jim.jones@romebraves.com						
Columbia	Kevin Fitzgerald	803-726-4487	803-726-3126				
	kfitzgerald@columbiafireflies.	com					

2018 Pow SCIEDULE

SUN	MON	TUE	WED	THU	FRI	SAT
	AP	RIL		5 GVL 7:05 PM	6 GVL 7:05 PM	7 GVL 2:05 PM
8	9	10	11	12	13	14
GVL 2:05 PM	LWD 7:05 PM	LWD 7:05 PM	LWD 10:35 AM	@HIC 7:00 PM	@HIC 7:00 PM	@HIC 6:00 PM
15	16	17	18	19	20 🕌	21
@HIC 3:00 PM	@CSC 7:05 PM	@CSC 7:05 PM	@CSC 11:05 AM	ASH 7:05 PM	ASH 7:05 PM	ASH 2:05 PM
22	23	24	25	26	27	28
ASH 2:05 PM	ROM 7:05 PM	ROM 10:35 AM	ROM 7:05 PM	ROM 7:05 PM	@LEX 7:05 PM	@LEX 6:35 PM
29	30					
@LEX 2:05 PM	OFF					

	SUN	MON	TUE	WED	THU	FRI	SAT		
			IINI			1	2		
	JUNE @GBO @GBO 7:00 PM								
	3	4	5	6	7	8	9		
	@GBO 2:00 PM	OFF	LEX 7:05 PM	LEX 7:05 PM	LEX 7:05 PM	@HIC 7:00 PM	@HIC 6:00 PM		
	10	11	12	13	14	15 🌞	16		
	@HIC 3:00 PM	@AUG 7:05 PM	@ AUG 7:05 PM	@AUG 7:05 PM	@AUG 7:05 PM	DEL 7:05 PM	DEL 6:05 PM		
4	17	18	19	20	21	22	23		
	DEL 2:05 PM		SAL ALL-STAR GAME @GBO		@HIC 7:00 PM	@HIC 7:00 PM	@HIC 7:00 PM		
	24	25	26	27	28	29 🌞	30		
0.0747.10	LWD 2:05 PM	LWD 7:05 PM	LWD 7:05 PM	HIC 7:05 PM	HIC 7:05 PM	HIC 7:05 PM	@HAG 6:05 PM		

,	SUN	MON	TUE	WED	THU	FRI	SAT
		GU		1 @COL 7:05 PM	2 AUG 7:05 PM	3 AUG 7:05 PM	4 AUG 6:05 PM
	AUG 2:05 PM	6 OFF	7 @GBO 7:00 PM	8 @GBO 7:00 PM	9 @GBO 7:00 PM	10 @ROM 7:00 PM	11 @ROM 6:00 PM
	2 ROM 2:00 PM	@ROM 7:00 PM	0FF	15 COL 7:05 PM	16 COL 7:05 PM	17 ** COL 7:05 PM	18 CSC 6:05 PM
19	9 CSC 2:05 PM	20 CSC 7:05 PM	21 CSC 7:05 PM	22 OFF	23 @ROM 7:00 PM	24 @ROM 7:00 PM	25 @ROM 6:00 PM
	6 ROM 2:00 PM	27 HAG 7:05 PM	28 HAG 7:05 PM	29 HAG 7:05 PM	30 HAG 7:05 PM	31 @CSC 7:05 PM	

1						
SUN	MON	TUE	WED	THU	FRI	SAT
		1	2	3	4 💥	5
		AUG 7:05 PM	AUG 7:05 PM	AUG 7:05 PM	HIC 7:05 PM	HIC 6:05 PM
6	7	8	9	10	11	12
HIC 2:05 PM	HIC 7:05 PM	OFF	@HAG 7:05 PM	@HAG 7:05 PM	@HAG 7:05 PM	@LWD 4:05 PM
13	14	15	16	17	18 💥	19
@LWD 1:05 PM	@LWD 6:35 PM	@LWD 6:35 PM	OFF	LEX 7:05 PM	LEX 7:05 PM	LEX 6:05 PM
20	21	22	23	24	25 💥	26
LEX 2:05 PM	@COL 7:05 PM	@COL 7:05 PM	@COL 11:05 AM	@COL 7:05 PM	KAN 7:05 PM	KAN 6:05 PM
27	28	29	30	31	N.A.	A \ /
KAN 2:05 PM	KAN 2:05 PM	@LEX 7:05 PM	@LEX 1:05 PM	@LEX 7:05 PM	M	4 Y

SUN	MON	TUE	WED	THU	FRI	SAT
1	2	3	4 💥	5	6	7
@HAG 2:05 PM	@HAG 7:05 PM	@HAG 7:05 PM	LEX 7:05 PM	LEX 7:05 PM	LEX 7:05 PM	HAG 6:05 PM
8	9	10	11	12	13	14
HAG 2:05 PM	HAG 7:05 PM	OFF	@HIC 7:00 PM	@HIC 7:00 PM	@HIC 7:00 PM	DEL 6:05 PM
15	16	17	18	19	20	21
DEL 2:05 PM	DEL 7:05 PM	DEL 12:05 PM	OFF	@LEX 7:05 PM	@LEX 7:05 PM	@LEX 6:35 PM
22	23	24	25	26	27	28
@LEX 2:05 PM	@KAN 7:05 PM	@KAN 7:05 PM	@KAN 7:05 PM	@KAN 7:05 PM	ASH 7:05 PM	ASH 6:05 PM
29	30	31			1 1/	
ASH 2:05 PM	@COL 7:05 PM	@COL 7:05 PM		JU	LY	

-	The state of the s								
SUN	MON	TUE	WED	THU	FRI	SAT			
A 1 1		CT	1	2	3 💥	4			
AUGUST			@COL 7:05 PM	AUG 7:05 PM	AUG 7:05 PM	AUG 6:05 PM			
5	6	7	8	9	10	11			
AUG 2:05 PM	OFF	@GBO 7:00 PM	@GBO 7:00 PM	@GBO 7:00 PM	@ROM 7:00 PM	@ROM 6:00 PM			
12	13	14	15	16	17 🌞	18			
@ROM 2:00 PM	@ROM 7:00 PM	OFF	COL 7:05 PM	COL 7:05 PM	COL 7:05 PM	CSC 6:05 PM			
19	20	21	22	23	24	25			
CSC 2:05 PM	CSC 7:05 PM	CSC 7:05 PM	OFF	@ROM 7:00 PM	@ROM 7:00 PM	@ROM 6:00 PM			
26	27	28	29	30	31				
@ROM 2:00 PM	HAG 7:05 PM	HAG 7:05 PM	HAG 7:05 PM	HAG 7:05 PM	@CSC 7:05 PM				

SUN	MON	TUE	WED	THU	FRI	SAT
						1
						@CSC 6:05 PM
2	3				4DI	
@CSC 5:05 PM	@CSC 2:05 PM	SI	EPI	[EN	1B I	=K

Delmarva (DEL) - Orioles Greensboro (GBO) - Marlins Hagerstown (HAG) - Nationals Hickory (HIC) - Rangers Kannapolis (KAN) - White Sox Lakewood (LWD) - Phillies West Virginia (WV) - Pirates

Asheville (ASH) - Rockies Augusta (AUG) - Giants Columbia (COL) - Mets Charleston, SC (CSC) - Yankees Greenville (GVL) - Red Sox Lexington (LEX) - Royals Rome (ROM) - Braves





AWAY 🗱 FIREWORKS NIGHTS

WWW.WVPOWER.COM