2010 SEASON IN REVIEW





2010 FINAL NFL REGULAR-SEASON STANDINGS

AMERICAN FOOTBALL CONFERENCE				ŧ	NATIONAL FOC)TBA		CON	IFERE	NCE	R			
East Division								East Division						
	W	<u>L</u> 2	<u>T</u>	Pct.	<u>Pts</u>	<u>OP</u>			W	<u>L</u> 6	<u>T</u> 0	Pct.	<u>Pts</u>	<u>OP</u>
*-New England	14	2	0	.875	518	313		y-Philadelphia	10			.625	439	377
x-New York Jets		5	0	.688	367	304		New York Giants	10	6	0	.625	394	347
Miami	7	9	0	.438	273	333		Dallas	6	10	0	.375	394	436
Buffalo	4	12	0	.250	283	425		Washington	6	10	0	.375	302	377
North Division North Division														
	w	L	Ţ	Pct.	Pts	OP			W	L	т	Pct.	Pts	<u>OP</u>
y-Pittsburgh	<u>W</u> 12	<u>L</u> 4	0	.750	375	232		y-Chicago	<u>W</u> 11	<u>L</u> 5	<u>T</u> 0	.688	334	286
x-Baltimore	12	4	0	.750	357	270		x-Green Bay	10	6	0	.625	388	240
Cleveland	5	11	0	.313	271	332		Detroit	6	10	0	.375	362	369
Cincinnati	4	12	0	.250	322	395		y-Minnesota	6	10	0	.375	281	348
South Division								South Division						
	w	L	Τ	Pct.	<u>Pts</u>	OP			W	L	Т	Pct.	<u>Pts</u>	OP
y-Indianapolis	<u>W</u> 10	<u>L</u> 6	0	.625	435	388		*-Atlanta	<u>W</u> 13	<u>L</u> 3	<u>T</u> 0	.813	414	288
Jacksonville	8	8	0	.500	353	419		x-New Orleans	11	5	0	.688	384	307
Houston	6	10	0	.375	390	427		Tampa Bay	10	6	0	.625	341	318
Tennessee	6	10	0	.375	356	339		Carolina	2	14	0	.125	196	408
West Division								West Division						
<u></u>	w	1	T	Pct.	<u>Pts</u>	<u>OP</u>		<u></u>	w	1	т	Pct.	<u>Pts</u>	<u> </u>
y-Kansas City	<u>W</u> 10	<u>L</u> 6	$\frac{1}{0}$.625	366	326		y-Seattle	<u>W</u> 7	<u>L</u> 9	<u>T</u> 0	.438	<u>310</u>	407
San Diego	9	7	ŏ	.563	441	322		St. Louis	7	9	ŏ	.438	289	328
Oakland	8	8	0	.500	410	371		San Francisco	6	10	Ő	.375	305	346
Denver	4	12	0	.250	344	471		Arizona	5	11	0	.313	289	434
Denver	-	12	0	.200	044	111			5		0	.010	200	-0-

*-Clinched home-field advantage

y-Clinched division title

x-Clinched playoff berth

AFC DIVISIONAL PLAYOFF Pittsburgh 31, Baltimore 24

AFC CHAMPIONSHIP GAME

Pittsburgh 24, New York Jets 19

SUPER BOWL XLV

Green Bay 31, Pittsburgh 25 (Sunday, Feb. 6, 2011 at Cowboys Stadium, Arlington, Texas)

AFC Seeds:

- 1. New England (AFC East champion)
- 2. Pittsburgh (AFC North champion)
- 3. Kansas City (AFC West champion)
- 4. Indianapolis (AFC South champion)
- 5. Baltimore
- 6. New York Jets

NFC Seeds:

- 1. Atlanta (NFC South champion)
- 2. Chicago (NFC North champion)
- 3. Philadelphia (NFC East champion)
- 4. Seattle (NFC West champion)
- 5. New Orleans
- 6. Green Bay



PITTSBURGH STEELERS AFC CHAMPIONS 2010 Season in Review



TABLE OF CONTENTS

- · 2010 Final NFL Standings
- 2010 Season at a Glance · Coach Mike Tomlin

Tomlin Super Bowl Press Conference Transcript

2010 SEASON IN REVIEW · Season-in-Review Notes

- Game Summaries
- · Steelers 2010 Attendance Facts · AFC North Playoff Race Week-by-Week
- . Steelers NFL Rankings
- Steelers in Domes (since 1970)
- Steelers Rushing/Receiving Combinations Steelers Quarterbacks Starting Records
- Steelers All-Time Leaders 2010 FINAL ROSTERS/DEPTH CHART

Depth Chart/Final Rosters

- Roster Moves
- How the 2010 Steelers Were Built 2010 STEELERS

· Updated Bios, Supplemental Bios

2010 FINAL PRESEASON STATS

 Preseason Statistics (Off./Def./Spec. Teams) Preseason Starting Lineups

2010 FINAL REGULAR-SEASON STATS

- · Statistics (Offense/Def./Spec. Teams)
- Starting Lineups, Player Participation
- Individual Highs
- · Drive Engineering, Scoring Drives

Third/Fourth Down Conversions

- 2010 FINAL REGULAR-SEASON MISC. STATS
- Steelers/Opponents Long Plays

2010 FINAL POSTSEASON STATS

- Drive Engineering, Scoring Drives

- Top Individual Performances

- Blocked Kicks/Forced Turnovers-Results

- STEELERS POSTSEASON HISTORY
- Steelers Postseason Experience
- · Steelers Postseason Records

- Game-by-Game Off./Def./Spec. Teams
- Top Individual Performances
- Quarterback Sacks/Hurries/Pressures
- · Passes Defensed
- · Blocked Kicks/Forced Turnovers-Results
- Game-by-Game Turnovers/Ratio
- Week-by-Week Rankings
- · Opposing Quarterbacks vs. Steelers
- Individual Statistics By-The-Half

Steelers/Opening Drives By-The-Half

- · Statistics (Offense/Def./Spec. Teams)
- Starting Lineups, Player Participation
- Individual Highs

Third/Fourth Down Conversions 2010 FINAL POSTSEASON MISC. STATS

- Steelers/Opponents Long Plays
- · Game-by-Game Off./Def./Spec. Teams
- Quarterback Sacks/Hurries/Pressures
- · Passes Defensed
- · Game-by-Game Turnovers/Ratio
- Week-by-Week Rankings
- · Opposing Quarterbacks vs. Steelers
- Individual Statistics By-The-Half
- Steelers/Opening Drives By-The-Half

- Steelers in the Postseason
- · Steelers Postseason Game Summaries

Pittsburgh Steelers 2010 Schedule/Results

W, 23-7 (KDKA)

W, 24-17 (KDKA)

L. 17-34 (FOX)

W, 19-3 (KDKA)

W, 15-9 (OT) (FOX)

W, 19-11 (CBS)

W, 38-13 (CBS)

L, 14-17 (CBS)

W, 28-10 (CBS)

W. 23-22 (CBS)

L, 10-20 (NBC)

L, 26-39 (NBC)

W, 35-3 (CBS)

W, 13-10 (NBC)

W, 23-7 (CBS)

L, 17-22 (CBS)

W, 41-9 (CBS)

BYE WEEK - Wild Card Weekend (NBC, CBS & FOX)

W, 19-16 (OT) (CBS)

W, 27-3 (NFL Net./KDKA)

W, 31-24 (CBS) (Divisional Playoff)

L, 25-31 (FOX) (Super Bowl XLV)

W, 24-19 (CBS) (AFC Championship)

AFC

9-3

9-3

3-9

3-9

NFC

3-1

3-1

2-2

2-2

DIV

5-1

4-2

1-5

2-4

W, 27-21 (ESPN)

Preseason (3-1)

Saturday, Aug. 14 Saturday, Aug. 21 Sunday, Aug. 29 Thursday, Sept. 2

Regular Season (12-4)

Sunday, Sept. 12 Sunday, Sept. 19 Sunday, Sept. 26 Sunday, Oct. 3 Sunday, Oct. 10 Sunday, Oct. 17 Sunday, Oct. 24 Sunday, Oct. 31 Monday, Nov. 8 Sunday, Nov. 14 Sunday, Nov. 21 Sunday, Nov. 28 Sunday, Dec. 5 Sunday, Dec. 12 Sunday, Dec. 19 Thursday, Dec. 23 Sunday, Jan. 2

Postseason (2-1)

Sat.-Sun., Jan. 8-9 Saturday, Jan. 15 Sunday, Jan. 23 Sunday, Feb. 6

Team

z-Pittsburgh

y-Baltimore

Cleveland

Cincinnati

NOTE: All times are Eastern.

Home games in Bold/CAPS.

z-Clinched division title

y-Clinched Wild Card berth

W L Т

12

12

5 11 0

4 12 0

4

4 0

games and the most comprehensive news on the Steelers.

0

DETROIT at New York Giants at Denver CAROLINA

ATLANTA at Tennessee

at Tampa Bay

BALTIMORE

CLEVELAND

at New Orleans

NEW ENGLAND

at Cincinnati

OAKLAND

at Buffalo

at Baltimore

CINCINNATI

CAROLINA

at Cleveland

BALTIMORE

PCT

.750

.750

.313

.250

NEW YORK JETS

vs. Green Bay Packers

2010 Final AFC North Standings

www.steelers.com

For all of the most up-to-date information on the Pittsburgh Steelers, visit the team's official web site

at www.steelers.com. Updated daily, the web site has the most extensive information on upcoming

PA

232

270

332

395

Home

5-3

7-1

3-5

3-5

Road

7-1

5-3

2-6

1-7

PF

375

357

271

322

NEW YORK JETS

at Miami

BYF

Mike Tomlin Bio

MIKE TOMLIN was named the 16th head coach in Pittsburgh Steelers history on Jan. 22, 2007. Hired at the age of 34, Tomlin became only the third head coach hired by the Steelers since 1969.

Tomlin became the youngest head coach in NFL history to both coach in and win a Super Bowl when he led the Steelers to a 27-23 victory over the Arizona Cardinals in Super Bowl XLIII. By winning the Super Bowl in only his second season as a head coach, he also became the fastest to win a Super Bowl title in Steelers' history.

Tomlin is one of only seven coaches in league history to win a Super Bowl within his first two seasons as an NFL head coach. Tomlin is the only head coach in Steelers history to lead the team to two Super Bowls in his first four seasons at the helm, including an appearance against the Green Bay Packers in Super Bowl XLV. He is one of only two Steelers' head coaches to win three division titles in his first four seasons.

Tomlin has compiled a 43-21 record in the regular season during his four-year head coaching career. His .672 winning percentage in his first four seasons is tied for the best in team history with former coach Bill Cowher. In 2010, Tomlin became only the second Steelers' head coach to win at least 10 games in three of his first four seasons.

The Steelers were dominant on the road in 2010, finishing with a 7-1 regular season record away from Heinz Field. Tomlin's seven road wins during the regular season tied a Steelers record previously set in 1978 and again in 2004.

The Steelers finished second in total defense under Tomlin's guidance in 2010, allowing only 276.8 yards per game. Pittsburgh led the NFL and set a team record in rushing defense, yielding only 62.8 yards per game (1,004 yards), the third-best total in NFL history dating back to 1970. The Steelers also established an NFL record in 2010 by not allowing an opponent to rush for more than 75 yards in any of their first eight games during regular the season.

In all, the Steelers defense led the NFL in 2010 in rushing defense, points allowed (232), touchdowns (22), quarterback sacks (48), rushing average (3.0), yards per play (4.5) and yards allowed on first down (4.08). It finished second in the league in passing average (6.31), turnover advantage (+14) and red-zone efficiency (40.0, tied). Pittsburgh's offense finished the 2010 season ranked 14th in the league (11th rushing, 14th passing).

Under Tomlin, the Steelers broke new ground on offense in 2009. Pittsburgh's offense ranked seventh in the NFL (ninth passing, 19th rushing) but became the first unit in team history to boast a 4,000-yard passer, two 1,000-yard receivers and a 1,000-yard rusher in the same season. Pittsburgh's defense ranked fifth in the NFL (third vs. run, 16th vs. pass) while leading the AFC and finishing one shy of the NFL lead with 47 quarterback sacks.

The Steelers continued to be dominant at Heinz Field under Tomlin in 2009. Pittsburgh finished with a 6-2 home record in 2009 after finishing 7-1 (2007) and 6-2 (2008) at home during Tomlin's first two seasons. Tomlin's 24-8 record and .750 winning percentage at home after four seasons ranks second in Steelers' history.

Tomlin finished the 2008 season with a 12-4 record and his second consecutive AFC North Division title, becoming the only Steelers head coach to win division crowns in each of his first two seasons. He also set a record with 22 regular-season wins in his first two years at the helm and is the only Steelers head coach to win at least 10 games in each of his first two seasons. Tomlin's .688 winning percentage (22-10) after two years is the best in Steelers' history.

The Steelers' defense was dominant under Tomlin's guidance in 2008, leading the NFL in total defense (237.2), pass defense (156.9), points per game (13.9), total yards per play (3.9), rushing yards per attempt (3.3), passing yards per attempt (4.7) and third down efficiency (31.4), and finished second in league rushing defense (80.3).

Tomlin began his head coaching career by becoming only the second Steelers' head coach to win his first three games. During 2007, the Steelers became just the fifth team in NFL history to win their first four home games by at least 20 points.

Tomlin led the Steelers to a 10-6 record in 2007, and became just the second coach in team history to post a winning record, win a division title and earn a playoff berth in his inaugural season.

Tomlin guided the Steelers to the NFL's top-ranked defense in 2007, yielding only 266.4 yards per game. The Steelers' defense ranked third in the NFL against both the run (89.9 avg.) and pass (176.5 avg.), and also finished third in the league in total yards allowed per play (4.6). Pittsburgh's defense led the NFL in passing yards per play (5.7) and first downs allowed per game (15.6), and finished second in the league in points allowed per game (16.8).

The Steelers' offense finished third in the NFL in rushing (135.5 avg.) during Tomlin's first season, sparked by RB Willie Parker who led the league in rushing before injuring his leg in Week 16. QB Ben Roethlisberger enjoyed a record-setting season during Tomlin's first year, establishing new team records for touchdown passes (32) and passer rating (104.1), while earning his first career Pro Bowl appearance. In 2007, the Steelers held the advantage in time of possession in 14-of-16 regular season games.

Tomlin was the NFL's second-youngest head coach in 2007, and he became only the second Steelers coach in team history to win at least 10 games during his first year at the helm. The Steelers posted a 7-1 record at home in 2007 and were 5-1 in the AFC North (3-0 at home).

Tomlin spent the 2006 season as the Minnesota Vikings' defensive coordinator. Under Tomlin in 2006, the Vikings ranked eighth in the NFL in total defense and first against the run while not allowing a 100-yard rusher the entire season.

Tomlin was the defensive backs coach from 2001-05 with the Tampa Bay Buccaneers. In 2002, Tomlin guided one of the most productive defensive backfields in the NFL, culminating with its performance in Super Bowl XXXVII. The secondary recorded four of the team's five interceptions, returning two for touchdowns to help Tampa Bay capture the franchise's first Super Bowl title.

Before joining Tampa Bay's staff, Tomlin served two seasons as the defensive backs coach at the University of Cincinnati (1999-00). He took over a secondary that ranked 111th in the nation in pass defense in 1998 and helped them improve to 61st overall in his first season. Under Tomlin's direction in 2000, the Bearcats ranked eighth in the nation in interceptions as well as fourth nationally in total turnovers.

Prior to joining the Cincinnati staff, Tomlin had a short stint on the coaching staff at Tennessee-Martin and then spent two seasons at Arkansas State where he coached wide receivers in 1997 before switching to defensive backs in 1998. Tomlin spent the 1996 season as a graduate assistant at the University of Memphis, where he worked with the Tiger defensive backs and special teams units. He began his coaching career in 1995 as wide receivers coach at Virginia Military Institute.

Tomlin was a three-year starter at wide receiver at William and Mary (1990-94) and finished his career with 101 receptions for 2,046 yards and a school-record 20 TD catches. A first-team All-Yankee Conference selection in 1994, he established a school record with a 20.2 yards-per-catch average.

SUPER BOWL XLV February 6, 2011 Cowboys Stadium

Steelers Post-Game Quotes

Head Coach Mike Tomlin:

Re: Coming back from deficit and what that says about the team:

We're not into moral victories. We came here to win the football game, of course, and we didn't do that. Green Bay did and we congratulate them.

Re: His mindset was going into the final drive having been in the position before:

It was just that, not anything emotional to be honest with you. We were just looking at the scenario - 1:59, I think, and a timeout and a bunch of grass. We've been in that situation a bunch. We practice that situation a bunch. Quite frankly, we're probably fully capable of executing it but we didn't and a lot of that had to do with Green Bay's execution.

Re: Turnovers:

It was a factor in the game but usually when you're in a game like this it's because of the execution of the opponents. We realize that the defense they had an opportunity to create turnovers and put themselves in poor position in this game and Green Bay did that.

Re: Aaron Rodger:

He made plays. We didn't get turnovers. We know that they're capable of getting plays in chunks. We knew that they would throw the football quite a bit and they did. He didn't fold under the pressure. I thought we hit him some early, we got to him as the game went on. But he showed his metal and continued to stand in there and throw the football and throw it accurately. I tip my hat to him for that.

Re: Packers' depth at WR:

We weren't surprised by that.

Re: Hoping for a turnover:

We were just trying to make a play in any of the three phases to win the football game.

Re: Packers getting short field to move the ball:

Well, the short field was created by turnovers.

Re: Long third-down conversion for the Packers:

As I sit here, I can't remember that one specifically. There were several of those type plays and there always are in a game like this.

Re: Ben Roethlisberger's performance:

It was a losing one, just like mine.

Re: The turf being an issue:

They played on the same turf that we played on. We're not in the business of making excuses. We won't do it. Next question.

Re: Not using timeouts:

You know, I am sure there are going to be many instances where we can look back at this game and wish that we had done things differently, and I am at the front of that line. I'm not going to dispute any of those suggestions.

Re: Confidence on the final drive:

Whenever there's time on the clock and we're inside of a one score game, I feel pretty confident that we're capable of doing the job.

Re: Having confidence to make plays against the Packers:

I did. At times we did. They made plays, guys. It's probably less about what we were unable to do and more about what they were able to do. Such is the case in the greatest game in this game. We can sit here and make excuses, you guys can and I will not. What I will do is say that Green Bay played a really good football game and made the necessary plays to be World Champs, that's what I will say.

Re: Playing better than the last time the two teams played:

I can't remember the '09 game at this point. There's a lot of grass between that '09 game and today.

Re: Tough to play against Rodgers:

I would imagine he's better equipped to answer that that I am. I just acknowledge that he was.

Re: LaMarr Woodley:

I thought Woodley had a heck of a ballgame. I thought he applied pressure off our left edge the majority of the game. I'm not willing to concede that he didn't play winning football.

Re: "Never say die" attitude:

These guys are pros and competitors. I expect them to do that.

Re: Troy Polamalu's performance:

He's probably better equipped to answer that and I am sure a guy like Troy will be around to answer that.

Re: Taking advantage of Charles Woodson's injury:

We had injuries, they had injuries. We had a plan, they had a plan. We tried to execute ours, they executed theirs better than ours. I don't know how much of a factor that was.

Re: Packers taking Troy out of the game:

He was on the field. They made plays.

Did Troy have an impact?

I'll let you be the judge.

Re: Officiating:

I thought the officials did a really good job largely. With 160 to 180 plays in a football game you can talk about instances but I thought largely, Referee Walt Anderson and his crew did a really good job in this football game.

Re: Halftime message:

It wasn't anything out of the ordinary. We created the bed we had to lay in it a little bit. We had to ball our fists up a little tighter. I thought the group did that but we fell up short.

Re: Thought process on kicking the field goal:

That was a terrible decision by me. In hindsight it wasn't even close. We made the field goal in pregame and he kicked the ball well going in that direction. I took a calculated shot at it and failed. But no judgment on K Shaun Suisham. This guy has been everything that we've asked him to be. We picked him up along the way this season and he's one of the reasons that we're here. I appreciate his willingness to go out there under the circumstances that I put him in.

Re: Penalties and turnovers:

Usually when you lose it's because of penalties and turnovers.

Re: Momentum before Mendenhall's fumble:

Yeah but I felt pretty good after the Mendenhall fumble too at different points in the game.

Re: Third-down throw to Greg Jennings:

That ball down the middle of the field to Jennings late in the contest, that's big time.

Re: Roethlisberger and Wallace's performance:

Again, in instances it was dang good and in instances of course it was below the line; one of the many reasons why we fell up short.



2010 Season In Review

- Season-in-Review Notes
- The Steelers When...
- + Game Summaries
- Steelers 2010 Attendance
- + AFC North Playoff Race Week-by-Week
- Steelers NFL Rankings
- Steelers in Domes Since 1970
- Steelers Rushing Combinations
- Steelers Receiving Combinations
- Steelers Quarterbacks' Starting Records
- Steelers All-Time Yardage Leaders
- Steelers All-Time Passing Leaders
- Steelers All-Time Rushing Leaders
- Steelers All-Time Receiving Leaders
- Steelers All-Time Scoring Leaders
- Steelers All-Time Interception Leaders
- Steelers All-Time Sack Leaders
- Steelers All-Time Fumble Recovery Leaders

2010 Season-in-Review Notes

STEELERS POSTSEASON INFORMATION

Steelers' Postseason Notes:

• The Steelers are 33-21 (.611) in the postseason, including a 20-10 record at home, a 7-9 mark on the road and a 6-2 record at neutral sites (Super Bowls IX, X, XIII, XIV, XXX, XL, XLIII and XLV).

The Steelers have played in the Super Bowl in three of the past six years and two of the past three. The eight trips to the Super Bowl are tied for the most in NFL history with the Dallas Cowboys. The Steelers' six wins in the Super Bowl are the most in league history.
Pittsburgh is 6-2 in Super Bowls.

• The following is a look at Pittsburgh's Super Bowl history:

Date 1/12/75 1/18/76 1/21/79 1/20/80 1/28/96 2/5/06 2/1/00	Opponent Minnesota Vikings Dallas Cowboys Dallas Cowboys L.A. Rams Dallas Cowboys Seattle Seahawks	Result W, 16-6 W, 21-17 W, 35-31 W, 31-19 L, 17-27 W, 21-10 W, 27-22	Site New Orleans, La. Miami, Fla. Miami, Fla. Pasadena, Calif. Tempe, Ariz. Detroit, Mich.
2/5/06	Seattle Seahawks	W, 21-10	Detroit, Mich.
2/1/09	Arizona Cardinals	W, 27-23	Tampa, Fla.
2/6/11	Green Bay Packers	L, 25-31	Arlington, Texas

• Head Coach **Mike Tomlin** is only the second coach in NFL history to reach two Super Bowls in his first four seasons as a head coach (Joe Gibbs - Washington Redskins).

The Steelers are 5-2 during the Mike Tomlin era in the postseason.
The Steelers have played in 54 playoff games, which is second all-time behind Dallas (58).

• Pittsburgh has won nine of its last 11 postseason games.

• The Steelers captured the AFC North Division title for fourth time since divisions were re-aligned in 2002.

• **Mike Tomlin** is the youngest coach in NFL history to win a Super Bowl. Following is a look at the youngest head coaches in Super Bowl history:

<u>Season</u>	Coach	<u>Team</u>	Yrs.	<u>Days</u>
2008	Mike Tomlin	Pittsburgh	36	323*
1995	Bill Cowher	Pittsburgh	38	265
1968	Don Shula	Baltimore	39	8
2002	Jon Gruden	Tampa Bay	39	162
1967	John Rauch	Oakland	40	147

* Age on Feb. 1, 2009

• Mike Tomlin became just the seventh coach in NFL history to win a Super Bowl within his first two seasons as head coach. Following is a look at the seven coaches who have won a Super Bowl within their first two seasons:

<u>Season</u>	<u>Coach</u>	<u>Team</u>	<u>Season</u>
2008	Mike Tomlin	Pittsburgh Steelers	2nd
2000	Brian Billick	Baltimore Ravens	2nd
1995	Barry Switzer	Dallas Cowboys	2nd
1989	George Siefert	San Francisco 49ers	1st
1982	Joe Gibbs	Washington Redskins	2nd
1980	Tom Flores	Oakland Raiders	2nd
1971	Don McCafferty	Baltimore Colts	2nd

• The announced crowd of 66,662 at the 2010 AFC Championship Game was the largest crowd in Steelers' history.

• The Steelers won the AFC Central title a team-record six consecutive seasons from 1974-79. They also won four consecutive division titles from 1994-97.

• The Steelers won a team-record seven consecutive postseason games, including two Super Bowls (IX and X), from Dec. 22, 1974 through Dec. 19, 1976. They won six consecutive postseason games from Dec. 30, 1978 through Jan. 20, 1980, including victories in Super Bowls XIII and XIV.

• The Steelers have been shut out only once in the postseason, during the 1947 Eastern Division Playoff game, Dec. 21, 1947, versus the Philadelphia Eagles. The Steelers and Eagles finished that season with 8-4 records and tied for first place in the Eastern Division. In those days, there was only one NFL Championship Game, so the two Pennsylvania neighbors squared off for the right to face the Chicago Cardinals in the Championship Game. The Eagles won, 21-0, but lost in the Championship Game, 28-21, to the Cardinals, the same franchise the Steelers faced in Super Bowl XLIII.

• The Steelers record for fewest points allowed in a playoff game is five, during a 34-5 win in the 1978 AFC Championship Game versus the Houston Oilers at Three Rivers Stadium, Jan. 7, 1979. The Steelers allowed a team-high 45 points during a 45-28 AFC Championship Game road loss to the Miami Dolphins Jan. 6, 1985.

• Pittsburgh has faced 22 different teams in the postseason and has a winning record against 12 of those opponents. The Steelers have split their postseason contests with two teams and have a losing record versus eight teams.

• The Steelers rank among the most successful teams in the NFL in the postseason. Pittsburgh is first with 20 division titles since 1970, is tied for third in consecutive playoff victories, and is second in total playoff berths since 1970.

STEELERS POSTSEASON RANKINGS

DIVISION TITLES SINCE 1970 MERGER

PITTSBURGH	20
Dallas	
San Francisco	17
Minnesota	
Indianapolis	13
Oakland	13
Miami	12

PLAYOFF BERTHS SINCE 1970 MERGER

Dallas	26
PITTSBURGH	25
Minnesota	24
Miami	22
San Francisco	21

CONSECUTIVE PLAYOFF VICTORIES

New England (2001, 2003-05) 10
Green Bay (1961-62, 1965-67) 9
PITTSBURGH (1974-76) 7
San Francisco (1988-90) 7
Dallas (1992-94)
Denver (1997-98)7

• Following is the Steelers' record versus each individual opponent:

Steelers vs. Individual Postseason Opponents

<u>Team</u>	<u>Record</u>	Pct.
Baltimore/Indianapolis Colts	6-0	1.000
Cleveland Browns	2-0	1.000
Baltimore Ravens	2-0	1.000
New York Jets	2-0	1.000
Arizona Cardinals**	1-0	1.000
Cincinnati Bengals	1-0	1.000
Los Angeles Rams**	1-0	1.000
Minnesota Vikings**	1-0	1.000
Seattle Seahawks**	1-0	1.000
Houston Oilers/Tennessee Titans	3-1	.750
Buffalo Bills	2-1	.667
Dallas Cowboys**	2-1	.667

Oakland/Los Angeles Raiders	3-3	.500
Denver Broncos	3-3	.500
Miami Dolphins	1-2	.333
San Diego Chargers	1-2	.333
New England Patriots	1-3	.250
Green Bay Packers**	0-1	.000
Detroit Lions	0-1	.000
Jacksonville Jaguars	0-1	.000
Kansas City Chiefs	0-1	.000
<u>Philadelphia Eagles*</u>	<u>0-1</u>	<u>.000</u>
Total	33-21	.611

* 1947 Eastern Division playoff game.

** Super Bowl opponent.

Winningest Active Coaches in the Postseason (Winning Percentage)

<u>Name</u> Bill Belichick	<u>₩</u> 15	<u>L</u> 5	<u>Pct.</u> .750	
Mike Tomlin	5	2	.714	
Mike McCarthy	5	2	.714	
Sean Payton	4	2	.667	
Rex Ryan	4	2	.667	
Ken Whisenhunt	4	2	.667	
Lovie Smith	3	2	.600	
Mike Shanahan	8	6	.571	
John Harbaugh	4	3	.571	
Andy Reid	10	8	.556	
Tom Coughlin	8	7	.533	
Jim Caldwell	2	2	.500	
Norv Turner	4	4	.500	
Jack Del Rio	1	2	.333	
Pete Carroll	1	3	.250	
Tony Sparano	0	1	.000	
Mike Smith	0	2	.000	
Marvin Lewis	0	2	.000	
Chan Gailey	0	2	.000	

STEELERS INDIVIDUAL POSTSEASON INFORMATION

Head Coach Mike Tomlin

• Owns a 5-2 record all-time in the postseason.

• Became the second head coach in NFL history to reach two Super Bowls in his first four seasons as the head coach.

• Became the youngest head coach in NFL history to win a Super Bowl (Super Bowl XLIII).

• Became just the seventh coach in NFL history to win a Super Bowl within his first two seasons as head coach.

QB Ben Roethlisberger

• Owns a 10-3 all-time (.769) record in the postseason as the starting quarterback.

• Has led the Steelers to the Super Bowl in three of his first seven seasons as the starting quarterback.

• Became just the sixth quarterback in NFL history to start three Super Bowls in his first seven seasons (Troy Aikman, Tom Brady, John Elway, Bob Griese, Jim Kelly).

• Has led the Steelers to four AFC Championship Games in his first seven seasons as the starting quarterback, becoming just the eighth quarterback in NFL history to do so (Troy Aikman, Tom Brady, Terry Bradshaw, Jim Kelly, Donovan McNabb, Ken Stabler, Roger Staubach).

• Became the youngest quarterback in league history to win a Super Bowl (Super Bowl XL) at 23 years old.

• Became the second-youngest starting quarterback to win two Super Bowls (26 years, 336 days old on Feb. 1, 2009; Tom Brady - 26 years, 182 days on Feb. 1, 2004). • Engineered a game-winning, 78-yard drive that culminated with a six-yard touchdown pass to WR Santonio Holmes for the goahead score with 35 seconds left in Super Bowl XLIII.

• Became just the 10th quarterback in NFL history to win more than one Super Bowl (Terry Bradshaw, Joe Montana - 4; Troy Aikman, Tom Brady - 3; Ben Roethlisberger, John Elway, Bob Griese, Jim Plunkett, Bart Starr, Roger Staubach - 2).

• In 13 career postseason games, has a 61.2 completion percentage (226 of 369) for 2,861 yards. His 226 completions and 2,861 passing yards are the second-most in team postseason history.

• Has 19 touchdowns and 16 interceptions and an 84.5 passer rating in 13 postseason games.

• Has seven multi-touchdown passing games.

• Had a career playoff-high 65-yard touchdown pass to WR Santonio Holmes in the 2008 AFC Championship Game versus the Baltimore Ravens.

• Posted a career playoff-high 337 yards passing in the 2007 AFC Wild Card game against the Jacksonville Jaguars.

• Has engineered three postseason fourth quarter/overtime gamewinning drives, including most recently in the 2010 AFC Divisional Playoff Game against the Baltimore Ravens.

WR Hines Ward

• MVP of Super Bowl XL as he finished with 123 yards receiving on five receptions with one touchdown.

• Has 88 career catches for 1,181 yards (13.4 avg.) with 10 touchdowns.

• Ranks first on the team's all-time postseason list for receptions with 88, the only receiver in team history to post at least 80 receptions.

• Ranks first on the team's all-time postseason list for receiving yards with 1,181 career postseason yards.

• Became just the second player in team history to post 1,000 yards receiving in the postseason, joining Hall of Famer John Stallworth.

• Has caught a pass in 17 straight postseason games, tying John Stallworth (17 games, 1975-85) for the longest streak in team history.

• Finished with seven catches for 78 yards (11.1 avg.) with one touchdown in Super Bowl XLV.

• In three career Super Bowls, has 14 catches for 244 yards (17.4 avg.) with two touchdowns.

• Has five career 100-yard receiving games in the postseason.

• Has one multi-touchdown postseason game (1/11/03 at Tennessee – two receiving touchdowns).

• Owns a career record of 12-5 in the postseason.

WR Mike Wallace

• In three career postseason games, has 13 catches for 115 yards (8.8 avg.) with one touchdown.

• Finished with a team-high nine catches for 89 yards (9.9 avg.) with one touchdown in Super Bowl XLV.

WR Antonio Brown

• In his first career postseason game, finished with a game-high 75 yards receiving in the Steelers' 2010 AFC Divisional Playoff win over the Baltimore Ravens.

• Hauled in a career postseason long catch of 58 yards on the Steelers' final drive to set up the game-winning touchdown against the Ravens.

• In the 2010 AFC Championship Game, caught a 14-yard pass on third-and-six to seal the victory in the final two minutes of the game.

TE Heath Miller

• Team is 9-2 in the postseason during his career.

Has 35 career postseason receptions for 437 yards (12.5 avg.) with four touchdowns, all team postseason records for tight ends.
In the 2010 AFC Championship Game, finished with two receptions for 38 yards (19.0 avg.), becoming only the sixth player in team history and just the 11th tight end in NFL history to reach 400 career postseason receiving yards.

• Had career playoff-highs of eight catches for 85 yards in the 2007 AFC Wild Card Game against the Jacksonville Jaguars.

• Of his 35 postseason catches, 22 have gone for first downs or touchdowns.

RB Rashard Mendenhall

• In three career postseason games (all in 2010), has 230 yards rushing on 61 carries (3.8 avg.) with four rushing touchdowns.

• Has scored at least one rushing touchdown in each of his three postseason games.

• Scored an eight-yard rushing touchdown and finished with a game-high 63 yards rushing on 14 carries (4.5 avg.) in Super Bowl XLV.

• Finished with a game-high 121 yards rushing on 27 carries (4.5 avg.) with one touchdown in the 2010 AFC Championship Game versus the New York Jets.

The 121 yards rushing against the Jets were a career postseason high and the sixth-most in team postseason history.
The 27 attempts against New York were tied for the third-most in team postseason history with Franco Harris (12-27-75 vs. Baltimore), Jerome Bettis (1-15-05 vs. New York Jets) and Willie Parker (1-11-09 vs. San Diego).

• Finished the first half with 95 rushing yards on 17 carries (5.6 avg.) with one touchdown in the first half alone against the Jets.

• Posted two rushing touchdowns in his first career postseason game in the Steelers' 2010 AFC Divisional Playoff victory over the Baltimore Ravens.

• Finished with 46 yards rushing on 20 carries (2.3 avg.) with two touchdowns against the Ravens.

DE Aaron Smith

• Team is 10-3 in 13 career postseason games in which he has started or played for Pittsburgh.

• Has 32 career postseason tackles (21 solo) with three sacks and one fumble recovery.

DE Brett Keisel

• Has 34 career tackles (20 solo), three sacks, one forced fumble and two fumble recoveries in 15 postseason games.

• Finished with five tackles and recovered the fumble at the end of the game that sealed the Steelers' victory in Super Bowl XLIII.

• Has three career postseason sacks, including two in the 2005 AFC Championship Game against Denver and one in the 2008 AFC Divisional Playoff Game versus San Diego.

• Team is 2-0 when he posts a sack in the postseason.

DE Ziggy Hood

• In three career postseason games (all starts), has 10 tackles (eight solo) with two sacks.

• Posted a sack in the 2010 AFC Divisional Playoff Game and in Super Bowl XLV.

DT Casey Hampton

Has 33 career tackles (20 solo) in 15 playoff games (14 starts).
Has one career postseason sack, a five-yarder in Super Bowl XL.

• Has forced one fumble and recovered one fumble in his 15 career postseason games.

DT Chris Hoke

- In 13 career postseason games, has 12 tackles and two sacks.
- Posted his first career postseason sack against the New York Jets in the 2004 AFC Divisional Playoffs.

• One of 10 current Steelers to have at least 12 games of postseason experience.

• Made his two career playoff starts in 2004, filling in for injured DT Casey Hampton

• Team is 10-3 in his 12 games played.

LB James Farrior

• In 18 career postseason games (three with NYJ and 15 with Pittsburgh), has 111 career tackles (77 solo).

• Finished with a team-high (tied) seven tackles in Super Bowl XLIII.

• Led the team with 21 tackles in the 2008 postseason.

Has posted five postseason sacks, including four with Pittsburgh.
Has two career interceptions in the playoffs, the most recent coming in the 2007 AFC Wild Card Game against the Jacksonville Jaguars.

LB James Harrison

• Has posted 36 tackles (24 solo) in 11 career playoff games (seven starts).

• Had one of the most memorable and game-changing plays in Super Bowl history with his record-breaking 100-yard interception return for a touchdown in Super Bowl XLIII. It marked the longest play in Super Bowl history, breaking the old mark of 99 yards on a kickoff return by Desmond Howard (Green Bay) versus New England in Super Bowl XXXI.

• Finished Super Bowl XLIII with four tackles (three solo) and one interception and two QB hurries.

• Has 6.5 sacks in his postseason career, including three in the 2010 AFC Divisional Playoff Game versus Baltimore.

• His three sacks in the 2010 AFC Divisional Game against the Ravens tied the team's postseason single-game record. Chad Brown had three against the Colts on 12/29/96 and Gerald Williams had three against the Chiefs on 1/8/94.

• Posted a six-yard sack in Super Bowl XLV.

LB LaMarr Woodley

• In seven career postseason games, has 11 sacks, including two in Super Bowl XLIII and one in Super Bowl XLV.

• Has recorded at least one sack in every postseason game he has played.

• Had a seven-yard sack against the New York Jets in the 2010 AFC Championship Game and now has 11 career postseason sacks.

• Became the first player in the NFL to post at least one sack in six straight postseason games, surpassing Jason Buck (5 consecutive).

• Became just the 10th player to register at least 10 career postseason sacks since 1982.

• Reached double-digits in sacks in just six games, the fewest number of playoff games to record at least 10 sacks since 1982. DE Richard Dent had 10 sacks in seven postseason games.

• Finished Super Bowl XLIII with four tackles, two sacks and one forced fumble. His forced fumble sealed the victory with just five seconds remaining in the game.

• Became the first player in NFL history to record four straight multi-sack playoff games. He posted two sacks in his first four career postseason games.

• Has 33 tackles (24 solo) in seven postseason games and finished second on the team with 19 tackles (13 solo) during the 2008 playoffs.

• Had a career postseason-high nine tackles in the 2008 AFC Championship Game against the Baltimore Ravens.

LB Lawrence Timmons

• In seven career postseason games, has 32 tackles, one fumble recovery and four special teams tackles.

• Had five tackles in the 2008 AFC Championship Game.

• His lone fumble recovery sealed the 2008 AFC Championship Game victory over the Baltimore Ravens.

• Team is 5-2 in his seven games played (three starts).

• Made his first career postseason start in the 2010 AFC Divisional Playoff Game against the Baltimore Ravens and finished with nine tackles.

LB Larry Foote

• Has started 10 postseason games (15 total played).

• Has recorded 61 career tackles (42 solo) in the postseason.

• Has posted a half-sack and two interceptions in his postseason career, including a diving interception in the 2008 AFC Divisional Playoff Game against San Diego.

S Troy Polamalu

• Team is 10-3 in 13 playoff games as a starter.

• Has 68 career postseason tackles (40 solo) with a half-sack and three interceptions (one touchdown).

• Team is 3-0 when he records an interception.

• Had a 40-yard interception return for a touchdown in the 2008 AFC Championship Game against Baltimore, the first postseason interception return for a touchdown in Steelers' history.

S Ryan Clark

• Has played in eight career playoff games, including six with Pittsburgh.

• Has 49 career postseason tackles (33 solo), including a careerhigh eight three times.

• In the 2010 AFC Divisional Playoff Game against Baltimore, posted his first career postseason interception and added his second career forced fumble in the Steelers' victory.

• In three postseason games in 2010, had 21 tackles, one interception and one forced fumble.

• Finished with a career-high (tied) eight tackles in Super Bowl XLV and in the 2010 AFC Divisional Playoff Game against Baltimore.

CB lke Taylor

• Team is 9-1 when he starts and 10-3 overall in the postseason.

• Has three interceptions in 13 playoff games.

• In the 2010 AFC Championship Game against the Jets, posted his first career sack and forced fumble by QB Mark Sanchez in the second quarter, which led to a 19-yard fumble return for a touchdown by CB William Gay.

• Finished with a team-high (tied) seven tackles (five solo) in Super Bowl XLIII.

CB Bryant McFadden

• Has played in 13 career postseason games, starting eight.

• As a Steeler, has played in 11 games, starting six.

• Has 20 tackles and five pass breakups in those 11 games for Pittsburgh.

• Played in all four postseason games as a rookie for the Steelers in 2004 — had five tackles and three pass breakups in the 2004 postseason.

• Had a career-high 14 tackles in the 2009 postseason for the Arizona Cardinals — had a career-high seven tackles in each game.

• Teams are a combined 10-3 in his 13 games played.

CB William Gay

• Has played in seven career postseason games and team is 5-2.

• Has two career postseason fumble recoveries.

• In the 2010 AFC Championship Game, posted his first career postseason touchdown as he scooped up a Jets' fumble and returned it 19 yards for a touchdown late in the first half.

TEAM NOTES

AFC North Division Champions: Pittsburgh captured the AFC North Division championship after its Week 17 victory over the Cleveland Browns. It marked the Steelers' 20th division title, the most in the NFL since the merger in 1970.

Head Coach **Mike Tomlin** has won the AFC North title in three of his first four years.

Run Stuffers: The Steelers shattered the team record for rushing yards/game allowed in 2010 by giving up just 62.8 yards per game. The previous mark was 74.7 rushing yards/game set in 2001.

The Steelers ranked first in the league and allowed a seasonlow 30 yards rushing in Week 8 at New Orleans.

The following is a look at the top five yards/game rushing defenses in team history, including this year's 62.8 average:

Year	Avg./Game
2010	62.8
2001	74.7
2008	80.3
2004	81.2
1997	82.4

Additionally, the Steelers' rush defense finished as one of the best since the NFL merger. The following is a list of the NFL's top five rush defenses (since 1970):

Year	<u>Team</u>	Rushing Yds. Allowed/Game
2000	Baltimore Ravens	60.6 yds./game
2006	Minnesota Vikings	61.6 yds./game
2010	Pittsburgh Steelers	62.8 yds./game
1995	San Francisco 49ers	66.3 yds./game
1994	Minnesota Vikings	68.1 yds./game

Swarming Defense: The Steelers put on a defensive showcase in 2010 by leading the NFL in at least eight categories.

The following is a look at some of the impressive defensive statistics the Steelers compiled in 2010:

Category	Statistic	NFL Rk.
Total Points Allowed	232	1st
Touchdowns Allowed		1st
Total Sacks		1st
Total Rushing Yards Allowed	1,004	1st
Rushing Yards Allowed/Game	62.8	1st
Rushing Yards/Attempt		
Yards/Play		1st
First-Down Plays	4.08	1st
Yards/Game	276.8	2nd
Passing Net Yards/Play	6.31	2nd
Turnover Advantage	+14	2nd
Red-Zone Efficiency	40.0	T-2nd
Total Takeaways		
Fumbles Recovered		T-5th
Interceptions		T-5th

Making A Point: The Steelers were the first team in NFL history to hold their opponents to 75 or fewer rushing yards in each of their first eight games of a season in 2010.

Pittsburgh has allowed only one 100-yard rusher in the past 50 regular-season games. RB Ray Rice had 141 yards in Week 16 of 2009 to snap a previous streak of 32 straight games without allowing a 100-yard rusher.

The following is a look at how opponents fared in rushing yards in 2010, comparing what the teams were averaging coming into the game against Pittsburgh and what the Steelers allowed in the contest:

<u>Rusl</u> <u>Team (Week)</u>	ning Yards/Game Entering Game	<u>Rushing Yards</u> <u>vs. Steelers</u>
Atlanta (Week 1)	_	58 yds.
Tennessee (Week 2)	202.0 yds.	46 yds.
Tampa Bay (Week 3)	119.0 yds.	75 yds.
Baltimore (Week 4)	89.0 yds.	70 yds.
Bye Week (Week 5)	_	_
Cleveland (Week 6)	102.8 yds.	70 yds.
Miami (Week 7)	115.6 yds.	64 yds.
New Orleans (Week 8)	92.6 yds.	30 yds.
Cincinnati (Week 9)	101.0 yds.	54 yds.
New England (Week 10)	107.1 yds.	103 yds.
Oakland (Week 11)	162.2 yds.	61 yds.
Buffalo (Week 12)	113.7 yds.	70 yds.
Baltimore (Week 13)	114.4 yds.	43 yds.
Cincinnati (Week 14)	92.3 yds.	34 yds.
New York Jets (Week 15)	143.7 yds.	106 yds.
Carolina (Week 16)	116.8 yds.	74 yds.
Cleveland (Week 17)	106.9 yds.	43 yds.

Turning Up the Heat: Since 1994, the Steelers have led the AFC in sacks six times and the entire NFL three times, including in 2010. Since 2004, the Steelers have the most sacks in the NFL with 309.

The Steelers led the NFL with 48 sacks in 2010, including a season-high six in Week 11 versus Oakland. In 2009, the Steelers finished with 47 sacks, ranking first in the AFC and second in the NFL.

Sacks became an official NFL statistic in 1982, however, a record of "passers tackled" was kept prior to that time. Following are the Steelers' single-season sack totals dating back to 1970:

Pittsburgh Steelers Team Sack Totals (Since 1970)

Year	Total	Year	Total
1970	26	1991	
1971	33	1992	
1972	40	1993	42
1973	33	1994	55 *
1974	52	1995	42
1975	43	1996	51
1976	41	1997	
1977	32	1998	41
1978	44	1999	
1979	49	2000	39
1980	18	2001	55 *
1981	40	2002	50
1982	34	2003	35
1983	50	2004	41
1984	47	2005	47
1985	36	2006	39
1986	43	2007	
1987	26	2008	51
1988	19	2009	47
1989	31	2010	48
1990	34		

* Team Record

Imposing Their Will: The Steelers averaged 120.3 rushing yards per game in 2010, which ranked seventh in the AFC and 11th in the NFL.

The Steelers outrushed 14 of 16 opponents in 2010, averaging nearly 60 more yards on the ground than their opponents.

Pittsburgh has achieved this success despite having a number of injuries to the offensive line. On the year, the Steelers started five different combinations on the offensive line. Only RT Flozell Adams started every game through Super Bowl XLV. **Holding Their Ground**: Over the past 10 years, Pittsburgh's defense has been among the best at holding its opponents to the fewest rushing yards in the league. The Steelers allowed just 961 yards rushing in 2010, an average of only 62.8 yards per game. That average ranked first in the NFL.

In 2009, the Steelers gave up 89.9 yards per game on the ground, which was first in the AFC and third in the NFL. Additionally, since 1994 the Steelers have led the AFC in rushing defense nine times and the entire NFL four times.

In the past eight seasons, Pittsburgh has allowed an NFL-low nine 100-yard rushers. Baltimore is second with 17.

Following is a look at the number of yards rushing the Steelers have allowed in each of the past 10 seasons:

Year	Rushing Yds. Allowed	Avg./Game	AFC/NFL Rank
2001	1,195	74.7	1st/1st
2002	1,375	85.9	1st/1st
2003	1,741	108.8	8th/12th
2004	1,299	81.2	1st/1st
2005	1,376	85.5	3rd/3rd
2006	1,412	88.2	2nd/3rd
2007	1,438	89.9	2nd/3rd
2008	1,284	80.3	1st/2nd
2009	1,438	89.9	1st/3rd
2010	1,004	62.8	1st/1st
Total	13,562	84.8	1st/1st

Defense! Defense! Defense!: Pittsburgh allowed 276.8 yards of total offense in 2010, which ranked second in the AFC and in the NFL. The Steelers allowed a season-low 119 yards to Carolina in Week 16.

The Steelers allowed just 1,004 rushing yards (62.8 avg.) for the 2010 season. Pittsburgh snapped RB Chris Johnson's 12game streak of rushing for over 100 yards as it limited him to 34 yards on 16 carries (2.1 avg.) in the Week 2 victory at Tennessee. The Steelers finished with seven takeaways (four fumbles, three interceptions) against the Titans.

Defensive Dominance: The Steelers gave up just 232 points in 2010, which ranked first in the AFC and in the NFL.

The Steelers have allowed the fewest points in the NFL since the beginning of the 2007 season. Pittsburgh has allowed just 1,048 points during that span.

The following is a list of the top four teams in the NFL who have allowed the fewest points since the start of the 2007 campaign:

Team	Points Allowed
Pittsburgh	1,048
Baltimore	1,159
New England	1,181
Indianapolis	1,255

Gimme The Ball: The Steelers tallied 35 takeaways in 2010, which ranked second in the AFC and third (tied) in the NFL.

Pittsburgh posted seven takeaways in its Week 2 victory at the Tennessee Titans. The seven takeaways are the most by the Steelers since they had seven (four interceptions, three fumbles) on Nov. 9, 1997 against Baltimore.

Against the Titans, **S Troy Polamalu**, **CB Bryant McFadden** and **LB LaMarr Woodley** each had an interception while the Steelers also recovered four fumbles.

The Steelers ranked second in the AFC and second in the NFL with a plus-17 (+17) turnover advantage (35 takeaways, 18 giveaways).

Picking Your Poison: The Steelers had 21 interceptions on the year, including a team-best seven by **S Troy Polamalu**.

The Steelers finished the season with 21 interceptions, the most by the team since 1996 when they had 23.

Pittsburgh posted three interceptions (**LB LaMarr Woodley**, Polamalu - 2) in its Week 14 victory over the Cincinnati Bengals,

including two returned for touchdowns (one each for Polamalu and Woodley). It marked the first time the Steelers have returned two interceptions for scores since CB Dewayne Washington returned two on Nov. 22, 1998 against Jacksonville.

In Pittsburgh's Week 3 victory at Tampa Bay, **DE Brett Keisel** posted his first career interception and returned it 79 yards for a score.

Pittsburgh's three interception returns for scores in 2010 were the most since 2004 when Polamalu, **LB James Farrior** and former CB Deshea Townsend each posted a "pick six". The team record for a single season is five, set in 1987.

The following is a list of the most interception returns for a touchdown by the team in a single season:

<u>Rank</u>	Year	INTs for TDs
1.	1987	5
2.	1984	4
	1983	4
	1947	4
5.	2010	3
	2004	3
	1998	3
	1996	3
	1995	3
	1973	3
	1954	3
	1951	3

Heinz Field Advantage: The Steelers own the best home record in the NFL with a 227-88-1 record (.720) since 1970.

Pittsburgh is 58-21-1 all-time at Heinz Field. The Steelers are 42-14 (.750) at home over the past seven seasons, including a 5-3 record in 2010.

Pittsburgh finished the 2004 regular season with an undefeated (8-0) home record for only the third time in team history and for the first time in 25 years.

The Steelers finished the 1979 regular season with an undefeated home record (8-0) and eventually won Super Bowl XIV. The Steelers were also undefeated at home (7-0) in 1972.

The following is a look at the list of the Steelers' records at home since 2004:

Year	Record
2004	8-0
2005	5-3
2006	5-3
2007	7-1
2008	6-2
2009	6-2
2010	5-3

If You Build It, They Will Come: The Steelers averaged 63,084 fans at home games in 2010. Pittsburgh had a season-high 65,168 in Week 6 versus Cleveland, the fifth-highest attendance total in Heinz Field history, including the postseason.

In 2009, the Steelers broke two attendance records at Heinz Field. In their Week 7 victory over the Minnesota Vikings, the Steelers broke the single-game record. The attendance of 65,597 surpassed the old mark of 65,350 set January 18, 2009, during the AFC Championship Game against the Baltimore Ravens.

For the 2009 season, Pittsburgh averaged 63,458 fans (507,882 total) at home games, breaking the old mark of 63,429 (507,434) in 2005.

Pittsburgh has sold out 301 straight games at home, dating back to Nov. 5, 1972 versus Cincinnati.

Following is a look at the team's average attendance in its 10 years at Heinz Field:

Year	Total Attendance	<u>Avg.</u>
2001	499,191	62,399
2002	490,274	61,284
2003	477,584	59,698
2004	507,385	63,423

2005	507,434	63,429
2006	499,461	62,433
2007	496,675	62,084
2008	503,125	62,890
2009	507,882 •	63,458 •
2010	504,669	63,084

• Team record

Home Sweet Home: The Steelers played three straight home games (Weeks 14-16) in 12 days near the end of the 2010 season.

The Steelers started the three-game home stand with a 23-7 victory over the Cincinnati Bengals in Week 14. Pittsburgh then suffered a 22-17 setback to the New York Jets in Week 15 before closing out the three-game stretch with a 27-3 victory over the Carolina Panthers in Week 16.

The three-game homestand was the first for the Steelers since 1986 and the first time in team history they have played three homes games in 12 days.

Road Warriors: The Steelers have had great success playing away from Heinz Field over the last decade. The Steelers were 7-1 on the road in 2010.

Since the beginning of the 2000 season, the Steelers own the fourth-best road winning percentage in the NFL.

The following is a list of the top road winning percentages since 2000:

<u>Team</u>	W	L	Ι	Pct.
Indianapolis	59	29	0	.670
Philadelphia	57	30	1	.653
New England	57	31	0	.648
Pittsburgh	53	35	0	.602
New Orleans	50	38	0	.568
New York Giants	50	38	0	.568

On The Road Again: The Steelers had a stretch of three straight road games (Weeks 7-9) in 2010.

Pittsburgh won the first leg of the road trip, defeating the Miami Dolphins 23-22 in Week 7, but fell in Week 8, 20-10, at New Orleans. The Steelers concluded the three-game road trip with a 27-21 victory in Week 9 at Cincinnati on Monday Night Football.

The last time Pittsburgh played three straight regular-season road games was in 1994, playing at the New York Giants (W, 10-6), at Arizona (L, 20-17 in OT) and at the Houston Oilers (W, 12-9 in OT).

200 Plateau: Pittsburgh is 7-0 all-time in the postseason when rushing for more than 200 yards.

The Steelers have won 27 straight games in which they have rushed for more than 200 yards. Pittsburgh was 2-0 in 2010 when rushing for at least 200 yards (206 at Buffalo in Week 12; 201 at Tampa Bay in Week 3).

Since the NFL merger in 1970, Pittsburgh is 98-6 (.942) in the regular season when it rushes for more than 200 yards in a game.

Working Overtime: The Steelers were 2-0 in 2010 in overtime games, improving their all-time regular-season record to 18-14-2 in such games.

K Shaun Suisham booted a 41-yard field goal with 2:14 remaining in overtime to give Pittsburgh a 19-16 victory in Week 12 at Buffalo. The Steelers also defeated the Atlanta Falcons in Week 1 as **RB Rashard Mendenhall** broke free for a 50-yard touchdown run with 12:25 left in overtime.

Block Party: In the Week 9 (2010) victory at Cincinnati, **CB William Gay** blocked a Bengals' punt that led to a Steelers' field goal in the first quarter.

Gay's blocked punt was the first for the Steelers since LB Andre Frazier blocked a Washington Redskins' punt on Nov. 3, 2008.

Continued Success: Since the 1970 merger of the National and American Football Leagues, the Pittsburgh Steelers own the best record in the NFL.

The following is a look at the top three regular-season records since the merger in 1970:

<u>Team</u> 1. Pittsburgh Steelers	<u>W</u> 384	<u>L</u> 246	<u>Т</u> 2	<u>Pct.</u> .612
2. Miami Dolphins	379	251	2	.600
3. Dallas Cowboys	373	259	0	.592

Among The Best: The Steelers have 577 career wins (including postseason), which is the fourth-most in NFL history.

The following is a listing of the top five teams in the NFL for career wins (including postseason):

	<u>Team</u>	<u>Wins</u>
1.	Chicago Bears	719
2.	Green Bay Packers	689
3.	New York Giants	656
4.	Pittsburgh Steelers	577
5.	Washington Redskins	570

Additionally, Pittsburgh owns the second-best record in the NFL since the free-agency era (since 1993) with a 181-106-1 (.630) record.

The following is a look at the top three regular-season records in the free agency era (since 1993):

<u>Team</u>	<u>w</u>	L	Ι	Pct.
 New England Patriots 	185	103	0	.644
2. Pittsburgh Steelers	181	106	1	.630
3. Green Bay Packers	178	110	0	.620

Regular-Season Success: Pittsburgh owns the third-best regular-season record in the NFL over the past 10 years. The Steelers have averaged over 10 wins per year and have earned seven playoff berths, six division titles and two Super Bowl victories in that time period.

The following are the top five teams in regular-season winning percentage from 2000-2010:

<u>Team</u>	<u>w</u>	L	Ι	Pct.	Playoff Berths
New England	126	50	0	.716	8
Indianapolis	125	51	0	.710	9
Pittsburgh	115	60	1	.656	7
Philadelphia	113	62	1	.650	9
Green Bay	104	72	0	.591	7

Sustaining Success: Pittsburgh has made the playoffs six times and won the AFC North five times since the divisional realignment in 2002. The Steelers won the AFC North Division for the third time in four years in 2010.

The Steelers have won 20 division titles since the NFL merger in 1970, the most in the NFL during that time.

The following is a list of teams that have won the most division titles and qualified for the playoffs since 2002:

<u>Team</u>	Playoffs	Division Titles
Indianapolis	9	7
New England	7	7
Philadelphia	7	6
Pittsburgh	6	5
San Diego	5	5
Green Bay	6	4

Return The Favor: Rookie **WR Antonio Brown** returned the opening kickoff for a touchdown in the Steelers' Week 2 (2010) victory at Tennessee. It marked the first kickoff return for Pittsburgh since Allen Rossum returned a kickoff 98 yards for a score against the San Francisco 49ers on Sept. 23, 2007.

The following is a list of the kickoff returns for touchdowns (4) for Pittsburgh over the last 11 years (start of 2000 season):

Date Player Yar Sept. 19, 2010 Antonio Brown 89 Sept. 23, 2007 Allen Rossum 99 Oct. 12, 2002 Antwaan Randle El 99 Dec. 24, 2000 Will Blackwell 99	at Tennessee 3 vs. San Francisco 3 at Cincinnati
---	--

Controlling The NFC: The Steelers have won 23 of their past 28 regular-season games versus teams in the NFC, dating back to 2003.

The Steelers are 90-57-1 (.611) all-time against teams from the NFC, including a 55-19-1 record at home and a 35-38 mark on the road. Pittsburgh had won eight straight games versus NFC teams at home prior to its 2008 loss to the New York Giants.

The Steelers are 6-2 versus the NFC in the Super Bowl.

In the Red Zone: The Steelers converted 43 (24 touchdowns, 19 field goals) of their 50 attempts in the red zone into points in 2010.

Following is a look at how the Steelers offense performed in the red zone in 2010:

<u>Opponent</u>				
Atlanta				
@ Tennessee				
@ Tampa Bay				
Baltimore	2/2		0	14
Cleveland	4/3	3	0	21
@ Miami	3/3	0	3	9
@ New Orleans	1/1	0	1	3
@ Cincinnati	3/3	2	1	17
New England	5/3		1	17
Oakland		3	0	21
@ Buffalo	1/1	1	0	7
@ Baltimore	2/2	1	1	10
Cincinnati	3/2	0	2	6
New York Jets	3/2	2	0	14
Carolina	6/4	2	2	20
@ Cleveland	5/5	4	1	31
Total	50/43		19	225

Red Zone Defense: The Steelers defense allowed 33 scores (16 touchdowns, 17 field goals) in 40 possessions in the red zone in 2010.

Following is a look at how the Steelers' defense performed in the red zone in 2010:

Opponent	Att./Scores	<u>TDs</u>	FGs	<u>Pts</u>
Atlanta	1/1	0	1	3
@ Tennessee		1	0	7
@ Tampa Bay		1	1	10
Baltimore	4/3		1	17
Cleveland	1/1	1	0	7
@ Miami		0	3	
@ New Orleans				
@ Cincinnati			0	14
New England	5/5		2	27
Oakland				
@ Buffalo		0	2	6
@ Baltimore		1	1	10
Cincinnati				
New York Jets		1	2	13
Carolina	1/1	0	1	
@ Cleveland				
Total				

Five & 10: The Steelers ranked in the top five in the AFC and/or the top 10 in the NFL in several key team and individual categories in 2010. Following is a list of those rankings:

Pittsburgh Steelers 2010 AFC/NFL Rankings

Team Offense	Statistic	Rank (AFC/NFL)
Yards/Play	5.6	5th/11th
Passing Net Yards/Play		
Passing/Percent Intercepted	1.9	3rd/5th
Third-Down Efficiency	43.1	4th/6th
Toom Defense	Statistia	Pank (AEC/NEL)
<u>Team Defense</u> Yards/Game	276.8	2nd/2nd
Yards/Play		
Rushing Yards/Game	62.8	1et/1et
Rushing Yards/Attempt		
Passing Net Yards/Play		
Passing/Percent Intercepted		
First Downs/Game	17 0	T-3rd/T-5th
Third-Down Efficiency		
Sacks (Total)		
Points/Game		
Points/Game Differential		
Yards/Game Differential		
Takeaways	35	2nd/T-3rd
Turnover Advantage		
Red-Zone Efficiency		
First-Down Plays	4.08	1st/1st
-		
Special Teams Gross Punting Average (Offense)		Ath/Oth
Kickoff Return Average (Defense)		
Gross Punting Average (Defense)		
Net Punting Average (Defense)		
Avg. Starting Position (Receiving)	28.6	3rd/6th
Avg. Starting Position (Receiving)	28.6 Statistic	3rd/6th <u>Rank (AFC/NFL)</u>
Avg. Starting Position (Receiving) . Individual Offense Roethlisberger (Passer Rating)	28.6 <u>Statistic</u> 97.0	3rd/6th <u>Rank (AFC/NFL)</u> 3rd/5th
Avg. Starting Position (Receiving) Individual Offense Roethlisberger (Passer Rating) Roethlisberger (Avg. Gain)	28.6 <u>Statistic</u> 97.0 8.23	3rd/6th <u>Rank (AFC/NFL)</u>
Avg. Starting Position (Receiving) Individual Offense Roethlisberger (Passer Rating) Roethlisberger (Avg. Gain) Roethlisberger (INTs)	28.6 <u>Statistic</u> 97.0 8.23 5	
Avg. Starting Position (Receiving) Individual Offense Roethlisberger (Passer Rating) Roethlisberger (Avg. Gain) Roethlisberger (INTs) Roethlisberger (INT Pct.)	28.6 <u>Statistic</u> 97.0 8.23 5 1.3	
Avg. Starting Position (Receiving) Individual Offense Roethlisberger (Passer Rating) Roethlisberger (Avg. Gain) Roethlisberger (INTs) Roethlisberger (INT Pct.) Roethlisberger (4th-Qtr. Passer Rating)	28.6 <u>Statistic</u> 97.0 8.23 5 1.3 110.3	
Avg. Starting Position (Receiving) Individual Offense Roethlisberger (Passer Rating) Roethlisberger (Avg. Gain) Roethlisberger (INTs) Roethlisberger (INT Pct.) Roethlisberger (4th-Qtr. Passer Rating) Roethlisberger (4th-Qtr. Comp. Pct.	28.6 <u>Statistic</u> 97.0 8.23 5 1.3 110.3)66.3	
Avg. Starting Position (Receiving) Individual Offense Roethlisberger (Passer Rating) Roethlisberger (Avg. Gain) Roethlisberger (INTs) Roethlisberger (INTs) Roethlisberger (INT Pct.) Roethlisberger (4th-Qtr. Comp. Pct.) Roethlisberger (4th-Qtr. TD pct.)	28.6 <u>Statistic</u> 97.0 8.23 1.3 110.3)66.3 8.4	
Avg. Starting Position (Receiving) Individual Offense Roethlisberger (Passer Rating) Roethlisberger (Avg. Gain) Roethlisberger (INT Pct.) Roethlisberger (4th-Qtr. Passer Rating) Roethlisberger (4th-Qtr. Comp. Pct. Roethlisberger (4th-Qtr. TD pct.) Roethlisberger (4th-Qtr. Yards/Att.)	28.6 Statistic 97.0 	
Avg. Starting Position (Receiving) Individual Offense Roethlisberger (Passer Rating) Roethlisberger (Avg. Gain) Roethlisberger (INTs) Roethlisberger (INT Pct.) Roethlisberger (4th-Qtr. Passer Rating) Roethlisberger (4th-Qtr. TD pct.) Roethlisberger (4th-Qtr. TD pct.) Roethlisberger (4th-Qtr. Yards/Att.) Roethlisberger (3rd-Down Passer Rating)	28.6 Statistic 	3rd/6th <u>Rank (AFC/NFL)</u> 3rd/5th 2nd/3rd 2nd/2nd 2nd/3rd 1st/1st 1st/1st 1st/1st 1st/1st 2nd/2nd
Avg. Starting Position (Receiving) Individual Offense Roethlisberger (Passer Rating) Roethlisberger (Avg. Gain) Roethlisberger (INTs) Roethlisberger (INT Pct.) Roethlisberger (4th-Qtr. Passer Rating) Roethlisberger (4th-Qtr. Comp. Pct. Roethlisberger (4th-Qtr. TD pct.) Roethlisberger (4th-Qtr. TD pct.) Roethlisberger (3rd-Down Passer Rating) Roethlisberger (3rd-Down TD Pct.)	28.6 Statistic 	3rd/6th <u>Rank (AFC/NFL)</u> 3rd/5th 2nd/3rd 2nd/2nd 2nd/3rd 1st/1st 1st/1st 1st/1st 1st/1st 2nd/2nd 2nd/2nd
Avg. Starting Position (Receiving) Individual Offense Roethlisberger (Passer Rating) Roethlisberger (Avg. Gain) Roethlisberger (INTs) Roethlisberger (INT Pct.) Roethlisberger (4th-Qtr. Passer Rating) Roethlisberger (4th-Qtr. Comp. Pct. Roethlisberger (4th-Qtr. TD pct.) Roethlisberger (4th-Qtr. TD pct.) Roethlisberger (3rd-Down Passer Rating) Roethlisberger (3rd-Down TD Pct.) Roethlisberger (3rd-Down Comp. Pct.)	28.6 Statistic 	3rd/6th <u>Rank (AFC/NFL)</u> 3rd/5th 2nd/3rd 2nd/2nd 2nd/3rd 1st/1st 1st/1st 1st/1st 1st/1st 2nd/2nd 2nd/2nd 1st/2nd
Avg. Starting Position (Receiving) Individual Offense Roethlisberger (Passer Rating) Roethlisberger (Avg. Gain) Roethlisberger (INTs) Roethlisberger (INT Pct.) Roethlisberger (4th-Qtr. Passer Rating) Roethlisberger (4th-Qtr. Comp. Pct. Roethlisberger (4th-Qtr. TD pct.) Roethlisberger (3rd-Duwn Passer Rating) Roethlisberger (3rd-Down TD Pct.) Roethlisberger (3rd-Down Comp. Pct. Roethlisberger (3rd-Down Comp. Pct. Roethlisberger (3rd-Down Yards/Att	28.6 Statistic 	3rd/6th <u>Rank (AFC/NFL)</u> 3rd/5th 2nd/3rd 2nd/2nd 2nd/3rd 1st/1st 1st/1st 1st/1st 2nd/2nd 2nd/2nd 2nd/2nd 2nd/2nd 1st/1st 1st/1st 1st/1st 1st/1st 1st/1st 2nd/2nd 2nd/2nd
Avg. Starting Position (Receiving) . Individual Offense Roethlisberger (Passer Rating) Roethlisberger (Avg. Gain) Roethlisberger (INTs) Roethlisberger (INT Pct.) Roethlisberger (4th-Qtr. Passer Rating) Roethlisberger (4th-Qtr. TD pct.) Roethlisberger (4th-Qtr. TD pct.) Roethlisberger (3rd-Down Passer Rating) Roethlisberger (3rd-Down TD Pct.) Roethlisberger (3rd-Down TD Pct.) Roethlisberger (3rd-Down TD Pct.) Roethlisberger (3rd-Down Yards/Att Mendenhall (Rushing Att./Single Gam	28.6 Statistic 97.0 97.0 97.0 1.3 110.3 10.6 .3 9.59 0.114.2 7.5 0.65.4 1.8.78 9.36	3rd/6th <u>Rank (AFC/NFL)</u> 3rd/5th 2nd/3rd 2nd/2nd 2nd/3rd 1st/1st 1st/1st 1st/1st 2nd/2nd 2nd/2nd 2nd/2nd 2nd/2nd 1st/1st 1st/1st 1st/2nd 1st/2nd 1st/1st 1st/1st
Avg. Starting Position (Receiving) . Individual Offense Roethlisberger (Passer Rating) Roethlisberger (Avg. Gain) Roethlisberger (INTs) Roethlisberger (INT Pct.) Roethlisberger (4th-Qtr. Passer Rating) Roethlisberger (4th-Qtr. Comp. Pct. Roethlisberger (4th-Qtr. TD pct.) Roethlisberger (3rd-Down Passer Rating) Roethlisberger (3rd-Down TD Pct.) Roethlisberger (3rd-Down TD Pct.) Roethlisberger (3rd-Down Yards/Att) Roethlisberger (3rd-Down Yards/Att) Roethlisberger (3rd-Down Yards/Att) Roethlisberger (3rd-Down Yards/Att) Roethlisberger (3rd-Down Yards/Att) Roethlisberger (3rd-Down Yards/Att) Roethlisberger (3rd-Down Yards/Att)	28.6 Statistic 	3rd/6th <u>Rank (AFC/NFL)</u> 3rd/5th 2nd/3rd 2nd/2nd 2nd/3rd 1st/1st 1st/1st 1st/1st 2nd/2nd 2nd/2nd 2nd/2nd 2nd/7-6th 1st/2nd 1st/1st 5th/7th
Avg. Starting Position (Receiving) . Individual Offense Roethlisberger (Passer Rating) Roethlisberger (Avg. Gain) Roethlisberger (INTs) Roethlisberger (INT Pct.) Roethlisberger (4th-Qtr. Passer Rating) Roethlisberger (4th-Qtr. TD pct.) Roethlisberger (4th-Qtr. TD pct.) Roethlisberger (3rd-Down Passer Rating) Roethlisberger (3rd-Down TD Pct.) Roethlisberger (3rd-Down TD Pct.) Roethlisberger (3rd-Down Yards/Att) Roethlisberger (3rd-Down Yards/Att) Roethlisberger (3rd-Down Yards/Att) Mendenhall (Rushing Att./Single Gam. Mendenhall (Rushing TDs)	28.6 Statistic 97.0 97.0 97.0 1.3 110.3 0 9.59 0	3rd/6th <u>Rank (AFC/NFL)</u> 3rd/5th 2nd/3rd 2nd/2nd 2nd/2nd 1st/1st 1st/1st 1st/1st 2nd/2nd 2nd/2nd 2nd/2nd 2nd/2nd 1st/1st 1st/1st 1st/2nd 1st/2nd 1st/1st 5th/7th T-2nd/T-2nd
Avg. Starting Position (Receiving) Individual Offense Roethlisberger (Passer Rating) Roethlisberger (Avg. Gain) Roethlisberger (INTs) Roethlisberger (INTs) Roethlisberger (4th-Qtr. Passer Rating) Roethlisberger (4th-Qtr. Comp. Pct.) Roethlisberger (4th-Qtr. TD pct.) Roethlisberger (4th-Qtr. Yards/Att.)). Roethlisberger (3rd-Down Passer Rating) Roethlisberger (3rd-Down Comp. Pct.) Roethlisberger (3rd-Down Comp. Pct.) Roethlisberger (3rd-Down Yards/Att Mendenhall (Rushing Yards) Mendenhall (Rushing TDs) Mendenhall (Scoring/Non-kickers)	28.6 Statistic 	3rd/6th <u>Rank (AFC/NFL)</u> 3rd/5th 2nd/3rd 2nd/2nd 2nd/3rd 1st/1st 1st/1st 1st/1st 1st/1st 2nd/2nd 2nd/2nd 1st/1st 1st/1st 1st/1st 1st/1st 1st/2nd 1st/2nd 1st/2nd 1st/1st 5th/7th T-2nd/T-2nd T-3rd/T-4th
Avg. Starting Position (Receiving) Individual Offense Roethlisberger (Passer Rating) Roethlisberger (Avg. Gain) Roethlisberger (INTs) Roethlisberger (INTs) Roethlisberger (4th-Qtr. Passer Rating) Roethlisberger (4th-Qtr. Comp. Pct.) Roethlisberger (4th-Qtr. TD pct.) Roethlisberger (4th-Qtr. Yards/Att.)). Roethlisberger (3rd-Down Passer Rating Roethlisberger (3rd-Down Comp. Pct.) Roethlisberger (3rd-Down Comp. Pct.) Roethlisberger (3rd-Down Yards/Att Mendenhall (Rushing Att./Single Gam Mendenhall (Rushing TDs) Mendenhall (Scoring/Non-kickers) Wallace (Receiving Yards)	28.6 Statistic 97.0 8.23 5 13 10.3 10.3 110.3	3rd/6th <u>Rank (AFC/NFL)</u> 3rd/5th 2nd/3rd 2nd/2nd 2nd/3rd 1st/1st 1st/1st 1st/1st 1st/1st 2nd/2nd 2nd/2nd 1st/1st 1st/1st 1st/1st 1st/1st 1st/2nd 1st/2nd 1st/2nd 1st/1st 5th/7th T-2nd/T-2nd T-3rd/T-4th 3rd/5th
Avg. Starting Position (Receiving) Individual Offense Roethlisberger (Passer Rating) Roethlisberger (Avg. Gain) Roethlisberger (INTs) Roethlisberger (INT Pct.) Roethlisberger (4th-Qtr. Comp. Pct.) Roethlisberger (4th-Qtr. TD pct.) Roethlisberger (4th-Qtr. TD pct.) Roethlisberger (3rd-Down Passer Rating) Roethlisberger (3rd-Down TD Pct.) Roethlisberger (3rd-Down Comp. Pct.). Roethlisberger (3rd-Down Comp. Pct.). Roethlisberger (3rd-Down Yards/Att.). Roethlisberger (3rd-Down Yards/Att.). Roethlisberger (3rd-Down Yards/Att.). Roethlisberger (3rd-Down Yards/Att.). Mendenhall (Rushing Yards) Mendenhall (Rushing TDs) Wallace (Receiving Yards) Wallace (Yards/Reception)	28.6 Statistic 	3rd/6th Rank (AFC/NFL) 3rd/5th 2nd/3rd 2nd/2nd 2nd/3rd 1st/1st 1st/1st 1st/1st 2nd/2nd 2nd/2nd 2nd/2nd 1st/1st 1st/1st 1st/1st 1st/1st 1st/1st 1st/1st 5th/7th T-2nd/T-2nd T-3rd/T-4th 3rd/5th 1st/2nd
Avg. Starting Position (Receiving) . Individual Offense Roethlisberger (Passer Rating) Roethlisberger (Avg. Gain) Roethlisberger (INTs) Roethlisberger (INT Pct.) Roethlisberger (4th-Qtr. Passer Rating) Roethlisberger (4th-Qtr. Comp. Pct. Roethlisberger (4th-Qtr. TD pct.) Roethlisberger (4th-Qtr. TD pct.) Roethlisberger (3rd-Down Passer Rating) Roethlisberger (3rd-Down Passer Rating) Roethlisberger (3rd-Down Comp. Pct.) Roethlisberger (3rd-Down Comp. Pct.). Roethlisberger (3rd-Down Comp. Pct.). Roethlisberger (3rd-Down Comp. Pct.) Roethlisberger (3rd-Down Yards/Att) Mendenhall (Rushing Att./Single Gam. Mendenhall (Rushing TDs) Mallace (Receiving Yards) Wallace (Receiving TDs)		3rd/6th <u>Rank (AFC/NFL)</u> 3rd/5th 2nd/3rd 2nd/2nd 2nd/2nd 1st/1st 1st/1st 1st/1st 2nd/2nd 2nd/2nd 2nd/2nd 2nd/2nd 1st/1st 1st/2nd T-3rd/T-4th 1st/2nd T-3rd/T-7th
Avg. Starting Position (Receiving) Individual Offense Roethlisberger (Passer Rating) Roethlisberger (Avg. Gain) Roethlisberger (INTs) Roethlisberger (INT Pct.) Roethlisberger (4th-Qtr. Comp. Pct.) Roethlisberger (4th-Qtr. TD pct.) Roethlisberger (4th-Qtr. TD pct.) Roethlisberger (4th-Qtr. TD pct.) Roethlisberger (3rd-Down Passer Rating) Roethlisberger (3rd-Down TD Pct.) Roethlisberger (3rd-Down Comp. Pct.) Roethlisberger (3rd-Down Comp. Pct.) Roethlisberger (3rd-Down Yards/Att) Mendenhall (Rushing Att./Single Game Mendenhall (Rushing TDs) Mendenhall (Scoring/Non-kickers) Wallace (Receiving Yards) Wallace (Receiving TDs) Brown (Punt Returns/Single Game)	28.6 Statistic 	3rd/6th Rank (AFC/NFL) 3rd/5th 2nd/3rd 2nd/2nd 2nd/2nd 1st/1st 1st/1st 1st/1st 2nd/2nd 2nd/2nd 2nd/2nd 1st/1st 1st/1st 1st/1st 2nd/2nd 1st/1st 1st/1st 5t/7th T-2nd/T-2nd T-3rd/T-4th 3rd/5th 1st/2nd
Avg. Starting Position (Receiving) Individual Offense Roethlisberger (Passer Rating) Roethlisberger (Avg. Gain) Roethlisberger (INTs) Roethlisberger (INT Pct.) Roethlisberger (4th-Qtr. Comp. Pct.) Roethlisberger (4th-Qtr. TD pct.) Roethlisberger (4th-Qtr. TD pct.) Roethlisberger (4th-Qtr. TD pct.) Roethlisberger (3rd-Down Passer Rating) Roethlisberger (3rd-Down TD Pct.) Roethlisberger (3rd-Down Comp. Pct.) Roethlisberger (3rd-Down Comp. Pct.) Roethlisberger (3rd-Down Yards/Att) Mendenhall (Rushing Att./Single Game Mendenhall (Rushing TDs) Mendenhall (Scoring/Non-kickers) Wallace (Receiving Yards) Wallace (Receiving TDs) Brown (Punt Returns/Single Game)	28.6 Statistic 	3rd/6th Rank (AFC/NFL) 3rd/5th 2nd/3rd 2nd/2nd 2nd/2nd 1st/1st 1st/1st 1st/1st 2nd/2nd 2nd/2nd 2nd/2nd 1st/1st 1st/1st 1st/1st 2nd/2nd 1st/1st 1st/1st 5t/7th T-2nd/T-2nd T-3rd/T-4th 3rd/5th 1st/2nd
Avg. Starting Position (Receiving) Individual Offense Roethlisberger (Passer Rating) Roethlisberger (Avg. Gain) Roethlisberger (INTs) Roethlisberger (INTs) Roethlisberger (4th-Qtr. Passer Rating) Roethlisberger (4th-Qtr. Comp. Pct.) Roethlisberger (4th-Qtr. TD pct.) Roethlisberger (4th-Qtr. TD pct.) Roethlisberger (3rd-Down Passer Rating) Roethlisberger (3rd-Down Comp. Pct.) Roethlisberger (3rd-Down Comp. Pct.) Roethlisberger (3rd-Down Yards/Att.)) Roethlisberger (3rd-Down Yards/Att.) Roethlisberger (3rd-Down Yards/Att.) Roethlisberger (3rd-Down Yards/Att.) Roethlisberger (3rd-Down Yards/Att.) Roethlisberger (3rd-Down Yards/Att.) Roethlisberger (3rd-Down Yards) Mendenhall (Rushing Yards) Mendenhall (Scoring/Non-kickers) Wallace (Receiving Yards) Wallace (Receiving TDs) Brown (Punt Returns/Single Game) Individual Defense Polamalu (Total INTs)	28.6 Statistic 	3rd/6th Rank (AFC/NFL) 3rd/5th 2nd/3rd 2nd/2nd 2nd/3rd 1st/1st 1st/1st 1st/1st 1st/1st 2nd/2nd 2nd/2nd 1st/1st 1st/1st 1st/1st 1st/2nd 1st/2nd 1st/2nd 1st/2nd 1st/1st 5th/7th T-2nd/T-2nd T-3rd/T-4th 3rd/5th 1st/2nd T-3rd/T-7th 1st/2nd T-3rd/T-7th 1st/2nd T-3rd/T-7th 1st/2nd
Avg. Starting Position (Receiving) Individual Offense Roethlisberger (Passer Rating) Roethlisberger (Avg. Gain) Roethlisberger (INTs) Roethlisberger (INT Pct.) Roethlisberger (4th-Qtr. Comp. Pct.) Roethlisberger (4th-Qtr. TD pct.) Roethlisberger (4th-Qtr. TD pct.) Roethlisberger (4th-Qtr. TD pct.) Roethlisberger (3rd-Down Passer Rating) Roethlisberger (3rd-Down TD Pct.) Roethlisberger (3rd-Down Comp. Pct.) Roethlisberger (3rd-Down Comp. Pct.) Roethlisberger (3rd-Down Yards/Att) Mendenhall (Rushing Att./Single Game Mendenhall (Rushing TDs) Mendenhall (Scoring/Non-kickers) Wallace (Receiving Yards) Wallace (Receiving TDs) Brown (Punt Returns/Single Game)	28.6 Statistic 	3rd/6th Rank (AFC/NFL) 3rd/5th 2nd/3rd 2nd/2nd 2nd/3rd 1st/1st 1st/1st 1st/1st 1st/1st 2nd/2nd 2nd/2nd 1st/1st 1st/1st 1st/1st 1st/1st 1st/2nd 1st/2nd 1st/2nd 1st/1st 5th/7th T-2nd/T-2nd T-3rd/T-4th 3rd/5th 1st/2nd T-3rd/T-7th 1st/2nd T-3rd/T-7th 1st/2nd T-3rd/T-7th 1st/2nd T-3rd/T-7th 1st/2nd T-3rd/T-7th 1st/2nd

maiviauai	Special	reams	Statistic	KANK (AFC/NFL)
Sepulveda	(Punting	Avg.)		4th/7th
Sepulveda	(Net Pur	nting Avg	g.)	4th/6th

COACHING NOTES

In Control: Head Coach **Mike Tomlin** owns an 18-6 all-time mark against teams in the AFC North.

Tomlin owns an impressive 10-2 record against divisional foes at Heinz Field.

Fast Start: Head Coach **Mike Tomlin** owns a 43-21 overall record in his four seasons as head coach. That record ties former coach Bill Cowher for the best total by a Steelers' head coach in his first four seasons at the helm.

Our House: Head Coach **Mike Tomlin** owns a 24-8 regularseason record at Heinz Field in his four seasons in Pittsburgh. The Steelers were 5-3 at home in 2010.

Tomlin Versus the NFC: Head Coach **Mike Tomlin** owns a 12-4 regular-season record against NFC teams in his four seasons at the helm of the Steelers.

The Steelers were 3-1 in 2010 against NFC teams (Week 1 victory over the Atlanta Falcons, Week 3 victory against Tampa Bay, Week 8 defeat at New Orleans, Week 16 victory Carolina).

Nine Times: Head Coach **Mike Tomlin** became only the seventh head coach to win at least nine games in each of his first four seasons since the NFL merger in 1970.

Tomlin joined George Siefert, Mike Holmgren, Bill Cowher, Chuck Knox, Mike Sherman and John Robinson.

Monday Night Specialist: Head Coach **Mike Tomlin** improved to 6-0 on Monday Night Football with the Steelers' Week 9 (2010) victory at Cincinnati.

Tomlin joined only Bill Cowher (Steelers), Tom Flores (Raiders), Steve Mariucci (49ers), George Siefert (49ers) and Don Shula (Colts, Dolphins) to win their first six Monday Night Football games.

Perfect To Start: Head Coach **Mike Tomlin** owns a perfect 4-0 record in season openers. He is the only current coach to have a 4-0 record on Kickoff Weekend.

Few And Far Between: Head Coach **Mike Tomlin** became only the second coach in Steelers' history to post winning records in each of his first four seasons. Tomlin is the only coach in team history to win division titles in each of his first two seasons (2007-08).

In 2007, Tomlin became just the second head coach in team history to post a winning record in his first season with a mark of 10-6.

High Honor Roll: Defensive coordinator **Dick LeBeau** was inducted into the Pro Football Hall of Fame in August of this year. LeBeau had an outstanding NFL career, finishing with 62 career interceptions (seventh all-time) and 171 consecutive starts (then-NFL record for a cornerback) with the Detroit Lions.

LeBeau was also inducted into the Ohio State University Hall of Fame in 2009. He played at Ohio State as a cornerback and halfback and was a member of the 1957 national championship team.

INDIVIDUAL OFFENSIVE NOTES

Title Man: QB Ben Roethlisberger has led the Steelers to the AFC Championship Game four times in his first seven seasons. He is one of only two active NFL quarterbacks to win multiple Super Bowl titles (Tom Brady).

Roethlisberger joined Roger Staubach, Bernie Kosar, Tom Brady and Donovan McNabb as the only quarterbacks to lead their teams to the conference title game at least three times in their first five seasons as the starting quarterback.

Controlling The North: **QB Ben Roethlisberger** owns a 29-7 (.806) record as a starter against AFC North opponents during his career with the Steelers. He finished a perfect 5-0 in 2010 against divisional foes.

Roethlisberger had won 12 straight games against divisional foes as the starter prior to the Week 3 setback at Cincinnati in 2009, which was the longest streak in the NFL and the longest since Peyton Manning won 12 straight from 2004-06.

In his 36 career games versus division opponents, Roethlisberger has posted a perfect passer rating once (11/5/07 vs. Baltimore) and has recorded a passer rating of over 100.0 a total of 14 times.

The following is a look at his statistics against the AFC North in his 36 games as a starter:

	<u>36 games vs.</u>
Statistic	AFC North (as a starter)
Record	29-7
Completion Pct. (CompAtt.)	61.1 (621-1,016)
Passing Yards	
Passing Touchdowns	
Interceptions	
Passer Rating	

Also, the following is a look at Roethlisberger's career statistics against AFC North opponents as a starter at home compared to the road:

Statistic	Home vs. AFC North	Away vs. AFC North
Record		14-3
Completion Pct. (CompAtt.)	60.9 (332-545).	61.0 (289-471)
Passing Yards		
Passing Touchdowns		
Interceptions		
Passer Rating		

On Target At Heinz: **QB Ben Roethlisberger** owned a 4-2 record as the starting quarterback at Heinz Field in 2010 and put up impressive numbers for the home crowd.

Roethlisberger had 11 touchdowns to just two interceptions and completed 60.7 percent of his passes for 1,761 yards at Heinz Field (100.2 passer rating). He tossed three touchdown passes in three consecutive home games early in 2010 and threw for 387 yards against the New England Patriots in Week 10.

Home Cooking: QB Ben Roethlisberger owns a 38-12 (.760) mark in the regular season in his career at Heinz Field, including winning his first eight starts as a rookie in 2004.

At Heinz Field, Roethlisberger has completed 62.8 percent of his passes for 11,818 with 72 touchdowns and 42 interceptions for a passer rating of 93.1. He has thrown for more than 300 yards nine times and has 22 multi-touchdown games at home (17-5 record in such games).

Roethlisberger has twice posted a perfect passer rating at home, including most recently in Week 9 of 2007 against Baltimore. He also had a perfect passer rating (158.3) against Tennessee in the 2005 season opener and has posted at least a 125.0 passer rating seven times.

The Steelers have scored at least 20 points in 41 of the 50 games at home with Roethlisberger as the starter.

Starting In Style: In his first seven seasons, **QB Ben Roethlisberger** owns a 69-29 (.704) record as a starting quarterback in the regular season. That mark is the second-best record in the NFL among all active quarterbacks.

His 63-27 record after his first 90 starts in the NFL ranks third (tied) in league history for the best record in such starts. Only Tom Brady (67-23) and Ken Stabler (66-23-1) had better records in their first 90 starts in the NFL. Roethlisberger's record is tied with Jim McMahon.

The following is a look at the top five starting records among active quarterbacks in the NFL (min. 25 starts):

Name	<u>W</u> L	Ι	Pct.
1. Tom Brady, Patriots	111 32	0	.776
2. Ben Roethlisberger, Steelers	69 29	0	.704
3. Philip Rivers, Chargers	55 25	0	.688
4. Peyton Manning, Colts	141 67	0	.678
5. Tony Romo, Cowboys	39 22	0	.639

Movin' On Up: QB Ben Roethlisberger leads the Steelers in at least 40 different career categories and is tied for first in five other categories. The following is where Roethlisberger ranks in Steelers history in several key passing categories:

Roethlisberger's Career Rankings Among Steelers QBs

Roetinisberger s oureer Runkings	Among	
Category	Statistic	<u>Rank</u>
Single-Season TD Passes (2007)		1 st
Single-Season Passing Yards (2009)	4,328	1 st
Single-Season Completions (2009)	337	1 st
Single-Season Completion Pct. (2004)		1 st
Single-Season Passer Rating (2007)	104 1	1 st
3,000-Yard Passing Seasons (2006-10)	5	1 st
Consecutive 3,000-Yard Passing Seasons (2006	3-10) 5	1 st
Single-Game Completion Pct. (11/26/07 vs. Mia	mi) 85.7	1 st
Seasons w/ 250+ Completions (2006-09)		
Seasons w/ Completion Pct. of 60.0+ (2004, '05, '07,	(00 (10) A	1st
Seasons w/ Passer Rating of 90.0+ (2004, '05, '07,	'09 '10) 4	1st
Completions in Single Game (11/5/06 vs. Denve	oo, 10)+ ar) 38	1st
Passing Yards in Single Game (12/20/09 vs. G.	B) 503	1st
Career Winning Pct.		
Career Completion Pct.		
Career Passing Yards/Attempts		1 1st
Career QB Rating		
Career 300-yard Passing Games		
Career Games w/ 30+ Completions		
Career Games w/ 100.0+ Passer Rating		1~
Career Perfect Passer Rating Games (158.3) **	·	1×
Career QB Rating in 4th Qtr. *		
Career Touchdown Passes in Final 2 mins./gam	e * 25	
Career QB Rating in Final 2 mins./game *		
Career Yards/Attempt in Final 2 mins./game *		1 st
Consecutive Games w/ At Least One TD Pass (20	06-07) 15	
Games Played by Rookie QB (2004)		1 st
Passing Attempts by Rookie QB (2004)		1 st
Pass Completions by Rookie QB (2004)		1 st
Passing Yards by Rookie QB (2004)		1 st
Passing TDs by Rookie QB (2004)		1 st
Rushing Attempts by Rookie QB (2004)		
Rushing Yards by Rookie QB (2004)		1 st
Completion Pct. by Rookie QB (2004) **		1 st
Passer Rating by Rookie QB (2004) **		1 st
Comp. %./Single Game by Rookie QB (10/17/04 vs. Da	al.) ** 84.0	1 st
Consecutive Wins to Start Career (2004) ** Total Wins by Rookie QB (2004) **	13	1 st
Total Wins by Rookie QB (2004) **	13	1 st
Single-Game TD Passes at Heinz Field (11/5/07 v	/s. Bal.) 5	
Total Wins When Throwing for 300-plus Yards	9	1 st
Single-Game TD Passes on MNF (11/5/07 vs. E		
Consecutive Passes Completed (11/26/07 vs. M	Miami) 15	T-1 st
Seasons w/ 25+ Passing TDs (2007, 2009)	2	T-1 st
Career TD Passes (indoors)	12	T-1 st
Passing TDs in Single Game (11/5/07 vs. Baltim	nore) 5	T-1 st
Career Attempts		2 nd
Career Completions	1,766	2 nd
Career Passing Yards		
Career Passing TDs		
Career TD Passes (on road)		
Career Passing Yards vs. NFC		
Career Touchdown Passes in Dec./Jan.	43	
Career Rushing Yards (by QB)	874	3 rd
Attempts in Single Game (11/5/06 vs. Denver).		
* Since 1001		
* Sinco 1001		

* Since 1991

** NFL Record

Passing Perfection: QB Ben Roethlisberger has achieved a number of outstanding single-season accomplishments in his seven-year career, including achieving a feat three times that is rarely done in the NFL.

Roethlisberger, who set the team's single-season mark for passer rating (104.1) in 2007, has had a perfect passer rating (158.3) three times in his career, tying him with QB Peyton Manning for the most in NFL history (minimum 10 attempts).

Roethlisberger's 41 career 100-plus passer rating games in the regular season rank first in team history, surpassing Terry Bradshaw, who had 31 such games since the passer rating rule was implemented in 1973.

Steelers Highest Single-Season Passer-Ratings Leaders (Among Qualifiers)

	<u>Player</u>	Rating
1.	Ben Roethlisberger (2007)	104.1
2.	Ben Roethlisberger (2009)	100.5
3.	Ben Roethlisberger (2005)	98.6
4.	Ben Roethlisberger (2004)	98.1
5.	Ben Roethlisberger (2010)	97.0

Steelers Top Single-Season Completion Percentage Leaders (Minimum 250 Attempts)

	<u>Player</u>	Att.	Comp.	Pct.
1.	Ben Roethlisberger (2009)	506	337	66.6
2.	Ben Roethlisberger (2004)	295	196	66.4
3.	Ben Roethlisberger (2007)	404	264	65.3
4.	Ben Roethlisberger (2005)	268	168	62.7
5.	Tommy Maddox (2002)	377	234	62.1

Comeback Kid: QB Ben Roethlisberger had three fourth quarter/ overtime game-winning drives in 2010. He now has 23 in his career in the regular season.

Roethlisberger guided the Steelers to a 13-10 victory over the Baltimore Ravens in Week 13 despite having a broken nose and an injury to his right foot. Roethlisberger tossed a nine-yard, game-winning touchdown pass to RB Isaac Redman with less than three minutes remaining in the game to give Pittsburgh the win.

Roethlisberger led the Steelers to a 19-16 overtime victory in Week 12 at Buffalo and also guided the Steelers from a 22-20 deficit late in the fourth quarter to a 23-22 victory in Week 7 at Miami this year.

A listing of all of Roethlisberger's fourth quarter and overtime game-winning drives entering the 2010 season are available on page 255 of the Steelers media guide.

300-Yard Plateau: QB Ben Roethlisberger has thrown for over 300 yards 15 times in his career, including three times in 2010 — Week 7 at Miami (302 yards), Week 10 versus New England (387) and Week 16 versus Carolina (320). The 15 career 300-yard passing games are a team record.

Roethlisberger threw for over 300 yards five times in 2009, which broke the team record of four previously held by Tommy Maddox (2003) and Neil O'Donnell (1995).

All-Around Performance: **QB Ben Roethlisberger** had a productive outing all-around in the Steelers' Week 11 (2010) victory over the Oakland Raiders.

Roethlisberger finished 18-of-29 for 275 yards passing with three touchdowns and no interceptions (127.8 passer rating).

Additionally, Roethlisberger finished with a career-high 55 yards rushing on three carries (18.3 avg.), including a 16-yard touchdown run. His previous career high was 49 yards rushing on Nov. 11, 2007 versus Cleveland. Deadly Combination: QB Ben Roethlisberger and WR Mike Wallace have become a deadly combination in just their second season together.

The two have combined for eight touchdowns of at least 40 yards in their two seasons together, which ranks first in team history. The following is a list of the top QB-WR combos in terms of touchdowns of 40 yards in club history:

	Career TDs of
Quarterback/Wide Receiver	<u>40-plus yds.</u>
Ben Roethlisberger/Mike Wallace	8
Bubby Brister/Louis Lipps	7
Terry Bradshaw/John Stallworth	6
Jim Finks/Ray Mathews	6

Facing The NFC: With a career record of 68-29 as a starter, **QB Ben Roethlisberger** has posted gaudy numbers no matter the opposition.

During his first seven seasons, Roethlisberger has feasted on competition from the NFC. In 25 career regular-season games against NFC opponents, Roethlisberger has posted a 19-6 record while completing 384-of-629 passes (61.0 pct.) for 5,241 yards with 33 touchdowns and 17 interceptions for a passer rating of 93.9.

Roethlisberger's statistics against the NFC are more impressive in games at Heinz Field. In 13 career games against NFC opponents at home, Roethlisberger has a 12-1 mark while completing 195-of-335 passes (58.2 pct.) for 2,841 yards with 17 touchdowns and eight interceptions for a passer rating of 92.9.

Roethlisberger won his first seven starts against NFC teams.

Seasoned Veteran: QB Byron Leftwich owns a 24-25 all-time record as a starting QB, having started 44 games for the Jacksonville Jaguars (2003-06), two for the Atlanta Falcons (2007) and three for the Tampa Bay Buccaneers (2009).

Leftwich appeared in one game this season, Week 17 at Cleveland, and finished 5-of-7 for 42 yards (86.6 passer rating).

Leftwich played in five games for the Steelers in 2008, but did not start any of those contests. In those five games for Pittsburgh, he was 21-for-36 for 303 passing yards with two touchdowns and no interceptions (104.3 passer rating). Leftwich also had one of his nine career rushing touchdowns as a backup with the Steelers.

For his career, Leftwich has 10,260 career passing yards with 58 touchdowns and 41 interceptions (79.7 passer rating).

Best of the Batch: QB Charlie Batch started two games in 2010 for the Steelers (Weeks 3-4) and went 1-1 in those two starts.

Against the Tampa Bay Buccaneers in Week 3, Batch finished 12-of-17 for 186 yards passing with three touchdowns and two interceptions (106.5 passer rating). He tied a career high with his three touchdown passes.

Batch has a 23-29 record as a starting quarterback, including a 4-2 record in his nine seasons with Pittsburgh.

In his six career starts with the Steelers, Batch is 77-of-129 (59.7 pct.) for 969 yards with eight touchdowns and six interceptions (84.4 passer rating).

Batch did not start the Week 2 game at Tennessee earlier this year, but he came on in the second quarter and finished the game following a knee injury to starter Dennis Dixon. Batch finished 5-for-11 for 25 yards against the Titans.

Top Dawg: WR Hines Ward leads the Steelers in at least 14 different career receiving categories.

Ward is the team's all-time leader in receiving yards (11,702), receptions (954) and receiving touchdowns (83).

Ward is the only wide receiver in Steelers history to be voted to four Pro Bowls. Ward's 1,167 receiving yards in 2009 made him

the first Steelers receiver to reach 1,000 yards six times during his career with the team. No other Steeler has more than three.

Additionally, Ward has 29 career 100-yard receiving games, which is first on the team's all-time list.

In 2002, Ward became the first receiver in Steelers history to catch 100 passes (112) in a season. He also became the first Steelers receiver with three consecutive games with at least 100 yards receiving. His 12 touchdown receptions in 2002 tied him with Louis Lipps (1985) and Buddy Dial (1961) for the highest single-season total in team history.

Ward was selected to the 2002-05 AFC Pro Bowl squads.

The following is where Ward ranks in Steelers history in several key receiving categories:

Ward's Rankings Amo	ng Steelers	Receivers	(All-Time)
---------------------	-------------	-----------	------------

<u>Category</u>	Statistic	<u>Rank</u>
Receptions		
Receiving Yards	11,702	1 st
Receiving TDs		
Career 100-Yard Games		1 st
Consecutive Games w/ Catch	186	1 st
1,000-Yd. Seasons (2001-04, 2008-09)	6	
Consecutive 1,000-Yd. Seasons (2001-04)	4	1 st
90-plus Catch Seasons (2001-03, 2009)	4	1 st
Consecutive 90-plus Catch Seasons (2001-03)	3	1 st
Receptions in a Season (2002)	112	1 st
Rushing Yards by a Receiver	428	1 st
Consecutive Pro Bowls by Receiver (2002-05).		1 st
Consecutive Seasons as Team's Leading Rece	iver 11	1 st
Consecutive 100-Yard Games (2002)	3	T-1 st
TD Receptions in a Season (2002)		T-1 st
Receptions in a Single Game (11/30/03)		2 nd
Receiving Yards in a Season (2002)	1,329	3 rd
100-Yard Games in a Season (2002, 2005, 2008	3, 2009) 5	T-3 rd
Receiving Yards in a Game (10/22/06)	171	11 th

Chart Topper: WR Hines Ward is the leading receiver in Steelers history in receptions, receiving yardage and touchdown catches. He has more receptions than Hall of Fame receivers John Stallworth and Lynn Swann combined.

Following are the Steelers' career receiving leaders:

Steelers All-Time Leading Receivers

	<u>Player</u> Hines Ward (1998-present)		<u>Yds.</u> 11 702		<u>TDs</u> 84
	John Stallworth (1974-87)				
3.	Louis Lipps (1984-91)	. 358	6,018	16.8	39
4.	Lynn Swann (1974-82)	. 336	5,462	16.3	51
5.	Elbie Nickel (1947-57)	. 329	5,133	15.6	37
6.	Franco Harris (1972-83)	. 306	2,284	7.5	9
7.	Heath Miller (2005-present)	. 286	3,233	11.3	29
8.	Plaxico Burress (2000-2004)	. 261	4,164	16.0	22
9.	Charles Johnson (1994-98)	. 250	3,400	13.6	15
10.	Merril Hoge (1987-93)	. 241	2,054	8.5	13

Steelers All-Time Receiving Yardage Leaders

<u>Rank</u>	<u>Player</u>	Rec.	<u>Yds.</u>	<u>Avg.</u>	<u>TDs</u>
1.	Hines Ward (1998-present)	954 .	11,702	12.3 .	83
2.	John Stallworth (1974-87)	537 .	8,723	16.2 .	63
3.	Louis Lipps (1984-91)	358 .	6,018	16.8 .	39
4.	Lynn Swann (1974-82)	336 .	5,462	16.3 .	51
5.	Elbie Nickel (1947-57)	329 .	5,133	15.6 .	37
6.	Buddy Dial (1959-63)	229 .	4,723	20.6 .	42
7.	Plaxico Burress (2000-04)	261 .	4,164	16.0 .	22
8.	Ray Mathews (1951-59)	230 .	3,919	16.1 .	34
9.	Roy Jefferson (1965-69)	199 .	3,671	18.4 .	29
10.	Yancey Thigpen (1992-97)	222 .	3,641	16.4 .	21

Steelers' All-Time Scoring Leaders

<u>Rank</u>	<u>Player</u>	<u>TDs</u>	PATs	<u>2pt.</u>	FGs Pts
1.	Gary Anderson (1982-93)	0 .	416	0	309 1,343
2.	Jeff Reed (2002-10)	0 .	307	0	204 919
3.	Roy Gerela (1971-78)	0 .	293	0	146 731
4.	Franco Harris (1972-83)	. 100 .	0	0	0 600
5.	Hines Ward (1998-present)	84 .	0	5	0 514
6.	Jerome Bettis (1996-2005)	80 .	0	1	0 482
7.	Norm Johnson (1995-98)	0 .	137	0	105 452
8.	John Stallworth (1974-87)	64 .	0	0	0 384

Ward Still Has It: WR Hines Ward surpassed 11,000 receiving yards for his career in the 2010 season opener against the Atlanta Falcons. Ward finished with 108 yards receiving on six catches and became the first receiver in team history to post 900 career receptions.

Ward had a season-high 131 yards receiving on seven receptions in the Week 7 victory at Miami. He also added his 81st career receiving touchdown against the Dolphins.

Ward had four 100-yard receiving games in 2010, including 115 yards versus Cincinnati in Week 14, giving him a club-record 29 in his career. He had five 100-yard receiving games in 2009 and also posted his club-record sixth 1,000-yard receiving season of his career.

Ward, who is in his 13th year in the league, proved he is still one of the elite wide receivers in the game by closing out the 2009 campaign ranking eighth in the NFL in receptions (95) and ninth (tied) in receiving yards (1,167).

Ward currently ranks third among active wide receivers (T-11th overall in NFL history) with 954 career receptions. The following is a list the top three active wide receivers with the most career receptions:

Active Player	Career Receptions
Terrell Owens	1,078
Hines Ward	954
Randy Moss	954

Catching Consistency: WR Hines Ward had caught at least one pass in a Steelers' record 186 consecutive games before the streak was snapped in Week 10 (2010) versus the New England Patriots. Ward left the game in the first quarter with a concussion and did not return. The streak began on Nov. 9, 1998 versus Green Bay.

That streak ranks first among active players for consecutive games with at least one reception and third in NFL history. Jerry Rice (274) owns the top all-time record for consecutive games with a reception.

The following is a look at the top five all-time players in the NFL with the most consecutive regular-season games with at least one reception:

<u>Player</u>	Consecutive Games
Jerry Rice	274
Marvin Harrison	190
Hines Ward	186
Terrell Owens	185
Art Monk	183

11,000 And Counting: WR Hines Ward became the first receiver in team history to reach 11,000 career receiving yards when he finished with 108 yards receiving in Week 1 (2010) versus the Atlanta Falcons. Ward currently has 11,702 receiving yards for his career.

Ward became just the fifth player in NFL history to reach 11,000 receiving yards while playing on only one team in their career. Additionally, Ward, who has 954 career receptions, became just the 12th player in NFL history to record 900 receptions and 11,000 yards in a career.

The following is a list of the players who have played their entire career with one team and posted more than 10,000 receiving yards:

<u> Player (Team)</u>	Total Receiving Yds.
Marvin Harrison (Colts)	14,580
Steve Largent (Seahawks)	13,089
Michael Irvin (Cowboys)	11,904
Hines Ward (Steelers)	11,702
Rod Smith (Broncos)	11,389

Hines Hanging Around: WR Hines Ward has been with the Steelers since he was drafted in the third round in the 1998 NFL Draft. Ward owns the longest tenure among wide receivers with their current team.

The following is a list of the longest-tenured wideouts with the current team:

<u>Player</u> Hines Ward	<u>Team</u> Steelers	First Year With Team 1998
Donald Driver	Packers	1999
Brian Finneran	Falcons	2000

Red-Zone Receiver: WR Hines Ward has been a major target for Pittsburgh quarterbacks in the red zone.

Since 2002, Ward is third in the NFL with 48 red-zone touchdowns. Ward had four red-zone touchdowns in 2010.

The following is a look at the top three active players in the NFL with touchdowns in the red zone since 2002:

	Player (Team) # of Red-Zone	<u>TDs</u>
1.	Randy Moss (Titans/Vikings/Patriots/Raiders)	51
	Antonio Gates (Chargers)	51
3.	Hines Ward (Steelers)	48

Ward On The Run: WR Hines Ward's versatility makes him a threat to run the football as well as catch a pass.

Ward has 428 career rushing yards to mark the most by a Steelers wide receiver in team history.

Ward scored his first (and only) career rushing touchdown in 2004 against Philadelphia.

Wallace Ready For More: In 2010, **WR Mike Wallace** posted his first career 1,000-yard season as he led all Steelers with 60 receptions, 1,257 receiving yards and 10 receiving touchdowns, all career highs.

Wallace continues to be one of the NFL's top deep threats, averaging a conference-best 21.0 yards per catch (2nd in NFL), after leading the NFL in receiving average as a rookie in 2009.

Wallace had 26 receptions for at least 20 yards in 2010, the most since Hall of Famer John Stallworth had 24 in 1984.

The Steelers are 12-1 when Wallace scores a touchdown in a game during his two-year career.

During his rookie year, Wallace had 39 catches for 756 yards (19.4 avg.) with six touchdowns. His 19.4 yards per catch average led the NFL. Wallace led all AFC rookies with 756 receiving yards and ranked fourth among all AFC rookies with 39 receptions.

Breakout Campaign: **WR Mike Wallace** had a personal-best 10 receiving touchdowns in 2010 and posted three consecutive 100-yard receiving games (Weeks 9-11).

Wallace led the NFL with seven 100-yard receiving games in 2010, tying the team's single season record set by John Stallworth in 1984.

Wallace finished with career highs of eight receptions for 136 yards with the two scores against the New England Patriots in Week 10.

Against the Cincinnati Bengals, Wallace had 110 yards receiving in the Steelers' Week 9 victory. He finished with 110 yards on five catches (22.0 avg.) with one touchdown, a 39-yard reception from WR Antwaan Randle EI.

Wallace had a 53-yard touchdown catch in the Week 7 victory at the Miami Dolphins and hauled in a 50-yard reception in the Week 6 victory over the Cleveland Browns. He finished with three catches for 90 yards, including a 29-yard touchdown, against the Browns.

Wallace caught a 46-yard touchdown and a 41-yard touchdown from QB Charlie Batch in the Steelers' Week 3 victory at Tampa Bay. He became the first Steelers' receiver to have two 40-plusyard touchdowns in the same game since Louis Lipps on Dec. 4, 1988 at Houston. Only five times in club history has a receiver had two touchdown catches of at least 40 yards.

The following is a list of all of Wallace's catches (15) of at least 40 yards:

Reception	<u>Opponent</u>	Date
60 yards (TD)	vs. Green Bay	12/20/09
56 yards (TD)	at Cleveland	1/2/11
54 yards (TD)	at Miami	1/3/10
53 yards (TD)	at Miami	10/24/10
52 yards (TD)	vs. Oakland	11/21/20
52 yards	vs. Atlanta	9/12/10
51 yards	at Cincinnati	9/27/09
50 yards	vs. Cleveland	10/17/10
47 yards (TD)	at Detroit	10/11/09
46 yards (TD)	at Tampa Bay	9/26/10
45 yards	vs. Baltimore	12/27/09
43 yards (TD)	vs. Carolina	12/23/10
41 yards	at Cleveland	1/2/11
41 yards (TD)	at Tampa Bay	9/26/10
40 yards (TD)	vs. Minnesota	10/25/09

The following is a look at the five times in franchise history a player has posted two touchdown receptions of at least 40 yards in a game:

<u>Reception</u> Mike Wallace	<u>Opponent</u> at Tampa Bay	<u>Date</u> 9/26/10
Louis Lipps	at Houston	12/4/88
Lynn Swann	Cincinnati	12/2/79
Gary Ballman	Washington	9/25/66
Ray Mathews	Cleveland	10/17/54

Mr. Accuracy: WR Antwaan Randle EI had two touchdown passes in 2010, marking the first time in his career he had thrown for two scores in the same year.

Randle El tossed a three-yard touchdown pass to WR Hines Ward in the 2010 regular-season finale at Cleveland.

Randle El tossed a 39-yard touchdown pass to fellow **WR Mike Wallace** in the Steelers' Week 9 victory at the Cincinnati Bengals, marking his fifth career touchdown pass in the regular season (third with Pittsburgh).

Randle El has completed 22-of-27 passes for 323 yards in his career, tossing six touchdowns with no interceptions. His passer rating of 156.1 is the highest rating in NFL history for nonquarterbacks with at least 25 attempts. The next-best nonquarterback passers in league history are Hall of Fame running backs Marcus Allen (106.8 rating) and Frank Gifford (92.5).

Randle El's most memorable touchdown pass was in Super Bowl XL, when he tossed a 43-yard touchdown strike to Ward in the fourth quarter to seal the Steelers' victory over the Seattle Seahawks.

Mendenhall Makes The Most Of It: RB Rashard Mendenhall ran through the 2010 season in the same fashion he did during the 2009 campaign...in style. He ranked fifth in the AFC and seventh in the NFL with 1,273 yards rushing, and he led the team with a career-high 13 rushing touchdowns.

Mendenhall led the Steelers in scoring with 78 points, becoming the first running back to lead the team in scoring since Franco Harris scored 11 touchdowns in 1977.

Mendenhall's career-high 1,273 rushing yards marked his second consecutive season with over 1,000 yards on the ground. He has surpassed his previous total of 1,108 rushing yards in 2009.

Mendenhall had three 100-yard rushing games in 2010 and his 13 rushing touchdowns were the most by Pittsburgh since RB Willie Parker had 13 in 2006. The team record is 14, set by Franco Harris in 1976.

In Week 12 at Buffalo, Mendenhall finished with a season-high 151 yards rushing on 36 attempts, which were a career best. The

36 attempts were also the most since former RB Willie Parker rushed 37 times in the 2006 season finale at Cincinnati.

In Week 4 versus the Baltimore Ravens, Mendenhall posted his second career multi-rushing touchdown game. He finished with 79 yards rushing on 25 carries (3.2 avg.) with two scores.

Mendenhall helped the Steelers to a 15-9 overtime victory over the Atlanta Falcons in Week 1 as he posted a 50-yard, gamewinning touchdown run on Pittsburgh's first offensive play in overtime. The run capped off a 120-yard rushing performance on 22 carries (5.5 avg.).

Miller Time: TE Heath Miller moved into second place on the Steelers' all-time receiving yardage list for tight ends in Week 7 at Miami. He now has 3,233 career receiving yards, trailing only Elbie Nickel (5,133 receiving yards) on the team's all-time list for tight ends.

Miller has 29 career touchdowns, which is second on the team's all-time list for touchdowns by a tight end. Pittsburgh is 20-6 when Miller finds the end zone.

Miller was named an offensive co-captain for the first time in his career in 2010, following his 2009 Pro-Bowl season. He finished 2010 with 42 receptions for 512 yards with two touchdowns.

In 2009, Miller developed into one of the Steelers' most potent offensive weapons as he was first (tied) on the team with six receiving touchdowns. Miller was third on the team with a careerhigh 76 catches, which broke the team's single-season record for receptions by a tight end, and had a personal single-season best 789 receiving yards (10.4 avg.) in 2009. In addition, his blocking ability separates him from many "receiving" tight ends.

Center of Attention: Pittsburgh's 2010 first-round draft pick, **C Maurkice Pouncey** developed into one of the top rookie lineman in Steelers' history.

Pouncey, who was named to the Pro Bowl as a rookie, started all 16 games and was the anchor of an offensive line that led the way for the Steelers to average 120.3 rushing yards per game, nearly 60 yards more than their opponents.

Pouncey became the just the third Steelers' offensive lineman to start the first game of his rookie season since the mid-1960s by starting the Week 1 opener against the Atlanta Falcons. OT Marvel Smith started his first game at right tackle in 2000 and OG Tom Ricketts started at left guard in his first game in 1989.

Pouncey is the first offensive rookie for the Steelers to start every regular-season game since WR Ron Shanklin started all 14 games for Pittsburgh in 1970.

INDIVIDUAL DEFENSIVE NOTES

Harrison In Charge: LB James Harrison, the 2008 NFL Defensive Player of the Year, has been a terror on opposing quarterbacks since he became the starting outside linebacker for the Steelers in 2007.

Harrison, who earned his fourth straight selection to the Pro Bowl this season, led the team with 10.5 sacks on the year. He also had 100 tackles, six forced fumbles and two interceptions in 2010.

Harrison has 49 sacks in his career, seventh-most in team history. The Steelers are 24-11 when he posts a sack.

In the Steelers' Week 11 victory over the Oakland Raiders, Harrison finished with two sacks, one interception, one forced fumble and three tackles. The Steelers improved to 11-0 when he tallies at least two sacks in a contest.

Harrison posted two sacks and finished with a game-high (tied) 14 tackles in the Steelers' Week 6 victory over the Cleveland Browns.

Harrison was all over the field in the Week 2 victory at Tennessee. He finished with nine tackles, two sacks, two forced fumbles and one fumble recovery. Additionally, he was a major reason the Steelers snapped RB Chris Johnson's 12-game streak of at least 100 rushing yards as they limited him to just 34 yards on 16 carries (2.1 avg.). Harrison was named AFC Defensive Player of the Week for his efforts against the Titans.

Harrison posted a sack and seven tackles in the Week 1 overtime victory over the Atlanta Falcons. He also drew an offensive holding penalty on the Falcons first (and only) drive of overtime, which forced Atlanta into a long third down and ultimately led to a punt two plays later.

Sack Attack: LB James Harrison had a team-high 10.5 sacks in 2010 after posting 10 in 2009.

Harrison had a career-high 16 sacks in 2008, breaking the team record for sacks in a season. Mike Merriweather previously held the record since 1984.

The following is a list of the top five single-season sack leaders in team history:

<u>Rk.</u>	<u>Name (Year)</u>	<u># of Sacks</u>
1.	James Harrison (2008)	16
2.	Mike Merriweather (1984)	15
3.	Kevin Greene (1994)	14
	Keith Willis (1983)	14
5.	LaMarr Woodley (2009)	13.5
	Jason Gildon (2000)	13.5

Outside Presence: LB James Harrison forced two fumbles in the Week 2 victory at Tennessee, his first two of the 2010 campaign. He has a team-best six forced fumbles on the year.

Harrison had five forced fumbles in 2009 after leading the NFL with seven forced fumbles in 2008, which was tied for the most by a Steeler during the free agency era (1992-2008).

The following is a list of the top five single-season forced fumbles leaders for the Steelers since 1992:

<u>Rk.</u>	Name (Year)	<u># of FF</u>
1.	James Harrison (2008)	7
	Greg Lloyd (1994)	7
3.	James Harrison (2010)	6
	James Harrison (2007)	6
	Greg Lloyd (1995)	6

Additionally, Harrison ranks second in team history for career forced fumbles, behind only Greg Lloyd. The following is a list of the top seven career forced fumble leaders for the Steelers since 1987:

<u>Rk.</u>	Name	# of FF
1.	Greg Lloyd	36
2.	James Harrison	24
3.	Jason Gildon	18
4.	Rod Woodson	17
5.	Joey Porter	16
	Carnell Lake	16
7.	James Farrior	14
	Levon Kirkland	14

Double Trouble: The Steelers have a tradition of fielding some of the best pass-rushing linebackers in the NFL, and current linebackers **James Harrison** and **LaMarr Woodley** have accounted for two of the top four sack totals by a Steelers' duo in team history.

In 2010, Harrison (10.5) and Woodley (10) combined for 20.5 sacks. They totaled 23.5 sacks between them (Woodley 13.5, Harrison - 10) in 2009.

In 2008, Harrison and Woodley broke the team's top sack duo record (since 1982) by combining for 27.5 sacks. The 27.5 sacks by Harrison (16) and Woodley (11.5) broke the record (24) previously held by Jason Gildon (13.5) and Joey Porter (10.5) in 2000 and Kevin Greene (14) and Greg Lloyd (10) in 1994.

The following is a list of the Steelers' top sack duos since 1982, when sacks became an official NFL statistic:

01	T 0	1. D	D: 4000)	
Steelers	TOD Sac	K DUOS (3	Since 1982)	

Year	Players (Ind. sacks)	Total Sacks					
2008	James Harrison (16*)	27.5*					
	LaMarr Woodley (11.5)						
2000	Jason Gildon (13.5)	24					
	Joey Porter (10.5)						
1994	Kevin Greene (14)	24					
	Greg Lloyd (10)						
2009	LaMarr Woodley (13.5)	23.5					
	James Harrison (10)						
1984	Mike Merriweather (15)	22					
	Edmund Nelson (7)						

* Steelers Record

Double-Digit Duty: LB James Harrison became the first player in team history to post at least 10 sacks in three straight seasons as he had a team-best 10.5 in 2010.

Harrison posted 10 in 2009 and a career-best (team record) 16 in 2008.

Additionally, **LB LaMarr Woodley** became just the second player in team history to post at least 10 sacks in three straight years as he finished with 10 in 2010. Woodley recorded 13.5 in 2009 and 11.5 in 2008.

Bringing The Wood: LB LaMarr Woodley has been a force defensively since he became a starter in 2008. He had 10 sacks, two interceptions (one for a TD), three forced fumbles and two fumble recoveries in 2010.

Woodley owns an NFL record by posting two sacks in each of his first four postseason games. Woodley has 11 sacks in seven career postseason games, including at least one sack in each game he has played.

Woodley posted his first career interception return for a touchdown in Week 14 against the Cincinnati Bengals, a 14-yarder that sealed the Steelers' victory. He added two sacks and three tackles against the Bengals.

In the Week 14 win over Cincinnati, Woodley became just the second Steeler in the last 50 years with an interception return for a touchdown and at least two sacks in a single game. LB Joey Porter had two sacks and interception return for a score on Sept. 7, 2006 versus Miami.

Woodley returned a fumble 19 yards to set up the game-winning touchdown in Week 13 at Baltimore. He had two sacks in Week 9 at Cincinnati.

Woodley had posted at least a half-sack in 10 straight games, dating from last year to 2010, and had 13.5 sacks during that span (Week 10 of 2009 through Week 2 of this year). That span of 10 straight games broke the team's all-time record of six, previously held by Greg Lloyd in 1994.

In 2009, Woodley had 84 tackles and a career and team-high 13.5 sacks. He ranked second (tied) in the AFC and third (tied) in the NFL with his 13.5 sacks, and he earned his first trip to the Pro Bowl following the 2009 season.

Elite Company: LB LaMarr Woodley has 39 sacks in his first four seasons with the Steelers, which ranks as the best start in franchise history.

The following is a breakdown of sacks in the history of the club in player's first two, three and four seasons (Kevin Greene had 35.5 sacks in his first three seasons with the team, but he had previously played with the L.A. Rams):

Most Sacks (two consecutive seasons)								
Name Sacks Years								
James Harrison	26.0	2008-09						
Jason Gildon	25.5	2000-01						
LaMarr Woodley	25.0	2008-09						
Most Sacks (first three seasons with team)								
Name Sacks	Years							
LaMarr Woodley	29.0	2007-09						
Keith Willis	20.0	1982-84						
Most Sacks (first four seasons with tear	<u>n)</u>							
Name Sacks	Years							
LaMarr Woodley	39.0	2007-10						
Joey Porter	30.5	1999-02						
Chad Brown	30.0	1993-96						

Fantastic Farrior: LB James Farrior had 137 tackles, which were second on the team, and six sacks, one forced fumble and one fumble recovery in 2010. Farrior led the team in tackles for seven straight seasons (2003-09).

Farrior's six sacks tied his career high, set in 2007, and he posted at least one sack in five of the final seven games in 2010.

Farrior posted a sack in three straight games earlier in 2010, following his eight-yard sack against the Baltimore Ravens in Week 13. It marked the first time in his career he had tallied a sack in three consecutive games.

Farrior posted 11 tackles and helped the Steelers keep the Falcons out of the end zone in a Week 1 overtime victory over Atlanta.

Farrior led the team with 126 total tackles (89 solo) and had three sacks and one interception in 2009, marking his seventh straight season with 100-plus tackles for the Steelers.

Farrior has 11 career interceptions, including eight with Pittsburgh and three while playing for the New York Jets.

Timmons Time: LB Lawrence Timmons exploded onto the scene in 2010 as he led the team with 149 tackles (100 solo) and also had three sacks, two interceptions, two forced fumbles and two fumble recoveries. Timmons, the Steelers' No. 1 pick in the 2007 NFL Draft, was in his second season as a starter after a solid 2009 campaign.

Timmons posted 14 tackles and finished with two sacks and an interception in the Week 6 victory over the Cleveland Browns in 2010. It marked his first interception of the season (2nd of his career). Timmons was named AFC Player of the Week for his efforts against the Browns.

In the Week 2 victory over Tennessee, Timmons tallied 15 tackles while helping the Steelers snap RB Chris Johnson's streak of 12 straight games with at least 100 rushing yards. Timmons posted 11 tackles and added a QB pressure in the season-opening victory over the Atlanta Falcons.

Man Of Troy: SS Troy Polamalu was back at it again this year making the "splash" plays that put him among the elite in the NFL. For his efforts, Polamalu was named 2010 NFL Defensive Player of the Year.

Polamalu, who missed Weeks 15-16 with an ankle injury, tied his career high with a team-best seven interceptions in 2010, which ranked second (tied) in the AFC and in the NFL. He now has 27 career interceptions, the most of any active Steeler. The team is 22-3 when Polamalu has an interception.

In the Steelers' Week 14 victory against the Cincinnati Bengals, Polamalu posted his second career multi-touchdown game (Nov. 14, 2004 vs. Cleveland) as he picked off QB Carson Palmer twice, including one returned for a 45-yard touchdown in the second quarter. It was his second career interception returned for a score, both coming off of Palmer (Oct. 3, 2004). He was named the AFC Defensive Player of the Week for the second straight week for his efforts.

In the Steelers' Week 13 victory over the Baltimore Ravens, Polamalu delivered one of biggest plays of the NFL season as he sacked QB Joe Flacco and stripped the ball with just over three minutes remaining in the game, leading to a Steelers' fumble recovery deep in Ravens' territory. Three plays later, Pittsburgh scored the eventual game-winning touchdown to take sole possession of first place in the AFC North. Polamalu was named AFC Defensive Player of the Week following the game.

Polamalu halted a Buffalo drive in Pittsburgh's Week 12 victory over the Bills by picking off a pass at the goal line, helping the Steelers' into a 19-16 overtime win.

In Week 1 versus Atlanta, Polamalu posted the team's lone interception late in the fourth quarter and finished with six tackles to give Pittsburgh the victory. It marked the fourth season opener in the past five years that he has picked off a pass.

Face Me Ike: CB Ike Taylor had a Pro Bowl caliber year as he was consistently matched up against the opponents' top receiver on a weekly basis.

Taylor posted a career-best (tied) two interceptions, 72 tackles, one sack and one forced fumble. He also had 11 passes defensed, which ranked third on the team.

Return of BMac: **CB Bryant McFadden** was back with the Steelers in 2010 after playing one season for the Arizona Cardinals. He had two forced fumbles on the year and 12 passes defensed, which ranked second on the team.

McFadden had his first sack and forced fumble of the year in Week 8 at New Orleans. He tallied his first interception of the season (eight of his career - all with Pittsburgh) in the Week 2 victory over the Tennessee Titans.

All Good In The Hood: DE Ziggy Hood, the team's No. 1 draft pick in 2009, started the final 10 games of 2010 in place of the injured DE Aaron Smith.

Hood finished the season with 20 tackles and three sacks, which tied for the team-lead among defensive linemen (**DE Brett Keisel**). He also led the defensive line unit with 18 QB pressures.

INDIVIDUAL SPECIAL TEAMS NOTES

Oh So Suisham: **K Shaun Suisham** was 14-for-15 in field goal attempts and 19-for-19 in PATs in 2010 for 61 points. Suisham was signed by the Steelers prior to Week 11 (Nov. 16).

Suisham kicked a game-winning 41-yard field goal in just his second game with Pittsburgh to give the Steelers a 19-16 victory over the Buffalo Bills in Week 12. Suisham finished the game 4-for-4, booting the game-winner along with 45, 46 and 48-yard field goals.

Suisham had made 15 straight field goals from 40-49 yards, dating back to 2009 with the Washington Redskins, prior to missing a 41-yarder against Carolina in Week 16 of this year.

Suisham further helped the team in Week 13 by serving as the emergency punter, averaging 38.3 yards on three punts with a 34.3 net average, with one punt being downed inside the Baltimore 20-yard line.

Paying Dividends: Rookie **WR Emmanuel Sanders** became a fixture on the Steelers' special teams units in 2010 after sitting out Weeks 2-4 with a leg injury.

Sanders was the team's primary kick returner and averaged 25.1 yards per kickoff return, including a long of 48 yards. He also returned four punts for 60 yards (15.0 avg.) with a team-best 38-yarder on the year.

Sanders also recorded 12 special teams tackles and forced one fumble recovering kickoffs.

Offensively, Sanders had 28 catches for 376 yards (13.4 avg.) with two touchdowns. He had the best game of his young career in Week 15 against the New York Jets when he finished with personal bests of seven receptions for 78 yards.

Rookie **WR Antonio Brown** also played a major role in the team's success in both the regular season and the postseason. Brown finished the regular season with 16 catches for 167 yards (10.4 avg.) while returning 19 punts for 110 yards (5.8 avg.).

Brown also returned the team's only kickoff for a touchdown, an 89-yarder against Tennessee in Week 2.

In the postseason, Brown had four catches for 89 yards (22.3 avg.), including a key 58-yarder late in the game in the AFC Divisional Playoff victory over the Baltimore Ravens.

Special Contributions: A pair of rookies provided a spark for the Steelers' special teams' units in 2010.

LB Jason Worilds, the team's 2010 second-round draft pick, had 16 special teams tackles on the year and also had two sacks on defense.

LB Stevenson Sylvester posted 14 special teams tackles in 2010 after being the team's third of three fifth-round draft picks this past year. Sylvester also forced a fumble on special teams.

Additionally, **CB** Anthony Madison led the team with 22 special teams tackles while **LB** Keyaron Fox (18 tackles), **S** Ryan Mundy (15 tackles) and **CB** William Gay (13 tackles) all played major roles in the teams' special teams units in 2010.

THE STEELERS IN 2010					
	Regular Season	Post Season			
Overall:	12-4	2-1			
At Home:	5-3	2-0			
On the Road:	7-1	0-0			
Neutral:	0-0	0-1			
By Month: September: October: November: December: January: February:	3-0 2-2 3-1 3-1 1-0 0-0	0-0 0-0 0-0 2-0 0-1			
vs. AFC:	9-3	2-0			
vs. AFC North	5-1	1-0			
vs. AFC East	2-2	1-0			
vs. AFC South	1-0	0-0			
vs. AFC West	1-0	0-0			
vs. NFC:	3-1	0-1			
vs. NFC East	0-0	0-0			
vs. NFC North	0-0	0-1			
vs. NFC South	3-1	0-0			
vs. NFC West	0-0	0-0			
When Scoring First: When Opponent Scored First: When Scoring 20 or More Points: When Scoring Less Than 20 Points: When Leading after the First Quarter: When Trailing after the First Quarter: When Tied after the First Quarter: When Leading at the Half: When Trailing at the Half: When Trailing after Three Quarters: When Trailing after Three Quarters: When Tied after Three Quarters: When Tied after Three Quarters:	6-2 6-2 8-1 4-3 7-1 5-2 0-1 10-0 1-2 1-2 10-0 1-3 1-1	2-0 0-1 2-1 0-0 1-0 1-1 0-0 1-1 0-0 1-0 0-1 1-0			
When Outrushing the Opponent:	11-3	2-1			
With 35 or More Rushing Attempts:	2-0	1-0			
With Less Than 25 Passing Attempts:	2-1	1-0			
When Led in Time of Possession:	11-1	2-1			
When Trailed in Time of Possession:	1-3	0-0			
On Grass:	9-3	2-0			
On Turf:	3-1	0-1			
When led in Takeaway/Turnover Ratio:	6-1	1-0			
When even in Takeaway/Turnover Ratio:	6-2	0-0			
When trailed in Takeaway/Turnover Ratio:	0-1	1-1			
With an Individual 100-Yard Rusher:	3-1	1-0			
With an Individual 300-Yard Passer:	2-1	0-0			
With an Individual 100-Yard Receiver:	9-2	0-0			
With an Ind. Opponent 100-Yard Rusher:	0-0	0-0			
With an Ind. Opponent 300-Yard Passer:	0-2	0-1			
With an Ind. Opponent 100-Yard Receiver:	4-1	0-1			
When winning the coin toss:	8-2	1-0			
When losing the coin toss:	4-2	1-1			
When playing outdoors:	12-3	2-0			
When playing indoors:	0-1	0-1			
In overtime games:	2-0	0-0			

Preseason Game #1 Pittsburgh 23, Detroit 7 Aug. 14, 2010 Heinz Field (55,248)

PITTSBURGH - Steelers' QB Dennis Dixon threw a 68-yard touchdown strike to rookie WR Antonio Brown in the fourth guarter to seal the 23-7 victory over the Detroit Lions in the 2010 preseason opener.

In a game that featured rain delays and a pregame ceremony to honor recent Pro Football Hall of Fame inductee, defensive coordinator Dick LeBeau, the Steelers relied on their stout defense and their young talent to propel them to victory.

S Ryan Clark's interception of Lions' QB Matthew Stafford set up the Steelers' first score. K Jeff Reed connected from 35 yards out to put the Steelers on the board 3-0. But early in the second quarter, QB Matthew Stafford found WR Calvin Johnson for a two-yard score. It would be the last time the Lions would put up any points.

K Jeff Reed put the Steelers within one (7-6) with a 37-yard field goal. On the next drive, Steelers' RB Isaac Redman scored on a one-yard touchdown run, capping off a six-play 75-yard drive. Redman finished with 60 yards on 15 carries.

After a one-hour and 13-minute rain delay, the Lions drove to the Pittsburgh 12-yard line on their opening drive of the second half. However, CB Anthony Madison forced a fumble and the Steelers took over from their own seven-yard-line. On the ensuing drive K Jeff Reed hit a 32yard field goal, his third of the game, shortly before the third quarter expired.

K Aaron Pettrey missed a 42-yard field goal midway through the fourth quarter, and the Steelers took over on their own 32-yard-line. On the first play, Dixon found Brown in the middle of the field for a 68-yard score. Dixon was 6-for-7 for 128 yards and one touchdown. He also rushed for 31 yards.

The Steelers gained 286 yards of total offense, but it was their defense that held the Lions in check. The Steelers defense forced two Lions' turnovers and held them to only 79 yards rushing, while limiting the Lions to only 2-for-9 on third-down conversions.

GAME SUMMARY

Lions STEE)-1) RS (1-0	0)	0 3	7 10	0 3	0 7	7 23
TEAM	Q	TIME	PLAY				DRIVE	SCORE
PIT	1	4:35	Reed 35 FG				4-0; 2:09	3-0
DET	2	14:18	C. Johnson 2	pass fr	om Stafford (Pei	ttrey kick)	11-68; 5:17	3-7
PIT	2	7:30	Reed 37 FG				12-61; 6:48	6-7
PIT	2	1:37	Redman 1 ru	n (Reed	kick)		6-75; 3:08	13-7
PIT	3	2:09	Reed 32 FG				16-79; 9:09	16-7
PIT	4	7:08	Brown 68 pa	ss from	Dixon (Reed kic	:k)	1-68; 0:12	23-7

Preseason Game #2 Pittsburgh 24, New York Giants 17 Aug. 21, 2010 New Meadowlands Stadium (76,469)

EAST RUTHERFORD, N.J. - QB Byron Leftwich found WR Mike Wallace streaking down the middle of the field late in the second guarter for a 68-yard touchdown, and a pair of Steelers' rushing touchdowns in the third quarter sealed the 24-17 victory against the N.Y. Giants at the New Meadowlands Stadium. Pittsburgh improved to 2-0 in the preseason and 12-3 in such games under Head Coach Mike Tomlin.

Tempers flared early in the game resulting in two ejections. On the first possession of the game, CB Ike Taylor and WR Hakeem Nicks exchanged punches and were immediately ejected from the game. The game would remain scoreless until early in the second quarter when K Jeff Reed connected from 26 yards to put the Steelers up 3-0.

The Giants would take a 7-3 lead on RB Ahmad Bradshaw's nine-yard touchdown run midway through the second guarter, but it would be the last time they would lead. The Steelers would go up 10-7 on the 68-yard touchdown pass by Leftwich to Wallace. CB Joe Burnett's interception of QB Rhett Bomar put the Steelers in good field position to add to their lead, but the Giants stopped the Steelers on the one-yard line just as the clock expired before halftime.

On the Steelers first possession of the second half, RB Isaac Redman capped a nine-play, 78-yard drive with a 12-yard rushing touchdown. RB Dwayne Wright scored from two yards out late in the third guarter and the Steelers were up 24-7. The Giants would cut the lead to seven late in the fourth quarter, but the Steelers simply ran the clock out to secure the win.

Despite a slow start in the first quarter, the Steelers racked up 412 yards of total offense. QB Ben Roethlisberger, QB Dennis Dixon and Leftwich combined for 253 yards passing and one touchdown. Steelers running backs accumulated 161 yards on the ground, and five Steelers had at least 25 vards rushing.

For the second consecutive week the Steelers defense limited their opponent to less than 30 percent on third-down conversions, forced at least one turnover and controlled time of possession.

GAME SUMMARY

STEELERS (2-0 Giants (1-1)))	0 0	10 7	14 0	0 10	24 17	
TEAM	Q	TIME	PLAY				DRIVE	SCORE
PIT	2	10:43	Reed 26 FG				13-58; 7:05	3-0
NYG	2	7:15	Bradshaw 9	run (Tyr	ies kick)		7-75; 3:28	3-7
PIT	2	2:49	Wallace 68 p	ass fror	n Leftwich (Ree	ed kick)	4-83; 1:29	10-7
PIT	3	9:54	Redman 12 r	un (Ree	d kick)		9-78; 5:06	17-7
PIT	3	3:52	Wright 2 run	(Reed k	ick)		8-82; 4:25	24-7
NYG	4	12:23	Brown 1 run	(Tynes	kick)		12-74; 6:29	24-14
NYG	4	5:49	Tynes 42 FC	; ;			10-55; 4:27	24-17

TEAM STATISTICS									
Lions	Steelers								
7 (4-12-1)	17 (8-6-3)								
2-9 (22%)	7-14 (50%)								
0-1 (0%)	0-0 (0%)								
287	286								
57-5.0	56-5.1								
79	117								
24-3.3	35-3.3								
208	169								
32-23-1	19-13-0								
2-12	1-0								
3-41.3	4-49.0								
11-88	2-25								
1-1	2-0								
27:52	32:08								
	Lions 7 (4-12-1) 2-9 (22%) 0-1 (0%) 57-5.0 79 24-3.3 208 32-23-1 2-12 3-41.3 11-88 1-1								

INDIVIDUAL STATISTICS

RUSHING: Det. - Best 6-29; Dorsey 7-20; Brown 5-19; Felton 2-7; Morris 2-2; Stanton 2-2. Pit. - Redman 15-60, 1 TD; Dixon 6-31; Dwyer 6-8: Brown 1-8; Vincent 1-5; Moore 1-3; Mendenhall 5-2.

PASSING: Det. - Stanton 11-7-0, 70; Stafford 11-8-1, 61, 1 TD; Hill 10-8-0, 77. Pit. - Leftwich 10-6-0, 43; Dixon 7-6-0, 128, 1 TD; Batch 2-1-0.10

RECEIVING: Det. - Gronkowski 2-31; Toone 2-23; Fowler 2-23; Brown 2-22; Dickson 2-19; Burleson 2-19; Dorsey 2-13; C. Johnson 2-10, 1 TD; B. Johnson 1-10; Best 1-9; Morris 1-8; Scheffler 1-6; Williams 1-6; Clark 1-5; Felton 1-4. Pit. - Brown 3-84, 1 TD; Redman 2-17; Battle 1-51; Wallace 1-11; Summers 1-6; Sanders 1-5; Randle El 1-5; Grisham 1-4; Miller 1-4; Dwyer 1-(-6)

TEAM STATISTICS									
	Steelers	Giants							
1st Downs 23	(11-12-0)	19 (7-9-3)							
3rd Downs 6-	12 (50%)	3-10 (30%)							
4th Downs	0-0 (0%)	0-0 (0%)							
Total Net Yards	412	280							
Plays-Avg.	64-6.4	58-4.8							
Rushing Yards	161	129							
Rush AttAvg.	41-3.9	30-4.3							
Passing Yards	251	151							
AttCompInt.	22-16-1	26-13-1							
Sacks By	2-16	1-2							
Punts-Avg.	4-48.8	6-43.2							
Penalties	7-53	4-29							
Fumbles-Lost	2-0	1-0							
Time of Poss.	31:35	28:25							

INDIVIDUAL STATISTICS

RUSHING: Pit. - Vincent 6-37; Redman 6-34, 1 TD; Wright 8-27, 1 TD; Moore 5-27; Dixon 5-27; Mendenhall 8-11; Leftwich 2-11; Randle El 1-(-13). NYG. - Brown 13-61, 1 TD; Bradshaw 6-28, 1 TD; Bomar 3-21; Ware 4-10; Johnson 4-9.

PASSING: Pit. - Dixon 8-7-0, 82; Roethlisberger 8-6-1, 76; Leftwich 6-3-0, 95, 1 TD. NYG. - Bomar 26-13-1, 167.

RECEIVING: Pit. - Sanders 3-51; Miller 3-33; Wallace 2-80, 1 TD; Randle El 2-32; Brown 2-12; Spaeth 1-18; Battle 1-11; Mendenhall 1-8; Vincent 1-8. NYG. - Smith 2-53; Cruz 2-30; Hagan 2-10; Chandler 1-21; Manningham 1-11; Moss 1-11; Ware 1-9; Calhoun 1-9; Beckum 1-7; Johnson 1-6.

Preseason Game #3 Denver 34, Pittsburgh 17 Aug. 29, 2010 INVESCO Field at Mile High (67,823)

DENVER — Pittsburgh dropped its first game of the preseason as it fell to the Denver Broncos, 34-17, at INVESCO Field at Mile High, thanks in part to three interceptions thrown by Steelers' quarterbacks, two of which were returned for touchdowns. The Steelers fell to 2-1 in the preseason while the Broncos improved to 1-2.

The Broncos struck first when RB LenDale White scored from two yards out on their opening drive. The Steelers responded when **K Jeff Reed** connected on a 33-yard field goal to cut the lead to 7-3.

QB Dennis Dixon drove the Steelers to the Denver nine-yard line in the second quarter, but was picked off by CB Perrish Cox. On Denver's ensuing drive, K Matt Prater booted a 39-yard field goal to put the Broncos ahead 10-3.

CB William Gay's interception late in the first half put Pittsburgh in position to possibly cut the advantage, but Dixon was picked off by CB Andre Goodman, who returned it 77 yards for a touchdown to give Denver a 17-3 halftime lead.

The Steelers scored early in the fourth quarter on a five-yard touchdown run by **RB Jonathan Dwyer** that cut the lead to 20-10.

QB Tim Tebow tossed a three-yard touchdown pass to WR Eric Decker on the next drive to give the Broncos a 27-10 lead. However, **QB Charlie Batch** found **WR Antonio Brown** for a seven-yard touchdown to trim the lead to 27-17.

After forcing a Denver punt, the Steelers gained possession on their own 23-yard line. However, on the second play, Batch was picked off by CB Syd'Quan Thompson, who returned it 48 yards for a touchdown to seal the victory, 34-17.

The Steelers finished with 355 yards of total offense, including 175 yards on the ground and 180 in the air. Denver tallied 268 yards of offense (128 rushing, 140 passing).

Dwyer led all rushers with 89 yards on 13 carries (6.8 avg.), including a long of 40 yards, and one touchdown. **WR Mike Wallace** had a teamhigh three receptions for 59 yards (19.7 avg.), including a 47-yarder from **QB Ben Roethlisberger** on the team's first offensive play of the game.

GAME SUMMARY

STEE Brond		•	,	0 10	0 3	14 14	17 34
TEAM	Q	TIME	PLAY			DRIVE	SCORE
DEN	1	11:19	White 2 run (Prater kick)			8-60; 3:41	0-7
PIT	1	8:11	Reed 33 FG			7-66; 3:08	3-7
DEN	2	2:35	Prater 39 FG			11-59; 5:13	3-10
DEN	2	0:11	Goodman 77 interception	return (P	rater kick)	_;_	3-17
DEN	3	1:45	Prater 29 FG			9-55; 3:54	3-20
PIT	4	12:34	Dwyer 5 run (Reed kick)			2-5; 0:10	10-20
DEN	4	10:05	Decker 3 pass from Teboy	w (Prater	kick)	5-74; 2:29	10-27
PIT	4	7:04	Brown 7 pass from Batch	(Reed kid	ck)	5-87; 3:01	17-27
DEN	4	3:59	Thompson 48 interception	n return (F	Prater kick)	—;—	17-34

TEA	TEAM STATISTICS									
	Steelers	Broncos								
1st Downs	22 (7-12-3)	18 (6-8-4)								
3rd Downs	2-9 (22%)	4-12 (33%)								
4th Downs	0-1 (0%)	0-0 (0%)								
Total Net Yard	is 355	268								
Plays-Avg.	63-5.6	56-4.8								
Rushing Yard	s 175	128								
Rush AttAvg	. 30-5.8	28-4.6								
Passing Yards	s 180	140								
AttCompInt	. 30-16-3	26-15-2								
Sacks By	2-14	3-25								
Punts-Avg.	5-48.2	4-56.0								
Penalties	11-93	8-67								
Fumbles-Lost	0-0	0-0								
Time of Poss.	31:24	28:36								

INDIVIDUAL STATISTICS

RUSHING: Pit. – Dwyer 13-89, 1 TD; Dixon 3-33; Mendenhall 5-28; Redman 3-11; Moore 4-10; Randle El 1-3; Vincent 1-1. Den. – Ball 10-75; White 12-34, 1 TD; Hall 5-15; Fargas 1-4.

PASSING: Pit. – Dixon 16-9-2, 94; Roethlisberger 6-4-0, 67; Batch 4-3-1, 44, 1 TD; Leftwich 4-0-0. **Den**. – Orton 14-9-1, 80; Tebow 10-5-1, 72, 1 TD; Quinn 2-1-0, 2.

RECEIVING: Pit. – Wallace 3-59; Ward 3-19; Sanders 2-27; Moore 2-25; Brown 2-17, 1 TD; Vincent 1-20; Johnson 1-16; Grisham 1-13; Spaeth 1-9. Den. – Lloyd 4-40; Willis 3-55; Royal 3-36; Gaffney 2-8; Ball 1-10; Decker 1-3, 1 TD; Hall 1-2.

Preseason Game #4 Pittsburgh 19, Carolina 3 Sept. 2, 2010 Heinz Field (52,130)

PITTSBURGH — The Pittsburgh Steelers capped off a successful 2010 preseason with a strong defensive victory over the Carolina Panthers 19-3 at Heinz Field. The Steelers finished the preseason with a 3-1 record for the second consecutive year and improved to 13-4 all time in preseason under Coach **Mike Tomlin**.

Both teams got off to a sluggish start in the first quarter as neither team could really do much offensively. The Panthers looked poised to strike first during their opening drive, but K John Kasay hit the crossbar on a 51-yard field goal attempt. Towards the end of the first quarter Steelers **K** Jeff Reed connected from 33 yards to put the Steelers up 3-0.

Midway through the second quarter Steelers' QB Bryon Leftwich found WR Emmanuel Sanders for an 18-yard gain to put the Steelers at the Carolina 34-yard line. Leftwich injured his knee during the play and would leave the game. QB Dennis Dixon came in for Leftwich and threw a 23-yard touchdown pass three plays later to WR Emmanuel Sanders to put the Steelers up 10-0. It was Dixon's only series of the game.

K Jeff Reed would add to the lead just before halftime with a 43-yard field goal to put the Steelers up 13-0. Reed would add to his total in the third quarter with a 31-yard field goal and towards the end of the fourth quarter with a 32-yard boot. Reed finished the game a perfect 4-for-4 on field goals and finished the preseason a perfect 9-for-9. Carolina's only score came on Kasay's 51-yard field goal at the beginning of the fourth quarter.

Though the Steelers only managed 105 passing yards as a team, Steelers' running backs racked up 168 yards on the ground. For the second consecutive game **RB Jonathan Dwyer** led the team in rushing and carries. He finished the game with 20 carries for 86 yards, including a long of 36 yards.

After a shaky performance in Denver last week, the Steelers defense responded with a strong showing against the Panthers. The Steelers held Carolina to only 123 yards on offense, had four sacks and held them to only 4-of-16 on third down conversions.

GAME SUMMARY

Panth STEE		•		0 3	0 10	0 3	3 3	3 19
TEAM	Q	TIME	PLAY				DRIVE	SCORE
PIT	1	2:38	Reed 33 FG				12-44; 5:58	3-0
PIT	2	9:09	Sanders 23 p	ass from	Dixon (Reed k	(ick)	4-52; 1:54	10-0
PIT	2	0:00	Reed 43 FG				9-39; 5:19	13-0
PIT	3	4:50	Reed 31 FG				9-30; 4:46	16-0
CAR	4	14:51	Kasay 51 FG				10-29; 4:59	16-3
PIT	4	1:06	Reed 32 FG				7-66; 3:44	19-3

TEAM STATISTICS									
	Panthers	Steelers							
1st Downs	9 (3-5-1)	13 (7-4-2)							
3rd Downs	4-16 (25%)	2-12 (17%)							
4th Downs	1-2 (50%)	1-1 (100%)							
Total Net Yard	l s 123	273							
Plays-Avg.	54-2.3	55-5.0							
Rushing Yards	s 72	168							
Rush AttAvg	. 21-3.4	39-4.3							
Passing Yards	s 51	105							
AttCompInt.	29-17-0	15-10-0							
Sacks By	1-10	4-35							
Punts-Avg.	7-52.9	5-51.8							
Penalties	7-65	6-50							
Fumbles-Lost	0-0	1-0							
Time of Poss.	28:23	31:37							

INDIVIDUAL STATISTICS

RUSHING: Car. – Savage 8-33; Vaughan 5-18; Goodson 4-16; Pike 2-9; Edwards 2-(-4). Pit. – Dwyer 20-86; Redman 4-35; Mendenhall 5-22; Moore 5-20; Vincent 3-4; Roethlisberger 1-1; Batch 1-0.

PASSING: Car. – Pike 18-10-0, 44; Cantwell 9-6-0, 36; Edwards 2-1-0, 6. Pit. – Roethlisberger 6-4-0, 39; Leftwich 4-2-0, 43; Batch 4-3-0, 10; Dixon 1-1-0, 23, 1 TD.

RECEIVING: Car. – Moore 3-7; Savage 3-0; Gettis 2-15; Edwards 2-10; Barnidge 2-8; Rosario 1-15; Goodson 1-9; Martin 1-8; Jarrett 1-8; Petrowski 1-6. Pit. – Sanders 3-66, 1 TD; Battle 2-19; Brown 2-8; Miller 1-13; Moore 1-7; Summers 1-2.

Game #1 Pittsburgh 15, Atlanta 9 (OT) Sept. 12, 2010 Heinz Field (63,609)

PITTSBURGH — The Steelers won their eighth straight game on Kickoff Weekend with a dramatic 15-9 overtime victory against the Atlanta Falcons at Heinz Field. The eight-game winning streak in season openers is the longest current streak in the NFL.

The Falcons won the coin toss in overtime and elected to receive. After two costly holding penalties the Falcons were forced to punt from their own 14-yard line. The Steelers took over at midfield and on the first play RB Rashard Mendenhall broke free for a game-winning 50-yard touchdown run. Mendenhall finished the game with 120 yards on 22 carries and one touchdown, his fourth career 100-yard rushing game.

On the Steelers' opening drive in the first quarter, QB Dennis Dixon, making only his second career start, marched the team to the Atlanta 35yard line. K Jeff Reed connected from 52 yards out to put the Steelers up 3-0. It was the longest field goal in Heinz Field history and Reed's second longest of his career.

Neither team moved the ball effectively, exchanging punts for most part of the half. Reed missed a 55-yard field goal with 22 seconds left in the half, which left enough time for Atlanta to strike. Falcons' QB Matt Ryan found WR Eric Weems for 17 yards and WR Roddy White for another seven yards to put the Falcons at the Steelers' 32-yard line. K Matt Bryant connected from 49-yards out just as the halftime clock expired and the game was tied, 3-3.

On the opening drive of the second half, Bryant connected from 39 yards out to put the Falcons up 6-3. Reed would connect on two more field goals, and Bryant added another, and the game was tied, 9-9. The Falcons took over at their own 21-yard line with 1:45 left in the game, but on the first play S Troy Polamalu picked off QB Matt Ryan. The Steelers looked like they had the game in hand but Reed's 40-yard field goal attempt went wide right and the game headed into overtime.

WR Hines Ward finished the game with 108 yards receiving on six catches. He became the first Steelers receiver to surpass 11,000 yards receiving, and he broke the record for most 100-yard receiving games in team history (26), passing former WR John Stallworth.

The Steelers' defense held the Falcons to only 58 yards rushing and posted two sacks (LB LaMarr Woodley, LB James Harrison) and an interception.

	GAME SUMMARY											
Falcons (0-1) STEELERS (1-0)			0 3	3 0	3 3		3 3	0 6	9 15			
TEAM	Q	TIME	PLAY						DRIVE	SCORE		
PIT	1	7:51	Reed 52 FG						11-40; 7:09	3-0		
ATL	2	0:00	Bryant 49 FG	i					4-24;0:17	3-3		
ATL	3	10:40	Bryant 39 FG						13-56; 4:20	3-6		
PIT	3	6:53	Reed 36 FG						6-62; 3:47	6-6		
PIT	4	8:54	Reed 34 FG						10-67; 5:07	9-6		
ATL	4	3:24	Bryant 23 FG	i					13-64; 5:30	9-9		
PIT	OT	12:25	Mendenhall 5	i0 run					1-50; 0:11	15-9		
TEAM STATISTICS								INDIVIDUAL STATISTICS				

Steelers

14 (6-8-0)

0-0 (0%)

354

143

211 26-18-1

2-15

4-25

0-0

32:06

5-50.8

60-5.9

31-4.6

4-14 (29%)

INDIVIDUAL STATISTICS

RUSHING: Atl. - Turner 19-42; Norwood 2-8; Snelling 2-4; Ryan 2-4. Pit. - Mendenhall 22-120, 1 TD; Redman 6-19; Dixon 2-4; Moore 1-0.

PASSING: Atl. - Ryan 44-27-1, 252. Pit. -Dixon 26-18-1, 236.

RECEIVING: Atl. - White 13-111; Weems 4-36; Douglas 3-39; Gonzalez 2-35; Peelle 2-11; Norwood 1-9; Turner 1-7; Snelling 1-4. Pit. - Ward 6-108; Miller 4-40; Wallace 2-62; Mendenhall 2-15; Randle El 2-8; Moore 2-3.

Game #2 Pittsburgh 19, Tennessee 11 Sept. 19, 2010 LP Field (69,143)

NASHVILLE — The Steelers improved to 2-0 on the year with a dominating defensive performance against the Tennessee Titans at LP Field. The Steelers' 19-11 victory was only the second win for the Steelers in 10 tries in the state of Tennessee.

The Steelers wasted no time scoring, using a little trickery to return the opening kickoff for a touchdown. RB Mewelde Moore took the ball at the two-yard line and handed it off to rookie WR Antonio Brown, who took it 89 yards for the touchdown. In his first career game, Brown became the first Steelers rookie to return a kick for a touchdown since WR Antwaan Randle El returned a 99-yard kickoff in 2002.

Two drives later, the Titans marched 39 yards to the Steelers two-yard line before K Rob Bironas connected from 21 yards out and cut the lead 7-3.

The Titans drove to the Steelers' 16-yard line on their next drive, but S Troy Polamalu picked off QB Vince Young in the end zone. The interception was the first of four turnovers the Steelers forced in the first half. On the ensuing drive K Jeff Reed connected from 36 yards out to put the Steelers up 10-3. RB Chris Johnson's fumble allowed the Steelers to capitalize right before halftime, and Reed connected from 34 yards out to put the Steelers up 13-3.

Neither team scored in the third guarter, and after Young committed his fourth turnover of the game he was pulled for QB Kerry Collins. CB Bryant McFadden picked off Collins on his second pass attempt. Reed connected from 25 and 27 yards out in the fourth guarter, his third and fourth field goals of the game and the Steelers were up 19-3.

The Titans made it interesting late in the fourth quarter. Collins found WR Nate Washington for a two-yard touchdown and WR Kenny Britt for the two-point conversion. The Titans recovered their onside kick attempt and were in Steelers' territory, but the defense stopped the Titans at the 41-yard line as time expired.

Though the Steelers couldn't get their offense going, (127 total yards) the defense forced seven turnovers (four fumbles, three interceptions) and held Johnson to only 34 yards rushing. LB James Harrison had two sacks, two forced fumbles and one fumble recovery.

GAME SUMMARY

STEELERS (2-0 Titans (1-1)		•	0) 7 3	6 0	0 0	6 8	19 11
TEAM	Q	TIME	PLAY			DRIVE	SCORE
PIT	1	14:46	Brown 89 kickoff return	n (Reed kick)		—;—	7-0
TEN	1	10:46	Bironas 21 FG			6-34; 2:52	7-3
PIT	2	14:12	Reed 36 FG			11-62;6:33	10-3
PIT	2	0:00	Reed 34 FG			4-7; 1:36	13-3
PIT	4	14:56	Reed 25 FG			8-28; 4:53	16-3
PIT	4	4:59	Reed 27 FG			4-6; 1:33	19-3
TEN	4	0:58	Washington 2 pass fro	om Collins			
			(2-pt conversion Colli	ins-Britt pass)		17-85; 4:01	19-11

TEAM STATISTICS									
	Steelers	Titans							
1st Downs	7 (6-0-1)	14 (2-12-0)							
3rd Downs 2	-15 (13%)	4-14 (29%)							
4th Downs	0-0 (0%)	1-1 (100%)							
Total Net Yards	127	238							
Plays-Avg.	54-2.4	61-3.9							
Rushing Yards	106	46							
Rush AttAvg.	33-3.2	22-2.1							
Passing Yards	21	192							
AttCompInt.	17-9-0	35-24-3							
Sacks By	4-23	4-22							
Punts-Avg.	8-43.5	5-48.8							
Penalties	5-35	11-72							
Fumbles-Lost	4-1	7-4							
Time of Poss.	33:40	26:20							

INDIVIDUAL STATISTICS

RUSHING: Pit. - Mendenhall 23-69; Dixon 3-28; Redman 4-8; Moore 2-1; Batch 1-0. Ten. - Johnson 16-34; Young 2-12; Ringer 2-1; Collins 2-(-1).

PASSING: Pit. - Batch 11-5-0, 25; Dixon 6-4-0, 18. Ten. - Collins 25-17-1, 149, 1 TD; Young 10-7-2.66.

RECEIVING: Pit. - Wallace 2-25; Miller 2-3; Ward 1-9; Redman 1-3; Mendenhall 1-3; Randle 1-0; Moore 1-0. Ten. - Britt 5-41; Johnson 5-19; Gage 4-74; Washington 4-34, 1 TD; Scaife 3-20; Hall 1-13; Stevens 1-9; Cook 1-5.

Falcons

18 (6-11-1)

6-16 (38%)

0-0 (0%)

295

58

237

3-25

3-24

30:29

0-0

7-40.1

71-4.2

25-2.3

44-27-1

1st Downs

3rd Downs

4th Downs

Plays-Avg. **Rushing Yards**

Total Net Yards

Rush Att.-Avg.

Passing Yards

Att.-Comp.-Int.

Fumbles-Lost

Time of Poss.

Sacks By

Punts-Avg.

Penalties

Game #3 Pittsburgh 38, Tampa Bay 13 Sept. 26, 2010 Raymond James Stadium (61,036)

TAMPA — The Pittsburgh Steelers offense exploded for four first-half touchdowns and never looked back, beating the Tampa Bay Buccaneers 38-13 at Raymond James Stadium. The Steelers improve to 3-0 while Tampa Bay fell to 2-1.

QB Charlie Batch, making his first start since December 30, 2007, was picked off on the Steelers' first drive of the game. On the ensuing drive, K Connor Barth connected from 40 yards to put the Buccaneers up 3-0.

The Steelers would respond on their next drive. Batch found **WR Mike Wallace** deep in the end zone for a 46-yard touchdown. The Buccaneers cut the lead to 7-6 on Barth's 24-yard field goal early in the second quarter, but the Steelers would score the next 31 points.

Midway through the second quarter, the Steelers faced a third-and-six from the Tampa Bay 48-yard line. On that play, Batch scrambled for 24 yards, the longest run of his career, to give the Steelers a key first-down. Two plays later **RB Rashard Mendenhall** scored from three yards out to put the Steelers up 14-6. Mendenhall finished the game with 19 carries for 143 yards and one touchdown.

Batch found Wallace again for a 41-yard touchdown in the second quarter. It was Wallace's second career game with two receiving touchdowns. Wallace finished the game with three catches for 100 yards and two touchdowns.

Just before the half, Batch threw his third touchdown, a nine-yard strike to **WR Hines Ward** to put the Steelers up 28-6. Batch finished the game 12-of-17 for 186 yards, three touchdowns and two interceptions.

K Jeff Reed connected from 24 yards near the end of the third quarter to put the Steelers up 31-6, which were the first points Tampa Bay had allowed in the second-half all season. On the first play of the fourth quarter, **DE Brett Keisel** picked off QB Josh Freeman and returned it 79 yards for a touchdown. It was Keisel's first career interception and first career touchdown in his nine seasons in the NFL.

The Steelers offense tallied more than 200 rushing yards and nearly 400 yards of total offense. The Steelers defense continued its stellar play, holding Tampa Bay to only 74 yards rushing while forcing two turnovers and posting four sacks.

GAME SUMMARY

STEE Bucca		•		7 3	21 3	3 0	7 7	38 13
TEAM	Q	TIME	PLAY				DRIVE	SCORE
ТВ	1	12:10	Barth 40 FG				4-9; 1:58	0-3
PIT	1	7:53	Wallace 46 pa	ass fror	n Batch (Reed k	ick)	2-45; 0:53	7-3
ТВ	2	14:08	Barth 24 FG				15-74; 8:45	7-6
PIT	2	10:19	Mendenhall 3	run (R	eed kick)		6-67; 3:49	14-6
PIT	2	7:15	Wallace 41 pa	ass fror	n Batch (Reed k	ick)	2-44; 0:47	21-6
PIT	2	0:16	Ward 9 pass	rom Ba	atch (Reed kick)		11-79; 4:02	28-6
PIT	3	2:23	Reed 24 FG				8-53; 4:21	31-6
PIT	4	14:44	Keisel 79 inte	rceptio	n return (Reed k	ick)	_;_	38-6
ТВ	4	1:54	Blount 1 run (Barth k	ick)		10-68; 4:09	38-13

TEAM STATISTICS

	Steelers	Buccaneers
1st Downs	17 (10-7-0)	18 (5-12-1)
3rd Downs	4-9 (44%)	6-14 (43%)
4th Downs	0-1 (0%)	1-1 (100%)
Total Net Yard	is 387	303
Plays-Avg.	49-7.9	62-4.9
Rushing Yard	s 201	75
Rush AttAvg	. 32-6.3	21-3.6
Passing Yards	s 186	228
AttCompInt	. 17-12-2	37-26-1
Sacks By	4-23	0-0
Punts-Avg.	1-62.0	5-31.0
Penalties	2-20	4-45
Fumbles-Lost	0-0	2-1
Time of Poss.	26:54	33:06

INDIVIDUAL STATISTICS

RUSHING: Pit. – Mendenhall 19-143, 1 TD; Redman 5-31; Batch 5-26; Moore 1-4; Wallace 1-(-1), Ward 1-(-2). **T.B.** – Blount 6-27, 1 TD; Freeman 6-15; Williams 6-13; Graham 2-13; Johnson 1-7.

PASSING: Pit. – Batch 17-12-2, 186, 3 TDs. **T.B.** – Freeman 31-20-1, 184; Johnson 6-6-0, 67.

RECEIVING: Pit. – Wallace 3-100, 2 TDs; Ward 3-34, 1 TD; Miller 2-25; Moore 2-4; Randle El 1-14; Redman 1-9. **T.B.** – M. Williams 5-55; C. Williams 5-33; Graham 4-57; Stroughter 4-17; Benn 3-33; Winslow 3-24; Stevens 1-22; Spurlock 1-10.

Game #4 Baltimore 17, Pittsburgh 14 Oct. 3, 2010 Heinz Field (64,729)

PITTSBURGH — QB Joe Flacco found WR T.J. Houshmandzadeh for an 18-yard touchdown pass with 36 seconds left in the game to beat the Pittsburgh Steelers 17-14 at Heinz Field. The Steelers fell to 3-1 heading into their bye week, while the Ravens improved to 3-1 with the victory.

A missed 46-yard field goal by K Billy Cundiff set up the Steelers first score in the game. **QB Charlie Batch** led the Steelers on a seven-play, 52-yard drive that was capped off by a one-yard touchdown run by **RB Rashard Mendenhall.**

The Ravens marched 78 yards on eight plays on their first drive of the second quarter. RB Willis McGahee scored from nine yards out to tie the game at 7-7. The Ravens capitalized on the Steelers offensive struggles and took a 10-7 halftime lead on Cundiff's 36-yard field goal as time expired.

The Steelers defense turned up the heat in the third quarter forcing two turnovers. **LB James Harrison** forced a McGahee fumble that put the Steelers at the Raven's 27-yard line. But Batch was sacked for a sevenyard loss on third down, and **K Jeff Reed's** 49-yard field goal attempt hit the right crossbar.

Near the end of the third quarter **CB lke Taylor** picked off Flacco, and the Steelers took over at the Baltimore 33-yard line. The Steelers though could not move the ball and Reed's 45-yard field goal try went wide left.

The Steelers forced the Ravens to punt on their ensuing drive and took over at their own seven-yard line. The Steelers marched the ball 93 yards on 13 plays to set up Mendenhall's seven-yard touchdown run, his second of the day. Mendenhall finished with 25 carries for 79 yards and two touchdowns.

On Baltimore's next drive, the Steelers defense stopped them on a fourth-and-goal from the two-yard line, and it appeared the Steelers could run out the clock. However, the Steelers committed two false-start penalties and did not get a first down. After a **Daniel Sepulveda** punt, the Ravens took over at the Steelers' 40-yard line.

The Steelers offense really struggled to move the ball against the Ravens defense. For the first time all season the Steelers had less than 100 yards rushing and the 126 passing yards are the second-lowest total in the last two seasons.

GAME SUMMARY

Raver STEE		• •)	0 7	10 0	0 0	7 7	17 14
TEAM	Q	TIME	PLAY				DRIVE	SCORE
PIT	1	2:08	Mendenhall 1	run (R	leed kick)		7-64; 4:08	7-0
BAL	2	13:33	McGahee 9 ru	ın (Cu	ndiff kick)		8-83; 3:35	7-7
BAL	2	0:00	Cundiff 33 FG	;			14-48; 5:20	7-10
PIT	4	7:14	Mendenhall 7	run (R	leed kick)		13-93; 6:52	14-10
BAL	4	0:32	Houshmandza	ideh 18	B pass from Flacco	(Cundiff kick)	4-40;0:36	14-17

TEA	M STATIS	STICS
	Ravens	Steelers
1st Downs	22 (4-14-4)	14 (7-6-1)
3rd Downs	4-11 (36%)	4-11 (36%)
4th Downs	0-1 (0%)	0-0 (0%)
Total Net Yard	s 320	210
Plays-Avg.	65-4.9	50-4.2
Rushing Yards	5 70	84
Rush AttAvg.	. 27-2.6	27-3.1
Passing Yards	250	126
AttCompInt.	37-24-1	21-12-1
Sacks By	2-15	1-6
Punts-Avg.	3-42.0	5-49.4
Penalties	7-52	11-88
Fumbles-Lost	2-1	1-0
Time of Poss.	30:31	29:29

INDIVIDUAL STATISTICS

RUSHING: Bal. – McGahee 14-39, 1 TD; Rice 8-20; McClain 2-7; Boldin 1-3; Flacco 2-1. Pit. – Mendenhall 25-79, 2 TDs; Batch 1-4; Wallace 1-1.

PASSING: Bal. – Flacco 37-24-1, 256, 1 TD. Pit. – Batch 21-12-1, 141.

RECEIVING: Bal. – Boldin 7-68; Mason 6-80; Houshmandzadeh 3-49, 1 TD; Heap 3-35; McClain 2-13; McGahee 2-2; Rice 1-9. Pit. – Randle El 2-50; Miller 2-32; Wallace 2-24; Ward 2-14; Mendenhall 2-9; Brown 1-6; Redman 1-6.

Game #5 Pittsburgh 28, Cleveland 10 Oct. 17, 2010 Heinz Field (65,168)

PITTSBURGH — In his first game back since serving his four-game suspension, QB Ben Roethlisberger threw three touchdown passes to beat the Cleveland Browns, 28-10, at Heinz Field. The Steelers improved to 4-1 on the season, while the Browns fell to 1-5.

On the Browns opening drive of the game, rookie QB Colt McCoy drove to the Steelers 45-yard line. After being sacked by LB LaMarr Woodley, McCoy was intercepted by S Ryan Clark on the next play. The Steelers took over and marched to the Cleveland 14-yard line. Rookie CB Joe Haden though picked off Roethlisberger and returned it 62 yards to set up the Browns first score. K Phil Dawson connected from 39 yards and the Browns led 3-0.

The Steelers though would respond on their ensuing drive. Roethlisberger led the offense on an 11-play, 81-yard drive that was capped off by a 29-yard touchdown pass to WR Mike Wallace. The Steelers would take that 7-3 lead into halftime.

Clinging to their slim lead midway through the third quarter, the Steelers took over at their own four-yard line. Five plays later, the Steelers grabbed a 14-3 lead on an eight-yard touchdown pass from Roethlisberger to WR Hines Ward. On the drive Roethlisberger found Wallace for a 50-yarder and TE Heath Miller for 36 yards.

WR Chansi Stuckey's muffed punt set the Steelers up at the Cleveland 13-yard line midway through the fourth quarter. RB Rashard Mendenhall scored from two yards out and the Steelers increased their lead 21-3. But the Browns responded quickly on their next drive. McCoy found TE Benjamin Watson for a 12-yard touchdown, and the Browns cut the lead 21-10.

The Steelers recovered Cleveland's onside-kick attempt but went threeand-out, and were forced to punt. Colt McCoy though was picked off by LB Lawrence Timmons and he returned it to the Cleveland 18-yard line. Timmons finished the game with two sacks and an interception. Three plays later Roethlisberger found Miller for a 14-yard touchdown, his first of the season.

The Steelers defense continued its stellar play. It had six sacks, two interceptions and one forced fumble. The offense had its best showing thus far in the 2010 season, finishing with a season-high in total yards (378) and passing yards (257). For the second time this season, the offensive line did not allow a sack.

GAME SUMMARY

Browns (1-5) STEELERS (4-1)			3	0	0	7	10	
SIEE	LEI	R5 (4-'	1) 0	7	7	14	28	
TEAM	Q	TIME	PLAY			DRIVE	SCORE	
CLE	1	1:51	Dawson 39 FG			7-14; 4:16	0-3	
PIT	2	10:40	Wallace 29 pass from	Roethlisberge	r (Reed kick)	11-81; 6:11	7-3	
PIT	3	3:13	Ward 8 pass from Roe	thlisberger (Re	eed kick)	5-96; 1:59	14-3	
PIT	4	5:50	Mendenhall 2 run (Ree	ed kick)		4-13; 2:00	21-3	
CLE	4	4:09	Watson 12 pass from	McCoy (Daws	on kick)	6-70; 1:41	21-10	
PIT	4	1:25	Miller 14 pass from Ro	ethlisberger (F	Reed kick)	3-18; 0:17	28-10	

TEAM	TEAM STATISTICS					
	Browns	Steelers				
1st Downs 17	7 (2-14-1)	22 (8-13-1)				
3rd Downs 6-	13 (46%)	7-14 (50%)				
4th Downs	0-0 (0%)	0-0 (0%)				
Total Net Yards	327	378				
Plays-Avg.	60-5.5	62-6.1				
Rushing Yards	69	121				
Rush AttAvg.	21-3.2	35-3.5				
Passing Yards	258	257				
AttCompInt.	33-23-2	27-16-1				
Sacks By	0-0	6-23				
Punts-Avg.	5-40.8	6-42.8				
Penalties	4-46	4-25				
Fumbles-Lost	2-1	1-0				
Time of Poss.	28:04	31:56				

INDIVIDUAL STATISTICS

RUSHING: Cle. - Hillis 12-41; McCoy 4-22; Bell 2-3; Cribbs 2-1; Stuckey 1-2. Pit. -Mendenhall 27-84, 1 TD; Redman 6-31; Roethlisberger 1-5; Moore 1-1.

PASSING: Cle. - McCoy 33-23-2, 281, 1 TD. Pit. - Roethlisberger 27-16-1, 257, 3 TDs.

RECEIVING: Cle. - Watson 6-88, 1 TD; Hillis 6-49; Moore 4-84; Stuckey 4-46; Robiskie 2-13; Vickers 1-1. Pit. - Ward 5-54, 1 TD; Wallace 3-90, 1 TD; Mendenhall 3-15; Miller 2-50, 1 TD; Sanders 2-37; Randle El 1-11.

Game #6 Pittsburgh 23, Miami 22 Oct. 24, 2010 Sun Life Stadium (69,867)

MIAMI GARDENS, Fla. - K Jeff Reed's 18-yard field goal with 2:26 left in the game sealed the 23-22 victory for the Steelers against the Miami Dolphins at Sun Life Stadium. With the win the Steelers improved to 5-1, including 3-0 on the road. The Dolphins fell to 3-3.

The Steelers got off to a shaky start fumbling the ball twice on their first two possessions. WR Emmanuel Sanders was stripped on the opening kickoff and the Dolphins took over at the Steelers' 22-yard line. K Dan Carpenter connected from 39 yards out and the Dolphins led 3-0. On the Steelers' ensuing drive QB Ben Roethlisberger fumbled as he was being sacked and the Dolphins took over at the Pittsburgh 13-yard line. Carpenter would connect from 23 yards out and the Dolphins led 6-0.

The Steelers' offense would settle down and finally got on the board early in the second guarter. Reed's 22-yard field goal cut the lead 6-3, and on the Dolphins' next drive LB James Farrior recovered a Dolphins' fumble to set the Steelers up in Miami territory. A few plays later, Roethlisberger found WR Hines Ward for a 21-yard touchdown to put the Steelers up 10-6. Ward finished with seven catches for a game-high 131 yards and one touchdown.

Midway through the second quarter the Steelers led 10-9 when Roethlisberger found WR Mike Wallace streaking down the field for a 53-yard touchdown pass. The Dolphins would respond on their next drive. QB Chad Henne found WR Davone Bess for a 26-yard touchdown, and the Steelers led 17-16 at halftime.

Reed's 39-yard field goal in the third quarter put the Steelers up 20-16. But Miami kept responding. Carpenter connected from 37 yards in the third quarter and from 40 yards in the fourth quarter and the Dolphins led 22-20 with only five minutes remaining in the game. Carpenter finished with a career-high five field goals made.

Trailing 22-20, Sanders took a kickoff and returned it to the Miami 48yard line. Roethlisberger led the Steelers' on an eight-play, 47-yard drive that ended with Reed's field goal. Roethlisberger finished the game 19-of-27 for a season-high 302 yards and two touchdowns.

GAME SUMMARY

STEE Dolph		RS (5-′ s (3-3	,	17 10	3 3	3 3	23 22
TEAM	Q	TIME	PLAY			DRIVE	SCORE
MIA	1	14:02	Carpenter 39 FG			4-1; 0:51	0-3
MIA	1	11:15	Carpenter 23 FG			4-8; 1:53	0-6
PIT	2	14:14	Reed 22 FG			13-86; 8:20	3-6
PIT	2	11:11	Ward 21 pass from Roethlis	sberger (Reed kick)	5-34; 1:44	10-6
MIA	2	6:03	Carpenter 22 FG			11-69; 5:08	10-9
PIT	2	5:47	Wallace 53 pass from Roet	thlisberge	er (Reed kick)	1-53; 0:16	17-9
MIA	2	1:50	Bess 26 pass from Henne ((Carpente	er kick)	9-80; 3:57	17-16
PIT	3	5:32	Reed 39 FG			10-46; 5:32	20-16
MIA	3	1:08	Carpenter 37 FG			9-52; 4:24	20-19
MIA	4	5:17	Carpenter 40 FG			7-52; 3:27	20-22
PIT	4	2:26	Reed 18 FG			8-47; 2:51	23-22

TEAM STATISTICS

	Steelers	Dolphins
1st Downs	15 (2-12-1)	15 (2-13-0)
3rd Downs	6-15 (40%)	3-12 (25%)
4th Downs	0-0 (0%)	0-1 (0%)
Total Net Yard	s 348	313
Plays-Avg.	57-6.1	58-5.4
Rushing Yards	58	64
Rush AttAvg.	27-2.1	21-3.0
Passing Yards	290	249
AttCompInt.	27-19-0	36-23-1
Sacks By	1-8	3-12
Punts-Avg.	3-47.3	3-48.3
Penalties	5-34	3-24
Fumbles-Lost	4-2	1-1
Time of Poss.	30:49	29:11

INDIVIDUAL STATISTICS

RUSHING: Pit. - Mendenhall 15-37; Moore 4-11; Redman 3-9; Roethlisberger 5-1. Mia. -Williams 11-48; Brown 9-14; Polite 1-2.

PASSING: Pit. - Roethlisberger 27-19-0, 302, 2 TDs. Mia. - Henne 36-23-1, 257, 1 TD.

RECEIVING: Pit. - Ward 7-131, 1 TD; Moore 4-48; Miller 3-33; Wallace 2-53, 1 TD; Sanders 1-18; Randle El 1-13; Mendenhall 1-6. Mia. -Bess 6-66, 1 TD; Marshall 5-57; Hartline 5-57; Fasano 3-49: Brown 2-20: Wallace 1-6: Polite 1-2.

Game #7 New Orleans 20, Pittsburgh 10 Oct. 31, 2010 Louisiana Superdome (70,011)

NEW ORLEANS — QB Drew Brees' eight-yard touchdown toss to WR Lance Moore with 2:37 left in the fourth quarter sealed the 20-10 victory for the New Orleans Saints over the Steelers at the Louisiana Superdome. Steelers fell to 5-2 on the season with the loss, while the Saints improved to 5-3.

Both teams struggled moving the football as neither one scored in the first quarter. **K Jeff Reed** got the Steelers on the board early in the second quarter connecting from 19-yards out for a 3-0 lead. The Saints though would tie the game 3-3 with only eight seconds left before halftime on K Garrett Hartley's 31-yard field goal.

On the Saints' first possession of the second half, Brees led the offense on a 12-play, 51-yard drive that was capped off by Hartley's 23-yard field goal that increased their lead 6-3. Early in the fourth quarter Brees found WR Marques Colston for a 16-yard touchdown to put the Saints up 13-3. However, on the Steelers' ensuing drive **RB Rashard Mendenhall** found a seam and went 38 yards untouched into the end zone to cut the lead to 13-10. Mendenhall finished the game with 15 carries for 71 yards and one touchdown.

The Saints looked poised to add to their lead on their next drive when Brees found WR Robert Meachem for a 50-yard gain, which set the Saints up at the Steelers' 26-yard line. But two plays later, **CB Bryant McFadden** sacked Brees and forced a fumble that was recovered by **LB LaMarr Woodley**, and the Steelers took over at the Saints' 27-yard line.

The Steelers had the momentum and were marching into Saints' territory, but a costly turnover sealed the Steelers' fate. **QB Ben Roethlisberger** found **TE Heath Miller** for 20-yard gain, but Miller was hit hard and fumbled the football. The Saints then marched 55 yards for the gameclinching touchdown pass by Brees. Brees finished the game 34-of-44 for 305 yards and two touchdowns.

The Steelers' rush defense continued its dominance, allowing a seasonlow 30 yards rushing. The defense as a whole had two sacks, a forced fumble and an interception. The Steelers' offense though struggled, only having 279 total yards (108 rushing, 195 passing).

GAME SUMMARY

STEE Saint		RS (5-2 5-3)		0 0	3 3	0 3	7 14	10 20
TEAM	Q	TIME	PLAY				DRIVE	SCORE
PIT	2	9:09	Reed 19 FG				11-43; 6:11	3-0
NO	2	0:08	Hartley 31 FG				7-46; 1:03	3-3
NO	3	8:24	Hartley 23 FG				12-51; 6:36	3-6
NO	4	12:55	Colston 16 pas	ss from Bree	s (Hartle	y kick)	10-59; 6:13	3-13
PIT	4	10:48	Mendenhall 38	run (Reed k	ick)		4-68; 2:07	10-13
NO	4	2:37	Moore 8 pass f	rom Brees (I	Hartley ki	ick)	8-55; 3:47	10-20

TEAM STATISTICS							
	Steelers	Saints					
1st Downs	13 (7-6-0)	19 (3-14-2)					
3rd Downs	3-10 (30%)	7-16 (44%)					
4th Downs	0-1 (0%)	1-1 (100%)					
Total Net Yard	s 279	318					
Plays-Avg.	52-5.4	67-4.7					
Rushing Yards	i 108	30					
Rush AttAvg.	21-5.1	21-1.4					
Passing Yards	171	288					
AttCompInt.	28-17-1	44-34-1					
Sacks By	2-17	3-24					
Punts-Avg.	4-48.0	4-43.8					
Penalties	4-38	3-35					
Fumbles-Lost	2-1	1-1					
Time of Poss.	25:54	34:06					

INDIVIDUAL STATISTICS

RUSHING: Pit. – Mendenhall 15-71, 1 TD; Redman 3-19; Moore 2-19; Roethlisberger 1-(-1). **N.O.** – Jones 7-16; Betts 3-8; Ivory 7-7; Colston 1-1; Brees 3-(-2).

PASSING: Pit. – Roethlisberger 28-17-1, 195. N.O. – Brees 44-34-1, 305, 2 TDs.

RECEIVING: Pit. – Wallace 3-43; Randel El 3-33; Ward 3-15; Miller 2-39; Spaeth 2-21; Mendenhall 2-14; Sanders 1-21; Johnson 1-9. **N.O.** – Moore 7-54,1 TD; Meachem 6-76; Colston 6-75, 1 TD; Thomas 4-15; Henderson 3-33; Shockey 3-30; Jones 3-20; Evans 1-2; Betts 1-0.

Game #8 Pittsburgh 27, Cincinnati 21 Nov. 8, 2010 Paul Brown Stadium (65,626)

CINCINNATI — **WR Antwaan Randle EI's** 39-yard touchdown pass to **WR Mike Wallace** early in the fourth quarter sealed the Steelers' 27-21 victory over the Cincinnati Bengals at Paul Brown Stadium. With the win the Steelers improved to 6-0 on Monday Night Football under **Mike Tomlin**, and for the second consecutive year the Steelers started their season 6-2. The Bengals fell to 2-6.

LB Jason Worilds' fumble recovery on Cincinnati's opening kickoff set the Steelers up for their first score. RB Rashard Mendenhall scored from one-yard out and the Steelers were up 7-0. On the Bengals' ensuing drive, CB William Gay blocked a punt to set the Steelers up for their second score. K Jeff Reed connected from 25-yards out, and the Steelers increased their lead 10-0.

The Bengals though would strike after a rare fumble by **WR Hines Ward.** QB Carson Palmer found WR Terrell Owens for a 19-yard touchdown pass to cut the lead 10-7. Near the end of the half **LB Lawrence Timmons** picked off Palmer and the Steelers' took over at their own 48-yard line. **QB Ben Roethlisberger** led the offense on a six-play, 52-yard drive that was capped off by an eight-yard touchdown pass to Ward to put the Steelers up 17-7.

A missed field goal by K Mike Nugent allowed the Steelers to increase their lead going into halftime. Reed connected from 53-yards out and the Steelers led 20-7 at the break. It was Reed's longest field goal of the season, and tied his career long.

The Steelers went up 27-7 on the Randle El touchdown pass, but the game was far from over. Palmer led the Bengals on a five-play, 66-yard drive that ended with a 27-yard pass to Owens. Owens finished the game with 10 catches for 141 yards and two touchdowns. And S Roy Williams picked off Roethlisberger to set up RB Cedric Benson's one-yard touchdown run that cut the lead to 27-21. The Bengals had a chance to win the game on their last drive of the game. But on a fourth-and-five play, WR Jordan Shipley dropped Palmer's pass and the Steelers were victorious.

The Steelers defense had four sacks and held the Bengals to only 54 rushing yards. The offense totaled 314 total yards, and the special teams had a forced fumble, a fumble recovery and a blocked punt.

GAME SUMMARY

STEEI Benga		•	2) 10 0	10 7	0 0	7 14	27 21
TEAM	Q	TIME	PLAY			DRIVE	SCORE
PIT	1	12:57	Mendenhall 1 run (Ree	ed kick)		4-25; 1:55	7-0
PIT	1	7:46	Reed 25 FG			6-23; 2:17	10-0
CIN	2	8:46	Owens 19 pass from P	almer (Nuge	nt kick)	4-38; 2:05	10-7
PIT	2	2:07	Ward 8 pass from Roe	thlisberger (F	Reed kick)	6-52; 3:03	17-7
PIT	2	0:05	Reed 53 FG			5-24; 0:40	20-7
PIT	4	14:50	Wallace 39 pass from	Randle EI (R	eed kick)	5-56; 2:40	27-7
CIN	4	13:12	Owens 27 pass from P	almer (Nuge	nt kick)	5-66; 1:38	27-14
CIN	4	9:05	Benson 1 run (Nugent	kick)		2-36; 1:01	27-21

TEAM STATISTICS

	Steelers	Bengals
1st Downs	14 (7-7-0)	18 (3-10-5)
3rd Downs	6-14 (43%)	3-12 (25%)
4th Downs	0-0 (0%)	0-1 (0%)
Total Net Yard	is 314	272
Plays-Avg.	61-5.1	58-4.7
Rushing Yard	s 121	54
Rush AttAvg	. 32-3.8	18-3.0
Passing Yards	s 193	218
AttCompInt	. 28-18-1	36-22-1
Sacks By	4-30	1-9
Punts-Avg.	5-40.6	5-33.2
Penalties	7-73	3-30
Fumbles-Lost	2-1	2-1
Time of Poss.	32:19	27:41

INDIVIDUAL STATISTICS

RUSHING: Pit. – Mendenhall 22-99, 1 TD; Roethlisberger 5-13; Moore 2-5; Redman 2-2; Randle El 1-2. Cin. – Benson 18-54, 1 TD.

PASSING: Pit. – Roethlisberger 27-17-1, 163, 1 TD; Randle El 1-1-0, 39, 1 TD. **Cin.** – Palmer 36-22-1, 248, 2 TDs.

RECEIVING: Pit. – Wallace 5-110, 1 TD; Mendenhall 3-31; Miller 3-21; Ward 3-10, 1 TD; Moore 2-8; Spaeth 1-12; Randle El 1-10. Cin. – Owens 10-141, 2 TDs; Shipley 4-47; Leonard 3-14; Benson 2-20; Gresham 2-11; Ochocinco 1-15.

Game #9 New England 39, Pittsburgh 26 Nov. 14, 2010 Heinz Field (64,359)

PITTSBURGH — QB Tom Brady threw three touchdown passes, all to TE Rob Gronkowski, and the Patriots beat the Steelers 39-26 at Heinz Field. The Steelers fell to 6-3 on the season while the Patriots improved to 7-2.

New England wasted no time getting on the board, driving 70 yards on eight plays on their first drive as Brady found Gronkowski for a 19-yard touchdown. Near the end of the first quarter, K Shayne Graham connected from 31-yards out to increase the Patriots' lead to 10-0.

The Steelers got on the board with five minutes left in the half when **K** Jeff Reed's 22-yard field goal cut the lead to 10-3 at the half.

Brady found Gronkowski again in the third quarter, this time for a nineyard score, and the Patriots led 17-3. And with less than a minute left in the third quarter, Brady scored from three yards out to put the Patriots up 23-3. Brady finished the game 30-of-43 for 350 yards with three touchdowns and one rushing touchdown.

The Steelers responded early in the fourth quarter as **QB Ben Roethlisberger** found **WR Emmanuel Sanders** for his first career touchdown reception. The six-yard score cut the lead 23-10. The Steelers forced the Patriots to punt on their next drive and took over at their own 11-yard line. Two plays later, S James Sanders picked off Roethlisberger and returned it 32 yards for a touchdown.

Roethlisberger found **WR Mike Wallace** for a 15-yard touchdown midway through the fourth quarter to cut the lead to 29-18. But Brady went back to Gronkowski on their next drive for a 25-yard touchdown pass to go up 36-18. Roethlisberger found Wallace again, this time for a 33-yard touchdown on the Steelers' ensuing drive to cut the lead to 36-26, but it was too little, too late. Graham would make a 36-yard field foal with less than two minutes remaining to give the Patriots a 39-26 win.

The Steelers' offense had a season-high 425 yards of total offense, including a season-high 387 passing yards by Roethlisberger. He finished the game 30-of-49 for 387 yards with three touchdowns and one interception. The Steelers' defense had its worst performance of their 2010 season, giving up season highs in rushing yards (103), passing yards (350) and total yards (453).

GAME SUMMARY

Patric	ots	(7-2)	10	0	13	16	39	
STEE	LEI	RS (6-3	6) 0	3	0	23	26	
TEAM	Q	TIME	PLAY			DRIVE	SCORE	
NE	1	9:48	Gronkowski 19 pass f	from Brady (Gr	aham kick)	8-70; 4:07	0-7	
NE	1	1:03	Graham 31 FG			10-46; 5:26	0-10	
PIT	2	5:08	Reed 22 FG			10-76; 5:22	3-10	
NE	3	9:48	Gronkowski 9 pass fre	om Brady (Gra	ham kick)	10-78; 5:12	3-17	
NE	3	0:22	Brady 3 run (Graham	kick failed)		7-80; 3:18	3-23	
PIT	4	12:11	Sanders 6 pass from I	Roethlisberger	(Reed kick)	7-71; 3:11	10-23	
NE	4	8:32	Sanders 32 interception	on return (2-pt.	attempt failed)	—;—	10-29	
PIT	4	6:44	Wallace 15 pass from	Roethlisberge	r			
			(Moore run, 2-pt. conv	ersion)		5-53; 1:48	18-29	
NE	4	4:23	Gronkowski 25 pass f	from Brady (Gr	aham kick)	5-41; 2:21	18-36	
PIT	4	2:59	Wallace 33 pass from	Roethlisberge	r			
			(Moore run, 2-pt. conv	ersion)		5-80; 1:24	26-36	
NE	4	1:53	Graham 36 FG			5-15; 1:06	26-39	

TEAM STATISTICS

	Patriots	Steelers
1st Downs 2	26 (5-20-1)	27 (4-22-1)
3rd Downs	3-10 (30%)	5-12 (42%)
4th Downs	0-0 (0%)	0-0 (0%)
Total Net Yards	s 453	425
Plays-Avg.	67-6.8	70-6.1
Rushing Yards	103	76
Rush AttAvg.	24-4.3	16-4.8
Passing Yards	350	349
AttCompInt.	43-30-0	49-30-1
Sacks By	5-38	0-0
Punts-Avg.	5-40.2	5-45.2
Penalties	10-113	6-45
Fumbles-Lost	0-0	0-0
Time of Poss.	31:28	28:32

RUSHING: N.E. – Green-Ellis 18-87; Woodhead 4-11; Brady 1-3, 1 TD; Moore 1-2. Pit. – Mendenhall 11-50; Moore 4-14; Roethlisberger 1-12.

INDIVIDUAL STATISTICS

PASSING: N.E. – Brady 43-30-0, 350, 3 TDs. Pit. – Roethlisberger 49-30-1, 387, 3 TDs.

RECEIVING: N.E. – Welker 8-89; Branch 7-71; Gronkowski 5-72, 3 TDs; Green-Ellis 4-36; Tate 2-50; Woodhead 2-22; Morris 1-6; Crumpler 1-4. **Pit.** – Wallace 8-136, 2 TDs; Moore 5-79; Randle El 5-66; Miller 5-60; Sanders 5-41, 1 TD; Mendenhall 2-5.

Game #10 Pittsburgh 35, Oakland 3 Nov. 21, 2010 Heinz Field (64,987)

PITTSBURGH — Behind dominating offensive and defensive performances, the Steelers defeated the Oakland Raiders 35-3 at Heinz Field. The 32-point victory is the largest margin in the series' history by either team. The Steelers improved to 7-3 on the year, while the Raiders fell to 5-5.

Oakland jumped out to an early 3-0 lead on K Sebastian Janikowski's 41-yard field goal in the first quarter, but it would be the only points the Raiders would score all day. The Steelers grabbed a 7-3 lead on **RB Rashard Mendenhall's** five-yard touchdown run early in the second quarter. It was Mendenhall's career-best eighth rushing touchdown on the season. Mendenhall finished the game with 59 yards rushing.

QB Ben Roethlisberger gave the Steelers a 14-3 lead late in the second quarter with a 16-yard touchdown run, his first of the season. It was the first rushing touchdown this season for the Steelers scored by anyone other than Mendenhall. Roethlisberger finished the game with 55 yards rushing on three carries.

With less than two minutes remaining in the first half, Roethlisberger found **WR Emmanuel Sanders** for a 22-yard touchdown to put the Steelers up 21-3 at halftime. It marked Sanders' second consecutive game with a touchdown reception.

On the first play of the fourth quarter, Roethlisberger found **WR Mike Wallace** for a 52-yard touchdown to give the Steelers a 28-3 lead. Wallace finished with a game-high 116 yards receiving and it marked his third straight game with more than 100 yards receiving and at least one touchdown reception. Wallace tied the team record for most consecutive games with at least 100 yards receiving, which is shared with **WR Hines Ward** in 2002.

Roethlisberger then found **RB Isaac Redman** for a 16-yard touchdown pass, which gave the Steelers the 35-3 final. Roethlisberger finished the game 18-of-29 for 275 yards, three touchdowns and no interceptions.

The Steelers offense racked up a season-high 431 yards of total offense (162 rushing and 269 passing). The Steelers defense produced six sacks, two interceptions and one fumble recovery. The defense only allowed 182 yards of total offense (65 rushing and 121 passing). The Steelers though struggled with penalties, setting a franchise-record with 163 penalty yards.

GAME SUMMARY

Raide STEE		· ·	3 3) 0	0 21	0 0	0 14	3 35
TEAM	Q	TIME	PLAY			DRIVE	SCORE
OAK	1	9:50	Janikowski 41 F	3		7-49; 3:27	0-3
PIT	2	13:29	Mendenhall 5 run	(Suisham kick)		14-85; 8:06	7-3
PIT	2	4:01	Roethlisberger 16	run (Suisham kick	:)	7-56; 3:30	14-3
PIT	2	1:26	Sanders 22 pass fi	rom Roethlisberger	(Suisham kick)	4-35; 1:23	21-3
PIT	4	14:49	Wallace 52 pass fr	om Roethlisberger	(Suisham kick)	2-54; 0:18	28-3
PIT	4	1:12	Redman 16 pass fr	rom Roethlisberger	(Suisham kick)	5-41; 2:24	35-3

TEAM STATISTICS							
	Raiders	Steelers					
1st Downs	17 (4-8-5)	18 (7-11-0)					
3rd Downs 3	-14 (21%)	7-14 (50%)					
4th Downs	0-1 (0%)	0-0 (0%)					
Total Net Yards	182	431					
Plays-Avg.	65-2.8	64-6.7					
Rushing Yards	61	162					
Rush AttAvg.	16-3.8	33-4.9					
Passing Yards	121	269					
AttCompInt.	43-20-2	29-18-0					
Sacks By	2-6	6-47					
Punts-Avg.	8-48.8	7-45.0					
Penalties	7-55	14-163					
Fumbles-Lost	3-1	1-1					
Time of Poss.	27:13	32:47					

INDIVIDUAL STATISTICS

RUSHING: Oak. – Bush 4-33; McFadden 10-14; Gradkowski 1-12; Reece 1-2. Pit. – Mendenhall 23-59, 1 TD; Roethlisberger 3-55, 1 TD; Redman 5-27; Wallace 1-19; Moore 1-2.

PASSING: Oak. – Gradkowski 24-13-1, 98; Campbell 19-7-1, 70. Pit. – Roethlisberger 29-18-0, 275, 3 TDs.

RECEIVING: Oak. – Higgins 4-37; Myers 3-28; Murphy 3-25; Ford 2-27; Bush 2-18; McFadden 2-16; Z. Miller 2-9; N. Miller 2-8. Pit. – Wallace 3-116, 1 TD; Ward 3-28; Miller 3-26; Moore 3-17; Sanders 2-35, 1 TD; Spaeth 2-16; Brown 1-21; Redman 1-16, 1 TD.

Game #11 Pittsburgh 19, Buffalo 16 (OT) Nov. 28, 2010 Ralph Wilson Stadium (69,642)

ORCHARD PARK, N.Y. - K Shaun Suisham's 41-yard field goal with 2:14 left in overtime gave the Steelers the 19-16 victory against the Buffalo Bills at Ralph Wilson Stadium. The Steelers are now 8-3 on the year, including a 5-1 record on the road. The Bills fell to 2-9.

The Steelers wasted no time getting on the board, marching 78 yards on 13 plays on their opening drive. RB Rashard Mendenhall scored from one-yard out to put the Steelers up 7-0. Mendenhall finished the game with a career-high 36 carries for a season-high 151 yards and a touchdown.

Suisham connected on a 45-yard field goal early in the second quarter to put the Steelers ahead,10-0. With only three seconds left in the first half, Suisham connected from 46 yards to put the Steelers up 13-0 at halftime. Suisham finished the game a perfect 4-for-4 on field goals, all coming from at least 40-yards out.

The Bills responded late in the third guarter when QB Ryan Fitzpatrick found **RB Fred Jackson** for what appeared to be a short gain. However, Jackson broke through the secondary and into the end zone for 65-yard touchdown reception.

The Bills tied the game 13-13 with a pair of field goals from K Rian Lindell early in the fourth quarter. Lindell connected from 29 yards and then 32 yards only two minutes after to tie the game. The Steelers went ahead, 16-13, midway through the fourth quarter on Suisham's 48-yard field goal.

The Bills looked poised to take the lead with only three minutes left in the game. Fitzpatrick had the Bills at the Steelers' 12-yard line, but S Troy Polamalu picked off Fitzpatrick and it appeared that the Steelers could run out the clock. Costly penalties forced the Steelers to punt. The Bills then drove to the Steelers' 31-yard line and Lindell booted a 49-yard field goal to force overtime.

The Bills won the coin toss in overtime and elected to receive. Buffalo had a golden opportunity with its second possession in overtime, but a crucial dropped touchdown pass by WR Stevie Johnson forced the Bills to punt. The Steelers took over at their 20-yard line and marched it to the Buffalo 22-yard line where Suisham nailed the game-winning field goal.

GAME SUMMARY

STEELERS (8-3 Bills (2-9)			3) 7 0	6 0	0 7	3 9	3 0	19 16	
TEAM	Q	TIME	PLAY				DRIVE	SCORE	
PIT	1	7:06	Mendenhall 1 run (S	iuisham kicl	k)		13-78; 7:54	7-0	
PIT	2	14:45	Suisham 45 FG				14-51; 6:12	10-0	
PIT	2	0:03	Suisham 46 FG				8-54; 1:39	13-0	
BUF	3	3:45	Jackson 65 pass fro	m Fitzpatri	ck (Lindell I	kick)	4-80; 1:09	13-7	
BUF	4	13:32	Lindell 29 FG				11-69; 3:45	13-10	
BUF	4	11:25	Lindell 32 FG				4-9; 1:47	13-13	
PIT	4	6:19	Suisham 48 FG				9-50; 5:06	16-13	
BUF	4	0:02	Lindell 49 FG				6-23; 0:44	16-16	
PIT	OT	2:14	Suisham 41 FG				13-58; 7:06	19-16	

TEAM STATISTICS

	Steelers	Bills
1st Downs	28 (12-13-3)	19 (3-14-2)
3rd Downs	12-19 (63%)	4-13 (31%)
4th Downs	0-0 (0%)	1-1 (100%)
Total Net Ya	rds 426	329
Plays-Avg.	83-5.1	64-5.1
Rushing Yar	ds 206	74
Rush AttAv	'g. 45-4.6	17-4.4
Passing Yar	ds 220	255
AttCompIr	nt. 33-20-1	45-23-1
Sacks By	2-10	5-26
Punts-Avg.	5-41.2	5-36.4
Penalties	10-107	4-20
Fumbles-Los	st 1-1	3-1
Time of Poss	. 45:23	27:23

INDIVIDUAL STATISTICS

RUSHING: Pit. - Mendenhall 36-151, 1 TD; Redman 5-25; Roethlisberger 1-18; Moore 3-12. Buf. - Jackson 12-59; Ganther 3-11; Fitzpatrick 2-4.

PASSING: Pit. - Roethlisberger 33-20-0, 246. Buf. - Fitzpatrick 45-23-1, 265, 1 TD.

RECEIVING: Pit. - Ward 7-107; Miller 4-46; Moore 4-33; Wallace 3-33; Sanders 2-27. Buf. - St. Johnson 7-68; Nelson 6-58; Jackson 5-104, 1 TD; Jones 2-17; Ganther 2-9; Evans 1-9

Game #12 Pittsburgh 13, Baltimore 10 Dec. 5, 2010 M&T Bank Stadium (71,418)

BALTIMORE - QB Ben Roethlisberger's nine-yard touchdown pass to RB Isaac Redman with 2:51 left in the game sealed the 13-10 victory for the Pittsburgh Steelers against the Baltimore Ravens at M&T Bank Stadium. The Steelers improved to 9-3, first place in the AFC North. The Ravens fell to 8-4.

Both teams struggled moving the ball throughout most of the first quarter until the Ravens faced a third-and-15 from their own three-yard line. QB Joe Flacco then found WR Anguan Boldin for a 61-yard completion that set the Ravens up at the Steelers' 36-yard line. Flacco then connected with Boldin for a 14-yard touchdown pass, capping off a 10-play, 92yard drive to put the Ravens up 7-0. Flacco finished the game with 266 yards passing and one touchdown.

Neither team scored again before halftime and the Ravens took their 7-0 lead into the break. The Steelers finally got on the board early in the third quarter when K Shaun Suisham connected from 45 yards out that cut the lead 7-3.

The Ravens though struck on their next drive on K Billy Cundiff's 24yard field goal to put the Ravens up 10-3. Suisham's 19-yard field goal cut the Ravens' lead to 10-6 early in the fourth quarter. Suisham finished the game a perfect 2-for-2 on field goals and 1-for-1 on PATs.

The Steelers kept forcing the Ravens to punt but they were unable to capitalize until late in the game. On a second-and-five from Baltimore's 43-yard line S Troy Polamalu sacked Flacco and forced a fumble that was recovered by LB LaMarr Woodley. The Steelers took over at the Ravens' nine-yard line and, three plays later, Roethlisberger found Redman for the game-winning touchdown. Roethlisberger finished the game with 253 yards passing with one touchdown and one interception.

The Steelers defense had a very solid performance, posting four sacks, a forced fumble and a fumble recovery while holding the Ravens to only 269 yards of total offense (43 rushing, 226 passing). It was the third time this season the Steelers held their opponent to less than 50 rushing vards.

GAME SUMMARY

STEE Ravei		•	3)	0 7	0 0	3 3	10 0	13 10
TEAM	Q	TIME	PLAY				DRIVE	SCORE
BAL	1	1:59	Boldin 14 pas	s from I	Flacco (Cundiff	kick)	10-92; 7:10	0-7
PIT	3	10:54	Suisham 45 F	G			8-53; 4:06	3-7
BAL	3	7:13	Cundiff 24 FG	ì			13-60; 3:41	3-10
PIT	4	12:46	Suisham 19 F	G			16-79; 9:27	6-10
PIT	4	2:51	Redman 9 pa	ss from	Roethlisberger (Suisham kic	<) 3-9; 0:22	13-10

TEAM STATISTICS								
	Steelers	Ravens						
1st Downs	17 (1-14-2)	14 (2-9-3)						
3rd Downs	4-14 (29%)	4-13 (31%)						
4th Downs	1-1 (100%)	1-2 (50%)						
Total Net Yar	ds 288	269						
Plays-Avg.	65-4.4	57-4.7						
Rushing Yard	Is 54	43						
Rush AttAvg	j . 24-2.3	20-2.2						
Passing Yard	s 234	226						
AttCompIn	t. 38-22-1	33-17-0						
Sacks By	4-40	3-19						
Punts-Avg.	6-41.3	6-39.8						
Penalties	9-61	9-53						
Fumbles-Los	t 1-0	2-1						
Time of Poss.	34:08	25:52						

INDIVIDUAL STATISTICS

RUSHING: Pit. - Mendenhall 19-45; Redman 4-10; Roethlisberger 1-(-1). Bal. - Rice 9-32; Flacco 3-15; McGahee 7-7; Stallworth 1-(-11).

PASSING: Pit. - Roethlisberger 38-22-1, 253, 1 TD. Bal. - Flacco 33-17-0, 266, 1 TD.

RECEIVING: Pit. - Wallace 5-76; Sanders 3-49. Johnson 3-37. Brown 3-26. Mendenhall 3-18; Redman 2-23, 1 TD; Ward 1-13; Miller 1-9; Moore 1-2. Bal. - Boldin 5-118, 1 TD; Houshmandzadeh 4-20; Dickson 3-21; Mason 2-22; Rice 2-18; Stallworth 1-67.

Game #13 Pittsburgh 23, Cincinnati 7 Dec. 12, 2010 Heinz Field (57,501)

PITTSBURGH — Behind a strong defensive performance, including two interceptions returned for touchdowns, the Steelers beat the Cincinnati Bengals 23-7 at Heinz Field. The Steelers improved to 10-3 on the season and remained in first place in the AFC North, while the Bengals fell to 2-10.

Cincinnati jumped out to an early 7-0 lead on their first drive of the game when QB Carson Palmer found OT Andrew Whitworth for a one-yard touchdown pass. The Bengals would not score another point as the Steelers' defense took over the game.

The Steelers tied the game 7-7 when **S Troy Polamalu** picked off Palmer's pass and returned it 45 yards for a touchdown late in the first half. It was Polamalu's second career interception return for a touchdown. **K Shaun Suisham** added a 23-yard field goal with 21 seconds left in the first half and the Steelers took a 10-7 lead into halftime.

Suisham added a 35-yard field goal on the Steelers' opening drive of the second half to make it 13-7. And on the Bengals' ensuing drive, **LB LaMarr Woodley** intercepted a Palmer pass and returned it 14 yards for a touchdown. It was Woodley's second interception of the season and his first career interception return for a touchdown. It also marked the first time the Steelers had two interception returns for a touchdown in a game since November 22, 1998.

Suisham connected from 41 yards late in the fourth quarter to put the Steelers up 23-7. The Bengals looked as if they were going to cut into the Steelers' lead on a first-and-10 from the Pittsburgh 16-yard line, but Polamalu picked off Palmer again to seal the victory. It was Polamalu's team-leading sixth interception of the season.

The Steelers had 354 yards of total offense (231 passing, 123 rushing). **QB Ben Roethlisberger** finished the game 21-of-33 for 258 yards and **RB Rashard Mendenhall** had a game-high 66 yards rushing.

The Steelers defense stole the show with three sacks, three interceptions and by holding the Bengals to only 190 yards of total offense.

GAME SUMMARY

		(2-11 RS (10		0 10	0 3	0 10	7 23
TEAM	Q	TIME	PLAY			DRIVE	SCORE
CIN	1	9:58	Whitworth 1 pass fro	om Palmer (Stits	er kick)	8-69; 5:02	0-7
PIT	2	4:37	Polamalu 45 interce	ption return (Sui	sham kick)	—;—	7-7
PIT	2	0:21	Suisham 23 FG			13-75; 2:00	10-7
PIT	3	8:34	Suisham 35 FG			10-54; 6:26	13-7
PIT	4	12:21	Woodley 14 intercer	otion return (Suis	sham kick)	—;—	20-7
PIT	4	5:34	Suisham 41 FG			7-45; 4:16	23-7

Game #14 New York Jets 22, Pittsburgh 17 Dec. 19, 2010 Heinz Field (62,568)

PITTSBURGH — The Steelers could not score a touchdown on a thirdand-goal from the 10-yard line on the final play of the game and lost to the New York Jets, 22-17, at Heinz Field. Though the loss put the Steelers at 10-4, the team still clinched a playoff spot.

The Jets wasted no time scoring as WR Brad Smith took the opening kickoff 97 yards for a touchdown to give them the 7-0 lead. The Steelers tied the game midway through the second quarter as **QB Ben Roethlisberger** tossed a nine-yard touchdown to **TE Matt Spaeth** to cap a 16-play, 96-yard drive, the longest drive allowed by the Jets this season. It was Spaeth's first touchdown this season.

K Nick Folk put the Jets up 10-7 late in the first half with his 25-yard field goal. The Steelers tied the game, 10-10, with 33 seconds left in the half on **K Shaun Suisham's** 42-yard field goal. It was Suisham's 15th straight field goal made between 40-49 yards.

On the first drive of the second half, **RB Rashard Mendenhall** finished the drive with a two-yard rushing touchdown to give the Steelers their first lead of the game, 17-10. It was Mendenhall's team-leading 10th touchdown of the season. He finished with a game-high 99 yards rushing on 17 carries and one touchdown.

The Jets responded on their ensuing drive as QB Mark Sanchez scored on a seven-yard run with 5:14 left in the third quarter. Folk added a 34yard field goal in the fourth quarter to put the Jets up 20-17.

The Steelers took over from their own two-yard line with 2:38 remaining in game, but on the first play DE Jason Taylor tackled **RB Mewelde Moore** in the end zone for a safety. After forcing the Jets to punt the Steelers still had time to win the game. The Steelers had two chances in the final 10 seconds to score, but two incomplete passes gave the Jets the victory.

The Steelers finished with 378 yards of total offense (146 rushing, 232 passing) to the Jets' 276 (106 rushing, 170 passing). The Steelers also had 25 first downs to New York's 17.

GAME SUMMARY

Jets (10-4) STEELERS (10-4)			-	7 3	7	5	22
STEE	LE	RS (10	-4) (0 10	7	0	17
TEAM	Q	TIME	PLAY			DRIVE	SCORE
NYJ	1	14:48	Smith 97 kicko	ff return (Folk kicl	<)	—;—	0-7
PIT	2	7:29	Spaeth 9 pass	from Roethlisberg	er (Suisham kick)	16-96; 8:12	7-7
NYJ	2	2:48	Folk 25 FG			9-56; 4:41	7-10
PIT	2	0:33	Suisham 42 FC	3		10-53; 2:15	10-10
PIT	3	9:03	Mendenhall 2 r	un (Suisham kick))	9-74; 5:57	17-10
NYJ	3	5:14	Sanchez 7 run	(Folk kick)		8-66; 3:49	17-17
NYJ	4	10:07	Folk 34 FG			13-50; 6:47	17-20
NYJ	4	2:38	Safety (Moore	tackled in end zon	ie)	_;_	17-22

TLAWSTATISTICS								
	Bengals	Steelers						
1st Downs 1	4 (2-10-2)	18 (7-11-0)						
3rd Downs	2-8 (25%)	7-15 (47%)						
4th Downs 1	-1 (100%)	0-0 (0%)						
Total Net Yards	i 190	354						
Plays-Avg.	49-3.9	64-5.5						
Rushing Yards	34	123						
Rush AttAvg.	14-2.4	27-4.6						
Passing Yards	156	231						
AttCompInt.	32-20-3	33-21-0						
Sacks By	4-27	3-22						
Punts-Avg.	5-43.4	5-35.2						
Penalties	4-25	9-89						
Fumbles-Lost	0-0	1-0						
Time of Poss.	25:29	34:31						

TEAM STATISTICS

INDIVIDUAL STATISTICS

RUSHING: Cin. – Benson 8-19; Scott 4-15; Palmer 2-0. Pit. – Mendenhall 18-66; Roethlisberger 3-23; Moore 4-18; Wallace 1-12; Redman 1-4.

PASSING: Cin. – Palmer 32-20-3, 178, 1 TD. **Pit.** – Roethlisberger 33-21-0, 258.

RECEIVING: Cin. – Ochocinco 6-71; Kelly 4-15; Shipley 3-26; Benson 3-26; Leonard 2-17; Owens 1-22; Whitworth 1-1, 1 TD. Pit. – Ward 8-115; Wallace 5-78; Brown 3-27; Randle El 2-19; Mendenhall 1-9; Redman 1-6; Spaeth 1-4.

TEAM STATISTICS									
	Jets	Steelers							
1st Downs	17 (8-8-1)	25 (10-14-1)							
3rd Downs 6	-13 (46%)	11-17 (65%)							
4th Downs 1	-1 (100%)	0-0 (0%)							
Total Net Yards	276	378							
Plays-Avg.	57-4.8	72-5.3							
Rushing Yards	106	146							
Rush AttAvg.	27-3.9	25-5.9							
Passing Yards	170	232							
AttCompInt.	29-19-0	44-23-0							
Sacks By	3-32	1-0							
Punts-Avg.	4-36.8	4-38.0							
Penalties	3-19	3-35							
Fumbles-Lost	0-0	2-0							
Time of Poss.	28:42	31:18							

INDIVIDUAL STATISTICS

RUSHING: N.Y. – Tomlinson 11-49; Greene 12-40; Sanchez 3-15, 1 TD; Smith 1-2. **Pit.** – Mendenhall 17-99, 1 TD; Roethlisberger 2-25; Wallace 1-8; Moore 4-7; Redman 1-7.

PASSING: N.Y. – Sanchez 29-19-0, 170. Pit. – Roethlisberger 44-23-0, 264, 1 TD.

RECEIVING: N.Y. – Edwards 8-100; Holmes 6-40; Keller 3-19; Tomlinson 1-6; Greene 1-5. Pit. – Wallace 7-102; Sanders 7-78; Spaeth 3-27, 1 TD; Ward 2-34; Brown 2-15; Randle El 1-8; Moore 1-0.

Game #15 Pittsburgh 27, Carolina 3 Dec. 23, 2010 Heinz Field (61,748)

PITTSBURGH — The Pittsburgh Steelers moved one step closer to winning the AFC North with a dominating 27-3 victory over the Carolina Panthers at Heinz Field. The Steelers improved to 11-4 on the season while the Panthers fell to 2-13.

The Steelers jumped out to an early 3-0 lead on their first drive of the game as **K Shaun Suisham** connected on a 26-yard field goal with 3:47 left in the first quarter. The Steelers added to that lead early in the second quarter when **QB Ben Roethlisberger** found **WR Mike Wallace** for a 43-yard touchdown strike.

It was Wallace's team-leading ninth touchdown of the season and it marked the seventh time in team history that the duo has combined for a touchdown of at least 40 yards, tying the team record with Bubby Brister and Louis Lipps. Wallace finished the game with 104 yards receiving with one touchdown, his sixth 100-yard receiving game of the season, tying him for second-most in team history with Yancey Thigpen (1997).

The Steelers took a 17-0 lead with 1:54 remaining in the first half as **RB Rashard Mendenhall** scored on a one-yard touchdown run, his teamleading 11th rushing touchdown of the season. His 11 rushing touchdowns are tied for the fourth-most in team history for a single season.

Suisham added a 29-yard field goal with 39 seconds left in the first half to put the Steelers up 20-0 at halftime. Roethlisberger gave the Steelers their final score in the third quarter as he rushed for a one-yard touchdown, his second of the season and 14th of his career. Roethlisberger finished the game 22-of-32 for 320 yards with one touchdown pass, one rushing touchdown and no interceptions.

K John Kasay's 27-yard field goal midway through the fourth quarter prevented the shutout and made it 27-3, the eventual final score. The three points though were the lowest the Steelers had allowed all season. The Steelers finished with 408 yards of total offense (115 rushing, 293 passing) while the defense held the Panthers to a season-low 119 yards (74 rushing, 45 passing), had four sacks and forced two turnovers.

GAME SUMMARY

Panth STEE		s (2-1 RS (11		0 3	0 17	0 7	3 0	3 27
TEAM	Q	TIME	PLAY				DRIVE	SCORE
PIT	1	3:47	Suisham 26	5 FG			8-72; 4:09	3-0
PIT	2	10:16	Wallace 43	oass from	n Roethlisberger (Suisham kick)	3-58; 1:29	10-0
PIT	2	1:54	Mendenhal	l 1 run (S	uisham kick)		8-72; 4:42	17-0
PIT	2	0:39	Suisham 29	9 FG			6-43; 0:47	20-0
PIT	3	5:05	Roethlisber	ger (Suis	sham kick)		7-35; 3:43	27-0

TEAM STATISTICS							
	Panthers	Steelers					
1st Downs	7 (4-3-0)	22 (6-14-2)					
3rd Downs 3-	13 (23%)	4-12 (33%)					
4th Downs	0-1 (0%)	0-1 (0%)					
Total Net Yards	119	408					
Plays-Avg.	49-2.4	68-6.0					
Rushing Yards	74	115					
Rush AttAvg.	22-3.4	33-3.5					
Passing Yards	45	293					
AttCompInt.	23-10-1	32-22-0					
Sacks By	3-27	4-27					
Punts-Avg.	8-34.0	3-45.3					
Penalties	6-62	4-40					
Fumbles-Lost	1-1	2-2					
Time of Poss.	24:36	35:24					

CAR

4 8:29

Kasay 27 FG

INDIVIDUAL STATISTICS

6-14; 2:46

27-3

RUSHING: Car. – Stewart 18-71; Goodson 4-3. Pit. – Mendenhall 18-65, 1 TD; Redman 4-43; Moore 4-5; Roethlisberger 7-2, 1 TD.

PASSING: Car. – Clausen 23-10-1, 72. Pit. – Roethlisberger 32-22-0, 320, 1 TD.

RECEIVING: Car. – Smith 3-17; Goodson 2-23; King 2-15; Stewart 1-9; Gettis 1-5; Rosario 1-3. Pit. – Miller 5-73; Wallace 4-104, 1 TD; Sanders 4-54; Ward 3-38; Brown 2-20; Mendenhall 2-18; Moore 1-11; Redman 1-2.

Game #16 Pittsburgh 41, Cleveland 9 Jan. 2, 2011 Cleveland Browns Stadium (68,303)

CLEVELAND — The Steelers finished the regular season with a 12-4 record and captured the AFC North Division title with a 41-9 win over the Cleveland Browns. The Steelers have an NFL-best 20 division titles since 1970.

S Troy Polamalu returned to the starting lineup after missing two games and picked off QB Colt McCoy on the Browns' opening drive. On the Steelers' first offensive play of the game, **QB Ben Roethlisberger** found **WR Mike Wallace** streaking down the field for a 56-yard score. It marked Wallace's career-best 10th receiving touchdown of the season and the eighth time Roethlisberger and Wallace have connected for a touchdown of at least 40 yards, the most in team history.

RB Rashard Mendenhall increased the Steelers' lead 14-0 with a one-yard rushing touchdown midway through the first quarter. The Browns though trimmed the lead to 14-3 on K Phil Dawson's 19-yard field goal early in the second quarter.

However on the Steelers' ensuing drive, Mendenhall scored on another one-yard rushing touchdown, his team-leading 13th of the season.

S Ryan Clark added to Cleveland's frustrations with an interception of his own that set up Roethlisberger's four-yard touchdown pass to **TE Heath Miller**. It was Miller's second receiving touchdown of the season. Prior to halftime, **K Shaun Suisham** put the Steelers up 31-3 at the break with a 41-yard field goal.

The Steelers increased their lead 38-3 midway through the third quarter when **WR Antwaan Randle EI** found **WR Hines Ward** for a three-yard touchdown pass. It was Randle EI's second touchdown pass of the season. It was Ward's fifth receiving touchdown of the season and 83rd of his career.

Suisham added a 24-yard field goal early in the fourth quarter to increase the lead to 41-3 before McCoy closed the scoring with a 20-yard touchdown pass to WR Brian Robiskie to cut the lead to 41-9.

For the second consecutive game, the Steelers' offense finished with more than 400 total yards (100 rushing, 318 passing). The Steelers' defense had four sacks and had three interceptions. The 21 interceptions on the season are the most by the team since 1996 when they had 23.

GAME SUMMARY

STEE Brow				17 3	7 0	3 6	41 9
TEAM	Q	TIME	PLAY			DRIVE	SCORE
PIT	1	14:17	Wallace 56 pass from Roet	hlisberger	(Suisham kick)	1-56; 0:08	7-0
PIT	1	6:57	Mendenhall 1 run (Suisha	am kick)		10-71; 4:38	14-0
CLE	2	14:43	Dawson 19 FG			15-80; 7:14	14-3
PIT	2	7:51	Mendenhall 1 run (Suisha	am kick)		11-74;6:52	21-3
PIT	2	4:53	Miller 4 pass from Roethli	sberger (Suisham kick)	3-24; 1:35	28-3
PIT	2	1:30	Suisham 41 FG			7-53; 1:03	31-3
PIT	3	7:18	Ward 3 pass from Randle	e El (Suish	nam kick)	13-77; 7:42	38-3
PIT	4	12:32	Suisham 24 FG			10-52; 4:56	41-3
CLE	4	6:33	Robiskie 20 pass from Mo	Coy (2-p	t. attempt failed)	12-88; 5:59	41-9

TEAM STATISTICS

	Steelers	Browns
1st Downs 2	4 (6-17-1)	17 (6-10-1)
3rd Downs 8	-13 (62%)	6-17 (35%)
4th Downs 1	-1 (100%)	3-3 (100%)
Total Net Yards	418	225
Plays-Avg.	62-6.7	64-3.5
Rushing Yards	100	43
Rush AttAvg.	30-3.3	17-2.5
Passing Yards	318	182
AttCompInt.	30-21-0	43-21-3
Sacks By	4-28	2-7
Punts-Avg.	2-56.0	3-43.7
Penalties	3-25	6-46
Fumbles-Lost	0-0	2-0
Time of Poss.	33:14	26:46

INDIVIDUAL STATISTICS

RUSHING: Pit. – Mendenhall 14-36, 2 TDs; Dwyer 9-28; Roethlisberger 4-24; Redman 3-12. **Cle.** – McCoy 4-19; Bell 5-14; Hillis 6-13; Cribbs 1-0; Massaquoi 1-(-3).

PASSING: Pit. – Roethlisberger 22-15-0, 280, 2 TDs; Leftwich 7-5-0, 42; Randle El 1-1-0, 3, TD. Cle. – McCoy 41-20-3 209, 1 TD; Wallace 1-1-0, 1; Cribbs 1-0-0, 0.

RECEIVING: Pit. – Ward 5-45, 1 TD; Miller 4-55, 1 TD; Brown 4-52; Wallace 3-105, 1 TD; Randle El 2-21; Mendenhall 1-24; Sanders 1-16; Redman 1-7. Cle. – Watson 7-67; Bell 4-14; Massaquoi 3-50; Cribbs 3-37; Robiskie 2-35, 1 TD; Stuckey 1-4; Hillis 1-3.

AFC Divisional Playoff Game Pittsburgh 31, Baltimore 24 Jan. 15, 2011 Heinz Field (64,879)

PITTSBURGH — Down 14 points at halftime, the Steelers rallied to score 24 second-half points to beat the Baltimore Ravens in the AFC Divisional Playoff Game. With the victory, Pittsburgh improved to 3-0 all-time against the Ravens in the postseason. The Steelers advanced to their 15th AFC Championship game since 1970 and for the fifth time since 2001.

The Steelers got off to a hot start as **RB Rashard Mendenhall** scored from one-yard out on the Steelers' first drive of the game. It was Mendenhall's first career postseason rushing touchdown. The Ravens responded with a 10-play drive that was capped off with a 14-yard touchdown run by RB Ray Rice.

The Ravens went up 14-7 when DE Cory Redding returned **QB Ben Roethlisberger's** fumble 13 yards for a touchdown. And following another Steelers' turnover, QB Joe Flacco found TE Todd Heap for a fouryard touchdown and a 21-7 Ravens' lead at halftime.

Early in the third quarter the Steelers defense took over the game, forcing turnovers on three consecutive Ravens' possessions. After a fumble by Rice, Roethlisberger found **TE Heath Miller** for a nine-yard score to cut the lead 21-14. **S Ryan Clark** then posted his first career postseason interception, picking off Flacco to set the Steelers up in Ravens' territory. Roethlisberger then found **WR Hines Ward** for an eight-yard touchdown and the game was tied 21-21. Roethlisberger finished the game with 226 yards passing with two touchdowns and no interceptions.

Another Ravens fumble led to **K Shaun Suisham's** 35-yard field goal, which gave the Steelers a 24-21 lead. But the Ravens tied the game on K Billy Cundiff's 24-yard field goal late in the fourth quarter. The Steelers took over with less than four minutes left in the game, and they faced a third-and-19 from their own 38-yard line. Roethlisberger found rookie **WR Antonio Brown** streaking down the sideline for a 58-yard completion to set up Mendenhall's game-winning one-yard touchdown run, his second of the game.

The Steelers defense limited the Ravens to just 126 yards, the secondlowest total in team postseason history. The defense had five sacks, including three by **LB James Harrison**, forced three turnovers and held the Ravens to just 28 yards in the second half.

GAME SUMMARY

Raver STEE		• •		4 7 7 0	0 14		3 10	24 31
TEAM	Q	TIME	PLAY				DRIVE	SCORE
PIT	1	6:18	Mendenhall 1 r	un (Suisham kic	k)		10-80; 6:04	7-0
BAL	1	1:20	Rice 14 run (Cu	undiff kick)			10-69: 4:58	7-7
BAL	1	0:53	Redding 13 fun	nble return (Cuno	liff kick)		—;—	7-14
BAL	2	5:43	Heap 4 pass fro	om Flacco (Cuno	diff kick)		6-16; 3:02	7-21
PIT	3	9:11	Miller 9 pass fro	om Roethlisberg	er (Suisham kid	ck)	2-23; 0:53	14-21
PIT	3	1:21	Ward 8 pass fro	om Roethlisberge	er (Suisham kic	:k)	4-25; 2:17	21-21
PIT	4	12:15	Suisham 35 FC	3			8-6; 3:49	24-21
BAL	4	3:54	Cundiff 24 FG				5-23; 2:01	24-24
PIT	4	1:33	Mendenhall 2 r	un (Suisham kic	k)		11-65; 2:21	31-24

TEAM STATISTICS

	Ravens	Steelers
1st Downs	12 (2-8-2)	21 (7-11-3)
3rd Downs	5-12 (42%)	7-14 (50%)
4th Downs	0-1 (0%)	1-1 (100%)
Total Net Yard	s 126	263
Plays-Avg.	53-2.4	69-3.8
Rushing Yards	35	71
Rush AttAvg.	18-1.9	31-2.3
Passing Yards	91	192
AttCompInt.	30-16-1	32-19-0
Sacks By	6-34	5-34
Punts-Avg.	4-53.8	4-48.5
Penalties	6-74	9-93
Fumbles-Lost	2-2	2-2
Time of Poss.	25:32	34:28

INDIVIDUAL STATISTICS

RUSHING: Bal. – Rice 12-32, 1 TD; McGahee 4-4; Flacco 2-(-1). Pit. – Mendenhall 20-46, 2 TDs; Moore 2-12; Roethlisberger 6-11; Redman 1-4; Wallce 2-(-2).

PASSING: Bal. – Flacco 30-16-1, 125, 1 TD. Pit. – Roethlisberger 32-19-0, 226, 2 TDs.

RECEIVING: Bal. – Rice 7-32; Heap 3-43, 1 TD; Houshmandzadeh 3-38; McGahee 2-14; Boldin 1-(-2). Pit. – Miller 5-39, 1 TD; Sanders 4-54; Brown 3-75; Ward 3-25, 1 TD; Wallace 3-20; Mendenhall 1-13.

AFC Championship Game Pittsburgh 24, New York Jets 19 Jan. 23, 2011 Heinz Field (66,662)

PITTSBURGH — The Pittsburgh Steelers advanced to their eighth Super Bowl with a 24-19 victory over the New York Jets in the AFC Championship at Heinz Field. The eight trips to the Super Bowl are tied for the most in NFL history with the Dallas Cowboys, and the Steelers' eight wins in an AFC Championship Game are the most in conference history.

The Steelers grabbed a 7-0 lead on the opening drive of the game as **RB Rashard Mendenhall** capped off the 15-play drive with a one-yard rushing touchdown. Mendenhall finished with a game-high 121 yards rushing, which is the sixth-most in team postseason history.

K Shaun Suisham added to the Steelers' lead with his 20-yard field goal in the second quarter to make it 10-0, and with two minutes left in the half, **QB Ben Roethlisberger** scored on a two-yard touchdown run to give the Steelers a 17-0 lead. It was Roethlisberger's third career postseason rushing touchdown.

On the Jets' ensuing drive, **CB Ike Taylor** posted a sack and forced fumble, both career firsts in the postseason, and **CB William Gay** returned the fumble 19 yards to make it 24-0. It was Gay's first career postseason touchdown and the first defensive touchdown for Pittsburgh in the postseason since **LB James Harrison's** 100-yard interception return for touchdown in Super Bowl XLIII.

The Jets got on the board just prior to halftime when K Nick Folk connected from 42 yards out to trim the lead to 24-3. And on the Jets' first drive of the second half, QB Mark Sanchez found WR Santonio Holmes for a 45-yard touchdown pass to cut the lead to 24-10. Following a goalline stand by the Steelers' defense, Roethlisberger fumbled the first snap and was tackled in the endzone for a safety.

On the Jets' next drive, Sanchez found **WR Jericho Cotchery** for a four-yard touchdown to make it 24-19 with three minutes left in the game. The Steelers converted on two key third-downs on their ensuing drive, including the game-winning first down reception by **WR Antonio Brown** to seal their second AFC Championship in the last three seasons.

Pittsburgh improved to 5-1 in the postseason under **Head Coach Mike Tomlin** with the victory. Tomlin joined Hall of Famer Joe Gibbs as the only head coaches to reach two Super Bowls in their first four seasons as a head coach.

GAME SUMMARY

Jets (STEE				0 7	3 17		7 0	9 0	19 24
TEAM	Q	TIME	PLAY					DRIVE	SCORE
PIT	1	5:54	Mendenhall 1	run (Su	isham kick)			15-66; 9:06	7-0
PIT	2	6:51	Suisham 20 F	G				8-60; 3:41	10-0
PIT	2	2:00	Roethlisberge	r 2 run (Suisham kick)			7-66; 3:57	17-0
PIT	2	1:13	Gay 19 fumble	e return	(Suisham kick)		—;—	24-0
NYJ	2	0:09	Folk 42 FG					7-44; 1:04	24-3
NYJ	3	12:13	Holmes 45 pa	ss from	Sanchez (Foll	< kick)		5-90; 2:47	24-10
NYJ	4	7:38	Safety (Roeth	lisberge	r tackled in en	d zone)		—;—	24-12
NYJ	4	3:06	Cotchery 4 pa	ss from	Sanchez (Fol	k kick)		10-58; 4:32	24-19

TEAM STATISTICS

	Jets	Steelers
1st Downs	17 (2-12-3)	23 (10-9-4)
3rd Downs	5-14 (36%)	6-11 (55%)
4th Downs	2-3 (67%)	0-1 (0%)
Total Net Yar	ds 289	287
Plays-Avg.	57-5.1	64-4.5
Rushing Yard	ls 70	166
Rush AttAvg	j. 22-3.2	43-3.9
Passing Yard	s 219	121
AttCompIn	t. 33-20-0	19-10-2
Sacks By	2-12	2-14
Punts-Avg.	4-36.5	1-38.0
Penalties	6-50	4-25
Fumbles-Los	t 2-1	3-0
Time of Poss.	25:19	34:41

INDIVIDUAL STATISTICS

RUSHING: N.Y. – Greene 9-52; Tomlinson 9-16; Sanchez 3-6; Cotchery 1-(-4). Pit. – Mendenhall 27-121, 1 TD; Redman 4-27; Roethlisberger 11-21, 1 TD; Moore 1-(-3).

PASSING: N.Y. – Sanchez 33-20-0, 233, 2 TDs. Pit. – Roethlisberger 19-10-2, 133.

RECEIVING: N.Y. – Keller 8-64; Cotchery 5-33, 1 TD; Edwards 3-50; Holmes 2-61, 1 TD; Smith 2-25. Pit. – Miller 2-38; Mendenhall 2-32; Ward 2-14; Sanders 1-20; Brown 1-14; Moore 1-9; Wallace 1-6.

Super Bowl XLV Green Bay 31, Pittsburgh 25 Feb. 6, 2011 Cowboys Stadium (103,219)

ARLINGTON, Texas — The Steelers could not overcome an early 18point deficit and fell short in their quest for their seventh Super Bowl victory, losing to the Green Bay Packers 31-25 in Super Bowl XLV.

The Packers struck first when QB Aaron Rodgers found WR Jordy Nelson for a 29-yard touchdown pass late in the first quarter to give Green Bay the 7-0 lead. Only 24 seconds later, Steelers' **QB Ben Roethlisberger** was picked off by S Nick Collins, who returned it 37 yards for a touchdown to give the Packers a 14-0 lead at the end of the first quarter.

The Steelers scored early in the second quarter when **K Shaun Suisham** connected from 33 yards to cut the Packers' lead to 14-3. On the Steelers' next possession, Roethlisberger was picked off again, and the Packers' ensuing drive, Rodgers found WR Greg Jennings for a 21yard touchdown to put Green Bay ahead 21-3.

The Steelers would cut the lead to 21-10 when **WR Hines Ward** caught an eight-yard touchdown pass from Roethlisberger late in the first half. Ward finished the game with seven catches for 78 yards and one touchdown.

Pittsburgh cut the lead to 21-17 in the third quarter when **RB Rashard Mendenhall** scored from eight yards. Mendenhall finished with a gamehigh 63 yards rushing and one touchdown.

The Steelers' defense forced the Packers to punt on every third-quarter possession, and the offense looked to take the lead. However, on the first play of the fourth quarter, Mendenhall fumbled and Green Bay recovered. The Packers marched down the field and Rodgers found Jennings again, this time for an eight-yard score, increasing their lead to 28-17. Rodgers finished the game with 304 yards passing with three touchdowns and no interceptions.

With 7:34 left in the fourth quarter, Roethlisberger found **WR Mike Wallace** for a 25-yard touchdown pass, and with a two-point conversion, the Steelers were only down 28-25.

On the Packers' next drive, K Mason Crosby connected from 23 yards out to give Green Bay a six-point lead. The Steelers still had time, taking over with two minutes left in the game, but they failed to convert a fourthand-five from their own 33-yard line, allowing Green Bay to run out the clock.

GAME SUMMARY

STEE Packe		•	,	10 7	7 0	8 10	25 31
TEAM	Q	TIME	PLAY			DRIVE	SCORE
GB	1	3:44	Nelson 29 pass from	Rodgers (Cros	by kick)	9-80; 4:33	0-7
GB	1	3:20	Collins 37 interception	on return (Crosb	y kick)	_;_	0-14
PIT	2	11:08	Suisham 33 FG			13-49; 7:12	3-14
GB	2	2:24	Jennings 21 pass fro	om Rodgers (Cro	osby kick)	4-53; 2:04	3-21
PIT	2	0:39	Ward 8 pass from Ro	pethlisberger (Si	uisham kick)	7-77; 1:45	10-21
PIT	3	10:19	Mendenhall 8 run (S	uisham kick)		5-50; 2:20	17-21
GB	4	11:57	Jennings 8 pass fror	n Rodgers (Cros	sby kick)	8-55; 2:53	17-28
PIT	4	7:34	Wallace 25 pass from	Roethlisberger	(Suisham kick)	7-66; 4:23	25-28
GB	4	2:07	Crosby 23 FG	-		10-70; 5:27	25-31

TEAM STATISTICS

	Steelers	Packers
1st Downs	19 (8-11-0)	15 (4-11-0)
3rd Downs	7-13 (54%)	6-13 (46%)
4th Downs	0-1 (0%)	0-0 (0%)
Total Net Yard	ls 387	338
Plays-Avg.	64-6.0	55-6.1
Rushing Yards	s 126	50
Rush AttAvg	. 23-5.5	13-3.8
Passing Yards	5 261	288
AttCompInt.	40-25-2	39-24-0
Sacks By	3-16	1-2
Punts-Avg.	3-51.0	6-40.5
Penalties	6-55	7-67
Fumbles-Lost	1-1	1-0
Time of Poss.	33:25	26:35

INDIVIDUAL STATISTICS

RUSHING: Pit. – Mendenhall 14-63, 1 TD; Roethlisberger 4-31; Redman 2-19; Moore 3-13. G.B. – Starks 11-52; Rodgers 2-(-1).

PASSING: Pit. – Roethlisberger 40-25-2, 263, 2 TDs. **G.B.** – Rodgers 39-24-0, 304, 3 TDs.

RECEIVING: Pit. – Wallace 9-89, 1 TD; Ward 7-78, 1 TD; Randle El 2-50; Sanders 2-17; Miller 2-12; Spaeth 1-9; Mendenhall 1-7; Brown 1-1. G.B. – Nelson 9-140, 1 TD; Jones 5-50; Jennings 4-64, 2 TDs; Driver 2-28; Jackson 1-14; Quarless 1-5; Hall 1-2; Crabtree 101.



Steelers 2010 Attendance

Steelers Home Attendance

The Steelers drew 504,669 fans to their eight home games during the 2010 season, averaging 63,084 per home game.

Pittsburgh had a season-high 65,168 fans in Week 6 versus Cleveland, the fifth-highest attendance total in Heinz Field history (including postseason).

The Steelers have sold out 301 straight regular-season games at home, dating to Nov. 5, 1972 versus Cincinnati.

Below are the Steelers' all-time home attendance figures since 1970:

Year	Games	Total Attendance	Avg.
1970	7		45,528
1971	7		46,259
1972	7		48,650
1973	8		47,169
1974	7		
1976	7		47,231
1977			
1980	8		
1981	8		
1982*	4		
1984			
1985			
1987**	7		50 586
1988	8		49 506
1989	8		47 937
1990	8		54 346
1991	8		50 867
1992	8		53 410
1993	8		55 116
1994	8		57 659
1995	8		56 989
1996	8		58 368
1997	8		57 817
1999	8		52 077
2000	8		55 053
2000	8		62 399
2001	8		61 28/
		504,669	
	0		

* Played four home games due to players' strike.

** Played seven home games due to players' strike.

*** Inaugural season at Heinz Field.

+ Team Record

Breakdown Of 2010 Attendance

The Steelers drew an average of 63,084 fans to each home game in 2010. It marked the 17th time in the last 18 seasons that the Steelers have averaged more than 55,000 fans at each home game.

The Steelers continued to be one of the most popular road teams in 2010. Pittsburgh drew 545,046 fans on the road, an average of 68,131 fans per game.

The team road record was set in 2003, when the Steelers drew a total of 574,929 fans, an average of 71,866.

Steelers 2010 Regular-Season Attendance Numbers

	<u>Home</u>		<u>Road</u>	
1.	Atlanta	(63,609)	Tennessee	(69,143)
2.	Baltimore	(64,729)	Tampa Bay	(61,036)
3.	Cleveland	(65,168)	Miami	(69,867)
4.	New England		New Orleans	(70,011)
5.	Oakland	(64,987)	Cincinnati	(65,626)
6.	Cincinnati	(57,501)	Buffalo	(69,642)
7.	N.Y. Jets	(62,568)	Baltimore	(71,418)
8.	Carolina	(61,748)	Cleveland	(68,303)

Top 10 Home Crowds In Steelers History

The Steelers posted three of their top 10 single-season attendance marks during the 2010 regular season and playoffs.

The Steelers set the single-game home attendance record (66,662) in the AFC Championship Game against the New York Jets.

The Steelers overall attendance record at Three Rivers Stadium was 61,545 during the 1994 AFC Championship Game (Jan. 15, 1995) versus the San Diego Chargers. Pittsburgh's top regular-season attendance figure at Three Rivers was 60,808 on Dec. 18, 1994, versus the Cleveland Browns.

	Date	Opponent	Attendance
1.	Jan. 23, 2011	New York Jets*	66,662
2.	Oct. 25, 2009	Minnesota	65,597
3.	Jan. 18, 2009	Baltimore*	65,350
4.	Nov. 15, 2009	Cincinnati	65,392
5.	Jan. 23, 2005	New England*	65,242
6.	Oct. 17, 2010	Cleveland	65,168
7.	Sept. 10, 2009	Tennessee	65,110
8.	Oct. 26, 2008	N.Y. Giants	64,991
9.	Nov. 21, 2010	Oakland	64,987
10.	Nov. 7, 2004	Philadelphia	64,975

Bold indicates 2010 season

* Playoff Game

AFC CENTRAL/NORTH DIVISION PLAYOFF RACES WEEK-BY-WEEK (1980-2010)

	<u>AF</u>	C CENTR/	AL DIVI:	<u>Sion</u>	14	5-2	3-4	1-6	4-3	12	5-7	6-6	5-7	6-6	10	8-2	6-4	7-3	2-8
		10	00		15	6-2 7-2	4-4 4 E	1-7	5-3	13	6-7	7-6	5-8 5-0	6-7	11	8-3	6-5	7-4	2-9
	CIN	<u>198</u> CLE*		DIT	16	7-2	4-5	1-8	6-3	14	7-7	7-7	5-9 5-10	6-8	12	9-3	7-5	8-4 9-4	2-10
Wk	CIN			PIT			10	02		15	7-8 7-9	8-7	5-10 5-11	7-8	13	10-3	8-5 0 F		3-10
1	0-1	0-1	0-1	1-0	ML	CIN		<u>83</u>	DIT*	16	7-9	8-8	5-11	7-9	14	11-3	9-5	9-5 10 F	4-10 4 11
2 3	0-2	0-2	1-1 2 1	2-0	Wk 1	CIN 0-1	CLE	HOU	PIT*			10	04		15	11-4 12.4	9-6 10.6	10-5	4-11 5 11
	1-2	1-2 2-2	2-1 3-1	2-1	· ·		0-1	0-1	0-1	10/12	CIN		<u>86</u>	DIT	16	12-4	10-6	10-6	5-11
4	1-3	2-2		3-1	2	0-2	1-1 2-1	0-2	1-1 2 1	Wk		CLE* 0-1	HOU	PIT			10	00	
5	1-4	2-3	3-2	4-1	3	0-3	2-1	0-3	2-1	1	0-1		1-0	0-1	\M/L	CIN	<u>19</u>		
6	2-4	3-3	3-3	4-2	4	1-3	3-1	0-4	2-2	2	1-1	1-1	1-1	0-2	Wk		CLE*		PIT*
7	3-4	4-3	4-3	4-3	5	1-4	3-2	0-5	3-2	3	2-1	1-2	1-2	0-3	1	0-1	1-0	0-1	0-1
8	3-5	5-3	5-3	4-4	6	1-5	4-2	0-6	4-2	4	2-2	2-2	1-3	1-3	2	1-1	2-0	1-1	0-2
9	3-6	6-3	6-3	5-4	7	1-6	4-3	0-7	5-2	5	3-2	3-2	1-4	1-4	3	2-1	2-1	1-1	0-2
10	3-7	7-3	7-3	6-4	8	2-6	4-4	0-8	6-2	6	4-2	4-2	1-5	1-5	4	3-1	3-1	2-2	2-2
11	3-8	7-4	8-4	7-4	9	3-6	5-4	0-9	7-2	7	5-2	4-3	1-6	1-6	5	4-1	3-2	2-3	2-3
12	3-9	8-4	8-4	7-5	10	4-6	5-5	0-10	8-2	8	5-3	5-3	1-7	2-6	6	4-2	3-3	3-3	3-3
13	4-9	9-4	8-5	8-5	11	4-7	6-5	1-10	9-2	9	6-3	6-3	1-8	3-6	/	4-3	4-3	4-3	3-4
14	5-9	10-4	9-5	8-6	12	5-7	7-5	1-11	9-3	10	6-4	7-3	2-4	3-7	8	5-3	5-3	4-4	4-4
15	6-9	10-5	10-5	9-6	13	5-8	8-5	1-12	9-4	11	7-4	7-4	2-9	4-7	9	5-4	6-3	5-4	4-5
16	6-10	11-5	11-5	9-7	14	6-8	8-6	1-13	9-5	12	8-4	8-4	3-9	4-8	10	5-5	7-3	6-4	4-6
					15	7-8	8-7	2-13	10-5	13	8-5	9-4	3-10	4-9	11	6-5	7-3-1	7-4	5-6
		<u>19</u>			16	7-9	9-7	2-14	10-6	14	9-5	10-4	3-11	5-9	12	6-6	7-4-1	7-5	6-6
Wk	CIN*		HOU	PIT						15	9-5	11-4	4-11	6-9	13	7-6	7-5-1	8-5	6-7
1	1-0	0-1	1-0	0-1				84		16	10-6	12-4	5-11	6-10	14	7-7	7-6-1	9-5	7-7
2	2-0	0-2	2-0	0-2	Wk	CIN		HOU#	PIT*						15	8-7	8-6-1	9-6	8-7
3	2-1	1-2	2-1	1-2	1	0-1	0-1	0-1	0-1				<u>987</u>		16	8-8	9-6-1	9-7	9-7
4	3-1	2-2	2-2	2-2	2	0-2	0-2	0-2	1-1	Wk	CIN		HOU#	PIT					
5	3-2	2-3	3-2	3-2	3	0-3	0-3	0-3	2-1	1	1-0	0-1	1-0	1-0			<u>19</u>		
6	4-2	2-4	4-2	4-2	4	0-4	1-3	0-4	2-2	2	1-1	1-1	1-1	1-1	Wk	CIN*		HOU#	PIT
7	5-2	3-4	4-3	4-3	5	0-5	1-4	0-5	3-2	3		Canceled	•	Player Strike)	1	1-0	1-0	0-1	0-1
8	5-3	4-4	4-4	5-3	6	1-5	1-5	0-6	3-3	4	1-2	2-1	2-1	2-1	2	2-0	1-1	0-2	1-1
9	6-3	4-5	4-5	5-4	7	1-6	1-6	0-7	4-3	5	2-2	2-2	3-1	2-2	3	3-0	1-2	1-2	1-2
10	7-3	4-6	5-5	5-5	8	2-6	1-7	0-8	4-4	6	2-3	3-2	3-2	3-2	4	3-1	1-3	2-2	1-3
11	8-3	5-6	5-6	6-5	9	3-6	1-8	0-9	5-4	7	2-4	4-2	4-2	4-2	5	4-1	2-3	2-3	2-3
12	9-3	5-7	5-7	7-5	10	3-7	2-8	0-10	6-4	8	2-5	4-3	5-2	4-3	6	4-2	2-4	3-3	3-3
13	10-3	5-8	5-8	8-5	11	4-7	2-9	1-10	6-5	9	2-6	5-3	5-3	5-3	7	5-2	2-5	4-3	3-4
14	10-4	5-6	6-8	8-6	12	4-8	3-9	2-10	6-6	10	3-6	6-3	6-3	5-4	8	5-3	2-6	4-4	4-4
15	11-4	5-10	6-9	8-7	13	5-8	4-9	2-11	7-6	11	3-7	7-3	6-4	6-4	9	5-4	2-7	4-5	5-4
16	12-4	5-11	7-9	8-8	14	6-8	4-10	3-11	7-7	12	3-8	7-4	6-5	6-5	10	6-4	2-8	5-5	5-5
					15	7-8	4-11	3-12	8-7	13	4-8	7-5	7-5	7-5	11	6-5	2-9	6-5	6-5
		<u>19</u>	<u>82</u>		16	8-8	5-11	3-13	9-7	14	4-9	8-5	7-6	8-5	12	7-5	2-10	6-6	6-6
Wk	CIN+	CLE+	HOU	PIT+						15	4-10	9-5	8-6	8-6	13	7-6	2-11	7-6	7-6
1	1-0	1-0	0-1	1-0			<u>19</u>	85		16	4-11	10-5	9-6	8-7	14	7-7	3-11	8-6	8-6
2	1-1	1-1	1-1	2-0	Wk	CIN	CLE*	HOU	PIT						15	8-7	3-12	8-7	9-6
3	Games	Canceleo	d (NFL	Player Strike)	1	0-1	0-1	1-0	1-0			<u>19</u>	88		16	9-7	3-13	9-7	9-7
4	Games	Canceleo	d (NFL	Player Strike)	2	0-2	1-1	1-1	1-1	Wk	CIN*	CLE#	HOU#	PIT					
5	Games	Canceleo	d (NFL	Player Strike)	3	0-3	1-2	1-2	2-1	1	1-0	1-0	1-0	1-0			<u>19</u>	91	
6	Games	Canceleo	d (NFL	Player Strike)	4	1-3	2-2	1-3	2-2	2	2-0	1-1	2-0	1-1	Wk	CIN	CLE	HOU*	PIT
7	Games	Canceleo	d (NFL	Player Strike)	5	1-4	3-2	1-4	2-3	3	3-0	2-1	2-1	1-2	1	0-1	0-1	1-0	1-0
8	Games	Canceleo	d (NFL	Player Strike)	6	2-4	4-2	1-5	2-4	4	4-0	2-2	3-1	1-3	2	0-2	1-1	2-0	1-1
9				Player Strike)	7	2-5	4-3	2-5	3-4	5	5-0	3-2	3-2	1-4	3	0-3	2-1	3-0	2-1
10	2-1	2-1	1-2	3-0	8	3-5	4-4	3-5	3-5	6	6-0	3-3	4-2	1-5	4	0-4	2-2	3-1	2-2
11	3-1	2-2	1-3	3-1	9	4-5	4-5	4-5	4-5	7	6-1	4-3	5-2	1-6	5	0-5	2-3	4-1	3-2
12	4-1	2-3	1-4	4-1	10	5-5	4-6	4-6	5-5	8	7-1	5-3	5-3	2-6	6	0-6	2-4	5-1	3-3
13	5-1	2-4	1-5	4-2	11	5-6	5-6	4-7	6-5	9	7-2	6-3	6-3	2-7	7	0-7	3-4	6-1	3-4
					•					1					•				

AFC CENTRAL/NORTH DIVISION PLAYOFF RACES WEEK-BY-WEEK (1980-2010)

8	0-8	4-4	7-1	3-5	6	0-6	5-7	1 1-5	4-	2	3	1-2	2-1	3-() 1-2	1-2				200	0		
9	1-8	4-5	7-2	3-6	7						4	1-3	3-1	3-1		2-2	Wk	CIN	CLE		_	TEN*	PIT
10	1-9	4-6	8-2	4-6	8	0-8					5	1-4	3-2			3-2			0-1				0-1
11	1-10	4-7	9-2	4-7	9	1-8					6	1-5	3-3			4-2		0-1		2-0			Bye
12	1-11	5-7	9-3	5-7	10	2-8	8 8-2	2 1-9			7	1-6	3-4			5-2	3	0-2		2-1		Bye	0-2
13	2-11	6-7	9-4	5-8	11	2-9	8-3	3 1-10	8-	3	8	1-7	4-4			6-2	4	0-3		3-1	2-2		0-3
14	2-12	6-8	10-4	5-9	12	2-1() 9-3	3 1-11	9-	3	9	2-7	4-5	6-3	3 4-5	6-3	5	0-4	2-3	4-1	2-3	3-1	1-3
15	2-13	6-9	11-4	6-9	13	2-11	9-4	4 1-12	10-	3	10	3-7	4-6	7-3	5-5	7-3	6	0-5	2-4	5-1	2-4	4-1	2-3
16	3-13	6-10	11-5	7-9	14	2-12	2 10-4	4 1-13	11-	3	11	3-8	4-6-1	8-3	5-6	8-3	7	0-6	2-5	5-2	2-5	5-1	3-3
					15	2-13	3 10-	5 1-14	12-	3	12	4-8	4-7-1	8-4	6-6	8-4	8	1-6	2-6	5-3	2-6	6-1	4-3
		<u>1</u>	<u>992</u>		16	3-13	3 11-!	5 2-14	12-	4	13	4-9	4-8-1	9-4	7-6	9-4	9	2-6	2-7	5-4	3-6	7-1	5-3
Wk	CIN	CLE	HOU#	PIT*							14	5-9	5-8-1	9-5	5 7-7	10-4	10	2-7	2-8	6-4	Bye	8-1	5-4
1	1-0	0-1	0-1	1-0				<u>1995</u>			15	6-9	6-8-1	10-5	5 7-8	11-4	11	2-8	3-8	7-4	3-7	8-2	5-5
2	2-0	0-2	1-1	2-0	Wk	CIN	CLE	HOU#	JAX	PIT*	16	7-9	6-9-1	11-5	5 8-8	11-5	12	2-9	3-9	8-4	4-7	9-2	5-6
3	2-1	1-2	2-1	3-0	1	1-0	0-1	1-0	0-1	1-0									3-10			9-3	6-6
4	2-2	1-3	3-1	3-1	2		1-1	1-1	0-2	2-0				<u>1998</u>			14	3-10	3-11	Bye	6-7	10-3	7-6
5	2-3	2-3	4-1	3-2	3	2-1	1-2	1-2	0-3	2-1	Wk	CIN	BAL	JAX	* TEN	PIT	15	3-11	3-12	10-4	7-7	11-3	7-7
6	2-4	3-3	4-2	4-2	4		2-2	2-2	0-4	2-2	1	0-1	0-1	1-() 1-0	1-0	16	4-11	3-13	11-4	7-8	12-3	8-7
7	2-5	4-3	5-2	5-2	5		2-3	2-3	1-4	3-2	2	1-1	1-1	2-0		2-0	17	4-12	Bye	12-4	7-9	13-3	9-7
8	3-5	4-4	5-3	6-2	6		2-4	2-4	2-4	3-3	3	1-2	1-2	3-(2-1							
9	4-5	5-4	5-4	6-3	7		2-5	2-5	2-5	3-4	4	1-3	2-2	4-() 1-3	3-1				<u>200</u>	_		
10	4-6	5-5	6-4	7-3	8	3-5	3-5	3-5	3-5	4-4	5	2-3	2-3	5-0) 2-3	3-2	Wk	CIN	CLE				PIT*
11	4-7	5-6	6-5	8-3	9		4-5	4-5	3-6	5-4	6	2-4	2-4			4-2	1	1-0		1-0			0-1
12	4-8	6-6	7-5	9-3	10		4-6	4-6	3-7	6-4	7	2-5	2-5			5-2	2	2-0		1-1	2-0		Bye
13	4-9	7-6	8-5	10-3	11		4-7	4-7	3-8	7-4	8	2-6	2-6			5-3	3	2-1		2-1		Bye	1-1
14	4-10	7-7	8-6	10-4	12		5-7	5-7	3-9	8-4	9	2-7	3-6			6-3	4	2-2		3-1		0-3	2-1
15	5-10	7-8	9-6	10-5	13		5-8	5-8	3-10	9-4	10	2-8	3-7			6-4	5	3-2		3-2	2		3-1
16	5-11	7-9	10-6	11-5	14		5-9	5-9		10-4	11	2-9	4-7			7-4	6	3-3		3-3		2-3	4-1
					15		6-9	6-9				2-10	5-7			7-5	7		Bye		2-4	2-4	5-1
			<u>993</u>		16	7-9	7-9	/-9	4-12	11-5		2-11	5-8			7-6		Bye		5-3	2-5	3-4	5-2
Wk	CIN		HOU*	PIT#				1996				2-12	5-9			7-7	9	4-4	4-4 5-4	6-3	3-5	3-5	6-2
1 2	0-1 0-2	1-0 2-0	0-1 1-1	0-1 0-2	Wk	CIN	BAL	HOU	I A ¥#	PIT*		3-12 3-13	5-10 6-10			7-8 7-9	10	4-5 4-6	5-4 6-4	6-4 7-4	3-6 3-7	4-5 4-6	7-2 8-2
2 3	0-2 0-3	2-0 3-0	1-1	0-2 1-2	1		1-0	0-1	JAA# 1-0	0-1	10	5-15	0-10	11-0) 0-0	7-9	12	4-0 4-7		7-4 8-4	3-7	4-0 5-6	0-2 9-2
4	0-3	3-0 3-1	1-2	2-2	2		1-1	1-1	1-1	1-1				1999			12	4-7		Bye	4-8	5-0 5-7	10-2
4 5	0-4 0-5	3-1	1-3 1-4	3-2	3		1-2	2-1	1-2	2-1	Wk	CIN	CLE		X* TEN#	ŧ PIT	14	4-0	6-7	8-5	4-0 5-8	6-7	11-2
6	0-6	4-2	2-4	4-2	4		2-2	2-2	1-3	3-1	1				1-0 1-0			4-10		9-5	6-8		12-2
7	0-7	5-2	3-4	4-2	5		2-3	3-2	2-3	4-1					2-0 2-0							7-8	
8	0-8	5-3	4-4	5-3	6		2-4	4-2	2-4	5-1	3				2-1 3-0							7-9	
9	0-9	5-4	5-4	6-3		1-6	2-5	5-2	3-4	5-2	4				3-1 3-1			0 10	, ,	10 0	0 10		10 0
10	0-10	5-5	6-4	6-4	8		3-5	5-3	3-5	6-2	5				4-1 4-1								
11	1-10	5-6	7-4	6-5	9		3-6	5-4	3-6	7-2					5-1 By€								
12	1-11	6-6	8-4	7-5	10		3-7	6-4	4-6	7-3					ye 5-1								
13	1-12	6-7	9-4	8-5	11		3-8	6-5	4-7						5-1 6-1								
14	2-12	6-8	10-4	8-6	12		3-9	6-6	5-7						7-1 6-2								
15	3-12	7-8	11-4	8-7	13		4-9	7-6		9-4					3-1 7-2								
16	3-13	7-9	12-4	9-7	14		4-10	7-7		10-4					9-1 8-2								
					15	7-8	4-11	7-8		10-5)-1 9-2								
		19	994			8-8	4-12	8-8		10-6					1-1 9-3								
Wk	CIN	CLE#	HOU	PIT*											2-1 10-3								
1	0-1	1-0	0-1	0-1				<u>1997</u>							3-1 11-3								
2	0-2	1-1	0-2	1-1	Wk	CIN	BAL	JAX#	TEN	PIT*					3-2 12-3								
3	0-3	2-1	0-3	2-1	1	1-0	0-1	1-0	1-0	0-1	17	4-12	Bye	8-8 14	4-2 13-3	8 6-10							
4	0-4	3-1	1-3	2-2	2	1-1	1-1	2-0	1-1	1-1													
5	0-5	4-1	1-4	3-2																			

AFC CENTRAL/NORTH DIVISION PLAYOFF RACES WEEK-BY-WEEK (1980-2010)

	AF	CNORT	H DIVISIC	N	12	7-4	5-6	3-8	10-1				<u>20</u>	<u>07</u>				<u>200</u>)9	
					13	7-5	6-6	3-9	11-1		Wk	BAL	CIN	CLE	PIT*	Wk	BAL#	CIN*	CLE	PIT
		<u>20</u>			14	8-5	6-7	3-10	12-1		1	0-1	1-0	0-1	1-0	1	1-0	0-1	0-1	1-0
Wk	BAL	CIN	CLE#	PIT*	15	8-6	6-8	3-11	13-1		2	1-1	1-1	1-1	2-0	2	2-0	1-1	0-2	1-1
1	0-1	0-1	0-1	0-1	16	8-7	7-8	3-12	14-1		3	2-1	1-2	1-2	3-0	3	3-0	2-1	0-3	1-2
2	0-2	0-2	1-1	0-2	17	9-7	8-8	4-12	15-1		4	2-2	1-3	2-2	3-1	4	3-1	3-1	0-4	2-2
3	Bye	0-3	2-1	Bye							5	3-2	Bye	2-3	4-1	5	3-2	4-1	1-4	3-2
4	1-2	0-4	2-2	1-2			<u>200</u>				6	4-2	1-4	3-3	Bye	6	3-3	4-2	1-5	4-2
5	2-2	0-5	2-3	1-3	Wk	BAL	CIN*	CLE	PIT#		7	4-3	2-4	Bye	4-2	7	Bye	5-2	1-6	5-2
6	2-3	0-6	2-4	2-3	1	0-1	1-0	0-1	1-0		8	Bye	2-5	4-3	5-2	8	4-3	Bye	1-7	Bye
7	3-3	Bye	3-4	3-3	2	0-2	2-0	1-1	2-0		9	4-4	2-6	5-3	6-2	9	4-4	6-2	Bye	6-2
8	3-4	0-7	4-4	4-3	3	Bye	3-0	1-2	2-1		10	4-5	3-6	5-4	7-2	10	5-4	7-2	1-8	6-3
9	3-5	1-7	4-5	5-3	4	1-2	4-0	Bye	Bye		11	4-6	3-7	6-4	7-3	11	5-5	7-3	1-9	6-4
10	4-5	1-8	Bye	5-3-1	5	1-3	4-1	2-2	3-1		12	4-7	4-7	7-4	8-3	12	6-5	8-3	1-10	6-5
11	4-6	1-9	5-5	5-4-1	6	2-3	5-1	2-3	3-2		13	4-8	4-8	7-5	9-3	13	6-6	9-3	1-11	6-6
12	5-6	1-10	6-5	6-4-1	7	2-4	5-2	2-4	4-2		14	4-9	5-8	8-5	9-4	14	7-6	9-4	2-11	6-7
13	6-6	1-11	6-6	7-4-1	8	2-5	6-2	2-5	5-2		15	4-10	5-9	9-5	9-5	15	8-6	9-5	3-11	7-7
14	6-7	1-12	7-6	7-5-1	9	2-6	7-2	3-5	6-2		16	4-11	6-9	9-6	10-5	16	8-7	10-5	4-11	8-7
15	7-7	1-13	7-7	8-5-1	10	2-7	Bye	3-6	7-2		17	5-11	7-9	10-6	10-6	17	9-7	10-6	5-11	9-7
16	7-8	2-13	8-7	9-5-1	11	3-7	7-3	4-6	7-3											
17	7-9	2-14	9-7	10-5-1	12	3-8	8-3	4-7	7-4				<u>20</u>	<u>08</u>				<u>201</u>	10	
					13	4-8	9-3	4-8	7-5		Wk	BAL#	CIN	CLE	PIT*	Wk	BAL#	CIN	CLE	PIT*
		20	<u>03</u>		14	4-9	10-3	4-9	8-5		1	1-0	0-1	0-1	1-0	1	1-0	0-1	0-1	1-0
Wk	BAL*	CIN	CLE	PIT	15	5-9	11-3	5-9	9-5		2	Bye	0-2	0-2	2-0	2	1-1	1-1	0-2	2-0
1	0-1	0-1	0-1	1-0	16	6-9	11-4	5-10	10-5		3	2-0	0-3	0-3	2-1	3	2-1	2-1	0-3	3-0
2	1-1	0-2	0-2	1-1	17	6-10	11-5	6-10	11-5		4	2-1	0-4	1-3	3-1	4	3-1	2-2	1-3	3-1
3	2-1	0-3	1-2	2-1							5	2-2	0-5	Bye	4-1	5	4-1	2-3	1-4	Bye
4	2-2	1-3	1-3	2-2			<u>200</u>	<u>)6</u>			6	2-3	0-6	2-3	Bye	6	4-2	Bye	1-5	4-1
5	Bye	1-4	2-3	2-3	Wk	BAL*	CIN	CLE	PIT		7	3-3	0-7	2-4	5-1	7	5-2	2-4	2-5	5-1
6	3-2	Bye	3-3	2-4	1	1-0	1-0	0-1	1-0		8	4-3	0-8	3-4	5-2	8	Bye	2-5	Bye	5-2
7	3-3	2-4	3-4	Bye	2	2-0	2-0	0-2	1-1		9	5-3	1-8	3-5	6-2	9	6-2	2-6	3-5	6-2
8	4-3	3-4	3-5	2-5	3	3-0	3-0	0-3	1-2		10	6-3	Bye	3-6	6-3	10	6-3	2-7	3-6	6-3
9	5-3	3-5	Bye	2-6	4	4-0	3-1	1-3	Bye		11	6-4	1-8-1	4-6	7-3	11	7-3	2-8	3-7	7-3
10	5-4	4-5	3-6	3-6	5	4-1	Bye	1-4	1-3		12	7-4	1-9-1	4-7	8-3	12	8-3	2-9	4-7	8-3
11	5-5	5-5	4-6	3-7	6	4-2	3-2	Bye	2-3		13	8-4	1-10-1	4-8	9-3	13	8-4	2-10	5-7	9-3
12	6-5	6-5	4-7	4-7	7	Bye	4-2	1-5	2-4		14	9-4	1-11-1	4-9	10-3	14	9-4	2-11	5-8	10-3
13	7-5	7-5	4-8	4-8	8	5-2	4-3	2-5	2-5		15	9-5	2-11-1	4-10	11-3	15	10-4	3-11	5-9	10-4
14	8-5	7-6	4-9	5-8	9	6-2	4-4	2-6	2-6		16	10-5	3-11-1	4-11	11-4	16	11-4	4-11	5-10	11-4
15	8-6	8-6	4-10	5-9	10	7-2	4-5	3-6	3-6		17		4-11-1	4-12	12-4	17	12-4	4-12	5-11	12-4
16	9-6	8-7	4-11	6-9	11	8-2	5-5	3-7	4-6											
17	10-6	8-8	5-11	6-10	12	9-2	6-5	3-8	4-7											
					13	9-3	7-5	4-8	5-7											
		20	04		14	10-3	8-5	4-9	6-7											
Wk	BAL	CIN	CLE	PIT*	15	11-3	8-6	4-10	7-7											
1	0-1	0-1	1-0	1-0	16	12-3	8-7	4-11	7-8											
2	1-1	1-1	1-1	1-1	17	13-3	8-8	4-12	8-8											
3	2-1	1-2	1-2	2-1																
4	2-2	1-3	2-2	3-1																
5	3-2	Bye	2-3	4-1																
6	Bye	1-4	3-3	5-1																
7	4-2	2-4	3-4	Bye																
8	4-3	2-5	Bye	6-1																
9	5-3	3-5	3-5	7-1																
10	6-3	4-5	3-6	8-1																
11	7-3	4-6	3-7	9-1																
		. 0	5,							,						•				

STEELERS NFL RANKINGS (1970-2010)

	Total	OFFENSE Rushing	Passing	DEFENSE Total Rushing Passing			TURNOVERS Ratio (ranking)
1970	20	12	18	14	12	17	-10
1971	17	13	14t	18	5	26	+7
1972	13	2	22	8	6	10	+22
1973	11	8	15	4	5	5	+15
1974	8	2	21	1	6	1	+7
1975	7	2	14	4	8	4	+2
1976	9	1	22	1	1	6	+15
1977	4	7	5	7	5	12	-5
1978	8t	14	12	3	2	12	+11
1979	1	2	2	2	4	10	-10
1980	6	15	6	12	7	22	-2
1981	11	5	13	22	8	26	-5
1982	8	8	17	17	1	23	0
1983	22	4	27	3	7	5	+2
1984	8	6t	15	5	4	15	+2 (11)
1985	13	13	13	6	12	2	-1
1986	20	7	24	18	15	18	-3 (16)
1987	25	5	28	13	4	23	+11 (4t)
1988	15	6	21	28	14	27	-6 (22t)
1989	28	18	28	19	19t	16	+11 (3t)
1990	22	13	25	1	11	1	+10 (5)
1991	20	17	18	22	11	26	0 (11t)
1992	9	4	21	13	17t	8	+11 (2)
1993	7	6	13	3	3	15	+11 (3t)
1994	13	1	23	2	7	3	+14 (1)
1995	6	12	8	3	2	6	0 (14t)
1996	15	2	27	2	3	5	+7 (7t)
1997	6	1	23	6	1	18	+1 (14)
1998	25	7	29	12	13	18	-3 (18)
1999	22	10	26	11	26	4	+3 (12t)
2000	18	4	29	7	12	9	+14 (6)
2001	3	1	21	1	1	4	+7 (9t)
2002	4	9	7	3	1	20	0 (15t)
2003	22	31	14	9	12	11	-3 (21)
2004	16	2	28	1	1	4	+11 (5t)
2005	15	5	24	4	3	16	+7 (9t)
2006	7	10	9	9	3	20	-8 (27t)
2007	17	3	22	1	3	3	+3 (12)
2008	22	23	17	1	2	1	+4 (11t)
2009	7	19	9	5	3	16	-3 (20)
2010	14	11	14	2	1	12	+17 (2)

Steelers in Domes Since 1970 Merger (Overall 28-26)

								Edward Jones		Univ. of Phoenix
Year	<u>Astrodome</u>	<u>Kingdome</u>	<u>Silverdome</u>	RCA Dome*	<u>Superdome</u>	<u>Metrodome</u>	<u>Georgia Dome</u>	<u>Dome****</u>	Ford Field	<u>Stadum</u>
1970	W (7-3)									
1971	L (29-3)									
1972	W (9-3)									
1973	W (36-7)									
1974	W (13-7)									
1975	W (32-9)									
1976	W (21-0)									
1977	L (27-10)									
1978	W (13-3)									
1979	L (20-17)									
1980	L (6-0)	1 (04.01)								
1981	L (21-20)	L (24-21)			W (20-6)					
1982	W (24-10)	L (16-0)								
1983	W (40-28)	W (27-21)	L (45-3)		1 (27.24)					
1984 1005	L (23-20) ot			L (17-16)	L (27-24)					
1985 1986	W (30-7)	1 (20.0)								
1980	W (22-26) ot L (24-16)	L (30-0)								
1988	W (37-34)									
1989	L (27-0)		W (23-3)							
1707	W (26-23) ot*		VV (23-3)							
1990	L (34-14)				W (9-6)					
1991	L (31-6)			W (21-3)	W (7-0)					
1992	W (29-24)			W (21-3)						
1993	L (23-3)	L (16-6)				W (45-17)				
1994	W (12-9) ot	L (30-13)				(10 17)				
1995	W (34-17)	2 (00 10)								
1996	L (23-13)						W (20-17)			
1997	N/A									
1998			L (19-16) ot							
1999	N/A									
2000	N/A									
2001	N/A									
2002					L (32-29)					
2003	N/A									
2004	N/A									
2005				L (26-7)		W (18-3)			W (21-10) ***	
2006				W (21-18) **			L (41-38)+			
2007								W (41-24)		L (21-14)
2008	N/A									
2009							W (28-20)			
2010					L (20-10)					
Totals	16-12	1-5	1-2	2-2	2-3	2-0	1-1	1-0	2-0	0-1

 * — The RCA Dome was formerly the Hoosier Dome (switched names in 1994)

** — AFC Divisional Playoff Game vs. Indianapolis

*** - Super Bowl XL vs. Seattle

**** - The Edward Jones Dome was formerly the TWA Dome and the Dome at America's Center (switched names in 2002)

 $\scriptstyle +$ — Overtime game

STEELERS RUSHING COMBINATIONS [1969-2010]

Year	Player	Att.	Yds.	Avg.	TD	Long
2010	Rashard Mendenhall		1273	<u>3.9</u>	13	50t
2010	Isaac Redman	52	247	4.8	0	23
	Total	376	1520	4.0	13	50t
2009	Rashard Mendenhall		1108	4.6	7	60
	Willie Parker	98	389	4.0	0	34
	Total	340	1,497	4.4	7	60
2008	Willie Parker	210	791	3.8	5	34t
	Mewelde Moore	140	588	4.2	5	32t
	Total	350	1,379	3.9	10	34t
2007	Willie Parker	321	1,316	4.1	2	32
	Najeh Davenport		499	4.7 4.2	5 7	45
2006	Total Willie Parker	428 337	1,815 1,494	4.2 4.4	13	45 76
2000	Najeh Davenport	60	221	3.7	1	48
	Total	397	1,715	4.3	14	76
2005	Willie Parker	255	1,202	4.7	4	80t
	Jerome Bettis	110	368	3.3	9	39
	Total	365	1,570	4.3	13	80t
2004	Jerome Bettis	250	941	3.8	13	29
	Duce Staley	192	830	4.3	1	38
	Total	442	1,771	4.0	14	38
2003	Jerome Bettis	246	811	3.3	7	21
	Amos Zereoue Total	132 378	433 1.244	3.3 3.3	2 9	22 22
2002	Amos Zereoue	193	762	3.3 3.9	9 4	42
2002	Jerome Bettis	187	666	3.6	9	42 41t
	Total	380	1,428	3.8	13	42
2001	Jerome Bettis	225	1,072	4.8	4	48
	Kordell Stewart	96	537	5.6	5	48t
	Total	321	1,609	5.0	9	48t
2000	Jerome Bettis	355	1,341	3.8	8	30
	Kordell Stewart	78	436	5.6	7	45t
	Total	433	1,777	4.1	15	45t
1999	Jerome Bettis	299	1,091	3.6	7	35
	Richard Huntley Total	93 392	567 1,658	6.1 4.2	5 12	52 52
1998	Jerome Bettis	316	1,185	4.2 3.8	3	32 42
1000	Kordell Stewart	81	406	5.0	2	56
	Total	391	1,591	4.1	5	56
1997	Jerome Bettis	375	1,665	4.4	7	34
	Kordell Stewart	88	476	5.4	11	74t
	Total	463	2,141	4.6	18	74t
1996	Jerome Bettis	320	1,431	4.5	11	50t
	Erric Pegram	97	509	5.2	1	27
1005	Total	417	1,940	4.6	12	50t
1995	Erric Pegram Bam Morris	213 148	813 559	3.8 3.8	5 9	38 30t
	Total	361	1,372	3.8	14	38
1994	Barry Foster	216	851	3.9	5	29t
	Bam Morris	198	836	4.2	7	20
	Total	414	1,687	4.1	12	29t
1993	Leroy Thompson	205	763	3.7	3	36
	Barry Foster	177	711	4.0	8	38
	Total	382	1,474	3.8	11	38
1992	Barry Foster	390	1,690	4.3	11	69
	Leroy Thompson	35	157	4.5	1	25
1001	Total Merril Hoge	425	1,847 610	4.3 3.7	12	69
1991	Merril Hoge Barry Foster	165 96	610 488	3.7 5.1	2 1	24 56t
	Total	90 261	400 1,098	4.2	3	56t
1990	Merril Hoge	203	772	3.8	7	41t
	Tim Worley	109	418	3.8	0	38
	Total	312	1,190	3.8	7	41t
1989	Tim Worley	195	770	3.9	5	38
	Merril Hoge	186	621	3.3	8	31

Year	Player	Att.	Yds.	Avg.	TD	Long
1988	Merril Hoge	170	705	4.1	3	20
	Warren Williams	87	409	4.7	0	33
	Total	257	1,114	4.3	3	33
1987	Earnest Jackson	180	696	3.9	1	39
	Frank Pollard	128	536	4.2	3	33
	Total	308	1,232	4.0	4	39
1986	Earnest Jackson	216	910	4.2	5	31
	Walter Abercrombie		877	4.1	6	38t
	Total	430	1,787	4.2	11	38t
1985	Frank Pollard	233	991	4.3	3	56
	Walter Abercrombie		851	3.8	7	32t
4004	Total Frank Pollard	460 213	1,842	4.0 4.0	10 6	56 52
1984	Walter Abercrombie		851 610	4.0 4.2	0 1	52 31
	Total	460	1,842	4.2 4.0	10	56
1983	Franco Harris	279	1,042	3.6	5	19
1303	Frank Pollard	135	608	4.5	4	32
	Total	414	1,615	3.9	9	32
1982	Franco Harris	140	604	4.3	2	21
	Frank Pollard	62	238	3.8	2	18
	Total	202	842	4.2	4	21
1981	Franco Harris	242	987	4.1	8	50
	Frank Pollard	123	570	4.6	2	29
	Total	365	1,557	4.3	10	50
1980	Franco Harris	208	789	3.8	4	26
	Rocky Bleier	78	340	4.4	1	19
	Total	286	1,129	3.9	5	26
1979	Franco Harris	267	1,186	4.4	11	71t
	Sidney Thornton	118	585	5.0	6	75
4070	Total	385	1,771	4.6	17	75
1978	Franco Harris	310	1,082	3.5	8 5	37 24
	Rocky Bleier Total	165 475	633 1,715	3.8 3.6	5 13	24 37
1977	Franco Harris	300	1,162	3.9	13	61t
13/1	Rocky Bleier	135	465	3.4	4	16
	Total	435	1,627	3.7	15	61t
1976	Franco Harris	289	1,128	3.9	14	30
	Rocky Bleier	220	1,036	4.7	5	28
	Total	509	2,164	4.3	19	30
1975	Franco Harris	262	1,006	3.8	10	36
	Rocky Bleier	140	528	3.8	2	17
	Total	402	1,534	3.8	12	36
1974	Franco Harris	208	1,006	4.8	5	54
	Rocky Bleier	88	373	4.2	2	18
	Total	296	1,379	4.6	7	54
1973	Franco Harris	188	698	3.7	3	35
	Preston Pearson	132	554	4.2	2	47
4070	Total	320	1,252	3.9	5	47
1972	Franco Harris	188	1,055	5.6	10 4	75t
	Frenchy Fuqua Total	150 338	665	4.4 5.1	4 14	47 75t
1971	Frenchy Fuqua	330 155	1,720 625	4.0	4	30
13/1	Preston Pearson	131	605	4.0	2	27
	Total	286	1,230	4.0 4.3	6	30
1970	Frenchy Fuqua	138	691	5.0	7	85
	Preston Pearson	173	503	2.9	2	30
	Total	311	1,194	3.8	9	85
1969	Dick Hoak	151	531	3.5	2	13
	Earl Gros	116	343	3.0	4	16
	Total	267	874	3.3	6	16

RECEIVING COMBINATIONS [1969-2010]

Year	Player	Rec.	Yds.	Avg.	TD	Long	<u>Year</u>	Player	Rec.	Yds.	Avg.	TD	Long
2010	Mike Wallace	60	1257	21.0	10	56t	1989	Louis Lipps	50	944	18.9	5	79t
	Hines Ward	59	755	12.8	5	43		Rodney Carter		267	7.0	3	22t
	Total	119	2,012	16.9	15	56t		Total		1,211	13.7	8	79t
2009	Hines Ward	95	1,167	12.3	6	54	1988	Louis Lipps	50	973	19.5	5	89t
	Santonio Holmes	79	1,248	15.8	5	57		Merril Hoge		487	9.7	3	40
	Total	174	2,415	13.9	11	57		Total		1,460	14.6	8	89t
2008	Hines Ward	81	1,043	12.9	7	49	1987	John Stallworth		521	12.7	2	45
	Santonio Holmes	55	821	14.9	5	48		Walter Abercrombie	24	209	8.7	0	24
	Total	136	1,864	13.7	12	49		Total		730	11.2	2	45
2007	Hines Ward	71	732	10.3	7	25	1986	Walter Abercrombie		395	8.4	2	27
	Santonio Holmes	52	942	18.1	8	83		Louis Lipps		590	15.5	2	48
	Total	123	1,674	13.6	15	83		Total		985	11.6	4	48
2006	Hines Ward	74	975	13.2	6	70t	1985	John Stallworth	75	937	12.5	5	41
	Santonio Holmes	49	824	16.8	2	67t		Louis Lipps		1,134	19.2	12	51
	Total	123	1,799	14.6	8	70t		Total		2,071	15.5	17	51
2005	Hines Ward	69	975	14.1	11	85t	1984	John Stallworth	80	1,395	17.4	11	51
	Antwaan Randle El		558	15.9	1	63t		Louis Lipps		860	19.1	9	80t
	Total		1,533	14.7	12	85t		Total	125	2,255	18.0	20	80t
2004	Hines Ward		1,004	12.6	4	58	1983	Calvin Sweeney		577	14.8	5	42
	Antwaan Randle El	43	601	14.0	3	39		Bennie Cunningham		442	12.6	3	25
	Total		1,605	13.0	7	58		Total		1,019	13.8	8	42
2003	Hines Ward		1,163	12.2	10	50	1982	Franco Harris		249	8.0	Ō	20
2000	Plaxico Burress		860	14.3	4	47		John Stallworth	••••••	441	16.3	7	74t
	Total		2,023	13.1	14	50		Total		690	11.9	7	74t
2002	Hines Ward		1329	11.9	12	72t	1981	John Stallworth		1,098	17.4	5	55
2002	Plaxico Burress		1325	17.0	7	62t		Bennie Cunningham		574	14.0	3	30
	Total		2,654	13.9	19	72t		Total		1,672	16.1	8	55
2001	Hines Ward		1003	10.7	4	34	1980	Lynn Swann		710	16.1	7	68t
2001	Plaxico Burress		1003	15.3	6	43	1500	Jim Smith		710	19.2	9	45t
	Total		2,011	15.3	10	43		Total		1,421	17.5	16	68t
2000	Hines Ward		672	14.0	4	43 77t	1979	John Stallworth		1,183	16.9	8	65t
2000			672	14.0	4	45t	1313	Lynn Swann		808	10.3	5	65
	Bobby Shaw				4 8			Total		1,991	17.9	13	65t
1000	Total		1,344	15.3	o 5	77t	1978			880	14.4	11	62
1999	Troy Edwards		714 638	11.7	5 7	41	19/0	Lynn Swann John Stallworth		798	14.4	9	70
	Hines Ward			10.5		42					19.5 16.5		
4000	Total		1,352	11.1	12	42	4077	Total		1,678		20	70
1998	Courtney Hawkins		751	11.4	1	53	1977	Lynn Swann		789	15.8	7 7	47
	Charles Johnson		815	12.5	7	55t		John Stallworth		784	17.8		49t
	Total		1,566	11.9	8	55t	4070	Total		1,573	16.7	14	49t
1997	Yancey Thigpen		1,398	17.7	7	69t	1976	Lynn Swann		516	18.4	3	47
	Charles Johnson		568	12.3	2	49		Rocky Bleier		294	12.3	0	32
	Total		1,966	15.7	9	69t	4075	Total		810	15.6	3	47
1996	Andre Hastings		739	10.3	6	38	1975	Lynn Swann		781	15.9	11	43t
	Charles Johnson		1,008	16.8	3	70t		Franco Harris		214	7.6	1	44t
	Total		1,747	13.2	9	70t		Total		995	12.9	11	44t
1995	Yancey Thigpen		1,307	15.4	5	43	1974	Frank Lewis		365	12.2	4	31t
	Andre Hastings	48	502	10.5	1	36		Franco Harris		200	8.7	1	31t
	Total	133	1,809	13.6	6	43		Total		565	10.7	4	31t
1994	John L. Williams	51	378	7.4	2	23	1973	Ron Shanklin		711	23.7	10	67
	Eric Green	46	618	13.4	4	46		Frank Lewis		409	17.8	3	53t
	Total	97	996	10.3	6	46		Total	53	1,120	21.1	13	67
1993	Eric Green	63	942	15.0	5	71t	1972	Ron Shanklin		669	17.6	3	57t
	Dwight Stone	41	587	14.3	2	44		Frank Lewis		391	14.5	5	52
	Total	104	1,529	14.7	7	71t		Total	65	1,060	16.3	8	57t
1992	Jeff Graham		711	14.5	1	51	1971	Ron Shanklin		652	13.3	6	42
	Barry Foster		344	9.6	0	42		Frenchy Fuqua		427	8.7	1	40
	Total		1,055	12.4	ľ	51		Total		1,079	11.0	7	42
1991	Louis Lipps		671	12.2	2	35	1970	Ron Shanklin		691	23.0	4	81
	Merril Hoge		379	7.7	1	25		Dave Smith		458	15.3	2	87
	Total		1,050	10.1	3	35		Total		1,149	19.2	6	87
1990	Louis Lipps		682	13.6	3	33 37	1969	Roy Jefferson		1,079	16.1	9	63
1000	Merril Hoge		342	8.6	3	27	1303	J.R. Wilson		373	18.7	0	52
	Total		1,024	11.4	6	37							
	1 Utai		1,0∠4	11.4	0	31		Total	ŏ/	1,452	16.7	9	63

STEELERS QUARTERBACKS' STARTING RECORDS (1969-2010)

Year	Player	Record
1969	Terry Hanratty	0-5
1970	Terry Hanratty	2-4
1971	Terry Bradshaw Terry Hanratty	1-0
	Terry Bradshaw	5-8
1972	Terry Bradshaw	11-3
1973	Terry Hanratty	2-2
	Terry Bradshaw	
	Joe Gilliam	
1974	Terry Hanratty	
	Terry Bradshaw	
	Joe Gilliam	
1975	Terry Bradshaw	
1976	Terry Bradshaw	4-4
	Mike Kruczek	
1977	Terry Bradshaw	9-5
1978	Terry Bradshaw	14-2
1979	Terry Bradshaw	12-4
	Terry Bradshaw	
	Cliff Stoudt	
	Terry Bradshaw	
	Mark Malone	
1982	Terry Bradshaw	6-3
1983	Terry Bradshaw	1-0
		0.0
1984	David Woodley	3-4
	Mark Malone	
1985	David Woodley	4-2
	Mark Malone	
	Scott Campbell	
1986	Mark Malone	
	Bubby Brister	
1987	Mark Malone	
	Otaus Davas	0.4
1988	Bubby Brister	4-9
	Tedd Dleeldedee	10
1989	Bubby Brister	8-6
	Todd Blackledge	1-1
1990	Bubby Brister	9-7
	Bubby Brister	
	Neil O'Donnell	2-6
1992	Neil O'Donnell	9-3
	Bubby Brister	2-2
1993	Neil O'Donnell	9-6
	Mike Tomczak	0-1
1994	Neil O'Donnell	10-4
	Miko Tomozok	20
1995	Neil O'Donnell	9-3
	Mike Tomczak	2-2
1996	Mike Tomczak	10-5
	Jim Miller	0-1
1997	Kordell Stewart	
	Kordell Stewart	
1999	Kordell Stewart	5-6
	Mike Tomczak	

Year	Player	Record
2000	Kordell Stewart	7-4
	Kent Graham	2-3
2001	Kordell Stewart	
2002	Tommy Maddox	
	Kordell Stewart	
2003	Tommy Maddox	6-10
2004	Ben Roethlisberger	
	Tommy Maddox	2-1
2005	Ben Roethlisberger	
	Charlie Batch	
	Tommy Maddox	0-2
2006	Ben Roethlisberger	7-8
	Charlie Batch	1-0
2007	Ben Roethlisberger	10-5
	Charlie Batch	
2008	Ben Roethlisberger	
2009	Ben Roethlisberger	
	Dennis Dixon	0-1
2010	Ben Roethlisberger	
	Dennis Dixon	
	Charlie Batch	1-1

Terry Bradshaw (1970-83)	107-51
Ben Roethlisberger (2004-10)	69-29
Kordell Stewart (1995-02)	
Neil O'Donnell (1990-95)	
Bubby Brister (1986-92)	
Mark Malone (1981-87)	
Tommy Maddox (2002-05)	
Mike Tomczak (1993-99)	15-12
David Woodley (1984-85)	7-6
Mike Kruczek (1976-79)	6-0
Terry Hanratty (1969-75)	
Charlie Batch (2002-10)	
Joe Gilliam (1972-75)	
Dennis Dixon (2008-10)	
Steve Bono (1987-88)	2-1
Todd Blackledge (1988-89)	2-3
Kent Graham (2000)	
Cliff Stoudt (1977-83)	
Jim Miller (1995-96)	
Scott Campbell (1984-86)	

STEELERS CAREER TOTAL YARDS FROM SCRIMMAGE LEADERS

Rank	Player	Tot. Yds.		
1.	Franco Harris (1972-83)	14,234	11,950	2,284
2.	Hines Ward (1998-10)	12,130	428	11,702
3.	Jerome Bettis (1996-05)	11,377	10,571	806
4.	John Stallworth (1974-87)			8,723
5.	Louis Lipps (1984-91)	6,406		6,018
6.	Willie Parker (2004-09)	6,075		697
7.	Lynn Swann (1974-82)	5,534	72	5,462
8.	Dick Hoak (1961-70)			
9.	John Henry Johnson (1960-65)	5,197		814
10.	Merril Hoge (1987-93)	5,169		2,054
11.	Rocky Bleier (1968, 1970-80)	5,159		1,294
12.	Elbie Nickel (1947-57)	5,133	0	5,133
13.	Ray Mathews (1951-59)	4,939	1,020	3,919
14.	Frank Pollard (1980-88)	4,861		872
15.	Barry Foster 1990-94)	4,747		804
16.	Buddy Dial (1959-63)			4,723
17.	Walter Abercrombie (1982-87)	4,696		1,353
18.	Fran Rogel (1950-57)			1,087
19.	Frenchy Fuqua (1970-76)			
20.	Plaxico Burress (2000-04)	4,157	7	4,164

ACTIVE CAREER YARDS FROM SCRIMMAGE LEADERS

Rank	Player	Tot. Yds.	Rush.	Rec.
1.	Hines Ward (1998-10)			11,702
2.	Heath Miller (2005-10)		0	
3.	Rashard Mendenhall (2008-10)			
4.	Mike Wallace (2009-10)			
5.	Mewelde Moore (2008-2010)			

STEELERS ALL-TIME PASSING LEADERS

Rank	Player	Att.	Comp.	Yards	Pct.	TDs	Int.	Rtg.
1.	Terry Bradshaw (1970-83)							
2.	Ben Roethlisberger (2004-10)							
3.	Kordell Stewart (1995-02)	2,107	1,190	13,328	56.4	70	72	72.3
4.	Neil O'Donnell (1990-95)	1,871	1,069	12,867	57.1	68		81.6
5.	Bubby Brister (1986-92)	1,477	776	10,104	52.5	51		69.8
6.	Bobby Layne (1958-62)	1,156	569	8,983	49.2	67	81	70.7
7.	Jim Finks (1949-55)	1,382	661	8,854	47.8	55		48.5
8.	Mark Malone (1980-87)	1,374	690	8,582	50.2	54		62.1
9.	Tommy Maddox (2001-05)	1,036	603	7,139	58.2	42	40	76.7
10.	Mike Tomczak (1993-99)							
11.	Ed Brown (1962-65)	736	339	5,821	44.7	30		57.7
12.	Bill Nelsen (1963-67)							
13.	Dick Shiner (1968-69)							
14.	Cliff Stoudt (1977-83)	479	244	3,217	50.9	14		57.9
15.	David Woodley (1984-85)							
16.	Kent Nix (1967-69)							
17.	Terry Hanratty (1969-75)							
18.	Earl Morrall (1957-58)		145	2,175	43.3	12		53.9
19.	Joe Gilliam (1972-75)							
20.	Ted Marchibroda (1953, 55-56)		157	1,931	46.2	15	24	49.3

ACTIVE PASSING LEADERS

<u>Rank Player</u>	Att.	Comp.	Yards	Pct.	TDs	Int.	Rtg.
1. Ben Roethlisberge	(2004-10)2,800	1,766	22,502	63.1	144		92.5
	2-10)						
	3-10)59						

STEELERS ALL-TIME RUSHING LEADERS

Rank	Plaver	Att.	Yds.	Ava.	TDs
1.	Franco Harris (1972-83)	2.881			
2.	Jerome Bettis (1996-05)				
3.	Willie Parker (2004-09)				
4.	John Henry Johnson (1960-65)				
5.	Frank Pollard (1980-88)				
6.	Dick Hoak (1961-70)	1,132	3,965	3.5	25
7.	Barry Foster (1990-1994)				
8.	Rocky Bleier (1968, 1970-80)	928	3,865	4.2	
9.	Walter Abercrombie (1982-87)	842	3,343	4.0	22
10.	Fran Rogel (1950-57)				
11.	Merril Hoge (1987-93)	819	3,115	3.8	
12.	John Fuqua (1970-76)	699	2,942	4.2	
13.	Tom Tracy (1958-63)	727	2,712	3.7	15
14.	Kordell Stewart (1995-02)				
15.	Rashard Mendenhall (2008-10)	585	2,439	4.2	20
16.	Terry Bradshaw (1970-83)				
17.	Preston Pearson (1970-74)	573	2,243	3.9	8
18.	Lynn Chandnois (1950-56)				
19.	Earnest Jackson (1986-88)				
20.	Amos Zereoue (1999-03)				
21.	Sidney Thornton (1977-82)				
22.	Bill Dudley (1942, 1945-46)	343	1,505	4.4	14
23.	Joe Geri (1949-51)				
24.	Byron "Bam" Morris (1994-95)				
25.	Tim Worley (1989-91, 1993)				
26.	Erric Pegram (1995-96)				
27.	Warren Williams (1988-92)				
28.	Earl Gros (1967-69)				
29.	Richard Huntley (1998-00)				
30.	Ray Mathews (1951-59)	279	1,020	3.7	13

ACTIVE RUSHING LEADERS

<u>Rank</u>	Player	Att.	Yds.	Avg.	TDs
1.	Rashard Mendenhall (2008-10)	585	2,439	4.2	20
2.	Ben Roethlisberger (2004-10)				
3.	Mewelde Moore (2008-2010)				
4.	Hines Ward (1998-10)				1
5.					

STEELERS ALL-TIME RECEIVING LEADERS

Rank	Plaver	No.	Yds.	Avg.	TDs
1.	Hines Ward (1998-10)	954	11,702	12.3	83
2.	John Stallworth (1974-87)				
3.	Louis Lipps (1984-91)				
4.	Lynn Swann (1974-82)	336	5,462	16.3	51
5.	Elbie Nickel (1947-57)	329	5,133	15.6	
6.	Franco Harris (1972-83)	306	2,284		9
7.	Heath Miller (2005-10)	286	3,233	11.3	29
8.	Plaxico Burress (2000-04)	261	4,164	16.0	22
9.	Charles Johnson (1994-98)	250	3,400	13.6	15
10.	Merril Hoge (1987-93)	241	2,054	8.5	13
11.	Santonio Holmes (2006-09)				
12.	Ray Mathews (1951-59)	230	3,919	16.1	34
13.	Buddy Dial (1959-63)				
14.	Yancey Thigpen (1992-97)				
15.	Bennie Cunningham (1976-85)				
16.	Roy Jefferson (1965-69)				
17.	Eric Green (1990-94)				
18.	Antwaan Randle El (2002-05, 2010)				
19.	Ron Shanklin (1970-75)				
20.	Lynn Chandnois (1950-56)				
21.	Courtney Hawkins (1997-00)				
22.	Gary Ballman (1962-66)				
23.	Dwight Stone (1987-94)				
24.	Fran Rogel (1950-57)				
25.	Dick Hoak (1961-70)	146	1,452	9.9	8
26.	Val Jansante (1946-51)				
27.	Andre Hastings (1993-96)	143	1,566	10.9	9
28.	Walter Abercrombie (1982-87)				
29.	Mark Bruener (1995-03)				
30.	John Fuqua (1970-76)	135	1,247	9.2	3

ACTIVE RECEIVING LEADERS

Rank	Player	No.	Yds.	Avg.	TDs
1.	Hines Ward (1998-10)		11,702	12.3	83
2.	Heath Miller (2005-10)			11.3	29
3.	Antwaan Randle El (2002-05, 2010)				
4.	Mike Wallace (2009-10)				
5.	Mewelde Moore (2009-10)			8.0	3

Rank	Player		PATs		
1.	Gary Anderson (1982-93)	0.			
2.	Jeff Reed (2002-09)				
3.	Roy Gerela (1971-78)				
4.	Franco Harris (1972-83)	100.	0	0	600
5.	Hines Ward (1998-10)	#84.	**5	0	514
6.	Jerome Bettis (1996-05)				
7.	Norm Johnson (1995-98)				
8.	John Stallworth (1974-87)	#64.	0	0	
9.	Kris Brown (1999-01)	0.			
10.	Lynn Swann (1974-82)	+53.	0	0	318
11.	Mike Clark (1964-67)	0.	116		287
12.	Lou Michaels (1961-63)	0.	91	622	277
13.	Louis Lipps (1984-91)				
14.	Ray Mathews (1951-59)				
15.	Buddy Dial (1959-63)	42.	0	0	252
	Kordell Stewart (1995-02)				
17.	Elbie Nickel (1947-57)				
18.	Merril Hoge (1987-93)				
19.	Matt Bahr (1979-80)				
20.	Dick Hoak (1961-70)				
21.	Terry Bradshaw (1970-83)				
	John Henry Johnson (1960-65)				
23.	Tom Tracy (1958-63)				
24.	Roy Jefferson (1965-69)				
25.	Armand Niccolai (1934-42)	0.	59	40	179
26.	Joe Geri (1949-51)	12.			176
27.	Heath Miller (2005-10)	29.	0	0	174
	Walter Abercrombie (1982-87)				
29.	Barry Foster (1990-94)				
	Willie Parker (2004-09)	***28.	0	0	168

STEELERS ALL-TIME SCORING LEADERS

ACTIVE SCORING LEADERS

Rank	Player	TDs	PATs	FGs	Pts
	Hines Ward (1998-10)				
2.	Heath Miller (2005-10)		0	0	174
3.	Rashard Mendenhall (2008-2010)	20	0	0	120
	Mike Wallace (2009-10)				
5.	Ben Roethlisberger (2004-10)		0	0	84

#Includes 1 rushing TD @Includes 1 Safety ++Includes 5 receiving TDs ^Includes 5 return TDs +Includes 1 TD on Punt Return *Includes 4 rushing TDs, 3 TDs on Punt Returns **Includes 1 2-pt. Conversion ***Includes 4 receiving TDs

STEELERS ALL-TIME INTERCEPTION LEADERS

		TDs
736		2
		4
	8.8.	
	218 574 243	

ACTIVE INTERCEPTION LEADERS

Rank	Player	Int.	Yds.	Avg.	TDs
1.	Troy Polamalu (2003-10)	27		12.0	21
2.	Ike Taylor (2003-10)	11		10.8	1
3.	James Farrior (2002-10)				
4.	Rvan Clark (2006-10)				
5.	James Harrison (2002-2010)	5	80	16.0	0

STEELERS ALL-TIME SACK LEADERS

Rank	Player	QB Sacks
1.	Jason Gildon (1994-03)	
2.	L.C. Greenwood (1969-81)	73.5
3.	Joe Greene (1969-81)	
4.	Joey Porter (1999-06)	60.0
5.	Keith Willis (1982-87, 89-91)	
6.	Greg Lloyd (1988-97)	
7.	James Harrison (2002, 2004-10)	
8.	Dwight White (1971-80)	
9.	Aaron Smith (1999-10)	44.0
10.	Ernie Holmes (1972-77)	
11.	LaMarr Woodley (2007-10)	
12.	Kevin Greene (1993-95)	
13.	Gary Dunn (1977-87)	
14.	Clark Haggans (2001-07)	
15.	Steve Furness (1972-80)	
16.	Mike Merriweather (1982-87)	
	Chad Brown (1993-97, 2006)	
18.	Robin Cole (1977-87)	
19.	Jack Ham (1971-82)	
20.	Keith Gary (1983-88)	

ACTIVE SACK LEADERS

Rank	Player	QB Sacks
1.	James Harrison (2002, 2004-10)	49.0
2.	Aaron Smith (1999-10)	
3.	LaMarr Woodley (2007-10)	
4.	James Farrior (2002-10)	
5.	Brett Keisel (2002-10)	

STEELERS ALL-TIME FUMBLE RECOVERY LEADERS

Rank	Player	Fum. Rec.	TDs
1.	Ernie Stautner (1950-63)		0
2.	Jack Ham (1971-82)		0
3.	Donnie Shell (1974-87)		1
4.	Carnell Lake (1989-98)		2
	Joe Greene (1969-81)		0
6.	Jack Lambert (1974-84)		0
7.	Robin Cole (1977-87)		
	L.C. Greenwood (1969-81)		0
	Greg Lloyd (1988-97)		0
10.	Mel Blount (1970-83)		
	Mike Wagner (1971-80)		0

ACTIVE FUMBLE RECOVERY LEADERS

Rank	Player	Fum. Rec.	TDs
1.	James Farrior (2002-10)		0
2.	Aaron Smith (1999-10)	9	0
3.	LaMarr Woodley (2007-10)	7	1
4.	Troy Polamalu (2003-10)		1
5.	Ike Taylor (2003-10)		
	James Harrison (2002, 2004-2010)		



2010 Final Rosters

Depth Chart

- Depth Chart
- Alphabetical Roster
- Numerical Roster
- Roster by Position
- Roster by Experience
- Roster Moves
- How the 2010 Steelers Were Built

2010 PITTSBURGH STEELERS DEPTH CHART

OFFENSE

WR	86	HINES WARD (6-0, 205, 13)	82	Antwaan Randle El (5-10, 190, 9)	84	Antonio Brown (5-10, 186, R)
LT	72	JONATHAN SCOTT (6-6, 318, 5)	66	Tony Hills (6-5, 304, 3)		
LG	68	CHRIS KEMOEATU (6-3, 344, 6)	79	Trai Essex (6-5, 324, 6)	77	Dorian Brooks (6-2, 306, R)
С	64	DOUG LEGURSKY (6-1, 315, 2)	79	Trai Essex (6-5, 324, 6)		
RG	73	RAMON FOSTER (6-6, 325, 2)	79	Trai Essex (6-5, 324, 6)	<u>77</u>	Dorian Brooks (6-2, 306, R)
RT	71	FLOZELL ADAMS (6-7, 330, 13)	<u>61</u>	Chris Scott (6-4, 319, R)		
TE	83	HEATH MILLER (6-5, 256, 6)	89	Matt Spaeth (6-7, 270, 4)	85	David Johnson (6-2, 260, 2)
RB	34	RASHARD MENDENHALL (5-10, 225, 3)	21	Mewelde Moore (5-11, 209, 7)	33	Isaac Redman (6-0, 230, 1)
					27	Jonathan Dwyer (5-11, 239, R)
FB	85	DAVID JOHNSON (6-2, 260, 2)				
QB	7	BEN ROETHLISBERGER (6-5, 241, 7)	4	Byron Leftwich (6-5, 250, 8)	16	Charlie Batch (6-2, 216, 13)
WR	17	MIKE WALLACE (6-0, 199, 2)	<u>88</u>	Emmanuel Sanders (5-11, 180, R)	81	Arnaz Battle (6-1, 208, 8)

DEFENSE

DE	96	ZIGGY HOOD (6-3, 300, 2)	91	Aaron Smith (6-5, 298, 12)		
NT	98	CASEY HAMPTON (6-1, 325, 10)	76	Chris Hoke (6-2, 305, 9)	69	Steve McLendon (6-4, 280, 1)
DE	99	BRETT KEISEL (6-5, 285, 9)	93	Nick Eason (6-3, 305, 8)		
LOLB	56	LAMARR WOODLEY (6-2, 265, 4)	<u>97</u>	Jason Worilds (6-2, 262, R)		
LILB	51	JAMES FARRIOR (6-2, 243, 14)	57	Keyaron Fox (6-3, 235, 7)		
RILB	94	LAWRENCE TIMMONS (6-1, 234, 4)	50	Larry Foote (6-1, 239, 9)	<u>55</u>	Stevenson Sylvester (6-2, 231, R)
ROLB	92	JAMES HARRISON (6-0, 242, 7)				
LCB	20	BRYANT MCFADDEN (6-0, 190, 6)	37	Anthony Madison (5-9, 180, 5)	23	Keenan Lewis (6-0, 208, 2)
FS	25	RYAN CLARK (5-11, 205, 9)	29	Ryan Mundy (6-1, 209, 2)		
SS	43	TROY POLAMALU (5-10, 207, 8)	26	Will Allen (6-1, 200, 7)		
RCB	24	IKE TAYLOR (6-2, 195, 8)	22	William Gay (5-10, 190, 4)	<u>28</u>	Crezdon Butler (6-0, 191, R)

SPECIAL TEAMS

Р	13	JEREMY KAPINOS (6-1, 233, 3)				
PK	6	SHAUN SUISHAM (6-0, 200, 6)				
LS	60	GREG WARREN (6-3, 252, 6)	72	Jonathan Scott (6-6, 318, 5)	92	James Harrison (6-0, 242, 7)
Н	13	JEREMY KAPINOS (6-1, 233, 3)	82	Antwaan Randle El (5-10, 190, 9)		
KR	84	ANTONIO BROWN (5-10, 186, R)	88	Emmanuel Sanders 5-11, 180, R)	21	Mewelde Moore (5-11, 209, 7)
PR	84	ANTONIO BROWN (5-10, 186, R)	82	Antwaan Randle El (5-10, 190, 9)	21	Mewelde Moore (5-11, 209, 7)

Rookies

PITTSBURGH STEELERS 2010 ALPHABETICAL ROSTER

NO	NAME	POS	нт	ωт	DOB	AGE	EXP	COLLEGE	HOMETOWN	HOW ACQ	2010 GP/GS
71	Adams, Flozell	OT	6-7	338	05/18/75	35	13	Michigan State	Chicago, IL	FA '10	16/16
26	Allen, Will	S	6-1	200	06/17/82	28	7	Ohio State	Dayton, OH	FA '10	14/0
16	Batch, Charlie	QB	6-2	216	12/05/74	36	13	Eastern Michigan	Homestead, PA	FA '02	3/2
81	Battle, Arnaz	WR	6-1	208	02/22/80	30	8	Notre Dame	Dallas, TX	FA '10	15/0
77	Brooks, Dorian	OG	6-2	306	04/16/87	23	R	James Madison	Richmond, VA	FA '10	0/0
84	Brown, Antonio Butler, Crezdon	WR	5-10 6-0	186	07/10/88	22	R	Central Michigan	Miami, FL	D6b '10	9/0 4/0
28 25	Clark, Ryan	CB S	6-0 5-11	191 205	05/26/87 10/12/79	23 31	R 9	Clemson LSU	Asheville, NC Marrero, LA	D5b '10 UFA '06 (Was)	16/16
27	Dwyer, Jonathan	RB	5-11	203	07/26/89	21	R	Georgia Tech	Marietta, GA	D6a '10	1/0
93	Eason, Nick	DE	6-3	305	05/29/80	30	8	Clemson	Lyons, GA	FA '07	16/5
79	Essex, Trai	OG	6-5	324	12/05/82	28	6	Northwestern	Fort Wayne, IN	D3 '05	12/5
51	Farrior, James	LB	6-2	243	01/06/75	36	14	Virginia	Ettrick, VA	UFA '02 (NYJ)	16/16
50	Foote, Larry	LB	6-1	239	06/12/80	30	9	Michigan	Detroit, MI	FA '10	16/0
73	Foster, Ramon	OG	6-6	325	01/07/86	25	2	Tennessee	Henning, TN	FA '09	12/8
57	Fox, Keyaron	LB	6-3	235	01/24/82	29	7	Georgia Tech	Atlanta, GA	UFA '08 (KC)	16/0
22 98	Gay, William	CB NT	5-10 6-1	190 325	01/01/85	26 33	4 10	Louisville Texas	Tallahassee, FL	D5b '07 D1 '01	16/1 15/14
90 92	Hampton, Casey Harrison, James	LB	6-0	325 242	09/03/77 05/04/78	33	7	Kent State	Galveston, TX Akron, OH	FA '04	16/16
92 66	Hills, Tony	OT	6-5	304	11/04/84	26	3	Texas	Houston, TX	D4 '08	3/0
76	Hoke, Chris	NT	6-2	305	04/06/76	34	9	Brigham Young	Long Beach, CA	FA '01	15/1
96	Hood, Ziggy	DE	6-3	300	02/16/87	24	2	Missouri	Amarillo, TX	D1 '09	16/10
85	Johnson, David	ΤE	6-2	260	08/26/87	23	2	Arkansas State	Pine Bluff, AR	D7b '09	16/5
13	Kapinos, Jeremy	Р	6-1	233	08/23/84	26	3	Penn State	West Point, NY	FA '10	4/0
99	Keisel, Brett	DE	6-5	285	09/19/78	32	9	Brigham Young	Greybull, WY	D7b '02	11/11
68	Kemoeatu, Chris	OG	6-3	344	01/04/83	28	6	Utah	Kahuka, HI	D6 '05	15/15
4	Leftwich, Byron	QB	6-5	250	01/14/80	31	8	Marshall	Washington, DC	T '10 (T.B.)	1/0
64 23	Legursky, Doug Lewis, Keenan	C CB	6-1 6-0	315 208	06/09/86 05/17/86	24 24	2 2	Marshall Oregon State	Frankfurt, Germany New Orleans, LA	FA '08 D3c '09	16/4 9/0
37	Madison, Anthony	CB	5-9	180	10/08/81	29	5	Alabama	Thomasville, AL	FA '09	16/1
20	McFadden, Bryant	CB	6-0	190	11/21/81	29	6	Florida State	Hollywood, FL	T '10 (Arz)	16/16
69	McLendon, Steve	DT	6-4	280	01/03/86	25	1	Troy	Ozark, AL	FA' 09	7/0
34	Mendenhall, Rashard	RB	5-10	225	06/19/87	23	3	Illinois	Skokie, IL	D1 '08	16/16
83	Miller, Heath	ΤE	6-5	256	10/22/82	28	6	Virginia	Swords Creek, VA	D1 '05	14/14
21	Moore, Mewelde	RB	5-11	209	07/24/82	28	7	Tulane	Hammond, LA	UFA '08 (Min)	15/0
29	Mundy, Ryan	S	6-1	209	02/11/85	26	2	West Virginia	Pittsburgh, PA	D6b '08	16/2
43	Polamalu, Troy	S WR	5-10 5-10	207 185	04/19/81	29	8 9	Southern California Indiana	Tenmile, OR	D1 '03 FA '10	14/14
82 33	Randle El, Antwaan Redman, Isaac	RB	6-0	230	08/17/79 11/10/84	31 26	9 1	Bowie State	Riverdale, IL Paulsboro, NJ	FA 10 FA '09	16/0 16/0
7	Roethlisberger, Ben	QB	6-5	241	03/02/82	28	7	Miami (OH)	Cory Rawson, OH	D1 '04	12/12
88	Sanders, Emmanuel	WR	5-11	180	03/17/87	23	Ŕ	SMU	Bellville, TX	D3 '10	13/0
61	Scott, Chris	OT	6-4	319	08/04/87	23	R	Tennessee	Riverdale, GA	D5a '10	0/0
72	Scott, Jonathan	OT	6-6	318	01/10/83	28	5	Texas	Dallas, TX	FA '10	16/9
91	Smith, Aaron	DE	6-5	298	04/19/76	34	12	Northern Colorado	Colorado Springs, CO	D4 '99	6/6
89	Spaeth, Matt	TE	6-7	270	11/24/83	27	4	Minnesota	St. Michael, MN	D3 '07	14/13
6	Suisham, Shaun	K	6-0	200	12/29/81	29	6	Bowling Green	Wallaceburg, Ontario	FA '10	7/0
55 24	Sylvester, Stevenson	LB CB	6-2 6-2	231 195	07/18/88 05/05/80	22 30	R 8	Utah LA-Lafayette	Las Vegas, NV Gretna, LA	D5c '10 D4 '03	16/0 16/16
24 94	Taylor, Ike Timmons, Lawrence	LB	6-2 6-1	234	05/05/80	30 24	o 4	Florida State	Florence, SC	D4 03 D1 '07	16/15
17	Wallace, Mike	WR	6-0	199	08/01/86	24	2	Mississippi	New Orleans, LA	D3b '09	16/16
86	Ward. Hines	WR	6-0	205	03/08/76	34	13	Georgia	Forest Park, GA	D3b '98	16/15
60	Warren, Greg	LS	6-3	252	10/18/81	29	6	North Carolina	Goldsboro, NC	FA '05	16/0
56	Woodley, LaMarr	LB	6-2	265	11/03/84	26	4	Michigan	Saginaw, MI	D2 '07	16/16
97 PRA	Worilds, Jason CTICE SQUAD	LB	6-2	262	03/03/88	22	R	Virginia Tech	Carteret, NJ	D2 '10	14/0
87	Bright, Eugene	TE	6.4	260	04/18/85	25	1	Durduo	Bryn Mawr, PA	FA '09	0/0
	Cromartie-Smith, Da'Mon	S	6-4 6-2	268	04/18/85	25	R	Purdue UTEP	•		
42	,			210		23			Riverside, CA	FA '10	0/0
90	Ellis, Chris	LB	6-4	267	02/11/85	26	3	Virginia Tech	Hampton, VA	FA '10	0/0
19	Grisham, Tyler	WR	5-11	180	06/11/87	23	1	Clemson	Birmingham, AL	FA '09	0/0
	Harris, Sunny	DE	6-5	300	08/26/86	24	2	Oregon	Pensacola, FL	FA '10	0/0
67	Jolly, Kyle	OT	6-6	300	07/22/87	23	R	North Carolina	Powhatan, VA	FA '10	0/0
44 RES	Summers, Frank ERVE/INJURED LIST	RB	5-10	240	09/06/85	25	1	UNLV	Oakland, CA	D5b '09	0/0
74	Colon, Willie	OT	6-3	315	04/09/83	27	5	Hofstra	Bronx, NY	D4a '06	0/0
10	Dixon, Dennis	QB	6-3	209	01/11/85	26	3	Oregon	San Leandro, CA	D5 '08	2/2
31	Harris, Tuff	S	6-0	198	01/23/83	28	4	Montana	Colstrip, MT	FA '09	0/0
53 9	Pouncey, Maurkice	C P	6-4 6-3	304 230	07/24/89	21 27	R 4	Florida Baylor	Lakeland, FL	D1 '10 D4a '07	16/16 12/0
9 78	Sepulveda, Daniel Starks, Max	Р ОТ	6-3 6-8	230 345	01/12/84 01/10/82	27 29	4 7	Baylor Florida	Austin, TX Orlando, FL	D4a '07 D3 '04	12/0 7/7
80	Sweed, Limas	WR	6-4	220	12/25/84	29	3	Texas	Brenham, TX	D2 '08	0/0
	,				0, 0, 1		Ũ		,		0.0

Experience Includes 2010 Season Number of Players on Active Roster: 53

Head Coach:

Mike Tomlin

Assistants:

John Mitchell (asst head coach/defensive line); Dick LeBeau (defensive coordinator); Bruce Arians (offensive coordinator); Randy Fichtner (quarterbacks); Keith Butler (linebackers); James Daniel (tight ends); Al Everest (special teams); Harold Goodwin (offensive asst); Scottie Montgomery (wide receivers); Ray Horton (defensive backs); Amos Jones (asst special teams); Sean Kugler (offensive line); Jerry Olsavsky (defensive asst); Kirby Wilson (running backs); Garrett Giemont (strength and conditioning); Marcel Pastoor (asst strength and conditioning).

PITTSBURGH STEELERS 2010 NUMERICAL ROSTER

NO	NAME	POS	нт	wт	DOB	AGE	EXP	COLLEGE	HOMETOWN	HOW ACQ	2010 GP/GS
4	Byron Leftwich	QB	6-5	250	01/14/80	31	8	Marshall	Washington, DC	T '10 (T.B.)	1/0
6	Shaun Suisham	К	6-0	200	12/29/81	29	6	Bowling Green	Wallaceburg, Onatrio	FA '10	7/0
7	Ben Roethlisberger	QB	6-5	241	03/02/82	28	6	Miami (OH)	Cory Rawson, OH	D1 '04	12/12
13	Jeremy Kapinos	Р	6-1		08/23/84	26	3	Penn State	West Point, NY	FA '10	4/0
16	Charlie Batch	QB	6-2		12/05/74	36	13	Eastern Michigan	Homestead, PA	FA '02	3/2
17	Mike Wallace	WR	6-0	199	08/01/86	24	2	Mississippi	New Orleans, LA	D3b '09	16/16
20	Bryant McFadden	CB	6-0		11/21/81	29	6	Florida State	Hollywood, FL	T '10 (Arz)	16/16
21 22	Mewelde Moore	RB CB	5-11 5-10		07/24/82 01/01/85	28 26	7 4	Tulane Louisville	Hammond, LA	UFA '08 (Min)	15/0
22	William Gay Keenan Lewis	СВ	5-10 6-0	208	05/17/86	26 24	4	Oregon State	Tallahassee, FL New Orleans, LA	D5b '07 D3c '09	16/1 9/0
24	Ike Taylor	CB	6-2		05/05/80	30	8	LA-Lafayette	Gretna, LA	D3C 03	16/16
25	Ryan Clark	S	5-11		10/12/79	31	9	LSU	Marrero, LA	UFA '06 (Was)	16/16
26	Will Allen	S	6-1		06/17/82	28	7	Ohio State	Dayton, OH	FA '10	14/0
27	Jonathan Dwyer	RB	5-11		07/26/89	21	R	Georgia Tech	Marietta, GA	D6a '10	1/0
28	Crezdon Butler	СВ	6-0	191	05/26/87	23	R	Clemson	Asheville, NC	D5b '10	4/0
29	Ryan Mundy	S	6-1	209	02/11/85	26	2	West Virginia	Pittsburgh, PA	D6b '08	16/2
33	Isaac Redman	RB	6-0		11/10/84	26	1	Bowie State	Paulsboro, NJ	FA '09	16/0
34	Rashard Mendenhall	RB	5-10		06/19/87	23	3	Illinois	Skokie, IL	D1 '08	16/16
37	Anthony Madison	CB	5-9	180	10/08/81	29	5	Alabama	Thomasville, AL	FA '09	16/1
43	Troy Polamalu	S	5-10		04/19/81	29	8	Southern California	Tenmile, OR	D1 '03	14/14
50	Larry Foote	LB	6-1		06/12/80	30	9	Michigan	Detroit, MI	FA '10	16/0
51	James Farrior	LB	6-2		01/06/75	36	14	Virginia	Ettrick, VA	UFA '02 (NYJ)	16/16
55 56	Stevenson Sylvester LaMarr Woodley	LB LB	6-2 6-2		07/18/88 11/03/84	22 26	R 4	Utah Michigan	Las Vegas, NV Saginaw, MI	D5c '10 D2 '07	16/0 16/16
57	Keyaron Fox	LB	6-3		01/24/82	20	7	Georgia Tech	Atlanta, GA	UFA '08 (KC)	16/0
60	Greg Warren	LS	6-3		10/18/81	29	6	North Carolina	Goldsboro, NC	FA '05	16/0
61	Chris Scott	OT	6-4		08/04/87	23	R	Tennessee	Riverdale, GA	D5a '10	0/0
64	Doug Legursky	С	6-1	315	06/09/86	24	2	Marshall	Frankfurt, Germany	FA '08	16/4
66	Tony Hills	ОТ	6-5	304	11/04/84	26	3	Texas	Houston, TX	D4 '08	3/0
68	Chris Kemoeatu	OG	6-3		01/04/83	28	6	Utah	Kahuka, HI	D6 '05	15/15
69	Steve McLendon	DT	6-4	280	01/03/86	25	1	Troy	Ozark, AL	FA' 09	7/0
71	Flozell Adams	OT	6-7		05/18/75	35	13	Michigan State	Chicago, IL	FA '10	16/16
72	Jonathan Scott Ramon Foster	OT	6-6		01/10/83 01/07/86	28	5	Texas	Dallas, TX	FA '10	16/9
73 76	Chris Hoke	OG NT	6-6 6-2		01/07/86	25 34	2 9	Tennessee Brighom Voung	Henning, TN	FA '09 FA '01	12/8 15/1
76	Dorian Brooks	OG	6-2 6-2		04/06/78	34 23	9 R	Brigham Young James Madison	Long Beach, CA	FA '10	0/0
79	Trai Essex	OG	6-2 6-5		12/05/82	23 28	6	Northwestern	Richmond, VA Fort Wayne, IN	D3 '05	12/5
81	Arnaz Battle	WR	6-1		02/22/80	30	8	Notre Dame	Dallas, TX	FA '10	15/0
82	Antwaan Randle El	WR	5-10		08/17/79	31	9	Indiana	Riverdale, IL	FA '10	16/0
83	Heath Miller	TE	6-5		10/22/82	28	6	Virginia	Swords Creek, VA	D1 '05	14/14
84	Antonio Brown	WR	5-10	186	07/10/88	22	R	Central Michigan	Miami, FL	D6b '10	9/0
85	David Johnson	TE	6-2	260	08/26/87	23	2	Arkansas State	Pine Bluff, AR	D7b '09	16/5
86	Hines Ward	WR	6-0		03/08/76	34	13	Georgia	Forest Park, GA	D3b '98	16/15
88	Emmanuel Sanders	WR	5-11	180	03/17/87	23	R	SMU	Bellville, TX	D3 '10	13/0
89	Matt Spaeth	TE	6-7		11/24/83	27	4	Minnesota	St. Michael, MN	D3 '07	14/13
91	Aaron Smith	DE	6-5		04/19/76	34	12	Northern Colorado	Colorado Springs, CO	D4 '99	6/6
92	James Harrison	LB	6-0		05/04/78	32	7	Kent State	Akron, OH	FA '04	16/16
93	Nick Eason	DE	6-3	305	05/29/80	30	8	Clemson	Lyons, GA	FA '07	16/5
94	Lawrence Timmons	LB	6-1		05/14/86	24	4	Florida State	Florence, SC	D1 '07	16/15
96	Ziggy Hood	DE	6-3		02/16/87	24	2	Missouri	Amarillo, TX	D1 '09	16/10
97 98	Jason Worilds	LB NT	6-2 6-1		03/03/88	22	R 10	Virginia Tech	Carteret, NJ	D2 '10	14/0
90 99	Casey Hampton	DE	6-5		09/03/77 09/19/78	33 32	9	Texas Brighom Voung	Galveston, TX	D1 '01	15/14 11/11
	Brett Keisel	DE	6-9	200	09/19/70	32	9	Brigham Young	Greybull, WY	D7b '02	11/11
			F 44	400	00/44/07	22	4	Clamaan			0/0
19	Tyler Grisham	WR			06/11/87	23	1	Clemson	Birmingham, AL	FA '09	0/0
42	Da'Mon Cromartie-Smith	S	6-2	210	02/19/87	23	R	UTEP	Riverside, CA	FA '10	0/0
44	Frank Summers	RB	5-10		09/06/85	25	1	UNLV	Oakland, CA	D5b '09	0/0
67	Kyle Jolly	OT	6-6		07/22/87	23	R	North Carolina	Powhatan, VA	FA '10	0/0
	Sunny Harris	DE	6-5		08/26/86	24	2	Oregon	Pensacola, FL	FA '10	0/0
87	Eugene Bright	ΤE	6-4		04/18/85	25	1	Purdue	Bryn Mawr, PA	FA '09	0/0
90	Chris Ellis	LB	6-4	267	02/11/85	26	3	Virginia Tech	Hampton, VA	FA '10	0/0
	ERVE/INJURED LIST										
9	Daniel Sepulveda	Р	6-3		01/12/84	27	4	Baylor	Austin, TX	D4a '07	12/0
10	Dennis Dixon	QB	6-3	209	01/11/85	26	3	Oregon	San Leandro, CA	D5 '08	2/2
31	Tuff Harris	S	6-0		01/23/83	28	4	Montana	Colstrip, MT	FA '09	0/0
53	Maurkice Pouncey	C	6-4		07/24/89	21	R	Florida	Lakeland, FL	D1 '10	16/16
74 79	Willie Colon	OT	6-3		04/09/83	26	5	Hofstra	Bronx, NY	D4a '06	0/0
78 80	Max Starks Limas Sweed	OT WR	6-8 6-4		01/10/82 12/25/84	29 26	7 3	Florida Texas	Orlando, FL Brenham, TX	D3 '04 D2 '08	7/7 0/0
00	Lindo Oweed	**11	04	220	12/20/04	20	5	10/00	Bronnam, TA	52 00	0/0

Experience Includes 2010 Season Number of Players on Active Roster: 53

Head Coach: Assistants:

Mike Tomlin

John Mitchell (asst head coach/defensive line); Dick LeBeau (defensive coordinator); Bruce Arians (offensive coordinator); Randy Fichtner (quarterbacks); Keith Butler (linebackers); James Daniel (tight ends); Al Everest (special teams); Harold Goodwin (offensive asst); Scottie Montgomery (wide receivers); Ray Horton (defensive backs); Amos Jones (asst special teams); Sean Kugler (offensive line); Jerry Olsavsky (defensive asst); Kirby Wilson (running backs); Garrett Giemont (strength and conditioning); Marcel Pastoor (asst strength and conditioning).

2010 PITTSBURGH STEELERS BY POSITION

NO NAME POS HT DOB AGE EXP COLLEGE HOMETOWN HOW ACQ 2010 GP/GS QUARTERBACKS (3) 4 Byron Leftwich QB 6-5 250 01/14/80 31 8 Marshall Washington, DC T '10 (T.B.) 1/0													
		QB	6-5	250	01/14/80	31	8	Marshall	Washington, DC	T '10 (T.B.)	1/0		
7	Ben Roethlisberger	QB	6-5		03/02/82	28	7	Miami (OH)	Cory Rawson, OH	D1 '04	12/12		
16	Charlie Batch	QB	6-2	216	12/05/74	36	13	Eastern Michigan	Homestead, PA	FA '02	3/2		
	NING BACKS (4)	пп	E 44	200	07/04/00	20	7	Tulana			15/0		
21 27	Mewelde Moore Jonathan Dwyer	RB RB	5-11 5-11		07/24/82 07/26/89	28 21	7 R	Tulane Georgia Tech	Hammond, LA Marietta, GA	UFA '08 (Min) D6a '10	15/0 1/0		
33	Isaac Redman	RB	6-0		11/10/84	26	1	Bowie State	Paulsboro, NJ	FA '09	16/0		
34	Rashard Mendenhall	RB	5-10	225	06/19/87	23	3	Illinois	Skokie, IL	D1 '08	16/16		
	RECEIVERS (6)		~ ~	400	00/04/00	0.4	0				40/40		
17 81	Mike Wallace Arnaz Battle	WR WR	6-0 6-1		08/01/86 02/22/80	24 30	2 8	Mississippi Notre Dame	New Orleans, LA Dallas, TX	D3b '09 FA '10	16/16 15/0		
82	Antwaan Randle El	WR	5-10		08/17/79	31	9	Indiana	Riverdale, IL	FA '10	16/0		
86	Hines Ward	WR	6-0	205	03/08/76	34	13	Georgia	Forest Park, GA	D3b '98	16/15		
84	Antonio Brown	WR	5-10		07/10/88	22	R	Central Michigan	Miami, FL	D6b '10	9/0		
88 TICH	Emmanuel Sanders T ENDS (3)	WR	5-11	180	03/17/87	23	R	SMU	Bellville, TX	D3 '10	13/0		
83	Heath Miller	TE	6-5	256	10/22/82	28	6	Virginia	Swords Creek, VA	D1 '05	14/14		
85	David Johnson	TE	6-2		08/26/87	23	2	Arkansas State	Pine Bluff, AR	D7b '09	16/5		
89	Matt Spaeth	ΤE	6-7	270	11/24/83	27	4	Minnesota	St. Michael, MN	D3 '07	14/13		
	NSIVE LINEMEN (9)												
61	Chris Scott	OT	6-4		08/04/87	23	R	Tennessee	Riverdale, GA	D5a '10	0/0		
64 66	Doug Legursky Tony Hills	С ОТ	6-1 6-5		06/09/86 11/04/84	24 26	2 3	Marshall Texas	Frankfurt, Germany Houston, TX	FA '08 D4 '08	16/4 3/0		
68	Chris Kemoeatu	OG	6-3		01/04/83	28	6	Utah	Kahuka, HI	D4 00 D6 '05	15/15		
71	Flozell Adams	OT	6-7		05/18/75	35	13	Michigan State	Chicago, IL	FA '10	16/16		
72	Jonathan Scott	OT	6-6		01/10/83	28	5	Texas	Dallas, TX	FA '10	16/9		
73	Ramon Foster	OG	6-6		01/07/86	25	2	Tennessee	Henning, TN	FA '09	12/8		
77 79	Dorian Brooks Trai Essex	OG OG	6-2 6-5		04/16/87 12/05/82	23 28	R 6	James Madison Northwestern	Richmond, VA Fort Wayne, IN	FA '10 D3 '05	0/0 12/5		
	CIALISTS (3)	00	0-5	524	12/03/02	20	0	Northwestern	i on wayne, ny	23 03	12/5		
6	Shaun Suisham	К	6-0	200	12/29/81	29	6	Bowling Green	Wallaceburg, Ontario	FA '10	7/0		
13	Jeremy Kapinos	Р	6-1		08/23/84	26	3	Penn State	West Point, NY	FA '10	4/0		
60	Greg Warren	LS	6-3	252	10/18/81	29	6	North Carolina	Goldsboro, NC	FA '05	16/0		
					г	FFFN	ISE (25	5					
DEFE	NSIVE LINEMEN (7)				-			<i>'</i>)					
69	Steve McLendon	DT	6-4	280	01/03/86	25	1	Troy	Ozark, AL	FA' 09	7/0		
76	Chris Hoke	NT	6-2		04/06/76	34	9	Brigham Young	Long Beach, CA	FA '02	15/1		
91 93	Aaron Smith Nick Eason	DE DE	6-5 6-3		04/19/76 05/29/80	34 30	12 8	Northern Colorado	Colorado Springs, CO	D4 '99 FA '07	6/6		
93 96	Ziggy Hood	DE	6-3		02/16/87	30 24	2	Clemson Missouri	Lyons, GA Amarillo, TX	D1 '09	16/5 16/10		
98	Casey Hampton	NT	6-1		09/03/77	33	10	Texas	Galveston, TX	D1 '01	15/14		
99	Brett Keisel	DE	6-5	285	09/19/78	32	9	Brigham Young	Greybull, WY	D7b '02	11/11		
	BACKERS (8)		~ .						D () () (54.40	10/0		
50 51	Larry Foote James Farrior	LB LB	6-1 6-2		06/12/80 01/06/75	30 36	9 14	Michigan Virginia	Detroit, MI Ettrick, VA	FA '10 UFA '02 (NYJ)	16/0 16/16		
55	Stevenson Sylvester	LB	6-2		07/18/88	22	R	Utah	Las Vegas, NV	D5c '10	16/0		
56	LaMarr Woodley	LB	6-2		11/03/84	26	4	Michigan	Saginaw, MI	D2 '07	16/16		
57	Keyaron Fox	LB	6-3		01/24/82	29	7	Georgia Tech	Atlanta, GA	UFA '08 (KC)	16/0		
92	James Harrison	LB	6-0		05/04/78	32	7	Kent State	Akron, OH	FA '04	16/16		
94 97	Lawrence Timmons Jason Worilds	LB LB	6-1 6-2		05/14/86 03/03/88	24 22	4 R	Florida State Virginia Tech	Florence, SC Carteret, NJ	D1 '07 D2 '10	16/15 14/0		
	INSIVE BACKS (10)	LD	02	202	00/00/00	~~		Virginia reon			14/0		
20	Bryant McFadden	CB	6-0		11/21/81	29	6	Florida State	Hollywood, FL	T '10 (Arz)	16/16		
22 23	William Gay Keenan Lewis	CB CB	5-10 6-0		01/01/85 05/17/86	26 24	4 2	Louisville Oregon State	Tallahassee, FL New Orleans, LA	D5b '07 D3c '09	16/1 9/0		
23 24	Ike Taylor	CB	6-2		05/05/80	30	8	LA-Lafayette	Gretna, LA	D3C 03 D4 '03	16/16		
25	Ryan Clark	S	5-11		10/12/79	31	9	LSU	Marrero, LA	UFA '06 (Was)	16/16		
26	Will Allen	S	6-1	200	06/17/82	28	8	Ohio State	Dayton, OH	FA '10	14/0		
28	Crezdon Butler	CB	6-0		05/26/87	23	R	Clemson	Asheville, NC	D5b '10	4/0		
29 37	Ryan Mundy Anthony Madison	S CB	6-1 5-9		02/11/85 10/08/81	26 29	2 5	West Virginia Alabama	Pittsburgh, PA Thomasville, AL	D6b '08 FA '09	16/2 16/1		
43	Troy Polamalu	S	5-9 5-10		04/19/81	29 29	8	Southern California	Tenmile, OR	D1 '03	14/14		
	TICE SQUAD	-					-		,				
19	Tyler Grisham	WR	5-11		06/11/87	23	1	Clemson	Birmingham, AL	FA '09	0/0		
42	Da'Mon Cromartie-Smith	S	6-2		02/19/87	23	R	UTEP	Riverside, CA	FA '10	0/0		
44 67	Frank Summers Kyle Jolly	RB OT	5-10 6-6		09/06/85 07/22/87	25 23	1 D	UNLV North Carolina	Oakland, CA Powhatan, VA	D5b '09 FA '10	0/0 0/0		
67 77-D	Sunny Harris	DE	ю-ю 6-5		07/22/87	23 24	R 2	Oregon	Pownatan, VA Pensacola, FL	FA 10 FA 10	0/0		
87	Eugene Bright	TE	6-4		04/18/85	25	1	Purdue	Bryn Mawr, PA	FA '09	0/0		
90	Chris Ellis	LB	6-4		02/11/85	26	3	Virginia Tech	Hampton, VA	FA '10	0/0		
	RVE/INJURED LIST												
9	Daniel Sepulveda	P	6-3		01/12/84	27	4	Baylor	Austin, TX	D4a '07	12/0		
10 31	Dennis Dixon Tuff Harris	QB S	6-3 6-0		01/11/85 01/23/83	26 28	3 4	Oregon Montana	San Leandro, CA Colstrip, MT	D5 '08 FA '09	2/2 0/0		
53	Maurkice Pouncey	C	6-4		07/24/89	20	R	Florida	Lakeland, FL	D1 '10	16/16		
74	Willie Colon	OT	6-3	315	04/09/83	27	5	Hofstra	Bronx, NY	D4a '06	0/0		
78	Max Starks	OT	6-8		01/10/82	29	7	Florida	Orlando, FL	D3 '04	7/7		
80	Limas Sweed	WR	6-4	220	12/25/84	26	3	Texas	Brenham, TX	D2 '08	0/0		
					Experience		doc 20	10 Seecon					

Experience Includes 2010 Season Number of Players on Active Roster: 53

Number of Players on Active Mike Tomlin

Head Coach: Assistants:

John Mitchell (asst head coach/defensive line); Dick LeBeau (defensive coordinator); Bruce Arians (offensive coordinator); Randy Fichtner (quarterbacks); Keith Butler (linebackers); James Daniel (tight ends); Al Everest (special teams); Harold Goodwin (offensive asst); Scottie Montgomery (wide receivers); Ray Horton (defensive backs); Amos Jones (asst special teams); Sean Kugler (offensive line); Jerry Olsavsky (defensive asst); Kirby Wilson (running backs); Garrett Giemont (strength and conditioning); Marcel Pastoor (asst strength and conditioning).

2010 PITTSBURGH STEELERS BY EXPERIENCE

	2010111										2010 GP/GS
NO 14th	NAME YEAR (1)	POS	нт	wт	DOB	AGE	EXP	COLLEGE	HOMETOWN	HOW ACQ	2010 GP/GS
51 13th	Farrior, James YEAR (3)	LB	6-2	243	01/06/75	36	14	Virginia	Ettrick, VA	UFA '02 (NYJ)	16/16
71	Adams, Flozell	OT	6-7	338	05/18/75	35	13	Michigan State	Chicago, IL	FA '10	16/16
16	Batch, Charlie	QB	6-2	216	12/05/74 03/08/76	36	13	Eastern Michigan	Homestead, PA	FA '02	3/2
86 12th	Ward, Hines YEAR (1)	WR	6-0	205	03/08/76	34	13	Georgia	Forest Park, GA	D3b '98	16/15
91 10th	Smith, Aaron YEAR (1)	DE	6-5	298	04/19/76	34	12	Northern Colorado	Colorado Springs, CO	D4 '99	6/6
98 9th \	Hampton, Casey (EAR (5)	NT	6-1	325	09/03/77	33	10	Texas	Galveston, TX	D1 '01	15/14
25	Clark, Ryan	s	5-11	205	10/12/79	31	9	LSU	Marrero, LA	UFA '06 (Was)	16/16
50 76	Foote, Larry Hoke, Chris	LB NT	6-1 6-2	239 305	06/12/80 04/06/76	30 34	9 9	Michigan Brigham Young	Detroit, MI Long Beach, CA	FA '10 FA '01	16/0 15/1
99	Keisel, Brett	DE	6-5	285	09/19/78	34	9	Brigham Young	Greybull, WY	D7b '02	11/11
82	Randle El, Antwaan	WR	5-10	185	08/17/79	31	9	Indiana	Riverdale, IL	FA '10	16/0
	(EAR (5)						_				
81 93	Battle, Arnaz Eason, Nick	WR DE	6-1 6-3	208 305	02/22/80 05/29/80	30 30	8 8	Notre Dame Clemson	Dallas, TX Lyons, GA	FA '10 FA '07	15/0 16/5
4	Byron Leftwich	QB	6-5	250	01/14/80	31	8	Marshall	Washington, DC	T '10 (T.B.)	1/0
43	Polamalu, Troy	S	5-10		04/19/81	29	8	Southern California	Tenmile, OR	D1 '03	14/14
24	Taylor, Ike (EAR (5)	СВ	6-2	195	05/05/80	30	8	LA-Lafayette	Gretna, LA	D4 '03	16/16
26	Allen, Will	s	6-1	200	06/17/82	28	7	Ohio State	Dayton, OH	FA '10	14/0
57	Fox, Keyaron	LB	6-3	235	01/24/82	29	7	Georgia Tech	Atlanta, GA	UFA '08 (KC)	16/0
92	Harrison, James	LB	6-0	242	05/04/78	32	7	Kent State Tulane	Akron, OH	FA '04	16/16
21 7	Moore, Mewelde Roethlisberger, Ben	RB QB	5-11 6-5	209 241	07/24/82 03/02/82	28 28	7 7	Miami (OH)	Hammond, LA Cory Rawson, OH	UFA '08 (Min) D1 '04	15/0 12/12
611 1	FEAR (6) Essex, Trai	OG	6-5	324	12/05/82	28	6	Northwestern	Fort Wayne, IN	D3 '05	12/5
68	Kemoeatu, Chris	ŌĠ	6-3	344	01/04/83	28	6	Utah	Kahuka, HI	D6 '05	15/15
20	McFadden, Bryant	CB	6-0	190	11/21/81 10/22/82	29	6	Florida State	Hollywood, FL	T '10 (Arz)	16/16
83 6	Miller, Heath Suisham, Shaun	TE K	6-5 6-0	256 200	10/22/82	28 29	6 6	Virginia Bowling Green	Swords Creek, VA Wallaceburg, Ontario	D1 '05 FA '10	14/14 7/0
60	Warren, Greg	LS	6-3	252	10/18/81	29	6	North Carolina	Goldsboro, NC	FA '05	16/0
	(EAR (2)										
37	Madison, Anthony	CB	5-9	180	10/08/81	29	5	Alabama	Thomasville, AL	FA '09	16/1
72 4th \	Scott, Jonathan (EAR (4)	ОТ	6-6	318	01/10/83	28	5	Texas	Dallas, TX	FA '10	16/9
22	Gay, William	СВ	5-10		01/01/85	26	4	Louisville	Tallahassee, FL	D5b '07	16/1
89 94	Spaeth, Matt	TE LB	6-7	270	11/24/83	27 24	4 4	Minnesota	St. Michael, MN	D3 '07	14/13
94 56	Timmons, Lawrence Woodley, LaMarr	LB	6-1 6-2	234 265	05/14/86 11/03/84	24 26	4	Florida State Michigan	Florence, SC Saginaw, MI	D1 '07 D2 '07	16/15 16/16
	(EAR (3)							-	-		
66 13	Hills, Tony	OT P	6-5 6-1	304 233	11/04/84 08/23/84	26 26	3 3	Texas Penn State	Houston, TX West Point, NY	D4 '08 FA '10	3/0 4/0
34	Kapinos, Jeremy Mendenhall, Rashard	RB		233	06/19/87	20	3	Illinois	Skokie, IL	D1 '08	16/16
2nd ` 73	YEAR (7) Foster, Ramon	OG	6-6	325	01/07/86	25	2	Tennessee	Henning, TN	FA '09	12/8
96	Hood, Ziggy	DE	6-3	300	02/16/87	23	2	Missouri	Amarillo, TX	D1 '09	16/10
85	Johnson, David	TE	6-2	260	08/26/87	23	2	Arkansas State	Pine Bluff, AR	D7b '09	16/5
64 23	Legursky, Doug Lewis, Keenan	C CB	6-1 6-0	315 208	06/09/86 05/17/86	24 24	2 2	Marshall Oregon State	Frankfurt, Germany New Orleans, LA	FA '08 D3c '09	16/4 9/0
29	Mundy, Ryan	S	6-1	209	02/11/85	26	2	West Virginia	Pittsburgh, PA	D6b '08	16/2
17 1st)	Wallace, Mike (EAR (2)	WR	6-0	199	08/01/86	24	2	Mississippi	New Orleans, LA	D3b '09	16/16
69	McLendon, Steve	DT	6-4	280	01/03/86	25	1	Troy	Ozark, AL	FA' 09	7/0
33 ROO	Redman, Isaac KIES (8)	RB	6-0	230	11/10/84	26	1	Bowie State	Paulsboro, NJ	FA '09	16/0
77	Brooks, Dorian	OG	6-2	306	04/16/87	23	R	James Madison	Richmond, VA	FA '10	0/0
84 28	Brown, Antonio Butler, Crezdon	WR CB	5-10 6-0	186 191	07/10/88 05/26/87	22 23	R R	Central Michigan Clemson	Miami, FL Asheville, NC	D6b '10 D5b '10	9/0 4/0
27	Dwyer, Jonathan	RB	5-11		07/26/89	21	R	Georgia Tech	Marietta, GA	D6a '10	1/0
88	Sanders, Emmanuel	WR	5-11	180	03/17/87	23	R	SMU	Bellville, TX	D3 '10	13/0
61 55	Scott, Chris Sylvester, Stevenson	OT	6-4	319	08/04/87	23 22	R R	Tennessee	Riverdale, GA	D5a '10	0/0
55 97	Worilds, Jason	LB LB	6-2 6-2	231 262	07/18/88 03/03/88	22	R	Utah Virginia Tech	Las Vegas, NV Carteret, NJ	D5c '10 D2 '10	16/0 14/0
PRAC	TICE SQUAD							0			
87 42	Bright, Eugene Cromartie-Smith, Da'Mon	TE S	6-4 6-2	268 210	04/18/85 02/19/87	25 23	1 R	Purdue UTEP	Bryn Mawr, PA Riverside, CA	FA '09 FA '10	0/0 0/0
90	Ellis, Chris	LB	6-4	267	02/13/07	26	3	Virginia Tech	Hampton, VA	FA '10	0/0
19	Grisham, Tyler	WR	5-11	180	06/11/87	23	1	Clemson	Birmingham, AL	FA '09	0/0
	Harris, Sunny	DE	6-5	300	08/26/86	24	2	Oregon	Pensacola, FL	FA '10	0/0
67 44	Jolly, Kyle Summers, Frank	OT RB	6-6 5-10	300 240	07/22/87 09/06/85	23 25	R 1	North Carolina UNLV	Powhatan, VA Oakland, CA	FA '10 D5b '09	0/0
	RVE/INJURED LIST	КD	5-10	240	09/00/05	25		UNLV	Oakland, CA	D20 09	
74	Colon, Willie	ОТ	6-3	315	04/09/83	27	5	Hofstra	Bronx, NY	D4a '06	0/0
10	Dixon, Dennis	QB	6-3	209	01/11/85	26	3	Oregon	San Leandro, CA	D5 '08	2/2
31 53	Harris, Tuff Pouncey, Maurkice	S C	6-0 6-4	198 304	01/23/83 07/24/89	28 21	4 R	Montana Florida	Colstrip, MT Lakeland, FL	FA '09 D1 '10	0/0 16/16
9	Sepulveda, Daniel	Р	6-3	230	01/12/84	27	4	Baylor	Austin, TX	D4a '07	12/0
78	Starks, Max	OT	6-8	345	01/10/82	29	7	Florida	Orlando, FL	D3 '04	7/0
80	Sweed, Limas	WR	6-4	220	12/25/84	26	3	Texas	Brenham, TX	D2 '08	0/0

Experience Includes 2010 Season Number of Players on Active Roster: 53

Head Coach: Assistants: Mike Tomlin

Mike Tomin John Mitchell (asst head coach/defensive line); Dick LeBeau (defensive coordinator); Bruce Arians (offensive coordinator); Randy Fichtner (quarterbacks); Keith Butler (linebackers); James Daniel (tight ends); Al Everest (special teams); Harold Goodwin (offensive asst); Scottie Montgomery (wide receivers); Ray Horton (defensive backs); Amos Jones (asst special teams); Sean Kugler (offensive line); Jerry Olsavsky (defensive asst); Kirby Wilson (running backs); Garrett Giemont (strength and conditioning); Marcel Pastoor (asst strength and conditioning).

2010 ROSTER MOVES

5 /	_		
Date 1/7	Pos. Te	Name Eugene Bright	Transaction Signed contract
1/7	WR	Jason Chery	Signed contract
1/7	S	Tuff Harris	Signed contract
1/7	DT	Steve McClendon	Signed contract
1/7 1/7	RB RB	Isaac Redman Justin Vincent	Signed contract Signed contract
1/7	CB	Trae Williams	Signed contract
1/7	LB	Johnny Williams	Signed contract
1/7	DT	Scott Paxson	Signed contract
1/7 1/14	P Coach	Piotr Czech Sean Kugler	Signed contract Signed contract
1/19	LB	Derrick Doggett	Signed contract
1/21	Coach	AI Everest	Signed contract
1/29	Coach	Jerry Osalvsky	Signed contract
2/9 2/9	P WR	Adam Graessle Brandon London	Signed contract Signed contract
2/17	DB	David Pittman	Signed contract
2/25	NT	Casey Hampton	Signed contract
2/25	K	Jeff Reed	Designated as Franchise Player
3/8 3/8	WR S	Arnaz Battle Will Allen	Signed contract Signed contract
3/9	S	Ryan Clark	Signed contract
3/9	WR	Antwaan Randle El	Signed contract
3/9	OT	Jonathan Scott	Signed contract
3/15 4/12	LB DE	Larry Foote Nick Eason	Signed contract Signed contract
4/13	WR	Santonio Holmes	Traded to NYJ
4/13	Κ	Jeff Reed	Signed franchise tender
4/16	TE	Matt Speath	Signed contract tender
4/16 4/16	CB OT	William Gay Willie Colon	Signed contract tender Signed contract tender
4/19	P	Daniel Sepulveda	Signed contract tender
4/20	QB	Byron Leftwich	Traded from Tampa Bay for draft pick
4/21	CB	Bryant McFadden	Traded from Arizona for draft pick
4/26 4/26	C LB	Maurkice Pouncey Jason Worilds	Drafted Drafted
4/26	WR	Emmanuel Sanders	Drafted
4/26	LB	Thaddeus Gibson	Drafted
4/26	OT	Chris Scott	Drafted
4/26 4/26	CB LB	Crezdon Butler Stevenson Sylvester	Drafted Drafted
4/26	RB	Jonathan Dwyer	Drafted
4/26	WR	Antonio Brown	Drafted
4/26	DT	Doug Worthington	Drafted
4/26 4/26	OG S	Dorian Brooks Da'Mon Cromartie-Smith	Signed contract Rookie FA Signed contract Rookie FA
4/26	ÖG	Kyle Jolly	Signed contract Rookie FA
4/26	DT	Demetrius Taylor	Signed contract Rookie FA
4/26	DT S	Cordarrow Thompson	Signed contract Rookie FA
4/26 4/26	LB	Justin Thornton Lindsey Witten	Signed contract Rookie FA Signed contract Rookie FA
4/27	C	Bradley Vierling	Signed contract Rookie FA
5/11	WR	Limas Sweed	Placed on Reserve/Injured List
5/11 6/7	WR LS	Isaiah Williams	Signed contract Waived/Released
6/7	LS	Jared Retkofsky Matt Stewart	Signed contract
6/15	WR	Emmanuel Sanders	Signed contract
6/15	LB	Thaddeus Gibson	Signed contract
6/15 6/15	LB RB	Stevenson Sylvester Jonathan Dwyer	Signed contract Signed contract
6/15	WR	Antonio Brown	Signed contract
6/15	DT	Doug Worthington	Signed contract
6/15	WR	Jason Chery	Waived/Released
6/15 6/15	CB DT	Trae Williams Cordarrow Thompson	Waived/Released Waived/Released
6/15	C	Bradley Vierling	Waived/Released
6/15	Κ	Pietr Czech	Waived/Released
6/15 6/15	LB	Derrick Doggett	Waived/Released
6/15 6/16	P S	Adam Graessle Da'Mon Cromartie-Smith	Waived/Released Waived/Released
6/16	OT	Chris Scott	Signed contract
6/16	CB	Crezdon Butler	Signed contract
7/21	OT	Willie Colon	Place on Reserve/Injured list
7/21 7/29	OT LB	Adrian Jones Jason Worilds	Signed contract Signed contract
1120	-5		

		•	
7/29	LB	Johnny Williams	Waived/Released
7/29	LB	Lindsey Witten	Waived/Released
7/29	LS	Matt Stewart	Waived/Released
7/30	G/C	Maurkice Pouncey	Signed contract
7/30 7/30	OT LB	Flozell Adams Andre Frazier	Signed contract PUP list
7/30	OT	Chris Scott	PUP list
8/2	FB	Demetrius Taylor	Waived/Released
8/2	FB	Dwayne Wright	Claimed off waivers
8/8	S	Tuff Harris	Waived/Injured List
8/8	S	Da'mon Cromartie-Smith	Signed contract
8/12	LB	Andre Frazier	Placed on Reserve/Injured List
8/12	LB	Brandon Renkart	Signed contract
8/23 8/23	WR LS/LB	Isaiah Williams Matt Stewart	Waived/Released Signed contract
8/31	LB	Brandon Renkart	Waived/Released
8/31	OT	Adrian Jones	Released
8/31	RB	Dwayne Wright	Waived/Released
8/31	CB	David Pittman	Waived/Released
8/31	LB	Andre Frazier	Released
8/31	OT	Chris Scott	PUP List
9/3 9/3	TE OG	Eugene Bright Dorian Brooks	Released Released
9/3	OU	Kyle Jolly	Released
9/3	WR	Brandon London	Released
9/3	TE	Sean McHugh	Released
9/3	DT	Scott Paxson	Released
9/3	LS	Matt Stewart	Released
9/3	S	Justin Thornton	Released
9/3 9/3	RB LB	Justin Vincent Renauld Williams	Released
9/3 9/4	WR	Tyler Grisham	Released Released
9/4	WR	Stefan Logan	Released
9/4	LB	Patrick Bailey	Released
9/4	CB	Joe Burnett	Released
9/4	S	Da'Mon Cromartie Smith	
9/4	DE	Sunny Harris	Released
9/4 9/4	C DT	Justin Hartwig Steve McLendon	Released Released
9/4 9/4	FB	Frank Summers	Released
9/4	OG	Kraig Urbik	Released
9/4	DE	Doug Worthington	Released
9/6	TE	Eugene Bright	Signed to Practice Squad
9/6	OG	Dorian Brooks	Signed to Practice Squad
9/6 0/6	S	Da'Mon Cromartie Smith	Signed to Practice Squad
9/6 9/6	WR OT	Tyler Grisham Kyle Jolly	Signed to Practice Squad Signed to Practice Squad
9/6	DT	Steve McLendon	Signed to Practice Squad
9/6	FB	Frank Summers	Signed to Practice Squad
9/6	DE	Doug Worthington	Signed to Practice Squad
9/7	DE	Doug Worthington	Released from Practice Squad
9/7	DE	Al Woods	Signed to Practice Squad
9/18	QB	Byron Leftwich	Released
9/18 9/20	DT DT	Steve McLendon Steve McLendon	Signed to active roster Released
9/20	QB	Byron Leftwich	Re-signed to active roster
9/21	DT	Steve McLendon	Re-signed to practice squad
10/2	QB	Dennis Dixon	Placed on Reserve/Injured List
10/2	DT	Steve McLendon	Signed to active roster
10/4	QB	Ben Roethlisberger	Added to active roster from suspended list
10/7	DT	Steve McLendon	Released
10/11 10/30	DT LB	Steve McLendon Thaddeus Gibson	Re-signed to practice squad Waived/Released
10/30	DT	Steve McLendon	Signed to active roster
11/3	LB	Chris Ellis	Signed to practice squad
11/4	DE	Al Woods	Claimed by Tampa Bay off practice squad
11/4	DE	Sunny Harris	Signed to practice squad
11/10	OT	Max Starks	Placed on Reserve/Injured List
11/10	OT	Chris Scott	Added to active roster off of PUP list
11/16 11/16	K K	Jeff Reed Shaun Suisham	Released Signed contract
12/7	r P	Daniel Sepulveda	Placed on Reserve/Injured List
12/7	P	Jeremy Kapinos	Signed contract
2/5/11	С	Maurkice Pouncey	Placed on Reserve/Injured List
2/5/11	OG	Dorian Brooks	Signed to active roster


HOW THE 2010 STEELERS WERE BUILT

Year-Record (Finish)		Draft Choices (34)		Unre	e Agents (20) estricted Free Agents le (2)	(4)
1998: 7-9 (3 rd AFC Central)	WR	Hines Ward	(#3b)			
1999: 6-10 (4 th AFC Central)	DE	Aaron Smith	(#4)			
2001: 13-3 (1 st AFC Central)	DT	Casey Hampton	(#1)	DT	Chris Hoke	FA
2002: 11-5-1 (1 st AFC North)	DE	Brett Keisel	(#7b)	QB LB	Charlie Batch James Farrior	FA UFA (NYJ)
2003: 6-10 (3 rd AFC North)	S CB	Troy Polamalu Ike Taylor	(#1) (#4)			
2004: 15-1 (1 st AFC North)	QB OT	Ben Roethlisberger *Max Starks	(#1) (#3)	LB	James Harrison	FA
2005: 11-5 (2 nd AFC North)	TE OT OG	Heath Miller Trai Essex Chris Kemoeatu	(#1) (#3) (#6)	LS	Greg Warren	FA
2006: 8-8 (T-2 nd AFC North)	OT	*Willie Colon	(#4a)	S	Ryan Clark	UFA (Was)
2007: 10-6 (1 st AFC North)	LB LB TE P CB	Lawrence Timmons LaMarr Woodley Matt Spaeth *Daniel Sepulveda William Gay	(#1) (#2) (#3) (#4a) (#5b)	DE	Nick Eason	FA
2008: 12-4 (1 st AFC North)	RB WR OT QB S	Rashard Mendenhall *Limas Sweed Tony Hills *Dennis Dixon Ryan Mundy	(#1) (#2) (#4) (#5) (#6b)	LB RB C	Keyaron Fox Mewelde Moore Doug Legursky	UFA (KC) UFA (Min) FA
2009: 9-7 (3 rd AFC North)	DE CB WR TE	Ziggy Hood Keenan Lewis Mike Wallace David Johnson	(#1) (#3b) (#3c) (#7b)	RB OT CB DT S	Isaac Redman Ramon Foster Anthony Madison Steve McLendon *Tuff Harris	FA FA FA FA FA
2010: 12-4 (T-1 st AFC North)	C LB WR OT CB LB RB WR	*Maurkice Pouncey Jason Worilds Emmanuel Sanders Chris Scott Crezdon Butler Stevenson Sylvester Jonathan Dwyer Antonio Brown	(#1) (#2) (#3) (#5a) (#5b) (#5c) (#6a) (#6b)	OT S WR LB WR CB QB OT K P OG	Flozell Adams Will Allen Arnaz Battle Larry Foote Antwaan Randle El Bryant McFadden Byron Leftwich Jonathan Scott Shaun Suisham Jeremy Kapinos Dorian Brooks	FA FA FA FA T (Arz) T (T.B.) FA FA FA FA

*Reserve/Injured List



Updated Bios







71 FLOZELL ADAMS

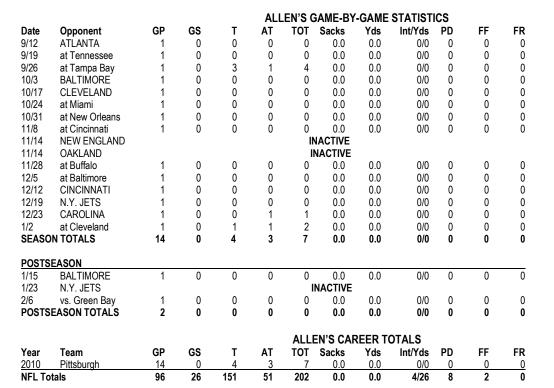
OT 6-7 338 13 MICHIGAN STATE

9/12 vs. Atlanta: Made his Steelers debut, starting at right tackle...made his 65th consecutive start on the offensive line (first 64 were for the Dallas Cowboys)...helped block for QB Dennis Dixon to throw for a career-high 236 yards...helped RB Rashard Mendenhall rush for 120 yards including the game winning 50-yard touchdown run in overtime...helped block for a Steelers' rushing attack that had 143 yards on the ground...helped the Steelers offense gain 354 total yards...9/19 at Tennessee: Made his 66th consecutive start on the offensive line...helped block for Steelers' rushers to gain 106 yards on the ground ... 9/26 at Tampa Bay: Made his 67th consecutive start on the offensive line ... helped block for a Steelers' rushing attack that gained 201 yards on the ground and 387 total yards...helped block for Mendenhall to have 143 yards rushing...helped block for QB Charlie Batch to throw for 186 yards and three first-half touchdowns...was part of an offensive line that did not commit any penalties or allow a sack...10/3 vs. Baltimore: Made his 68th consecutive start on the offensive line...helped block for Mendenhall to rush for 79 yards and two touchdowns and for Batch to throw for 141 yards...10/17 vs. Cleveland: Started his 69th consecutive game on the offensive line...helped block for Steelers' rushers to gain 121 yards on the ground...helped block for Mendenhall to rush for 84 yards and one touchdown and for QB Ben Roethlisberger to thrown for 257 yards and three touchdowns...was part of an offensive line that did not allow a sack for the second time this season...10/24 at Miami: Made his 70th consecutive start on the offensive line...helped block for Roethlisberger to throw for a season-high 302 yards and two touchdowns...left the game in the second quarter with an ankle injury and did not return...10/31 at New Orleans: Made his 71st consecutive start on the offensive line...helped block for Steelers' rushers to gain 108 yards on the ground and for Roethlisberger to throw for 195 yards...left the game with an ankle injury in the third guarter and did return to the game...11/8 at Cincinnati: Made his 72nd consecutive start on the offensive line...helped block for Steelers' rushers to gain 121 yards on the ground and for Roethlisberger to throw for 163 yards...11/14 vs. New England: Made his 73rd consecutive start on the offensive line...helped block for Roethlisberger to throw for a season-high 387 yards and three touchdowns and for the offense to gain 425 yards...11/21 vs. Oakland: Made his 74th consecutive start on the offensive line...helped block for Steelers' rushers to gain 162 yards on the ground, for Roethlisberger to throw for 275 yards and three touchdowns, and for the Steelers' offense to gain 431 yards of total offense...11/28 at Buffalo: Made his 75th consecutive start on the offensive line...helped block for Mendenhall to gain a seasonhigh 151 yards rushing...helped block for Steelers' rushers to gain a season-high 206 yards rushing and for Roethlisberger to throw for 246 yards...helped block for a Steelers' offense that had 426 total yards...12/5 at Baltimore: Made his 76th consecutive start on the offensive line...helped block for the Steelers' offense to gain 288 yards of total offense and for Roethlisberger to throw for 253 yards and one touchdown...left the game in the third quarter with an ankle injury and did not return...12/12 vs. Cincinnati: Made his 77th consecutive start on the offensive line...helped block for the Steelers' offense to gain 354 yards of total offense and for Roethlisberger to throw for 258 yards...12/19 vs. N.Y. Jets: Made his 78th consecutive start on the offensive line...helped block for Mendenhall to gain 100 yards rushing and for Roethlisberger to throw for 264 yards and one touchdown...12/23 vs. Carolina: Made his 79th consecutive start on the offensive line...helped block for a Steelers' offense to gain 408 yards and for Roethlisberger to throw for 320 yards and one touchdown...helped block for Steelers' rushers to gain 115 yards on the ground...1/2 at Cleveland: Made his 80th consecutive start on the offensive line...helped block for a Steelers' offense that gained 418 total yards and for Roethlisberger to throw for 280 yards with two touchdowns and no interceptions...AFC Divisional Game 1/15 vs. Baltimore: Made his eighth consecutive postseason start (first seven were for the Dallas Cowboys)...left the game in the first quarter because of an illness and did not return...AFC Championship Game 1/23 vs. N.Y. Jets: Made his ninth consecutive postseason start on the offensive line...helped block for a Steelers' offense to gain 287 total yards...helped block for Mendenhall to gain 121 yards rushing and one touchdown...was part of an offensive line that did not commit a penalty...Super Bowl XLV 2/6 vs. Green Bay: Made his 10th consecutive postseason start on the offensive line...helped block for Steelers' rushers to gain 126 yards on the ground and for the Steelers' offense to gain 387 total vards...helped block for Roethlisberger to throw for 263 yards and two touchdowns.

26 WILL ALLEN S 6-1 200 7 OHIO STATE

9/12 vs. Atlanta: Made his Steelers debut in the secondary and on special teams...had one special teams tackle....9/19 at Tennessee: Saw action on special teams for the second consecutive game...had one special teams tackle....9/26 at Tampa Bay: Played in his 85th career game...saw action on special teams and at safety...had four tackles...had one special teams tackle....10/3 vs. Baltimore: Played in his 86th career game...saw action on special teams and in the secondary...10/17 vs. Cleveland: Played in his fifth consecutive game on special teams and at safety...did not record any tackles...10/17 vs. Cleveland: Played in his sixth consecutive game on special teams...had one special teams tackle...10/31 at New Orleans: Saw action on special teams for the seventh consecutive game....11/8 at Cincinnati: Saw action on special teams for the eighth consecutive game....played in his 90th career game....had two special teams tackles...11/14 vs. New England: Was inactive due to a concussion....11/21 vs. Oakland: Was inactive due to a concussion....11/21 vs. Oakland: Was inactive due to a concussion.....11/21 vs. Cincinnati: Saw action on special teams for the 10th game this season....12/12 vs. Cincinnati: Saw action on special teams for the 11th game this season.....had one special teams for the 12th time this season....had two special teams tackles....12/32 vs. Carolina: Saw action on special teams for the 13th game this season....had one special teams for the 14th game this season....had two special teams tackles....for the season and third of his career on special teams....1/2 at Cleveland: Saw action on special teams and in the secondary for the 14th game this season....had two special teams tackles....for the season and third of his career on special teams....1/2 at Cleveland: Saw action on special teams tackles....for the season and third of his career on special teams....1/2 at Cleveland: Saw action on special teams and in the secondary for the 14th game this season....had two tackles....had o





Career Special Teams Tackles (74): 8 in '04, 14 in '05, 4 in '06, 15 in '07, 21 in '08, 12 in '10.

Additional Statistics: Recovered a fumble on special teams vs. Washington 11/25/07, vs. Carolina 12/30/07 and vs. Carolina 12/23/10.

						ALL	POSTS EN'S CA	SEASON REER T				
Year	Team	GP	GS	Т	AT	тот	Sacks	Yds	Int/Yds	PD	FF	FR
2010	Pittsburgh	2	0	0	0	0	0.0	0.0	0/0	0	0	0
NFL To	tals	4	0	1	0	1	0.0	0.0	0/0	0	0	0

Career Postseason Special Teams Tackles (3): 1 in '06 and 2 in '10.

16 CHARLIE BATCH QB 6-2 216 13 EASTERN MICHIGAN

9/12 vs. Atlanta: Dressed but did not play in the game ... 9/19 at Tennessee: Saw his first action of the season filling in for injured QB Dennis Dixon...played the final three quarters of the game...was 5-of-11 for 25 yards...only attempted four passes in the second half, completing two...9/26 at Tampa Bay: Made his first start of the 2010 season in place of injured quarterbacks Dennis Dixon and Byron Leftwich...started his fifth career game for the Steelers and first since the 2007 season finale at Baltimore...finished 12-of-17 for 186 yards, three touchdowns and two interceptions...his three touchdown passes gave him 60 for his career ...tied a career high for touchdown passes in a game and were the most for him since the 2006 season opener against Miami on Sept. 7 at Heinz Field...threw two touchdowns to WR Mike Wallace (46 and 41 yards)...threw a nine-yard touchdown to WR Hines Ward late in the first half...had a career-long 24-yard run in the second quarter...had his first multi-touchdown game since the 2007 season finale at Baltimore...10/3 vs. Baltimore: Started his sixth game for the Steelers (52nd overall)...finished 12-of-21 for 141 yards with one interception...10/17 vs. Cleveland: Served as the third guarterback...did not see action...10/24 at Miami: Served as the third guarterback...did not see action...10/31 at New Orleans: Served as the third guarterback...did not see action...11/8 at Cincinnati: Served as the third guarterback...did not see action...11/14 vs. New England: Served as the third quarterback...did not see action...11/21 vs. Oakland: Served as the third quarterback...did not see action...11/28 at Buffalo: Served as the third guarterback...did not see action...12/5 at Baltimore: Served as the third guarterback...did not see action...12/12 vs. Cincinnati: Served as the third guarterback...did not see action...12/19 vs. N.Y. Jets: Served as the third guarterback...did not see action...12/23 vs. Carolina: Served as the third quarterback...did not see action...1/2 at Cleveland: Served as the third quarterback...did not see action...AFC Divisional Game 1/15 vs. Baltimore: Served as third quarterback...did not see action...AFC Championship Game 1/23 vs. N.Y. Jets: Served as the third quarterback...did not see action...Super Bowl XLV 2/6 vs. Green Bay: Served as the third quarterback...did not see action.



DATOURO CAME DV CAME CTATICTICS



					BA	rch's (GAME-B	-GAME	STATIS	TICS				
								Yds/					Yds.	
Date	Opponent	GP	GS	Att	Cmp	Pct	Yds	Att	TD	Int	Lg	Sk	Lst	Rtg
9/12	ATLANTA	0	0	0	0	0.0	0	0.0	0	0	0	0	0	0.0
9/19	at Tennessee	1	0	11	5	45.5	25	2.3	0	0	15	2	6	52.5
9/19	at Tampa Bay	1	1	17	12	70.6	186	10.9	3	2	46t	0	0	106.5
10/3	BALTIMORE	1	1	21	12	57.1	141	6.7	0	1	34	2	15	57.8
10/17	CLEVELAND						VACTIVE							
10/24	at Miami						VACTIVE							
10/31	at New Orleans						VACTIVE							
11/8	at Cincinnati						VACTIVE							
11/14	NEW ENGLAND						ACTIVE							
11/21	OAKLAND						ACTIVE							
11/28	at Buffalo						ACTIVE							
12/5	at Baltimore						ACTIVE							
12/12	CINCINNATI						ACTIVE							
12/19	N.Y. JETS						ACTIVE							
12/23	CAROLINA						NACTIVE							
1/2	at Cleveland	•	•	40			NACTIVE	7.0	•	•	401			70.0
SEASU	N TOTALS	3	2	49	29	59.2	352	7.2	3	3	46t	4	21	76.2
POSTS	EASON													
1/15	BALTIMORE					11	VACTIVE							
1/23	N.Y. JETS					11	ACTIVE							
2/6	vs. Green Bay					11	VACTIVE							
POSTS	EASON TOTALS	0	0	0	0	0.0	0	0.0	0	0	0	0	0	0.0
						DAT	CH'S CA							
						DAI		Yds/	JIALO				Yds.	
Year	Team	GP	GS	Att	Cmp	Pct	Yds	Att	TD	Int	Lg	Sk	Lst	Rtg
2010	Pittsburgh	3	2	49	29	59.2	352	7.2	3	3	46t	4	21	76.2
NFL To		74	52	1510	848	56.1	10402	6.9	60	47	98t	156	868	77.9
Steelers	s Totals	26	6	184	105	57.1	1386	7.6	11	7	87t	9	42	85.1
						TOUNO								
Year	Team	Att	Yds	A.v.e.		TCH'S	CAREER	RUSHI	NG TOTA	ALS				
2010	Pittsburgh	Att 7	30	Avg 4.3	Lg 24	0								
NFL To		169	639	3.8	24	1								

Career Record as a Starter 23-29 (.440): 5-7 (.417) in 1998, 6-4 (.600) in '99, 8-7(.533) in 00, 0-9 (.000) in '01, 0-0 (.000) in '02, 0-0 (.000) in '03, 0-0 (.000) in '06, 2-0 (1.000) in '05, 1-0 (1.000) in '06, 0-1 (.000) in '07, 0-0 (.000) in '08, 0-0 (.000) in '09 and 1-1 (.500) in '10.

						BATC	H'S CAI POSTS	REER TO						
								Yds/					Yds.	
Year	Team	GP	GS	Att	Cmp	Pct	Yds	Att	TD	Int	Lg	Sk	Lst	Rtg
2010	Pittsburgh	0	0	0	Ö	0.0	0	0.0	0	0	Ō	0	0	0.0
NFL To	tals	0	0	0	0	0.0	0	0.0	0	0	0	0	0	0.0

81 ARNAZ BATTLE WR 6-1 208 8 NOTRE DAME

9/12 vs. Atlanta: Made his Steelers debut seeing action on special teams...did not catch a pass...9/19 at Tennessee: Played in his second game of the season seeing action on special teams...had one special teams tackle....9/26 at Tampa Bay: Played in his third consecutive game seeing action on special teams...had one special teams tackle....10/3 vs. Baltimore: Saw action on special teams and at wide receiver...did not catch a pass...had one special teams tackle....10/17 vs. Cleveland: Saw action on special teams for the fifth consecutive game...did not catch a pass...10/24 at Miami: Saw action on special teams for the sixth consecutive game...had one special teams tackle...10/31 at New Orleans: Played in his 95th career game, seeing action on special teams...11/8 at Cincinnati: Saw action on special teams for the eighth consecutive game...had one special teams tackle...11/21 vs. Oakland: Saw action on special teams tackle...11/28 at Buffalo: Played in 99th career game, seeing action on special teams tackle...11/28 at Buffalo: Played in 99th career game, seeing action on special teams for the 101st game of his career game, seeing action on special teams tackle....12/19 vs. N.Y. Jets: Saw action on special teams for the 13th game this season...had one special teams tackle....12/23 vs. Carolina: Was inactive due to a shoulder injury...1/2 at Cleveland: Saw action on special teams for the 15th game this season...had three special teams tackle....12/15 vs. Baltimore: Saw action on special teams in his first career





postseason game...had one special teams tackle...AFC Championship Game 1/23 vs. N.Y. Jets: Saw action on special teams in his second career postseason contest...had three special teams tackles...Super Bowl XLV 2/6 vs. Green Bay: Saw action on special teams and at WR in his third career postseason game.

	BATTLE'S GAME-BY-GAME STATISTICS														
				RI	ECEIVIN	G				F	USHING	i			
Date	Opponent	GP	GS	Tar	Rec	Yds	Avg	Lg	TD	No	Yds	Avg	Lg	TD	
9/12	ATLANTA	1	0	0	0	0	0.0	Ō	0	0	0	0.0	Ō	0	
9/19	at Tennessee	1	0	0	0	0	0.0	0	0	0	0	0.0	0	0	
9/26	at Tampa Bay	1	0	0	0	0	0.0	0	0	0	0	0.0	0	0	
10/3	BALTIMORE	1	0	1	0	0	0.0	0	0	0	0	0.0	0	0	
10/17	CLEVELAND	1	0	0	0	0	0.0	0	0	0	0	0.0	0	0	
10/24	at Miami	1	0	0	0	0	0.0	0	0	0	0	0.0	0	0	
10/31	at New Orleans	1	0	0	0	0	0.0	0	0	0	0	0.0	0	0	
11/8	at Cincinnati	1	0	0	0	0	0.0	0	0	0	0	0.0	0	0	
11/14	NEW ENGLAND	1	0	1	0	0	0.0	0	0	0	0	0.0	0	0	
11/21	OAKLAND	1	0	0	0	0	0.0	0	0	0	0	0.0	0	0	
11/28	at Buffalo	1	0	0	0	0	0.0	0	0	0	0	0.0	0	0	
12/5	at Baltimore	1	0	0	0	0	0.0	0	0	0	0	0.0	0	0	
12/12	CINCINNATI	1	0	0	0	0	0.0	0	0	0	0	0.0	0	0	
12/19	N.Y. JETS	1	0	0	0	0	0.0	0	0	0	0	0.0	0	0	
12/23	CAROLINA						ACTIVE								
1/2	at Cleveland	1	0	0	0	0	0.0	0	0	0	0	0.0	0	0	
SEASO	N TOTALS	15	0	2	0	0	0.0	0	0	0	0	0.0	0	0	
POSTS	EASON														
1/15	BALTIMORE	1	0	0	0	0	0.0	0	0	0	0	0.0	0	0	
1/23	N.Y. JETS	1	0	0	0	0	0.0	0	0	0	0	0.0	0	0	
2/6	vs. Green Bay	1	0	0	0	0	0.0	0	0	0	0	0.0	0	0	
POSTS	EASON TOTALS	3	0	0	0	0	0.0	0	0	0	0	0.0	0	0	
						BATTI	LE'S CAI	REER TO	OTALS						
						-				-					

				R	ECEIVIN	IG				RUSHING
Year	Team	GP	GS	Tar	Rec	Yds	Avg	Lg	TD	No Yds Avg Lg TD
2010	Pittsburgh	15	0	2	0	0	0.0	Ō	0	<u>0 0 0.0 0 0</u>
NFL To	otals	103	38	308	178	2150	12.1	65	11	22 77 3.5 18 1

Career Special Teams Tackles (52): 8 in '03, 16 in '04, 13 in '09 and 15 in '10.

						BATT	LE'S CA POSTS	REER TO EASON	OTALS					
			RECEIVING RUSHING											
Year	Team	GP	GS	Tar	Rec	Yds	Avg	Lg	TD	No	Yds	Avg	Lg	TD
2010	Pittsburgh	3	0	0	0	0	0.Ū	Ō	0	0	0	0.Ū	Ō	0
NFL To	otals	3	0	0	0	0	0.0	0	0	0	0	0.0	0	0

Career Postseason Special Teams Tackles (4): 4 in '10.

77 DORIAN BROOKS

OG 6-2 306 R JAMES MADISON

9/12 vs. Atlanta: Practice squad...9/19 at Tennessee: Practice squad...9/26 at Tampa Bay: Practice squad ...10/3 vs. Baltimore: Practice squad...10/17 vs. Cleveland: Practice squad...10/24 at Miami: Practice squad...10/31 at New Orleans: Practice squad...11/8 at Cincinnati: Practice squad...11/14 vs. New England: Practice squad...11/21 vs. Oakland: Practice squad...11/28 at Buffalo: Practice squad...12/5 at Baltimore: Practice squad...12/12 vs. Cincinnati: Practice squad...12/19 vs. N.Y. Jets: Practice squad...12/23 vs. Carolina: Practice squad...1/2 at Cleveland: Practice squad...12/19 vs. N.Y. Jets: Practice squad...12/3 vs. Carolina: Practice squad...1/2 at Cleveland: Practice squad...AFC Divisional Game 1/15 vs. Baltimore: Practice squad...AFC Championship Game 1/23 vs. N.Y. Jets: Practice squad...Super Bowl XLV 2/6 vs. Green Bay: Was activated from the practice squad to the active roster on 2/5/11 when C Maurkice Pouncey was placed on the Reserve/Injured List.

84 ANTONIO BROWN

WR 5-10 186 R CENTRAL MICHIGAN

9/12 vs. Atlanta: Was inactive...9/19 at Tennessee: Made his NFL debut...returned the opening kickoff 89 yards (following a handoff from RB Mewelde Moore)...it was the first kickoff return for the Steelers since Allen Rossum during the 2007 season...became the first Steelers rookie to return a





kickoff for a touchdown since Antwaan Randle El in the 2002 season...had a 21-yard punt return late in the first half...also had one special teams tackle...9/26 at Tampa Bay: Played in his second career game ... returned three kickoffs for 67 yards with a long of 25 yards ... had one special teams tackle...10/3 vs. Baltimore: Saw action on special teams and at wide receiver...caught his first career pass for six yards (from QB Charlie Batch) in the third quarter...had two kickoff returns for 45 yards (22.5 avg.)...10/17 vs. Cleveland: Was inactive...10/24 at Miami: Was inactive...10/31 at New Orleans: Was inactive...11/8 at Cincinnati: Was inactive...11/14 vs. New England: Was inactive...11/21 vs. Oakland: Played in his fourth game of the season on special teams and at wide receiver...had a season-high seven punt returns for 66 yards, including a long of 20 yards...had one reception for 21 yards...11/28 at Buffalo: Was inactive due to a knee injury...12/5 at Baltimore: Played in his fifth career game at WR and on special teams...had three catches for 26 yards...had two punt returns for 11 yards...12/12 vs. Cincinnati: Played in his sixth career game at WR and on special teams...finished with three catches for 27 yards receiving...added two kickoff returns for 40 yards...12/19 vs. N.Y. Jets: Played in his seventh career game at WR and on special teams...had two catches for 15 yards and returned four kickoffs for 57 yards...12/23 vs. Carolina: Played in his eighth career game at WR and on special teams...had two receptions for 20 yards...had four punt returns for three yards and had two kickoff returns for 45 yards...1/2 at Cleveland: Saw action on special teams and at WR for the ninth game this season...had a career-high four catches for a career-high 52 yards, including a career-long of 26 yards...had two kickoff returns for 36 yards...also returned two punts for four yards...AFC Divisional Game 1/15 vs. Baltimore: Saw action on special teams and at WR for the first postseason game of his career...caught a 58-yard pass on the Steelers' final drive to set up the game-winning touchdown...finished with a game-high 75 yards receiving...returned two punts for 16 yards and had four kickoff returns for 85 yards...AFC Championship Game 1/23 vs. N.Y. Jets: Saw action at WR and on special teams for the second time in his postseason career...had three kickoff returns for 68 yards, including a 27-yarder in the fourth quarter...caught one pass for 14 yards in the fourth quarter, which sealed the victory...Super Bowl XLV 2/6 vs. Green Bay: Saw action at WR and on special teams in his third career postseason contest...finished the game with one reception for one yard...added four punt returns for five yards and four kickoff returns for 88 yards.

BROWN'S GAME-BY-GAME STATISTICS

_....

		F	RECEIVI	NG							RUSHIN	G			
Date	Opponent	GP	GS	Tar	Rec	Yds	Avg	Lg	TD	No	Yds	Avg	Lg	TD	
9/12	ATLANTA					IN	ACTIVE								
9/19	at Tennessee	1	0	0	0	0	0.0	0	0	0	0	0.0	0	0	
9/26	at Tampa Bay	1	0	0	0	0	0.0	0	0	0	0	0.0	0	0	
10/3	BALTIMORE	1	0	1	1	6	6.0	6	0	0	0	0.0	0	0	
10/17	CLEVELAND						ACTIVE								
10/24	at Miami					IN	ACTIVE								
10/31	at New Orleans					IN	ACTIVE								
11/8	at Cincinnati						ACTIVE								
11/14	NEW ENGLAND						ACTIVE								
11/21	OAKLAND	1	0	1	1	21	21.0	21	0	0	0	0.0	0	0	
11/28	at Buffalo					IN	ACTIVE								
12/5	at Baltimore	1	0	4	3	26	8.7	11	0	0	0	0.0	0	0	
12/12	CINCINNATI	1	0	4	3	27	9.0	12	0	0	0	0.0	0	0	
12/19	N.Y. JETS	1	0	3	2	15	7.5	16	0	0	0	0.0	0	0	
12/23	CAROLINA	1	0	2	2	20	20.0	13	0	0	0	0.0	0	0	
1/2	at Cleveland	1	0	4	4	52	13.0	26	0	0	0	0.0	0	0	
SEASO	N TOTALS	9	0	19	16	167	10.4	26	0	0	0	0.0	0	0	
POSTS	FASON														
1/15	BALTIMORE	1	0	3	3	75	25.0	58	0	0	0	0.0	0	0	-
1/23	N.Y. JETS	1	0	2	1	14	14.0	14	Ō	0	Ō	0.0	0	0	
2/6	vs. Green Bay	1	Ō	3	1	1	1.0	1	Ō	0	Ō	0.0	Ō	Ō	
POSTS	EASON TOTALS	3	Ó	8	5	90	18.0	58	0	0	Ó	0.0	0	0	
			•	-	v			50	v	U	U	0.0			
		Ы			Ũ			30	Ū	-	-				
Date	Opponent		INT RET	URNS				90	Ū	KICKOFF	RETUR	INS	L a	тп	
Date	Opponent	PU No			Avg	Lg	TD	30	Ū	-	-		Lg	TD	
9/12	ATLANTA	No	INT RET	URNS Yds	Avg	Lg IN	TD ACTIVE	30	Ū	KICKOFF No	RETUR Yds	NS Avg	-		
9/12 9/19	ATLANTA at Tennessee	No 1	INT RET FC	URNS Yds 21	Avg 21.0	Lg IN 21	TD ACTIVE 0	56	Ū	KICKOFF No	RETUR Yds	NS Avg 53.5	89t	1	
9/12 9/19 9/26	ATLANTA at Tennessee at Tampa Bay	No 1 0	INT RET FC	URNS Yds 21 0	Avg 21.0 0.0	Lg IN 21 0	TD ACTIVE 0 0	30	Ū	KICKOFF No 2 3	RETUR Yds	Avg 53.5 22.3	89t 25	1 0	
9/12 9/19 9/26 10/3	ATLANTA at Tennessee at Tampa Bay BALTIMORE	No 1	INT RET FC	URNS Yds 21	Avg 21.0	Lg IN 21 0 0	TD ACTIVE 0 0 0	30	Ū	KICKOFF No	RETUR Yds	NS Avg 53.5	89t	1	
9/12 9/19 9/26 10/3 10/17	ATLANTA at Tennessee at Tampa Bay BALTIMORE CLEVELAND	No 1 0	INT RET FC	URNS Yds 21 0	Avg 21.0 0.0	Lg IN 21 0 IN	TD ACTIVE 0 0 0 ACTIVE	30	Ū	KICKOFF No 2 3	RETUR Yds	Avg 53.5 22.3	89t 25	1 0	
9/12 9/19 9/26 10/3 10/17 10/24	ATLANTA at Tennessee at Tampa Bay BALTIMORE CLEVELAND at Miami	No 1 0	INT RET FC	URNS Yds 21 0	Avg 21.0 0.0	Lg IN 21 0 IN IN	TD ACTIVE 0 0 ACTIVE ACTIVE	30	Ū	KICKOFF No 2 3	RETUR Yds	Avg 53.5 22.3	89t 25	1 0	
9/12 9/19 9/26 10/3 10/17 10/24 10/31	ATLANTA at Tennessee at Tampa Bay BALTIMORE CLEVELAND at Miami at New Orleans	No 1 0	INT RET FC	URNS Yds 21 0	Avg 21.0 0.0	Lg IN 21 0 IN IN IN	TD ACTIVE 0 0 0 ACTIVE ACTIVE ACTIVE	30	Ū	KICKOFF No 2 3	RETUR Yds	Avg 53.5 22.3	89t 25	1 0	
9/12 9/19 9/26 10/3 10/17 10/24 10/31 11/8	ATLANTA at Tennessee at Tampa Bay BALTIMORE CLEVELAND at Miami at New Orleans at Cincinnati	No 1 0	INT RET FC	URNS Yds 21 0	Avg 21.0 0.0	Lg IN 21 0 IN IN IN IN	TD ACTIVE 0 0 ACTIVE ACTIVE ACTIVE ACTIVE	30	Ū	KICKOFF No 2 3	RETUR Yds	Avg 53.5 22.3	89t 25	1 0	
9/12 9/19 9/26 10/3 10/17 10/24 10/31 11/8 11/14	ATLANTA at Tennessee at Tampa Bay BALTIMORE CLEVELAND at Miami at New Orleans at Cincinnati NEW ENGLAND	No 1 0 0	INT RET FC 0 0 0	URNS Yds 21 0 0	Avg 21.0 0.0 0.0	Lg IN 21 0 IN IN IN IN IN	TD ACTIVE 0 0 ACTIVE ACTIVE ACTIVE ACTIVE ACTIVE	30	Ū	KICKOFF No 2 3 2	RETUR Yds 107 67 45	SNS Avg 53.5 22.3 22.5	89t 25 25	1 0 0	
9/12 9/19 9/26 10/3 10/17 10/24 10/31 11/8 11/14 11/21	ATLANTA at Tennessee at Tampa Bay BALTIMORE CLEVELAND at Miami at New Orleans at Cincinnati NEW ENGLAND OAKLAND	No 1 0	INT RET FC	URNS Yds 21 0	Avg 21.0 0.0	Lg IN 21 0 IN IN IN IN 20	TD ACTIVE 0 0 ACTIVE ACTIVE ACTIVE ACTIVE 0	30	Ū	KICKOFF No 2 3	RETUR Yds	Avg 53.5 22.3	89t 25	1 0	
9/12 9/19 9/26 10/3 10/17 10/24 10/31 11/8 11/14 11/21 11/28	ATLANTA at Tennessee at Tampa Bay BALTIMORE CLEVELAND at Miami at New Orleans at Cincinnati NEW ENGLAND OAKLAND at Buffalo	No 1 0 0	0 0 0 0	URNS Yds 21 0 0	Avg 21.0 0.0 0.0 9.4	Lg IN 21 0 IN IN IN 20 IN	TD ACTIVE 0 0 ACTIVE ACTIVE ACTIVE ACTIVE 0 ACTIVE	30	Ū	KICKOFF No 2 3 2	RETUR Yds 107 67 45	Avg 53.5 22.3 22.5	89t 25 25	1 0 0	
9/12 9/19 9/26 10/3 10/17 10/24 10/31 11/8 11/14 11/21	ATLANTA at Tennessee at Tampa Bay BALTIMORE CLEVELAND at Miami at New Orleans at Cincinnati NEW ENGLAND OAKLAND	No 1 0 0	INT RET FC 0 0 0	URNS Yds 21 0 0	Avg 21.0 0.0 0.0	Lg IN 21 0 IN IN IN IN 20	TD ACTIVE 0 0 ACTIVE ACTIVE ACTIVE ACTIVE 0	30	Ū	KICKOFF No 2 3 2	RETUR Yds 107 67 45	SNS Avg 53.5 22.3 22.5	89t 25 25	1 0 0	





12/19 12/23	N.Y. JETS CAROLINA	1 4	0	4 3	4.0 0.8	4 9	0			4	57 45	14.3 22.5	24 27	0 0	
1/2 SEASO	at Cleveland N TOTALS	2 19	0 1	4 110	2.0 5.8	7 21	0 0			2 17	36 397	18.0 23.4	27 89t	0 1	
POSTSI				40		10					05	04.0	07		
1/15	BALTIMORE	2	0	16	8.0	12	0			4	85	21.3	27	0	
1/23	N.Y. JETS	0	0	0	0.0	0	0			3	68	22.7	27	0	
2/6	vs. Green Bay	4	0	5	1.3	2	0			4	88	22.0	38	0	
POSISI	EASON TOTALS	6	0	21	3.5	12	0			11	241	21.9	38	0	
						BROW	/N'S CAI	REER TO	DTALS						
		R	ECEIVI	NG		2					RUSHIN	G			
Year	Team	GP	GS	Tar	Rec	Yds	Avg	Lg	TD	No	Yds	Avg	Lg	TD	
2010	Pittsburgh	9	0	19	16	167	10.4	26	0	0	0	0.0	-9		
NFL Tot		9	Ŏ	19	16	167	10.4	26	Ő	Ő	Ő	0.0	Ő	<u>0</u>	
						BROW	/N'S CAI	REER TO	DTALS						
		PU	NT RE	FURNS						KICKOFF	RETUR	NS			
Year	Team	No	FC	Yds	Avg	Lg	TD			No	Yds	Avg	Lg	TD	
2010	Pittsburgh	19	1	110	5.8	21	0			17	397	23.4	89t	1	
NFL Tot	tals	19	1	110	5.8	21	0			17	397	23.4	89t	1	
Career	Special Teams Tack	les (2) • 2 in	·'10												
Vareer		163 (2). 2 11	1 10.				/N'S CAI		ο ται ς						
						DICON		EASON	JIALO						
				DI		c	FUSIS	LAGON		Ы	JSHING				
Year	Team	GP	GS	Tar	Rec	Yds	A.v.a	١٣	TD	No	Yds		١٣	тп	
2010	Pittsburgh	3	0	rar 8	кес 5	90	Avg 18.0	Lg 58	0	0	105 0	Avg 0.0	Lg 0	TD	
NFL Tot		3	0	8	5	90	18.0	58	0	0	0	0.0	0	<u>0</u> 0	
		5	Ū	Ŭ	5	50	10.0	00	5	Ū	Ŭ	0.0	Ŭ	v	

		PL	JNT RE	TURNS				KICKOFF	RETUR	NS		
Year	Team	No	FC	Yds	Avg	Lg	TD	No	Yds	Avg	Lg	TD
2010	Pittsburgh	6	0	21	3.5	12	0	11	241	21.9	38	0
NFL To	tals	6	0	21	3.5	12	0	11	241	21.9	38	0

28 CREZDON BUTLER CB 6-0 191 R

9/12 vs. Atlanta: Was inactive...9/19 at Tennessee: Was inactive...9/26 at Tampa Bay: Was inactive...10/3 vs. Baltimore: Was inactive...10/17 vs. Cleveland: Was inactive...10/24 at Miami: Was inactive...10/31 at New Orleans: Was inactive...11/8 at Cincinnati: Was inactive...11/14 vs. New England: Saw action on special teams...was active for the first game of his career...had one special teams tackle...11/21 vs. Oakland: Was inactive...11/28 at Buffalo: Was inactive...12/5 at Baltimore: Was inactive...12/12 vs. Cincinnati: Saw action on special teams for the second game this season...had two special teams tackles...12/19 vs. N.Y. Jets: Saw action on special teams for the second game this season...had two special teams for the fourth time this season...1/2 at Cleveland: Was inactive...AFC Divisional Game 1/15 vs. Baltimore: Was inactive...AFC Championship Game 1/23 vs. N.Y. Jets: Was inactive...Super Bowl XLV 2/6 vs. Green Bay: Was inactive.

					BUT	LER'S GA	ME-BY-	GAME	STATIST	ICS		
Date 9/12 9/19 9/26 10/3 10/17 10/24	Opponent ATLANTA at Tennessee at Tampa Bay BALTIMORE CLEVELAND at Miami	GP	GS	т	AT	TOT S INAC INAC INAC INAC	acks CTIVE CTIVE CTIVE CTIVE CTIVE CTIVE	Yds	Int/Yds	PD	FF	FR
10/24 10/31 11/8 11/14 11/21 11/28 12/5 12/12	at New Orleans at Cincinnati NEW ENGLAND OAKLAND at Buffalo at Baltimore CINCINNATI	1	0	0	0	INA(INA(0 INA(INA(CTIVE CTIVE 0.0 CTIVE CTIVE CTIVE 0.0	0.0	0/0	0	0	0

CLEMSON



12/19	N.Y. JETS	1	0	0	0	0	0.0	0.0	0/0	0	0	0
12/23	CAROLINA	1	0	0	0	0	0.0	0.0	0/0	0	0	0
1/2	at Cleveland					I	VACTIVE					
SEASO	N TOTALS	4	0	0	0	0	0.0	0.0	0/0	0	0	0
POSTS	EASON											
1/15	BALTIMORE						VACTIVE					
1/23	N.Y. JETS						VACTIVE					
2/6	vs. Green Bay						VACTIVE					
POSTS	EASON TOTALS	0	0	0	0	0	0.0	0.0	0/0	0	0	0
						BUTL	ER'S CA	REER T	OTALS			
Year	Team	GP	GS	Т	AT	тот	Sacks	Yds	Int/Yds	PD	FF	FR
2010	Pittsburgh	4	0	0	0	0	0.0	0.0	0/0	0	0	<u>0</u>
NFL To	tals	4	0	0	0	0	0.0	0.0	0/0	0	0	0
Career	Special Teams Tack	: les (3): 3 ir	n '10.									
						BUTL	ER'S CA					
							POSTS	EASON				

							FUSIC	DEAGUN				
Year	Team	GP	GS	Т	AT	тот	Sacks	Yds	Int/Yds	PD	FF	FR
2010	Pittsburgh	0	0	0	0	0	0.0	0.0	0/0	0	0	0
NFL To	otals	0	0	0	0	0	0.0	0.0	0/0	0	0	0

9/12 vs. Atlanta: Made his ninth consecutive start at free safety...had seven tackles...helped hold the Falcons to 58 yards rushing ...9/19 at Tennessee: Made his 10th consecutive start at free safety...played in his 100th career game...had six tackles and one pass breakup...was part of a defense that forced six Tennessee turnovers...was part of a defense that held Tennessee to less than 200 yards passing...9/26 at Tampa Bay: Made his 11th consecutive start at free safety...made his 50th career start for the Steelers...had five tackles...recorded his first fumble of the season...10/3 vs. Baltimore: Made his 12th consecutive start at free safety...finished with 13 tackles and one pass breakup...was a part of a defense that forced two Ravens turnovers...10/17 vs. Cleveland: Started his 80th career game at free safety...had six tackles...posted his first interception of the season on the Browns' first drive of the game and returned it 11 yards...part of a defense that forced two interceptions and had five sacks...10/24 at Miami: Made his 53rd career start at free safety...had eight tackles...was a part of a defense that forced one Miami turnover and had one sack...10/31 at New Orleans: Made his 54th career start at free safety as a Steeler...had six tackles and one pass breakup...was part of a defense that forced two Saints' turnovers...11/8 at Cincinnati: Made his 83rd career start in the secondary...had six tackles...was a part of a defense that held the Bengals to less than 300 yards total offense and only 54 yards rushing...11/14 vs. New England: Made his 56th career start for the Steelers at free safety...had 12 tackles...11/21 vs. Oakland: Made his 85th career start in the secondary...had eight tackles...was part of a defense that held the Raiders to only 168 yards passing...11/28 at Buffalo: Made his 86th career start in the secondary...had 11 tackles and one pass breakup...was part of a defense that forced two Bills' turnovers...12/5 at Baltimore: Made his 87th career start in the secondary...had five tackles and one pass breakup...was part of a defense that held the Ravens to less than 300 total yards...12/12 vs. Cincinnati: Made his 88th career start in the secondary...had seven tackles and one pass breakup...was part of a defense that held the Bengals to 190 yards of total offense and had three interceptions...12/19 vs. N.Y. Jets: Made his 89th career start in the secondary...had five tackles...was part of a defense that held the Jets to less than 200 yards passing...12/23 vs. Carolina: Made his 90th career start in the secondary...had 12 tackles and one pass breakup...was part of a defense that held the Panthers to a season-low 72 yards passing and forced two turnovers...1/2 at Cleveland: Made his 91st career start in the secondary...had three tackles...posted his second interception of the season and returned it 23 yards in the second quarter...was part of a defense that held the Browns to 225 total yards...AFC Divisional Game 1/15 vs. Baltimore: Played in his sixth career postseason contest (first two games were with the Washington Redskins)...started his fourth career postseason contest in the secondary...had eight tackles...forced his second career postseason fumble in the third quarter...posted his first career postseason interception later in the third quarter...was part of a defense that held the Ravens to 125 yards passing and forced three turnovers...AFC Championship Game 1/23 vs. N.Y. Jets: Played in his seventh career postseason contest, starting his fifth career postseason game at free safety...had five tackles and one pass breakup...was part of a defense that held the Jets to less than 300 total yards...had one special teams tackle...Super Bowl XLV 2/6 vs. Green Bay: Made his sixth career postseason start at free safety...had a team-high eight tackles.

CLARK'S GAME-BY-GAME STATISTICS

Date	Opponent	GP	GS	т	AT	тот	Sacks	Yds	Int/Yds	PD	FF	FR
9/12	ATLANTA	1	1	3	4	7	0.0	0.0	0/0	0	0	0
9/19	at Tennessee	1	1	4	2	6	0.0	0.0	0/0	1	0	0
9/26	at Tampa Bay	1	1	3	2	5	0.0	0.0	0/0	0	0	1
10/3	BALTIMORE	1	1	7	6	13	0.0	0.0	0/0	1	0	0
10/17	CLEVELAND	1	1	4	2	6	0.0	0.0	1/11	0	0	0





10/24	at Miami	1	1	4	4	8	0.0	0.0	0/0	0	0	0
10/31	at New Orleans	1	1	2	4	6	0.0	0.0	0/0	1	0	0
11/8	at Cincinnati	1	1	4	2	6	0.0	0.0	0/0	0	0	0
11/14	NEW ENGLAND	1	1	4	8	12	0.0	0.0	0/0	0	0	0
11/21	OAKLAND	1	1	4	4	8	0.0	0.0	0/0	0	0	0
11/28	at Buffalo	1	1	7	4	11	0.0	0.0	0/0	1	0	0
12/5	at Baltimore	1	1	4	1	5	0.0	0.0	0/0	1	0	0
12/12	CINCINNATI	1	1	6	1	7	0.0	0.0	0/0	1	0	0
12/19	N.Y. JETS	1	1	4	3	7	0.0	0.0	0/0	0	0	0
12/23	CAROLINA	1	1	5	7	12	0.0	0.0	0/0	1	0	0
1/2	at Cleveland	1	1	2	1	3	0.0	0.0	1/23	0	0	0
SEASO	N TOTALS	16	16	67	55	122	0.0	0.0	2/34	7	0	1
POSTS	EASON											
<u>POSTS</u> 1/15	BALTIMORE	1	1	2	6	8	0.0	0.0	1/17	1	1	0
		1	1	2 3	6 2	8 5	0.0 0.0	0.0	1/17 0/0	1 1	1 0	0 0
1/15	BALTIMORE	1 1 1	1 1 1	_	-	-				1 1 0		•
1/15 1/23 2/6	BALTIMORE N.Y. JETS	1 1 1 3	1 1 1 3	3	2	5	0.0	0.0	0/0	1	0	0
1/15 1/23 2/6	BALTIMORE N.Y. JETS vs. Green Bay	1 1 1 3	1 1 1 3	3 6	2 2	5 8 21	0.0 0.0 0.0	0.0 0.0 0.0	0/0 0/0 1/17	1 0	0	0 0
1/15 1/23 2/6 POSTS	BALTIMORE N.Y. JETS vs. Green Bay EASON TOTALS	·	•	3 6	2 2 10	5 8 21 CLAI	0.0 0.0 0.0 0.0	0.0 0.0 0.0 REER T	0/0 0/0 1/17 OTALS	1 0	0 0 1	0 0 0
1/15 1/23 2/6 POSTS Year	BALTIMORE N.Y. JETS vs. Green Bay EASON TOTALS Team	1 1 3 GP 16	1 1 3 GS 16	3 6 11	2 2 10 AT	5 8 21 CLAI TOT	0.0 0.0 0.0 RK'S CA Sacks	0.0 0.0 0.0	0/0 0/0 1/17 OTALS Int/Yds	1 0 2	0	0 0
1/15 1/23 2/6 POSTS	BALTIMORE N.Y. JETS vs. Green Bay EASON TOTALS Team Pittsburgh	GP	GS	3 6 11 T	2 2 10	5 8 21 CLAI	0.0 0.0 0.0 0.0	0.0 0.0 0.0 REER TO Yds	0/0 0/0 1/17 OTALS	1 0 2 PD	0 0 1 FF	0 0 0
1/15 1/23 2/6 POSTS Year 2010 NFL To	BALTIMORE N.Y. JETS vs. Green Bay EASON TOTALS Team Pittsburgh	GP 16	GS 16	3 6 11 T 67	2 2 10 AT 55	5 8 21 CLAI TOT 122	0.0 0.0 0.0 RK'S CA Sacks 0.0	0.0 0.0 0.0 0.0 REER TO Yds 0.0	0/0 0/0 1/17 OTALS Int/Yds 2/34	1 0 2 PD 7	0 0 1 FF 0	0 0 0

Career Special Teams Tackles (33): 0 in 2002, 5 in '03, 10 in '04, 7 in '05, 4 in '06, 2 in '07, 5 in '08, 0 in '09 and 0 in'10.

						CLA		REER TO SEASON	TALS			
Year	Team	GP	GS	Т	AT	тот	Sacks	Yds	Int	PD	FF	FR
2010	Pittsburgh	3	3	11	10	21	0.0	0.0	1/17	2	1	0
NFL To	otals	8	8	33	16	49	0.0	0.0	1/17	2	2	0
Steeler	s Totals	6	6	22	13	35	0.0	0.0	1/17	2	2	0

Career Postseason Special Teams Tackles (1): 1 in '10.

10 DENNIS DIXON OB 6-3 209 3 OREGON

9/12 vs. Atlanta: Made his second career start and his first start ever at home...tied a career high in attempts (26) and set career highs for completions (18), yards (236) and longest completion of (52 yards to WR Mike Wallace)...threw one interception...had two rushes for four yards...completed 8-of-10 passes in the second half for 145 yards...**9/19 at Tennessee:** Made his third career start...finished 4-for-6 for 18 yards...had three rushed for 28 yards, including a long of 21 yards...left the game in the second quarter with a knee injury and did not return...**9/26 at Tampa Bay:** Was inactive due to a knee injury...**10/3 vs. Baltimore:** Was placed on the Reserve/Injured list on October 2, 2010.

DIXON'S GAME-BY-GAME STATISTICS

								Yds/						
Date	Opponent	GP	GS	Att	Cmp	Pct	Yds	Att	TD	Int	Lg	Sk	Lst	Rtg
9/12	ATLANTA	1	1	26	18	69.2	236	9.1	0	1	52	3	25	81.6
9/19	at Tennessee	1	1	6	4	66.6	18	3.0	0	0	10	2	16	70.1
9/26	at Tampa Bay					IN	ACTIVE							
10/3	BALTIMORE				R	ESERVE/	INJURED	LIST						
10/17	CLEVELAND				RI	ESERVE/	INJURED	LIST						
10/24	at Miami				R	ESERVE/	INJURED	LIST						
10/31	at New Orleans				RI	ESERVE/	INJURED	LIST						
11/8	at Cincinnati				R	ESERVE/	INJURED	LIST						
11/14	NEW ENGLAND				R	ESERVE/	INJURED	LIST						
11/21	OAKLAND				R	ESERVE/	INJURED	LIST						
11/28	at Buffalo				R	ESERVE/	INJURED	LIST						
12/5	at Baltimore				RI	ESERVE/	INJURED	LIST						
12/12	CINCINNATI				R	ESERVE/	INJURED	LIST						
12/19	N.Y. JETS				RI	ESERVE/	INJURED	LIST						
12/23	CAROLINA				RI	ESERVE/	INJURED	LIST						
1/2	at Cleveland				RI	ESERVE/	INJURED	LIST						
SEASO	N TOTALS	2	2	32	22	68.8	254	7.9	0	1	52	5	41	79.4



POSTS	EASON													
1/15	BALTIMORE				R	ESERVE/	NJURED	LIST						
1/23	N.Y. JETS					ESERVE/								
2/6	vs. Green Bay					ESERVE/								
POSTS	EASON TOTALS	0	0	0	0	0.0	0	0.0	0	0	0	0	0	0.0
						DIXO	N'S CAF	REER TO	TALS					
						2		Yds/						
Year	Team	GP	GS	Att	Cmp	Pct	Yds	Att	TD	Int	Lg	Sk	Lst	Rtg
2010	Pittsburgh	2	2	32	22	68.8	254	7.9	0	1	52	5	41	79.4
NFL To	tals	4	3	59	35	59.3	402	6.8	1	2	52	5	41	71.4
					DI	XON'S C	AREER	RUSHIN	IG TOTA	ALS				
Year	Team	Att	Yds	Avg	Lg	TD								
<u>2010</u>	Pittsburgh	5	32	6.4	21	0								
NFL To	tals	10	56	5.6	24	1								
						DIXO		REER TO	TALS					
							POSTS	EASON						
								Yds/					Yds	
Year	Team	GP	GS	Att	Cmp	Pct	Yds	Att	TD	Int	Lg	Sk	Lst	Rtg
2008	Pittsburgh	0	0	0	0	0.0	0	0.0	0	0	0	0	0	0.0
NFL To	tals	0	0	0	0	0.0	0	0.0	0	0	0	0	0	0.0

27 JONATHAN DWYER RB 5-11 229 R GEORGIA TECH

9/12 vs. Atlanta: Was inactive...9/19 at Tennessee: Was inactive...9/26 at Tampa Bay: Was inactive...10/3 vs. Baltimore: Was inactive...10/17 vs. Cleveland: Was inactive...10/24 at Miami: Was inactive...10/31 at New Orleans: Was inactive...11/8 at Cincinnati: Was inactive...11/14 vs. New England: Was inactive...11/21 vs. Oakland: Was inactive...11/28 at Buffalo: Was inactive...12/5 at Baltimore: Was inactive...12/12 vs. Cincinnati: Was inactive...12/19 vs. N.Y. Jets: Was inactive...12/23 vs. Carolina: Was inactive...1/2 at Cleveland: Saw action for the first time in his career at RB...had nine rushes for 28 yards, including a long of seven yards...AFC Divisional Game 1/15 vs. Baltimore: Was inactive...AFC Championship Game 1/23 vs. N.Y. Jets: Was inactive...Super Bowl XLV 2/6 vs. Green Bay: Was inactive.

		DWYER'S GAME-BY-GAME STATISTICS												
		RUSHING								RECEIVING				
Date 9/12 9/19 9/26 10/3 10/17 10/24 10/31 11/8 11/14 11/21 11/28 12/5 12/12 12/12 12/19 12/23	Opponent ATLANTA at Tennessee at Tampa Bay BALTIMORE CLEVELAND at Miami at New Orleans at Cincinnati NEW ENGLAND OAKLAND at Buffalo at Buffalo at Baltimore CINCINNATI N.Y. JETS CAROLINA	GP	GS	Att	Yds	Avg INA INAC INA INA INA INA INA INA INA INA	Lg CTIVE TIVE CTIVE CTIVE CTIVE CTIVE CTIVE CTIVE CTIVE CTIVE CTIVE CTIVE CTIVE CTIVE CTIVE CTIVE CTIVE	TD	Tar	No	Yds	Avg	Lg	TD
1/2	at Cleveland	1	0	9	28	3.1	7	0	0 0	0	0	0.0	0	0 0
SEASON TOTALS		1	0	9	28	3.1	7	0	0	0	0	0.0	0	0
POSTS	EASON													
1/15 BALTIMORE 1/23 N.Y. JETS 2/6 vs. Green Bay POSTSEASON TOTALS		0	0	0	0	INA	CTIVE CTIVE CTIVE 0	0	0	0	0	0.0	0	0





					REER TO	TALS								
				RI	JSHING					R	ECEIVIN	IG		
Year	Team	GP	GS	TD	Tar	No	Yds	Avg	Lg	TD				
2010 I	Pittsburgh	1	0	9	28	3.1	7	0	0	0	0	0.0	Ō	0
NFL Total	s	1	0	9	28	3.1	7	0	0	0	0	0.0	0	0
	DWYER'S CAREER TOTALS POSTSEASON													
				RI	JSHING					R	ECEIVIN	IG		
	Team Pittsburgh	GP 0	GS 0	Att 0	Yds 0	Avg 0.0	Lg 0	TD 0	Tar 0	No 0	Yds 0.0	Avg 0	Lg 0	TD 0
NFL Total	s	0	0	0	0	0.0	0	0	0	0	0.0	0	0	0

93 NICK EASON De 6-3 305 8 Clemson

9/12 vs. Atlanta: Saw action on the defensive line for the third straight game...did not record a tackle...helped hold the Falcons to only 58 yards rushing...9/19 at Tennessee: Saw action on the defensive line for the fourth straight game...did not record a tackle...part of a defense that limited the Titans to only 46 yards rushing and forced six Tennessee turnovers...9/26 at Tampa Bay: Saw action on the defensive line for the sixth consecutive game...had two tackles...had one pass breakup...recorded his first sack of the season...was part of a defense that limited the Buccaneers to only 75 yards rushing...10/3 vs. Baltimore: Saw action on the defensive line for the seventh consecutive game...had one tackle...helped the defense limit the Ravens to only 70 yards rushing and forced two turnovers...10/17 vs. Cleveland: Saw action on the defensive line for the eighth consecutive game ... had two tackles and one guarterback pressure...recorded a half-sack for a two-yard loss with LB James Harrison...part of a defense that forced three Browns' turnovers, had five sacks and limited the Browns' rushing attack to 70 yards on the ground ... 10/24 at Miami: Made his first start of the season and 10th of his career on the defensive line for injured DE Brett Keisel...had one tackle...was part of a defense that held the Dolphins to 64 yards rushing...10/31 at New Orleans: Started his second straight game at defensive end in place of the injured Keisel...had four tackles...was part of a defense that held the Saints to 30 yards rushing, had two sacks and forced two turnovers...11/8 at Cincinnati: Saw action on the defensive line...had one tackle...was part of a defense that held the Bengals to 54 yards rushing and had four sacks...11/14 vs. New England: Made his third start of the season at DE in place of the injured Keisel...had two tackles and one QB pressure...11/21 vs. Oakland: Made his fourth start of the season at DE in place of the injured Keisel...had one tackle...had one QB pressure...was part of a defense that had six sacks, forced three turnovers and limited the Raiders to only 61 yards rushing...11/28 at Buffalo: Made his fifth start of the season at DE in place of the injured Keisel...had two tackles...had two QB pressures...had one pass breakup...was part of a defense that held the Bills to 74 yards rushing...12/5 at Baltimore: Saw action on the defensive line for the 12th time this season...had one tackle and one QB pressure...was part of a defense that held the Ravens to less than 50 rushing yards and less than 300 total yards...12/12 vs. Cincinnati: Saw action on the defensive line for the 13th game this season...was part of a defense that held the Bengals to 34 yards rushing...12/19 vs. N.Y. Jets: Saw action on the defensive line and on special teams for the 14th game this season...12/23 vs. Carolina: Saw action on special teams and on the defensive line for the 15th game this season...was part of a defense that held the Panthers to 119 total yards...1/2 at Cleveland: Saw action on the defensive line and on special teams for the 16th game this season...was part of a defense that held the Browns to 43 yards rushing... AFC Divisional Game 1/15 vs. Baltimore: Saw action on special teams and on the defensive line in his fifth career postseason game ... AFC Championship Game 1/23 vs. N.Y. Jets: Saw action on special teams and on the defensive line in the sixth game of his postseason career...Super Bowl XLV 2/6 vs. Green Bay: Saw action on the defensive line and on special teams in his seventh career postseason contest.

					EAS	ON'S (GAME-B	-GAME	STATIST	ICS		
Date	Opponent	GP	GS	Т	AT	тот	Sacks	Yds	Int/Yds	PD	FF	FR
9/12	ATLANTA	1	0	0	0	0	0.0	0.0	0/0	0	0	0
9/19	at Tennessee	1	0	0	0	0	0.0	0.0	0/0	0	0	0
9/26	at Tampa Bay	1	0	1	1	2	1.0	9.0	0/0	1	0	0
10/3	BALTIMORE	1	0	1	0	1	0.0	0.0	0/0	0	0	0
10/17	CLEVELAND	1	0	1	1	2	0.5	2.0	0/0	0	0	0
10/24	at Miami	1	1	1	0	1	0.0	0.0	0/0	0	0	0
10/31	at New Orleans	1	1	1	3	4	0.0	0.0	0/0	0	0	0
11/8	at Cincinnati	1	0	0	1	1	0.0	0.0	0/0	0	0	0
11/14	NEW ENGLAND	1	1	1	1	2	0.0	0.0	0/0	0	0	0
11/21	OAKLAND	1	1	1	0	1	0.0	0.0	0/0	0	0	0
11/28	at Buffalo	1	1	2	0	2	0.0	0.0	0/0	1	0	0
12/5	at Baltimore	1	0	1	0	1	0.0	0.0	0/0	0	0	0
12/12	CINCINNATI	1	0	0	0	0	0.0	0.0	0/0	0	0	0
12/19	N.Y. JETS	1	0	0	0	0	0.0	0.0	0/0	0	0	0
12/23	CAROLINA	1	0	0	0	0	0.0	0.0	0/0	0	0	0
1/2	at Cleveland	1	0	0	0	0	0.0	0.0	0/0	0	0	0
SEASO	N TOTALS	16	5	10	7	17	1.5	11.0	0/0	2	0	0

EASON'S GAME-BY-GAME STATISTICS

POSTS	EASON											
1/15	BALTIMORE	1	0	0	0	0	0.0	0.0	0/0	0	0	0
1/23	N.Y. JETS	1	0	0	0	0	0.0	0.0	0/0	0	0	0
2/6	vs. Green Bay	1	0	0	0	0	0.0	0.0	0/0	0	0	0
POSTS	EASON TOTALS	3	0	0	0	0	0.0	0.0	0/0	0	0	0
						EAS	ON'S CA	REER T	OTALS			
Year	Team	GP	GS	Т	AT	тот	Sacks	Yds	Int/Yds	PD	FF	FR
2010	Pittsburgh	16	5	10	7	17	1.5	11.0	0/0	2	0	0
NFL To	otals	85	14	64	41	105	5.0	24.0	0/0	5	0	0
Steeler	s Totals	55	11	41	13	54	3.0	18.0	0/0	4	0	0
		EAS	ON'S CA	REER T	OTALS							
POSTSEASON												
Year	Team	GP	GS	т	AT	тот	Sacks	Yds	Int/Yds	PD	FF	FR
2010	Pittsburgh	3	0	0	0	0	0.0	0.0	0/0	0	0	0
NFL To	otals	7	0	1	0	1	0.0	0.0	0/0	0	0	0

79 TRAI ESSEX Og 6-5 324 6 Northwestern

9/12 vs. Atlanta: Made his 17th consecutive start at right guard...helped block for QB Dennis Dixon to throw for a career-high 236 yards...helped pave the way for RB Rashard Mendenhall to rush for 120 yards including the game-winning 50-yard run for a touchdown in overtime...helped block for a Steelers' rushing attack that had 143 yards on the ground...9/19 at Tennessee: Made his 18th consecutive start at right guard...helped pave the way for Steelers' rushers to gain 106 yards on the ground 9/26 at Tampa Bay: Was inactive due to an ankle injury... snapped his streak of 18 consecutive starts at right guard...10/3 vs. Baltimore: Was inactive for the second consecutive game with an ankle injury... 10/17 vs. Cleveland: Was inactive for the third straight game with an ankle injury...10/24 at Miami: Was inactive for the fourth straight game with an ankle injury...10/31 at New Orleans: Started at right guard after missing four games with an ankle injury...helped block for Steelers' rushers to gain 108 yards on the ground and for QB Ben Roethlisberger to throw for 195 yards...11/8 at Cincinnati: Made his second straight start at right guard... helped block for Steelers' rushers to gain 121 yards on the ground and for Roethlisberger to throw for 163 yards...11/14 vs. New England: Made his third consecutive start at right guard...helped block for Roethlisberger to throw for a season-high 387 yards and three touchdowns and for the offense to gain a season-high 425 yards... 11/21 vs. Oakland: Saw action on the offensive line...helped block for Steelers' rushers to gain 162 yards on the ground, for Roethlisberger to throw for 275 yards and three touchdowns, and for the Steelers' offense to gain 431 yards of total offense...11/28 at Buffalo: Saw action on the offensive line...helped block for Mendenhall to gain a season-high 151 yards rushing...helped block for Steelers' rushers to gain a season-high 206 yards rushing and for Roethlisberger to throw for 246 yards...helped block for a Steelers' offense that had 426 total yards...12/5 at Baltimore: Saw action on the offensive line and on special teams for the 57th game in his career...helped block for the Steelers' offense to gain 288 yards and for Roethlisberger to throw for 253 yards and one touchdown...12/12 vs. Cincinnati: Saw action on the offensive line and on special teams...helped block for the Steelers' offense to gain 354 total yards and for Roethlisberger to throw for 258 yards...12/19 vs. N.Y. Jets: Saw action on the offensive line and on special teams for the 10th game this season...helped block for Steelers' rushers to gain 147 yards on the ground and for Roethlisberger to throw for 264 yards and one touchdown...12/23 vs. Carolina: Saw action on the offensive line and on special teams for the 11th game this season...helped block for the Steelers' offense to gain 408 yards of total offense and for Roethlisberger to throw for 320 yards and one touchdown...helped block for Steelers' rushers to gain 115 yards on the ground...1/2 at Cleveland: Saw action on the offensive line for the 12th game this season...helped block for the Steelers' offense to gain 418 total yards and for Roethlisberger to throw for 280 yards and two touchdowns...AFC Divisional Game 1/15 vs. Baltimore: Saw action on the offensive line and on special teams in the third postseason game of his career...saw significant action at RT in place of injured RT Flozell Adams...helped block for the Steelers' offense to gain 263 total yards and for Roethlisberger to throw for 226 yards and two touchdowns...AFC Championship Game 1/23 vs. N.Y. Jets: Saw action on the offensive line and on special teams in the fourth postseason game in his career...helped block for the Steelers' offense to gain 287 total yards and for Mendenhall to rush for 121 yards and one touchdown...was part of an offensive line that didn't commit a penalty...Super Bowl XLV 2/6 vs. Green Bay: Saw action on the offensive line in his fifth career postseason contest...helped block for the Steelers' offense to gain 387 total yards and for Roethlisberger to throw for 263 yards and two touchdowns.

51 JAMES FARRIOR LB 6-2 243 14 VIRGINIA

9/12 vs. Atlanta: Played in his 201st career game...had 11 tackles and one QB pressure...a part of a defense that held the Falcons to 58 yards rushing...9/19 at Tennessee: Played in his 202nd career game...had six tackles...had one QB pressure...was part of a defense that forced six Titans' turnovers...part of a defense that limited the Titans to only 46 rushing yards...9/26 at Tampa Bay: Played in his 203rd career game at left inside linebacker...had eight tackles and one QB pressure...was part of a defense that limited the Titans to only 46 rushing yards...9/26 at Tampa Bay: Played in his 203rd career game at left inside linebacker...had eight tackles and one QB pressure...forced his first fumble of the season in the second quarter...was part of a defense that limited the Buccaneers to only 75 yards rushing...10/3 vs. Baltimore: Started his 170th career game at inside linebacker...finished with eight tackles...helped the defense limit Baltimore to only 70 yards rushing and forced two turnovers...10/17 vs. Cleveland: Started his 171st career game at left inside linebacker...had eight tackles...was part of a defense that forced three Browns' turnovers, had five sacks and limited the Browns to only 70 yards rushing...10/24 at Miami: Made his 172nd career start at left inside linebacker...had 11 tackles...recovered his first fumble of the season, and 10th of his





career in the second quarter...was part of a defense that held the Dolphins to 64 yards rushing...10/31 at New Orleans: Made his 173rd career start at left inside linebacker...had 10 tackles...was part of a defense that held the Saints to 30 yards rushing, had two sacks and forced two turnovers...11/8 at Cincinnati: Made his 174th career start at linebacker...had a team-high 10 tackles...had his first sack of the season, a six-yarder in the third quarter...had four QB pressures...had one special teams tackle...was part of a defense that held the Bengals to 54 yards rushing and had four sacks...11/14 vs. New England: Made his 175th career start at linebacker...had a team-high 14 tackles...had two QB pressures...11/21 vs. Oakland: Made his 176th career start at linebacker...had a team-high 12 tackles...posted an eight-yard sack in the second quarter, giving him two for the year and 29 for his career...had one pass breakup...was part of a defense that held the Raiders to 61 yards rushing, had six sacks and forced three turnovers...11/28 at Buffalo: Made his 177th start at linebacker...had six tackles...had a three-yard sack, his third of the season...had three QB pressures...had two pass breakups...was part of a defense that held the Bills to 74 yards rushing and had two sacks...12/5 at Baltimore: Started his 178th career game at linebacker...had seven tackles...had one QB pressure...posted his fourth sack of the season with an eight-yarder...was part of a defense that held the Ravens to less than 50 yards rushing and had four sacks...12/12 vs. Cincinnati: Made his 179th career start at linebacker...had seven tackles and one QB pressure...was part of a defense that held the Bengals to 34 yards rushing, had three sacks and forced three interceptions...12/19 vs. N.Y. Jets: Made his 180th career start at linebacker...had eight tackles...recorded his fifth sack of the season in the first quarter...was part of a defense that held the Jets to less than 300 yards of total offense...12/23 vs. Carolina: Made his 181st career start at LB...had eight tackles...posted a four-yard sack on the first play of the second quarter, giving him six on the year...his six sacks tie his career high for a single season, set in 2007...has now posted at least one sack in five of the past six games...was part of a defense that held the Panthers to 119 total yards...1/2 at Cleveland: Started his 58th consecutive game at linebacker...had three tackles...was part of a defense that held the Browns to 43 yards rushing...AFC Divisional Game 1/15 vs. Baltimore: Started his 13th career playoff game as a Steeler and played in his 16th career postseason game (three games came with the New York Jets)...had six tackles...had one QB pressure and had two pass breakups...was part of a defense that held the Ravens to 35 yards rushing, had five sacks and forced three turnovers...AFC Championship Game 1/23 vs. N.Y. Jets: Made his 14th career postseason start at linebacker...finished with a game-high 10 tackles and one QB pressure...was part of a defense that held the Jets to less than 300 total yards and had two sacks...Super Bowl XLV 2/6 vs. Green Bay: Made his 15th career postseason start at linebacker...finished with two tackles...was part of a defense that had three sacks and held the Packers to 55 rushing yards.

					FARF	RIOR'S	GAME-B	Y-GAME	E STATIS	TICS		
Date	Opponent	GP	GS	т	AT	TOT	Sacks	Yds	Int/Yds	PD	FF	FR
9/12	ATLANTA	1	1	8	3	11	0.0	0.0	0/0	0	0	0
9/19	at Tennessee	1	1	5	1	6	0.0	0.0	0/0	0	0	0
9/26	at Tampa Bay	1	1	5	3	8	0.0	0.0	0/0	0	1	0
10/3	BALTIMORE	1	1	5	3	8	0.0	0.0	0/0	0	0	0
10/17	CLEVELAND	1	1	5	3	8	0.0	0.0	0/0	0	0	0
10/24	at Miami	1	1	8	3	11	0.0	0.0	0/0	0	0	1
10/31	at New Orleans	1	1	7	3	10	0.0	0.0	0/0	0	0	0
11/8	at Cincinnati	1	1	8	2	10	1.0	6.0	0/0	0	0	0
11/14	NEW ENGLAND	1	1	9	5	14	0.0	0.0	0/0	0	0	0
11/21	OAKLAND	1	1	8	4	12	1.0	8.0	0/0	1	0	0
11/28	at Buffalo	1	1	4	2	6	1.0	3.0	0/0	2	0	0
12/5	at Baltimore	1	1	6	1	7	1.0	8.0	0/0	0	0	0
12/12	CINCINNATI	1	1	5	2	7	0.0	0.0	0/0	0	0	0
12/19	N.Y. JETS	1	1	7	1	8	1.0	0.0	0/0	0	0	0
12/23	CAROLINA	1	1	7	1	8	1.0	4.0	0/0	0	0	0
1/2	at Cleveland	1	1	2	1	3	0.0	0.0	0/0	0	0	0
SEASO	ON TOTALS	16	16	99	38	137	6.0	29.0	0/0	3	1	1
POSTS	EASON											
1/15	BALTIMORE	1	1	5	1	6	0.0	0.0	0/0	2	0	0
1/23	N.Y. JETS	1	1	6	4	10	0.0	0.0	0/0	0	0	0
2/6	vs. Green Bay	1	1	1	1	2	0.0	0.0	0/0	0	0	0
	EASON TOTALS	3	3	12	6	18	0.0	0.0	0/0	2	0	0
						FARR	IOR'S CA	RFFR 1	TOTAL S			

						FARR	IOR'S C	AREER	TOTALS			
Year	Team	GP	GS	Т	AT	TOT	Sacks	Yds	Int/Yds	PD	FF	FR
2010	Pittsburgh	16	15	99	38	137	6.0	29.0	0/0	3	1	1
NFL To	otals	216	182	1061	418	1479	33.5	237.0	11/225	68	19	12
Steeler	s Totals	139	139	799	315	1114	28.0	189.5	8/151	50	12	10

Career Special Teams Tackles (31): 6 in 1997, 1 in '98, 7 in '99, 2 in '00, 5 in '01, 4 in '02, 5 in '03, 0 in '04, 0 in '05, 1 in '06, 0 in '07, 0 in '08, 0 in '09 and 0 in '10.

						FARR	IOR'S CA POSTS	AREER ⁻ Season				
Year	Team	GP	GS	Т	AT	тот	Sacks	Yds	Int/Yds	PD	FF	FR
2010	Pittsburgh	3	3	12	6	18	0.0	0.0	0/0	2	0	0
NFL To	otals	18	15	77	34	111	5.0	41.0	2/24	9	0	0
Steeler	s Totals	15	15	71	27	98	4.0	33.0	2/24	9	0	0





50 LARRY FOOTE

LB 6-1 239 9 MICHIGAN

9/12 vs. Atlanta: Made his return to the Steelers after a year with the Detroit Lions...saw action at inside linebacker...did not record a tackle...was a part of a defense that limited the Falcons to only 58 yards rushing ... 9/19 at Tennessee: Saw action at inside linebacker...had one tackle...was a part of a defense that forced six Tennessee turnovers and limited the Titans to only 46 yards rushing...9/26 at Tampa Bay: Plaved in his third consecutive game...saw action at the inside linebacker position...had five tackles... was part of a defense that limited the Buccaneers to only 75 yards rushing...10/3 vs. Baltimore: Played in his fourth consecutive game at inside linebacker...had three tackles...was a part of a defense that limited Baltimore to only 70 yards rushing and forced two turnovers...10/17 vs. Cleveland: Played in his 129th career game...had one tackle...was part of a defense that forced three Browns' turnovers, had five sacks and held the Browns to 70 yards rushing...10/24 at Miami: Played in his 130th career game at linebacker...posted his first sack of the season, an eight-yard loss in the third quarter...finished with six tackles and two QB pressures...was part of a defense that held the Dolphins to 64 yards rushing...10/31 at New Orleans: Played in his 117th career game as a Steeler...saw action on special teams and at linebacker...was part of a defense that held the Saints to 30 yards rushing, had two sacks and forced two turnovers...11/8 at Cincinnati: Saw action at linebacker and on special teams for the eighth consecutive game ... 11/14 vs. New England: Played in his ninth consecutive game at linebacker and on special teams...had three tackles...had one QB pressure...11/21 vs. Oakland: Played in his 10th consecutive game on special teams...11/28 at Buffalo: Saw action on special teams for the 138th games of his career...12/5 at Baltimore: Saw action on special teams for the 12th game this season...12/12 vs. Cincinnati: Saw action on special teams for the 13th game this season...12/19 vs. N.Y. Jets: Saw action on special teams for the 14th game this season...12/23 vs. Carolina: Saw action on special teams and at LB for the 15th game this season...had two tackles...had one special teams tackle...was part of a defense that held the Panthers to 119 total yards...1/2 at Cleveland: Saw action on special teams and at linebacker for the 16th game this season...had five tackles and one pass breakup...was part of a defense that held the Browns to 43 yards rushing and had four sacks...AFC Divisional Game 1/15 vs. Baltimore: Saw action on special teams in his 13th career postseason contest...had two special teams tackles...AFC Championship Game 1/23 vs. N.Y. Jets: Saw action on special teams and at LB for the 14th time in his career...had one special teams tackle...Super Bowl XLV 2/6 vs. Green Bay: Saw action on special teams and at LB in his 15th career postseason game.

FOOTE'S GAME-BY-GAME STATISTICS

					FUC		JAIVIE-DI	-GAINE	STATIST	103		
Date	Opponent	GP	GS	Т	AT	тот	Sacks	Yds	Int/Yds	PD	FF	FR
9/12	ATLANTA	1	0	0	0	0	0.0	0.0	0/0	0	0	0
9/19	at Tennessee	1	0	1	0	1	0.0	0.0	0/0	0	0	0
9/26	at Tampa Bay	1	0	4	1	5	0.0	0.0	0/0	0	0	0
10/3	BALTIMORE	1	0	3	0	3	0.0	0.0	0/0	0	0	0
10/17	CLEVELAND	1	0	1	0	1	0.0	0.0	0/0	0	0	0
10/24	at Miami	1	0	6	0	6	1.0	8.0	0/0	0	0	0
10/31	at New Orleans	1	0	0	0	0	0.0	0.0	0/0	0	0	0
11/8	at Cincinnati	1	0	0	0	0	0.0	0.0	0/0	0	0	0
11/14	NEW ENGLAND	1	0	2	1	3	0.0	0.0	0/0	0	0	0
11/21	OAKLAND	1	0	0	0	0	0.0	0.0	0/0	0	0	0
11/28	at Buffalo	1	0	0	0	0	0.0	0.0	0/0	0	0	0
12/5	at Baltimore	1	0	0	0	0	0.0	0.0	0/0	0	0	0
12/12	CINCINNATI	1	0	0	0	0	0.0	0.0	0/0	0	0	0
12/19	N.Y. JETS	1	0	0	0	0	0.0	0.0	0/0	0	0	0
12/23	CAROLINA	1	0	1	1	2	0.0	0.0	0/0	0	0	0
1/2	at Cleveland	1	0	4	1	5	0.0	0.0	0/0	1	0	0
SEASO	IN TOTALS	16	0	23	4	27	1.0	8.0	0/0	1	0	0
	EASON											
1/15	BALTIMORE	1	0	0	0	0	0.0	0.0	0/0	0	0	0
1/23	N.Y. JETS	1	0	0	0	0	0.0	0.0	0/0	0	0	0
2/6	vs. Green Bay	1	0	0	0	0	0.0	0.0	0/0	0	0	0
POSTS	EASON TOTALS	3	0	0	0	0	0.0	0.0	0/0	0	0	0
						500						

						F00	TE'S CA	REER T	OTALS			
Year	Team	GP	GS	Т	AT	тот	Sacks	Yds	Int/Yds	PD	FF	FR
2010	Pittsburgh	16	0	23	4	27	1.0	8.0	0/0	1	0	0
NFL To	otals	140	98	378	179	557	17.5	118.0	3/26	20	8	6
Steeler	rs Totals	126	84	308	150	458	15.5	107.0	3/26	16	7	5

Special Teams Tackles (24): 3 in 2002, 12 in '03, 3 in '04, 2 in '05, 2 in '06, 1 in '07, 0 in '08, 0 in '09, 1 in '10.

						F00	TE'S CA	REER T	OTALS						
			POSTSEASON												
Year	Team	GP	GS	Т	AT	TOT	Sacks	Yds	Int/Yds	PD	FF	FR			
2010	Pittsburgh	3	0	0	0	0	0.0	0.0	0/0	0	0	0			
NFL Totals		15	10	42	19	61	0.5	4.5	2/15	1	0	0			





73 RAMON FOSTER Og 6-6 325 2 TENNESSEE

9/12 vs. Atlanta: Was inactive...9/19 at Tennessee: Was inactive for the second consecutive game ...9/26 at Tampa Bay: Made his season debut on the offensive line...helped block for a Steelers' rushing attack that gained 201 vards on the ground and 387 total vards...helped block for RB Rashard Mendenhall to have a season-high 143 yards rushing...helped block for QB Charlie Batch to throw for 186 yards and three first-half touchdowns...was part of an offensive line that did not commit any penalties or allow a sack ... 10/3 vs. Baltimore: Played in his second consecutive game on the offensive line...helped block for Mendenhall to rush for 79 yards and two touchdowns and for Batch to throw for 141 yards...10/17 vs. Cleveland: Played in his third consecutive game on the offensive line... helped block for Steelers' rushers to gain 121 yards on the ground...helped block for Mendenhall to rush for 84 yards and one touchdown and for QB Ben Roethlisberger to thrown for 257 yards and three touchdowns...was part of an offensive line that did not allow a sack for the second time this season...10/24 at Miami: Played in his fourth consecutive game on the offensive line...helped block for Roethlisberger to throw for a season-high 302 yards and two touchdowns...10/31 at New Orleans: Was inactive...11/8 at Cincinnati: Was inactive...11/14 vs. New England: Made his first start of the season at left guard for injured LG Chris Kemoeatu...helped block for Roethlisberger to throw for a season-high 387 yards and three touchdowns and for the offense to gain 425 yards...11/21 vs. Oakland: Made his second consecutive start on the offensive line at RG...helped block for Steelers' rushers to gain 162 yards on the ground, for Roethlisberger to throw for 275 yards and three touchdowns and for the Steelers' offense to gain 431 yards of total offense...11/28 at Buffalo: Made his third consecutive start on the offensive line...helped block for Mendenhall to gain a season-high 151 yards rushing...helped block for Steelers' rushers to gain a season-high 206 yards rushing and for Roethlisberger to throw for 246 yards...helped block for a Steelers' offense that had 426 total yards...12/5 at Baltimore: Made his fourth consecutive start on the offensive line...helped block for a Steelers' offense that had 288 total yards and for Roethlisberger to throw for 253 yards...12/12 vs. Cincinnati: Made his fifth consecutive start on the offensive line...helped block for Steelers' rushers to gain 123 yards on the ground and for Roethlisberger to throw for 258 yards...12/19 vs. N.Y. Jets: Made his sixth consecutive start at RG...helped block for Steelers' rushers to gain 147 yards on the ground and for Roethlisberger to throw for 264 yards and one touchdown...12/23 vs. Carolina: Made his seventh consecutive start at RG...helped block for the Steelers' offense to gain 408 yards of total offense...helped block for Steelers' rushers to gain 115 yards on the ground and for Roethlisberger to throw for 320 yards and one touchdown...1/2 at Cleveland: Made his eighth consecutive start at RG...helped block for the Steelers' offense to gain 418 total yards and for Roethlisberger to throw for 280 yards and two touchdowns... AFC Divisional Game 1/15 vs. Baltimore: Played in his first career postseason game, starting at RG...helped block for the Steelers' offense to gain 263 total yards and for Roethlisberger to throw for 226 yards and two touchdowns...AFC Championship Game 1/23 vs. N.Y. Jets: Made his second consecutive postseason start at RG...helped block for the Steelers' offense to gain 287 total yards and for Mendenhall to rush for 121 yards and one touchdown...was part of an offensive line that didn't commit a penalty...Super Bowl XLV 2/6 vs. Green Bay: Made his third career postseason start at RG...helped block for Steelers' rushers to gain 126 yards on the ground and for the Steelers' offense to gain 387 total yards...helped block for Roethlisberger to throw for 263 yards and two touchdowns.

57 KEYARON FOX

LB 6-3 235 7 GEORGIA TECH

9/12 vs. Atlanta: Played in his 25th consecutive game on special teams...had two special teams tackles...9/19 at Tennessee: Played in his 26th consecutive game...saw action at outside linebacker and on special teams...recovered his first fumble of the season on a Tennessee kickoff return...had one tackle on the defensive end...had one special teams tackle...9/26 at Tampa Bay: Played in his 30th career game for the Steelers and his 70th career game overall...had three tackles...was part of a defense that limited the Buccaneers to only 75 yards rushing...had two special teams tackles...10/3 vs. Baltimore: Played in his 31st career game for the Steelers...did not have any tackles...saw action on special teams...had one special teams tackle...10/17 vs. Cleveland: Played in his 75th career game on special teams...had two special teams tackles...recovered his second fumble of the season off a muffed punt from Browns' WR Chansi Stuckey in the fourth quarter...the fumble recovery set up RB Rashard Mendenhall's two-yard touchdown run...10/24 at Miami: Played in his 76th career game on special teams...had one special teams tackle...10/31 at New Orleans: Played in his 77th career game, seeing action on special teams...11/8 at Cincinnati: Saw action on special teams for the 78th game of his career...11/14 vs. New England: Saw action on special teams for the 32nd consecutive game...11/21 vs. Oakland: Played in his 79th career game, seeing action on special teams and at linebacker...had one pass breakup...was part of a defense that had six sacks and forced three Raiders' turnovers...had one special teams tackle...11/28 at Buffalo: Played in high 80th career game on special teams...had one special teams tackle...12/5 at Baltimore: Saw action on special teams for the 81st game in his career...had two special teams tackles...12/12 vs. Cincinnati: Saw action on special teams for the 82nd game of his career...had one special teams tackle...12/19 vs. N.Y. Jets: Saw action on special teams for the 14th game this season...had one special teams tackle...12/23 vs. Carolina: Saw action on special teams for the 15th game this season and 84th game of his career...forced his first career fumble on special teams...had two special teams tackles...1/2 at Cleveland: Saw action on special teams and at linebacker for the 16th game this season...had two tackles...had two special teams tackles...was part of a defense that held the Browns to 43 rushing yards...AFC Divisional Game 1/15 vs. Baltimore: Saw action on special teams for the fifth time in his postseason career (first game was for the Kansas City Chiefs)...AFC Championship Game 1/23 vs. N.Y. Jets: Saw action on special teams for the sixth time in his postseason career...had one special teams tackle...Super Bowl XLV 2/6 vs. Green Bay: Saw action on special teams for the seventh time in his postseason career...had one special teams tackle.

FOX'S GAME-BY-GAME STATISTICS

Date	Opponent	GP	GS	Т	AT	тот	Sacks	Yds	Int/Yds	PD	FF	FR
9/12	ATLANTA	1	0	0	0	0	0.0	0.0	0/0	0	0	0
9/19	at Tennessee	1	0	1	0	1	0.0	0.0	0/0	0	0	0
9/26	at Tampa Bay	1	0	3	0	3	0.0	0.0	0/0	0	0	0





10/3	BALTIMORE	1	0	0	0	0	0.0	0.0	0/0	0	0	0
10/17	CLEVELAND	1	0	0	0	0	0.0	0.0	0/0	0	0	0
10/24	at Miami	1	0	0	0	0	0.0	0.0	0/0	0	0	0
10/31	at New Orleans	1	0	0	0	0	0.0	0.0	0/0	0	0	0
11/8	at Cincinnati	1	0	0	0	0	0.0	0.0	0/0	0	0	0
11/14	NEW ENGLAND	1	0	0	0	0	0.0	0.0	0/0	0	0	0
11/21	OAKLAND	1	0	0	0	0	0.0	0.0	0/0	0	0	0
11/28	at Buffalo	1	0	0	0	0	0.0	0.0	0/0	0	0	0
12/5	at Baltimore	1	0	0	0	0	0.0	0.0	0/0	0	0	0
12/12	CINCINNATI	1	0	0	0	0	0.0	0.0	0/0	0	0	0
12/19	N.Y. JETS	1	0	0	0	0	0.0	0.0	0/0	0	0	0
12/23	CAROLINA	1	0	0	0	0	0.0	0.0	0/0	0	0	0
1/2	at Cleveland	1	0	1	1	2	0.0	0.0	0/0	0	0	0
		16	0	5		6	0 0	0 0	0/0	0	0	0
SEASO	N TOTALS	10	U	Э	1	0	0.0	0.0	0/0	U	U	U
POSTS		10	U	Э	1	0	0.0	0.0	0/0	U	U	U
		10	0	3	0	0	0.0	0.0	0/0	0	0	0
POSTS	EASON	10 1 1	•			•					•	
<u>POSTS</u> 1/15	EASON BALTIMORE	10 1 1 1	0	0	0	0	0.0	0.0	0/0	0	0	0
POSTS 1/15 1/23 2/6	E ASON BALTIMORE N.Y. JETS	10 1 1 1 3	0	0	0	0	0.0 0.0	0.0	0/0 0/0	0	0	0
POSTS 1/15 1/23 2/6	EASON BALTIMORE N.Y. JETS vs. Green Bay	1 1 1	0 0 0	0 0 0	0 0 0	0 0 0 0	0.0 0.0 0.0 0.0	0.0 0.0 0.0 0.0	0/0 0/0 0/0 0/0	0 0 0	0 0 0	0 0 0
POSTS 1/15 1/23 2/6	EASON BALTIMORE N.Y. JETS vs. Green Bay	1 1 1	0 0 0	0 0 0	0 0 0	0 0 0 0	0.0 0.0 0.0	0.0 0.0 0.0 0.0	0/0 0/0 0/0 0/0	0 0 0	0 0 0	0 0 0
POSTS 1/15 1/23 2/6 POSTS	EASON BALTIMORE N.Y. JETS vs. Green Bay EASON TOTALS	1 1 1 3	0 0 0 0	0 0 0 0	0 0 0 0	0 0 0 0 FO	0.0 0.0 0.0 0.0 X'S CARI	0.0 0.0 0.0 0.0 EER TO	0/0 0/0 0/0 0/0 TALS	0 0 0 0	0 0 0 0	0 0 0 0 0
POSTS 1/15 1/23 2/6 POSTS Year	EASON BALTIMORE N.Y. JETS vs. Green Bay EASON TOTALS Team Pittsburgh	1 1 3 GP	0 0 0 0 GS	0 0 0 0 0 T	0 0 0 0 AT	0 0 0 FO TOT	0.0 0.0 0.0 0.0 X'S CARI Sacks	0.0 0.0 0.0 0.0 EER TO Yds	0/0 0/0 0/0 0/0 TALS Int/Yds	0 0 0 0 0 PD	0 0 0 0 FF	0 0 0 0 FR

Career Special Teams Tackles (104): 9 in '04, 1 in '05, 16 in '06, 12 in '07, 21 in '08, 27 in '09 and 18 in '10.

Additional Statistics: Recovered a fumble on special teams at New England on 11/30/08, at Baltimore 12/14/08, at Tennessee 9/19/10, and vs. Cleveland 10/17/10. Forced his first career fumble vs. Carolina 12/23/10.

FOX'S CAREER TOTALS

							POSIS	SEASON				
Year	Team	GP	GS	Т	AT	тот	Sacks	Yds	Int/Yds	PD	FF	FR
2010	Pittsburgh	3	0	0	0	0	0.0	0.0	0/0	0	0	0
NFL To	otals	7	0	1	1	2	0.0	0.0	0/0	0	0	0
Steeler	s Totals	5	0	0	0	0	0.0	0.0	0/0	0	0	0

Career Postseason Special Teams Tackles (9): 3 in 2006, 4 in '08 and 2 in '10.

22 WILLIAM GAY CB 5-10 190 4 LOUISVILLE

9/12 vs. Atlanta: Played in his 49th career game as a cornerback and on special teams...had three tackles and one pass defended...also had a special teams tackle...9/19 at Tennessee: Played in his 50th career game...saw action at cornerback...had one tackle...was a part of a defense that forced six Titans' turnovers and held the Titans' passing attack to less than 200 yards through the air...9/26 at Tampa Bay: Played in his 51st career game...had four tackles...recorded his first sack of the season and the second sack of his career...had two special teams tackles...10/3 vs. Baltimore: Played in his 52nd career game...had two tackles and two pass breakups, giving him 30 for his career...was a part of a defense that forced two Ravens' turnovers...had two special teams tackles...10/17 vs. Cleveland: Played in his 53rd career game at cornerback and on special teams...had two tackles...had one pass breakup...had one special teams tackle...was part of a defense that forced three Browns' turnovers and had five sacks...10/24 at Miami: Played in his 54th career game at cornerback and on special teams...had three tackles...was part of a defense that forced one Miami turnover and had one sack...had one special teams tackle...10/31 at New Orleans: Played in his 55th career game at cornerback and on special teams...had six tackles...was part of a defense that forced two Saints' turnovers...11/8 at Cincinnati: Saw action at cornerback and on special teams for the 58th game of his career...had six tackles...had three QB pressures...had three pass breakups...blocked a punt on the Bengals' first possession of the game, the first punt blocked by the Steelers since LB Andre Frazier blocked a punt at Washington on Nov. 3, 2008...had one special teams tackle...11/14 vs. New England: Saw action in the secondary and on special teams for the 57th consecutive game...had three tackles...11/21 vs. Oakland: Played in his 58th career game, seeing action in the secondary and on special teams...had two tackles...had one pass breakup...was part of a defense that held the Raiders to 168 yards passing...had two special teams tackles...11/28 at Buffalo: Played in his 59th career game in the secondary and on special teams...made his first start of the season as an extra CB...had four tackles...forced his first fumble of the season...had four pass breakups...had one special teams tackle...12/5 at Baltimore: Saw action on special teams and in the secondary for the 12th game this season...had three tackles...was part of a defense that held the Ravens to less than 300 total yards...12/12 vs. Cincinnati: Played in his 13th game this season in the secondary and on special teams...had four tackles and one pass breakup...posted an eight-yard sack in the second quarter, his second of the season...was part of a defense that held the





Bengals to 190 total yards and had three interceptions...had one special teams tackle...12/19 vs. N.Y. Jets: Saw action in the secondary for the 14th game this season...had one tackle...12/23 vs. Carolina: Saw action on special teams and in the secondary for the 15th game this season and the 63rd consecutive game...was part of a defense that held the Panthers to 72 yards passing...had one special teams tackle...1/2 at Cleveland: Played in his 64th career game...had two tackles...had two pass breakups...was part of a defense that forced three Browns' turnovers and had four sacks...AFC Divisional Game 1/15 vs. Baltimore: Played in his fifth career postseason contest in the secondary and on special teams...had one tackle and one pass breakup...saw significant action in place of injured CB Bryant McFadden...was part of a defense that held the Ravens to 125 yards passing and forced three turnovers...AFC Championship Game 1/23 vs. N.Y. Jets: Made his first career start in the secondary...had four tackles and one pass breakup...posted his first career postseason touchdown as he scooped up a Jets' fumble and returned it 19 yards for a touchdown late in the first half...was part of a defense that held the Jets' to less than 300 yards of total offense...Super Bowl XLV 2/6 vs. Green Bay: Made his second career postseason start in the secondary...had two tackles and one pass breakup.

		GAY'S GAME-BY-GAME STATISTICS										
Date	Opponent	GP	GS	т	AT	тот	Sacks	Yds	Int/Yds	PD	FF	FR
9/12	ATLANTA	1	0	2	1	3	0.0	0.0	0/0	1	0	0
9/19	at Tennessee	1	0	1	0	1	0.0	0.0	0/0	0	0	0
9/26	at Tampa Bay	1	0	4	0	4	1.0	7.0	0/0	0	0	0
10/3	BALTIMORE	1	0	1	1	2	0.0	0.0	0/0	2	0	0
10/17	CLEVELAND	1	0	2	0	2	0.0	0.0	0/0	1	0	0
10/24	at Miami	1	0	2	1	3	0.0	0.0	0/0	0	0	0
10/31	at New Orleans	1	0	5	1	6	0.0	0.0	0/0	0	0	0
11/8	at Cincinnati	1	0	4	2	6	0.0	0.0	0/0	3	0	0
11/14	NEW ENGLAND	1	0	3	0	3	0.0	0.0	0/0	0	0	0
11/21	OAKLAND	1	0	2	0	2	0.0	0.0	0/0	1	0	0
11/28	at Buffalo	1	1	3	1	4	0.0	0.0	0/0	4	1	0
12/5	at Baltimore	1	0	3	0	3	0.0	0.0	0/0	0	0	0
12/12	CINCINNATI	1	0	3	1	4	1.0	8.0	0/0	1	0	0
12/19	N.Y. JETS	1	0	1	0	1	0.0	0.0	0/0	0	0	0
12/23	CAROLINA	1	0	0	0	0	0.0	0.0	0/0	0	0	0
1/2	at Cleveland	1	0	2	0	2	0.0	0.0	0/0	2	0	0
SEASO	N TOTALS	16	1	38	8	46	2.0	15.0	0/0	15	1	0
DOSTS	EASON											
1/15	BALTIMORE	1	0	1	0	1	0.0	0.0	0/0	1	0	0
1/23	N.Y. JETS	1	1	3	1	4	0.0	0.0	0/0	1	0	1
2/6	vs. Green Bav	1	1	2	0	2	0.0	0.0	0/0	1	0	0
_, •	EASON TOTALS	3	1	6	1	7	0.0	0.0	0/0	3	Ő	1
10010		5	•	Ŭ		'	0.0	0.0	0/0	J	U	
						GA	Y'S CAR	EER TO	TALS			
Year	Team	GP	GS	т	AT	тот	Sacks	Yds	Int/Yds	PD	FF	FR
2010	Pittsburgh	16	1	38	8	46	2.0	15.0	0/0	15	1	0
NFL Totals 64 19 156 13 169 3.0 20.0 1/12 42 2					1							

Career Special Teams Tackles (38): 11 in 2007, 9 in '08, 5 in '09 and 13 in '10.

						GA	Y'S CAR POSTS	EER TO SEASON	-			
Year	Team	GP	GS	Т	AT	тот	Sacks	Yds	Int/Yds	PD	FF	FR
2010	Pittsburgh	3	2	6	1	7	0.0	0.0	0/0	3	0	1
NFL Totals 7 2 7 1 8 0.0 0.0 0/0 3						0	1					

Postseason Special Teams Tackles (1): 0 in 2007 and 1 in '08.

Additional Statistics: Recovered a fumble on special teams versus San Diego in the AFC Divisional Game on 1/11/09...recovered a fumble and returned it for a touchdown versus N.Y. Jets in the AFC Championship Game on 1/23/11.

98 CASEY HAMPTON

NT 6-1 325 10 TEXAS

9/12 vs. Atlanta: Started his 27th consecutive game at nose tackle...had one assisted tackle...left the game at halftime with a hamstring injury and did not return...9/19 at Tennessee: Was inactive due to a hamstring injury...ended his streak of consecutive starts at nose tackle at 27 games...9/26 at Tampa Bay: Started his 124th career game at nose tackle...had three tackles and one QB pressure...was part of a defense that limited the Buccaneers to only 75 yards rushing...10/3 vs. Baltimore: Started his 125th career game at nose tackle...had two tackles, one sack and a forced fumble...helped defense hold the Ravens to only 70 yards rushing and forced two turnovers...10/17 vs. Cleveland: Started his 126th career game at nose tackle...had two tackles and one QB pressure...was part of a defense that had five sacks and held the Browns to 70 yards rushing...10/24 at Miami: Started his 127th career game at nose tackle...had two tackles and one QB pressure...was part of a defense that had five sacks and held the Browns to 70 yards rushing...10/31 at New Orleans: Made his 128th career





start at nose tackle...had three tackles and one QB pressure...was part of a defense that held the Saints to 30 yards rushing, had two sacks and forced two turnovers...11/8 at Cincinnati: Started his 129th career game at nose tackle...had three tackle...was part of a defense that held the Bengals to 54 yards rushing and had four sacks...11/14 vs. New England: Made his 130th career start at nose tackle...had three tackles and two QB pressures...11/21 vs. Oakland: Made his 131st career start at nose tackle...had one QB pressure...was part of a defense that held the Raiders to 61 rushing yards, had six sacks and forced three Raiders' turnovers...11/28 at Buffalo: Played in his 139th career game at nose tackle...had two tackles...had one QB pressure...was part of a defense that held Buffalo to 74 yards rushing...12/5 at Baltimore: Made his 132rd career start at nose tackle...had one tackle...had two QB pressures...was part of a defense that held the Ravens to less than 50 yards rushing and had four sacks...12/12 vs. Cincinnati: Made his 133rd career start at nose tackle...had one tackle and one QB pressure...was part of a defense that held the Bengals to 34 yards rushing, had three sacks and forced three interceptions...12/19 vs. N.Y. Jets: Made his 134th career start at nose tackle...had three tackles...was part of a defense that held the Jets to less than 300 yards of total offense...12/23 vs. Carolina: Made his 135th career start at NT...had one tackle...was part of a defense that held the Panthers to 119 total yards...1/2 at Cleveland: Made his 136th start at NT...had two tackles...was part of a defense that held the Browns to 43 yards...AFC Divisional Game 1/15 vs. Baltimore: Played in his 13th career playoff game and made his 12th career start at NT...had three tackles and one QB pressure...was part of a defense that held the Ravens to 35 yards rushing, had five sacks and forced three turnovers...AFC Championship Game 1/23 vs. N.Y. Jets: Made his 13th career postseason start at NT...had one tackle...had three QB pressures and one pass breakup...was part of a defense that held the Jets to 70 yards rushing and had two sacks...Super Bowl XLV 2/6 vs. Green Bay: Made his 14th career postseason start at NT...had one tackle...was part of a defense that had three sacks and held Green Bay to 55 yards rushing.

		HAMPTON'S GAME-BY-GAME STATISTICS										
Date	Opponent	GP	GS	Т	AT	тот	Sacks	Yds	Int/Yds	PD	FF	FR
9/12	ATLANTA	1	1	0	1	1	0.0	0.0	0/0	0	0	0
9/19	at Tennessee					11	NACTIVE					
9/26	at Tampa Bay	1	1	1	2	3	0.0	0.0	0/0	0	0	0
10/3	BALTIMORE	1	1	1	1	2	1.0	6.0	0/0	0	1	0
10/17	CLEVELAND	1	1	0	2	2	0.0	0.0	0/0	0	0	0
10/24	at Miami	1	1	1	1	2	0.0	0.0	0/0	0	0	0
10/31	at New Orleans	1	1	2	1	3	0.0	0.0	0/0	0	0	0
11/8	at Cincinnati	1	1	2	1	3	0.0	0.0	0/0	0	0	0
11/14	NEW ENGLAND	1	1	2	1	3	0.0	0.0	0/0	0	0	0
11/21	OAKLAND	1	1	0	0	0	0.0	0.0	0/0	0	0	0
11/28	at Buffalo	1	0	2	0	2	0.0	0.0	0/0	0	0	0
12/5	at Baltimore	1	1	0	1	1	0.0	0.0	0/0	0	0	0
12/12	CINCINNATI	1	1	0	1	1	0.0	0.0	0/0	0	0	0
12/19	N.Y. JETS	1	1	2	1	3	0.0	0.0	0/0	0	0	0
12/23	CAROLINA	1	1	1	0	1	0.0	0.0	0/0	0	0	0
1/2	at Cleveland	1	1	0	2	2	0.0	0.0	0/0	0	0	0
SEASO	N TOTALS	15	14	14	15	29	1.0	6.0	0/0	0	1	0
воете	EASON											
1/15	BALTIMORE	1	1	2	1	3	0.0	0.0	0/0	0	0	0
1/23	N.Y. JETS	1	1	1	Ó	1	0.0	0.0	0/0	1	0	0
2/6	vs. Green Bay	1	1	1	0	1	0.0	0.0	0/0	0	0	0
	EASON TOTALS	3	3	4	1	5	0.0	0.0	0/0	1	Ő	Ő
10010		5	5	-	•	5	0.0	0.0	0/0	1	Ū	U
						HAMP	TON'S C	AREER	TOTALS			
Year	Team	GP	GS	Т	AT	тот	Sacks	Yds	Int/Yds	PD	FF	FR
2010	Pittsburgh	15	14	14	15	29	1.0	6.0	0/0	0	1	0
NFL To	tals	144	136	227	116	343	9.5	57.5	0/0	4	4	2
						HAMP	TON'S C	AREER EASON				
Year	Team	GP	GS	т	AT	тот	Sacks	Yds	Int/Yds	PD	FF	FR
2010	Pittsburgh	3	3	4	1	5	0.0	0.0	0/0	1	0	0
NFL To		15	14	20	13	33	1.0	5.0	0/0	1	0	1

HAMPTON'S GAME-BY-GAME STATISTICS

92 JAMES HARRISON LB 6-0 242 7 KENT STATE

9/12 vs. Atlanta: Made his 17th consecutive start at ROLB...had seven tackles, two QB pressures and one sack for a five-yard loss...was a part of a defense that held the Falcons to only 58 yards rushing...9/19 at Tennessee: Named AFC Defensive Player of the Week for his Week 2 performance...made his 18th consecutive start at ROLB...finished with nine tackles, two sacks, two forced fumbles and one fumble recovery...had an 11-yard sack in the third quarter, giving him 40.5 for his career, which moved him into ninth place on the team's all-time sack list ahead of Ernie Holmes (40.0)...had a five-yard sack later in the third quarter, giving him 41.5 for his career...on the play he forced his first fumble of the season...was part of a defense that held Tennessee to only 46 yards rushing and forced six Titans' turnovers...9/26 at Tampa Bay: Made his 19th consecutive start at





ROLB...had four tackles...had three QB pressures...was part of a defense that limited the Buccaneers to only 75 yards rushing...10/3 vs. Baltimore: Made his 20th consecutive start at right outside linebacker...finished with three tackles...forced his third fumble of the season and had a QB pressure...was a part of a defense that limited Baltimore to only 70 yards rushing and forced two turnovers...10/17 vs. Cleveland: Started his 60th career game at right outside linebacker...tied for a team high with 14 tackles...forced his fourth fumble of the season in the second quarter...had two sacks and had one pass breakup...was part of a defense that forced three Browns' turnovers, had five sacks and held the Browns to 70 yards rushing...10/24 at Miami: Made his 61st career start at right outside linebacker...had four tackles...had his first interception of the season near the end of the fourth quarter...was part of a defense that held Miami to 64 yards rushing...10/31 at New Orleans: Made his 62nd career start at right outside linebacker...had seven tackles...posted a 10-yard sack late in the first half, giving him a team-best six this season...had three QB pressures...was part of a defense that held the Saints to 30 yards rushing, had two sacks and forced two turnovers...11/8 at Cincinnati: Made his 63rd career start at linebacker...had four tackles...had one sack for an eight-yard loss...had three tackles for loss...had three QB pressures...had one pass breakup...was part of a defense that held the Bengals to 54 yards rushing and had four sacks...11/14 vs. New England: Made his 64th career start at linebacker...played in his 100th career game...had four tackles...11/21 vs. Oakland: Made his 65th career start at linebacker...posted his second interception of the season...forced his fifth fumble of the year on a seven-yard sack in the second quarter...posted a 12-yard sack on the Raiders' first drive of the second half, giving him nine on the year...finished with three tackles and four QB pressures...was part of a defense that forced three Oakland turnovers and had six sacks...11/28 at Buffalo: Made his 66th career start at linebacker...had seven tackles...had a seven-vard sack in the third guarter, his team-leading 10th of the season...became the first player in team history to post three straight seasons with at least 10 sacks...forced his sixth fumble of the season...had three QB pressures...was part of a defense that held the Bills to 74 yards rushing...12/5 at Baltimore: Made his 67th career start at linebacker...had nine tackles...had three QB pressures...was part of a defense that held the Ravens to less than 50 yards rushing and had four sacks...12/12 vs. Cincinnati: Made his 68th career start at linebacker...had nine tackles...had three QB pressures...was part of a defense that held the Bengals to 34 yards rushing, had three sacks and forced three turnovers...12/19 vs. N.Y. Jets: Made his 69th career start at linebacker...had nine tackles...had two QB pressures...was part of a defense that held the Jets to less than 300 yards of total offense...12/23 vs. Carolina: Made his 70th career start at LB...had three tackles...posted a six-yard sack in the third guarter, giving him a team-best 11 on the season...had one pass breakup...was part of a defense that held the Panthers to 119 total yards, had four sacks and forced two Panthers' turnovers...1/2 at Cleveland: Made his 71st career start at LB...had four tackles and two QB pressures...was part of a defense that had four sacks and forced three turnovers...AFC Divisional Game 1/15 vs. Baltimore: Played in his ninth career postseason game, and made his fifth career postseason start at linebacker...had seven tackles and two QB pressures and two pass breakups...had three sacks, which ties the team-record for most sacks in a single game ... marked his first career postseason game with three sacks ... had a five-yard sack in the in the third quarter...added a seven yard sack later in the third quarter...posted a nine-yard sack in the fourth quarter, giving him 5.5 for his career in the postseason...was part of a defense that held the Ravens to 35 yards rushing, had five sacks and forced three turnovers...AFC Championship Game 1/23 vs. N.Y. Jets: Made his sixth career postseason start at linebacker...had seven tackles...was part of a defense that held the Jets to 70 yards rushing...Super Bowl XLV 2/6 vs. Green Bay: Made his seventh career postseason start at LB...had one tackle...had one sack for six yards and had three QB pressures...was part of a defense that had three sacks and held the Packers to 55 rushing yards.

		HARRISON'S GAME-BY-GAME STATISTICS										
Date	Opponent	GP	GS	Т	AT	тот	Sacks	Yds	Int/Yds	PD	FF	FR
9/12	ATLANTA	1	1	4	3	7	1.0	5.0	0/0	0	0	0
9/19	at Tennessee	1	1	7	2	9	2.0	18.0	0/0	0	2	1
9/26	at Tampa Bay	1	1	3	1	4	0.0	0.0	0/0	0	0	0
10/3	BALTIMORE	1	1	2	1	3	0.0	0.0	0/0	0	1	0
10/17	CLEVELAND	1	1	9	5	14	2.0	2.0	0/0	1	1	0
10/24	at Miami	1	1	3	1	4	0.0	0.0	1/2	0	0	0
10/31	at New Orleans	1	1	6	1	7	1.0	10.0	0/0	0	0	0
11/8	at Cincinnati	1	1	4	0	4	1.0	8.0	0/0	1	0	0
11/14	NEW ENGLAND	1	1	3	1	4	0.0	0.0	0/0	0	0	0
11/21	OAKLAND	1	1	3	0	3	2.0	19.0	1/0	0	1	0
11/28	at Buffalo	1	1	5	2	7	1.0	7.0	0/0	0	1	0
12/5	at Baltimore	1	1	7	2	9	0.0	0.0	0/0	0	0	0
12/12	CINCINNATI	1	1	7	2	9	0.0	0.0	0/0	0	0	0
12/19	N.Y. JETS	1	1	6	3	9	0.0	0.0	0/0	0	0	0
12/23	CAROLINA	1	1	1	2	3	0.5	3.0	0/0	1	0	0
1/2	at Cleveland	1	1	3	1	4	0.0	0.0	0/0	0	0	0
SEASO	N TOTALS	16	16	73	27	100	10.5	70.0	2/2	3	6	1
POSTS	EASON											
1/15	BALTIMORE	1	1	4	3	7	3.0	21.0	0/0	2	0	0
1/23	N.Y. JETS	1	1	5	2	7	0.0	0.0	0/0	0	0	0
2/6	vs. Green Bay	1	1	1	0	1	1.0	6.0	0/0	0	0	0
POSTS	EASON TOTALS	3	3	10	5	15	4.0	27.0	0/0	2	0	0
						יססגע	SON'S C		TOTALS			
Veer	Team	GP	66	т	AT	TOT	Son S C	AREER Yds	Int/Yds	PD	FF	FR
Year		бР 16	GS 16	73	A1 27		5аскs 10.5	72.0	100/105 2/2	Р D 3	гг 6	ГК 1
<u>2010</u> NFL To	Pittsburgh	107	71	<u> </u>	112	<u>100</u> 416	<u>49.0</u>	<u>72.0</u> 324.5	5/80	15	24	4
NPL 10	lais	107	(1	504	112	410	49.0	JZ4.J	J/0U	10	24	4





Special Teams Tackles (82): 0 in 2002, 0 in '03, 25 in '04, 18 in '05, 15 in '06, 12 in '07, 12 in '08, 0 in '09 and 0 in '10. Additional Statistics: Scored on a fumble recovery against Buffalo in 2004 and forced a fumble on special teams against Baltimore in 2007.

			HARRISON'S CAREER TOTALS												
				POSTSEASON											
Year	Team	GP	GS	Т	AT	тот	Sacks	Yds	Int/Yds	PD	FF	FR			
2010	Pittsburgh	3	3	10	5	15	4.0	27.0	0/0	2	0	0			
NFL To	NFL Totals 11 7 24 12 36 6.5 45.0 1/100 6 0									0					

66 TONY HILLS

OT 6-5 304 3 TEXAS

9/12 vs. Atlanta: Was inactive...9/19 at Tennessee: Saw action at offensive tackle...helped the Steelers' rushing attack gain 106 yards on the ground...9/26 at Tampa Bay: Was inactive...10/3 vs. Baltimore: Was inactive...10/17 vs. Cleveland: Was inactive...10/24 at Miami: Was inactive...10/31 at New Orleans: Was inactive...11/8 at Cincinnati: Was inactive...11/14 vs. New England: Saw action on the offensive line and on special teams...helped block for QB Ben Roethlisberger to throw for a season-high 387 yards and three touchdowns and for the offense to gain 425 yards... 11/21 vs. Oakland: Was inactive...11/28 at Buffalo: Saw action on the offensive line and on special teams...helped block for RB Rashard Mendenhall to gain a season-high 151 yards rushing...helped block for Steelers' rushers to gain a season-high 206 yards rushing and for Roethlisberger to throw for 246 yards...helped block for a Steelers' offense that had 426 total yards...12/5 at Baltimore: Was inactive...12/12 vs. Cincinnati: Was inactive...12/19 vs. N.Y. Jets: Dressed but did not play...12/23 vs. Carolina: Was inactive...1/2 at Cleveland: Was inactive...AFC Divisional Game 1/15 vs. Baltimore: Was inactive...AFC Championship Game 1/23 vs. N.Y. Jets: Was inactive...Super Bowl XLV 2/6 vs. Green Bay: Saw action on special teams and on the offensive line for the first time in his postseason career.

76 CHRIS HOKE

NT 6-2 305 9 BRIGHAM YOUNG

9/12 vs. Atlanta: Played in his 65th consecutive game at nose tackle...had one QB hurry...was a part of the defense that limited the Falcons to only 58 yards rushing...9/19 at Tennessee: Made his 16th career start at nose tackle in place of the injured Casey Hampton...had one tackle...had one QB pressure...recovered his first career fumble...was part of a defense that held the Titans to only 46 yards rushing and forced six Tennessee turnovers...9/26 at Tampa Bay: Played in his 67th consecutive game at nose tackle...had one tackle...had three QB pressures...was part of a defense that limited the Buccaneers to only 75 yards rushing...10/3 vs. Baltimore: Was inactive due to a knee injury...10/17 vs. Cleveland: Played in his 97th career game on the defensive line...had one quarterback pressure...did not have any tackles...was part of a defense that had five sacks and limited the Browns to 70 yards rushing...10/24 at Miami: Played in his 98th career game on the defensive line...did not have any tackles...was part of a defense that held Miami to only 64 yards rushing...10/31 at New Orleans: Saw action on the defensive line for the 99th game in his career...had one tackle...was part of a defense that held the Saints to 30 yards rushing, had two sacks and forced two turnovers...11/8 at Cincinnati: Played in his 100th career game on the defensive line...was part of a defense that held the Bengals to 54 yards rushing and had four sacks...11/14 vs. New England: Played in his 101st career game on the defensive line...had two tackles...11/21 vs. Oakland: Played in his 102nd career game on the defensive line...had one tackle...had one QB pressure...was part of a defense that held the Raiders to 61 yards rushing, had six sacks and forced three Oakland turnovers...11/28 at Buffalo: Played in his 103rd career game on the defensive line...had one tackle...had one QB pressure...12/5 at Baltimore: Saw action on the defensive line and on special teams for the 11th game this season...12/12 vs. Cincinnati: Saw action on the defensive line for the 105th game of his career...was part of a defense that held the Bengals to 34 yards rushing and had three sacks...12/19 vs. N.Y. Jets: Saw action on the defensive line and on special teams for the 106th game of his career...12/23 vs. Carolina: Saw action on special teams and on the defensive line...had one tackle...was part of a defense that held the Panthers to 119 total yards...1/2 at Cleveland: Saw action on special teams and on the defensive line for the 15th game this season...had one tackle and one QB pressure...was part of a defense that held the Browns to 43 yards rushing...AFC Divisional Game 1/15 vs. Baltimore: Saw action on the defensive line and on special teams in his 11th career playoff game...had one tackle...was part of a defense that held the Ravens to 35 yards rushing and forced three turnovers...AFC Championship Game 1/23 vs. N.Y. Jets: Saw action on special teams and on the defensive line in his 12th career postseason game...Super Bowl XLV 2/6 vs. Green Bay: Played on special teams and on the defensive line in his 13th career playoff game.

		HOKE'S GAME-BY-GAME STATISTICS										
Date	Opponent	GP	GS	Т	AT	тот	Sacks	Yds	Int/Yds	PD	FF	FR
9/12	ATLANTA	1	0	0	0	0	0.0	0.0	0/0	0	0	0
9/19	at Tennessee	1	1	1	0	1	0.0	0.0	0/0	0	0	1
9/26	at Tampa Bay	1	0	1	0	1	0.0	0.0	0/0	0	0	0
10/3	BALTIMORE					11	ACTIVE					
10/17	CLEVELAND	1	0	0	0	0	0.0	0.0	0/0	0	0	0
10/24	at Miami	1	0	0	0	0	0.0	0.0	0/0	0	0	0
10/31	at New Orleans	1	0	1	0	1	0.0	0.0	0/0	0	0	0
11/8	at Cincinnati	1	0	0	0	0	0.0	0.0	0/0	0	0	0
11/14	NEW ENGLAND	1	0	1	1	2	0.0	0.0	0/0	0	0	0
11/21	OAKLAND	1	0	1	0	1	0.0	0.0	0/0	0	0	0
11/28	at Buffalo	1	0	0	1	1	0.0	0.0	0/0	0	0	0



12/5 12/12	at Baltimore CINCINNATI	1 1	0 0	0 0	0 0	0 0	0.0 0.0	0.0 0.0	0/0 0/0	0 0	0 0	0 0
12/19	N.Y. JETS	1	0	0	0	0	0.0	0.0	0/0	0	0	0
12/23	CAROLINA	1	0	1	0	1	0.0	0.0	0/0	0	0	0
1/2	at Cleveland	1	0	1	0	1	0.0	0.0	0/0	0	0	0
SEASO	N TOTALS	15	1	7	2	9	0.0	0.0	0/0	0	0	1
POSTS												
1/15	BALTIMORE	1	0	1	0	1	0.0	0.0	0/0	0	0	0
1/23	N.Y. JETS	1	0	0	0	0	0.0	0.0	0/0	0	0	0
2/6	vs. Green Bay	1	0	0	0	0	0.0	0.0	0/0	0	0	0
POSTSI	EASON TOTALS	3	0	1	0	1	0.0	0.0	0/0	0	0	0
HOKE'S CAREER TOTALS												
Year	Team	GP	GS	Т	AT	тот	Sacks	Yds	Int/Yds	PD	FF	FR
2010	Pittsburgh	15	1	7	2	9	0.0	0.0	0/0	0	0	1
NFL Tot	tals	108	16	56	21	77	3.5	18.0	0/0	0	0	1

Special Teams Tackles (2): 0 in '00, 0 in '01, 0 in '02, 0 in '03, 0 in '04, 2 in '05, 0 in '06, 0 in '07, 0 in '08, 0 in '09 and 0 in '10.

						HO	E'S CAR POSTS	REER TO SEASON	-			
Year	Team	GP	GS	Т	AT	тот	Sacks	Yds	Int/Yds	PD	FF	FR
2010	Pittsburgh	3	0	1	0	1	0.0	0.0	0/0	0	0	0
NFL Totals 13 2				6	6	12	2.0	5.0	0/0	0	0	0

96 ZIGGY HOOD DE 6-3 300 2 MISSOURI

9/12 vs. Atlanta: Played in his 17th consecutive game as a contributor at defensive end...had one tackle...had one QB hurry and one QB pressure...9/19 at Tennessee: Played in his 18th consecutive game as a contributor at defensive end...had one QB pressure...was part of a defense that held Tennessee to only 46 yards rushing and forced six Titans' turnovers ... 9/26 at Tampa Bay: Played in his 19th consecutive game as a contributor at defensive end...had one tackle...had one pass breakup...was part of a defense that limited the Buccaneers to only 75 yards rushing...10/3 vs. Baltimore: Saw action on the defensive line for the 20th consecutive game and on special teams...10/17 vs. Cleveland: Played in 21st career game on the defensive line and on special teams...had one quarterback pressure...did not record any tackles...was part of a defense that forced three Browns' turnovers, had five sacks and held the Browns to 70 yards rushing...10/24 at Miami: Played in his 22nd career game on the defensive line...did not have any tackles...was part of a defense that held the Dolphins to 64 yards rushing...10/31 at New Orleans: Made his first career start at DE in place of injured DE Aaron Smith...had two tackles...was part of a defense that held the Saints to 30 yards rushing, had two sacks and forced two turnovers...11/8 at Cincinnati: Made his second consecutive start at DE for the injured Smith...had two tackles, including one for a loss...had one QB pressure...was part of a defense that held the Bengals to 54 yards rushing and had four sacks...11/14 vs. New England: Made his third consecutive start at DE in place of the injured Smith...had one tackle...had three QB pressures...11/21 vs. Oakland: Made his fourth consecutive start at DE in place of the injured Smith...had a career-high three tackles and four QB pressures...was part of a defense that held the Raiders to 61 yards rushing, had six sacks and forced three Oakland turnovers...11/28 at Buffalo: Made his fifth consecutive start at DE in place of the injured Smith...had three QB pressures...had one pass breakup...12/5 at Baltimore: Made his sixth consecutive start at DE in place of the injured Smith...had three tackles...posted a six-yard sack on the Ravens' first drive of the game, his first of the season and second of his career...12/12 vs. Cincinnati: Started his seventh game of the season at DE in place of the inured Smith...was part of a defense that held Cincinnati to 34 yards rushing and had three sacks...12/19 vs. N.Y. Jets: Started his eighth consecutive game of the season at DE in place of the injured Smith...had one tackle...was part of a defense that held the Jets to less than 300 yards of total offense...12/23 vs. Carolina: Made his ninth consecutive start at DE for the injured Smith...had one tackle...had two QB pressures...had a sevenyard sack in the fourth guarter, his second sack of the season...was part of a defense that held the Panthers to 119 total yards, had four sacks and forced two turnovers...1/2 at Cleveland: Made his 10th consecutive start at DE for the injured Smith...had five tackles...posted an eight-yard sack in the first quarter, giving him three sacks on the season...had one QB pressure...was part of a defense that had four sacks and forced three turnovers...AFC Divisional Game 1/15 vs. Baltimore: Played in his first postseason contest, starting at DE in place of the injured Smith...had five tackles and two QB pressures...had his first career postseason sack, an eight-yarder...was part of a defense that held the Ravens to 35 yards rushing, had five sacks and forced three turnovers...AFC Championship Game 1/23 vs. N.Y. Jets: Made his second consecutive postseason start at DE...had four tackles and one QB pressure...was part of a defense that held the Jets to 70 yards rushing and had two sacks...Super Bowl XLV 2/6 vs. Green Bay: Saw action on the defensive line for the third time in his postseason career...had one tackle...had a four-vard sack and had two QB pressures...was part of a defense that had three sacks and held the Packers to 55 yards rushing.

		HOOD'S GAME-BY-GAME STATISTICS										
Date	Opponent	GP	GS	т	AT	тот	Sacks	Yds	Int/Yds	PD	FF	FR
9/12	ATLANTA	1	0	0	0	0	0.0	0.0	0/0	0	0	0
9/19	at Tennessee	1	0	0	0	0	0.0	0.0	0/0	0	0	0
9/26	at Tampa Bay	1	0	1	1	2	0.0	0.0	0/0	0	0	0



Studen	-

NFL To		3	2	8	2	10	2.0	12.0	0/0	Ö	Ő	Ö	
2010	Pittsburgh	3	2	8	2	10	2.0	12.0	0/0	0	0	0	
Year	Team	GP	GS	т	AT	тот	Sacks	Yds	Int/Yds	PD	FF	FR	
		HOOD'S CAREER TOTALS POSTSEASON											
NFL To	otals	32	10	22	8	30	4.0	23.0	0/0	3	0	1	
2010	Pittsburgh	16	10	16	4	20	3.0	21.0	0/0	2	0	0	
Year	Team	GP	GS	т	AT	TOT	Sacks	Yds	Int/Yds	PD	FF	FR	
						нос	D'S CAF		DTALS				
POSTS	EASON TOTALS	3	2	8	2	10	2.0	12.0	0/0	0	0	0	
2/6	vs. Green Bay	1	0	1	0	1	1.0	4.0	0/0	0	0	0	
1/23	N.Y. JETS	1	1	3	1	4	0.0	0.0	0/0	0	0	0	
1/15	BALTIMORE	1	1	4	1	5	1.0	8.0	0/0	0	0	0	
POSTS	EASON												
SEASC	ON TOTALS	16	10	16	4	20	3.0	21.0	0/0	2	0	0	
1/2	at Cleveland	1	1	5	0	5	1.0	8.0	0/0	0	0	0	
12/23	CAROLINA	1	1	1	0	1	1.0	7.0	0/0	0	0	0	
12/19	N.Y. JETS	1	1	0	1	1	0.0	0.0	0/0	0	0	0	
12/12	CINCINNATI	1	1	0	0	0	0.0	0.0	0/0	0	0	0	
12/5	at Baltimore	1	1	3	0	3	1.0	6.0	0/0	0	0	0	
11/28	at Buffalo	1	1	0	0	0	0.0	0.0	0/0	1	0	0	
11/21	OAKLAND	1	1	3	Ó	3	0.0	0.0	0/0	Ō	Ō	Ō	
11/14	NEW ENGLAND	1	1	0	1	1	0.0	0.0	0/0	Õ	Õ	Õ	
11/8	at Cincinnati	1	1	2	0	2	0.0	0.0	0/0	Õ	Ő	ŏ	
10/24	at New Orleans	1	1	1	1	2	0.0	0.0	0/0	0	0	Ő	
10/17	at Miami	1	0	0	0	0	0.0	0.0	0/0	0	0	0	
10/3	CLEVELAND	1	0	0	0	0	0.0	0.0	0/0	0	0	0	
10/3	BALTIMORE	1	0	0	0	0	0.0	0.0	0/0	0	0	0	

85 DAVID JOHNSON

TE 6-2 260 2 ARKANSAS STATE

9/12 vs. Atlanta: Played in his 12th consecutive game ... had a key block that allowed RB Rashard Mendenhall to score on a 50-yard run in overtime...9/19 at Tennessee: Played in his 12th consecutive game...helped block for the Steelers' rushers to gain 106 yards on the ground ...9/26 at Tampa Bay: Played in his 13th consecutive game...helped block for a Steelers' rushing attack that gained 201 yards on the ground and 387 total yards...helped block for Mendenhall to have a season-high 143 yards rushing...10/3 vs. Baltimore: Played in his 14th consecutive game...helped block for Mendenhall to rush for 79 yards and two touchdowns and for QB Charlie Batch to throw for 141 yards...10/17 vs. Cleveland: Played in his 20th career game...helped block for Mendenhall to rush for 84 yards and one touchdown and for QB Ben Roethlisberger to throw for 257 yards and three touchdowns...did not catch a pass...10/24 at Miami: Played in his 16th consecutive game...helped block for Roethlisberger to throw for 302 yards and two touchdowns...did not catch a pass...10/31 at New Orleans: Played in his 17th consecutive game...caught his first pass of the season and a career-long nine-yard pass from Roethlisberger in the first quarter...helped block for Steelers' rushers to gain 108 yards on the ground and for Roethlisberger to throw for 195 yards...11/8 at Cincinnati: Played in his 23rd career game at TE...helped block for Steelers' rushers to gain 121 yards on the ground and for Roethlisberger to throw for 163 yards...11/14 vs. New England: Played in his 24th career game at TE and at FB...helped block for Roethlisberger to throw for a season-high 387 yards and three touchdowns and for the offense to gain 425 yards...11/21 vs. Oakland: Played in his 26th career game at TE and at FB...helped block for the Steelers to gain a season-high 431 yards of total offense and for Roethlisberger to throw for 275 yards and three touchdowns...11/28 at Buffalo: Made his first start of the season at TE...helped block for Mendenhall to gain a season-high 151 yards rushing and for Roethlisberger to throw for 246 yards...12/5 at Baltimore: Made his second consecutive start at TE in place of injured TE Matt Spaeth...had a career-long 25-yard reception...finished with personal bests of three catches for 37 yards...helped block for Roethlisberger to throw for 253 yards and one touchdown...12/12 vs. Cincinnati: Made his third consecutive start at TE...helped block for Steelers' rushers to gain 123 yards on the ground and for Roethlisberger to throw for 258 yards...12/19 vs. N.Y. Jets: Made his fourth consecutive start at TE...helped blocked for Steelers' rushers to gain 147 yards on the ground and for Roethlisberger to throw for 264 yards and one touchdown... 12/23 vs. Carolina: Made his fifth consecutive start, this time at FB...helped block for Steelers' rushers to gain 115 yards on the ground and for Roethlisberger to throw for 320 yards and one touchdown...1/2 at Cleveland: Played in his 16th game of the season at TE and at FB...helped block for the Steelers' offense to gain 418 total yards...AFC Divisional Game 1/15 vs. Baltimore: Played in his first career postseason game, starting at FB...helped block for the Steelers' offense to gain 263 total yards and for Roethlisberger to throw for 226 yards and two touchdowns... AFC Championship Game 1/23 vs. N.Y. Jets: Started his second career postseason contest at FB...helped block for the Steelers' offense to gain 287 total yards and for Mendenhall to rush for 121 yards and one touchdown...Super Bowl XLV 2/6 vs. Green Bay: Started his third consecutive postseason contest at FB...helped block for Steelers' rushers to gain 126 yards on the ground and for Roethlisberger to throw for 263 yards and two touchdowns.





					001		RECE		
Date	Opponent	GP	GS	Tar	Rec	Yds	Avg	Lg	TD
9/12	ATLANTA	1	0	0	0	0	0.0	õ	0
9/19	at Tennessee	1	0	0	0	0	0.0	0	0
9/26	at Tampa Bay	1	0	1	0	0	0.0	0	0
10/3	BALTIMORE	1	0	0	0	0	0.0	0	0
10/17	CLEVELAND	1	0	0	0	0	0.0	0	0
10/24	at Miami	1	0	0	0	0	0.0	0	0
10/31	at New Orleans	1	0	1	1	9	9.0	9	0
11/8	at Cincinnati	1	0	0	0	0	0.0	0	0
11/14	NEW ENGLAND	1	0	0	0	0	0.0	0	0
11/21	OAKLAND	1	0	0	0	0	0.0	0	0
11/28	at Buffalo	1	1	0	0	0	0.0	0	0
12/5	at Baltimore	1	1	3	3	37	12.3	25	0
12/12	CINCINNATI	1	1	0	0	0	0.0	0	0
12/19	N.Y. JETS	1	1	1	0	0	0.0	0	0
12/23	CAROLINA	1	1	0	0	0	0.0	0	0
1/2	at Cleveland	1	0	0	0	0	0.0	0	0
SEASO	N TOTALS	16	5	6	4	46	11.5	25	0
POSTS		4					0.0		
1/15	BALTIMORE	1	1	0	0	0	0.0	0	0
1/23	N.Y. JETS	1	1	0	0	0	0.0	0	0
2/6	vs. Green Bay	1	1	0	0	0	0.0	0	0
POSTS	EASON TOTALS	3	3	0	0	0	0.0	0	0
							ON'S CA		OTAL S
						301110			IUTALS
Year	Team	GP	GS	Tar	Rec	Yds	Avg	Lg	TD
2010	Pittsburgh	16	5	6	4	46	11.5	25	0
NFL To		31	8	10	6	64	10.7	25	0
						JOHNS	ON'S CA		TOTALS
							POSTS	EASON	
Year	Team	GP	GS	Rec	Yds	Avg	Lg	TD	
2010	Pittsburgh	3	3	0	0	0.0	Ō	0	
NFL To	tals	3	3	0	0	0.0	0	0	

JOHNSON'S GAME-BY-GAME STATISTICS RECEIVING

Additional Statistics: Returned one kickoff for 16 yards vs. Baltimore in the Divisional Playoff 1/15/11.

13 JEREMY KAPINOS P 6-1 233 3 PENN STATE

12/12 vs. Cincinnati: Signed with the Steelers on December 7, 2010 to replace injured P Daniel Sepulveda...punted in his first game as a Steeler...had five punts for 176 yards (35.2 avg.) with a long of 53 yards...had three punts downed inside the 20-yard line...12/19 vs. N.Y. Jets: Punted in his 24th career game...had four punts for 152 yards (38.0 avg.) with a long of 47 yards...12/23 vs. Carolina: Punted in his 25th career game...had three punts downed inside the Panthers' 20-yard line...1/2 at Cleveland: Punted in his 26th career game...had two punts for 112 yards (56.0 avg.), including a long of 52 yards...had three punts for 194 yards (48.5 avg.), including a career postseason game (first game for the Green Bay Packers)...had four punts for 194 yards (48.5 avg.), including a career postseason long of 55 yards...AFC Championship Game 1/12 vs. N.Y. Jets: Punted in his third career postseason contest...had one punt for 38 yards, which was downed inside the Jets' 20-yard line...Super Bowl XLV 2/6 vs. Green Bay: Punted in his fourth career postseason game...had three punts for 153 yards (51.0 avg.) with a career postseason long of 56 yards.

KAPINOS' GAME-BY-GAME STATISTICS

						Орр						
Date	Opponent	GP	No	Yds	Avg	Ret	Yds	Net	ΤВ	In 20	Lg	Blk
12/12	CINCINNATI	1	5	176	35.2	2	23	30.6	0	3	53	0
12/19	N.Y. JETS	1	4	152	38.0	2	32	25.0	1	0	47	0
12/23	CAROLINA	1	3	136	45.3	2	18	39.3	0	2	52	0
1/2	at Cleveland	1	2	112	56.0	1	11	40.5	1	0	59	0
SEASO	N TOTALS	4	14	576	41.1	7	84	32.3	2	5	53	0



DOCTOFACON

NFL To	otals	26	106	4520	42.6	60	563	34.5	15	31	58	1
2010	Pittsburgh	4	14	576	41.1	7	84	32.3	2	5	53	0
Year	Team	G	No	Yds	Avg	Ret	Yds	Net	ΤВ	In 20	Lg	Blk
						Орр						
KAPINOS' CAREER TOTALS												
		•	•			•	••		-	-		•
POSTS	EASON TOTALS	3	8	385	48.1	3	37	38.5	2	2	56	0
2/6	vs. Green Bay	1	3	153	51.0	1	0	44.3	1	0	56	0
1/23	N.Y. JETS	1	1	38	38.0	0	0	38.0	0	1	38	0
1/15	BALTIMORE	1	4	194	48.5	2	37	34.4	1	1	55	0
P0515												

Career Special Teams Tackles (5): 0 in '07, 0 in '08, 3 in '09 and 2 in '10.

KAPINOS' CAREER TOTALS POSTSEASON

						Орр						
Year	Team	G	No	Yds	Avg	Ret	Yds	Net	ΤВ	In 20	Lg	Blk
2010	Pittsburgh	3	8	385	48.1	3	37	38.5	2	2	56	0
NFL To	otals	4	6	432	49.0	4	43	38.8	2	2	56	0
Steeler	s' Totals	3	8	385	48.1	3	37	38.5	2	2	56	0

99 BRETT KEISEL DE 6-5 285 9 BRIGHAM YOUNG

9/12 vs. Atlanta: Plaved in his 92nd career game and his 58th career start at defensive end...had three tackles...a part of a defensive line that allowed only 58 rushing yards...9/19 at Tennessee: Started his 59th career game at defensive end...had two tackles, one sack and forced a fumble...was a part of the defense that forced six Tennessee turnovers and held the Titans to only 46 yards rushing...9/26 at Tampa Bay: Made his 60th career start at defensive end...had four tackles...had four QB pressures...had his first career interception and returned it 79 yards for the first touchdown of his career...was part of a defense that limited the Buccaneers to only 75 yards rushing...10/3 vs. Baltimore: Made his 61st career start at defensive end...had five tackles and two QB pressures...was part of a defense that limited Baltimore to only 70 yards rushing and forced two turnovers...10/17 vs. Cleveland: Started his 62nd career game at defensive end...had one tackle...left the game prior to halftime with a hamstring injury and did not return...10/24 at Miami: Was inactive due to a hamstring injury...10/31 at New Orleans: Was inactive due to a hamstring injury...11/8 at Cincinnati: Made his 63rd career start at DE...left the game in the first quarter with a hamstring injury and did not return...11/14 vs. New England: Was inactive due to a hamstring injury...11/21 vs. Oakland: Was inactive due to a hamstring injury...11/28 at Buffalo: Was inactive due to a leg injury...12/5 at Baltimore: Returned to the starting lineup after missing three games with a leg injury...made his 64th career start at DE...had three tackles...had two QB pressures and one pass breakup...was part of a defense that held the Ravens to less than 50 yards rushing and had four sacks...12/12 vs. Cincinnati: Made his 65th career start at DE...had six tackles...had one QB pressure and one pass breakup...was part of a defense that held the Bengals to 34 yards rushing, had three sacks and forced three turnovers...12/19 vs. N.Y. Jets: Made his ninth start of the season at DE...had four tackles and two pass breakups...was part of a defense that held the Jets to less than 300 yards of total offense...12/23 vs. Carolina: Made his 10th start of the season at DE...had six tackles...posted a 10-yard sack in the third guarter, his second sack of the season...had two QB pressures and two pass breakups...was part of a defense that held the Panthers to 119 total yards, had four sacks and forced two turnovers...1/2 at Cleveland: Made his 68th career start at DE...had one tackle...posted a five-yard sack in the third quarter, giving him three on the season...forced his second fumble of the year on that sack...was part of a defense that held the Browns to 43 yards rushing, had four sacks and forced three turnovers...AFC Divisional Game 1/15 vs. Baltimore: Played in his 13th career postseason contest and made his fifth career start at DE...had four tackles and one QB pressure...recovered his second career postseason fumble in the third quarter...was part of a defense that held the Ravens to 35 yards rushing, had five sacks and forced three turnovers...AFC Championship Game 1/23 vs. N.Y. Jets: Made his sixth career postseason start at DE...had one tackle...had one QB pressure and one pass breakup...was part of a defense that held the Jets to 70 yards rushing...Super Bowl XLV 2/6 vs. Green Bay: Made his seventh career postseason start at DE...had three tackles and one QB pressure...was part of a defense that had three sacks and held the Packers to 55 yards rushing.

					KEI	SEL'S (GAME-BY	-GAME	STATIST	ICS		
Date	Opponent	GP	GS	т	AT	тот	Sacks	Yds	Int/Yds	PD	FF	FR
9/12	ATLANTA	1	1	2	1	3	0.0	0.0	0/0	0	0	0
9/19	at Tennessee	1	1	1	1	2	1.0	0.0	0/0	0	1	0
9/26	at Tampa Bay	1	1	3	1	4	0.0	0.0	1/79t	0	0	0
10/3	BALTIMORE	1	1	4	1	5	0.0	0.0	0/0	0	0	0
10/17	CLEVELAND	1	1	0	1	1	0.0	0.0	0/0	0	0	0
10/24	at Miami					11	VACTIVE					
10/31	at New Orleans					11	VACTIVE					
11/8	at Cincinnati	1	1	0	0	0	0.0	0.0	0/0	0	0	0
11/14	NEW ENGLAND					11	VACTIVE					
11/21	OAKLAND					11	VACTIVE					
11/28	at Buffalo					I	NACTIVE					



12/5 12/12	at Baltimore CINCINNATI	1 1	1 1	3 6	0 0	3 6	0.0 0.0	0.0 0.0	0/0 0/0	1 1	0 0	0 0
12/19	N.Y. JETS	1	1	0	4	4	0.0	0.0	0/0	2	0	0
12/23	CAROLINA	1	1	6	0	6	1.0	10.0	0/0	2	0	0
1/2	at Cleveland	1	1	1	0	1	1.0	5.0	0/0	0	1	0
SEASO	N TOTALS	11	11	26	9	35	3.0	15.0	1/79t	6	2	0
POSTS	EASON											
1/15	BALTIMORE	1	1	1	3	4	0.0	0.0	0/0	0	0	1
1/23	N.Y. JETS	1	1	1	0	1	0.0	0.0	0/0	1	0	0
2/6	vs. Green Bay	1	1	2	1	3	0.0	0.0	0/0	0	0	0
POSTS	EASON TOTALS	3	3	4	4	8	0.0	0.0	0/0	1	0	1
						KEIS	EL'S CA	REER T	OTALS			
Year	Team	GP	GS	т	AT	тот	Sacks	Yds	Int/Yds	PD	FF	FR
2010	Pittsburgh	11	11	26	9	35	3.0	15.0	1/79t	6	2	0
NFL To	tals	102	68	176	79	255	17.5	96.5	1/79t	19	5	1

Career Special Teams Tackles (33): 7 in '02, 0 in '03, 4 in '04, 22 in '05, 0 in '06, 0 in '07, 0 in '08, 0 in '09 and 0 in '10.

						KEIS	EL'S CA POSTS	REER T SEASON				
Year	Team	GP	GS	Т	AT	тот	Sacks	Yds	Int/Yds	PD	FF	FR
2010	Pittsburgh	3	3	4	4	8	0.0	0.0	0/0	1	0	1
NFL To	otals	15	7	20	14	34	3.0	18.0	0/0	3	1	2

68 CHRIS KEMOEATU Og 6-3 344 6 UTAH

9/12 vs. Atlanta: Made his 29th career start at left guard...helped block for QB Dennis Dixon to throw for a career-high 236 yards...helped RB Rashard Mendenhall rush for 120 yards including the game winning 50-yard touchdown run in overtime...helped block for a Steelers' rushing attack that had 143 yards on the ground...helped the Steelers offense gain 354 total yards...9/19 at Tennessee: Made his 30th career start at left guard...helped the Steelers' rushing attack gain 106 yards on the ground ... 9/26 at Tampa Bay: Made his 31st career start at left guard ... helped block for a Steelers' rushing attack that gained 201 yards on the ground and 387 total yards...helped block for Mendenhall to have a season-high 143 yards rushing, and for QB Charlie Batch to throw for 186 yards and three first-half touchdowns...was part of an offensive line that did not commit any penalties or allow a sack...10/3 vs. Baltimore: Made his 32nd career start at left guard...helped block for Mendenhall to rush for 79 yards and two touchdowns and for Batch to throw for 141 yards...10/17 vs. Cleveland: Made his 33rd career start at left guard...helped block for Steelers' rushers to gain 121 yards on the ground...helped block for Mendenhall to rush for 84 yards and one touchdown and for Roethlisberger to thrown for 257 yards and three touchdowns...was part of an offensive line that did not allow a sack for the second time this season...10/24 at Miami: Made his 34th career start at left guard...helped block for Roethlisberger to throw for a season-high 302 yards and two touchdowns...10/31 at New Orleans: Made his 35th career start at left guard...helped block for Steelers' rushers to gain 108 yards on the ground and for Roethlisberger to throw for 195 yards...11/8 at Cincinnati: Made his 36th career start at left guard...helped block for Steelers' rushers to gain 121 yards on the ground and for Roethlisberger to throw for 163 yards...left the game in the second quarter with a leg injury and did not return...11/14 vs. New England: Was inactive due to a leg injury...11/21 vs. Oakland: Started at LG for the 37th time in his career...helped block for Steelers' rushers to gain 162 yards on the ground, for Roethlisberger to throw for 275 yards and three touchdowns and for the Steelers' offense to gain 431 yards of total offense...11/28 at Buffalo: Made his 38th career start at left guard...helped block for Mendenhall to gain a season-high 151 yards rushing...helped block for Steelers' rushers to gain a season-high 206 yards rushing and for Roethlisberger to throw for 246 yards...helped block for a Steelers' offense that had 426 total yards...12/5 at Baltimore: Made his 39th career start at LG...helped block for a Steelers' offense that gained 288 total yards and for Roethlisberger to throw for 253 yards and one touchdown...12/12 vs. Cincinnati: Made his 40th career start at LG...helped block for a Steelers' offense to gain 354 total yards and for Roethlisberger to throw for 258 yards...12/19 vs. N.Y. Jets: Made his 41st career start at LG...helped blocked for Mendenhall to gain 100 yards on the ground and for Roethlisberger to throw for 264 yards and one touchdown...12/23 vs. Carolina: Made his 42nd career start at LG...helped block for the Steelers' offense to gain 408 yards of total offense...helped block for Steelers' rushers to gain 115 yards on the ground and for Roethlisberger to throw for 320 yards and one touchdown...1/2 at Cleveland: Made his 43rd start at LG...helped block for the Steelers' offense to gain 418 total yards and for Roethlisberger to throw for 280 yards and two touchdowns...AFC Divisional Game 1/15 vs. Baltimore: Played in his fifth career postseason game and started his fourth career postseason game at LG...helped block for the Steelers' offense to gain 263 total yards and for Roethlisberger to throw for 226 yards and two touchdowns...AFC Championship Game 1/23 vs. N.Y. Jets: Started his fifth career postseason contest on the offensive line...helped block for the Steelers' to gain 287 total yards and for Mendenhall to rush for 121 yards and one touchdown...was part of an offensive line that didn't commit a penalty...Super Bowl XLV 2/6 vs. Green Bay: Made his sixth career postseason start on the offensive line...helped block for the Steelers' offense to gain 387 total yards and for Roethlisberger to throw for 263 yards and two touchdowns.





4 BYRON LEFTWICH

QB 6-5 250 8 MARSHALL

9/12 vs. Atlanta: Was inactive due to a knee injury...9/19 at Tennessee: Was released a day prior to the game to allow room for additional defensive linemen...9/26 at Tampa Bay: Dressed but did not play...10/3 vs. Baltimore: Dressed but did not play...10/17 vs. Cleveland: Was the backup quarterback...dressed but did not play...10/24 at Miami: Was the backup quarterback...dressed but did not play...10/31 at New Orleans: Was the backup quarterback...dressed but did not play...11/14 vs. New England: Was the backup quarterback...dressed but did not play...11/14 vs. New England: Was the backup quarterback...dressed but did not play...11/28 at Buffalo: Was the backup quarterback...dressed but did not play...11/28 at Buffalo: Was the backup quarterback...dressed but did not play...11/21 vs. Oakland: Was the backup quarterback...dressed but did not play...11/28 at Buffalo: Was the backup quarterback...dressed but did not play...12/12 vs. Cincinnati: Was the backup quarterback...dressed but did not play...12/12 vs. Cincinnati: Was the backup quarterback...dressed but did not play...12/19 vs. N.Y. Jets: Was the backup quarterback...dressed but did not play...12/12 vs. Carolina: Was the backup quarterback...dressed but did not play...12/19 vs. N.Y. Jets: Was the backup quarterback...dressed but did not play...12/23 vs. Carolina: Was the backup quarterback...dressed but did not play...12/24 vs. Carolina: Was the backup quarterback...dressed but did not play...12/24 vs. Carolina: Was the backup quarterback...dressed but did not play...12/24 vs. Carolina: Was the backup quarterback...dressed but did not play...12/25 vs. Carolina: Was the backup quarterback...dressed but did not play...12/28 vs. Carolina: Was the backup quarterback...dressed but did not play...12/29 vs. Carolina: Was the backup quarterback...dressed but did not play...12/29 vs. Carolina: Was the backup quarterback...dressed but did not play...12/29 vs. Carolina: Was the backup quarterback...dressed but did not play...12/29 vs. N.Y. Jets: Was the backup quarte

LEFTWICH'S GAME-BY-GAME STATISTICS

					LEFI	wich 3	GANE-	Yds/	ESTAIR	51103				
Date 9/12 9/19 9/26 10/3 10/17 10/24 10/31 11/8 11/14 11/21 11/21 11/21 12/5 12/12 12/12 12/19 12/23	Opponent ATLANTA at Tennessee at Tampa Bay BALTIMORE CLEVELAND at Miami at New Orleans at Cincinnati NEW ENGLAND OAKLAND at Buffalo at Baltimore CINCINNATI N.Y. JETS CAROLINA	GP	GS	Att	Cmp	-	Yds NACTIVE WITH TEA DNP DNP DNP DNP DNP DNP DNP DNP DNP DNP	Att	TD	Int	Lg	Sk	Lst	Rtg
1/2	at Cleveland	1	0	7	5	71.4	42	6.0	0	0	14	2	7	86.6
SEASO	N TOTALS	1	0	7	5	71.4	42	6.0	0	0	14	2	7	86.6
POSTS	EASON													
1/15 1/23 2/6 POSTS	BALTIMORE N.Y. JETS vs. Green Bay EASON TOTALS	0	0	0	0	0.0	DNP DNP DNP 0	0.0	0	0	0	0	0	0.0
						LEFTV	VICH'S C	AREER Yds/	TOTALS				Yds	
Year	Team	GP	GS	Att	Cmp	Pct	Yds	Att	TD	Int	Lg	Sk	Lst	Rtg
<u>2010</u> NFL To	Pittsburgh tals	<u>1</u> 55	0 49	7 1552	5 905	71.4 58.3	42 10260	6.0 6.6	0 58	0 41	14 84t	<u>2</u> 89	7 425	<u>86.6</u> 79.7
=	s Totals	6	0	43	26	60.5	345	8.0	2	0	50	5	29	101.4
						LEFTV	VICH'S CA POSTS	AREER EASON Yds/					Yds	
Year	Team	GP	GS	Att	Cmp	Pct	Yds	Att	TD	Int	Lg	Sk	Lst	Rtg
<u>2010</u>	Pittsburgh	0	0	0	0	0.0	0	0.0	0	0	0	0	0	0.0
NFL To	tals s Totals	2 1	1 0	32 1	18 0	56.3 0.0	179 0	5.6 0.0	0 0	1 0	24 0	4 0	30 0	59.2
Steeler	siotais	1	U	1	U	0.0	U	0.0	U	U	U	U	U	39.6
					LEF	TWICH'	S CAREE	R RUSH	ING TOT	ALS				
Year	Team	Att	Yds	Avg	Lg	TD								
<u>2010</u>	Pittsburgh	0	0	0.0	0	0								
NFL To		7	24	3.4	18	0								
Steeler	s Totals	4	-2	-0.5	2	0								





64 DOUG LEGURSKY

C 6-1 315 2 MARSHALL

9/12 vs. Atlanta: Played in his second consecutive game on the offensive line...helped block for QB Dennis Dixon to throw for a career-high 236 vards...helped block for a Steelers' rushing attack that had 143 vards on the ground...9/19 at Tennessee: Saw action at offensive guard...helped the Steelers' rushers gain 106 yards on the ground...9/26 at Tampa Bay: Started his first career game at right guard in place of injured RG Trai Essex... helped block for a Steelers' rushing attack that gained 201 yards on the ground and 387 total yards...helped block for RB Rashard Mendenhall to have a season-high 143 yards rushing...helped block for QB Charlie Batch to throw for 186 yards and three first-half touchdowns...was part of an offensive line that did not commit any penalties or allow a sack...10/3 vs. Baltimore: Made his second consecutive start at right guard in place of injured RG Trai Essex...helped block for Mendenhall to rush for 79 yards and two touchdowns and for Batch to throw for 141 yards...10/17 vs. Cleveland: Made his third consecutive start at right guard in place of injured RG Trai Essex...helped block for Steelers' rushers to gain 121 yards on the ground...helped block for Mendenhall to rush for 84 yards and one touchdown and for Roethlisberger to thrown for 257 yards and three touchdowns...was part of an offensive line that did not allow a sack for the second time this season ... 10/24 at Miami: Made his fourth consecutive start at right guard in place of injured RG Trai Essex...helped block for Roethlisberger to throw for a season-high 302 yards and two touchdowns...10/31 at New Orleans: Played in his eighth consecutive game on the offensive line...helped block for Steelers' rushers to gain 108 yards on the ground and for Roethlisberger to throw for 195 yards...11/8 at Cincinnati: Saw action on the offensive line at both center and guard for the ninth consecutive time...helped block for Steelers' rushers to gain 121 yards on the ground and for Roethlisberger to throw for 163 yards...11/14 vs. New England: Saw action on the offensive line for the 10th consecutive game...helped block for Roethlisberger to throw for a season-high 387 yards and three touchdowns and for the offense to gain 425 yards...11/21 vs. Oakland: Saw action on the offensive line at guard and at center for the 11th consecutive game...helped block for Steelers' rushers to gain 162 yards on the ground, for Roethlisberger to throw for 275 yards and three touchdowns, and for the Steelers' offense to gain 431 yards of total offense...11/28 at Buffalo: Saw action on the offensive line and one special teams...helped block for Mendenhall to gain a season-high 151 yards rushing...helped block for Steelers' rushers to gain a season-high 206 yards rushing and for Roethlisberger to throw for 246 yards...helped block for a Steelers' offense that had 426 total yards...12/5 at Baltimore: Saw action on special teams and on the offensive line for the 12th game this season...helped block for the Steelers' offense to gain 288 total yards...12/12 vs. Cincinnati: Saw action on the offensive line and on special teams for the 13th game this season...helped block for Steelers' rushers to gain 123 yards on the ground and for Roethlisberger to throw for 258 yards...12/19 vs. N.Y. Jets: Saw action on the offensive line and on special teams for the 14th game this season...helped block for Steelers' rushers to gain 147 yards on the ground...12/23 vs. Carolina: Saw action on the offensive line and on special teams for the 15th game this season...helped block for a Steelers' offense to gain 408 yards of total offense...1/2 at Cleveland: Saw action on special teams and on the offensive line for the 16th game this season...helped block for the Steelers' offense to gain 418 total yards...AFC Divisional Game 1/15 vs. Baltimore: Saw action on special teams and on the offensive line for the first time in his postseason career...helped block for the Steelers' offense to gain 263 total yards...AFC Championship Game 1/23 vs. N.Y. Jets: Saw action on special teams and at center in place of injured C Maurkice Pouncey...helped block for the Steelers' offense to gain 287 total yards and for Mendenhall to gain 121 yards rushing and one touchdown...was part of an offensive line that didn't commit a penalty...Super Bowl XLV 2/6 vs. Green Bay: Made his first career postseason start at center in place of the injured Pouncey...helped block for the Steelers' offense to gain 387 total yards and for Roethlisberger to throw for 263 yards and two touchdowns.

23 KEENAN LEWIS

CB 6-0 208 2 OREGON STATE

9/12 vs. Atlanta: Was inactive...9/19 at Tennessee: Saw action on special teams...did not record any tackles...9/26 at Tampa Bay: Was inactive...10/3 vs. Baltimore: Was inactive...10/17 vs. Cleveland: Was inactive....10/24 at Miami: Saw action on special teams for the second game this season...had two special teams tackles....10/31 at New Orleans: Saw action on special teams for the second consecutive game....11/8 at Cincinnati: Was inactive...11/14 vs. New England: Saw action on special teams for the fourth game this season....11/21 vs. Oakland: Saw action on special teams for the fifth time this season....also saw action in the secondary...had one special teams tackle...11/28 at Buffalo: Played in his 10th career game in the secondary and on special teams...had two special teams tackles...forced his first career fumble on special teams....12/5 at Baltimore: Saw action on special teams for the seventh game this season....12/12 vs. Cincinnati: Was inactive....12/19 vs. N.Y. Jets: Was inactive....12/23 vs. Carolina: Saw action on special teams for the eighth game this season....1/2 at Cleveland: Saw action on special teams and in the secondary for the ninth game this season....finished with two tackles, the first two tackles of his career....had his first career pass breakup...had three special teams tackles...was part of a defense that forced three turnovers...AFC Divisional Game 1/15 vs. Baltimore: Played in his first postseason game on special teams...had one special teams tackle...AFC Championship Game 1/23 vs. N.Y. Jets: Saw action on special teams in his second career postseason game....Super Bowl XLV 2/6 vs. Green Bay: Saw action on special teams and in the secondary in his third career postseason contest.

					LE	WIS' GA	ME-BY-	GAME	STATISTIC	CS		
Date	Opponent	GP	GS	т	AT	TOT	Sacks	Yds	Int/Yds	PD	FF	FR
9/12	ATLANTA					IN	ACTIVE					
9/19	at Tennessee	1	0	0	0	0	0.0	0.0	0/0	0	0	0
9/26	at Tampa Bay					IN	ACTIVE					
10/3	BALTIMORE					IN	ACTIVE					
10/17	CLEVELAND					IN	ACTIVE					
10/24	at Miami	1	0	0	0	0	0.0	0.0	0/0	0	0	0
10/31	at New Orleans	1	0	0	0	0	0.0	0.0	0/0	0	0	0
11/8	at Cincinnati					IN	ACTIVE					





11/14	NEW ENGLAND	1	0	0	0	0	0.0	0.0	0/0	0	0	0
11/21	OAKLAND	1	Õ	Õ	Õ	Ő	0.0	0.0	0/0	Ő	Õ	Õ
11/28	at Buffalo	1	Õ	Õ	Õ	Õ	0.0	0.0	0/0	Õ	Õ	Õ
12/5	at Baltimore	1	Ō	0	Ō	0	0.0	0.0	0/0	0	0	0
12/12	CINCINNATI					IN	ACTIVE					
12/19	N.Y. JETS					IN	ACTIVE					
12/23	CAROLINA	1	0	0	0	0	0.0	0.0	0/0	0	0	0
1/2	at Cleveland	1	0	2	0	2	0.0	0.0	0/0	1	0	0
SEASO	N TOTALS	9	0	2	0	2	0.0	0.0	0/0	1	0	0
POSTS												
		4	0				0.0	0.0	0/0			
1/15	BALTIMORE	1	0	0	0	0	0.0	0.0	0/0	0	0	0
1/23	N.Y. JETS	1	0	0	0	0	0.0	0.0	0/0	0	0	0
2/6	vs. Green Bay	1	0	0	0	0	0.0	0.0	0/0	0	0	0
POSTS	EASON TOTALS	3	0	0	0	0	0.0	0.0	0/0	0	0	0
						LEV	VIS' CAR	EER TO	TALS			
Year	Team	GP	GS	т	AT	тот	Sacks	Yds	Int/Yds	PD	FF	FR
2010	Pittsburgh	9	0	2		2	0.0	0.0	0/0	. 5	0	0

Career Special Teams Tackles (6): 1 in 2009 and 5 in '10.

Additional Statistic: Forced his first career fumble on special teams at Buffalo 11/28/10.

Career Postseason Special Teams Tackles (1): 1 in '10.

						LEV	VIS' CAR POSTS	EER TO	-			
Year	Team	GP	GS	Т	AT	TOT	Sacks	Yds	Int/Yds	PD	FF	FR
2010	Pittsburgh	3	0	0	0	0	0.0	0.0	0/0	0	0	0
NFL To	tals	3	0	0	0	0	0.0	0.0	0/0	0	0	0

37 ANTHONY MADISON CB 5-9 180 5 Alabama

9/12 vs. Atlanta: Played in his fifth consecutive game...saw action on special teams....made one special teams tackle...9/19 at Tennessee: Played in his sixth consecutive game, seeing action on special teams...had one special teams tackle...9/26 at Tampa Bay: Played in his seventh consecutive game, seeing action on special teams...10/3 vs. Baltimore: Saw action on special teams for the eighth consecutive game...had one special teams tackle...10/17 vs. Cleveland: Saw action on special teams for the ninth consecutive game...had one special teams tackle...10/24 at Miami: Saw action on special teams for the 10th consecutive game ... 10/31 at New Orleans: Saw action on special teams for the 11th consecutive game ... had one special teams tackle...11/8 at Cincinnati: Saw action on special teams for the 12th consecutive game...played in his 50th career game...had two special teams tackles...11/14 vs. New England: Saw action on special teams for the ninth consecutive game...played in his 51st career game...11/21 vs. Oakland: Saw action on special teams for the 10th consecutive game this season...also saw action in the secondary...had four special teams tackles...11/28 at Buffalo: Made his first start of his career as an extra CB...saw action on special teams for the 11th game this season...saw action in the secondary in place of injured CB Bryant McFadden...had four tackles...12/5 at Baltimore: Saw action on special teams and in the secondary...12/12 vs. Cincinnati: Saw action on special teams for the 55th game of his career...had four special teams tackles...12/19 vs. N.Y. Jets: Saw action on special teams for the 14th game this season...had one special teams tackle...12/23 vs. Carolina: Saw action on special teams for the 15th game this season...had four special teams tackles...1/2 at Cleveland: Saw action on special teams and in the secondary for the 16th game this season...finished with one tackle...posted his first career interception late in the first half...added his first career sack with a nine-varder in the third guarter...was part of a defense that held had four sacks and forced three turnovers...added one special teams tackle...AFC Divisional Game 1/15 vs. Baltimore: Saw action in the secondary and on special teams in his fifth career postseason contest...had one tackle...had two special teams tackles...AFC Championship Game 1/23 vs. N.Y. Jets: Saw action on special teams in his sixth career postseason contest...had two special teams tackles...Super Bowl XLV 2/6 vs. Green Bay: Saw action on special teams and in the secondary in his sixth career postseason contest...had one tackle...added one special teams tackle.

MADISON'S GAME-BY-GAME STATISTICS

Date	Opponent	GP	GS	Т	AT	TOT	Sacks	Yds	Int/Yds	PD	FF	FR
9/12	ATLANTA	1	0	0	0	0	0.0	0.0	0/0	0	0	0
9/19	at Tennessee	1	0	0	0	0	0.0	0.0	0/0	0	0	0
9/26	at Tampa Bay	1	0	0	0	0	0.0	0.0	0/0	0	0	0
10/3	BALTIMORE	1	0	0	0	0	0.0	0.0	0/0	0	0	0
10/17	CLEVELAND	1	0	0	0	0	0.0	0.0	0/0	0	0	0
10/24	at Miami	1	0	0	0	0	0.0	0.0	0/0	0	0	0
10/31	at New Orleans	1	0	0	0	0	0.0	0.0	0/0	0	0	0
11/8	at Cincinnati	1	0	0	0	0	0.0	0.0	0/0	0	0	0



NFL To	tals	58	1	10	5	15	1.0	9.0	1/-1	0	0	0
<u>2010</u>	Pittsburgh	16	1	4	1	5	1.0	9.0	1/-1	0	0	0
Year	Team	GP	GS	т	AT	тот	Sacks	Yds	Int/Yds	PD	FF	FR
						MADIS	SON'S CA	REER .	TOTALS			
POSTS	EASON TOTALS	3	0	2	0	2	0.0	0.0	0/0	0	0	0
2/6	vs. Green Bay	1	0	1	0	1	0.0	0.0	0/0	0	0	0
1/23	N.Y. JETS	1	0	0	0	0	0.0	0.0	0/0	0	0	0
1/15	BALTIMORE	1	0	1	0	1	0.0	0.0	0/0	0	0	0
POSTS	EASON											
SEASO	N TOTALS	16	1	1	0	1	1.0	9.0	1/-1	0	0	0
1/2	at Cleveland	1	0	1	0	1	1.0	9.0	1/-1	0	0	0
12/23	CAROLINA	1	0	0	0	0	0.0	0.0	0/0	0	0	0
12/19	N.Y. JETS	1	0	0	0	0	0.0	0.0	0/0	0	0	0
12/12	CINCINNATI	1	0	0	0	0	0.0	0.0	0/0	0	0	0
12/5	at Baltimore	1	0	0	0	0	0.0	0.0	0/0	0	0	0
11/28	at Buffalo	1	1	3	1	4	0.0	0.0	0/0	0	0	0
11/21	OAKLAND	1	0	0	0	0	0.0	0.0	0/0	0	0	0
11/14	NEW ENGLAND	1	0	0	0	0	0.0	0.0	0/0	0	0	0

Career Special Teams Tackles (76): 10 in '06, 11 in '07, 25 in '08, 8 in '09 and 22 in '10.

				MADISON'S CAREER TOTALS POSTSEASON											
Year	Team	GP	GS	Т	AT	тот	Sacks	Yds	Int/Yds	PD	FF	FR			
2010	Pittsburgh	3	0	2	0	2	0.0	0.0	0/0	0	0	0			
NFL To	tals	7	0	2	0	2	0.0	0.0	0/0	0	0	0			

Postseason Special Teams Tackles (13): 1 in 2007, 7 in 2008 and 5 in '10.

20 BRYANT MCFADDEN

CB 6-0 190 6 FLORIDA STATE

9/12 vs. Atlanta: Started at left cornerback...led the team with 13 tackles...had one pass defended...9/19 at Tennessee: Started at left cornerback...played in his 70th career game...had four tackles...posted his first interception of the season in the fourth quarter...also had one pass breakup...was a part of a defense that held Tennessee to less than 200 yards passing and forced six Titans' turnovers...9/26 at Tampa Bay: Made his third consecutive start at left cornerback...had six tackles...had two pass breakups...10/3 vs. Baltimore: Started at left corner back for the fourth consecutive game...had four tackles...was a part of a defense that forced two Ravens' turnovers...10/17 vs. Cleveland: Started his 39th career game at cornerback...had 10 tackles and one pass breakup...was part of a defense that forced three Browns' turnovers and had five sacks...10/24 at Miami: Started his 40th career game at cornerback...finished with eight tackles...forced his first fumble of the season...was part of a defense that forced one Miami turnover and had one sack...10/31 at New Orleans: Started his 41st career game at cornerback...had seven tackles...posted his first sack of the season and forced fumble on the play, his second forced fumble of the year...was part of a defense that forced two Saints' turnovers...11/8 at Cincinnati: Made his 42nd career start at cornerback...had three tackles...had two pass breakups...11/14 vs. New England: Made his 43rd career start at cornerback...had 10 tackles...had one pass breakup...11/21 vs. Oakland: Made his 44th career start at cornerback...had five tackles...posted his second sack of the season with a nine-yarder in the fourth quarter...was part of a defense that held the Raiders to 168 yards passing...11/28 at Buffalo: Made his 45th career start at cornerback...had two tackles...left the game in the second quarter with a hamstring injury and did not return...12/5 at Baltimore: Made his 30th career start as a Steeler in the secondary...had six tackles...had six pass breakups...was part of a defense that held the Ravens to less than 300 yards of total offense and had four sacks...12/12 vs. Cincinnati: Made his 47th career start in the secondary...had two tackles...was part of a defense that held the Bengals to 190 total yards and had three interceptions...12/19 vs. N.Y. Jets: Made his 48th career start at cornerback...had seven tackles...was part of a defense that held the Jets to less than 200 yards passing...12/23 vs. Carolina: Made his 49th career start at cornerback...had four tackles and one pass breakup...recorded his second interception of the season in the second guarter...was part of a defense that held the Panthers to 72 yards passing and forced two turnovers...1/2 at Cleveland: Made his 50th career start at cornerback...had one tackle...left the game in the first guarter with a groin injury and did not return...AFC Divisional Game 1/15 vs. Baltimore: Started his sixth career postseason contest in the secondary (two starts came with the Arizona Cardinals)...left the game in the first guarter with a hip injury and did not return...AFC Championship Game 1/23 vs. N.Y. Jets: Saw action at cornerback...was part of a defense that held the Jets to less than 300 total yards...Super Bowl XLV 2/6 vs. Green Bay: Made his eighth career postseason start at CB...had four tackles.

MCFADDEN'S GAME-BY-GAME STATISTICS

Date	Opponent	GP	GS	т	AT	тот	Sacks	Yds	Int/Yds	PD	FF	FR
9/12	ATLANTA	1	1	11	2	13	0.0	0.0	0/0	1	0	0
9/19	at Tennessee	1	1	2	2	4	0.0	0.0	1/0	1	0	0
9/26	at Tampa Bay	1	1	5	1	6	0.0	0.0	0/0	2	0	0





10/3	BALTIMORE	1	1	3	1	4	0.0	0.0	0/0	0	0	0
10/3	CLEVELAND	1	1	8	2	10	0.0	0.0	0/0	1	0	0
10/17	at Miami	1	1	5	3	8	0.0	0.0	0/0	0	1	0
10/24	at New Orleans	1	1	6	1	7	1.0	7.0	0/0	0	1	0
11/8	at Cincinnati	1	1	3	Ó	3	0.0	0.0	0/0	2	0	0
11/14	NEW ENGLAND	1	1	9	1	10	0.0	0.0	0/0	1	0	0
11/21	OAKLAND	1	1	5	0	5	1.0	9.0	0/0	0	0	0
11/28	at Buffalo	1	1	2	0	2	0.0	0.0	0/0	Ő	0	0
12/5	at Baltimore	1	1	4	2	6	0.0	0.0	0/0	3	0	0
12/12	CINCINNATI	1	1	2	0	2	0.0	0.0	0/0	Ő	0	0
12/12	N.Y. JETS	1	1	7	3	10	0.0	0.0	0/0	Ő	0	0
12/23	CAROLINA	1	1	1	3	4	0.0	0.0	1/-3	1	0	Ő
1/2	at Cleveland	1	1	1	Ő	1	0.0	0.0	0/0	0	Ő	Õ
	NTOTALS	16	16	74	21	95	2.0	16.0	2/-3	12	ž	ŏ
02/100		10		••			2.0	1010	2/ 0		-	v
POSTS	EASON											
1/15	BALTIMORE	1	1	0	0	0	0.0	0.0	0/0	0	0	0
1/23	N.Y. JETS	1	0	0	0	0	0.0	0.0	0/0	0	0	0
2/6	vs. Green Bay	1	1	4	0	4	0.0	0.0	0/0	0	0	0
POSTS	EASON TOTALS	3	3	4	0	4	0.0	0.0	0/0	0	0	0
						ΜΩΕΔΓ			TOTALS			
Year	Team	GP	GS	т	AT	TOT	Sacks	Yds	Int/Yds	PD	FF	FR
2010	Pittsburgh	16	15	74	21	94	2.0	16.0	2/-3	12	2	0
NFL To		83	50	261	60	321	4.0	27.0	9/86	61	3	6
=	s Totals	67	34	197	46	243	4.0	27.0	9/86	46	3	6
0100101			••		40	270	4.5	21.0	0,00	ΨV	v	v
						MCEAD	DENIO (VDEED	DIATOT			

MCFADDEN'S CAREER TOTALS POSTSEASON GP GS AT TOT FR Year Team т Sacks Yds Int/Yds PD FF 2010 Pittsburgh 2 0.0 0/0 3 4 0 0.0 0 0 0 NFL Totals 13 7 26 1 27 0.0 0/0 5 0 0 0.0 **Steelers Totals** 11 5 11 1 12 0.0 0.0 0/0 4 0 0

TROY

Postseason Special Teams Tackles (3): 3 in 2005 and 0 in '07.

69 STEVE MCLENDON DT 6-4 280 1

9/12 vs. Atlanta: Practice squad...9/19 at Tennessee: Played in his first career game on the defensive line...was added to the active roster the day before the game to provide depth on the defensive line...had his first career tackle...recovered his first career fumble...was part of a defense that limited the Titans to only 46 rushing yards and forced six Tennessee turnovers...9/26 at Tampa Bay: Practice squad...10/3 vs. Baltimore: Signed to the active roster on October 2, 2010 to provide depth on the defensive line...did not have any tackles...10/17 vs. Cleveland: Signed to practice squad on October 11, 2010 after being released on October 7, 2010...10/24 at Miami: Practice squad...10/31 at New Orleans: Signed to the active roster from the practice squad on October, 30, 2010...saw action on the defensive line and on special teams...11/8 at Cincinnati: Saw action on the defensive line and on special teams...11/14 vs. New England: Saw action on special teams and defense for the third consecutive game...11/21 vs. Oakland: Saw action on the defensive game...had one tackle...had one QB pressure...was part of a defense that held the Raiders to 61 yards rushing, had six sacks and forced three Oakland turnovers...11/28 at Buffalo: Saw action on special teams for the 7th game this season...12/5 at Baltimore: Was inactive due to a neck injury...12/12 vs. Cincinnati: Was inactive...AFC Divisional Game 1/15 vs. Baltimore: Was inactive...Super Bowl XLV 2/6 vs. Green Bay: Was inactive.

				MC	LENDO	DN'S G/	AME-BY-	GAME	STATISTI	CS					
Date	Opponent	GP	GS	Т	AT	тот	Sacks	Yds	Int/Yds	PD	FF	FR			
9/12	ATLANTA				PF	RACTICE	SQUAD								
9/19	at Tennessee	1	0	1	0	1	0.0	0.0	0/0	0	0	1			
9/29	at Tampa Bay		PRACTICE SQUAD												
10/3	BALTIMORE	1	0	0	0	0	0.0	0.0	0/0	0	0	0			
10/17	CLEVELAND		1 0 0 0 0 0.0 0.0 0/0 0 0 0 PRACTICE SQUAD												
10/24	at Miami				PF	RACTICE	SQUAD								
10/31	at New Orleans	1	0	0	0	0	0.0	0.0	0/0	0	0	0			
11/8	at Cincinnati	1	0	0	0	0	0.0	0.0	0/0	0	0	0			
11/14	NEW ENGLAND	1	0	0	0	0	0.0	0.0	0/0	0	0	0			
11/21	OAKLAND	1	0	1	0	1	0.0	0.0	0/0	0	0	0			





11/28 12/5 12/12 12/19 12/23 1/2	at Buffalo at Baltimore CINCINNATI N.Y. JETS CAROLINA at Cleveland	1	0	0	0								
SEASO	N TOTALS	7	0	2	0	2	0.0	0.0	0/0	0	0	1	
POSTS	EASON												
1/15 1/23 2/6	BALTIMORE N.Y. JETS vs. Green Bay					INAC INAC INAC	TIVE						
POSTS	EASON TOTALS	0	0	0	0	0	0.0	0.0	0/0	0	0	0	
MCLENDON'S CAREER TOTALS													
Year	Team	GP	GS	т	AT	тот	Sacks	Yds	Int/Yds	PD	FF	FR	
<u>2010</u>	Pittsburgh	7	0	2	0	2	0.0	0.0	0/0	0	0	1	
NFL To	tals	7	0	2	0	2	0.0	0.0	0/0	0	0	1	
				МС		ON'S CA	AREER 1 ASON	OTALS					
Year	Team	GP	GS	Т	AT	тот	Sacks	Yds	Int/Yds	PD	FF	FR	
2010	Pittsburgh	0	0	0	0	0	0.0	0.0	0/0	0	0	0	
NFL To	tals	0	0	0	0	0	0.0	0.0	0/0	0	0	0	
27 D	ленлрп мен	ΠΕΝΠΥΙ											

34 RASHARD MENDENHALL RB 5-10 225 3 ILLINOIS

9/12 vs. Atlanta: Scored the game winning touchdown on a 50-yard run in overtime...had 22 carries for 120 yards and one touchdown...caught two passes for 15 yards...9/19 at Tennessee: Started his 15th consecutive game at running back...finished the game with 69 yards on 23 carries, including a long of 20 yards...had one reception for three yards...carried the ball 14 times in the second half, helping the Steelers take time off the clock ...9/26 at Tampa Bay: Made his 16th consecutive start at running back...finished with 143 yards rushing on 19 carries (7.5 avg.) with one touchdown...posted his fifth career 100-yard rushing game and second of the season...had a three-yard touchdown run in the second guarter...had a 34-yard run in the third quarter...10/3 vs. Baltimore: Made his 17th consecutive start at running back...finished with 79 yards on 25 carries with two touchdowns, marking the second multi-rushing touchdown game of his career...has scored at least one rushing touchdown in five straight home games, dating back to 2009...caught two passes for nine yards...10/17 vs. Cleveland: Finished with a game-high 84 yards rushing on 27 carries (3.1 avg.) with one touchdown...had a two-yard touchdown run in the fourth quarter, his team-leading fifth touchdown of the season...has scored at least one rushing touchdown in six straight home games, dating back to 2009...had three receptions for 15 yards...10/24 at Miami: Made his 19th consecutive start at running back...finished with a team-high 37 yards on 15 carries (2.5 avg.), including a long of nine yards...had one reception for six yards...10/31 at New Orleans: Made his 20th consecutive start at running back...finished with a game-high 71 yards rushing on 15 carries (4.7 avg.) with one touchdown...posted his team-best sixth rushing touchdown of the season, a 38-yarder in the fourth quarter...had two receptions for 14 yards...11/8 at Cincinnati: Made his 21st career start at running back...finished with a game-high 99 yards rushing on 22 carries (4.5 avg.) with one touchdown...scored his team-best seventh rushing touchdown of the season on a one-yard run in the first guarter...his seventh rushing touchdown ties a career best, set in 2009...had three receptions for 31 yards, including a long of 17 yards...11/14 vs. New England: Made his 22nd career start at RB...finished with 50 yards rushing on 11 carries...had a 34-yard run midway through the second guarter...had two receptions for five yards...11/21 vs. Oakland: Made his 23rd career start at RB...finished with 59 yards rushing with one touchdown...scored a five-yard rushing touchdown in the second guarter, his career-best eighth rushing touchdown of the season...11/28 at Buffalo: Made his 24th career start at running back...finished with a season-high 151 yards rushing on a career-best 36 rushing attempts with one touchdown...his 151 yards are the third-highest of his career, and the 36 attempted bested his previous high of 29...the 36 attempts were the most by a Steeler since RB Willie Parker had 37 in Week 17 in 2006...posted his third 100-yard rushing game of the season and the sixth of his career...scored his team-best ninth rushing touchdown of the season on the Steelers' opening drive of the game...12/5 at Baltimore: Made his 25th career start at running back...finished with a game-high 45 yards rushing on 19 carries...caught three passes for 18 yards...eclipsed 1,000 yards rushing on the season, his second straight season after totaling a career-best 1,108 in 2009...12/12 vs. Cincinnati: Started his 26th career game at RB...finished with a game-high 66 yards rushing on 18 carries, including a long of 10 yards...caught one pass for nine yards...12/19 vs. N.Y. Jets: Made his 27th career start at RB...finished with a game-high 99 yards rushing on 17 carries with one touchdown...scored from two yards out in the third guarter, his 10th rushing touchdown of the season...he is just the fifth Steelers' running back in team history to have 10-plus rushing touchdowns in a single season...surpassed his career high for rushing yards in a single season (1,108 rushing yards in 2009)...12/23 vs. Carolina: Made his 28th career start at RB...finished with 65 yards rushing on 18 carries with one touchdown...scored on a one-yard rushing touchdown late in the first half, his 11th of the season...his 11 rushing touchdowns are tied for the fourth-most in team history in a single season...had a 35-yard run on the Steelers' first offensive play of the game...caught two passes for 18 yards...1/2 at Cleveland: Started his 29th career game at RB...finished with 36 yards rushing on 14 carries with two rushing touchdowns...scored on a one-yard rushing touchdown in the first quarter...posted a one-yard rushing touchdown in the second quarter, giving him 13 rushing touchdowns on the season...the 13 rushing touchdowns are the most by Pittsburgh since RB Willie Parker had 13 rushing touchdowns in 2006, and the second-most (tied) in team history. RB Franco Harris had 14 in 1976...caught one pass for a season-long 24 yards...AFC





Divisional Game 1/15 vs. Baltimore: Played in his first career postseason game, starting at RB...finished with a game-high 46 yards rushing with two touchdowns...scored his first career postseason touchdown with a one-yarder midway through the first quarter...added the game-winning touchdown, a two-yarder, with 1:33 left in the game...caught one pass for 13 yards...**AFC Championship Game 1/23 vs. N.Y. Jets:** Made his second career postseason start at running back...finished with a game-high 121 yards rushing on 27 carries with one touchdown...the 121 yards were a career postseason high and the sixth-most in team postseason history...scored a one-yard rushing touchdown on the Steelers' first drive of the game, his third in two postseason games this year...had a career postseason-long 35-yard run in the second quarter...posted his first career 100-yard rushing game and the first by a Steeler running back in the postseason since Willie Parker had 146 yards against the San Diego Chargers on Jan. 11, 2009...caught two passes for 32 yards...**Super Bowl XLV 2/6 vs. Green Bay:** Made his third career postseason start at RB...finished with a game-high 63 yards rushing and one touchdown...scored on an eight-yard touchdown run in the third quarter...also caught one pass for seven yards.

MENDENHALL'S GAME-BY-GAME STATISTICS RUSHING RECEIVING GP GS Att TD Yds Avg TD Date Opponent Yds Avg Lg Tar No Lg 9/12 ATLANTA 5.0 50t 7.5 9/19 at Tennessee 3.0 3.0 9/26 at Tampa Bay 7.5 0.0 BALTIMORE 10/310/17 CLEVELAND 3.1 5.0 10/24 at Miami 2.5 6.0 10/31 at New Orleans 4.7 38t 7.0 4.5 10.3 11/8 at Cincinnati 11/14 NEW ENGLAND 4.5 2.5 OAKLAND 2.6 0.0 11/21 11/28 at Buffalo 4.2 0.0 12/5 at Baltimore 2.4 6.0 12/12 CINCINNATI 3.7 9.0 12/19 N.Y. JETS 5.9 0.0 12/23 CAROLINA 3.6 9.0 1/2 at Cleveland 2.6 24.0 SEASON TOTALS 3.9 50t 7.3 POSTSEASON 1/15 BALTIMORE 2.3 13.0 N.Y. JETS 4.5 1/23 16.0 4.5 2/6 vs. Green Bay 7.0 POSTSEASON TOTALS 3.8 13.0 MENDENHALL'S CAREER TOTALS

								•••••	• • • • • • •					
				R	USHING			R	ECEIVIN	IG				
Year	Team	GP	GS	Att	Yds	Avg	Lg	TD	Tar	No	Yds	Avg	Lg	TD
2010	Pittsburgh	16	16	324	1273	3.9	50t	13	34	23	167	7.3	24	0
NFL To	otals	36	29	585	2439	4.2	60	20	69	50	445	8.9	26	1
					Μ	ENDEN	HALL'S POSTS	CAREER T	OTALS					
				R	USHING					R	ECEIVIN	IG		
Year	Team	GP	GS	Att	Yds	Avg	Lg	TD	Tar	No	Yds	Avg	Lg	TD
<u>2010</u>	Pittsburgh	3	3	61	230	3.8	35	4	4	4	52	13.0	18	0
NFL To	otals	3	3	61	230	3.8	35	4	4	4	52	13.0	18	0
83 H	EATH MILLER													

TE 6-5 256 6 VIRGINIA

9/12 vs. Atlanta: Started at TE for the 23rd consecutive game and 78th time in his career...had four catches for 40 yards with a long of 17 yards...helped block for a Steelers' rushing attack that had 143 yards on the ground...helped RB Rashard Mendenhall run for 120 yards including a gamewinning 50-yard run...**9/19 at Tennessee:** Started his 79th career game at tight end...had two receptions for three yards...helped Steelers' rushers gain 106 yards on the ground...caught his 250th career pass...**9/26 at Tampa Bay:** Started his 80th career game at TE...had two catches for 25 yards, including a long of 21 yards... helped block for a Steelers' rushing attack that gained 201 yards on the ground and 387 total yards...helped block for Mendenhall to have a season-high 143 yards rushing...**10/3 vs. Baltimore:** Made his 81st career start at tight end...had two receptions for 50 yards and one touchdown, his first of the season (a 14-yarder from QB Ben Roethlisberger in the fourth quarter)...**10/24 at Miami:** Made his 83rd career start at tight end...finished with three catches for 33 yards...moved into second place on the team's all-time receiving list for tight ends in yards (2,904)...helped block





for Roethlisberger to throw for a season-high 302 yards and two touchdowns...10/31 at New Orleans: Made his 84th career start at tight end...finished with two catches for 39 yards...helped block for Steelers' rushers to gain 108 yards on the ground and for Roethlisberger to throw for 195 yards...11/8 at Cincinnati: Made his 85th career start at TE...had three catches for 21 yards... helped block for Steelers' rushers to gain 121 yards on the ground and for Roethlisberger to throw for 163 yards...11/14 vs. New England: Made his 86th career start at tight end...had five catches for 60 yards...now has 3,024 career receiving yards, becoming just the second tight end in team history to reach 3,000 yards for his career, trailing only Elbie Nickel, who finished his career with 5,133 receiving yards...11/21 vs. Oakland: Made his 87th career start at TE...had three receptions for 26 yards...helped block for the Steelers' offense to gain 431 yards of total offense...11/28 at Buffalo: Started his 88th career game at TE...had four catches for 46 yards, including a 26 yarder...helped block for the Steelers' offense to gain 426 yards of total offense...12/5 at Baltimore: Made his 89th career start at TE...had one reception for nine yards...left the game in the third quarter with a concussion and did not return...12/12 vs. Cincinnati: Was inactive due to a concussion...12/19 vs. N.Y. Jets: Was inactive due to a concussion...12/23 vs. Carolina: Started at TE after missing two games with a concussion...finished with five catches for a season-high 73 yards...had a 20-yard reception on the first drive of the game and a 19-yarder in the second guarter...helped block for a Steelers' offense to gain 408 yards of total offense...1/2 at Cleveland: Started his 91st career game at TE...had four catches for 55 yards and one touchdown...hauled in a four-yard touchdown pass from Roethlisberger in the second quarter, giving him two on the season...AFC Divisional Game 1/15 vs. Baltimore: Started his ninth career postseason game at TE...hauled in a nine-yard touchdown pass from Roethlisberger in the third quarter, his fourth career postseason touchdown...finished with five receptions for 39 yards with one touchdown...AFC Championship Game 1/23 vs. N.Y. Jets: Made his 10th career postseason at TE...finished with two receptions for 38 yards, including a long of 24 yards...now has 425 career postseason receiving yards, already the most by a tight end in team history, and on the sixth player in team history to reach 400 career postseason receiving yards...also became the 11th tight end in NFL history with at least 400 yards receiving...Super Bowl XLV 2/6 vs. Green Bay: Made his 11th career postseason start at TE...finished with two receptions for 12 yards.

		N	IILLER'		-BY-GA		ATISTICS	6	
Date	Opponent	GP	GS	Tar	Rec	Yds	Avg	Lg	TD
9/12	ATLANTA	1	1	5	4	40	10.0	17	0
9/19	at Tennessee	1	1	4	2	3	1.5	5	0
9/26	at Tampa Bay	1	1	2	2	25	12.5	21	0
10/3	BALTIMORE	1	1	4	2	32	16.0	19	0
10/17	CLEVELAND	1	1	4	2	50	25.0	36	1
10/24	at Miami	1	1	3	3	33	11.0	16	0
10/31	at New Orleans	1	1	2	2	39	19.5	25	0
11/8	at Cincinnati	1	1	5	3	21	7.0	9	0
11/14	NEW ENGLAND	1	1	9	5	60	12.0	18	0
11/21	OAKLAND	1	1	5	3	26	8.7	18	0
11/28	at Buffalo	1	1	7	4	46	11.5	26	0
12/5	at Baltimore	1	1	4	1	9	9.0	9	0
12/12	CINCINNATI			IN	ACTIVE				
12/19	N.Y. JETS			IN	ACTIVE				
12/23	CAROLINA	1	1	6	5	73	14.6	20	0
1/2	at Cleveland	1	1	7	4	55	13.8	23	1
SEASO	N TOTALS	14	14	67	42	512	12.2	36	2
POSTSI	EASON								
1/15	BALTIMORE	1	1	7	5	39	7.8	13	1
1/23	N.Y. JETS	1	1	4	2	38	19.0	24	0
2/6	vs. Green Bay	1	1	4	2	12	6.0	15	0
POSTSI	EASON TOTALS	3	3	15	9	89	9.9	24	1
			MI	-		-	ALS		

Year	leam	GP	GS	lar	Rec	Yds	Avg	Lg	ID
2010	Pittsburgh	14	14	67	42	512	12.2	36	2
NFL To	NFL Totals		91	398	286	3233	11.3	87t	29

Career Special Teams Tackles (1): 0 in 2005, 0 in '06, 0 in '07, 1 in '08, 0 in '09 and 0 in '10.

			М	iller's P	CAREE	-	ALS		
Year	Team	GP	GS	Tar	Rec	Yds	Avg	Lg	TD
2010	Pittsburgh	3	3	15	9	89	9.9	24	1
NFL To	otals	11	11	47	35	437	12.5	36	4





21 MEWELDE MOORE

RB 5-11 209 7 TULANE

9/12 vs. Atlanta: Played in his 35th consecutive game...had one rush for zero yards...had two receptions for three yards...9/19 at Tennessee: Played in his 36th consecutive game (first 34 came with the Minnesota Vikings)...had two rushes for one yard...had one catch for zero yards...caught his 180th career pass...9/26 at Tampa Bay: Played in his 37th consecutive game...had one rush for four yards...had two receptions for four yards...10/3 vs. Baltimore: Played in his 38th consecutive game...did not have any rushing yards or receptions...10/17 vs. Cleveland: Played in his 39th consecutive game...had one rush for one yard...did not catch a pass...also saw action on special teams...10/24 at Miami: Played in his 40th consecutive game...had four rushes for 11 yards, including a long of 16 yards...had four receptions for 48 yards, including a 29-yarder that set up K Jeff Reed's game-winning field goal...surpassed 2,000 career yards rushing...10/31 at New Orleans: Played in his 41st consecutive game...had two rushes for 19 yards, including a long of 18 yards...also saw action on special teams...11/8 at Cincinnati: Played in his 94th career game at running back and on special teams...had two rushes for five yards...had two receptions for eight yards...11/14 vs. New England: Played in his 95th career game at running back and on special teams...finished with 14 yards rushing on four carries...caught a season-high five passes for a season-high 79 yards...11/21 vs. Oakland: Played in his 96th career game at RB and on special teams...had three receptions for 17 yards...had two rushing yards...11/28 at Buffalo: Played in his 97th career game at RB and on special teams...had three rushes for 12 yards...had four receptions for 33 yards...had his 200th career reception...12/5 at Baltimore: Played in his 98th career game at RB and on special teams...had one reception for two yards...12/12 vs. Cincinnati: Played in his 99th career game at RB and on special teams...had four carries for 18 yards...12/19 vs. N.Y. Jets: Saw action at RB and on special teams for the 14th game this season...had four rushes for seven yards...had one reception for zero yards...also returned one kickoff for 15 yards...12/23 vs. Carolina: Saw action at RB and on special teams for the 15th game of the season and played in his 101st career game...had four rushes for five yards...had one reception for 11 yards...1/2 at Cleveland: Was inactive due to a knee injury... AFC Divisional Game 1/15 vs. Baltimore: Played in his sixth career postseason game (first two were with the Minnesota Vikings)...had two rushes for 12 yards, including a long of seven yards...AFC Championship Game 1/23 vs. N.Y. Jets: Saw action at RB and on special teams for the seventh game in his postseason career...had one reception for nine yards...Super Bowl XLV 2/6 vs. Green Bay: Saw action on special teams and at RB in his eighth career postseason contest...finished with three carries for 13 yards.

	MOORE S GAME-DT-GAME STATISTICS													
	RUSHING Date Opponent GP GS Att Yds Avg Lg TD									RE	ECEIVIN	IG		
Date	Opponent	GP	GS	Att	Yds	Avg	Lg	TD	Tar	No	Yds	Avg	Lg	TD
9/12	ATLANTA	1	0	1	0	0.0	õ	0	2	2	3	1.5	4	0
9/19	at Tennessee	1	0	2	1	0.5	2	0	1	1	0	0.0	0	0
9/26	at Tampa Bay	1	0	1	4	4.0	4	0	4	2	4	2.0	7	0
10/3	BALTIMORE	1	0	0	0	0.0	0	0	0	0	0	0.0	0	0
10/17	CLEVELAND	1	0	1	1	1.0	1	0	0	0	0	0.0	0	0
10/24	at Miami	1	0	4	11	2.8	16	0	4	4	48	12.0	29	0
10/31	at New Orleans	1	0	2	19	9.5	18	0	1	0	0	0.0	0	0
11/8	at Cincinnati	1	0	2	5	2.5	3	0	2	2	8	4.0	5	0
11/14	NEW ENGLAND	1	0	4	14	3.5	5	0	5	5	79	15.8	29	0
11/21	OAKLAND	1	0	1	2	2.0	2	0	4	3	17	5.7	16	0
11/28	at Buffalo	1	0	3	12	4.0	11	0	5	4	33	8.3	11	0
12/5	at Baltimore	1	0	0	0	0.0	0	0	1	1	2	2.0	2	0
12/12	CINCINNATI	1	0	4	18	4.5	9	0	0	0	0	0.0	0	0
12/19	N.Y. JETS	1	0	4	7	1.8	6	0	1	1	0	0.0	0	0
12/23	CAROLINA	1	0	4	5	1.3	2	0	1	1	11	11.0	11	0
1/2	at Cleveland					INA	ACTIVE							
SEASO	N TOTALS	15	0	33	99	3.0	18	0	31	26	205	7.9	29	0
-	EASON													
1/15	BALTIMORE	1	0	2	12	6.0	7	0	0	0	0	0.0	0	0
1/23	N.Y. JETS	1	0	1	-3	-3.0	-3	0	1	1	9	9.0	9	0
2/6	vs. Green Bay	1	0	3	13	4.3	7	0	0	0	0	0.0	0	0
POSTS	EASON TOTALS	3	0	6	22	3.7	7	0	1	1	9	9.0	9	0

						MOOR	E'S CAI	REER TO	TALS					
				R	USHING			R	ECEIVIN	G				
Year	Team	GP	GS	Att	Yds	Avg	Lg	TD	Tar	No	Yds	Avg	Lg	TD
2010	Pittsburgh	15	0	33	99	3.0	18	0	31	26	205	7.9	29	0
NFL To	otals	101	15	472	2072	4.4	33	6	266	203	1754	8.6	50	6
Steeler	rs Totals	48	4	208	805	3.9	32	5	111	83	644	7.6	29	2

MOORE'S GAME-BY-GAME STATISTICS





			R	USHING			REER TOTALS EASON		R	ECEIVIN	G		
Year Team 2010 Pittsburgh	GP 3	GS 0	Att 6	Yds 22	Avg 3.7	Lg 7	TD 0	Tar 1	No 1	Yds 9	Avg 9.0	Lg 9	TD 0
NFL Totals	8	Û	12	47	3.9	7	0	8	6	54	9.0	12	Ō
Steelers Totals	6	0	11	47	4.3	7	0	6	5	34	3.7	9	0
			PUNT F	RETURN	IS			KI	CKOFF	RETUR	NS		
Date Team	No	FC	Yds	Avg	Lg	TD		No	Yds	Avg	Lg	TD	
2010 Pittsburgh	0	0	0	0.0	Ō	0		1	11	11.Õ	11	0	
NFL Totals	2	2	1	0.5	1	0		7	136	19.4	39	0	
Steelers Totals	2	2	1	0.5	1	0		2	29	14.5	18	0	

29 RYAN MUNDY

S 6-1 209 2 WEST VIRGINIA

9/12 vs. Atlanta: Played in his 17th consecutive game at safety...did not record a tackle...had one special teams tackle...9/19 at Tennessee: Played in his 18th consecutive game, seeing action on special teams...had one special teams tackle...9/26 at Tampa Bay: Played in 19th consecutive game, seeing action on special teams and at safety...had five tackles...10/3 vs. Baltimore: Saw action for the 20th consecutive game on special teams...had one special teams tackle...10/17 vs. Cleveland: Saw action on special teams and in the secondary for the 21st consecutive game...had one special teams tackle...was part of a defense that forced three Cleveland turnovers...10/24 at Miami: Played in his 22nd consecutive game on special teams...had two special teams tackles...10/31 at New Orleans: Saw action on special teams and in the secondary for the 23rd consecutive game...had one special teams tackle...11/8 at Cincinnati: Saw action on special teams and in the secondary for the 24th consecutive game...had one special teams tackle...11/14 vs. New England: Saw action in the secondary and on special teams for the 25th consecutive game...had one special teams tackle...11/21 vs. Oakland: Saw action in the secondary and on special teams for the 26th consecutive game...had one tackle...was part of a defense that held the Raiders to 168 yards passing...11/28 at Buffalo: Saw action on special teams for the 27th consecutive game...had one special teams tackle...12/5 at Baltimore: Saw action on special teams for the 28th consecutive game ... had one special teams tackle ... 12/12 vs. Cincinnati: Saw action on special teams for the 29th game in his career...had three special teams tackles...12/19 vs. N.Y. Jets: Made his first career start at SS in place of injured SS Troy Polamalu...had four tackles and one pass breakup...was part of a defense that held the Jets to less than 200 yards passing...had one special teams tackle...12/23 vs. Carolina: Made his second consecutive start at SS for the injured Polamalu...had nine tackles and one pass breakup...was part of a defense that held the Panthers to 72 yards passing...1/2 at Cleveland: Saw action on special teams and in the secondary for the 16th game this season...had three tackles and two pass breakups...was part of a defense that had four sacks and forced three Browns' turnovers...AFC Divisional Game 1/15 vs. Baltimore: Saw action on special teams and in the secondary for his first career postseason contest...had one special teams tackle...AFC Championship Game 1/23 vs. N.Y. Jets: Saw action in the secondary and on special teams for the second game in his postseason career...had one tackle...was part of a defense that held the Jets to less that 300 total yards...had one special teams tackle...Super Bowl XLV 2/6 vs. Green Bay: Saw action on special teams for the third game of his postseason career...had one special teams tackle.

					MUN	IDY'S (GAME-B)	-GAME	STATIS	TICS		
Date	Opponent	GP	GS	Т	AT	тот	Sacks	Yds I	nt/Yds	PD	FF	FR
9/12	ATLANTA	1	0	0	0	0	0.0	0.0	0/0	0	0	0
9/19	at Tennessee	1	0	0	0	0	0.0	0.0	0/0	0	0	0
9/26	at Tampa Bay	1	0	3	2	5	0.0	0.0	0/0	0	0	0
10/3	BALTIMORE	1	0	0	0	0	0.0	0.0	0/0	0	0	0
10/17	CLEVELAND	1	0	0	0	0	0.0	0.0	0/0	0	0	0
10/24	at Miami	1	0	0	0	0	0.0	0.0	0/0	0	0	0
10/31	at New Orleans	1	0	0	0	0	0.0	0.0	0/0	0	0	0
11/8	at Cincinnati	1	0	0	0	0	0.0	0.0	0/0	0	0	0
11/14	NEW ENGLAND	1	0	0	0	0	0.0	0.0	0/0	0	0	0
11/21	OAKLAND	1	0	1	0	1	0.0	0.0	0/0	0	0	0
11/28	at Buffalo	1	0	0	0	0	0.0	0.0	0/0	0	0	0
12/5	at Baltimore	1	0	0	0	0	0.0	0.0	0/0	0	0	0
12/12	CINCINNATI	1	0	0	0	0	0.0	0.0	0/0	0	0	0
12/19	N.Y. JETS	1	1	3	2	5	0.0	0.0	0/0	1	0	0
12/23	CAROLINA	1	1	7	2	9	0.0	0.0	0/0	1	0	0
1/2	at Cleveland	1	0	3	0	3	0.0	0.0	0/0	2	0	0
SEASO	N TOTALS	16	2	17	6	23	0.0	0.0	0/0	4	0	0



ASON											
BALTIMORE	1	0	0	0	0	0.0	0.0	0/0	0	0	0
N.Y. JETS	1	0	1	0	1	0.0	0.0	0/0	0	0	0
vs. Green Bay	1	0	0	0	0	0.0	0.0	0/0	0	0	0
ASON TOTALS	3	0	1	0	1	0.0	0.0	0/0	0	0	0
					MUN	DY'S CA	REER T	OTALS			
Team	GP	GS	Т	AT	тот	Sacks	Yds	Int/Yds	PD	FF	FR
Pittsburgh	16	2	17	6	23	0.0	0.0	0/0	4	0	0
ls	32	2	24	6	30	0.0	0.0	0/0	5	0	0
	BALTIMORE N.Y. JETS vs. Green Bay ASON TOTALS Team Pittsburgh	BALTIMORE 1 N.Y. JETS 1 vs. Green Bay 1 ASON TOTALS 3 Team GP Pittsburgh 16	BALTIMORE 1 0 N.Y. JETS 1 0 vs. Green Bay 1 0 ASON TOTALS 3 0 Team GP GS Pittsburgh 16 2	BALTIMORE 1 0 0 N.Y. JETS 1 0 1 vs. Green Bay 1 0 0 ASON TOTALS 3 0 1 Team GP GS T Pittsburgh 16 2 17	BALTIMORE 1 0 0 0 N.Y. JETS 1 0 1 0 vs. Green Bay 1 0 0 0 ASON TOTALS 3 0 1 0 Team GP GS T AT Pittsburgh 16 2 17 6	BALTIMORE 1 0 0 0 0 0 0 0 0 0 0 0 0 1	BALTIMORE 1 0 0 0 0.0 N.Y. JETS 1 0 1 0 1 0.0 vs. Green Bay 1 0 0 0 0.0 0.0 ASON TOTALS 3 0 1 0 1 0.0 MUNDY'S CA Team GP GS T AT TOT Sacks Pittsburgh 16 2 17 6 23 0.0	BALTIMORE 1 0 0 0 0.0 0.0 N.Y. JETS 1 0 1 0 1 0.0 0.0 vs. Green Bay 1 0 0 0 0.0 0.0 ASON TOTALS 3 0 1 0 1 0.0 0.0 MUNDY'S CAREER T Team GP GS T AT TOT Sacks Yds Pittsburgh 16 2 17 6 23 0.0 0.0	BALTIMORE 1 0 0 0 0.0 0.0 0/0 N.Y. JETS 1 0 1 0 1 0.0 0/0 vs. Green Bay 1 0 0 0 0.0 0/0 ASON TOTALS 3 0 1 0 1 0.0 0/0 MUNDY'S CAREER TOTALS Team GP GS T AT TOT Sacks Yds Int/Yds Pittsburgh 16 2 17 6 23 0.0 0/0	BALTIMORE 1 0 0 0 0.0 0.0 0/0 0 N.Y. JETS 1 0 1 0 1 0.0 0/0 0 vs. Green Bay 1 0 0 0 0.0 0/0 0 ASON TOTALS 3 0 1 0 1 0.0 0/0 0 MUNDY'S CAREER TOTALS Team GP GS T AT TOT Sacks Yds Int/Yds PD Pittsburgh 16 2 17 6 23 0.0 0.0 0/0 4	BALTIMORE 1 0 0 0 0.0 0.0 0/0 0

Career Special Teams Tackles (34): 19 in '09 and 15 in '10.

						MUN	IDY'S CA Post:	REER T				
Year	Team	GP	GS	Т	AT	тот	Sacks	Yds	Int/Yds	PD	FF	FR
2010	Pittsburgh	3	0	1	0	1	0.0	0.0	0/0	0	0	0
2010 Pittsburgh NFL Totals		3	0	1	0	1	0.0	0.0	0/0	0	0	0

Career Postseason Special Teams Tackles (3): 3 in '10.

43 TROY POLAMALU S 5-10 207 8 SOUTHERN CALIFORNIA

9/12 vs. Atlanta: Returned to the starting free safety position after missing 11 games last season with a knee injury...had six tackles...picked off QB Matt Ryan late in the fourth quarter for his first interception of the season ...9/19 at Tennessee: Made his second consecutive start at strong safety and 79th start for his career...had seven tackles, one sack and one interception, the 22nd of his career...also had two tackles for a loss...9/26 at Tampa Bay: Made his 80th career start at strong safety...had five tackles...10/3 vs. Baltimore: Made his 81st career start at strong safety...had four tackles, giving him 400 solo tackles for his career...was a part of a defense that forced two Baltimore turnovers...10/17 vs. Cleveland: Made his 82nd career start at strong safety...had 10 tackles...was part of a defense that forced three Browns' turnovers and had five sacks...10/24 at Miami: Made his 83rd career start at strong safety...had nine tackles...was part of a defense that forced one Miami turnover and had one sack...10/31 at New Orleans: Played in his 100th career game...made his 84th career start at strong safety...had eight tackles...was part of a defense that forced two Saints' turnovers...11/8 at Cincinnati: Made his 85th career start at strong safety...had seven tackles...11/14 vs. New England: Made his 86th career start at strong safety...had five tackles...11/21 vs. Oakland: Made his 87th career start at strong safety...had eight tackles...posted his team-leading third interception of the season and returned it 38 yards...was part of a defense that held Oakland to 168 yards passing...11/28 at Buffalo: Started his 88th career game at strong safety...finished with four tackles...posted his team-best fourth interception of the year and 24th of his career...recovered his first fumble of the season...had two pass breakups...12/5 at Baltimore: Named AFC Defensive Player of the Week for his Week 13 performance...made his 89th career start in the secondary...had six tackles...posted his first sack of the year and forced a fumble of Ravens' QB Joe Flacco that set up the eventual gamewinning touchdown for Pittsburgh...had two pass breakups...was part of a defense that held the Ravens to less than 300 yards of total offense...12/12 vs. Cincinnati: Named AFC Defensive Player of the Week for his Week 14 performance...made his 90th career start at strong safety...had two tackles...returned an interception 45 yards for a touchdown in the second guarter, his second career interception returned for a touchdown in the regular season...added his sixth interception of the season in the fourth quarter, marking his second career multi-interception game...had two pass breakups...was part of a defense that held the Bengals to 190 total yards...12/19 vs. N.Y. Jets: Was inactive due to an ankle injury...12/23 vs. Carolina: Was inactive due to an ankle injury...1/2 at Cleveland: Returned to the starting lineup after missing two games with an ankle injury...had one tackle...picked off his career-best (tied) seventh pass of the season on the Browns' first drive of the game...he also had seven in 2008...was part of a defense that had four sacks and forced three Browns' turnovers...AFC Divisional Game 1/15 vs. Baltimore: Made his 11th career postseason start at strong safety...had seven tackles...was part of a defense that held the Ravens to 125 yards passing and forced three turnovers...AFC Championship Game 1/23 vs. N.Y. Jets: Made his 12th career postseason start at strong safety...had seven tackles...was part of a defense that held the Jets to less than 300 total yards...Super Bowl XLV 2/6 vs. Green Bay: Made his 13th career postseason start at strong safety...had three tackles.

					POLA	MALU'	S GAME-	BY-GAN	IE STATIS	STICS		
Date	Opponent	GP	GS	Т	AT	тот	Sacks	Yds	Int/Yds	PD	FF	FR
9/12	ATLANTA	1	1	4	2	6	0.0	0.0	1/0	0	0	0
9/19	at Tennessee	1	1	3	4	7	0.0	0.0	1/0	0	0	0
9/26	at Tampa Bay	1	1	4	1	5	0.0	0.0	0/0	0	0	0
10/3	BALTIMORE	1	1	4	0	4	0.0	0.0	0/0	0	0	0
10/17	CLEVELAND	1	1	5	5	10	0.0	0.0	0/0	0	0	0
10/24	at Miami	1	1	5	4	9	0.0	0.0	0/0	0	0	0
10/31	at New Orleans	1	1	6	2	8	0.0	0.0	0/0	0	0	0
11/8	at Cincinnati	1	1	7	0	7	0.0	0.0	0/0	0	0	0
11/14	NEW ENGLAND	1	1	3	2	5	0.0	0.0	0/0	0	0	0
11/21	OAKLAND	1	1	6	2	8	0.0	0.0	1/39	1	0	0
11/28	at Buffalo	1	1	4	0	4	0.0	0.0	1/5	2	0	1



NFL To	otals	107	91	443	128	571	7.0	65.0	27/328	66	8	4
2010	Pittsburgh	14	14	58	24	82	1.0	15.0	7/101	7	1	1
Year	Team	GP	GS	Т	AT	тот	Sacks	Yds	Int/Yds	PD	FF	FR
						POLAN	ALU'S C	AREER	TOTALS			
POSTS	EASON TOTALS	3	3	8	9	17	0.0	0.0	0/0	0	0	0
2/6	vs. Green Bay	1	1	3	0	3	0.0	0.0	0/0	0	0	0
1/23	N.Y. JETS	1	1	3	4	7	0.0	0.0	0/0	0	0	0
1/15	BALTIMORE	1	1	2	5	7	0.0	0.0	0/0	0	0	0
POSTS	EASON											
SEASC	ON TOTALS	14	14	58	24	82	1.0	15.0	7/101	7	1	1
1/2	at Cleveland	1	1	1	0	1	0.0	0.0	1/0	0	0	0
12/23	CAROLINA						NACTIVE					
12/12 12/19	CINCINNATI N.Y. JETS	1	1	1	1	2	0.0 NACTIVE	0.0	2/57	2	0	0
12/5	at Baltimore	1	1	5	1	6	1.0	15.0	0/0	2	1	0

Career Special Teams Tackles (29): 25 in '03, 4 in '04, 0 in '05, 0 in '06, 0 in '07, 0 in '08, 0 in '09 and 0 in '10.

						POLA	/IALU'S (CAREER	TOTALS						
		POSTSEASON													
Year	Team	GP	GS	т	AT	TOT	Sacks	Yds	Int/Yds	PD	FF	FR			
2010	Pittsburgh	3	3	8	9	17	0.0	0.0	0/0	0	0	0			
NFL To	otals	13	13	40	28	68	0.5	2.5	3/58	6	0	0			

53 MAURKICE POUNCEY C 6-4 304 R FLORIDA

9/12 vs. Atlanta: Became the first Steelers' rookie lineman to start in his first NFL game since 2000 (Marvel Smith)...helped block for Dennis Dixon to throw for a career-high 236 yards...helped pave the way for RB Rashard Mendenhall to rush for 120 yards including the game winning 50-yard run for a touchdown in overtime...helped block for a Steelers' rushing attack that had 143 yards on the ground...9/19 at Tennessee: Made his second consecutive start at center...helped Steelers' rushers gain 106 yards on the ground...was not flagged for any penalties...9/26 at Tampa Bay: Made his third career start at center...helped block for a Steelers' rushing attack that gained 201 yards on the ground and 387 total yards...helped block for Mendenhall to have 143 yards rushing...helped block for QB Charlie Batch to throw for 186 yards and three first-half touchdowns...was part of an offensive line that did not commit any penalties or allow a sack...10/3 vs. Baltimore: Made his fourth career start at center...helped block for Mendenhall to rush for 79 yards and two touchdowns and for Batch to throw for 141 yards...10/17 vs. Cleveland: Made his fifth career start at center...helped block for Steelers' rushers to gain 121 yards on the ground...helped block for Mendenhall to rush for 84 yards and one touchdown and for Roethlisberger to thrown for 257 yards and three touchdowns...was part of an offensive line that did not allow a sack for the second time this season...10/24 at Miami: Made his sixth consecutive start at center...helped block for Roethlisberger to throw for a season-high 302 yards and two touchdowns...10/31 at New Orleans: Made his seventh consecutive start at center...helped block for Steelers' rushers to gain 108 yards on the ground and for Roethlisberger to throw for 195 yards...11/8 at Cincinnati: Made his eighth consecutive start at center...left the game in the second quarter with a leg injury but returned to the game...helped block for Steelers' rushers to gain 121 yards on the ground and for Roethlisberger to throw for 163 yards...11/14 vs. New England: Made his ninth consecutive start at center...helped block for Roethlisberger to throw for a season-high 387 yards and three touchdowns and for the offense to gain 425 yards...11/21 vs. Oakland: Made his 10th consecutive start at center...helped block for Steelers' rushers to gain 162 yards on the ground, for Roethlisberger to throw for 275 yards and three touchdowns, and for the Steelers' offense to gain 431 yards of total offense...11/28 at Buffalo: Made his 11th consecutive start at center...helped block for Mendenhall to gain a season-high 151 yards rushing...helped block for Steelers' rushers to gain a season-high 206 yards rushing and for Roethlisberger to throw for 246 yards...helped block for a Steelers' offense that had 426 total yards...12/5 at Baltimore: Made his 12th consecutive start at center...helped block for the Steelers' offense to gain 288 total yards and for Roethlisberger to throw 253 yards and one touchdown...12/12 vs. Cincinnati: Made his 13th consecutive start at center...helped block for Steelers' rushers to gain 123 yards on the ground and for Roethlisberger to throw for 258 yards...12/19 vs. N.Y. Jets: Made his 14th consecutive start at center...helped block for Steelers' rushers to gain 147 yards on the ground and for Roethlisberger to throw for 264 yards and one touchdown...12/23 vs. Carolina: Made his 15th consecutive start at center...helped block for the Steelers' offense to gain 408 yards of total offense...helped block for Steelers' rushers to gain 115 yards on the ground and for Roethlisberger to throw for 320 yards and one touchdown...1/2 at Cleveland: Started his 16th consecutive game at center...helped block for the Steelers' offense to gain 418 total yards and for Roethlisberger to throw for 280 yards and two touchdowns...AFC Divisional Game 1/15 vs. Baltimore: Started his first career postseason game at center...helped block for the Steelers' offense to gain 263 total yards and for Roethlisberger to throw for 226 yards and two touchdowns...AFC Championship Game 1/23 vs. N.Y. Jets: Made his second consecutive postseason start at center...left the game late in the first guarter with an ankle injury and did not return... Super Bowl XLV 2/6 vs. Green Bay: Was inactive due to an ankle injury.





82 ANTWAAN RANDLE EL WR 5-10 185 9 INDIANA

9/12 vs. Atlanta: Had two catches for eight yards...also returned two punts for seven yards...9/19 at Tennessee: Played in his 38th consecutive game (first 36 were with the Washington Redskins)...had one catch for zero vards...had three punt returns for 12 vards, including a long of seven vards...9/26 at Tampa Bay: Played in his 39th consecutive game...had one reception for 14 yards...had one punt return for eight yards...10/3 vs. Baltimore: Had two receptions for a team-high 50 yards, including a team-high 34-yard reception that set up Rashard Mendenhall's first rushing touchdown...returned two punts for four yards...10/17 vs. Cleveland: Played in his 132nd career game...had one catch for 11 yards...had one punt return for zero yards...10/24 at Miami: Played in his 133rd career game...had one reception for 13 yards...had two punt returns for two yards...10/31 at New Orleans: Played in his 134th career game...had a season-high three receptions for 33 yards, including a long of 13 yards...also saw action on special teams...11/8 at Cincinnati: Played in his 135th career game at WR and on special teams...had one reception for 10 yards...tossed his fifth career touchdown pass (third with Pittsburgh) as he found WR Mike Wallace on a 39-yard connection on the first play of the fourth quarter...11/14 vs. New England: Played in his 136th career game at WR and on special teams...had a season-high five catches for a season high 66 yards...also saw action as a punt returner...11/21 vs. Oakland: Saw action as a punt returner and at wide receiver for the 137th game of his career...did not have any receptions...11/28 at Buffalo: Played in his 138th career game, seeing action at WR and on special teams...had one punt return for a season-high 15 yards...12/5 at Baltimore: Saw action on special teams and at WR for the 139th game of his career...12/12 vs. Cincinnati: Saw action at wide receiver, on special teams and at QB in the wildcat formation...had two receptions for 19 yards...had a leaping one-handed 22-yard reception late in the first half...12/19 vs. N.Y. Jets: Saw action on special teams and at WR for the 14th game this season...had one catch for eight yards...12/23 vs. Carolina: Saw action on special teams and at WR for the 15th game this season...had one punt return for seven yards...1/2 at Cleveland: Played in his 143rd career game at WR and on special teams...finished with two catches for 21 yards...tossed a three-yard touchdown to WR Hines Ward in the third guarter, his second touchdown pass of the season and sixth of his career...also had one punt return for one yard...AFC Divisional Game 1/15 vs. Baltimore: Saw action on special teams and at WR for his 10th career postseason game (one game was with the Washington Redskins)...had one punt return for six yards...AFC Championship Game 1/23 vs. N.Y. Jets: Saw action on special teams for the 11th time in his postseason career...had two punt returns for 10 yards...Super Bowl XLV 2/6 vs. Green Bay: Saw action at WR and on special teams for the 12th time in his postseason career...finished with two receptions for 50 yards, including a long of 37 yards...added a two-point conversion in the fourth quarter.

RANDLE EL'S GAME-BY-GAME STATISTICS

				R	ECEIVIN	G	o, une i	51 0/11	- 01/11		RI	USHING			
Date	Opponent	GP	GS	Tar	Rec	Yds	Avg	Lg	TD		No	Yds	Avg	Lg	TD
9/12	ATLANTA	1	0	5	2	8	4.0	4	0		0	0	0.0	ō	0
9/19	at Tennessee	1	0	2	1	0	0.0	0	0		0	0	0.0	0	0
9/26	at Tampa Bay	1	0	1	1	14	14.0	14	0		0	0	0.0	0	0
10/3	BALTIMORE	1	0	2	2	50	25.0	34	0		0	0	0.0	0	0
10/17	CLEVELAND	1	0	2	1	11	11.0	0	0		0	0	0.0	0	0
10/24	at Miami	1	0	3	1	13	13.0	13	0		0	0	0.0	0	0
10/31	at New Orleans	1	0	6	3	33	11.0	13	0		0	0	0.0	0	0
11/8	at Cincinnati	1	0	3	1	10	10.0	10	0		0	0	0.0	0	0
11/14	NEW ENGLAND	1	0	9	5	66	13.2	20	0		0	0	0.0	0	0
11/21	OAKLAND	1	0	0	0	0	0.0	0	0		0	0	0.0	0	0
11/28	at Buffalo	1	0	1	0	0	0.0	0	0		0	0	0.0	0	0
12/5	at Baltimore	1	0	0	0	0	0.0	0	0		0	0	0.0	0	0
12/12	CINCINNATI	1	0	2	2	19	9.5	22	0		0	0	0.0	0	0
12/19	N.Y. JETS	1	0	1	1	8	8.0	8	0		0	0	0.0	0	0
12/23	CAROLINA	1	0	0	0	0	0.0	0	0		0	0	0.0	0	0
1/2	at Cleveland	1	0	3	2	21	10.5	14	0		0	0	0.0	0	0
SEASO	N TOTALS	16	0	40	22	253	11.5	34	0		0	0	0.0	0	0
	EASON	1	0	0	0	0	0.0	0	0		0	0	0.0	0	0
1/15	BALTIMORE	1	0	0	0	0	0.0	0	0		0	0	0.0	0	0
1/23	N.Y. JETS	1	0	0	0	0	0.0	0	0		0	0	0.0	0	0
2/6	vs. Green Bay	1	0	2 2	2	50	25.0	37	0		0	0	0.0	0	0
P0515	EASON TOTALS	3	0	2	2	50	25.0	37	0		0	0	0.0	0	0
				Pl	JNT RE	TURNS				KI	CKOFF	RETUR	NS		
Date	Opponent	No	FC	Yds	Avg	Lg	TD			No	Yds	Avg	Lg	TD	
9/12	ATLANTA	2	3	7	3.5	7	0			0	0	0.0	õ	0	
9/19	at Tennessee	3	0	12	4.0	7	0			0	0	0.0	0	0	
9/26	at Tampa Bay	1	3	8	8.0	8	0			0	0	0.0	0	0	
10/3	BALTIMORE	2	1	4	2.0	4	0			0	0	0.0	0	0	
10/17	CLEVELAND	1	0	0	0.0	0	0			0	0	0.0	0	0	
10/24	at Miami	2	1	2	1.0	3	0			0	0	0.0	0	0	
10/31	at New Orleans	0	3	0	0.0	0	0			0	0	0.0	0	0	
11/8	at Cincinnati	0	0	0	0.0	0	0			0	0	0.0	0	0	
11/14	NEW ENGLAND	0	2	0	0.0	0	0			0	0	0.0	0	0	





1121 CMALAND 0 1 0 0.0 0 <t< th=""><th></th><th></th><th></th><th></th><th></th><th></th><th></th><th></th><th></th><th></th><th></th><th></th><th></th><th></th><th></th></t<>															
$\begin{array}{c c c c c c c c c c c c c c c c c c c $	11/21 OAKLAND	0	1	0	0.0	0	0			0	0	0.0	0	0	
12/5 at Baltimore 0 2 0 0.0 0															
12/19 NY, JETS 0 <t< td=""><td>12/5 at Baltimore</td><td>0</td><td>2</td><td>0</td><td>0.0</td><td>0</td><td>0</td><td></td><td></td><td>0</td><td>0</td><td>0.0</td><td>0</td><td>0</td><td></td></t<>	12/5 at Baltimore	0	2	0	0.0	0	0			0	0	0.0	0	0	
1223 CAROLINA 1 1 1 7 0 <td< td=""><td>12/12 CINCINNATI</td><td>0</td><td></td><td>0</td><td>0.0</td><td>0</td><td>0</td><td></td><td></td><td>0</td><td>0</td><td>0.0</td><td>0</td><td></td><td></td></td<>	12/12 CINCINNATI	0		0	0.0	0	0			0	0	0.0	0		
1/2 at Cleveland 1 0 1 1.0 1 0 0 0 0.0 0 0 0 SEASON TOTALS 14 17 56 4.0 15 0 0 0 0.0 0 <td></td> <td></td> <td></td> <td></td> <td></td> <td>-</td> <td></td> <td></td> <td></td> <td>-</td> <td></td> <td></td> <td>-</td> <td></td> <td></td>						-				-			-		
SEASON TOTALS 14 17 56 4.0 15 0 0 0 0.0 0						-							-		
POSTSEASON 115 DALTMORE 1 0 6 6.0 6 0		-											-		
1115 BALTMORE 1 0 6 6.0 0 0 0 0.0 0 0 123 NV_JETS 2 0 1 0 0.0 0	SEASON TOTALS	14	1/	56	4.0	15	U			0	0	0.0	0	0	
1/23 N.Y. JETS 2 0 10 5.0 10 0	POSTSEASON														
26 vs. Green Bay 0 1 0 0.0 0	1/15 BALTIMORE			6			0			0	0	0.0	0	0	
POSTSEASON TOTALS 3 1 16 5.3 10 0 0 0 0.0 0.0 0 0 RANDLE EL'S CAREER TOTALS Team RUSHING Year Team GP GS Tar Rec Yds Avg Lg TD No Vds Avg Lg TD No O 0															
RANDLE EL'S CAREER TOTALS RUSHING Year Team GP GS Tar Rec Yds Avg TO No Yds Avg Lg TD NFL Totals 143 71 58 G3 Tar Rec Yds Avg Lg TO NFL Totals 143 71 58 GS TAR RUNT RETURNS KICKOFF RETURNS Date Team No FC Vds Avg Lg TO PUNT RETURNS KICKOFF RETURNS TO No Vds Avg Lg TO PUNT RETURNS KICKOFF RETURNS Vear Tar Vds <	,														
RUSHINGRUSHINGYearTeamGPGSTarRecYdsAvgLgTDNoYdsAvgLgTDNPL7010Pittsburgh14371596370446712.16315784365.6430NPL701232292182225512.36317543165.9430Steelers Totals7923292182226512.36317543465.6430PUNT RETURNSKICKOFF RETURNSDate TeamNoFCYdsAvgLgTDNoYdsAvgLgTD2010PITR Totals11417564.215000000002010Pittsburgh1417564.2841478174222.399t1Steelers Totals1826716569.1841478174222.399t1Steelers Totals1826716569.1841478174222.399t1Steelers Totals190181688.91709.440511110145.6TeamGPGSTarRecYds<	POSTSEASON TOTALS	3	1	16	5.3	10	0			0	0	0.0	0	0	
RUSHINGRUSHINGYearTeamGPGSTarRecYdsAvgLgTDNoYdsAvgLgTD010Pittsburgh14371596370446712.16315784365.6430NETotals7923292182225512.36317543165.9430Steelers Totals7923292182226512.36317543465.6430PUNT RETURNSKICKOFF RETURNSDate TeamNoFCYdsAvgLgTDNoYdsAvgLgTD2010Pitt State1417564.21500000002011Pitt State1826716569.184t478174222.399t1Steelers Totals1826716569.184t478174222.399t1Colspan="6">YdsAvgLgTDIntLgSkLstRtg2010Pitt StateYdsYdsYdsYdsYdsAttTDIntLgSkLstRtg2010PittStateYdsAttTDIntLgSk<						RANDL	E EL'S (CAREER	TOTAL	s					
$\begin{array}{c c c c c c c c c c c c c c c c c c c $				R						-	R	USHING	i		
NFL Totals 143 71 596 370 4467 12.1 63 15 78 436 5.6 43 0 Steelers Totals 79 23 292 182 2255 12.3 63t 7 54 316 5.9 43 0 PUNT RETURNS KICKOFF RETURNS Date Team No FC Yds Avg Lg TD No No FC Yds Avg Lg TD No No FC Yds Avg Lg TD No No FC Yds Yds <th< td=""><td></td><td></td><td></td><td></td><td></td><td></td><td></td><td></td><td></td><td></td><td></td><td></td><td></td><td></td><td></td></th<>															
Steelers Totals 79 23 292 182 2265 12.3 63t 7 54 316 5.9 4.3 0 PUNT RETURNS KICKOFF RETURNS Date Team No FC Yds Avg Lg TD No Yds Avg Lg TD 2010 Pittsburgh 14 17 56 4.2 15 0 0 0.0 0.0 1 1															
VIDIT RETURNSKICKOFF RETURNSDateTeamNoFCYdsAvgLgTDNoYdsAvgLgTD2010141725578.287t5000.0000NFL Totals31112325578.287t578174222.399t1Steelers Totals18267184t478174222.399t1CARCER PASSING TOTALSYds/YdsAttTDIntLgSkLstRtg2010Pittsburgh15022100.042210.02039t0158.3NEL Totals1430272281.532312.06051t110145.6RANDLE EL'S CAREER POSTSEASON TOTALS RECEIVINGRANDLE EL'S CAREER POSTSEASON TOTALS RECEIVINGRUNDLE EL'S CAREER POSTSEASON TOTALS RECEIVINGVIT RETURNSKICKOFF RETURNSVIT TeamGPGSTarRecYdsAvgLgTDNoYdsAvgLgTDO00000000000000VIT7009.44051t110145.5 <t< td=""><td></td><td></td><td></td><td></td><td></td><td></td><td></td><td></td><td></td><td></td><td></td><td></td><td></td><td></td><td></td></t<>															
Date Team No FC Yds Avg Lg TD No Yds Avg Lg TD 2010 Pittsburgh 14 17 56 4.2 15 0 0 0 0.0 0		15	25	LJL	102	2205	12.5	051	'		54	510	5.5	40	U
2010 Pittsburgh 14 17 56 4.2 15 0		F	PUNT R	ETURN					KICI	KOFF R	ETURNS				
NFL Totals 311 123 2557 8.2 87t 5 78 1742 22.3 99t 1 Steelers Totals 182 67 1656 9.1 84t 4 78 1742 22.3 99t 1 RANDLE EL'S CAREER PASSING TOTALS Year Team GP GS Att Cmp Pct Yds Att TD Int Lg Sk Lst Rtg 2010 Pittsburgh 15 0 2 2 100.0 42 21.0 2 0 39t 0 0 158.3 NFL Totals 143 0 27 22 81.5 323 12.0 6 0 51t 1 10 145.6 RANDLE EL'S CAREER POSTSEASON TOTALS RECEIVING RUSHING Vear Team GP GS Tar Rec Yds Avg Lg To No Yds Avg Lg TO No Yds Avg Lg															
Steelers Totals 182 67 1656 9.1 84t 4 78 1742 22.3 99t 1 RANDLE EL'S CAREER PASSING TOTALS Year Team GP GS Att Cmp Pct Yds Att TD Int Lg Sk Lst Rtg 2010 Pittsburgh 15 0 2 2 100.0 42 21.0 2 0 0 0 158.3 NFL Totals 143 0 27 22 81.5 323 12.0 6 0 51t 1 10 145.6 NFL Totals 79 0 18 16 88.9 170 9.4 4 0 51t 1 10 145.6 RECEIVING RUNCHE EL'S CAREER POSTSEASON TOTALS RECEIVING RECEIVING RUSHING No Yds Avg Lg TD 10 145.6 2010 Pittsburgh 3 0 2 2.50 37 0 0 0.0 <															
RANDLE EL'S CAREER PASSING TOTALS Year Team GP GS Att Cmp Pct Yds Att TD Int Lg Sk Lst Rtg 2010 Pittsburgh 15 0 2 2 100.0 42 21.0 2 0 39t 0 0 158.3 NFL Totals 143 0 27 22 81.5 323 12.0 6 0 51t 2 21 156.1 RANDLE EL'S CAREER POSTSEASON TOTALS RECEIVING RUSHING Vear Team GP GS Tar Rec Yds Att 0 51t 1 10 145.6 VEA Team GP GS Tar Rec Yds Avg Lg TD No Yds Avg Lg															
YearTeamGPGSAttCmpPctYdsAttTDIntLgSkLstRtg2010Pittsburgh15022100.04221.02039!00158.3NFL Totals1430272281.532312.06051t221156.1Steelers Totals790181688.91709.44051t110145.6RANDLE EL'S CAREER POSTSEASON TOTALS RECEIVINGRUSHINGVearTeamGPGSTarRecYdsAvgLgTDNoYdsAvgLgTD2010Pittsburgh30225025.0370000000NFL Totals125563745912.43424215.3110PUNT RETURNSKICKOFF RETURNSYearTeamNoFCYdsYdsNoYdsAvgLgTD2010Pittsburgh31165.310000000NeYdsAvgLgTDNoYdsAvgLgTD1018.3320Steelers Totals26628811.166t110			••		•••	• • •	•							-	
Year Team GP GS Att Cmp Pct Yds Att TD Int Lg Sk Lst Rtg 2010 Pittsburgh 15 0 2 2 100.0 42 21.0 2 0 39t 0 0 158.3 NFL Totals 143 0 27 22 81.5 323 12.0 6 0 51t 2 21 156.1 Steelers Totals 79 0 18 16 88.9 170 9.4 4 0 51t 1 10 145.6 RANDLE EL'S CAREER POSTSEASON TOTALS RUSHING Vear Team GP GS Tar Rec Yds Avg Lg TD No Yds Avg Lg TD 2010 Pittsburgh 3 0 2 2 50 27 37 0 0 0 0 0 0 0 0 0 0 0 0 0 0 <t< td=""><td></td><td></td><td></td><td></td><td>RAN</td><td>DLE EL'</td><td>S CARE</td><td></td><td>SING TO</td><td>DTALS</td><td></td><td></td><td></td><td></td><td></td></t<>					RAN	DLE EL'	S CARE		SING TO	DTALS					
2010 Pittsburgh 15 0 2 2 100.0 42 21.0 2 0 39t 0 0 158.3 NFL Totals 143 0 27 22 81.5 323 12.0 6 0 51t 2 21 156.1 Steelers Totals 79 0 18 16 88.9 170 9.4 4 0 51t 1 10 145.6 RECEIVING RUSHING RECEIVING RUSHING Q10 Pittsburgh 3 0 2 2 50 25.0 37 0	· -		~~	• • •	•	. .								-	
NFL Totals 143 0 27 22 81.5 323 12.0 6 0 51t 2 21 156.1 Steelers Totals 79 0 18 16 88.9 170 9.4 4 0 51t 1 10 145.6 RANDLE EL'S CAREER POSTSEASON TOTALS RECEIVING RUSHING Vear Team GP GS Tar Rec Yds Avg Lg TD No Yds Avg Lg TD Vitsburgh 3 0 2 2 50 25.0 37 0 <t< td=""><td></td><td></td><td></td><td></td><td></td><td></td><td></td><td></td><td></td><td></td><td></td><td></td><td></td><td></td><td></td></t<>															
Steelers Totals 79 0 18 16 88.9 170 9.4 4 0 51t 1 10 145.6 RANDLE EL'S CAREER POSTSEASON TOTALS RECEIVING RUSHING Year Team GP GS Tar Rec Yds Avg Lg TD No Yds Avg Lg TD NFL Totals 12 5 56 37 459 12.4 34 2 4 21 5.3 11 0 VINT RETURNS KICKOFF RETURNS Year Team No FC Yds Avg Lg TD No Yds Avg Lg TD No FC Yds Avg Lg TD No Yds No Yds Yds No Yds No Yds No Yds No Yds No Yd															
Year Team GP GS Tar Rec Yds Avg Lg TD No Yds Avg Lg TD 2010 Pittsburgh 3 0 2 2 50 25.0 37 0 <td></td>															
RECEIVING RUSHING Year Team GP GS Tar Rec Yds Avg Lg TD No Yds Avg Lg TD 2010 Pittsburgh 3 0 2 2 50 25.0 37 0 0 0 0.0 0 </td <td></td> <td>_</td> <td></td> <td></td> <td></td> <td></td>											_				
Year Team GP GS Tar Rec Yds Avg Lg TD No Yds Avg Lg TD 2010 Pittsburgh 3 0 2 2 50 25.0 37 0 0 0 0.0 0 </td <td></td> <td></td> <td></td> <td>_</td> <td></td> <td></td> <td>CAREEF</td> <td>R POSTS</td> <td>EASON</td> <td>TOTAL</td> <td></td> <td></td> <td></td> <td></td> <td></td>				_			CAREEF	R POSTS	EASON	TOTAL					
2010 Pittsburgh 3 0 2 2 50 25.0 37 0 0 0 0.0 0				ĸ	ECEIVI	NG					R	USHING	1		
2010 Pittsburgh 3 0 2 2 50 25.0 37 0 0 0 0.0 0	Year Team	GP	GS	Tar	Rec	Yds	Avg	Lg		TD	No	Yds	Avg	Lg	TD
Steelers Totals 11 4 42 27 365 13.5 34 1 3 19 6.3 11 0 PUNT RETURNS KICKOFF RETURNS Year Team No FC Yds Avg Lg TD No Yds Avg Lg TD 2010 Pittsburgh 3 1 16 5.3 10 0	2010 Pittsburgh			2		50	25.0	37			0		-	Ō	0
PUNT RETURNS KICKOFF RETURNS Year Team No FC Yds Avg Lg TD No Yds Avg Lg TD 2010 Pittsburgh 3 1 16 5.3 10 0 <td></td>															
Year Team No FC Yds Avg Lg TD No Yds Avg Lg TD 2010 Pittsburgh 3 1 16 5.3 10 0	Steelers Totals	11	4	42	27	365	13.5	34		1	3	19	6.3	11	0
Year Team No FC Yds Avg Lg TD No Yds Avg Lg TD 2010 Pittsburgh 3 1 16 5.3 10 0				PUNT	RETUR	NS				к	ICKOFF	RETUR	NS		
NFL Totals 26 6 288 11.1 66t 1 10 183 18.3 32 0 Steelers Totals 26 6 288 11.1 66t 1 10 183 18.3 32 0 PASSING Yds/ Yds/ Yds Date Team GP GS Att Cmp Pct Yds Att TD Int Lg Sk Lst Rtg 2010 Pittsburgh 1 0 121.5 5			FC	Yds	Avg		TD	No			-	TD			
Steelers Totals 26 6 288 11.1 66t 1 10 183 18.3 32 PASSING Yds/ Yds/ Yds/ Date Team GP GS Att Cmp Pct Yds Att TD Int Lg Sk Lst Rtg 2010 Pittsburgh 1 0 121.5 Steelers Totals 9 0 3 1 33.3 43 14.3 1 0 43t 0 0 121.5		-		-		-		-	÷		-				
PASSING Yds/ Yds/ Yds Date Team GP GS Att Cmp Pct Yds Att TD Int Lg Sk Lst Rtg 2010 Pittsburgh 1 0 121.5 Steelers Totals 9 0 3 1 33.3 43 14.3 1 0 43t 0 0 121.5												0			
Date Team GP GS Att Cmp Pct Yds Att TD Int Lg Sk Lst Rtg 2010 Pittsburgh 1 0 121.5 Steelers Totals 9 0 3 1 33.3 43 14.3 1 0 43t 0 0 121.5	Steelers Totals	20	0	200	11.1	001	1	10	103	10.5	32				
Date Team GP GS Att Cmp Pct Yds Att TD Int Lg Sk Lst Rtg 2010 Pittsburgh 1 0 121.5 Steelers Totals 9 0 3 1 33.3 43 14.3 1 0 43t 0 0 121.5							PAS	SING							
2010 Pittsburgh 1 0 0 0.0 121.5 Steelers Totals 9 0 3 1 33.3 43 14.3 1 0 43t 0 0 121.5													Yds		
NFL Totals 10 0 3 1 33.3 43 14.3 1 0 43t 0 0 121.5 Steelers Totals 9 0 3 1 33.3 43 14.3 1 0 43t 0 0 121.5								Att					Lst		
Steelers Totals 9 0 3 1 33.3 43 14.3 1 0 43t 0 0 121.5															
33 ISAAC REDMAN	OLECICI S I ULDIS	9	U	J	I	55.5	40	14.3	I	U	431	U	U	121.J	
	33 ISAAC REDMAN														

RB 6-0 230 1 BOWIE STATE

9/12 vs. Atlanta: Played in his first career NFL game...had six rushes for 19 yards with a long of six yards...9/19 at Tennessee: Played in his second career game...had four rushes for eight yards...had one catch for three yards...9/26 at Tampa Bay: Played in his third career game...had five rushes for 31 yards...had one reception for nine yards...10/3 vs. Baltimore: Played in his fourth career game...caught one pass for six yards...10/17 vs. Cleveland: Played in his fifth career game...had six rushes for 31 yards (5.2 avg.)...saw action on special teams...10/24 at Miami: Played in his sixth career game...had three rushes for nine yards...saw action on special teams...10/31 at New Orleans: Played in his seventh career game...had three rushes for





19 yards...also saw action on special teams...returned his first career kickoff for 20 yards...**11/8 at Cincinnati:** Played in his eighth consecutive game at running back and on special teams...had two rushes for two yards...**11/14 vs. New England:** Played in his ninth career game, seeing action at running back and on special teams...had one kick return for 20 yards...**11/21 vs. Oakland:** Saw action as a kick returner and at running back for the 10th game this season...had 27 yards rushing on five carries...scored his first touchdown of his career, a 16-yard pass from Roethlisberger late in the fourth quarter...had two kickoff returns for 41 yards...**11/28 at Buffalo:** Played in his 11th career game at RB and on special teams...had five rushes for 25 yards...**12/5 at Baltimore:** Played in the 12th game of his career at RB and on special teams...caught the game-winning nine-yard touchdown from Roethlisberger with less than three minutes remaining in the fourth quarter...finished with two catches for 23 yards...had one rushes for 10 yards...**12/12 vs. Cincinnati:** Played in his 13th consecutive game at RB and on special teams...had one rush for four yards...had one reception for six yards...**12/19 vs. N.Y. Jets:** Saw action on special teams and at RB for the 14th game this season...had one rush for seven yards...had one special teams tackle...**12/23 vs. Carolina:** Saw action at RB and on special teams for the 15th game this season...had a career-high 43 yards rushing on four carries, including a career-long run of 23 yards...had one rush for four yards...**AFC Divisional Game 1/15 vs. Baltimore:** Saw action on special teams and at RB for the 16th game this season...had three carries for 12 yards...had one rush for four yards...**AFC Championship Game 1/15 vs. Baltimore:** Saw action at RB and on special teams in his second career postseason contest...had four rushes for 27 yards...**Super Bowl XLV 2/6 vs. Green Bay:** Saw action at RB and on special teams in the third game of his postseason career...had

REDMAN'S GAME-BY-GAME STATISTICS

				RI	JSHING				• · · · · • • • • • •	R	ECEIVIN	G		
Date	Opponent	GP	GS	Att	Yds	Avg	Lg	TD	Tar	No	Yds	Avg	Lg	TD
9/12	ATLANTA	1	0	6	19	3.2	6	0	0	0	0	0.0	Ō	0
9/19	at Tennessee	1	0	4	8	2.0	6	0	1	1	3	3.0	3	0
9/26	at Tampa Bay	1	0	5	31	6.2	16	0	1	1	9	9.0	9	0
10/3	BALTIMORE	1	0	0	0	0.0	0	0	1	1	6	6.0	6	0
10/17	CLEVELAND	1	0	6	31	5.2	13	0	0	0	0	0.0	0	0
10/24	at Miami	1	0	3	9	3.0	6	0	0	0	0	0.0	0	0
10/31	at New Orleans	1	0	3	19	6.3	15	0	0	0	0	0.0	0	0
11/8	at Cincinnati	1	0	2	2	1.0	1	0	0	0	0	0.0	0	0
11/14	NEW ENGLAND	1	0	0	0	0.0	0	0	0	0	0	0.0	0	0
11/21	OAKLAND	1	0	5	27	5.4	17	0	1	1	16	16.0	16t	1
11/28	at Buffalo	1	0	5	25	5.0	9	0	0	0	0	0.0	0	0
12/5	at Baltimore	1	0	4	10	2.5	12	0	2	2	23	11.5	14	1
12/12	CINCINNATI	1	0	1	4	4.0	4	0	1	1	6	6.0	6	0
12/19	N.Y. JETS	1	0	1	7	7.0	7	0	0	0	0	0.0	0	0
12/23	CAROLINA	1	0	4	43	8.6	23	0	1	1	2	2.0	2	0
1/2	at Cleveland	1	0	3	12	4.0	5	0	2	1	7	7.0	7	0
SEASO	N TOTALS	16	0	52	247	4.8	23	0	10	9	72	8.0	16t	2
POSTS	FASON													
1/15	BALTIMORE	1	0	1	4	4.0	4	0	0	0	0	0.0	0	0
1/23	N.Y. JETS	1	Ō	4	27	6.8	13	Ō	0	0	Ō	0.0	0	Ō
2/6	vs. Green Bay	1	Ō	2	19	9.5	16	Ō	Ō	Ō	Ō	0.0	Ō	Ō
POSTS	EASON TOTALS	3	0	7	50	7.1	16	0	0	0	0	0.0	0	0
									L.		חרדוח			
Dete	0	Na	FC		JNT RET		TD			ICKOFF Yds			TD	
Date 9/12	Opponent ATLANTA	No 0	гс 0	Yds 0	Avg	Lg	0		No	ras 0	Avg	Lg	TD 0	
		-	-	-	0.0 0.0	0	0		0	-	0.0	0		
9/19 9/26	at Tennessee	0 0	0 0	0 0	0.0	0 0	0		0 0	0 0	0.0 0.0	0 0	0 0	
9/20 10/3	at Tampa Bay BALTIMORE	0	0	0	0.0	0	0		0	0	0.0	0	0	
10/3	CLEVELAND	0	0	0	0.0	0	0		0	0	0.0	0	0	
10/17	at Miami	0	0	0	0.0	0	0		0	0	0.0	0	0	
10/24	at New Orleans	0	0	0	0.0	0	0		1	20	20.0	20	0	
11/8	at Cincinnati	0	0	0	0.0	0	0		0	20	0.0	20	0	
11/14	NEW ENGLAND	0	0	0	0.0	0	0		1	20	20.0	20	0	
11/21	OAKLAND	0	0	0	0.0	0	0		2	41	20.0	20	0	
11/28	at Buffalo	0	0	0	0.0	0	0		0	0	0.0	0	0	
12/5	at Baltimore	0	0	0	0.0	0	0		0	0	0.0	0	0	
12/3	CINCINNATI	0	0	0	0.0	0	0		0	0	0.0	0	0	
12/12	N.Y. JETS	0	0	0	0.0	0	0		0	0	0.0	0	0	
12/19	CAROLINA	0	0	0	0.0	0	0		0	0	0.0	0	0	
1/2	at Cleveland	0	0	0	0.0	0	0		0	0	0.0	0	0	
	N TOTALS	0	0	Ő	0.0	0	0		4	81	20.3	21	0	
02/100		v	•	v	0.0	v	v		7		20.0	÷.	v	



POSTS	SEASON													
1/15	BALTIMORE	0	0	0	0.0	0	0		0	0	0.0	0	0	
1/23	N.Y. JETS	0	0	0	0.0	0	0		0	0	0.0	0	0	
2/6	vs. Green Bay	0	0	0	0.0	0	0		1	12	12.0	12	0	
POSTS	SEASON TOTALS	0	0	0	0.0	0	0		1	12	12.0	12	0	
					R	EDMAN'	S CARE	ER TOTALS						
				RI	JSHING					R	ECEIVIN	G		
Year	Team	GP	GS	Att	Yds	Avg	Lg	TD	Tar	No	Yds	Avg	Lg	TD
2010	Pittsburgh	16	0	52	247	4.8	23	0	10	9	72	8.0	16t	<u>2</u>
NFL To	otals	16	0	52	247	4.8	23	0	10	9	72	8.0	16t	2
				Pl	JNT RE	TURNS			KI	CKOFF	RETUR	NS		
Year	Opponent	No	FC	Yds	Avg	Lg	TD		No	Yds	Avg	Lg	TD	
2010	Pittsburgh	0	0	0	0.0	Õ	0		4	81	20.3	21	0	
NFL To	otals	0	0	0	0.0	0	0		4	81	20.3	21	0	
Career	Special Teams Tack	t les (1): 1 in	n '10.											
Career	Special Teams Tack	t les (1): 1 ir	n '10.			REDMA		REER TOTA	LS					
Career	· Special Teams Tack	: les (1): 1 ir	n '10.				AN'S CA POSTS		LS					
Career	Special Teams Tack	: les (1): 1 ir	n '10.	RI	JSHING				LS	RI	ECEIVIN	G		
Career Year	Special Teams Tack	les (1): 1 ir GP	n '10. GS	RI	JSHING Yds				LS Tar	RI No	ECEIVIN Yds	lG Avg	Lg	TD
Year 2010	Team Pittsburgh	GP 3	GS 0	Att 7	Yds 50	Avg 7.1	POSTS	EASON TD 0	Tar 0	No 0		Avg 0.0	Lg 0	
Year	Team Pittsburgh	GP	GS	Att	Yds	Avg	POSTS	EASON TD	Tar	No	Yds	Avg		TD 0 0
Year 2010	Team Pittsburgh	GP 3	GS 0	Att 7	Yds 50	Avg 7.1 7.1	POSTS Lg 16 16	EASON TD 0	Tar 0 0	No 0	Yds 0	Avg 0.0	0	
Year 2010	Team Pittsburgh	GP 3	GS 0	Att 7	Yds 50	Avg 7.1 7.1	POSTS Lg 16 16	EASON TD 0 0 REER TOTA	Tar 0 0	No 0	Yds 0	Avg 0.0	0	
Year 2010	Team Pittsburgh	GP 3	GS 0	Att 7 7	Yds 50	Avg 7.1 7.1 REDMA	POSTS Lg 16 16 AN'S CA	EASON TD 0 0 REER TOTA	Tar 0 0 LS	No 0 0	Yds 0	Avg 0.0 0.0	0	
Year 2010 NFL To Year	Team Pittsburgh otals Opponent	GP 3 3	GS 0 0 FC	Att 7 7 Pl Yds	Yds 50 50 JNT RET Avg	Avg 7.1 7.1 REDMA FURNS Lg	POSTS Lg 16 16 N'S CA POSTS TD	EASON TD 0 0 REER TOTA	Tar 0 0 LS	No 0 0 CKOFF Yds	Yds 0 0 RETUR Avg	Avg 0.0 0.0 NS Lg	0 0 TD	
Year 2010 NFL To	Team Pittsburgh otals Opponent Pittsburgh	GP 3 3	GS 0 0	Att 7 7 Pl	Yds 50 50	Avg 7.1 7.1 REDMA	POSTS Lg 16 16 N'S CA POSTS	EASON TD 0 0 REER TOTA	Tar 0 0 LS	No 0 0 CKOFF	Yds 0 0 RETUR	Avg 0.0 0.0	0 0	

7 BEN ROETHLISBERGER QB 6-5 241 7 MIAMI (OH)

9/12 vs. Atlanta: Did not play due to suspension ... 9/19 at Tennessee: Did not play due to suspension ... 9/26 at Tampa Bay: Did not play due to suspension...10/3 vs. Baltimore: Did not play due to suspension...10/17 vs. Cleveland: Made his first start of the season after serving his four game suspension...started his 87th career game...finished 16-of-27 for 257 yards with three touchdowns and one interception...now has 130 career touchdown passes...tossed his first touchdown of the season, a 29-yarder to WR Mike Wallace in the second guarter...hit WR Hines Ward for an eight-yard touchdown in the third quarter...tossed a 14-yard touchdown strike to TE Heath Miller with less than two minutes remaining in the game in the fourth quarter...marked his 38th career 100-plus passer rating in the regular season...marked his 15th career regular-season game with at least three touchdown passes...had one rush for five yards...10/24 at Miami: Started his 88th career game ...finished 19-of-27 for 302 yards with two touchdowns and zero interceptions...tosses a 21-yard touchdown pass to Ward in the second quarter...connected with Wallace on a season-long 53-yard touchdown in the second quarter...marked his 13th career game with at least 300 yards passing, extending his team record...marked his 21st career fourth-quarter/overtime come-from-behind victory...his 132.0 passer rating was the 38th time in his career that he has posted a passer rating of 100-plus, also extending his team record...10/31 at New Orleans: Made his 89th career start at guarterback...finished 17-of-28 for 195 yards passing with one interception (66.8 passer rating)...surpassed 20,000 career passing yards...11/8 at Cincinnati: Started his 90th career game at quarterback...finished 17-of-27 for 163 yards with one touchdown and one interception...had five rushes for 13 yards, including a long of 12 yards...tossed an eight-yard touchdown pass to Ward late in the first half to give Pittsburgh a 17-7 lead...11/14 vs. New England: Made his 91st career start at guarterback...finished 30-of-49 for 387 yards with three touchdowns and one interception...tossed a six-yard touchdown pass to WR Emmanuel Sanders in the fourth quarter...threw two touchdowns to Wallace in the fourth quarter, a 15-yarder and a 33-yarder...had his 14th career 300-yard passing game, including his second this season...marked his 15th career regular-season game with at least three touchdown passes...had one rush for 12 yards...11/21 vs. Oakland: Made his 92nd career start at quarterback...finished 18-of-29 for 275 yards with three touchdowns and no interceptions...scored on a 16-yard touchdown run in the second quarter, his first rushing touchdown of the season and 11th of his career in the regular season...had a career-long 31-yard run in the fourth guarter...finished the game with a career-high 55 yards rushing, breaking his previous high of 49 yards rushing on 11/11/07 vs. Cleveland...tossed a 22-yard touchdown to Sanders in the second quarter...added a 53-yard touchdown pass to Wallace on the first play of the fourth quarter...found RB Isaac Redman for a 16-yard touchdown with less than two minutes remaining in the game ... marked his 16th career regular-season game with at least three touchdowns ... marked his 39th career game that he has posted a passer rating on at least 100.0...11/28 at Buffalo: Made his 93rd career start at QB...finished 20-of-33 for 246 yards passing with no touchdowns or interceptions...had an 18-yard run in the fourth guarter on a third-and-16 play...posted his second fourth guarter/overtime gamewinning drive on the year and 22nd of his career...had one punt for 35 yards...12/5 at Baltimore: Made his 94th career start at QB...finished 22-of-38 for





253 yards, one touchdown and one interception...tossed a nine-yard touchdown pass to Redman with less than three minutes remaining in the game...marked his third fourth quarter/overtime game-winning drive of the year (23rd of his career)...12/12 vs. Cincinnati: Made his 95th career start at QB...finished 21-of-33 for 258 yards with no touchdowns or interceptions...rushed three times for 23 yards, including a long of 13 yards...12/19 vs. N.Y. Jets: Made his 96th career start at QB...finished 23-of-44 for 264 yards with one touchdown and no interceptions...tossed a nine-yard touchdown pass to TE Matt Spaeth midway through the second quarter...had two rushes for 25 yards, including a 22-yarder...12/23 vs. Carolina: Made his 97th career start at QB...finished 22-of-32 for 320 yards with one touchdown and no interceptions...tossed a 43-yard touchdown to Wallace in the second quarter, marking the seventh time in team history the tandem has combined for a touchdown of at least 40 yards, tying the team record held by Bubby Brister and Louis Lipps...finished the first half with 259 yards passing, which are the most yards passing in the first half of his career, surpassing his previous first-half best of 239 yards (Oct. 18, 2009 vs. Cleveland and Oct. 5, 2008 at Jacksonville)...posted his 15th career game passing for at least 300 yards and third of the season...scored a one-yard rushing touchdown with five minutes remaining in the first half, his second rushing touchdown of the season...1/2 at Cleveland: Named AFC Offensive Player of the Week for this Week 17 performance...made his 98th career start at QB...finished 15-of-22 for 280 yards with two touchdowns and no interceptions for a season-high 141.3 passer rating...has thrown a personal-best 158 consecutive passes without an interception, the long streak for the Steelers since QB Kordell Stewart had a streak of 159 consecutive passes without an interception in 2001...tossed a 56-yard touchdown pass to Wallace on the Steelers' first offensive play of the game, marking the eighth time the duo has posted a touchdown of at least 40 yards (most in team history)...hit Miller for a four-yard touchdown late in the first half...surpassed 3,000 yards passing for the fifth consecutive season, extending his team record...rushed four times for 24 yards, including a long of 10 yards...AFC Divisional Game 1/15 vs. Baltimore: Started his 11th career postseason game at quarterback...finished 19-of-32 for 226 yards with two touchdowns and no interceptions...tossed a nine-yard touchdown pass to Miller in the third quarter...added an eight-yard touchdown pass to Ward later in the third quarter...marked his sixth career multi-touchdown game of his postseason career...added six rushes for 11 yards...AFC Championship Game 1/23 vs. N.Y. Jets: Made his 12th career postseason start at QB...finished 10-of-19 for 133 yards with no touchdowns and two interceptions...improved to 10-2 all-time in the postseason...became the eighth guarterback to start four Conference Championship games in his first seven seasons...tallied a two-yard rushing touchdown in the second guarter, his third career rushing touchdown...finished with 11 rushes for 21 yards, the 11 rushes are a career postseason high...team improved to 3-0 when he had a rushing touchdown in the postseason... Super Bowl XLV 2/6 vs. Green Bay: Made his 13th career postseason start at QB...finished 25-of-40 for 263 yards and two touchdowns...threw an eight-yard touchdown pass to Ward prior to halftime...threw a 25-yard touchdown to Wallace in the fourth quarter...added 31 yards rushing on four carries.

ROETHLISBERGER'S GAME-BY-GAME STATISTICS

								Yds/					Yds	
Date	Opponent	GP	GS	Att	Cmp	Pct	Yds	Att	TD	Int	Lg	Sk	Lst	Rtg
9/12	ATLANTA					SI	JSPEND	ED						
9/19	at Tennessee					-	JSPEND							
9/26	at Tampa Bay						JSPEND							
10/3	BALTIMORE					SI	JSPEND	ED						
10/17	CLEVELAND	1	1	27	16	59.3	257	9.5	3	1	50	0	0	112.7
10/24	at Miami	1	1	27	19	70.3	302	11.1	2	0	53t	3	12	132.0
10/31	at New Orleans	1	1	28	17	60.7	195	7.0	0	1	25	3	24	66.8
11/8	at Cincinnati	1	1	27	17	63.0	163	6.0	1	1	35	1	9	76.6
11/14	NEW ENGLAND	1	1	49	30	61.2	387	7.9	3	1	33t	5	38	97.9
11/21	OAKLAND	1	1	29	18	62.1	275	9.5	3	0	52t	2	6	127.8
11/28	at Buffalo	1	1	33	20	60.6	246	7.5	0	0	26	5	26	83.6
12/5	at Baltimore	1	1	38	22	57.9	253	6.7	1	1	28	3	19	75.9
12/12	CINCINNATI	1	1	33	21	63.3	258	7.8	0	0	33	4	27	87.7
12/19	N.Y. JETS	1	1	44	23	52.2	264	6.0	1	0	29	3	32	78.2
12/23	CAROLINA	1	1	32	22	69.0	320	10.0	1	0	43t	3	27	111.5
1/2	at Cleveland	1	1	22	15	68.2	280	12.7	2	0	56t	0	0	141.3
SEASO	N TOTALS	12	12	389	240	61.7	3200	8.2	17	5	56t	32	220	97.0
POSTS														
1/15	BALTIMORE	1	1	32	19	59.4	226	7.1	2	0	58	6	34	101.8
1/23	N.Y. JETS	1	1	19	10	52.6	133	7.0	0	2	24	2	12	35.5
2/6	vs. Green Bay	1	1	40	25	62.5	263	6.6	2	2	37	1	2	77.4
POSTS	EASON TOTALS	3	3	91	54	59.3	622	6.8	4	4	58	9	48	76.4

ROETHLISBERGER'S CAREER TOTALS

								Yds/					Yds	
Year	Team	GP	GS	Att	Cmp	Pct	Yds	Att	TD	Int	Lg	Sk	Lst	Rtg
2010	Pittsburgh	12	12	389	240	61.7	3200	8.2	17	5	56t	32	220	97.0
NFL To	otals	99	98	2800	1766	63.1	22502	8.0	144	86	85t	274	1821	92.5

Career Record as a Starter: 69-29 (.704): 13-0 (1.000) in 2004, 9-3 (.750) in '05, 7-8 (.467) in '06, 10-5 (.667) in '07, 12-4 (.750) in '08, 9-6 (.600) in '09, 9-3 (.750) in '10.





ROETHLISBERGER'S CAREER RUSHING TOTALS

Year	Team	Att	Yds	Avg	Lg	TD	
2010	Pittsburgh	34	176	5.2	31	2	
NFL Tot	als	262	874	3.3	31	14	

Additional Statistics: Caught one pass for -7 yards at Cleveland on September 14, 2008.

ROETHLISBERGER'S CAREER TOTALS

		POSTSEASON												
								Yds/					Yds	
Year	Team	GP	GS	Att	Cmp	Pct	Yds	Att	TD	Int	Lg	Sk	Lst	Rtg
2010	Pittsburgh	3	3	91	54	59.3	622	6.8	4	4	58	9	48	76.4
NFL To	tals	13	13	369	226	61.2	2861	7.8	19	16	65	31	192	84.5

Career Record as a Starter 10-3 (.769): 1-1 (.500) in 2004, 4-0 (1.000) in '05, 0-1 (.000) in '07, 3-0 (1.000) in '08 and 2-1 (.667) in '10.

				R	DETHLIS	SBERG	ER'S CAREER RUSHING TOTALS
Year	Team	Att	Yds	Avg	Lg	TD	
2010	Pittsburgh	21	63	3.0	12	1	
NFL To	otals	58	188	3.2	20	3	

88 EMMANUEL SANDERS

WR 5-11 180 R SMU

9/12 vs. Atlanta: Made his NFL debut...saw action at wide receiver and on special teams...did not have a catch...had two special teams tackles...had one kick return for 23 yards...9/19 at Tennessee: Was inactive due to a leg injury...9/26 at Tampa Bay: Was inactive for the second consecutive game ... 10/3 vs. Baltimore: Was inactive for the third consecutive game ... 10/17 vs. Cleveland: Played in his second career game ... finished with two receptions for 37 yards...caught his first career pass, a 22-yarder from QB Ben Roethlisberger in the second quarter...had two kickoff returns for 38 yards, including a long of 21 yards...had one special teams tackle...10/24 at Miami: Named AFC Special Teams player of the week for his Week 7 performance...played in his third career game...averaged 28.8 yards per kickoff return, including a long of 48 yards in the fourth quarter that set up K Jeff Reed's game-winning field goal...had a 37-yard kickoff return in the second quarter that set up a 53-yard touchdown from Roethlisberger to Wallace...had one reception for 18 yards...had one special teams tackle...10/31 at New Orleans: Played in his fourth career game...finished with three kickoff returns for 98 yards (32.7 avg.), including a long of 41 yards...posted a 38-yard punt return late in the first guarter, his first career punt return...had one reception for 21 yards...had one special teams tackle...11/8 at Cincinnati: Played in his fifth career game...had four kickoff returns for 88 yards, including a long of 30 yards...had two special teams tackles...forced his first career fumble on the opening kickoff...11/14 vs. New England: Played in his sixth career game at wide receiver and on special teams...finished with five catches for 41 yards...caught his first career touchdown pass, a six-yarder from Roethlisberger early in the fourth quarter...added six kickoff returns for 156 yards, with a long of 34 yards...had two punt returns for 22 yards...11/21 vs. Oakland: Played in his seventh game of the season, seeing action at WR and on special teams...had two receptions for 35 yards and one touchdown...hauled in a 22-yard touchdown pass from Roethlisberger in the second quarter, marking his second straight game with a touchdown reception...had one special teams tackle...11/28 at Buffalo: Played in his eighth career game at WR and on special teams...had two catches for 27 yards...had four kickoff returns for 81 yards...had one special teams tackle...12/5 at Baltimore: Saw action at WR and on special teams for the ninth game this season...had a 28-yard reception down to the Ravens' two-yard line on the last play of the third guarter ... finished with three catches for 49 yards ... had one special teams tackle...12/12 vs. Cincinnati: Saw action at WR and on special teams for the 10th game this season...12/19 vs. N.Y. Jets: Saw action on special teams and at WR for the 11th game this season...finished with career highs of seven catches for 78 yards, including a long of 29 yards...had one special teams tackle...12/23 vs. Carolina: Saw action at WR and on special teams for the 12th game this season...finished with four catches for 54 yards...caught a career-long 35-yard pass from Roethlisberger in the second quarter...had one special teams tackle...1/2 at Cleveland: Saw action at WR and on special teams for the 13th game this season...started his first career game...had one catch for 16 yards...AFC Divisional Game 1/15 vs. Baltimore: Saw action on special teams and at WR in his first career postseason contest...had four receptions for 54 yards, including a long of 17 yards...added three special teams tackles...AFC Championship Game 1/23 vs. N.Y. Jets: Played in his second career postseason contest...finished with one catch for 20 yards...added two special teams tackles...Super Bowl XLV 2/6 vs. Green Bay: Saw action on special teams and at WR for his third career postseason game...finished with two catches for 17 yards...left the game in the second quarter with a foot injury and did not return.

SANDERS' GAME-BY-GAME STATISTICS

				R	ECEIVIN		RUSHING							
Date	Opponent	GP	GS	Tar	Rec	Yds	Avg	Lg	TD	No	Yds	Avg	Lg	TD
9/12	ATLANTA	1	0	0	0	0	0.0	Ō	0	0	0	0.0	Õ	0
9/19	at Tennessee					IN	ACTIVE							
9/26	at Tampa Bay					IN	ACTIVE							
10/3	BALTIMORE					IN	ACTIVE							
10/17	CLEVELAND	1	0	2	2	37	18.5	22	0	0	0	0.0	0	0
10/24	at Miami	1	0	1	1	18	18.0	18	0	0	0	0.0	0	0
10/31	at New Orleans	1	0	2	1	21	21.0	21	0	0	0	0.0	0	0
11/8	at Cincinnati	1	0	0	0	0	0.0	0	0	0	0	0.0	0	0





11/14 11/21 11/28 12/5 12/12 12/19 12/23 1/2 SEASO	NEW ENGLAND OAKLAND at Buffalo at Baltimore CINCINNATI N.Y. JETS CAROLINA at Cleveland N TOTALS	1 1 1 1 1 1 1 1 3	0 0 0 0 0 0 1 1	9 5 6 1 13 5 2 50	5 2 3 0 7 4 1 28	41 35 27 49 0 78 54 16 376	8.2 17.5 13.5 16.3 0.0 11.1 13.5 16.0 13.4	11 22t 16 28 0 29 35 16 35	1 0 0 0 0 0 0 0 2		0 0 0 0 0 0 0 0 0	0 0 0 0 0 0 0 0 0	0.0 0.0 0.0 0.0 0.0 0.0 0.0 0.0 0.0	0 0 0 0 0 0 0 0 0 0	0 0 0 0 0 0 0 0 0
POSTS	EASON														
1/15	BALTIMORE	1	0	7	4	54	13.5	17	0		0	0	0.0	0	0
1/23 2/6	N.Y. JETS vs. Green Bay	1 1	0 0	3 3	1 2	20 17	20.0 8.5	20 13	0 0		0 0	0 0	0.0 0.0	0 0	0 0
	EASON TOTALS	3	0	13	7	91	13.0	20	0		0	0	0.0	0	0
Data	0	Na	50	-	T RETUR	-	тр		KICK		RETURN			TD	
Date 9/12	Opponent ATLANTA	No 0	FC 0	Yds 0	Avg 0.0	Lg 0	TD 0			No 1	Yds 23	Avg 23.0	Lg 23	TD 0	
9/19	at Tennessee	U	0	0	0.0	•	ACTIVE				25	20.0	25	0	
9/26	at Tampa Bay						ACTIVE								
10/3	BALTIMORE						ACTIVE								
10/17	CLEVELAND	0	0	0	0.0	0	0			2	38	19.0	21	0	
10/24	at Miami	0	0	0	0.0	0	0			5	144	28.8	48	0	
10/31 11/8	at New Orleans at Cincinnati	1 1	0 0	38 0	38.0 0.0	38 0	0 0			3 4	98 88	32.7 22.0	41 30	0 0	
11/0	NEW ENGLAND	2	0	22	0.0 11.0	12	0			4 6	00 156	22.0	30 34	0	
11/21	OAKLAND	0	0	0	0.0	0	0			0	0	0.0	0	0	
11/28	at Buffalo	0 0	Ő	õ	0.0	Ő	Ő			4	81	20.3	25	Ő	
12/5	at Baltimore	Ő	Õ	Ő	0.0	Ő	Õ			0	0	0.0	0	Õ	
12/12	CINCINNATI	0	0	0	0.0	0	0			0	0	0.0	0	0	
12/19	N.Y. JETS	0	0	0	0.0	0	0			0	0	0.0	0	0	
12/23	CAROLINA	0	0	0	0.0	0	0			0	0	0.0	0	0	
1/2	at Cleveland	0	0	0	0.0	0	0			0	0	0.0	0	0	
SEASO	N TOTALS	4	1	60	15.0	38	0			25	628	25.1	48	0	
POSTS															
1/15	BALTIMORE	0	0	0	0.0	0	0			0	0	0.0	0	0	
1/23	N.Y. JETS	0	0	0	0.0	0	0			0	0	0.0	0	0	
2/6	vs. Green Bay	0	0	0	0.0	0	0			0	0	0.0	0	0	
POSIS	EASON TOTALS	0	0	0	0.0	0	0			0	0	0.0	0	0	
						SAND	ERS' CA	REER TO	DTALS						

	SANDERS CAREER TOTALS														
				R	ECEIVIN	IG					R	USHING			
Year	Team	GP	GS	Tar	Rec	Yds	Avg	Lg	TD		No	Yds	Avg	Lg	TD
2010	Pittsburgh	13	0	50	28	376	13.4	35	2		0	0	0.0	0	0
NFL To	tals	13	0	50	28	376	13.4	35	2		0	0	0.0	0	0
		P	UNT RE	TURNS	;						KI	KICKOFF RETURNS			
Date	Team	No	FC	Yds	Avg	Lg	TD			No	Yds	Avg	Lg	TD	
2010	Pittsburgh	4	1	60	15.Ū	38	0			25	628	25.1	48	0	
NFL To	tals	4	1	60	15.0	38	0			25	628	25.1	48	0	

Career Special Teams Tackles (12): 12 in '10.

			SANDERS' CAREER TOTALS POSTSEASON												
				R	ECEIVIN	IG			RI	JSHING					
Year	Team	GP	GS	Tar	Rec	Yds	Avg	Lg	TD	No	Yds	Avg	Lg	TD	
2010	Pittsburgh	3	0	13	7	91	13.0	20	0	0	0	0.0	Õ	0	
NFL To	otals	3	0	13	7	91	13.0	20	0	0	0	0.0	0	0	

Career Postseason Special Teams Tackles (5): 5 in '10.





61 CHRIS SCOTT

OT 6-4 319 R TENNESSEE

9/12 vs. Atlanta: PUP List...10/17 vs. Cleveland: PUP List...10/26 at Tampa Bay: PUP List...10/3 vs. Baltimore: PUP List...10/17 vs. Cleveland: PUP List...10/24 at Miami: PUP List...10/31 at New Orleans: PUP List...11/8 at Cincinnati: PUP List...11/14 vs. New England: Was inactive...11/21 vs. Oakland: Was inactive....11/28 at Buffalo: Was inactive....12/5 at Baltimore: Was inactive....12/12 vs. Cincinnati: Was inactive....12/19 vs. N.Y. Jets: Was inactive....1/2 at Cleveland: Was inactive....AFC Divisional Game 1/15 vs. Baltimore: Was inactive...AFC Championship Game 1/23 vs. N.Y. Jets: Was inactive....Super Bowl XLV 2/6 vs. Green Bay: Was inactive...

72 JONATHAN SCOTT OT 6-6 318 4 TEXAS

9/12 vs. Atlanta: Made his Steelers' debut...saw action at left tackle...helped block for Steelers' rushers to gain 143 yards on the ground...replaced injured LT Max Starks who left the game in the 3rd quarter with an ankle injury...9/19 at Tennessee: Started his 15th career game on the offensive line (first 14 came with Detroit Lions and Buffalo Bills)...started at left tackle in place of the injured Max Starks...helped Steelers' rushers gain 106 yards on the ground...9/26 at Tampa Bay: Contributed on offense and on special teams...10/3 vs. Baltimore: Played in his fourth game of the season on the offensive line and on special teams...10/17 vs. Cleveland: Played in his fourth game of the season on the offensive line and on special teams...helped block for Steelers' rushers to gain 121 yards on the ground...helped block for RB Rashard Mendenhall to rush for 84 yards and one touchdown and for QB Ben Roethlisberger to thrown for 257 yards and three touchdowns...was part of an offensive line that did not allow a sack for the second time this season...10/24 at Miami: Played in his sixth consecutive game, seeing action on the offensive line and on special teams...came in at right tackle for injured RT Flozell Adams...helped block for Roethlisberger to throw for 302 yards and two touchdowns...10/31 at New Orleans: Saw action on special teams and on the offensive line, filling in for injured RT Flozell Adams...helped block for Steelers' rushers to gain 108 yards on the ground and for Roethlisberger to throw for 195 yards...11/8 at Cincinnati: Saw action on the offensive line and one special teams for the eighth consecutive game...helped block for Steelers' rushers to gain 121 yards on the ground and for Roethlisberger to throw for 163 yards...11/14 vs. New England: Made his second start of the season at left tackle in place of injured LT Max Starks...helped block for Roethlisberger to throw for a season-high 387 yards and three touchdowns and for the offense to gain 425 yards...11/21 vs. Oakland: Made his third start of the season at LT...helped block for Steelers' rushers to gain 162 yards on the ground, for Roethlisberger to throw for 275 yards and three touchdowns and for the Steelers' offense to gain 431 yards of total offense...11/28 at Buffalo: Made his fourth start of the season at left tackle...helped block for Mendenhall to gain a season-high 151 yards rushing...helped block for Steelers' rushers to gain a season-high 206 yards rushing and for Roethlisberger to throw for 246 yards...helped block for a Steelers' offense that had 426 total yards...12/5 at Baltimore: Made his fifth start of the season at left tackle...helped block for a Steelers' offense that gained 288 total yards and for Roethlisberger to throw for 253 yards and one touchdown...12/12 vs. Cincinnati: Made his sixth start of the season at LT...helped block for a Steelers' offense to gain 354 total yards and for Roethlisberger to throw for 258 yards...12/19 vs. N.Y. Jets: Made his seventh start of the season at LT...helped block for Steelers' rushers to gain 147 yards on the ground and for Roethlisberger to throw for 264 yards and one touchdown...12/23 vs. Carolina: Made his eighth start of the season at LT...helped block for the Steelers' offense to gain 408 yards of total offense...helped block for Steelers' rushers to gain 115 yards on the ground and for Roethlisberger to throw for 320 yards and one touchdown...1/2 at Cleveland: Made his ninth start of the season at LT...helped block for the Steelers' offense to gain 418 total yards and for Roethlisberger to throw for 28yards and two touchdowns...AFC Divisional Game 1/15 vs. Baltimore: Made his first postseason start and played in his first postseason game at LT...helped block for the Steelers' offense to gain 263 total yards and for Roethlisberger to throw for 226 yards and two touchdowns...AFC Championship Game 1/23 vs. N.Y. Jets: Made his second consecutive postseason start at LT...helped block for the Steelers' offense to gain 287 total yards and for Mendenhall to rush for 121 yards and one touchdown...was part of an offensive line that didn't commit a penalty...Super Bowl XLV 2/6 vs. Green Bay: Made his third career postseason start at LT...helped block for the Steelers' offense to gain 387 total yards and for Roethlisberger to throw for 263 yards and two touchdowns.

9 DANIEL SEPULVEDA P 6-3 230 4 BAYLOR

9/12 vs. Atlanta: Punted in his 17th consecutive game...had three punts more than 50 yards with a long of 55 yards...averaged 50.8 yards punting with a 46.8 net average...**9/19 at Tennessee:** Punted in his 18th consecutive game...averaged 43.5 yards punting on eight punts...had a 30.6 net average...had three touchbacks...had two punts more than 50 yards with a long of 59 yards...**9/26 at Tampa Bay:** Punted in his 35th career game...had one punt for 62 yards, which is the longest punt of his career...**10/3 vs. Baltimore:** Punted in his 19th consecutive game...had five punts for 247 yards (49.4 avg.) with a long of 57 yards...posted a 45.6 net average...had two punts longer than 50 yards...had one punt inside the 20-yard line...**10/17 vs. Cleveland:** Punted in his 20th consecutive game...had six punts for 257 yards (42.8 avg.), with a long of 60 yards...had a net average of 39.5 yards...had four punts downed inside the 20-yard line...**10/31 at New Orleans:** Punted in his 39th career game...had four punts for 142 yards (48.0 avg.), including a long of 54 yards...had a net average of 43.8 yards...had two punts downed inside the 20-yard line...**10/31 at New Orleans:** Punted in his 39th career game...had four punts for 192 yards (48.0 avg.), including a long of 54 yards...had five punts for 203 yards (40.6 avg.), including a long of 48 yards, with a net average of 34.8 yards...had two punts downed inside the 20-yard line...**11/14 vs. New England:** Punted in his 40th career game...had five punts for 226 yards (45.2 avg.), with a net average or 38.8 yards...had a long punt of 53 yards...had two punts of more than 50 yards...had one special teams tackle...**11/21 vs. Oakland:** Punted in his 41st career game....had four punts downed inside the 20-yard line...**11/28 at Buffalo**: Punted in his 41st career game....had four punts for 171 yards (42.8 avg.), with a long of 55 yards...**12/5 at Baltimore:** Punted in the 42nd game of his career...had three



2010

NFL Totals

Pittsburgh

2010 Steelers Updated Bios



punts for 133 yards (44.3 avg.), with a long of 53 yards...left the game in the second quarter with an ACL injury...did not punt the rest of the game, but served as the holder...**12/12 vs. Cincinnati:** Was placed on the Reserve/Injured List on December 7, 2010 with a season-ending ACL injury.

SEPULVEDA'S GAME-BY-GAME STATISTICS

		Opp												
Date	Opponent	GP	No	Yds	Avg	Ret	Yds	Net	тв	In 20	Lg	Blk		
9/12	ATLANTA	1	5	254	50.8	2	20	46.8	0	0	55	0		
9/19	at Tennessee	1	8	348	43.5	3	43	30.6	3	Ō	59	Ō		
9/26	at Tampa Bay	1	1	62	62.0	0	0	62.0	0	1	62	0		
10/3	BALTIMORE	1	5	247	49.4	3	19	45.6	Ō	1	57	Ō		
10/17	CLEVELAND	1	6	257	42.8	1	0	39.5	1	4	60	0		
10/24	at Miami	1	3	142	47.3	2	27	38.3	0	1	51	Ō		
10/31	at New Orleans	1	4	192	48.0	1	17	43.8	0	2	54	0		
11/8	at Cincinnati	1	5	203	40.6	3	9	34.8	1	2	48	Ō		
11/14	NEW ENGLAND	1	5	226	45.2	1	12	38.8	1	0	53	0		
11/21	OAKLAND	1	7	315	45.0	4	17	39.7	1	4	54	0		
11/28	at Buffalo	1	4	171	42.8	2	-1	43.0	0	0	55	0		
12/5	at Baltimore	1	3	133	44.3	1	35	26.0	1	1	53	0		
12/12	CINCINNATI				RE	SERVE/	INJURED) LIST						
12/19	N.Y. JETS				RE	SERVE/	INJURED) LIST						
12/23	CAROLINA				RE	SERVE/	INJURED) LIST						
1/2	at Cleveland				RE	SERVE/	INJURED) LIST						
SEASC	ON TOTALS	12	56	2550	45.5	23	198	39.1	8	16	62	0		
POSTS	EASON													
1/15	BALTIMORE				RE	SERVE/	INJURED) LIST						
1/23	N.Y. JETS						INJURED							
2/6	vs. Green Bay				RE	SERVE/	INJURED	LIST						
	EASON TOTALS	0	0	0	0.0	0	0	0.0	0	0	0	0		
					S	SEPULV	EDA'S	CAREER	TOTA	LS				
						Орр								
Year	Team	G	No	Yds	Avg	Ret	Yds	Net	тв	In 20	Lg	Blk		

Career Special Teams Tackles (5): 0 in '07, 0 in '08, 3 in '09 and 2 in '10.

12

42

			SEPULVEDA'S CAREER TOTALS POSTSEASON													
Maaa	T	•	Ν.	N.I.	•	Opp	N.L.	N. (TD	1. 00						
Year	Team	G	No	Yds	Avg	Ret	Yds	Net	тв	ln 20	Lg	Blk				
2010	Pittsburgh	0	0	0	0.0	0	0	0.0	0	0	0	0				
NFL To	otals	0	0	0	0.0	0	0	0.0	0	0	0	0				

45.5

43.4

23

87

198

789

39.1

37.9

16

73

14

62

62

0

0

2550

8504

56

196

91 AARON SMITH DE 6-5 298 12 NORTHERN COLORADO

9/12 vs. Atlanta: Had two tackles and a QB pressure...was a part of a defense that held the Falcons to only 58 yards rushing...9/19 at Tennessee: Made his 144th career start at defensive end...had a team-high four QB pressures...had one assisted tackle...was part of a defense that limited the Titans to only 46 rushing yards and forced six Tennessee turnovers...9/26 at Tampa Bay: Made his 145th career start at defensive end...had two tackles...had two QB pressures...was part of a defense that limited the Buccaneers to only 75 yards rushing...10/3 vs. Baltimore: Made his 146th career start at defensive end...had four tackles and one QB pressure...was part of a defense that limited the Ravens to only 70 yards rushing and forced two turnovers...10/17 vs. Cleveland: Made his 147th career start at defensive end...had four tackles and two quarterback pressures...was part of a defense that forced three Cleveland turnovers, had five sacks and held the Browns to 70 rushing yards...10/24 at Miami: Made his 148th career start at defensive end...finished with three tackles and three quarterback pressures...was part of a defense that held the Dolphins to 64 yards rushing...left the game in the third quarter with an arm injury and did not return...10/31 at New Orleans: Was inactive due to an arm injury...11/8 at Cincinnati: Was inactive due to an arm injury...11/14 vs. New England: Was inactive due to an arm injury...11/21 vs. Cakland: Was inactive due to an arm injury...11/28 at Buffalo: Was inactive due to an arm injury...12/5 at Baltimore: Was inactive due to an arm injury...12/12 vs. Cincinnati: Was inactive due to an arm injury...12/19 vs. N.Y. Jets: Was inactive due to an arm injury....12/23 vs. Carolina: Was inactive due to an arm injury....1/2 at Cleveland: Was inactive due to an arm injury....AFC Divisional Game 1/15 vs. Baltimore: Was inactive due to an arm injury....AFC Championship Game 1/23 vs. N.Y. Jets: Was inactive due to an arm injury....Super Bowl XLV 2/6 vs. Green Bay: Was inactive due to an arm i





		SMITH'S GAME-BY-GAME STATISTICS												
Date	Opponent	GP	GS	Т	AT	тот	Sacks	Yds	Int/Yds	PD	FF	FR		
9/12	ATLANTA	1	1	1	1	2	0.0	0.0	0/0	0	0	0		
9/19	at Tennessee	1	1	0	1	1	0.0	0.0	0/0	0	0	0		
9/26	at Tampa Bay	1	1	2	0	2	0.0	0.0	0/0	0	0	0		
10/3	BALTIMORE	1	1	4	0	4	0.0	0.0	0/0	0	0	0		
10/17	CLEVELAND	1	1	1	3	4	0.0	0.0	0/0	0	0	0		
10/24	at Miami	1	1	2	1	3	0.0	0.0	0/0	0	0	0		
10/31	at New Orleans					11	VACTIVE							
11/8	at Cincinnati					11	VACTIVE							
11/14	NEW ENGLAND					11	VACTIVE							
11/21	OAKLAND						VACTIVE							
11/28	at Buffalo					11	VACTIVE							
12/5	at Baltimore					1	VACTIVE							
12/12	CINCINNATI					11	VACTIVE							
12/19	N.Y. JETS					I	VACTIVE							
12/23	CAROLINA					11	VACTIVE							
1/2	at Cleveland					I	VACTIVE							
SEASO	N TOTALS	6	6	10	6	16	0.0	0.0	0/0	0	0	0		
POSTS														
1/15	BALTIMORE						VACTIVE							
1/23	N.Y. JETS						VACTIVE							
2/6	vs. Green Bay						VACTIVE							
POSTSI	EASON TOTALS	0	0	0	0	0	0.0	0.0	0/0	0	0	0		
						SMI	TH'S CA	REER TO	TAL S					
Year	Team	GP	GS	т	AT	TOT	Sacks	Yds	Int/Yds	PD	FF	FR		
2010	Pittsburgh	6	6	10	6	16	0.0	0.0	0/0	0	0	0		
NFL To		156	148	409	116	535	44.0	227.0	1/0	17	7	9		
		SMITH'S CAREER TOTALS												
	_			_				SEASON						
Year	Team	GP	GS	Ţ	AT	TOT	Sacks	Yds	Int/Yds	PD	FF	FR		
2010	Pittsburgh	0	0	0	0	0	0.0	0.0	0/0	0	0	<u>0</u> 1		
NFL To	NFL Totals 13 13 21 11 32 3.0 13.0 0/0 0 1										1			

89 MATT SPAETH

TE 6-7 270 4 MINNESOTA

9/12 vs. Atlanta: Started his 26th career game ... played in his 45th consecutive game ... did not catch a pass... blocked for the Steelers' rushing attack to gain 143 yards...9/19 at Tennessee: Made his second consecutive start of the season at fullback...played in his 46th consecutive game...helped block for Steelers' rushers to gain 106 yards on the ground ... 9/26 at Tampa Bay: Started his third game of the season at fullback ... helped block for a Steelers' rushing attack that gained 201 yards on the ground and 387 total yards...helped block for RB Rashard Mendenhall to have 143 yards rushing...10/3 vs. Baltimore: Made his 4th start of the season at tight end (28th career start)...helped block for Mendenhall to rush for 79 yards and two touchdowns and for QB Charlie Batch to throw for 141 yards...10/17 vs. Cleveland: Made his fifth consecutive start of the season...helped block for Mendenhall to rush for 84 yards and one touchdown and for QB Ben Roethlisberger to throw for 257 yards and three touchdowns...also saw action on special teams...10/24 at Miami: Started his sixth consecutive game of the season and 30th of his career...did not catch a pass...helped block for Roethlisberger to throw for 302 yards and two touchdowns...10/31 at New Orleans: Made his seventh start of the season at tight end...caught his first two passes of the season for 21 yards, including a long of 12 yards...helped block for Steelers' rushers to gain 108 yards on the ground and for Roethlisberger to throw for 195 yards...saw action on special teams...11/8 at Cincinnati: Made his eighth start of the season at TE...had one catch for 12 yards...helped block for Steelers' rushers to gain 121 yards on the ground and for Roethlisberger to throw for 163 yards...11/14 vs. New England: Started his ninth consecutive game at TE...helped block for Roethlisberger to throw for a season-high 387 yards and three touchdowns and for the offense to gain a season-high 425 yards...11/21 vs. Oakland: Made his 10th consecutive game at TE...had two catches for 16 yards...helped block for the Steelers' offense to gain a season-high 431 yards of total offense...11/28 at Buffalo: Was inactive due to a concussion...12/5 at Baltimore: Was inactive due to a concussion...12/12 vs. Cincinnati: Returned to the starting lineup after missing two games with a concussion...made his 11th start of the season at tight end...started in place of injured TE Heath Miller...had one catch for four yards...12/19 vs. N.Y. Jets: Made his 12th start of the season at TE in place of the injured Miller...had three catches for 27 yards and one touchdown...caught a nine-yard strike from Roethlisberger midway through the second guarter. his first touchdown of the season...12/23 vs. Carolina: Made his 13th start of the season at TE...helped block for the Steelers' offense to gain 408 yards of total offense and for Steelers' rushers to gain 115 yards on the ground ... 1/2 at Cleveland: Played in his 14th game of the season at TE and on special teams...had one special teams tackle...AFC Divisional Game 1/15 vs. Baltimore: Saw action on special teams and at TE for his fifth career postseason game...AFC Championship Game 1/23 vs. N.Y. Jets: Made his fifth career start at TE...helped block for the Steelers' offense to gain 287 total yards...





Super Bowl XLV 2/6 vs. Green Bay: Made his fifth career start at TE...caught one pass for nine yards...helped block for the Steelers' offense to gain 387 total yards.

		SPAETH'S GAME-BY-GAME STATISTICS RECEIVING										
Date	Opponent	GP	GS	Tar	Rec	G Yds	Avg	Lg	TD			
9/12	ATI ANTA	1	1	0	0	0	0.0	-9 0	0			
9/19	at Tennessee	1	1	Ő	0	0	0.0	Ő	õ			
9/26	at Tampa Bay	1	1	Ő	0	0	0.0	Ő	0			
10/3	BALTIMORE	1	1	Ő	0	0	0.0	Ő	õ			
10/17	CLEVELAND	1	1	1	0	0	0.0	0	0			
10/17	at Miami	1	1	1	Ő	0	0.0	Ő	0			
10/24	at New Orleans	1	1	2	2	21	10.5	12	õ			
11/8	at Cincinnati	1	1	1	1	12	12.0	12	ŏ			
11/14	NEW ENGLAND	1	1	0	0	0	0.0	0	õ			
11/21	OAKLAND	1	1	2	2	16	8.0	8	õ			
11/28	at Buffalo											
12/5	at Baltimore				ACTIVE							
12/12	CINCINNATI	1	1	3	1	4	4.0	4	0			
12/19	N.Y. JETS	1	1	8	3	27	9.0	13	1			
12/23	CAROLINA	1	1	Õ	Õ	0	0.0	0	0			
1/2	at Cleveland	1	0	õ	Õ	Ő	0.0	õ	õ			
	NTOTALS	14	13	18	9	80	8.9	13	1			
POSTSE	ASON											
1/15	BALTIMORE	1	0	0	0	0	0.0	0	0			
1/23	N.Y. JETS	1	1	1	0	0	0.0	0	0			
2/6	vs. Green Bay	1	1	1	1	9	9.0	9	0			
POSTSE	EASON TOTALS	3	2	2	1	9	9.0	9	0			

SPAETH'S CAREER TOTALS

		RECEIVING											
Year	Team	GP	GS	Tar	Rec	Yds	Avg	Lg	TD				
2010	Pittsburgh	14	13	18	9	80	8.9	13	0				
NFL To	otals	59	37	56	36	275	7.6	13	5				

Career Special Teams Tackles (2): 0 in 2007, 1 in '08, 0 in '09 and 1 in '10. Additional Statistics: Returned one kickoff for three yards vs. Indianapolis on 11/9/08 and returned one kickoff for two yards vs. N.Y. Jets on 1/23/11.

			S		S CARE		ALS		
Year	Team	GP	GS	Tar	Rec	Yds	Avg	Lg	TD
2010	Pittsburgh	3	2	2	1	9	9.0	<u>9</u>	0
NFL To	tals	7	6	6	3	22	7.3	9	0

Additional Statistics: Returned one kickoff for two yards vs. N.Y. Jets in the AFC Championship Game on 1/23/11.

78 MAX STARKS OT 6-8 345 7 FLORIDA

9/12 vs. Atlanta: Started at left tackle for 32nd consecutive game...helped block for QB Dennis Dixon to throw for a career-high 236 yards...helped RB Rashard Mendenhall rush for 120 yards including the game winning 50-yard touchdown run in overtime...helped block for a Steelers' rushing attack that had 143 yards on the ground...helped the Steelers offense gain 354 total yards...left the game with an ankle sprain in the third quarter and did not return...**9/19 at Tennessee:** Was inactive due to an ankle injury...**9/26 at Tampa Bay:** Started his 63rd career game on the offensive line... helped block for a Steelers' rushing attack that gained 201 yards on the ground and 387 total yards...helped block for Mendenhall to have 143 yards rushing, and for QB Charlie Batch to throw for 186 yards and three first-half touchdowns...was part of an offensive line that did not commit any penalties or allow a sack...**10/3 vs. Baltimore:** Started his 64th career game on the offensive line...helped block for Mendenhall to have 79 yards rushing and two touchdowns and for Batch to throw for 141 yards...**10/17 vs. Cleveland:** Made his 65th career start on the offensive line...helped block for Xeelers' rushers to gain 121 yards on the ground...helped block for Roethlisberger to thrown for 257 yards and three touchdowns...was part of an offensive line...helped block for CRB Ben Roethlisberger to thrown for 257 yards and three touchdowns...was part of an offensive line that did not allow a sack for the second time this season...**10/24 at Miami:** Made his 66th career start on the offensive line...helped block for Roethlisberger to throw for 195 yards...**11/8 at Cincinnati:** Made his 68th career start on the offensive line....helped block for Steelers' rushers to gain 108 yards on the ground and for Roethlisberger to throw for 195 yards...**11/8 at Cincinnati:** Made his 68th career start on the offensive line....helped block for steelers' rushers to gain 108 yards on the ground and for return...helped block for steelers'





Steelers' rushers to gain 121 yards on the ground and for Roethlisberger to throw for 163 yards...**11/14 vs. New England:** Was placed on the Reserve/Injured List on November 10, 2010 with a neck injury.

6 SHAUN SUISHAM

K 6-0 200 5 BOWLING GREEN

64

NFL Totals

101

125

.808

52

120

122

.984

423

٥

11/16: Signed to the Steelers' active roster...11/21 vs. Oakland: Kicked in his 58th career game...was a perfect 5-of-5 on PATs for five points...11/28 at Buffalo: Kicked in his 59th career game ... finished 4-for-4 in FGs and 1-for-1 in PATs for 13 points ... connected on FGs from 41, 45, 46 and 48yards...has made 12 straight FGs between 40-49 yards...had one special teams tackle...12/5 at Baltimore: Kicked in his 60th career game ...finished 2for-2 on FGs and 1-for-1 on PATs for seven points...booted a 45-yard field goal on the Steelers' first drive of the second half, his 13th straight field goal made between 40-49 yards...added a 19-yard field goal early in the fourth quarter...handled the punting duties the final three quarters after P Daniel Sepulveda suffered an ACL injury...punted three times and averaged 38.3 yards per punt...12/12 vs. Cincinnati: Kicked in his 61st career game...finished a perfect 3-for-3 in FGs and 2-for-2 in PATs for 11 points...booted a 41-vard field goal in the fourth guarter, his 14th straight made field goal between 40-49 yards...12/19 vs. N.Y. Jets: Kicked in his fifth game this season ... finished with five points...booted a 42-yard field goal late in the first half, marking his 15th straight field goal made between 40-49 yards...12/23 vs. Carolina: Kicked in his sixth career game as a Steeler...finished a perfect 3-for-3 in PATs and was 2-for-3 in FGs...made a 26-yard field goal in the first quarter...booted a 29-yard field goal prior to halftime...missed from 41 yards out seconds before halftime, which snapped his streak of 15 consecutive field goals made between 40-49 yards...finished with nine points...1/2 at Cleveland: Kicked in his seventh career game as a Steeler...was a perfect 5-for-5 on PATs and 2-for-2 in FGs...AFC Divisional Game 1/15 vs. Baltimore: Kicked in his fourth career playoff contest (first two were with the Washington Redskins and third was with the Dallas Cowboys)...was 1-for-2 on FGs and was a perfect 4-for-4 on PATs for seven points...AFC Championship Game 1/23 vs. N.Y. Jets: Kicked in his fifth career postseason contest...was 1-for-1 on FGs and was a perfect 3-for-3 on PATs for six points...Super Bowl XLV 2/6 vs. Green Bay: Kicked in his sixth career postseason game...was 1-for-2 on FGs and was a perfect 2-for-2 on PATs for five points.

SUISHAM'S GAME-BY-GAME STATISTICS

SCORI	NG											
Date	Opponent	G	FG	FGA	Pct	Lg	Blk	XP	XPA	Pct	Blk	Pts
11/21	OAKLAND	1	0	0	.000	0	0	5	5	1.00	0	5
11/28	at Buffalo	1	4	4	1.00	48	0	1	1	1.00	0	13
12/5	at Baltimore	1	2	2	1.00	45	0	1	1	1.00	0	7
12/12	CINCINNATI	1	3	3	1.00	41	0	2	2	1.00	0	11
12/19	N.Y. JETS	1	1	1	1.00	42	0	2	2	1.00	0	5
12/23	CAROLINA	1	2	3	.667	29	0	3	3	1.00	0	9
1/2	at Cleveland	1	2	2	1.00	41	0	5	5	1.00	0	11
SEASO	ON TOTALS	7	14	15	.933	48	0	19	19	1.00	0	61
POSTS	EASON											
1/15	BALTIMORE	1	1	2	.500	35	0	4	4	1.00	0	7
1/23	N.Y. JETS	1	1	1	1.00	20	0	3	3	1.00	0	6
2/6	vs. Green Bay	1	1	2	.500	33	0	2	2	1.00	0	5
POSTS	EASON TOTALS	3	3	5	.600	35	0	9	9	1.00	0	18
FIELD	GOALS											
Date	Opponent	1-19	Pct	20-29	Pct	30-39	Pct	40-49	Pct	50+	Pct	
11/21	OAKLAND	0-0	.000	0-0	.000	0-0	.000	0-0	.000	0-0	.000	
11/28	at Buffalo	0-0	.000	0-0	.000	0-0	.000	4-4	1.00	0-0	.000	
12/5	at Baltimore	1-1	1.00	0-0	.000	0-0	.000	1-1	1.00	0-0	.000	
12/12	CINCINNATI	0-0	1.00	1-1	1.00	1-1	1.00	1-1	1.00	0-0	.000	
12/19	N.Y. JETS	0-0	.000	0-0	.000	0-0	.000	1-1	1.00	0-0	.000	
12/23	CAROLINA	0-0	.000	2-2	1.00	0-0	.000	0-1	.000	0-0	.000	
1/2	at Cleveland	0-0	.000	1-1	1.00	0-0	.000	1-1	1.00	0-0	.000	
SEASO	ON TOTALS	1-1	1.00	4-4	1.00	1-1	1.00	8-9	.889	0-0	.000	
	EASON											
1/15	BALTIMORE	0-0	.000	0-0	.000	1-1	1.00	0-1	.000	0-0	.000	
1/23	N.Y. JETS	0-0	.000	1-1	1.00	0-0	.000	0-0	.000	0-0	.000	
2/6	vs. Green Bay	0-0	.000	0-0	.000	1-1	1.00	0-1	.000	0-1	.000	
POSTS	EASON TOTALS	0-0	.000	1-1	1.00	2-2	1.00	0-2	.000	0-1	.000	
						SUISH	AM'S C	AREER	TOTALS	5		
SCORI												
Year	Team	G	FG	FGA	Pct	Lg	Blk	XP	XPA	Pct	Blk	Pts
2010	Pittsburgh	7	14	15	.933	48	0	19	19	1.00	0	61



.

2010 Steelers Updated Bios

FIELD	GOALS										
Year	Team	1-19	Pct	20-29	Pct	30-39	Pct	40-49	Pct	50+	Pct
2010	Pittsburgh	1-1	1.00	4-4	1.00	1-1	1.00	8-9	.889	0-0	.000
NFL To	otals	1-1	1.00	34-35	.971	27-34	.794	35-46	.761	3-9	.333

Special Teams Tackles (2): 2 in '10.

SUISHAM'S CAREER TOTALS POSTSEASON

SCORII	NG											
Year	Team	G	FG	FGA	Pct	Lg	Blk	ХР	XPA	Pct	Blk	Pts
2010	Pittsburgh	3	3	5	.600	35	0	9	9	1.00	0	18
NFL To	otals	6	6	11	.545	48	0	15	15	1.00	0	33
FIELD (GOALS											
Year	Team	1-19	Pct	20-29	Pct	30-39	Pct	40-49	Pct	50+	Pct	
2010	Pittsburgh	0-0	.000	1-1	1.00	2-2	1.00	0-2	.000	0-1	.000	
NFL To	otals	0-0	.000	2-2	1.00	3-4	.750	1-5	.200	0-1	.000	

55 STEVENSON SYLVESTER LB 6-2 231 R UTAH

9/12 vs. Atlanta: Made his NFL debut on special teams...did not have any tackles...9/19 at Tennessee: Played in his second consecutive game...forced his first career fumble on the Titans' opening kickoff return...had four special teams tackles....9/26 at Tampa Bay: Saw action on special teams for the third consecutive game...recorded his first career tackle at inside linebacker...10/3 vs. Baltimore: Saw action on special teams for the fourth consecutive game...had one special teams tackle...10/17 vs. Cleveland: Saw action on special teams for the fifth consecutive game...had one special teams tackle...10/17 vs. Cleveland: Saw action on special teams for the fifth consecutive game...had one special teams tackle...11/8 at Cincinnati: Saw action on special teams for the eighth consecutive game...11/14 vs. New England: Saw action on special teams tackle...11/8 at Cincinnati: Saw action on special teams for the 11th time this season...12/5 at Baltimore: Saw action on special teams for the 12th consecutive game...12/12 vs. Cincinnati: Saw action on special teams for the 13th time this season...had two special teams tackles...12/19 vs. N.Y. Jets: Saw action on special teams tackle...1/2 at Cleveland: Saw action on special teams tackles....AFC Divisional Game 1/15 vs. Baltimore: Saw action on special teams for the 15th game this season...had two special teams tackles...AFC Championship Game 1/23 vs. N.Y. Jets: Saw action on special teams tackles...AFC Championship Game 1/23 vs. N.Y. Jets: Saw action on special teams tackles...AFC Divisional Game 1/15 vs. Baltimore: Saw action on special teams in his first career postseason game...AFC Championship Game 1/23 vs. N.Y. Jets: Saw action on special teams for the third time in his postseason career.

SYLVESTER'S GAME-BY-GAME STATISTICS

Date	Opponent	GP	GS	Т	AT	тот	Sacks	Yds	Int/Yds	PD	FF	FR
9/12	ATLANTA	1	0	0	0	0	0.0	0.0	0/0	0	0	0
9/19	at Tennessee	1	0	0	0	0	0.0	0.0	0/0	0	0	0
9/24	at Tampa Bay	1	0	0	1	1	0.0	0.0	0/0	0	0	0
10/3	BALTIMORE	1	0	0	0	0	0.0	0.0	0/0	0	0	0
10/17	CLEVELAND	1	0	0	0	0	0.0	0.0	0/0	0	0	0
10/24	at Miami	1	0	0	0	0	0.0	0.0	0/0	0	0	0
10/31	at New Orleans	1	0	0	0	0	0.0	0.0	0/0	0	0	0
11/8	at Cincinnati	1	0	0	0	0	0.0	0.0	0/0	0	0	0
11/14	NEW ENGLAND	1	0	0	0	0	0.0	0.0	0/0	0	0	0
11/21	OAKLAND	1	0	0	0	0	0.0	0.0	0/0	0	0	0
11/28	at Buffalo	1	0	0	0	0	0.0	0.0	0/0	0	0	0
12/5	at Baltimore	1	0	0	0	0	0.0	0.0	0/0	0	0	0
12/12	CINCINNATI	1	0	0	0	0	0.0	0.0	0/0	0	0	0
12/19	N.Y. JETS	1	0	0	0	0	0.0	0.0	0/0	0	0	0
12/23	CAROLINA	1	0	0	0	0	0.0	0.0	0/0	0	0	0
1/2	at Cleveland	1	0	2	0	2	0.0	0.0	0/0	0	0	0
SEASO	N TOTALS	16	0	2	1	3	0.0	0.0	0/0	0	0	0
	EASON											
1/15	BALTIMORE	1	0	0	0	0	0.0	0.0	0/0	0	0	0
1/23	N.Y. JETS	1	0	0	0	0	0.0	0.0	0/0	0	0	0
2/6	vs. Green Bay	1	0	0	0	0	0.0	0.0	0/0	0	0	0
POSTS	EASON TOTALS	3	0	0	0	0	0.0	0.0	0/0	0	0	0





			SYLVESTER'S CAREER TOTALS										
Year	Team	GP	GS	Т	AT	тот	Sacks	Yds	Int/Yds	PD	FF	FR	
2010	Pittsburgh	16	0	2	1	3	0.0	0.0	0/0	0	0	0	
NFL To	2	1	3	0.0	0.0	0/0	0	0	0				

Career Special Teams Tackles (14): 14 in '10.

Additional Statistics: Forced his first career fumble at Tennessee 9/19/10.

				SYLVESTER'S CAREER TOTALS POSTSEASON										
Year	Team	GP	GS	Т	AT	тот	Sacks	Yds	Int/Yds	PD	FF	FR		
2010	Pittsburgh	3	0	0	0	0	0.0	0.0	0/0	0	0	0		
NFL To	tals	3	0	0	0	0	0.0	0.0	0/0	0	0	0		

24 IKE TAYLOR CB 6-2 8 LA-LAFAYETTE 195

9/12 vs. Atlanta: Made his 34th consecutive start at right cornerback...had six tackles and one pass defended...was part of a defense that forced 17 incompletions by Matt Ryan...9/19 at Tennessee: Made his 78th career start at cornerback and 35th consecutive start at right cornerback...had eight tackles...was part of a defense that limited the Titans to less than 200 yards passing and forced six Tennessee turnovers...9/26 at Tampa Bay: Started his 79th career game at cornerback...had three tackles...had one pass breakup...had two special teams tackles...10/3 vs. Baltimore: Made his 80th career start at right cornerback...had nine tackles...had his first interception of the season and 10th of his career...had one pass breakup...was a part of a defense that forced two Ravens' turnovers...had one special teams tackle...10/17 vs. Cleveland: Made his 81st career start at cornerback...had four tackles and one pass breakup...was part of a defense that forced three Cleveland turnovers and had five sacks...10/24 at Miami: Started his 82nd career game at cornerback...had three tackles...was part of a defense that forced one Miami turnover and had one sack...had two special teams tackles...10/31 at New Orleans: Made his 83rd career start at cornerback...had five tackles...intercepted his second pass of the year late in the first half...had one pass breakup, which gives him 100 for his career...was part of a defense that forced two Saints' turnovers...had one special teams tackle...11/8 at Cincinnati: Made his 84th career start at cornerback...had two tackles...had one pass breakup...had one special teams tackle...11/14 vs. New England: Made his 85th career start at cornerback...had seven tackles...had one special teams tackle...11/21 vs. Oakland: Made his 86th career start at cornerback...had three tackles...forced his first fumble of the season in the second guarter...had one pass breakup...was part of a defense that held the Raiders to 168 yards passing...11/28 at Buffalo: Made his 87th career start at cornerback...had three tackles and one pass breakup...had one special teams tackle...12/5 at Baltimore: Made his 88th career start at cornerback...had three tackles...posted an 11-yard sack in the second quarter, his first of the season...had one pass breakup...was part of a defense that held the Ravens to less than 300 yards total offense...12/12 vs. Cincinnati: Made his 89th career start in the secondary...had six tackles...was part of a defense that held the Bengals to 190 total yards, had three sacks and three interceptions...12/19 vs. N.Y. Jets: Made his 90th career start at cornerback...had three tackles...was part of a defense that held the Jets to less than 200 yards passing...12/23 vs. Carolina: Made his 91st career start at cornerback...had five tackles...had one pass breakup...was part of a defense that held the Panthers to 72 yards passing and forced two turnovers...1/2 at Cleveland: Made his 92nd career start at cornerback...had two tackles and one pass breakup...was part of a defense that had four sacks and forced three Browns' interceptions...AFC Divisional Game 1/15 vs. Baltimore: Started his ninth career postseason game at cornerback...had four tackles and two pass breakups...was part of a defense that held the Ravens to 125 yards passing and forced three turnovers...had one special teams tackle...AFC Championship Game 1/23 vs. N.Y. Jets: Made his 10th career postseason start at cornerback...had five tackles and one pass breakup...posted his first career postseason sack and forced fumble on QB Mark Sanchez in the second guarter, which led to a 19-yard fumble return for touchdown by CB William Gay...was part of a defense that held the Jets to less than 300 total yards... Super Bowl XLV 2/6 vs. Green Bay: Made his 11th career postseason start at CB...had four tackles...added one special teams tackle.

		TAYLOR'S GAME-BY-GAME STATISTICS										
Date	Opponent	GP	GS	Т	AT	тот	Sacks	Yds	Int/Yds	PD	FF	FR
9/12	ATLANTA	1	1	5	1	6	0.0	0.0	0/0	1	0	0
9/19	at Tennessee	1	1	5	3	8	0.0	0.0	0/0	0	0	0
9/26	at Tampa Bay	1	1	3	0	3	0.0	0.0	0/0	1	0	0
10/3	BALTIMORE	1	1	5	4	9	0.0	0.0	1/0	1	0	0
10/17	CLEVELAND	1	1	1	3	4	0.0	0.0	0/0	1	0	0
10/24	at Miami	1	1	3	0	3	0.0	0.0	0/0	0	0	0
10/31	at New Orleans	1	1	5	0	5	0.0	0.0	1/9	1	0	0
11/8	at Cincinnati	1	1	1	1	2	0.0	0.0	0/0	1	0	0
11/14	NEW ENGLAND	1	1	5	2	7	0.0	0.0	0/0	0	0	0
11/21	OAKLAND	1	1	2	1	3	0.0	0.0	0/0	1	1	0
11/28	at Buffalo	1	1	2	1	3	0.0	0.0	0/0	1	0	0
12/5	at Baltimore	1	1	2	1	3	1.0	11.0	0/0	1	0	0
12/12	CINCINNATI	1	1	6	0	6	0.0	0.0	0/0	0	0	0
12/19	N.Y. JETS	1	1	3	0	3	0.0	0.0	0/0	0	0	0
12/23	CAROLINA	1	1	4	1	5	0.0	0.0	0/0	1	0	0
1/2	at Cleveland	1	1	2	0	2	0.0	0.0	0/0	1	0	0
SEASO	N TOTALS	16	16	54	18	72	1.0	11.0	2/9	11	1	0



POSTS	EASON											
1/15	BALTIMORE	1	1	4	0	4	0.0	0.0	0/0	2	0	0
1/23	N.Y. JETS	1	1	4	1	5	1.0	7.0	0/0	1	1	0
2/6	vs. Green Bay	1	1	4	0	4	0.0	0.0	0/0	0	0	0
POSTS	EASON TOTALS	3	3	12	1	13	1.0	7.0	0/0	3	0	0
Year	Team	GP	GS	Т	AT	тот	Sacks	Yds	Int/Yds	PD	FF	FR
2010	Pittsburgh	16	16	54	18	72	1.0	11.0	2/9	11	1	0
NFL To	otals	125	92	419	80	499	2.0	19.0	11/119	106	3	4

Career Special Teams Tackles (61): 18 in 2003, 8 in '04, 8 in '05, 10 in '06, 1 in '07, 5 in '08, 2 in '09 and 9 in '10.

						TAYL	OR'S CA POSTS	REER T				
Year	Team	GP	GS	т	AT	TOT	Sacks	Yds	Int/Yds	PD	FF	FR
2010	Pittsburgh	3	3	12	1	13	1.0	7.0	0/0	3	0	0
NFL Totals		13	11	41	8	49	1.0	7.0	3/56	13	0	0

Postseason Special Teams Tackles (8): 1 in 2004, 2 in '05, 0 in '07, 3 in '08 and 2 in '10.

94 LAWRENCE TIMMONS LB 6-1 234 4 FLORIDA STATE

9/12 vs. Atlanta: Made his ninth consecutive start at right inside linebacker...had 11 tackles and one QB pressure...also had one special teams tackle...9/19 at Tennessee: Made his 10th career start at right inside linebacker...had a game-high 15 tackles...also forced his first fumble of the season...was a part of a defense that held Tennessee to only 46 yards rushing and forced six Titans' turnovers...9/26 at Tampa Bay: Made his 11th consecutive start at right inside linebacker...finished with a team best 12 tackles...posted his first sack of the season in the second guarter...was part of a defense that limited the Buccaneers to only 75 yards rushing...10/3 vs. Baltimore: Made his 12th consecutive start at right inside linebacker...played in his 50th career game...had 15 tackles...recovered his first fumble of the season and third of his career...was a part of a defense that limited the Ravens to 70 yards rushing and forced two turnovers...had two special teams tackles...10/17 vs. Cleveland: Named AFC Defensive Player of the Week for Week 6...made his 20th career start at linebacker...tied for a team-high with 14 tackles...had two sacks and an interception, the second interception of his career...was part of a defense that forced three Browns' turnovers, had five sacks and limited the Browns to 70 yards rushing...10/24 at Miami: Started his 21st career game at linebacker...had five tackles and one pass breakup...was part of a defense that held the Dolphins to 64 yards rushing...10/31 at New Orleans: Made his 22nd career start at linebacker...finished with a game-high 11 tackles...had two QB pressures...was part of a defense that held the Saints to 30 yards rushing, had two sacks and forced two turnovers...11/8 at Cincinnati: Made his 23rd career start at linebacker...had seven tackles...recorded his second interception of the season...had two pass breakups...was part of a defense that held the Bengals to 54 rushing yards and had four sacks...11/14 vs. New England: Made his 24th career start at linebacker...had four tackles...had one pass breakup...had one special teams tackle...11/21 vs. Oakland: Made his 25th career start at linebacker...had four tackles...had one pass breakup...recovered his second fumble of the season in the second quarter...was part of a defense that had six sacks and forced three Oakland turnovers...11/28 at Buffalo: Played in his 57th career game at linebacker...had a team-high nine tackles...was part of a defense that held the Bills to 74 yards rushing, had two sacks and forced two Bills' turnovers...12/5 at Baltimore: Made his 26th career start at linebacker...had nine tackles...had one QB pressure...was a part of a defense that held the Ravens to less than 50 yards rushing and had four sacks...12/12 vs. Cincinnati: Made his 27th career start at linebacker...had nine tackles and one QB pressure...was part of a defense that held Cincinnati to 34 yards rushing, had three sacks and forced three turnovers...12/19 vs. N.Y. Jets: Made his 28th career start at linebacker...finished with nine tackles...was part of a defense that held the Jets to less than 300 yards of total offense...12/23 vs. Carolina: Made his 29th career start at LB...had five tackles...was part of a defense that held the Panthers to 119 total yards, had four sacks and forced two turnovers...1/2 at Cleveland: Made his 15th start of the season at LB...had a team-high 10 tackles...had three QB pressures and one pass breakup...was part of a defense that held the Browns to 43 yards rushing, had four sacks and forced three Browns' interceptions...AFC Divisional Game 1/15 vs. Baltimore: Played in his fifth career postseason contest and made his first postseason start at linebacker...had a team-high nine tackles...had two QB pressures...was part of a defense that held the Ravens to 35 yards rushing, had five sacks and forced three turnovers...added one special teams tackle...AFC Championship Game 1/23 vs. N.Y. Jets: Made his second postseason start at linebacker...had nine tackles...had one QB pressure and two pass breakups...was part of a defense that held the Jets to less than 300 total yards...Super Bowl XLV 2/6 vs. Green Bay: Made his third career postseason start at LB...had three tackles...was part of a defense that had three sacks and held the Packers to 55 yards rushing.

TIMMONS' GAME-BY-GAME STATISTICS

Date	Opponent	GP	GS	Т	AT	тот	Sacks	Yds	Int/Yds	PD	FF	FR
9/12	ATLANTA	1	1	7	4	11	0.0	0.0	0/0	0	0	0
9/19	at Tennessee	1	1	13	2	15	0.0	0.0	0/0	0	1	0
9/26	at Tampa Bay	1	1	5	7	12	1.0	0.0	0/0	1	0	0
10/3	BALTIMORE	1	1	10	5	15	0.0	0.0	0/0	0	0	1
10/17	CLEVELAND	1	1	10	4	14	2.0	10.0	1/5	0	0	0
10/24	at Miami	1	1	4	1	5	0.0	0.0	0/0	1	0	0





10/31 11/8 11/14 11/21 11/28 12/5	at New Orleans at Cincinnati NEW ENGLAND OAKLAND at Buffalo at Baltimore	1 1 1 1 1	1 1 1 1 1	9 4 2 7 2	2 3 0 2 2 7	11 7 4 9 9	0.0 0.0 0.0 0.0 0.0 0.0	0.0 0.0 0.0 0.0 0.0 0.0	0/0 1/0 0/0 0/0 0/0 0/0	0 2 1 0 0	0 0 0 0 0	0 0 1 0 0
12/12 12/19 12/23	CINCINNATI N.Y. JETS CAROLINA	1 1 1	1 1 1	2 9 3	7 0 2	9 9 5	0.0 0.0 0.0	0.0 0.0 0.0	0/0 0/0 0/0	0 0 0	0 0 0	0 0 0
1/2 SEASO Postsi	at Cleveland N TOTALS EASON	16	15	9 100	49	10 149	0.0 3.0	0.0 10.0	0/0 2/5	1 7	0 1	0 2
1/15 1/23 2/6 POSTSI	BALTIMORE N.Y. JETS vs. Green Bay EASON TOTALS	1 1 1 3	1 1 3	6 7 3 16	3 2 0 5	9 9 3 21	0.0 0.0 0.0 0.0	0.0 0.0 0.0 0.0	0/0 0/0 0/0 0/0	0 2 0 2	0 0 0 0	0 0 0 0
TIMMONS' CAREER TOTALS Year Team GP GS T AT TOT Sacks Yds Int/Yds 2010 Pittsburgh 16 15 100 48 149 3.0 10.0 2/5 NFL Totals 62 30 218 90 308 15.0 120.0 2/94									PD 7	FF 1	FR 2 4	
NFL 10	lais	62	30	218	90	308	15.0	120.0	2/94	13	4	4

Career Special Teams Tackles (28): 12 in '07, 7 in '08, 5 in '09 and 4 in '10. Additional Statistics: Recovered a fumble on a punt return versus Dallas on 12/7/08.

						тімм	ONS' CA POSTS	REER T				
Year	Team	GP	GS	Т	AT	тот	Sacks	Yds	Int/Yds	PD	FF	FR
2010	Pittsburgh	3	3	16	5	21	0.0	0.0	0/0	2	0	0
NFL Totals		7	3	26	6	32	0.0	0.0	0/0	2	0	1

Career Postseason Special Teams Tackles (4): 0 in 2007, 3 in '08 and 1 in '10.

17 MIKE WALLACE

WR 6-0 199 2 MISSISSIPPI

9/12 vs. Atlanta: Started his fifth career game at wide receiver...had two catches for 62 yards including a 52-yarder in the third guarter ...9/19 at Tennessee: Started his sixth career game at wide receiver...had two receptions for 25 yards including a long of 15 yards...9/26 at Tampa Bay: Made his seventh career start at wide receiver ... finished with three catches for a game-high 100 yards receiving with two touchdowns ...marked his second career 100-yard receiving game...had a 46-yard touchdown reception from QB Charlie Batch in the first quarter...had a 41-yard touchdown catch from Batch in the second guarter...marked his second career multi-touchdown game...became the first Steeler to post at least two 40-plus-yard touchdown receptions in a game since Louis Lipps on Dec. 4, 1988 at Houston...10/3 vs. Baltimore: Made his eighth career start at wide receiver...had a 20-yard reception in the second guarter...finished the game with two catches for 24 yards...10/17 vs. Cleveland: Made his ninth career start at wide receiver...finished with three receptions for a game-high 90 yards...hauled in a 29-yard touchdown pass from QB Ben Roethlisberger in the second guarter, giving him a team-leading three receiving touchdowns on the year...caught a 50-yard pass from Roethlisberger in the third guarter...10/24 at Miami: Started his 10th career game at wide receiver...had two catches for 53 yards and one touchdown...hauled in a 53-yard touchdown pass from Roethlisberger in the second quarter, his team-leading fourth receiving touchdown of the season...it marked his third career touchdown of at least 50 yards...marked his second consecutive game in Miami with a touchdown reception of at least 50 yards (54 yards at Miami, Jan. 3, 2009)... 10/31 at New Orleans: Made his 11th career start at wide receiver...had a team-high 43 yards receiving on three receptions, including a long of 21 yards...11/8 at Cincinnati: Made his 12th career start at WR...had a career-high 110 yards receiving on five catches with one touchdown...caught a 39-yard touchdown from WR Antwaan Randle El on the first play of the fourth quarter...marked his third career 100-yard receiving game and second this season...11/14 vs. New England: Made his 13th career start at WR...finished with career highs of eight receptions for 136 yards and two touchdowns...marked his second consecutive 100-yard receiving game and the fourth of his career...hauled in a 15-vard touchdown pass from Roethlisberger in the fourth guarter...had a 33-vard touchdown reception from Roethlisberger later in the fourth quarter, giving him a team-best seven receiving touchdowns on the year...marked his second career multi-touchdown game...11/21 vs. Oakland: Started at WR for the 14th time in his career ... finished with a game-high 116 yards receiving with one touchdown...posted his third straight 100-yard receiving game and fourth of the season (fifth of his career)...tied a team-record for most consecutive games with at least 100 yards receiving, which is currently held by WR Hines Ward that he set in 2002...hauled in a 52-yard touchdown pass from Roethlisberger on the first play of the fourth quarter...marked his fourth reception of at least 50 yards...has now caught a touchdown pass in three consecutive games...the last Steelers' receiver to catch a touchdown in at least three straight games was Hines Ward during a three-game stretch in 2005...has a career-best eight receiving touchdowns on the year...had one rush for 19 yards...11/28 at Buffalo: Made his 15th career start at WR...finished with three catches for 33 yards...snapped a three-game streak of at least 100 yards receiving and scoring at least one touchdown...12/5 at Baltimore: Started his 16th career game at WR...finished with a team-high five catches for 76 yards, including a long of 24 yards...12/12 vs. Cincinnati: Started his 17th career game at





WR...finished with 78 yards on five catches, including a long of 33 yards...had one rush for 12 yards...**12/19 vs. N.Y. Jets:** Made his 18th career start at WR...finished with 102 yards receiving on seven catches, including a long of 23 yards...marked his sixth career 100-yard receiving game...marks his first career 1,000-yard receiving season...**12/23 vs. Carolina:** Made his 19th career start at WR...finished with four catches for 104 yards and one touchdown...posted his sixth 100-yard receiving game of the season, tying him for the second-most in team history with Yancey Thigpen (1997)...hauled in a 43-yard touchdown pass from Roethlisberger in the second quarter...his 24 receptions of 20-plus yards this season are the most for a Steelers since John Stallworth in 1984...**1/2 at Cleveland:** Made his 20th career start at WR...finished with three catches for 105 yards with one touchdown...posted his seventh 100-yard receiving game of the season, tying him with John Stallworth (1984) for the most in team history...hauled in a 56-yard touchdown pass from Roethlisberger on the first offensive play for the Steelers...it was his 10th receiving touchdown of the season...added a 41-yard reception on the Steelers' second drive of the game...**AFC Divisional Game 1/15 vs. Baltimore:** Played in his first postseason game, starting at WR...had three receptions for 20 yards...**AFC Championship Game 1/23 vs. N.Y. Jets:** Made his second consecutive postseason start at WR...had one catch for six yards...**Super Bowl XLV 2/6 vs. Green Bay:** Saw action at WR for the third time in his postseason career...finished with a team-high nine catches for 89 yards, including a 25-yard touchdown reception from Roethlisberger in the fourth quarter.

WALLACE'S GAME-BY-GAME STATISTICS

Date Opponent GP GS Tar Rec Yds Avg Lg TD No Yds Avg Lg TD 9/12 ATLANTA 1 1 5 2 62 31.0 52 0 0 0 0.0 0<	NG	RUSHIN			RECEIVING												
9/12 ATLANTA 1 1 5 2 62 31.0 52 0 0 0.0 0	ls Avg Lg TD	No Yds	TD	Lg	Avg	Yds	Rec	Tar	GS	GP	Opponent	Date					
9/19 at Tampa Bay 1 1 4 3 100 33.3 46t 2 1 -1 -1.0 -1 0 10/3 BALTIMORE 1 1 6 2 24 12.0 20 0 1 1 1.0 1 0 10/17 CLEVELAND 1 1 6 3 90 30.0 50 1 0 0 0.0 0		0 0	0		31.0	62	2	5	1	1	ATLANTA	9/12					
10/3 BALTIMORE 1 1 6 2 24 12.0 20 0 1 1 1.0 1 0 10/17 CLEVELAND 1 1 6 3 90 30.0 50 1 0 0 0.0 0 0 10/17 CLEVELAND 1 1 6 3 90 30.0 50 1 0 0 0.0 0	0 0.0 0 0	0 0	0	15	12.5	25	2	4	1	1	at Tennessee	9/19					
10/17 CLEVELAND 1 1 6 3 90 30.0 50 1 0 0 0.0 0 0 10/24 at Miami 1 1 4 2 53 26.5 53t 1 0 0 0.0 0 </td <td>-1 -1.0 -1 0</td> <td>1 -1</td> <td>2</td> <td>46t</td> <td>33.3</td> <td>100</td> <td>3</td> <td>4</td> <td>1</td> <td>1</td> <td>at Tampa Bay</td> <td>9/19</td>	-1 -1.0 -1 0	1 -1	2	46t	33.3	100	3	4	1	1	at Tampa Bay	9/19					
10/24 at Miami 1 1 4 2 53 26.5 53t 1 0 0 0.0 0	1 1.0 1 0	1 1	0	20	12.0	24	2	6	1	1	BALTIMORE	10/3					
10/31 at New Orleans 1 1 4 3 43 14.3 21 0 0 0.0 0<	0 0.0 0 0	0 0	1	50	30.0	90	3	6	1	1	CLEVELAND	10/17					
11/8 at Cincinnati 1 1 7 5 110 22.0 39t 1 0 0 0.0 0 <td>0 0.0 0 0</td> <td>0 0</td> <td>1</td> <td>53t</td> <td>26.5</td> <td>53</td> <td>2</td> <td>4</td> <td>1</td> <td>1</td> <td>at Miami</td> <td>10/24</td>	0 0.0 0 0	0 0	1	53t	26.5	53	2	4	1	1	at Miami	10/24					
11/14 NEW ENGLAND 1 1 11 8 136 17.0 33t 2 0 0 0.0 0 <td>0 0.0 0 0</td> <td>0 0</td> <td>0</td> <td>21</td> <td>14.3</td> <td>43</td> <td>3</td> <td>4</td> <td>1</td> <td>1</td> <td>at New Orleans</td> <td>10/31</td>	0 0.0 0 0	0 0	0	21	14.3	43	3	4	1	1	at New Orleans	10/31					
11/21 OAKLAND 1 1 6 3 116 38.7 52t 1 1 19 19.0 19 0	0 0.0 0 0	0 0	1	39t	22.0	110	5	7	1	1	at Cincinnati	11/8					
			2	33t		136	-		1	1	NEW ENGLAND						
11/28 at Buffalo 1 1 5 3 33 11.0 17 0 0 0.0 0 0	9 19.0 19 0	1 19	1	52t	38.7	116	3	6	1	1	OAKLAND	11/21					
	0 0.0 0 0	0 0	0	17	11.0	33	3	5	1	1	at Buffalo	11/28					
12/5 at Baltimore 1 1 7 5 76 15.2 24 0 0 0 0.0 0 0	0 0.0 0 0	0 0	0	24	15.2	76	5	7	1	1	at Baltimore	12/5					
12/12 CINCINNATI 1 1 9 5 78 15.6 33 0 1 12 12.0 0 0		1 12	0		15.6	78	5	•	1	1	CINCINNATI						
12/19 N.Y. JETS 1 1 10 7 102 14.6 23 0 1 8 8.0 8 0	8 8.0 8 0	1 8	0	23	14.6	102	7	10	1	1	N.Y. JETS	12/19					
12/23 CAROLINA 1 1 6 4 104 26.0 43t 1 0 0 0.0 0 0	0 0.0 0 0	0 0	1	43t	26.0	104	4	6	1	1	CAROLINA	12/23					
1/2 at Cleveland 1 1 5 3 105 35.0 56t 1 0 0 0.0 0 <td></td> <td></td> <td>1</td> <td>56t</td> <td>35.0</td> <td>105</td> <td>3</td> <td>-</td> <td>1</td> <td>1</td> <td>at Cleveland</td> <td>1/2</td>			1	56t	35.0	105	3	-	1	1	at Cleveland	1/2					
SEASON TOTALS 16 16 99 60 1257 21.0 56t 10 5 39 7.8 19 0	9 7.8 19 0	5 39	10	56t	21.0	1257	60	99	16	16	N TOTALS	SEASO					
POSTSEASON											FASON	POSTS					
1/15 BALTIMORE 1 1 7 3 20 6.7 20 0 2 -2 -1.0 4 0	-2 -10 4 0	2 -2	0	20	67	20	3	7	1	1							
1/23 N.Y. JETS 1 1 3 1 6 6.0 6 0 0 0.0 0 0			Õ	=•			1	3	1	1							
2/6 vs. Green Bay 1 0 16 9 89 9.9 25t 1 0 0 0.0 0 0			1	-		-	ģ	-	0	1							
POSTSEASON TOTALS 3 2 26 13 115 8.8 25t 1 2 -2 -1.0 4 0			1				-		-	3	,						

				R	JSHING									
Year	Team	GP	GS	Tar	Rec	Yds	Avg	Lg	TD	No	Yds	Avg	Lg	TD
2010	Pittsburgh	16	16	99	60	1257	21.0	56t	10	5	39	7.8	19	0
NFL Tot	tals	32	20	165	99	2013	20.3	60t	16	10	87	8.7	21	0
	WALLACE'S CAREER TOTALS POSTSEASON RECEIVING													
RECEIVING										RI	JSHING			
Year	Team	GP	GS	Tar	Rec	Yds	Avg	Lg	TD	No	Yds	Avg	Lg	TD
2010	Pittsburgh	3	2	26	13	115	8.8	25t	1	2	-2	-1.0	4	0
NFL Tot	tals	3	2	26	13	115	8.8	25t	1	2	-2	-1.0	4	0

86 HINES WARD WR 6-0 205 13 GEORGIA

9/12 vs. Atlanta: Started his 166th career game at wide receiver...had six receptions for 108 yards...caught his 900th career pass...became first Steelers wide receiver ever to surpass 11,000 receiving yards...also broke the team record for 100-yard receiving games (26) previously held by Hall-of-Fame WR John Stallworth...9/19 at Tennessee: Started his 167th career game at wide receiver...had one catch for nine yards...has caught a pass in a team-record 180 consecutive games, which is the fifth-longest streak in NFL history...9/26 at Tampa Bay: Started his 168th career game at wide receiver...finished with three catches for 34 yards and one touchdown...had a nine-yard touchdown prior to halftime, which was his first of the season...marked his 80th career touchdown (79 receiving, one rushing), tying him with former RB Jerome Bettis for second on the team's all-time touchdowns list...has now caught a pass in a team-record 181 consecutive games...10/3 vs. Baltimore: Made his 169th career start at wide





receiver...finished with two catches for 14 yards...has now caught a pass in a team-record 182 consecutive games...10/17 vs. Cleveland: Started his 170th career game at wide receiver...finished with five catches for 54 yards and one touchdown...has now caught a pass in a team-record 183 consecutive games, tying Hall of Famer Art Monk for fourth place on the NFL's all-time list for consecutive games with at least one catch...hauled in an eight-yard touchdown in the third quarter, his second of the season...it was his 81st career touchdown (80 receiving, one rushing), moving him into sole possession of second place on the team's all-time touchdowns' list...he trails only Franco Harris, who finished his Steelers' career with 100 touchdowns...10/24 at Miami: Started his 171st career game at wide receiver...finished with a season-high 131 yards receiving on seven catches with one touchdown...his 131 yards receiving are the most since he had 159 receiving yards versus Cleveland on Oct. 18, 2009...posted his 27th career 100-yard receiving game, which is the most in team history and his second this season...had now caught a pass in a team-record 184 consecutive games, which is the fourth longest streak in NFL history, moving ahead of Art Monk...had a season-long 43-yard reception in the first quarter, his longest since a 54-yard catch against the Green Bay Packers on Dec. 20, 2009...hauled in a 21-yard touchdown from Roethlisberger in the second guarter...became just the fifth player in team history to post more than 500 career points, as he now has 502...10/31 at New Orleans: Started his 172nd career game at WR...finished with three catches for 15 yards...has now caught a pass in a team-record 185 consecutive games, which is tied for the third-longest streak in NFL history with Terrell Owens...11/8 at Cincinnati: Made his 173rd career start at WR...finished with three catches for 10 yards...caught an eight-yard touchdown from QB Ben Roethlisberger late in the first half giving him four on the season and 15 career touchdowns against the Bengals, which is the most TDs for Ward against any single opponent...has now caught a pass in a team-record 186 consecutive games, which is the third-longest streak in NFL history...11/14 vs. New England: Made his 174th career start at WR...had his streak of 186 consecutive games with at least one reception snapped after leaving the first half with a concussion...streak started on November 9, 1998 versus the Green Bay Packers...and is the third-longest streak in NFL history...11/21 vs. Oakland: Started at WR for the 175th time in his career...finished with three receptions for 28 yards...11/28 at Buffalo: Made his 176th career start at WR...finished with a game-high 107 yards receiving on seven catches...posted his third 100-yard receiving game of the season and 28th of his career...12/5 at Baltimore: Made his 177th career start at WR...had one catch for 13 yards...12/12 vs. Cincinnati: Made his 178th career start at WR...finished with a game-high 115 yards receiving on eight catches, including a long of 29 yards...marked his fourth 100-yard receiving game of the year and 29th of his career...12/19 vs. N.Y. Jets: Made his 179th career start at WR...played in his 200th career game...had two receptions for 34 yards...12/23 vs. Carolina: Played in his 201st career game at WR...caught three passes for 38 yards...1/2 at Cleveland: Started his 180th career game at WR...finished with five catches for 45 yards with one touchdown...caught a three-yard touchdown pass from WR Antwaan Randle El in the third guarter, his fifth receiving touchdown of the season and 83rd of his career...AFC Divisional Game 1/15 vs. Baltimore: Started his 15th career playoff contest at WR...finished with three catches for 25 yards with one touchdown...hauled in an eight-yard touchdown in the third quarter, giving him nine for his career in the postseason, tying him for second on the team's all-time postseason list with Lynn Swann...tied the team postseason record for consecutive games with a reception at 15, tying John Stallworth on the team's all-time postseason list...AFC Championship Game 1/23 vs. N.Y. Jets: Played in his 15th career postseason contest at WR...had two catches for 14 yards...has now caught a pass in 16 consecutive postseason games, one shy of tying Hall of Famer John Stallworth's club record of 17... Super Bowl XLV 2/6 vs. Green Bay: Started his 16th career postseason game at WR...had seven catches for 78 yards and one touchdown...caught an eight-yard touchdown pass from Roethlisberger prior to halftime...has now caught a pass in 17 consecutive games, tying him with Hall of Famer John Stallworth for consecutive playoff games with at least one reception at 17.

	WARD'S GAME-BY-GAME STATISTICS														
				R	ECEIVIN	G				RI	JSHING				
Date	Opponent	GP	GS	Tar	Rec	Yds	Avg	Lg	TD	No	Yds	Avg	Lg	TD	
9/12	ATLANTA	1	1	7	6	108	18.0	25	0	0	0	0.0	Ō	0	
9/19	at Tennessee	1	1	4	1	9	9.0	9	0	0	0	0.0	0	0	
9/26	at Tampa Bay	1	1	3	3	34	11.3	19	1	1	-2	-2.0	-2	0	
10/3	BALTIMORE	1	1	4	2	14	7.0	9	0	0	0	0.0	0	0	
10/17	CLEVELAND	1	1	8	5	54	10.8	26	1	0	0	0.0	0	0	
10/24	at Miami	1	1	10	7	131	18.7	43	1	0	0	0.0	0	0	
10/31	at New Orleans	1	1	6	3	15	5.0	12	0	0	0	0.0	0	0	
11/8	at Cincinnati	1	1	6	3	10	3.3	8t	1	0	0	0.0	0	0	
11/14	NEW ENGLAND	1	1	1	0	0	0.0	0	0	0	0	0.0	0	0	
11/21	OAKLAND	1	1	5	3	28	9.3	13	0	0	0	0.0	0	0	
11/28	at Buffalo	1	1	8	7	107	15.3	24	0	0	0	0.0	0	0	
12/5	at Baltimore	1	1	4	1	13	13.0	13	0	0	0	0.0	0	0	
12/12	CINCINNATI	1	1	10	8	115	14.4	29	0	0	0	0.0	0	0	
12/19	N.Y. JETS	1	1	3	2	34	17.0	18	0	0	0	0.0	0	0	
12/23	CAROLINA	1	0	8	3	38	12.7	23	0	0	0	0.0	0	0	
1/2	at Cleveland	1	1	6	5	45	9.0	13	1	0	0	0.0	0	0	
SEASO	N TOTALS	16	15	87	59	755	12.8	43	5	1	-2	-2.0	-2	0	
DOCTO															
	EASON BALTIMORE	1	1	6	3	25	0.2	12	1	0	0	0.0	0	0	-
1/15		1	1	-			8.3	12	1	0	0		0	0	
1/23	N.Y. JETS	1	0	2 9	2	14 78	7.0	17	0	0	0	0.0	0	0	
2/6	vs. Green Bay	1	1		40		11.1	17	1 2	0	0	0.0	0	0	
P0515	EASON TOTALS	3	2	17	12	117	9.8	17	2	0	0	0.0	0	U	





						WAR	D'S CAR	EER TO	TALS				
				R	ECEIVII	NG				RUSHING			
Year	Team	GP	GS	Tar	Rec	Yds	Avg	Lg	TD	No Yds Avg			
2010	Pittsburgh	16	15	87	59	755	12.8	43	5	1 -2 -2.0) -2 0		
NFL To	tals	202	180	1517	954	11702	12.3	85t	83	57 428 7.5	5 39 1		
	WARD'S CAREER TOTALS POSTSEASON												
RECEIVING									RUSHING				
Year 2010	Team Pittsburgh	GP 3	GS 2	Tar 17	Rec 12	Yds 117	Avg 9.8	Lg 17	TD 2	No Yds Avg 0 0 0.0			
NFL To	tals	17	16	136	88	1181	13.4	45	10	7 31 4.4	18 0		

60 GREG WARREN LS 6-3 252 6 NORTH CAROLINA

Career Special Teams Tackles (17): 4 in 2005, 4 in '06, 4 in '07, 2 in '08, 0 in '09 and 3 in '10.

56 LAMARR WOODLEY LB 6-2 265 4 MICHIGAN

9/12 vs. Atlanta: Made his 24th consecutive start at the left outside linebacker...finished with four tackles...had one sack for 10 yards in the first guarter...marked the ninth straight game he posted at least a half-sack, which extended his team record...9/19 at Tennessee: Made his 25th consecutive start at left outside linebacker...finished with three tackles, two QB pressures, one forced fumble, one interception and one sack...marked the 10th straight game he posted at least a half-sack, which extended his team record...it was his second career interception...9/26 at Tampa Bay: Made his 26th consecutive start at left outside linebacker...had four tackles, two pass breakups and three QB pressures...did not record at least a half-sack ending his team-record for most consecutive games with a half-sack at 10 games...10/3 vs. Baltimore: Made his 35th career start at linebacker...had four tackles...was part of a defense that limited the Ravens to 70 yards rushing and forced two turnovers...10/17 vs. Cleveland: Started his 36th career game at linebacker...had four tackles...had one quarterback pressure and had two pass breakups...posted a nine-yard sack in the first quarter...was part of a defense that had five sacks, forced three Cleveland turnovers and held the Browns to 70 yards rushing...10/24 at Miami: Made his 37th career start at linebacker...had four tackles and two QB pressures...left the game in the second quarter with a hamstring injury and did not return...was part of a defense that limited the Dolphins to 64 yards rushing...10/31 at New Orleans: Started his 38th career game at linebacker...had four tackles...had one QB pressure...recovered his first fumble of the year in the fourth quarter...was part of a defense that held the Saints to 30 yards rushing, had two sacks and forced two turnovers...11/8 at Cincinnati: Made his 39th career start at linebacker...had six tackles...had two sacks...had two QB pressures...had one forced fumble...was part of a defense that held the Bengals to 54 yards rushing and had four sacks...11/14 vs. New England: Made his 40th career start at linebacker...had three tackles and one QB pressure...11/21 vs. Oakland: Made his 41st career start at linebacker...had three tackles...had two QB pressures...posted a five-yard sack and forced his third fumble of the season late in the first half...was part of a defense that had six sacks and forced three Oakland turnovers...11/28 at Buffalo: Made his 42nd career start at linebacker...had three tackles...had four QB pressures...was part of a defense that held the Bills to 74 yards rushing, had two sacks and forced two Buffalo turnovers...12/5 at Baltimore: Made his 43rd career start at linebacker...had three tackles...had four QB pressures...recovered his second fumble of the season and returned it 19 yards to set up Pittsburgh's game-winning touchdown in the fourth quarter...was part of a defense that held the Ravens to less than 50 yards rushing and had four sacks...12/12 vs. Cincinnati: Started his 44th career game at linebacker...posted a seven-yard sack in the second guarter...added a seven-yard sack in the fourth guarter...had a 14yard interception return for a touchdown in the fourth guarter...it was his third career touchdown (two fumble returns for touchdowns)...marked his third career game against the Bengals with at least two sacks...had three tackles and four QB pressures...was part of a defense that held the Bengals to 34 yards rushing, had three sacks and forced three turnovers...12/19 vs. N.Y. Jets: Made his 45th career start at linebacker...had three tackles...had two QB pressures...was part of a defense that held the Jets to less than 300 yards of total offense...12/23 vs. Carolina: Made his 46th career start at LB...had one QB pressure and one pass breakup...had four tackles...was part of a defense that held the Panthers to 119 total yards, had four sacks and forced two turnovers...1/2 at Cleveland: Made his 47th career start at LB...had one tackle...had one sack, giving him 10 on the season...was part of a defense that held the Browns to 43 yards rushing, had four sacks and forced three Browns' interceptions...AFC Divisional Game 1/15 vs. Baltimore: Played in his





fifth career postseason game and made his fourth career postseason start at LB...finished with three tackles...posted a five-yard sack in the first quarter, giving him nine sacks in his first five career postseason games...recovered his first career fumble in the postseason in the third quarter...was part of a defense that held the Ravens to 35 yards rushing, had five sacks and forced three turnovers...**AFC Championship Game 1/23 vs. N.Y. Jets:** Made his fifth career postseason start at LB...had five tackles...had one QB pressure and one pass breakup...had a seven-yard sack and now has 10 career postseason sacks, including at least one in each of his first six games...became the first player in the NFL to post at least one sack in six straight postseason games, surpassing Jason Buck (5 consecutive)...became just the 10th player to register 10 career postseason sacks since 1982...reached double-digits in sacks in just six games, the fewest number of playoff games to record at least 10 sacks since 1982...**Super Bowl XLV 2/6 vs. Green Bay:** Made his sixth career postseason start at LB...finished with three tackles and two QB pressures...had a six-yard sack, giving him three career sacks in the Super Bowl, which ties him for second place all-time on career sacks in the Super Bowl...was part of a defense that had three sacks and held the Packers to 55 yards rushing.

WOODLEY'S GAME-BY-GAME STATISTICS Date Opponent GP GS T AT TOT Sacks Yds Int/Yds PD FF FR													
Date	Opponent	GP	GS	Т	AT	тот	Sacks	Yds	Int/Yds	PD	FF	FR	
9/12	ATLANTA	1	1	2	1	3	1.0	10.0	0/0	0	0	0	
9/19	at Tennessee	1	1	2	1	3	1.0	5.0	1/8	0	1	0	
9/26	at Tampa Bay	1	1	3	1	4	0.0	0.0	0/0	2	0	0	
10/3	BALTIMORE	1	1	3	1	4	0.0	0.0	0/0	0	0	0	
10/17	CLEVELAND	1	1	3	1	4	1.5	9.0	0/0	2	0	0	
10/24	at Miami	1	1	2	2	4	0.0	0.0	0/0	0	0	0	
10/31	at New Orleans	1	1	3	1	4	0.0	0.0	0/0	0	0	1	
11/8	at Cincinnati	1	1	6	0	6	2.0	16.0	0/0	0	1	0	
11/14	NEW ENGLAND	1	1	2	1	3	0.0	0.0	0/0	0	0	0	
11/21	OAKLAND	1	1	1	2	3	1.0	5.0	0/0	0	1	0	
11/28	at Buffalo	1	1	3	0	3	0.0	0.0	0/0	0	0	0	
12/5	at Baltimore	1	1	2	1	3	0.0	0.0	0/0	0	0	1	
12/12	CINCINNATI	1	1	2	1	3	2.0	14.0	1/14	0	0	0	
12/19	N.Y. JETS	1	1	3	0	3	0.0	0.0	0/0	0	0	0	
12/23	CAROLINA	1	1	3	1	4	0.5	3.0	0/0	1	0	0	
1/2	at Cleveland	1	1	1	0	1	1.0	3.0	0/0	0	0	0	
SEASO	N TOTALS	16	16	41	14	55	10.0	68.0	2/22	5	3	2	
POSTS	EASON												
1/15	BALTIMORE	1	1	1	2	3	1.0	5.0	0/0	0	0	1	
1/23	N.Y. JETS	1	1	4	1	5	1.0	7.0	0/0	1	0	0	
2/6	vs. Green Bay	1	1	3	0	3	1.0	6.0	0/0	0	0	0	
POSTS	EASON TOTALS	3	3	8	3	11	3.0	18.0	0/0	1	0	1	
						WOOD	EY'S C		TOTALS				
Year	Team	GP	GS	т	AT	TOT	Sacks	Yds	Int/Yds	PD	FF	FR	
2010	Pittsburah	16	16	41	14	55	10.0	68.0	2/22	5	3	2	
NFL To		60	47	165	65	230	39.0	272.5	3/28	12	7	7	
						WOOL			TOTALS				
POSTSEASON Year Team GP GS T AT TOT Sacks Yds Int/Yds PD F											FF	FR	
2010	Pittsburgh	3	3	8	3	11	Sacks 3.0	18.0	0/0	Р D 1	гг 0	гк 1	
NFL To		<u> </u>	6	24	<u> </u>	33	<u> </u>	67.0	0/0	2	1	1	
		•	•		v			0.10	010	-	•	•	
07 18	SON WORLINS	•											

97 JASON WORILDS

LB 6-2 262 R VIRGINIA TECH

9/12 vs. Atlanta: Made his NFL debut on special teams...had a team-high three special teams tackles...9/19 at Tennessee: Was inactive due to a shoulder injury...9/26 at Tampa Bay: Saw action on special teams for the third consecutive game...also saw action at the outside linebacker position...had one tackle...recorded his first career sack in the fourth quarter...10/3 vs. Baltimore: Saw action on special teams for the second consecutive game...had two special teams tackles...10/17 vs. Cleveland: Saw action on special teams for the third consecutive game...had four QB pressures...had one special teams tackle...was part of a defense that held Miami to 64 yards rushing...10/31 at New Orleans: Saw action on special teams for the fifth consecutive game...had one special teams tackles...11/8 at Cincinnati: Saw action on special teams for the seventh game in his career...had three special teams tackles...recovered his first fumble of his career during the opening kickoff...11/14 vs. New England: Saw action on special teams for the eighth game in his career...had one special teams tackle... 11/21 vs. Oakland: Saw action at linebacker and on special teams for the ninth game this season...had one tackle....11/28 at Buffalo: Saw action on special teams for the 11th game this season....had wo special teams tackle.....12/19 vs. N.Y. Jets: Saw





action on special teams for the 13th game this season...had one special teams tackle...**12/23 vs. Carolina:** Saw action on special teams for the 14th game this season...left the game prior to halftime with a knee injury and did not return...**1/2 at Cleveland:** Was inactive due to a knee injury...**AFC Divisional Game 1/15 vs. Baltimore:** Was inactive...**AFC Championship Game 1/23 vs. N.Y. Jets:** Saw action on special teams for his first career postseason contest...**Super Bowl XLV 2/6 vs. Green Bay:** Was inactive.

WORILDS' GAME-BY-GAME STATISTICS													
Date	Opponent	GP	GS	Т	AT	тот	Sacks	Yds	Int/Yds	PD	FF	FR	
9/12	ATLANTA	1	0	0	0	0	0.0	0.0	0/0	0	0	0	
9/19	at Tennessee					II	VACTIVE						
9/26	at Tampa Bay	1	0	1	0	1	1.0	7.0	0/0	0	0	0	
10/3	BALTIMORE	1	0	0	0	0	0.0	0.0	0/0	0	0	0	
10/17	CLEVELAND	1	0	0	0	0	0.0	0.0	0/0	0	0	0	
10/24	at Miami	1	0	0	0	0	0.0	0.0	0/0	0	0	0	
10/31	at New Orleans	1	0	0	0	0	0.0	0.0	0/0	0	0	0	
11/8	at Cincinnati	1	0	0	0	0	0.0	0.0	0/0	0	0	0	
11/14	NEW ENGLAND	1	0	0	0	0	0.0	0.0	0/0	0	0	0	
11/21	OAKLAND	1	0	1	0	1	1.0	6.0	0/0	0	0	0	
11/28	at Buffalo	1	0	0	0	0	0.0	0.0	0/0	0	0	0	
12/5	at Baltimore	1	0	0	0	0	0.0	0.0	0/0	0	0	0	
12/12	CINCINNATI	1	0	0	0	0	0.0	0.0	0/0	0	0	0	
12/19	N.Y. JETS	1	0	0	0	0	0.0	0.0	0/0	0	0	0	
12/23	CAROLINA	1	0	0	0	0	0.0	0.0	0/0	0	0	0	
1/2	at Cleveland					I	VACTIVE						
SEASO	N TOTALS	14	0	2	0	2	2.0	13.0	0/0	0	0	0	
POSTS	EASON												
1/15	BALTIMORE						VACTIVE						
1/23	N.Y. JETS	1	0	0	0	0	0.0	0.0	0/0	0	0	0	
2/6	vs. Green Bay		INACTIVE										
POSTS	EASON TOTALS	1	0	0	0	0	0.0	0.0	0/0	0	0	0	
						WOR	ILDS' CA	REER T	OTALS				
Year	Team	GP	GS	т	AT	тот	Sacks	Yds	Int/Yds	PD	FF	FR	
2010	Pittsburgh	14	0	2	0	2	2.0	13.0	0/0	0	0	0	
NFL To		14	Ő	2	Ő	2	2.0	13.0	0/0	Ő	Ő	Ő	

Career Special Teams Tackles (16): 16 in '10.

						WOR	ILDS' CA POSTS	REER T				
Year	Team	GP	GS	т	AT	TOT	Sacks	Yds	Int/Yds	PD	FF	FR
2010	Pittsburgh	1	0	0	0	0	0.0	0.0	0/0	0	0	0
NFL Totals		1	0	0	0	0	0.0	0.0	0/0	0	0	0

Pittsburgh Steelers



Supplemental Bios

Flozell Adams – OT

HEIGHT – 6-7 WEIGHT – 339 COLLEGE – Michigan State BORN – May 18, 1975 BIRTHPLACE – Chicago, Illinois HOW ACQUIRED – FA '10 NFL EXPERIENCE – 13th Year

PRO (182-178/7-7): Signed with the Steelers just before training camp on July 29, 2010 to provide depth at offensive tackle...originally drafted by the Dallas Cowboys in the second round (38th overall) of the 1998 NFL Draft...released by the Cowboys on April 2, 2010...has started 178 career games and all seven postseason games for the Cowboys since his rookie season in 1998...was selected to five Pro Bowls (2003, 2004, Pro Bowl starter 2006-2008) and made All-Pro Second-team for the first and only time in his career in 2007...has three career blocked field goals and four career blocked extra points.

2009: (16-16/2-2): Started all 16 games including the two postseason contests at left tackle...helped block for an offense that accumulated 6,390 yards, the first time the club topped 6,000 yards in a season...blocked for QB Tony Romo's club records for attempts (550), completions (347), passing yards (4,483) and 300-yard games (8)...paved the way for Cowboys' running backs to rush for 2,103 yards (131.4 yards-pergame), which was seventh best in the NFL.

2008: (16-16/0-0): Started all 16 games at left tackle...earned his fifth Pro Bowl berth...helped block for the Cowboys' offense to average 344.5 yards-per-game, which was 13th best in the NFL.

2007: (16-16/1-1): Started all 16 games at left tackle including the lone postseason contest...named a starter for the NFC Pro Bowl squad...second team All-Pro selection by the *Associated Press..*.helped block for a Cowboys' squad to average 28.4 points-per-game and 365.7 yards-per-game, which was third best in the NFL...blocked for a Cowboys' team that averaged 256.6 yards-per-game, which was fourth best in the NFL.

2006: (16-16/1-1): Started all 16 games at left tackle including the lone postseason contest...returned from a 2005 season-ending right knee ACL surgery...named to his third Pro Bowl squad...blocked for a team that averaged 26.6 points-per-game...blocked for a team that had two 1,000-yard receivers and a 1,000 yard rusher.

2005: (6-6/0-0): Started six games at left tackle before tearing his ACL against the New York Giants on October 16, 2005...missed the rest of the season on the Reserve/Injured list.

2004: (16-16/0-0): Started all 16 games at left tackle...named to the NFC Pro Bowl roster...paved the way for rookie running back Julius Jones to have a stellar season.

2003: (16-16/1-1): Started all 16 games at left tackle including the lone postseason contest...named an NFC Pro Bowl starter...helped Dallas' total offense increase by 50 yards-per-game from the previous season...helped the club to a 10-6 record after three straight 5-11 seasons.

2002: (16-16/0-0): Started all 16 games at left tackle...only offensive lineman to start and finish every game...paved the way for Emmit Smith to become the NFL's all-time leading rusher against Seattle on October 27, 2002...Smith's record breaking run came on Adams' left side of the line.

2001: (16-16/0-0): Started all 16 games at left tackle...paved the way for Dallas to finish third in the NFL in rushing yards per game (136.5)...blocked for running backs to rush for 2,184 yards...part of an offensive line that allowed only 34 sacks.

2000: (16-16/0-0): Started all 16 games at left tackle...part of an offensive line that allowed only 35 sacks...helped block for Emmit Smith to rush for 1,203 yards and surpass 1,000 yards for the 10th consecutive season.

1999: (16-16/1-1): Started all 16 games at left tackle including the lone postseason contest...the only Dallas offensive lineman to start all 16 games...line only allowed 24 sacks, the second fewest in the NFL...blocked for Emmit Smith to rush for 1,397 yards.

1998: (16-12/1-1): Played in all 16 games and started 12 switching between guard and tackle...started the lone postseason contest...earned All-Rookie honors...played a key role on the line that allowed only 19 sacks, the fewest in the NFL.

Personal: Attended Proviso West High School in Maywood, Illinois...a two year starter on the offensive line...an all-American and all-state selection...lettered three times in wrestling and four times in track and field...is a cousin of former NBA guard Hersey Hawkins...nickname is "The Hotel"... Full name: Flozell Adams.

Shaun Suisham – K

HEIGHT – 6-0 WEIGHT – 200 COLLEGE – Bowling Green BORN – December, 29, 1981 BIRTHPLACE – Wallaceburg,Ont. HOW ACQUIRED – FA '10 NFL EXPERIENCE – 6th Year

.

PRO (57-0/2-0): Signed by the Steelers on November 16, 2010...released by the St. Louis Rams on August 17, 2010...signed by the Rams on August 13, 2010...released by the Cleveland Browns on June 17, 2010...signed by the Cleveland Browns on May 18, 2010...signed by the Dallas Cowboys on December 21, 2009...released by the Washington Redskins on December 8, 2009...added to the Redskins' 53-man roster on December 2, 2006...signed to the Redskins practice squad on November 26, 2006...released by the San Francisco 49ers on October 31, 2006...signed to the San Francisco 49ers' practice squad on October 24, 2006...released from the Cowboys' practice squad on October 17, 2006...signed to the Cowboys' practice squad on October 14, 2006...released by the Cowboys on October 12, 2006...re-signed with the Cowboys on December 26, 2005...released by the Cowboys on November 19, 2005...promoted to the Cowboys' 53-man roster on October 24, 2005...re-signed to the Cowboys' practice squad on October 18, 2005...released by the Cowboys' 53-man roster on October 24, 2005...re-signed to the Cowboys' practice squad on October 18, 2005...released by Dallas on October 11, 2005...signed to the Cowboys' practice squad on October 18, 2005...released by Dallas on October 11, 2005...signed to the Cowboys' practice squad on October 18, 2005...released by Dallas on October 11, 2005...signed to the Cowboys' practice squad on October 18, 2005...released by Dallas on October 11, 2005...signed to the Cowboys practice squad on October 18, 2005...released by Dallas on October 11, 2005...signed to the Cowboys' practice squad on October 18, 2005...orginally signed with the Steelers as a rookie free agent on April 28, 2005...has made 79.1 percent (87 of 110) of his field goals and 101 of 103 extra points (98.1 percent) during his career.

2009 (14-0/1-0): Was 20-for-24 on FGs and 25-of-26 on PATs...played in 12 games for the Washington Redskins, going 18-for-21 before being released...played for Dallas in the final two regular-season games and the lone postseason game...went 2-for-3 on FGs in the regular season...went 1-for-3 in the postseason game.

2008 (16-0/0-0): Kicked in all 16 games for the Redskins...was 26-for-36 on FGs and 25-for-25 on PATs.

2007 (16-0/1-0): Kicked in all 16 games and in the lone postseason contest for the Redskins...was 29-for-35 on FGs and 29-for-30 on PATs...had career highs in FGs (29), FG attempts (35), PATs made (29) and PAT attempts (30).

2006 (8-0/0-0): Kicked in three games for the Cowboys and five for the Redskins...was 9-for-11 on FGs and 14-for-14 on PATs...was 1-for-2 and 2-for-2 on PATs for the Cowboys...was 8-for-9 on FGs and 12-for-12 on PATs for the Redskins.

2005 (3-0/0-0): Kicked in three games for the Cowboys...was 3-for-4 on FGs and 8-for-8 on PATs.

College: Left Bowling Green as the school's all-time leading scorer (361 points), while also holding the Falcons record with 45 career field goals and notching 31 touchbacks on kickoffs...earned second team All-MAC honors as a senior...finished 12th in the nation in scoring with a 9.3 points-per-game average...was a Lou Groza Award semifinalist after setting the all-time NCAA I-A record for extra points made (226-233).

Personal: Graduated from Wallaceburg, Ontario, Secondary School after being named the 1999 Conference Offensive MVP, setting school and Ontario field goal records...son of Wendy and Rick Suisham. Full name: Shaun Christopher Suisham.

SCORI	NG											
Year	Team	G	FG	FGA	Pct	Lg	Blk	XP	XPA	Pct	Blk	Pts
2005	Dallas	3	3	4	.750	22	0	8	8	1.00	0	17
2006	Dallas/Washington	8	9	11	.818	52	0	14	14	1.00	0	41
2007	Washington	16	29	35	.829	50	0	29	30	.967	0	116
2008	Washington	16	26	36	.722	50	1	25	25	1.00	0	103
2009	Washington/Dallas	14	20	24	.833	48	0	25	26	.962	0	74
2010	Pittsburgh	0	0	0	.000	0	0	0	0	.000	0	0
NFL To	otals	57	87	110	.791	52	1	101	103	.981	0	362
FIELD	GOALS											
Year	Team	1-19	Pct	20-29	Pct	30-39	Pct	40-49	Pct	50+	Pct	
2010	Pittsburgh	0-0	.000	0-0	.000	0-0	.000	0-0	.000	0-0	.000	
NFL To	otals	0-0	.000	30-31	.968	26-33	.788	28-37	.757	3-9	.333	

SUISHAM'S CAREER TOTALS

Jeremy Kapinos – P

HEIGHT – 6-1 WEIGHT – 233 COLLEGE – Penn State BORN – August 23, 1984 BIRTHPLACE – West Point, N.Y. HOW ACQUIRED – FA '10 NFL EXPERIENCE – 3rd Year

PRO (22-0/1-0): Signed by the Steelers on December 7, 2010 to replace injured P Daniel Sepulveda...waived by the Indianapolis Colts on November 3, 2010...signed by the Colts on October 25, 2010...signed by the Green Bay Packers on December 3, 2008...released by the New York Jets on June 10, 2008...signed to the Jets' active roster on December 22, 2007...signed to the Jets' practice squad on November 27, 2007...released by the Jets on August 2, 2007...originally signed as an undrafted rookie with the Jets in 2007.

2010 (1-0/0-0): Punted in one game for the Colts before being released...averaged 44.5 yards on four punts, including a long of 55 yards and two punts placed inside the opponent's 20-yard line...posted a 37.0 net average for the game.

2009 (16-0/1-0): Averaged 43.8 yards on 66 punts for the Green Bay Packers...had 15 punts placed inside the opponent's 20-yard line...had one punt for 47 yards in the lone postseason contest.

2008: (4-0/0-0): Signed with the Packers as a free agent in early December...averaged 39.1 yards on 17 punts during the final four games of the season.

2007: (1-0/0-0): Re-signed with the Jets late in the season after being released in training camp...played in the final game of the season at Tennessee...averaged 41.6 yards on five punts.

College: Majored in Recreation, Park and Tourism Management...a four-year punter at Penn State (2003-2006)...holds the school record for most punting yards in a career (10,476), and his career average of 41.7 yards on 251 punts ranks tied for fourth in school history...averaged between 41.3 and 41.9 yards per punt each season...did not have a punt blocked in his final three years...placed 76 punts inside the opponent's 20-yard line...earned Big Ten Conference special teams player of the week honors four times. **2006**: Was a Ray Guy Award finalist and a third-team All-America selection by The Associated Press...averaged 41.9 yards on 61 punts, with 21 inside the 20-yard line. **2005**: Averaged 41.3 yards on 61 punts, with 22 inside the 20-yard line. **2004**: Averaged 41.8 yards on 61 punts, with 20 inside the 20-yard line...had a career long 78-yard punt, which is the second-longest punt in school history. **2003**: Posted school freshman-record 41.9 yard average on 68 punts with 13 downed inside the 20-yard line.

Personal: A two-sport standout at West Springfield High School in Springfield, Va....named all-district, all-region and second team All-MET by *The Washington Post*, as well as all-state by the Virginia High School Coaches Association...averaged 46 yards per punt, with a long of 75 yards...son of David Kapinos. Full Name: Jeremy David Kapinos.

KAPINOS' CAREER TOTALS

						Орр						
Year	Team	G	No	Yds	Avg	Ret	Yds	Net	ΤВ	ln 20	Lg	Blk
2010	Indianapolis	1	4	178	44.5	3	10	37.0	1	2	55	0
2009	Green Bay	16	66	2891	43.8	40	403	34.1	10	15	58	1
2008	Green Bay	4	17	667	39.2	9	60	34.5	1	7	55	0
2007	N.Y. Jets	1	5	208	41.6	1	6	36.4	1	2	48	0
NFL To	otals	22	92	3944	42.9	53	479	34.8	13	26	58	1



Preseason

Statistics

Preseason Cumulative (Offensive) Statistics
 Preseason Defensive/Special Teams Stats
 Preseason Starting Lineups

PITTSBURGH STEEL	ERS / PRESEASON /	' WEEK 5 / TH	HROUGH THURSDAY, SE	PTEMBER 2, 2010
WON 3, LOST 1			* RUSHING	No. Yds Avg Long TD
08/14 W 23- 7	Detroit	55,248		39 183 4.7 40 1
08/21 W 24-17	at New York Giar	nts 76,469	Redman	28 140 5.0 31 2
08/29 L 17-34	at Denver	73,054		14 91 6.5 29 0
09/02 W 19- 3	Carolina		Mendenhall	23 63 2.7 11 0
	Pitt.	Opp.	Moore	15 60 4.0 17 0
TOTAL FIRST DOWN		63	Vincent	11 47 4.3 18 0
Rushing	33 34	20 34	Wright Leftwich	$\begin{array}{cccccccccccccccccccccccccccccccccccc$
Passing Penalty	8	9	Brown	$\begin{array}{cccccccccccccccccccccccccccccccccccc$
3rd Down: Made	-	13/47	Roethlisberger	1 0 0.0 0 0 0 0 0 0 0
3rd Down Pct.	36.2	27.7	Batch	
4th Down: Made		1/3	Randle El	2 -10 -5.0 3 0
4th Down Pct.	50.0	33.3	TEAM	145 621 4.3 40 4
POSSESSION AVG.	31:41	28:19	OPPONENTS	103 408 4.0 43 3
TOTAL NET YARDS	1326	958	* RECEIVING	No. Yds Avg Long TD
Avg. Per Game	331.5	239.5	Sanders	9 149 16.6 25 1
Total Plays	238	225	Brown	9 121 13.4 68t 2
Avg. Per Play	5.6	4.3	Wallace	6 150 25.0 68t 1
NET YARDS RUSHIN		408	Miller	5 50 10.0 13 0
Avg. Per Game	155.3	102.0	Battle	4 81 20.3 51 0
Total Rushes	145	103	Randle El	3 37 12.3 17 0
NET YARDS PASSIN	G 705 176.3	550 137.5	Moore	3 32 10.7 14 0 3 19 6.3 9 0
Avg. Per Game Sacked/Yards L		137.5 9/65	Ward Vincent	$\begin{array}{cccccccccccccccccccccccccccccccccccc$
Gross Yards	754	615	Spaeth	2 28 14.0 20 0 2 27 13.5 18 0
Att./Completio		113/68	Grisham	2 17 8.5 13 0
Completion Pct		60.2	Redman	2 17 8.5 13 0
Had Intercepte		4	Summers	2 8 4.0 6 0
PUNTS/AVERAGE	18/49.5	20/48.9	Johnson	1 16 16.0 16 0
NET PUNTING AVG.	18/39.2	20/41.2	Mendenhall	1 8 8.0 8 0
PENALTIES/YARDS	26/221	30/249	Dwyer	1 -6 -6.0 -6 0
FUMBLES/BALL LOS		2/1	TEAM	55 754 13.7 68t 4
TOUCHDOWNS	8	7	OPPONENTS	68 615 9.0 45 2
Rushing	4	3	* INTERCEPTIONS	No. Yds Avg Long TD
Passing	4 0	2 2	Butler	$\begin{array}{cccccccccccccccccccccccccccccccccccc$
Returns * SCORE BY PERIO	-	Q4 OT PTS	Burnett	$\begin{array}{cccccccccccccccccccccccccccccccccccc$
TEAM	9 30 20		Gay	1 0 0.0 0 0
OPPONENTS	7 24 3		TEAM	4 68 17.0 40 0
	D-Ru-Pa-Rt K-PAT		OPPONENTS	4 125 31.3 77t 2
	0 0 0 0 8/8		* PUNTING	No. Yds Avg Net TB In Lg B
Brown	2 0 2 0	0 12	Sepulveda	18 891 49.5 39.2 1 7 59 0
Redman	2 2 0 0		TEAM	18 891 49.5 39.2 1 7 59 0
·· 2 -	1 1 0 0		OPPONENTS	20 977 48.9 41.2 1 5 60 0
	1 0 1 0		* PUNT RETURNS	Ret FC Yds Avg Long TD
	1 0 1 0		Brown	7 0 80 11.4 23 0
5	1 1 0 0 8 4 4 0 8/8	0 6 9/90 83	Logan Sanders	$\begin{array}{cccccccccccccccccccccccccccccccccccc$
	7 3 2 2 7/7	4/60 61		$14 \ 1 \ 134 \ 9.6 \ 23 \ 0$
2-Pt Conv: TM 0-		1/ 0 0 01	OPPONENTS	10 6 166 16.6 62 0
	2, Burnett 1, Ea	ason 1,	* KICKOFF RETURNS	No. Yds Avg Long TD
	t 1, Smith 1, I.		Logan	6 126 21.0 35 0
R. Williams 1, T			Brown	3 74 24.7 26 0
FUM/LOST: Dixon			TEAM	9 200 22.2 35 0
Mendenhall 1/0,	Moore 1/0, Summer	rs 1/0	OPPONENTS	18 371 20.6 34 0
			* FIELD GOALS	1-19 20-29 30-39 40-49 50+
			Reed	0/0 1/1 7/7 1/1 0/0
			TEAM OPPONENTS	0/ 0 1/ 1 7/ 7 1/ 1 0/0 0/ 0 1/ 1 1/ 1 1/ 2 1/2
				0/0 1/1 1/1 1/2 1/2 G)(26G)(33G)(33G,43G,31G,32G)
				26G)(33G)(33G,43G,31G,32G)
			OPP: (42N)(42G)(39	
			(, ((, ())	
* PASSING	Att Cmp	o Yds Cmp%	Yds/Att TD TD% I	int Int% Long Sack/Lost Rating
Dixon				2 6.3 68t 3/ 19 99.3
Leftwich		.1 181 45.8		0 0.0 68t 2/ 18 85.6
Roethlisberger		4 182 70.0		1 5.0 47 2/ 12 77.5
Batch		7 64 70.0		1 10.0 20 0/ 0 80.8 4 7 605 7/ 40 80.0
TEAM		55 754 64.0		4 4.7 68t 7/ 49 88.0
OPPONENTS	113 6	58 615 60.2	2 5.44 2 1.8	4 3.5 45 9/ 65 66.1

2010 PITTSBURGH STEELERS PRESEASON DEFENSIVE/SPECIAL TEAMS STATISTICS

				Sacks/		Int./									
Player	U	Α	Tot	Yds.	QH/P	Yards	PD	FF	FR	<u> </u>	Α	Tot	FF	FR	BL
Sylvester	13	8	21	2/21	3	0/0	2	0	0	2	1	3	0	0	0
Williams	13	3	16	1/4	2	0/0	0	0	0	2	0	2	0	0	0
Cromartie-Smith	10	5	15	0/0	0	0/0	1	0	1	0	0	0	0	0	0
Timmons	12	2	14	0/0	4	0/0	0	0	0	0	0	0	0	0	0
Fox	11	2	13	0/0	1	0/0	1	0	0	2	1	3	0	0	0
Foote	9	4	13	0/0	1	0/0	0	0	0	0	0	0	0	0	0
Mundy	9	4	13	0/0	0	0/0	1	0	0	0	1	1	0	0	0
Butler	9	2	11	0/0	1	1/40	3	0	0	1	0	1	0	0	0
Madison	6	4	10	0/0	0	0/0	1	0	0	2	1	3	0	0	0
Polamalu	6	4	10	0/0	0	0/0	0	0	0	0	0	0	0	0	0
Lewis	8	1	9	0/0	0	0/0	4	0	0	0	0	0	0	0	0
Allen	7	2	9	0/0	0	0/0	1	0	0	1	0	1	0	0	0
Thornton	5	4	9	0/0	Ō	0/0	0	1	Ō	Ó	1	1	Ō	Ō	0
Burnett	7	1	8	1/6	0 0	1/25	2	Ó	Ō	Ō	0 0	Ó	Ō	Õ	0
Farrior	6	2	8	0/0	Ũ	0/0	0	Õ	Õ	Ō	Õ	õ	Õ	Õ	Ő
Smith	5	1	6	1/8	5	0/0	0	Ő	Ő	Ö	0	0 0	Ő	õ	0
Hoke	5	1	6	0/0	1	0/0	0	0	0	0	0	0	0	0	0
Bailey	4	2	6	0/0	0	0/0	0	0	0		0	1	0	0	0
Taylor	3	2	6	1/10	1	0/0	0	0	0		0	0	0	0	0
	5	0	5	1/10		0/0		0	0	0	0	0	0	0	
Eason					5		0								0
Paxson	5	0	5	1/7	3	0/0	0	0	0	0	0	0	0	0	0
Clark	4	1	5	0/0	0	1/0	1	0	0	0	0	0	0	0	0
Harris	1	4	5	0/0	3	0/0	0	0	0	0	0	0	0	0	0
McFadden	4	0	4	0/0	0	0/0	0	0	0	0	0	0	0	0	0
Gibson	3	1	4	0/0	2	0/0	0	0	0	3	0	3	0	0	0
Gay	2	2	4	0/0	1	1/0	2	0	0	1	0	1	0	0	0
Worthington	3	0	3	0/0	1	0/0	0	0	0	0	0	0	0	0	0
Keisel	2	1	3	0/0	1	0/0	0	0	0	0	0	0	0	0	0
Worilds	1	2	3	0/0	4	0/0	0	0	0	0	1	1	0	0	0
Hood	1	2	3	0/0	1	0/0	0	0	0	0	0	0	0	0	0
Renkart	2	0	2	1/0	1	0/0	0	0	0	0	0	0	0	0	0
Pittman	1	1	2	0/0	0	0/0	0	0	0	1	1	2	0	0	0
Hampton	1	0	1	0/0	1	0/0	0	0	0	0	0	0	0	0	0
Harrison	1	0	1	0/0	1	0/0	0	0	0	0	0	0	0	0	0
Woodley	0	1	1	0/0	0	0/0	0	0	0	0	0	0	0	0	0
Summers	0	0	0	0/0	0	0/0	0	0	0	2	2	4	0	0	0
Logan	0	0	0	0/0	0	0/0	0	0	0	1	2	3	0	0	0
London	Õ	Õ	Ő	0/0	Õ	0/0	Õ	Õ	Õ	2	0	2	Õ	Õ	Ő
Stewart	Õ	Õ	Ő	0/0	Ő	0/0	Ũ	Õ	Õ	2	Õ	2	Õ	Õ	0
Vincent	Ő	Õ	Ő	0/0	0	0/0	Ő	Ő	Õ		Õ	1	Õ	Õ	Ő
Bright	0	0	0	0/0	0	0/0	0	Ő	0		Ő	1	0	õ	Ő
Redman	0	0	0	0/0	0	0/0	0	0	0		0	1	0	0	0
		0	0	0/0		0/0		0	0			1	0		
Sepulveda Sanders	0 0	0	0	0/0	0 0	0/0	0 0	0	0		0 0	1	0	0 0	C
								-				1	-	-	
McHugh	0	0	0	0/0	0	0/0	0	0	0		0	1	0	0	C
Sepulveda	0	0	0	0/0	0	0/0	0	0	0	1	0	1	0	0	C
Battle	0	0	0	0/0	0	0/0	0	0	0	0	1	1	0	0	0
Reed	0	0	0	0/0	0	0/0	0	0	0	0	1	1	0	0	0
OTALS	187	71	258	9/65	43	4/65	21	1	1	31	13	44	0	0	0
PPONENTS	174	75	249	7/50	15	4/125	13	2	0	19	14	33	0	0	0

2010 PRESEASON STARTING LINEUPS

OFFENSE

Opponent

	<u>WR</u>	<u>LT</u>	<u>LG</u>	<u>C</u>	<u>RG</u>	<u>RT</u>	<u>TE</u>	<u>WR</u>	<u>QB</u>	<u>RB</u>	<u>FB</u>
<u>Preseason</u>											
DETROIT (8/14)	Wallace	Starks	Kemoeatu	Hartwig	Essex	Adams	Miller	Ward	Leftwich	Mendenhall	Spaeth (TE)
At N.Y. Giants (8/21)	Wallace	Starks	Kemoeatu	Hartwig	Essex	Adams	Miller	Ward	Roethlisberger	Mendenhall	Summers
At Denver (8/29)	Wallace	Starks	Kemoeatu	Pouncey	Essex	Adams	Miller	Ward	Roethlisberger	Mendenhall	Spaeth (TE)
CAROLINA (9/2)	Wallace	Starks	Kemoeatu	Pouncey	Essex	Adams	Miller	Ward	Roethlisberger	Mendenhall	Summers

2010 PRESEASON STARTING LINEUPS

DEFENSE

Opponent

	<u>LE</u>	<u>NT</u>	<u>RE</u>	LOLB	LILB	<u>RILB</u>	ROLB	<u>LCB</u>	<u>RCB</u>	<u>SS</u>	<u>FS</u>
Preseason											
DETROIT (8/14)	Smith	Hampton	Keisel	Woodley	Farrior	Timmons	Harrison	Taylor	McFadden	Polamalu	Clark
At N.Y. Giants (8/21)	Smith	Hampton	Keisel	Woodley	Farrior	Timmons	Harrison	Taylor	McFadden	Polamalu	Clark
At Denver (8/29)	Smith	Hampton	Keisel	Woodley	Farrior	Timmons	Harrison	Taylor	Lewis	Polamalu	Allen
CAROLINA (9/2)	Smith	Hampton	Keisel	Woodley	Foote	Fox	Timmons	Taylor	Gay	Polamalu	Clark



2010 Regular Season Statistics

- Cumulative (Offensive) Statistics
- Defensive/Special Teams Stats
- Starting Lineups
- Player Participation
- Individual Highs
- Drive Engineering
 - **Scoring Drives**
 - **Third Down/Fourth Down Conversions**

			V TANKIADY 2 2011	
PITTSBURGH STEELERS / W WON 12, LOST 4	EEK 17 / THROUG	H SUNDA	* RUSHING	No. Yds Avg Long TD
09/12 W 15- 9 OT Atlant	a	63,609	Mendenhall	324 1273 3.9 50t 13
	inessee	69,143	Redman	52 247 4.8 23 0
	npa Bay	61,036	Roethlisberger	34 176 5.2 31 2
10/03 L 14-17 Baltim 10/17 W 28-10 Clevel		64,729 65,168	Moore Wallace	$\begin{array}{rrrrrrrrrrrrrrrrrrrrrrrrrrrrrrrrrrrr$
10/24 W 23-22 at Mia		69,867	Dixon	5 39 7.8 19 0 5 32 6.4 21 0
	v Orleans	70,011	Batch	7 30 4.3 24 0
11/08 W 27-21 at Cin	cinnati	65,626	Dwyer	9 28 3.1 7 0
11/14 L 26-39 New En	•	64,359	Randle El	1 2 2.0 2 0
11/21 W 35- 3 Oaklan 11/28 W 19-16 OT at Buf		64,987 69,642	Ward TEAM	1 -2 -2.0 -2 0 471 1924 4.1 50t 15
	timore	71,418	OPPONENTS	333 1004 3.0 24 5
12/12 W 23- 7 Cincin		57,501	* RECEIVING	No. Yds Avg Long TD
	ork Jets	62,568	Wallace	60 1257 21.0 56t 10
12/23 W 27- 3 Caroli		61,748	Ward	59 755 12.8 43 5
	veland Pitt. Opp.	68,303	Miller Sanders	$\begin{array}{rrrrrrrrrrrrrrrrrrrrrrrrrrrrrrrrrrrr$
TOTAL FIRST DOWNS		272	Moore	26 205 7.9 29 0
Rushing	106	61	Mendenhall	23 167 7.3 24 0
Passing		L82	Randle El	22 253 11.5 34 0
Penalty	14	29	Brown	16 167 10.4 26 0
3rd Down: Made/Att 3rd Down Pct.	94/218 70/2 43.1	33.5	Spaeth Redman	9 80 8.9 13 1 9 72 8.0 16t 2
4th Down: Made/Att		/16	Johnson	4 46 11.5 25 0
4th Down Pct.	40.0	62.5	TEAM	298 3890 13.1 56t 22
POSSESSION AVG.		:07	OPPONENTS	363 3744 10.3 67 15
TOTAL NET YARDS		129	* INTERCEPTIONS	No. Yds Avg Long TD
Avg. Per Game Total Plays		276.8 974	Polamalu Clark	$\begin{array}{cccccccccccccccccccccccccccccccccccc$
Avq. Per Play	5.6	4.5	Woodley	2 22 11.0 14t 1
NET YARDS RUSHING	1924 10	004	I. Taylor	2 9 4.5 9 0
Avg. Per Game	120.3	62.8	Timmons	2 5 2.5 5 0
Total Rushes		333	Harrison	$\begin{array}{cccccccccccccccccccccccccccccccccccc$
NET YARDS PASSING Avg. Per Game		125 214.1	McFadden Keisel	2 -3 -1.5 0 0 1 79 79.0 79t 1
Sacked/Yards Lost	43/289 48/3		Madison	1 -1 -1.0 -1 0
Gross Yards	3890 31	744	TEAM	21 248 11.8 79t 3
-	79/298 593/3		OPPONENTS	9 122 13.6 62 1
Completion Pct. Had Intercepted	62.2 9	61.2 21	* PUNTING Sepulveda	No. Yds Avg Net TB In Lg B 56 2550 45.5 39.1 8 16 62 0
PUNTS/AVERAGE		40.4	Kapinos LG	18 754 41.9 33.3 3 7 59 0
NET PUNTING AVG.		/36.4	Kapinos TM	14 576 41.1 32.3 2 5 59 0
PENALTIES/YARDS 1	.00/903 86/	716	Suisham	3 115 38.3 34.3 0 1 39 0
FUMBLES/BALL LOST		/14	Roethlisberger	1 35 35.0 15.0 1 0 35 0
TOUCHDOWNS Rushing	41 15	22 5	TEAM OPPONENTS	74 3276 44.3 37.3 11 22 62 0 81 3275 40.4 36.4 5 36 67 1
Passing	22	15	* PUNT RETURNS	Ret FC Yds Avg Long TD
Returns	4	2	Brown	19 1 110 5.8 21 0
	01 Q2 Q3 Q4	OT PTS	Randle El	14 17 56 4.0 15 0
	8 148 43 117	9 375	Sanders	4 1 60 15.0 38 0
	9 42 39 102 R-Rt K-PAT FO	0 232 G S PTS	TEAM OPPONENTS	$\begin{array}{rrrrrrrrrrrrrrrrrrrrrrrrrrrrrrrrrrrr$
Mendenhall 13 13 0		0 78	* KICKOFF RETURNS	No. Yds Avg Long TD
Reed TM 0 0 0	0 19/19 15/22	2 0 64	Sanders	25 628 25.1 48 0
Suisham 0 0 0			Brown	17 397 23.4 89t 1
Wallace 10 0 10 Ward 5 0 5		0 60 0 30	Redman Moore	$\begin{array}{cccccccccccccccccccccccccccccccccccc$
Miller 2 0 2		0 12	Ellis LG	1 0 0.0 0 0
Redman 2 0 2		0 12	TEAM	49 1153 23.5 97t 1
Roethlisberger 2 2 0		0 12	OPPONENTS	77 1540 20.0 97t 1
Sanders 2 0 2		0 12	* FIELD GOALS	1-19 20-29 30-39 40-49 50+
Brown 1 0 0 Keisel 1 0 0		0 6 0 6	Reed TM Suisham	2/2 6/7 5/5 0/4 2/4 1/1 4/4 1/1 8/9 0/0
Polamalu 1 0 0		0 6	TEAM	3/ 3 10/11 6/ 6 8/13 2/4
Spaeth 1 0 1	0	0 6	OPPONENTS	1/ 1 10/10 10/10 5/ 8 0/1
Woodley 1 0 0	=	0 6)()()()()()(45G,46G,48G,41G)
Moore 0 0 0 TEAM 41 15 22		0 4	(45G,19G)(23G,35G, 24G)	41G)(42G)(26G,29G,41N)(41G,
OPPONENTS 22 5 15			,	4G,40N)(36G,34G,25G,27G)(24G)
2-Pt Conv: Moore 2, TM		. 1 202		G,18G)(19G,51N)(25G,53G,46N)
SACKS: Harrison 10.5, W	loodley 9.5, Fai	crior 6,	(22G,26N)()(45G,46	G,48G,41G)(45G,19G)(23G,35G,
Hood 3, Keisel 3, Timmo			41G)(42G)(26G,29G,	
McFadden 2, Worilds 2,				23G)(21G)(40G,24G)(46N,33G) 37G,40G)(31G,23G)(51N,45N)
I. Taylor 1, TM 48, OPP		u⊥u ⊥,		,32G,49G)(24G)()(25G,34G)(27G)
FUM/LOST: Roethlisberge		/0,	(19G)	
Dixon 2/1, Mendenhall 2				
Sanders 2/1, Brown 1/0,		,		
Miller 1/1, Redman 1/0, Ward 1/1	wallace 1/0,			
* PASSING	Att Cmp Yds	s Cmp%	Yds/Att TD TD% In	t Int% Long Sack/Lost Rating
Roethlisberger	389 240 320	-		
Batch		52 59.2		· · · · · · · · · · · · · · · · · · ·
Dixon		54 68.8		
Leftwich Randle El		12 71.4 12 100.0		
TEAM		90 62.2		
OPPONENTS		44 61.2		

2010 PITTSBURGH STEELERS DEFENSIVE/SPECIAL TEAMS STATISTICS

				Sacks/		Int./				<u>S</u>	PECIA	AL TEAI	NS STA	TISTIC	<u> 25</u>
Player	U	Α	Tot	Yds.	QH/P	Yards	PD	FF	FR	U	Α	Tot	FF	FR	BL
Timmons	100	49	149	3/10	0/8	2/5	7	2	2	4	0	4	0	0	0
Farrior	99	38	137	6/29	1/20	0/0	3	1	1	0	0	0	0	0	0
Clark	66	56	122	0/0	0/0	2/34	7	0	1	0	0	0	0	0	0
Harrison	73	27	100	10.5/72	1/31	2/2	3	6	1	0	0	0	0	0	0
McFadden	74	21	95	2/16	0/0	2/-3	12	2	0	0	0	0	0	0	0
Polamalu	58	24	82	1/15	0/0	7/101	7	1	1	0	0	0	0	0	0
Taylor	54	18	72	1/11	0/0	2/9	11	1	0	8	1	9	0	0	0
Woodley	41	14	55	10/68	0/31	2/22	5	3	2	0	0	0	0	0	0
Gay	38	8	46	2/15	0/0	0/0	15	1	0	8	5	13	0	0	1
Keisel	26	9	35	3/15	0/12	1/79	6	2	0	0	0	0	0	0	0
Hampton	14	15	29	1/6	0/10	0/0	0	1	0	0	0	0	0	0	0
Foote	23	4	27	1/8	0/3	0/0	1	0	0	1	0	1	0	0	0
Mundy	17	6	23	0/0	0/0	0/0	4	0	0	9	6	15	0	0	0
Hood	16	4	20	3/21	5/13	0/0	2	0	0	0	0	0	0	0	0
Eason	10	7	17	1.5/11	1/5	0/0	2	0	0	0	0	0	0	0	0
Smith	10	6	16	0/0	1/12	0/0	0	0	0	0	0	0	0	0	0
Hoke	7	2	9	0/0	1/8	0/0	0	0	1	0	0	0	0	0	0
Allen	4	3	7	0/0	0/0	0/0	0	0	0	9	3	12	0	1	0
Fox	5	1	6	0/0	0/0	0/0	1	0	0	11	7	18	1	2	0
Madison	4	1	5	1/9	0/0	1/-1	0	0	0	17	5	22	0	0	0
Sylvester	2	1	3	0/0	0/1	0/0	0	0	0	11	3	14	1	0	0
Worilds	2	Ó	2	2/13	0/4	0/0	Ō	Ō	Ō	11	5	16	0	1	Ō
McLendon	2	Ō	2	0/0	0/1	0/0	0	Ō	1	0	0	0	0	Ó	0
Battle	0	Ō	0	0/0	0/0	0/0	Ō	Ō	0	9	6	15	Ō	Ō	0
Sanders	0	0	0	0/0	0/0	0/0	0	Ō	0	7	5	12	1	Ō	0
Lewis	Õ	Õ	Õ	0/0	0/0	0/0	1	Õ	Õ	7	1	8	1	Õ	Ő
Butler	0	0	0	0/0	0/0	0/0	0	Ō	0	2	1	3	0	0	0
Warren	Õ	Õ	Õ	0/0	0/0	0/0	Ő	Õ	Õ		2	3	Õ	Õ	Õ
Brown	0	0	0	0/0	0/0	0/0	Ő	Õ	Õ	2	0	2	Õ	Õ	Ő
Sepulveda	Õ	Õ	Õ	0/0	0/0	0/0	Õ	Õ	Õ		1	2	Õ	Õ	õ
Suisham	0 0	Õ	Õ	0/0	0/0	0/0	Ũ	Õ	Õ		1	2	Õ	Õ	Ũ
Spaeth	0	Ő	Õ	0/0	0/0	0/0	0	Ő	Õ		0	1	Ő	Ő	0
Redman	0	0	0	0/0	0/0	0/0	0	0	0	0	1	1	0	0	0
DTALS PPONENTS	745 695	314 297	1059 992	48/319 43/289	10/159 74	21/248 9/122	87 58	20 12	10 7	120 82	53 29	173 111	4 2	4 2	1 0

2010 REGULAR SEASON STARTING LINEUPS

OFFENSE

Opponent

	<u>WR</u>	<u>LT</u>	<u>LG</u>	<u>C</u>	<u>RG</u>	<u>RT</u>	<u>TE</u>	<u>WR</u>	QB	<u>RB</u>	<u>FB</u>
Regular Season											
ATLANTA (9/12)	Wallace	Starks	Kemoeatu	Pouncey	Essex	Adams	Miller	Ward	Dixon	Mendenhall	Spaeth (TE)
At Tennessee (9/19)	Wallace	Scott	Kemoeatu	Pouncey	Essex	Adams	Miller	Ward	Dixon	Mendenhall	Spaeth (TE)
At Tampa Bay (9/26)	Wallace	Starks	Kemoeatu	Pouncey	Legurksy	Adams	Miller	Ward	Batch	Mendenhall	Spaeth (TE)
BALTIMORE (10/3)	Wallace	Starks	Kemoeatu	Pouncey	Legursky	Adams	Miller	Ward	Batch	Mendenhall	Spaeth (TE)
CLEVELAND (10/17)	Wallace	Starks	Kemoeatu	Pouncey	Legursky	Adams	Miller	Ward	Roethlisberger	Mendenhall	Spaeth (TE)
At Miami (10/24)	Wallace	Starks	Kemoeatu	Pouncey	Legursky	Adams	Miller	Ward	Roethlisberger	Mendenhall	Spaeth (TE)
At New Orleans (10/31)	Wallace	Starks	Kemoeatu	Pouncey	Essex	Adams	Miller	Ward	Roethlisberger	Mendenhall	Spaeth (TE)
At Cincinnati (11/8)	Wallace	Starks	Kemoeatu	Pouncey	Essex	Adams	Miller	Ward	Roethlisberger	Mendenhall	Spaeth (TE)
NEW ENGLAND (11/14)	Wallace	Scott	Foster	Pouncey	Essex	Adams	Miller	Ward	Roethlisberger	Mendenhall	Spaeth (TE)
OAKLAND (11/21)	Wallace	Scott	Kemoeatu	Pouncey	Foster	Adams	Miller	Ward	Roethlisberger	Mendenhall	Spaeth (TE)
At Buffalo (11/28)	Wallace	Scott	Kemoeatu	Pouncey	Foster	Adams	Miller	Ward	Roethlisberger	Mendenhall	Johnson
At Baltimore (12/5)	Wallace	Scott	Kemoeatu	Pouncey	Foster	Adams	Miller	Ward	Roethlisberger	Mendenhall	Johnson
CINCINNATI (12/12)	Wallace	Scott	Kemoeatu	Pouncey	Foster	Adams	Spaeth	Ward	Roethlisberger	Mendenhall	Johnson
N.Y. JETS (12/19)	Wallace	Scott	Kemoeatu	Pouncey	Foster	Adams	Spaeth	Ward	Roethlisberger	Mendenhall	Johnson
CAROLINA (12/23)	Wallace	Scott	Kemoeatu	Pouncey	Foster	Adams	Miller	Spaeth (TI	E) Roethlisberger	Mendenhall	Johnson
At Cleveland (1/2/11)	Wallace	Scott	Kemoeatu	Pouncey	Foster	Adams	Miller	Ward	Roethlisberger	Mendenhall	Sanders (WR)

2010 REGULAR SEASON STARTING LINEUPS

DEFENSE

Opponent

	<u>LE</u>	<u>NT</u>	<u>RE</u>	LOLB	<u>LILB</u>	<u>RILB</u>	ROLB	<u>RCB</u>	<u>LCB</u>	<u>SS</u>	<u>FS</u>
Regular Season											
ATLANTA (9/12)	Smith	Hampton	Keisel	Woodley	Farrior	Timmons	Harrison	Taylor	McFadden	Polamalu	Clark
At Tennessee (9/19)	Smith	Hoke	Keisel	Woodley	Farrior	Timmons	Harrison	Taylor	McFadden	Polamalu	Clark
At Tampa Bay (9/26)	Smith	Hampton	Keisel	Woodley	Farrior	Timmons	Harrison	Taylor	McFadden	Polamalu	Clark
BALTIMORE (10/3)	Smith	Hampton	Keisel	Woodley	Farrior	Timmons	Harrison	Taylor	McFadden	Polamalu	Clark
CLEVELAND (10/17)	Smith	Hampton	Keisel	Woodley	Farrior	Timmons	Harrison	Taylor	McFadden	Polamalu	Clark
At Miami (10/24)	Smith	Hampton	Eason	Woodley	Farrior	Timmons	Harrison	Taylor	McFadden	Polamalu	Clark
At New Orleans (10/31)	Hood	Hampton	Eason	Woodley	Farrior	Timmons	Harrison	Taylor	McFadden	Polamalu	Clark
At Cincinnati (11/8)	Hood	Hampton	Keisel	Woodley	Farrior	Timmons	Harrison	Taylor	McFadden	Polamalu	Clark
NEW ENGLAND (11/14)	Hood	Hampton	Eason	Woodley	Farrior	Timmons	Harrison	Taylor	McFadden	Polamalu	Clark
OAKLAND (11/21)	Hood	Hampton	Eason	Woodley	Farrior	Timmons	Harrison	Taylor	McFadden	Polamalu	Clark
At Buffalo (11/28)	Hood	Madison (CB) Eason	Woodley	Farrior	Gay (CB)	Harrison	Taylor	McFadden	Polamalu	Clark
At Baltimore (12/5)	Hood	Hampton	Keisel	Woodley	Farrior	Timmons	Harrison	Taylor	McFadden	Polamalu	Clark
CINCINNATI (12/12)	Hood	Hampton	Keisel	Woodley	Farrior	Timmons	Harrison	Taylor	McFadden	Polamalu	Clark
N.Y. JETS (12/19)	Hood	Hampton	Keisel	Woodley	Farrior	Timmons	Harrison	Taylor	McFadden	Mundy	Clark
CAROLINA (12/23)	Hood	Hampton	Keisel	Woodley	Farrior	Timmons	Harrison	Taylor	McFadden	Mundy	Clark
At Cleveland (1/2/11)	Hood	Hampton	Keisel	Woodley	Farrior	Timmons	Harrison	Taylor	McFadden	Polamalu	Clark

2010 PLAYER PARTICIPATION

Games	1	2	3	4	5	6	7	8	9	10	11	12	13	14	15	16				
	Sep	Sep	Sep	Oct	Oct	Oct	Oct	Nov	Nov	Nov	Nov	Dec	Dec	Dec	Dec	Jan				
	12	19	26	3	17	24	31	8	14	21	28	5	12	19	23	2				
		@	@			@	@	@			@	@				@)10 Injury	2010
	ATL	TEN	TAM	BAL	CLE	MIA	NO	CIN	NE	OAK	BUF	BAL	CIN	NYJ	CAR	CLE	Career	Consec.	Games	Games/
																	G-S	G-S	Missed	Starts
Names																				
Adams, Flozell	RT	RT	RT	RT	RT	RT	RT	RT	RT	RT	RT	RT	RT	RT	RT	RT	198/194	80/80	0	16/16
Allen, Will	P	P	P	Р	P	Р	P	Р	SI	SI	P	Р	P	P	P	P	98/26	6/0	2	14/0
Batch, Charlie	DNF	P	QB	QB	SI	SI	SI	SI	SI	SI	SI	SI	SI	SI	SI	SI	74/52	0/0	0	3/2
Battle, Arnaz	P	P	P	P	P	P	P	P	P	P	P	P	P	P	SI	P	103/38	0/0	1	15/0
Bright, Eugene	PS	PS	PS	PS	PS	PS	PS	PS	PS	PS	PS	PS	PS	PS	PS	PS	0/0	0/0	0 0	0/0
Brooks, Dorian		PS	PS	PS	PS	PS	PS	PS	PS	PS	PS		PS	PS	PS	PS	0/0	0/0	0	0/0
Brown, Antonio	SI	P	P	P	SI	SI	SI	SI	SI	P	SI	P	P	P	P	P	9/0	5/0	0 0	9/0
Butler, Crezdon	SI	SI	SI	SI	SI	SI	SI	SI	P	SI	SI	SI	P	P	P	SI	4/0	0/0	Õ	4/0
	FS	FS	FS		FS		FS	FS	FS	FS	FS		FS	FS	FS	FS	114/91	24/24	0	16/16
Colon, Willie	IR	IR	IR	IR	IR	IR	IR	IR	IR	IR	IR	IR	IR	IR	IR	IR	50/50	0/0	16	0/0
Cromartie-Smith Da'Mon		PS	PS	PS	PS	PS	PS	PS	PS	PS	PS	PS	PS	PS	PS	PS	0/0	0/0	0	0/0
Dixon, Dennis	QB	QB	SI	IR	IR	IR	IR	IR	IR	IR	IR	IR	IR	IR	IR	IR	4/3	0/0	13	2/2
	SI	SI	SI	SI	SI	SI	SI	SI	SI	SI	SI	SI	SI	SI	SI	P	4/3 1/0	1/0	0	1/0
	P	P	P	P	P		DE	P	DE	DE	DE	P	P	P	P	г Р	85/14	18/0	0 1	16/5
Eason, Nick	Г	Г	Г	Г	Г	DE	DE	PS	PS	PS	PS	PS	PS	PS	PS	r PS	15/1	0/0	0	0/0
Ellis, Chris			 SI	<u> </u>	SI	 SI	RG	RG	RG	P	го Р	го Р	P	го Р	го Р	го Р	61/25	10/0		12/5
Essex, Trai		RG		SI						-	•	•	•		•	•			4	
																	216/182	86/86	0	16/16
oote, Larry	P	P	Р	P	Р	P	P	P	P	P	P	P	P	P	P	P	140/98	16/0	0	16/0
oster, Ramon	SI	SI	P	P	P	P	SI	SI	LG		RG					RG	27/11	8/8	0	12/8
Fox, Keyaron	Р	Р	Ρ	P	Р	P	P	Р	P	Р	Р	Р	Р	P	P	Р	85/7	40/0	0	16/0
Gay, William	P	P	P	P	P	P	P	P	P	P	CB	P	P	P	P	P	64/19	64/0	0	16/1
Grisham, Tyler	PS	PS	PS	PS	PS	PS	PS	PS	PS	PS	PS		PS	PS	PS	PS	4/0	0/0	0	0/0
lampton, Casey	NT	SI	NT	NT	NT	NT	NT	NT	NT	NT	Ρ	NT	NT	NT	NT	NT	144/136	14/5	1	15/14
Harris, Sunny	—	—	—	—	—	-	—	PS	PS		PS		PS	PS	PS	PS	2/1	0/0	0	0/0
larris, Tuff	IR	IR	IR	IR	IR	IR	IR	IR	IR	IR	IR	IR	IR	IR	IR	IR	6/0	0/0	16	0/0
,						OLB											107/71	32/32	0	16/16
Hills, Tony	SI	Р	SI	SI	SI	SI	SI	SI	Р	SI	Ρ	SI	SI	DNF	PSI	SI	3/0	0/0	0	3/0
loke, Chris	Ρ	NT	Ρ	SI	Ρ	Ρ	Ρ	Ρ	Ρ	Ρ	Ρ	Ρ	Ρ	Ρ	Ρ	Р	108/16	12/0	1	15/1
lood, Ziggy	Ρ	Ρ	Ρ	Ρ	Ρ	Ρ	DE	DE	DE	DE	DE	DE	DE	DE	DE	DE	32/10	32/10	0	16/10
lohnson, David	Р	Р	Ρ	Р	Р	Р	Р	Р	Р	Р	ΤE	ΤE	ΤE	ΤE	FB	Р	31/8	27/5	0	16/5
olly, Kyle	PS	PS	PS	PS	PS	PS	PS	PS	PS	PS	PS	PS	PS	PS	PS	PS	0/0	0/0	0	0/0
Kapinos, Jeremy	_	_	_	_	_	_	_	_	_	_	_	_	Ρ	Ρ	Ρ	Р	26/0	4/0	0	4/0
Keisel, Brett	DE	DE	DE	DE	DE	SI	SI	DE	SI	SI	SI	DE	DE	DE	DE	DE	102/68	5/5	5	11/11
	LG	LG	LG	LG	LG	LG	LG	LG	SI	LG	LG	LG	LG	LG	LG	LG	57/43	7/7	1	15/15
eftwich, Byron	SI	_	DNF	DNF	DNF	DNF	DNF	DNF	DNF	DNP	DNF	DNF	DNF	DNF	DNF	Р	58/49	1/0	1	1/0
egursky, Doug	P	Р				RG		Р	Ρ	Р	Р	Р	Ρ	Ρ	Ρ	Ρ	25/4	16/0	0	16/4
_ewis, Keenan	SI	Ρ	SI	SI	SI	Р	Р	SI	Р	Р	Р	Р	SI	SI	Р	Ρ	13/0	2/0	0	9/0
Madison, Anthony	P	P	P	P	P	P	P	P	P	P	СВ	P	P	P	P	P	59/1	20/0	-	16/1

Bold denotes starter and position

P — DNP — IR — SI — PUP — PS — SUS — Ρ

- Played Did not play Injured reserve Sunday inactive Physically unable to perform Practice squad
- Suspended

2010 PLAYER PARTICIPATION

Games '	1	2	3	4	5	6	7	8	9	10	11	12	13	14	15	16				
	Sep	Sep	Sep	Oct	Oct			Nov				Dec	Dec	Dec	Dec	: Jan				
	12	19	26	3	17	24	31	8	14	21	28	5	12	19	23	2				
		@	@			@	@	@			@	@				@		2	010 Injury	2010
	ATL	TEN	TAM	BAL	CLE	MIA	NO	CIN	NE (DAK	BUF	BAL		IYJ (CAR	CLE	Career	Consec.	Games	Games/
																	G-S	G-S	Missed	Starts
Nemes																				
Names																	02/50	20/25	0	4040
				LCB													83/50	36/35	0	16/16
,	-	P	-	Р	PS	PS	Р	Р	Р	Р	Р	SI	SI	SI	SI	SI	7/0	0/0	2	7/0
'		RB	RB	RB	RB	RB	RB	RB	RB	RB	RB	RB	RB	RB	RB	RB	35/29	32/16	0	16/16
,	TE	TE	TE	TE	TE	TE	TE	TE	TE	TE	TE	TE	SI	SI	TE	TE	92/91	2/2	2	14/14
,	Р	Р	Ρ	Ρ	Ρ	Р	Ρ	Ρ	Ρ	Ρ	Ρ	Ρ	Ρ	Ρ	Ρ	SI	101/15	0/0	1	15/0
	Ρ	Ρ	Ρ	Ρ	Р	Ρ	Ρ	Ρ	Р	Ρ	Ρ	Ρ	Р	SS	SS	Ρ	32/2	32/0	0	16/2
		SS	SS	SS	SS	SS	SS	SS	SS	SS	SS	SS	SS	SI	SI	SS	107/91	1/1	2	14/14
Pouncey, Maurkice	С	С	С	С	С	С	С	С	С	С	С	С	С	С	С	С	16/16	16/16	0	16/16
Randle El, Antwaan	Р	Р	Р	Р	Ρ	Ρ	Р	Ρ	Р	Р	Р	Ρ	Р	Р	Ρ	Р	143/71	52/0	0	16/0
Redman, Isaac	Р	Р	Ρ	Ρ	Ρ	Ρ	Ρ	Ρ	Ρ	Ρ	Ρ	Ρ	Ρ	Ρ	Ρ	Ρ	16/0	16/0	0	16/0
Roethlisberger, Ben S	SUS	SUS	SUS	SUS	QB	QB	QB	QB	QB	QB	QB	QB	QB	QB	QB	QB	99/98	12/12	0	12/12
Sanders, Emmanuel I	Р	SI	SI	SI	Ρ	Ρ	Ρ	Ρ	Ρ	Ρ	Ρ	Ρ	Ρ	Ρ	Ρ	WR	13/1	12/1	1	13/1
			PUF	PUP	PUF	PUF	PUF	PUF	SI	SI	SI	SI	SI	SI	SI	SI	0/0	0/0	8	0/0
,	P	LT	P	P	P	P	P	P	LT	LT	LT	LT	LT	LT	LT	LT	46/23	16/8	0	16/8
,	P	P	P	P	P	P	P	P	P	P	P	P	IR	IR	IR	IR	44/0	0/0	4	12/0
		•	DE	DE	•	DE	SI	SI	SI	SI	SI	SI	SI	SI	SI	SI	156/148	0/0	10	6/6
•••••••••••••••••••••••••••••••••••••••	TE	TE	TE	TE	TE	TE	TE	TE	TE	TE	SI	SI	TE	TE	TE	P	60/38	4/0	2	14/13
	LT	SI		LT	LT		LT	LT	IR	IR	IR	IR	IR	IR	IR	IR	95/67	0/0	8	7/7
Suisham, Shaun		01							II V	P	P	P	P	P	P	P	64/0	7/0	0	7/0
	PS	PS	PS	PS	PS	PS	PS	PS	PS	PS	PS	PS	PS	PS	PS	PS	2/1	0/0	0	0/0
,	IR	IR	IR	IR	IR	IR	IR	IR	IR	IR	IR	IR	IR	IR	IR	IR	20/0	0/0	16	0/0
,	ік Р	IR P	P	IR P	Р	P	P	P	P	P	P	IR P	P	P	P	P	20/0	16/0	0	16/0
•	•			•	•		•	•	•			•			•				•	
- , -				RCB													125/92	107/49	0	16/16
Timmons, Lawrence																RILB	62/30	55/5	0	16/15
,				WR												WR	32/20	32/18	0	16/16
				WR							WR		WR			WR	202/180	48/0	0	16/15
	Ρ	Ρ	Ρ	Ρ	Ρ	Р	Ρ	Ρ	Ρ	Р	Ρ	Ρ	Р	Ρ	Ρ	Р	85/0	16/0	0	16/0
···· , , ····			OLB													OLB	60/46	50/38	0	16/16
Worilds, Jason	Ρ	SI	Р	Р	Ρ	Р	Р	Ρ	Ρ	Ρ	Р	Ρ	Ρ	Ρ	Ρ	SI	14/0	14/0	2	14/0

Bold denotes starter and position

Played Did not play Injured reserve Sunday inactive Physically unable to perform Practice squad Suspended Ρ _ P — DNP — IR — SI — PUP — PS — SUS —

2010 INDIVIDUAL HIGHS

	OPPONENTS				STEELERS	
			<u>RUSHING</u>			
vs. Atl (9/12)	Michael Turner	19	Rushes	36	Rashard Mendenhall	at Buf (11/28)
vs. N.E. (11/14)	BenJarvus Green-Ellis	87	Yards	151	Rashard Mendenhall	at Buf (11/28)
vs. Oak (11/21)	Michael Bush	24	Long	50t	Rashard Mendenhall	vs. Atl (9/12)
at T.B. (9/26)	LeGarrette Blount	1	TDs	2	Rashard Mendenhall	vs. Bal (10/3)
vs. Bal (10/3)	Willis McGahee	1		2	Rashard Mendenhall	at Cle (1/2)
at Cin (11/8)	Cedric Benson	1				
vs. N.E. (11/14)	Tom Brady	1				
vs. NYJ (12/19)	Mark Sanchez	1				
			RECEIVING			
vs. Atl (9/12)	Roddy White	13	Receptions	8	Mike Wallace	vs. N.E. (11/14)
				8	Hines Ward	vs. Cin (12/12)
at Cin (11/8)	Terrell Owens	141	Yards	136	Mike Wallace	vs. N.E. (11/14)
at Bal (12/5)	Donte Stallworth	67	Long	56t	Mike Wallace	at Cle (1/2)
vs. N.E. (11/14)	Rob Gronkowski	3	TDs	2	Mike Wallace	at T.B. (9/26)
				2	Mike Wallace	vs. N.E. (11/14)
			BAGOING			
- L D. ((44/00)	Duran Elter stately	45	PASSING	10	Dev Devil Velserver	
at Buf (11/28)	Ryan Fitzpatrick	45	Attempts	49	Ben Roethlisberger	vs. N.E. (11/14)
at N.O. (10/31)	Drew Brees	34	Completions	30	Ben Roethlisberger	vs. N.E. (11/14)
vs. N.E. (11/14)	Tom Brady	350	Yards	387	Ben Roethlisberger	vs. N.E. (11/14)
at Buf (11/28)	Ryan Fitzpatrick	65t	Long	56t	Ben Roethlisberger	at Cle (1/2)
vs. N.E. (11/14)	Tom Brady	3	TDs	3	Charlie Batch Ben Roethlisberger	at T.B. (9/26)
				3 3	Ben Roethlisberger	vs. Cle (10/17)
				3	Ben Roethlisberger	vs. N.E. (11/14) vs. Oak (11/21)
vs. Cin (12/12)	Carson Palmer	2	INTs	2	Charlie Batch	
at Cle (1/2)	Colt McCov	3 3	11115	2	Chanle Balch	at T.B. (9/26)
	Coll MCCOy	3				
			PUNT RETURNS			
vs. Oak (11/21)	Nick Miller	4	Returns	7	Antonio Brown	vs. Oak (11/21)
at Bal (12/5)	Lardarius Webb	47	Yards	66	Antonio Brown	vs. Oak (11/21)
at Ten (9/19)	Marc Mariani	38	Long	38	Emmanuel Sanders	at N.O. (10/31)
at ren (3/13)	NONE	50	TDs	50	NONE	at N.O. (10/31)
	NONE		TDS		NONE	
			KICKOFF RETURNS			
vs. Car (12/23)	Mike Goodson	6	Returns	6	Emmanuel Sanders	vs. N.E. (11/14)
vs. NYJ (12/19)	Brad Smith	140	Yards	156	Emmanuel Sanders	vs. N.E. (11/14)
vs. NYJ (12/19)	Brad Smith	97	Long	89t	Antonio Brown	at Ten (9/19)
vs. NYJ (12/19)	Brad Smith	1	TDs	1	Antonio Brown	at Ten (9/19)
		·		-		
			PUNTS			
vs. Oak (11/21)	Shane Lechler	8	Punts	8	Daniel Sepulveda	at Ten (9/19)
vs. Car (12/23)	Josh Baker	8				()
vs. Oak (11/21)	Shane Lechler	390	Yards	348	Daniel Sepulveda	at Ten (9/19)
at Ten (9/19)	Brett Kern	48.8	Avg.	62.0	Daniel Sepulveda	at T.B. (9/26)
vs. Oak (11/21)	Shane Lechler	48.8	C			()
at Mia (10/24)	Brandon Fields	47.7	Net	62.0	Daniel Sepulveda	at T.B. (9/26)
at Mia (10/24)	Brandon Fields	66	Long	62	Daniel Sepulveda	at T.B. (9/26)
vs. Atl (9/12)	Michael Koenen	4	In 20	4	Daniel Sepulveda	vs. Cle (10/17)
vs. Cle (10/17)	Reggie Hodges	4		4	Daniel Sepulveda	vs. Oak (11/21)
vs. N.E. (11/14)	Zoltan Mesko	1	Touchbacks	3	Daniel Sepulveda	at Ten (9/19)
at Buf (11/28)	Brian Moorman	1				
at Bal (12/5)	Sam Koch	1				
vs. Cin (12/12)	Kevin Huber	1				
vs. Car (12/23)	Josh Baker	1				
A.1 (0/10)	Miles Dat		INTERCEPTIONS	~	Trance	
vs. Atl (9/12)	Mike Peterson	1	Interceptions	2	Troy Polamalu	vs. Cin (12/12)
at T.B. (9/26)	Quincy Black	1				
at T.B. (9/26)	Aqib Talib	1				
vs. Bal (10/3)	Ray Lewis	1				
vs. Cle (10/17)	Joe Haden	1				
at N.O. (10/31)	LeighTorrence	1				
at Cin (11/8)	Roy Williams	1				
vs. N.E. (11/14)	James Sanders	1				
at Bal (12/5)	Josh Wilson Joe Haden	1 62	Long Return	79t	Brett Keisel	at T.B. (9/26)
vs. Cle (10/17)	Joe Haden James Sanders	62 1	TDs	79t 1	Brett Keisel	at T.B. (9/26) at T.B. (9/26)
vs. N.E. (11/14)	James Januers	I	105	1	Troy Polamalu	vs. Cin (12/12)
				1	LaMarr Woodley	vs. Cin (12/12) vs. Cin (12/12)
			TACKLES	I	Laman woodley	v3. OIII (12/12)
at Buf (11/28)	Donte Whitner	18	Total	15	Lawrence Timmons	at Ten (9/19)
		10	. 0101	15	Lawrence Timmons	vs. Bal (10/3)
at Bal (12/5)	Ray Lewis	12	Solo	13	Lawrence Timmons	at Ten (9/19)
at Buf (11/28)	Donte Whitner	10	Assisted	8	Ryan Clark	vs. N.E. (11/14)
at Buf (11/28)	Kyle Williams	2	Sacks	2	James Harrison	at Ten (9/19)
vs. NYJ (12/19)	Drew Coleman	2		2	James Harrison	vs. Cle (10/17)
vs. Car (12/23	Charles Johnson	2		2	LaMarr Woodley	at Cin (11/8)
		_		2	James Harrison	vs. Oak (11/21)
				2	LaMarr Woodley	vs. Cin (12/12)
					· - /	

2010 DRIVE ENGINEERING

Steelers

REGULAR SEASON

	No.		М	issed	Blkd		Blkd						S	Scoring	1st
STEELERS	Drives	<u>TD</u>	FG	<u>FG</u>	<u>FG</u>	<u>Punt</u>	<u>Punt</u>	<u>Downs</u>	Fum.	Int.	Safety	<u>Time</u>	<u>Pts</u>	Effic.	<u>Drive</u>
Sept. 12 vs. Atl	12	1	3	2	0	5	0	0	0	1	0	0	15	33.3	FG
Sept. 19 at Ten	14	1	4	0	0	8	0	0	1	0	0	0	19	35.7	TD
Sept. 26 at Tam	10	4	1	0	0	1	0	1	0	2	0	1	31	50.0	INT
Oct. 3 vs. Bal	10	2	0	2	0	5	0	0	0	1	0	0	14	20.0	Punt
Oct. 17 vs. Cle	11	4	0	0	0	6	0	0	0	1	0	0	28	36.3	INT
Oct. 24 at Mia	12	2	3	0	0	3	0	0	2	0	0	1	23	41.7	FUM
Oct. 31 at NO	11	1	1	1	0	4	0	1	1	1	0	1	10	18.2	Punt
Nov. 8 at Cin	14	3	2	1	0	5	0	0	1	1	0	1	27	35.7	TD
Nov. 14 vs. NE	13	3	1	1	0	5	0	0	0	1	0	2	26	30.8	Punt
Nov. 21 vs. Oak	13	5	0	0	0	7	0	0	1	0	0	0	35	38.5	Punt
Nov. 28 at Buf	12	1	4	0	0	5	0	0	1	0	0	1	19	41.7	TD
Dec. 5 at Bal	11	1	2	0	0	6	0	0	0	1	0	1	13	27.3	Punt
Dec. 12 vs. Cin	8	0	3	0	0	5	0	0	0	0	0	0	9	37.5	Punt
Dec. 19 vs. NYJ	9	2	1	0	0	4	0	0	0	0	1	1	17	33.3	Punt
Dec. 23 vs. Car	13	3	2	1	0	3	0	1	2	0	0	1	27	38.5	FG
Jan. 2 at Cle	9	5	2	0	0	2	0	0	0	0	0	0	41	77.8	TD
TOTAL	182	38	29	8	0	74	0	3	9	9	1	10	354	36.8	

Opponents

	No.		М	issed	Blkd		Blkd						S	Scoring	1st
OPPONENTS	Drives	<u>TD</u>	FG	FG	FG	<u>Punt</u>	<u>Punt</u>	Downs	Fum.	Int.	Safety	Time	Pts 1	Effic.	Drive
Sept. 12 vs. Atl	13	0	3	1	0	7	0	0	0	1	0	1	9	23.1	Punt
Sept. 19 at Ten	15	1	1	0	0	5	0	0	4	3	0	1	11	13.3	Fumble
Sept. 26 at Tam	11	1	2	0	0	5	0	0	1	1	0	1	13	27.2	FG
Oct. 3 vs. Bal	11	2	1	1	0	3	0	1	1	1	0	1	17	27.2	FG Miss
Oct. 17 vs. Cle	10	1	1	0	0	5	0	0	1	2	0	1	10	20.0	INT
Oct. 24 at Mia	11	1	5	0	0	3	0	1	1	1	0	0	22	54.5	FG
Oct. 31 at NO	11	2	2	0	0	4	0	0	1	1	0	1	20	36.5	Punt
Nov. 8 at Cin	14	3	0	2	0	4	1	2	1	1	0	1	21	21.4	Fumble
Nov. 14 vs. NE	11	4	2	0	0	5	0	0	0	0	0	0	33	54.5	TD
Nov. 21 vs. Oak	14	0	1	0	0	8	0	1	1	2	0	1	3	7.1	FG
Nov. 28 at Buf	12	1	3	0	0	5	0	0	1	1	0	1	16	33.3	Punt
Dec. 5 at Bal	11	1	1	0	0	6	0	1	1	0	0	1	10	18.2	Punt
Dec. 12 vs. Cin	10	1	0	0	0	5	0	0	0	3	0	1	7	10.0	TD
Dec. 19 vs. NYJ	9	2	2	0	0	4	0	0	0	0	0	1	20	44.4	TD
Dec. 23 vs. Car	12	0	1	0	0	8	0	1	1	1	0	0	3	8.3	Punt
Jan. 2 at Cle	10	1	1	0	0	3	0	0	0	3	0	2	9	20.0	INT
TOTAL	185	21	26	4	0	80	1	7	14	21	0	14	224	25.4	

2010 STEELERS SCORING DRIVES

Opponent	Obtained	Searing Diay	Diava	Varda	Drive	Score Pit-Opp	04-	Time
Opponent Atlanta	Obtained Kickoff	Scoring Play Reed 52 yd. FG	Plays 11	Yards 40	Time 7:09	3-0	Qtr 1	Remain 7:51
Atlanta	Kickoff	Reed 36 yd. FG	6	40 62	3:47	5-0 6-6	3	6:53
Atlanta	Punt	Reed 34 yd. FG	10	67	5:07	9-6	4	8:54
Atlanta	Punt	Mendenhall 50 yd. run	1	50	0:07	15-9	OT	12:25
Tennessee	Kickoff	Brown 89 yd. kickoff return			0:14	7-0	1	14:46
Tennessee	Interception	Reed 36 yd. FG	11	62	6:33	10-3	2	14:12
Tennessee	Fumble	Reed 34 yd. FG	4	7	1:36	13-3	2	0:00
Tennessee	Fumble	Reed 25 yd. FG	8	28	4:53	16-3	4	14:56
Tennessee	Fumble	Reed 27 yd. FG	4	6	1:33	19-3	4	4:59
Tampa Bay	Punt	Batch 46 yd. pass to Wallace	2	45	0:53	7-3	1	7:53
Tampa Bay	Kickoff	Mendenhall 3 yd. run	6	67	3:49	14-6	2	10:19
Tampa Bay	Fumble	Batch 41 yd. pass to Wallace	2	44	0:47	21-6	2	7:15
Tampa Bay	Punt	Batch 9 yd. pass to Ward	11	79	4:02	28-6	2	0:16
Tampa Bay	Punt	Reed 24 yd. FG	8	53	4:21	31-6	3	2:23
Tampa Bay		Keisel 79 yd. interception return			0:16	38-6	4	14:44
Baltimore	Kickoff	Mendenhall 1 yd. run	7	64	4:08	7-3	1	2:08
Baltimore	Punt (Mendenhall 7 yd. run	13	93	6:52	14-10	4	7:14
Cleveland	Kickoff	Roethlisberger 29 yd. pass to Wallace	11	81	6:11	7-3	2	10:40
Cleveland	Punt	Roethlisberger 8 yd. pass to Ward	5	96	1:59	14-3	3	3:13
Cleveland	Muffed Punt	Mendenhall 2 yd. run	4 3	13 18	2:00 0:17	21-3	4	5:50
<u>Cleveland</u>	Interception Punt	Roethlisberger 14 yd. pass to Miller Reed 22 yd. FG	<u> </u>	86	8:20	<u>28-10</u> 3-6	<u>4</u> 2	<u>1:25</u> 14:14
Miami Miami	Fumble	Reed 22 yd. FG Roethlisberger 21 yd. pass to Ward	5	00 34	0.20 1:44	3-6 10-6	2	14.14
Miami	Kickoff	Roethlisberger 53 yd. pass to Wald	1	53	0:16	17-9	2	5:47
Miami	Punt	Reed 39 vd. FG	10	46	5:32	20-16	3	5:32
Miami	Kickoff	Reed 18 yd. FG	8	40	2:51	23-22	4	2:26
New Orleans	Punt	Reed 19 yd. FG	11	43	6:11	3-0	2	9:09
New Orleans	Kickoff	Mendenhall 38 yd. run	4	68	2:07	13-10	4	10:48
Cincinnati	Fumble	Mendenhall 1 yd. run	4	25	1:55	7-0	1	12:57
Cincinnati	Blocked Punt		6	23	2:17	10-0	1	7:46
Cincinnati	Interception	Roethlisberger 8 yd. pass to Ward	6	52	3:03	17-7	2	2:07
Cincinnati	Missed FG	Reed 53 yd. FG	5	24	0:40	20-7	2	0:05
Cincinnati	Punt	Randle El 39 yd. pass to Wallace	5	56	2:40	27-7	4	14:50
New England	Punt	Reed 22 yd. FG	10	76	5:22	3-10	2	5:08
New England	Kickoff	Roethlisberger 6 yd. pass to Sanders	7	71	3:11	10-23	4	12:11
New England	Kickoff	Roethlisberger 15 yd. pass to Wallace	5	53	1:48	18-29	4	6:44
New England	Kickoff	Roethlisberger 33 yd. pass to Wallace	5	80	1:24	26-36	4	2:59
Oakland	Punt	Mendenhall 5 yd. run	14	85	8:06	7-3	2	13:29
Oakland	Punt	Roethlisberger 16 yd. run	7	56	3:30	14-3	2	4:01
Oakland	Fumble	Roethlisberger 22 yd. pass to Sanders	4	35	1:23	21-3	2	1:26
Oakland	Interception	Roethlisberger 52 yd. pass to Wallace	2	54	0:18	28-3	4	14:49
Oakland	Downs	Roethlisberger 16 yd. pass to Redman	5	41	2:24	35-3	4	1:12
Buffalo	Kickoff	Mendenhall 1 yd. run	13	78	7:54	7-0	1	7:06
Buffalo	Punt	Suisham 45 yd. FG Suisham 46 yd. FG	14	51 54	6:12	10-0	2 2	14:45
Buffalo Buffalo	Punt Kickoff	5	8 9	54 50	1:39 5:06	13-0 16-13	2 4	0:03 6:19
Buffalo	Punt	Suisham 48 yd. FG Suisham 41 yd. FG	9 13	50 58	5.06 7:06	10-13	OT	2:14
Baltimore	Kickoff	Suisham 45 vd. FG	8	53	4:06	3-7	3	10:54
Baltimore	Kickoff	Suisham 19 yd. FG	16	79	9:27	6-10	4	12:46
Baltimore	Fumble	Roethlisberger 9 yd. pass to Redman	3	9	0:22	13-10	4	2:51
Cincinnati		Polamalu 45 vd. interception return			0:12	7-7	2	4:37
Cincinnati	Punt	Suisham 23 yd. FG	13	75	2:00	10-7	2	0:21
Cincinnati	Punt	Suisham 35 yd. FG	10	54	6:26	13-7	3	8:34
Cincinnati		Woodley 14 yd. interception return	_	_	0:06	20-7	4	12:21
Cincinnati	Punt	Suisham 41 yd. FG	7	45	4:16	23-7	4	5:34
N.Y. Jets	Punt	Roethlisberger 9 yd. pass to Spaeth	16	96	8:12	7-7	2	7:29
N.Y. Jets	Kickoff	Suisham 42 vd. FG	10	53	2:15	10-10	2	0:33
N.Y. Jets	Kickoff	Mendenhall 2 yd. run	9	74	5:57	17-10	3	9:03
Carolina	Punt	Suisham 26 yd. FG	8	72	4:09	3-0	1	3:47
Carolina	Interception	Roethlisberger 43 yd. pass to Wallace	3	58	1:29	10-0	2	10:16
Carolina	Punt	Mendenhall 1 yd. run	8	72	4:42	17-0	2	1:54
Carolina	Punt	Suisham 29 yd. FG	6	43	0:47	20-0	2	0:39
Carolina	Punt	Roethlisberger 1 yd. run	7	35	3:43	27-0	3	5:05

Cleveland	Interception	Roethlisberger 56 yd. pass to Wallace	1	56	0:08	7-0	1	14:17
Cleveland	Punt	Mendenhall 1 yd. run	10	71	4:38	14-0	1	6:57
Cleveland	Kickoff	Mendenhall 1 yd. run	11	74	6:52	21-3	2	7:51
Cleveland	Interception	Roethlisberger 4 yd. pass to Miller	3	24	1:35	28-3	2	4:53
Cleveland	Interception	Suisham 41 yd. FG	7	53	1:03	31-3	2	1:30
Cleveland	Kickoff	Randle EI 3 yd. pass to Ward	13	77	7:42	38-3	3	7:18
Cleveland	Punt	Suisham 24 yd. FG	10	52	4:56	41-3	4	12:32

2010 OPPONENTS SCORING DRIVES

					Drive	Score		Time
Opponent	Obtained	Scoring Play	Plays	Yards	Time	Pit-Opp	Qtr	Remain
Atlanta	Missed FG	Bryant 49 yd. FG	4	24	0:17	3-3	2	0:00
Atlanta	Kickoff	Bryant 39 yd. FG	13	56	4:20	3-6	3	10:40
<u>Atlanta</u>	Kickoff	Bryant 23 yd. FG	13	64	5:30	9-9	4	3:24
Tennessee	Fumble	Bironas 21 yd. FG	6	34	2:52	7-3	1	10:46
Tennessee	Kickoff	Collins 2 yd. pass to Washington	17	85	4:01	19-11	4	0:58
Tampa Bay	Interception	Barth 40 yd. FG	4	9	1:58	0-3	1	12:10
Tampa Bay	Kickoff	Barth 24 yd. FG	15	74	8:45	7-6	2	14:08
<u>Tampa Bay</u>	Interception	Blount 1 yd. run	10	68	4:09	38-13	4	1:54
Baltimore	Kickoff	McGahee 9 yd. run	8	83	3:35	7-7	2	13:33
Baltimore	Punt	Cundiff 33 yd. FG	14	48	5:20	10-7	2	0:00
Baltimore	Punt	Flacco 18 yd. pass to Houshmandza		40	0:36	17-14	4	0:32
Cleveland	Interception	Dawson 39 yd. FG	7	14	4:16	0-3	1	1:51
Cleveland	Kickoff	McCoy 12 yd. pass to Watson	6	70	1:41	21-10	4	4:09
Miami	Fumble	Carpenter 39 yd. FG	4	1	0:51	0-3	1	14:02
Miami	Fumble	Carpenter 23 yd. FG	4	8	1:53	0-6	1	11:15
Miami	Kickoff	Carpenter 22 yd. FG	11	69	5:08	10-9	2	6:03
Miami	Kickoff	Henne 26 yd. pass to Bess	9	80	3:57	17-16	2	1:50
Miami	Kickoff	Carpenter 37 yd. FG	9	52	4:24	20-19	3	1:08
Miami	Kickoff	Carpenter 40 yd. FG	7	52	3:27	20-22	4	5:17
New Orleans	Missed FG	Hartley 31 yd. FG	7	46	1:03	3-3	2	0:08
New Orleans	Kickoff	Hartley 23 yd. FG	12	51	6:36	6-3	3	8:24
New Orleans	Downs	Brees16 yd. pass to Colston	10	59	6:13	13-3	4	12:55
New Orleans	Fumble	Brees 8 yd. pass to Moore	8	55	3:47	20-10	4	2:37
Cincinnati	Fumble	Palmer 19 yd. pass to Owens	4	38	2:05	10-7	2	8:46
Cincinnati	Kickoff	Palmer 27 yd. pass to Owens	5	66	1:38	27-14	4	13:12
Cincinnati	Interception	Benson 1 yd. run	2	36	1:01	27-21	4	9:05
New England	Punt	Brady 19 yd. pass to Gronkowski	8	70	4:07	7-0	1	9:48
New England	Punt	Graham 31 yd. FG	10	46	5:26	10-0	1	1:03
New England	Kickoff	Brady 9 yd. pass to Gronkowski	10	78	5:12	17-3	3	9:48
New England	Missed FG	Brady 3 yd. run	7	80	3:18	23-3	3	0:22
New England	Interception	Sanders 32 yd. interception return	—	—	0:05	29-10	4	8:32
New England	Kickoff	Brady 25 yd. pass to Gronkowski	5	41	2:21	36-26	4	4:23
New England	Kickoff	Graham 36 yd. FG	5	15	1:06	39-26	4	1:53
Oakland	Punt	Janikowski 41 yd. FG	7	49	3:27	3-0	1	9:50
Buffalo	Punt	Fitzpatrick 65 yd. pass to Jackson	4	80	1:09	13-7	3	3:45
Buffalo	Punt	Lindell 29 yd. FG	11	69	3:45	13-10	4	13:32
Buffalo	Fumble	Lindell 32 yd. FG	4	9	1:47	13-13	4	11:25
Buffalo	Punt	Lindell 49 yd. FG	6	23	0:44	16-16	4	0:02
Baltimore	Punt	Flacco 14 yd. pass to Boldin	10	92	7:10	0-7	1	1:59
Baltimore	Kickoff	Cundiff 24 yd. FG	13	60	3:41	3-10	3	7:13
<u>Cincinnati</u>	Kickoff	Palmer 1 yd. pass to Whitworth	8	69	5:02	0-7	1	9:58
N.Y. Jets	Kickoff	Smith 97 yd. kickoff return	—	—	0:12	0-7	1	14:48
N.Y. Jets	Kickoff	Folk 25 yd. FG	9	56	4:41	7-10	2	2:48
N.Y. Jets	Kickoff	Sanchez 7 yd. run	8	66	3:49	17-17	3	5:14
N.Y. Jets	Punt	Folk 34 yd. FG	13	50	6:47	17-20	4	10:07
N.Y. Jets		Moore tackled in end zone by Taylor for a	safety —		0:00	17-22	4	2:38
Carolina	Punt	Kasay 27 yd. FG	6	14	2:46	27-3	4	8:29
Cleveland	Kickoff	Dawson 19 yd. FG	15	80	7:14	14-3	2	14:43
Cleveland	Kickoff	McCoy 20 yd. pass to Robiskie	12	88	5:59	41-9	4	6:33

THIRD/FOURTH DOWN CONVERSIONS

Date Opponent Made Att. Pct. Made Att. 9/12/10 STEELERS vs. Atlanta 4 14 29% 0 0 9/19/10 STEELERS at Tennessee 2 15 13% 0 0 9/19/10 STEELERS at Tennessee 4 14 29% 1 1	Pct. 0% 0% 100% 0% 100% 0%
vs. Atlanta 6 16 38% 0 0 9/19/10 STEELERS 2 15 13% 0 0	0% 0% 100% 0% 0%
vs. Atlanta 6 16 38% 0 0 9/19/10 STEELERS 2 15 13% 0 0	0% 0% 100% 0% 0%
	100% 0% 100% 0%
at Tennessee 4 14 29% 1 1	0% 100% 0%
	100% 0%
9/26/10 STEELERS 4 9 44% 0 1	0%
at Tampa Bay 6 14 43% 1 1	
10/3/10 STEELERS 4 11 36% 0 0	0%
vs. Baltimore 4 11 36% 0 1	
10/17/10 STEELERS 7 14 50% 0 0	0%
vs. Cleveland 6 13 46% 0 0	0%
10/24/10 STEELERS 6 15 40% 0 0	0%
at Miami 3 12 25% 0 1	0%
10/31/10 STEELERS 3 10 30% 0 1	0%
at New Orleans 7 16 44% 1 1	100%
11/8/10 STEELERS 6 14 43% 0 0	0%
at Cincinnati 3 12 25% 0 1	0%
11/14/10 STEELERS 5 12 42% 0 0	0%
vs. New England 3 10 30% 0 0	0%
11/21/10 STEELERS 7 14 50% 0 0	0%
vs. Oakland 3 14 21% 0 1	0%
11/28/10 STEELERS 12 19 63% 0 0	0%
at Buffalo 4 13 31% 1 1	0%
12/5/10 STEELERS 4 14 29% 1 1	100%
at Baltimore 4 13 31% 1 2	50%
12/12/10 STEELERS 7 15 47% 0 0	25%
vs. Cincinnati 2 8 25% 1 1	100%
12/19/10 STEELERS 11 17 65% 0 0	0%
vs. New York Jets 6 13 46% 1 1	100%
12/23/10 STEELERS 4 12 33% 0 1	0%
vs. Carolina 3 13 23% 0 1	0%
1/2/11 STEELERS 8 13 62% 1 1	100%
at Cleveland 6 17 35% 3 3	100%
STEELERS 94 218 43% 2 5	40%
OPPONENTS 70 209 34% 10 16	63%



Miscellaneous

Statistics

- Steelers Long Plays
- Opponents Long Plays
- Game-By-Game Offense
- Game-By-Game Defense
- Game-By-Game Special Teams
- **Top Individual Performances**
- Quarterback Sacks
 - Quarterback Hurries/Pressures
- Passes Defensed
- Blocked Kicks
- Forced Turnovers & Results
- Game-By-Game Turnovers/Ratio
- Week-By-Week Rankings
- Opposing Quarterbacks vs. Steelers
- Individual Statistics By-The-Half
- Steelers/Opening Drives By-The-Half



STEELERS LONG PLAYS

Min. passing/kickoff returns 25 yards; runs/punt returns 15 yards

STEELERS (82)

Runs (28)

29 yards

29 yards

28 yards

27 yards

26 yards

26 yards

26 yards

26 yards

25 yards

25 yards

Runs (28)	
50 yards*	Rashard Mendenhall
38 yards*	Rashard Mendenhall
35 yards	Rashard Mendenhall
34 yards	Rashard Mendenhall
34 yards	Rashard Mendenhall
31 yards	Ben Roethlisberger
25 yards	Rashard Mendenahll
24 yards	Charlie Batch
23 yards	Isaac Redman
22 yards	Rashard Mendenhall
22 yards	Rashard Mendenhall
22 yards	Ben Roethlisberger
21 yards	Dennis Dixon
21 yards	Rashard Mendenhall
20 yards	Rashard Mendenhall
20 yards	Rashard Mendenhall
19 yards	Mike Wallace
18 yards	Rashard Mendenhall
18 yards	Mewelde Moore
18 yards	Rashard Mendenhall
18 yards	Ben Roethlisberger
17 yards	Rashard Mendenhall
17 yards	Isaac Redman
16 yards	Isaac Redman
16 yards	Mewelde Moore
16 yards*	Ben Roethlisberger
	5
1E vordo	
15 yards	Rashard Mendenhall
15 yards 15 yards	Rashard Mendenhall Isaac Redman
15 yards	
15 yards Passes (32)	Isaac Redman
15 yards Passes (32) 56 yards*	Isaac Redman Ben Roethlisberger to Mike Wallace
15 yards Passes (32) 56 yards* 53 yards*	Isaac Redman Ben Roethlisberger to Mike Wallace Ben Roethlisberger to Mike Wallace
15 yards Passes (32) 56 yards* 53 yards* 52 yards	Isaac Redman Ben Roethlisberger to Mike Wallace Ben Roethlisberger to Mike Wallace Dennis Dixon to Mike Wallace
15 yards Passes (32) 56 yards* 53 yards* 52 yards 52 yards*	Isaac Redman Ben Roethlisberger to Mike Wallace Ben Roethlisberger to Mike Wallace Dennis Dixon to Mike Wallace Ben Roethlisberger to Mike Wallace
15 yards Passes (32) 56 yards* 53 yards* 52 yards 52 yards* 50 yards	Isaac Redman Ben Roethlisberger to Mike Wallace Ben Roethlisberger to Mike Wallace Dennis Dixon to Mike Wallace Ben Roethlisberger to Mike Wallace Ben Roethlisberger to Mike Wallace
15 yards Passes (32) 56 yards* 53 yards* 52 yards 52 yards* 50 yards 46 yards*	Isaac Redman Ben Roethlisberger to Mike Wallace Ben Roethlisberger to Mike Wallace Dennis Dixon to Mike Wallace Ben Roethlisberger to Mike Wallace Ben Roethlisberger to Mike Wallace Charlie Batch to Mike Wallace
15 yards Passes (32) 56 yards* 53 yards* 52 yards 52 yards* 50 yards 46 yards* 43 yards	Isaac Redman Ben Roethlisberger to Mike Wallace Ben Roethlisberger to Mike Wallace Dennis Dixon to Mike Wallace Ben Roethlisberger to Mike Wallace Ben Roethlisberger to Mike Wallace Charlie Batch to Mike Wallace Ben Roethlisberger to Hines Ward
15 yards Passes (32) 56 yards* 53 yards* 52 yards 52 yards* 50 yards 46 yards* 43 yards 43 yards*	Isaac Redman Ben Roethlisberger to Mike Wallace Ben Roethlisberger to Mike Wallace Dennis Dixon to Mike Wallace Ben Roethlisberger to Mike Wallace Ben Roethlisberger to Mike Wallace Ben Roethlisberger to Hines Ward Ben Roethlisberger to Mike Wallace
15 yards Passes (32) 56 yards* 53 yards* 52 yards 52 yards* 50 yards 46 yards* 43 yards 43 yards 41 yards	Isaac Redman Ben Roethlisberger to Mike Wallace Ben Roethlisberger to Mike Wallace Dennis Dixon to Mike Wallace Ben Roethlisberger to Mike Wallace Ben Roethlisberger to Mike Wallace Ben Roethlisberger to Hines Ward Ben Roethlisberger to Mike Wallace Ben Roethlisberger to Mike Wallace
15 yards Passes (32) 56 yards* 53 yards* 52 yards 52 yards* 50 yards 46 yards* 43 yards 43 yards* 41 yards 41 yards*	Isaac Redman Ben Roethlisberger to Mike Wallace Ben Roethlisberger to Mike Wallace Dennis Dixon to Mike Wallace Ben Roethlisberger to Mike Wallace Charlie Batch to Mike Wallace Ben Roethlisberger to Hines Ward Ben Roethlisberger to Mike Wallace Ben Roethlisberger to Mike Wallace Charlie Batch to Mike Wallace
15 yards Passes (32) 56 yards* 53 yards* 52 yards 52 yards* 50 yards 46 yards* 43 yards 43 yards* 41 yards* 40 yards	Isaac Redman Ben Roethlisberger to Mike Wallace Ben Roethlisberger to Mike Wallace Dennis Dixon to Mike Wallace Ben Roethlisberger to Mike Wallace Charlie Batch to Mike Wallace Ben Roethlisberger to Hines Ward Ben Roethlisberger to Mike Wallace Ben Roethlisberger to Mike Wallace Ben Roethlisberger to Mike Wallace Ben Roethlisberger to Mike Wallace
15 yards Passes (32) 56 yards* 53 yards* 52 yards 52 yards 50 yards 46 yards* 43 yards 43 yards* 41 yards 41 yards* 40 yards 39 yards*	Isaac Redman Ben Roethlisberger to Mike Wallace Ben Roethlisberger to Mike Wallace Dennis Dixon to Mike Wallace Ben Roethlisberger to Mike Wallace Charlie Batch to Mike Wallace Ben Roethlisberger to Hines Ward Ben Roethlisberger to Mike Wallace Ben Roethlisberger to Mike Wallace Charlie Batch to Mike Wallace Ben Roethlisberger to Mike Wallace Charlie Batch to Mike Wallace
15 yards Passes (32) 56 yards* 53 yards* 52 yards 52 yards 50 yards 46 yards* 43 yards* 43 yards* 41 yards 41 yards* 40 yards* 39 yards* 37 yards	Isaac Redman Ben Roethlisberger to Mike Wallace Ben Roethlisberger to Mike Wallace Dennis Dixon to Mike Wallace Ben Roethlisberger to Mike Wallace Ben Roethlisberger to Mike Wallace Ben Roethlisberger to Hines Ward Ben Roethlisberger to Mike Wallace Ben Roethlisberger to Mike Wallace Charlie Batch to Mike Wallace Ben Roethlisberger to Mike Wallace Ben Roethlisberger to Mike Wallace Ben Roethlisberger to Mike Wallace Ben Roethlisberger to Mike Wallace
15 yards Passes (32) 56 yards* 53 yards* 52 yards 52 yards* 50 yards 46 yards* 43 yards* 43 yards* 41 yards* 41 yards* 40 yards* 39 yards* 37 yards 36 yards	Isaac Redman Ben Roethlisberger to Mike Wallace Ben Roethlisberger to Mike Wallace Dennis Dixon to Mike Wallace Ben Roethlisberger to Mike Wallace Charlie Batch to Mike Wallace Ben Roethlisberger to Mike Wallace
15 yards Passes (32) 56 yards* 53 yards* 52 yards 52 yards* 50 yards 46 yards* 43 yards* 43 yards* 41 yards* 41 yards* 40 yards* 39 yards* 37 yards 36 yards	Isaac Redman Ben Roethlisberger to Mike Wallace Ben Roethlisberger to Mike Wallace Dennis Dixon to Mike Wallace Ben Roethlisberger to Mike Wallace Charlie Batch to Mike Wallace Ben Roethlisberger to Hines Ward Ben Roethlisberger to Mike Wallace Ben Roethlisberger to Mike Wallace Charlie Batch to Mike Wallace Ben Roethlisberger to Heath Miller Ben Roethlisberger to Mike Wallace
15 yards Passes (32) 56 yards* 53 yards* 52 yards 52 yards 50 yards 46 yards* 43 yards* 43 yards* 41 yards* 41 yards* 40 yards 39 yards* 37 yards 36 yards 35 yards	Isaac Redman Ben Roethlisberger to Mike Wallace Ben Roethlisberger to Mike Wallace Dennis Dixon to Mike Wallace Ben Roethlisberger to Mike Wallace Ben Roethlisberger to Mike Wallace Charlie Batch to Mike Wallace Ben Roethlisberger to Mike Wallace Ben Roethlisberger to Mike Wallace Charlie Batch to Mike Wallace Ben Roethlisberger to Heath Miller Ben Roethlisberger to Mike Wallace Ben Roethlisberger to Mike Wallace
15 yards Passes (32) 56 yards* 53 yards* 52 yards 52 yards* 50 yards 46 yards* 43 yards* 43 yards* 41 yards* 41 yards* 40 yards* 39 yards* 37 yards 36 yards 35 yards 34 yards	Isaac Redman Ben Roethlisberger to Mike Wallace Ben Roethlisberger to Mike Wallace Dennis Dixon to Mike Wallace Ben Roethlisberger to Mike Wallace Ben Roethlisberger to Mike Wallace Ben Roethlisberger to Hines Ward Ben Roethlisberger to Hines Ward Ben Roethlisberger to Mike Wallace Charlie Batch to Mike Wallace Ben Roethlisberger to Heath Miller Ben Roethlisberger to Mike Wallace Ben Roethlisberger to Mike Wallace Ben Roethlisberger to Mike Wallace Ben Roethlisberger to Mike Wallace Ben Roethlisberger to Emmanuel Sanders Charlie Batch to Antwaan Randle El
15 yards Passes (32) 56 yards* 53 yards* 52 yards 52 yards 50 yards 46 yards* 43 yards 43 yards 43 yards* 41 yards 41 yards* 40 yards 39 yards* 39 yards* 36 yards 35 yards 35 yards 34 yards 33 yards*	Isaac Redman Ben Roethlisberger to Mike Wallace Ben Roethlisberger to Mike Wallace Dennis Dixon to Mike Wallace Ben Roethlisberger to Mike Wallace Ben Roethlisberger to Mike Wallace Ben Roethlisberger to Hines Ward Ben Roethlisberger to Mike Wallace Ben Roethlisberger to Mike Wallace Charlie Batch to Mike Wallace Ben Roethlisberger to Heath Miller Ben Roethlisberger to Mike Wallace Ben Roethlisberger to Emmanuel Sanders Charlie Batch to Antwaan Randle El Ben Roethlisberger to Mike Wallace
15 yards Passes (32) 56 yards* 53 yards* 52 yards 52 yards 50 yards 46 yards* 43 yards 43 yards* 43 yards* 41 yards* 40 yards 39 yards* 39 yards* 36 yards 35 yards 35 yards 34 yards 33 yards* 33 yards* 35 yards 33 yards* 33 yards* 33 yards* 35 yards* 33 yards* 33 yards* 35 yards* 33 yards* 33 yards* 33 yards* 34 yards* 33 yards* 34 yards* 33 yards* 33 yards* 33 yards* 34 yards 33 yards* 33 yards* 34 yards 33 yards* 34 yards 35 yards 35 yards 35 yards 35 yards 35 yards* 35	Isaac Redman Ben Roethlisberger to Mike Wallace Ben Roethlisberger to Mike Wallace Dennis Dixon to Mike Wallace Ben Roethlisberger to Mike Wallace Ben Roethlisberger to Mike Wallace Ben Roethlisberger to Hines Ward Ben Roethlisberger to Mike Wallace Ben Roethlisberger to Emmanuel Sanders Charlie Batch to Antwaan Randle El Ben Roethlisberger to Mike Wallace
15 yards Passes (32) 56 yards* 53 yards* 52 yards 52 yards 50 yards 46 yards* 43 yards 43 yards* 41 yards* 40 yards* 40 yards* 39 yards* 39 yards* 36 yards 35 yards 35 yards 34 yards* 33 yards* 34 yards* 34 yards* 33 yards* 34 yards* 34 yards* 34 yards* 35 y	Isaac Redman Ben Roethlisberger to Mike Wallace Ben Roethlisberger to Mike Wallace Dennis Dixon to Mike Wallace Ben Roethlisberger to Emmanuel Sanders Charlie Batch to Antwaan Randle El Ben Roethlisberger to Mike Wallace Ben Roethlisberger to Mike Wallace Ben Roethlisberger to Mike Wallace Ben Roethlisberger to Mike Wallace
15 yards Passes (32) 56 yards* 53 yards* 52 yards 52 yards 46 yards* 43 yards 43 yards* 41 yards 41 yards* 40 yards* 39 yards* 37 yards 36 yards 35 yards 35 yards 35 yards 33 yards* 33 yards* 29 yards* 29 yards* 29 yards	Isaac Redman Ben Roethlisberger to Mike Wallace Ben Roethlisberger to Mike Wallace Dennis Dixon to Mike Wallace Ben Roethlisberger to Mike Wallace Ben Roethlisberger to Mike Wallace Charlie Batch to Mike Wallace Ben Roethlisberger to Mike Wallace
15 yards Passes (32) 56 yards* 53 yards* 52 yards 52 yards 50 yards 46 yards* 43 yards 43 yards* 41 yards* 40 yards* 40 yards* 39 yards* 39 yards* 36 yards 35 yards 35 yards 34 yards* 33 yards* 34 yards* 34 yards* 33 yards* 34 yards* 34 yards* 34 yards* 35 y	Isaac Redman Ben Roethlisberger to Mike Wallace Ben Roethlisberger to Mike Wallace Dennis Dixon to Mike Wallace Ben Roethlisberger to Emmanuel Sanders Charlie Batch to Antwaan Randle El Ben Roethlisberger to Mike Wallace Ben Roethlisberger to Mike Wallace Ben Roethlisberger to Mike Wallace Ben Roethlisberger to Mike Wallace

Ben Roethlisberger to Hines Ward

Ben Roethlisberger to Mike Wallace

Ben Roethlisberger to Hines Ward

Ben Roethlisberger to Hines Ward

Ben Roethlisberger to Heath Miller

Dennis Dixon to Hines Ward

Ben Roethlisberger to Antonio Brown

Ben Roethlisberger to David Johnson

Ben Roethlisberger to Emmanuel Sanders

Ben Roethlisberger to Emmanuel Sanders

vs. Atlanta (9/12) at New Orleans (10/31) vs. Carolina (12/23) at Tampa Bay (9/26) vs. New England (11/14) vs. Oakland (11/21) vs. Cleveland (10/17) at Tampa Bay (9/26) vs. Carolina (12/23) at Cincinnati (11/8) at Buffalo (11/28) vs. N.Y. Jets (12/19) at Tennessee (9/19) vs. N.Y. Jets (12/19) at Tennessee (9/19) at Cincinnati (11/8) vs. Oakland (11/21) at Tampa Bay (9/26) at New Orleans (10/31) at Cincinnati (11/8) at Buffalo (11/28) at Tampa Bay (9/26) vs. Oakland (11/21) at Tampa Bay (9/26) at Miami (10/24) vs. Oakland (11/21) at Tampa Bay (9/26) at New Orleans (10/31) at Cleveland (1/2) at Miami (10/24) vs. Atlanta (9/12) vs. Oakland (11/21) vs. Cleveland (10/17) at Tampa Bay (9/26) at Miami (10/24) vs. Carolina (12/23) at Cleveland (1/2) at Tampa Bay (9/26) vs. Carolina (12/23) at Cincinnati (11/8) vs. Oakland (11/21) vs. Cleveland (10/17) at Cincinnati (11/8) vs. Carolina (12/23) vs. Baltimore (10/3) vs. New England (11/14) vs. Cincinnati (12/12) vs. Cleveland (10/17) at Miami (10/24) vs. New England (11/14) vs. Cincinnati (12/12) vs. N.Y. Jets (12/19) at Baltimore (12/5) vs. Oakland (11/21) vs. Cleveland (10/17) at Miami (10/24) at Buffalo (11/28) at Cleveland (1/2) vs. Atlanta (9/12) at Baltimore (12/5)

Punt Returns (4)

Punt Returns (4)	
38 yards	Emmanuel Sanders
21 yards	Antonio Brown
20 yards	Antonio Brown
15 yards	Antwaan Randle El

Kickoff Returns (18)

98 yards*	Antonio Brown
48 yards	Emmanuel Sanders
41 yards	Emmanuel Sanders
37 yards	Emmanuel Sanders
34 yards	Emmanuel Sanders
31 yards	Emmanuel Sanders
30 yards	Emmanuel Sanders
27 yards	Emmanuel Sanders
27 yards	Antonio Brown
27 yards	Antonio Brown
26 yards	Emmanuel Sanders
25 yards	Antonio Brown
25 yards	Antonio Brown
25 yards	Emmanuel Sanders
25 yards	Emmanuel Sanders

*Touchdown

at New Orleans (10/31) at Tennessee (9/19) vs. Oakland (11/21) at Buffalo (11/28)

at Tennessee (9/19) at Miami (10/24) at New Orleans (10/31) at Miami (10/24) vs. New England (11/14) at New Orleans (10/31) at Cincinnati (11/8) at Miami (10/24) vs. Carolina (12/23) at Cleveland (1/2) at New Orleans (10/31) vs. New England (11/14) vs. New England (11/14) vs. New England (11/14) at Tampa Bay (9/26) vs. Baltimore (10/3) at Cincinnati (11/8) at Buffalo (11/28)



STEELERS OPPONENTS LONG PLAYS

Min. passing/kickoff roturns 25 yards; runs/punt roturns 15 yards

OPPONENTS (48)

Runs (3)

24 yards	Michael Bush
19 yards	Joe Flacco
17 yards	BenJarvus Green-Ellis
Passes (23)	
67 yards	Joe Flacco to Donte Stallworth
65 yards *	Ryan Fitzpatrick to Fred Jackson
61 yards	Joe Flacco to Anquan Boldin
50 yards	Drew Brees to Robert Meachem
46 yards	Josh Freeman to Earnest Graham
46 yards	Colt McCoy to Joshua Cribbs
45 yards	Tom Brady to Brandon Tate
40 yards	Joe Flacco to Derrick Mason
38 yards	Mark Sanchez to Braylon Edwards
34 yards	Colt McCoy to Evan Moore
31 yards	Jason Campbell to Jacoby Ford
31 yards	Colt McCoy to Mohamed Massaquoi
30 yards	Kerry Collins to Justin Gage
30 yards	Mark Sanchez to Braylon Edwards
28 yards	Colt McCoy to Evan Moore
27 yards*	Drew Brees to Marques Colston
27 yards	Carson Palmer to Terrell Owens
26 yards*	Chad Henne to Devone Bess
26 yards	Carson Palmer to Jordan Shipley
26 yards	Tom Brady to Wes Welker
25 yards	Josh Freeman to Micheal Spurlock
25 yards	Colt McCoy to Chansi Stuckey
25 yards*	Tom Brady to Rob Gronkowski

Punt Returns (5)

38 yards	Marc Mariani
35 yards	Lardarius Webb
19 yards	Jerricho Cotchery
19 yards	Captain Munnerlyn
17 yards	Lance Moore

Kickoff Returns (17)

· · /
Brad Smith
Leodis McKelvin
Bernard Scott
Courtney Roby
Leodis McKelvin
Preston Parker
Mike Goodson
Brandon Tate
Marc Mariani
Bernard Scott
David Reed
Joshua Cribbs
Patrick Cobbs
Leodis McKelvin
Mike Goodson
Courtney Roby
Jacoby Ford

*Touchdown

vs. Oakland (11/21) at Baltimore (12/5) vs. New England (11/14)

at Baltimore (12/5) at Buffalo (11/28) at Baltimore (12/5) at New Orleans (10/31) at Tampa Bay (9/26) at Cleveland (1/2) vs. New England (11/14) vs. Baltimore (10/3) vs. N.Y. Jets (12/19) vs. Cleveland (10/17) vs. Oakland (11/21) at Cleveland (1/2) at Tennessee (9/19) vs. N.Y. Jets (12/19) vs. Cleveland (10/17) at New Orleans (10/31) at Cincinnati (11/8) at Miami (10/24) at Cincinnati (11/8) vs. New England (11/14) at Tampa Bay (9/26) vs. Cleveland (10/17) vs. New England (11/14)

at Tennessee (9/19) at Baltimore (12/5) vs. N.Y. Jets (12/19) vs. Carolina (12/23) at New Orleans (10/31)

vs. N.Y. Jets (12/19) at Buffalo (11/28) at Cincinnati (11/8) at New Orleans (10/31) at Buffalo (11/28) at Tampa Bay (9/26) vs. Carolina (12/23) vs. New England (11/14) at Tennessee (9/19) vs. Cincinnati (12/12) at Baltimore (12/5) vs. Cleveland (10/17) at Miami (10/24) at Buffalo (11/28) vs. Carolina (12/23) at New Orleans (10/31) vs. Oakland (11/21)

2010 GAME-BY-GAME OFFENSE

Games	1 Sept	2 Sept	3 Sept	4 Oct	5 Oct	6 Oct	7 Oct	8 Nov	9 Nov	10 Nov	11 Nov	12 Dec	13 Dec	14 Dec	15 Dec	16 Jan
	12	19	26	3	17	24	31	8	14	21	28	5	12	19	23	2
		@	@	-		@	@	@			@	@		-	-	@
	ATL	TEN	ТАМ	BAL	CLE	MIĀ	NŌ	CIN	NE	OAK	BUF	BAL	CIN	NYJ	CAR	CLE
POINTS	15	19	38	14	28	23	10	27	26	35	19	13	23	17	27	41
1st Quarter	3	7	7	7	0	0	3	10	0	0	7	0	0	0	3	14
2nd Quarter	0	6	21	0	7	17	0	10	3	21	6	0	10	10	17	17
3rd Quarter	3	0	3	0	7	3	0	0	0	0	0	3	3	7	7	7
4th Quarter	3	6	7	7	14	3	7	7	23	14	3	10	10	0	0	3
Overtime	6	0	0	0	0	0	0	0	0	0	3	0	0	0	0	0
First Downs	14	7	17	14	22	15	13	14	27	18	28	17	18	25	22	24
Rushing	6	6	10	7	8	2	7	7	4	7	12	1	7	10	6	6
Passing	8	0	7	6	13	12	6	7	22	11	13	14	11	14	14	17
Penalty	0	1	0	1	1	1	0	0	1	0	3	2	0	1	2	1
3rd Down Eff.	4-14	2-15	4-9	4-11	7-14	6-15	3-10	6-14	5-12	7-14	12-19	4-14	7-15	11-17	4-12	8-13
Percentage	29%	13%	44%	36%	50%	40%	30%	43%	42%	50%	63%	29%	47%	65%	33%	62%
4th Down Eff.	0-0	0-0	0-1	0-0	0-0	0-0	0-1	0-0	0-0	0-0	0-0	1-1	0-0	0-0	0-1	1-1
Percentage	0%	0%	0%	0%	0%	0%	0%	0%	0%	0%	0%	100%	0%	0%	0%	100%
Total Net Yards	354	127	387	210	378	348	279	314	425	431	426	288	354	378	408	418
Plays	60	54	49	50	62	57	52	61	70	64	83	65	64	72	68	62
Avg./Play	5.9	2.4	7.9	4.2	6.1	6.1	5.4	5.1	6.1	6.7	5.1	4.4	5.5	5.3	6.0	6.7
Net Yards Rush	143	106	201	84	121	58	108	121	76	162	206	54	123	146	115	100
Plays	31	33	32	27	35	27	21	32	16	33	45	24	27	25	33	30
Avg./Play	4.6	3.2	6.3	3.1	3.5	2.1	5.2	3.8	4.8	4.9	4.6	2.3	4.6	5.8	3.5	3.3
Net Yards Pass.	211	21	186	126	257	290	171	193	349	269	220	234	231	232	293	318
Sack/loss	3/25	4/22	0/0	2/15	0/0	3/12	3/24	1/9	5/38	2/6	5/26	3/19	4/27	3/33	3/27	2/7
Gross Yards	236	43	186	141	257	302	195	202	387	275	246	253	258	264	320	325
Att./Comp.	26/18	17/9	17/12	21/12	27/16	27/19	28/17	28/18	49/30	29/18	33/20	38/22	33/21	44/23	32/22	30/21
Int.	1	0	2	1	1	0	1	1	1	0	0	1	0	0	0	0
Avg./Play	7.3	1.0	10.9	5.5	9.5	9.7	5.5	6.7	6.5	8.7	5.8	5.7	6.2	4.9	8.4	9.9
Punts/Avg.	5/50.8	8/43.5	1/62.0	5/49.4	6/42.8	3/47.3	4/48.0	5/40.6	5/45.2	7/45.0	5/41.2	6/41.3	5/35.2	4/38.0	3/45.3	2/56.0
Blocked	0	0	0	0	0	0	0	0	0	0	0	0	0	0	0	0
Punt Ret./Yds.	2/7	4/33	1/8	2/4	1/0	2/2	1/38	1/0	2/22	7/66	1/15	0/0	2/1	1/4	5/10	3/5
Kickoff Ret./Yds.	1/23	2/115	4/84	2/45	2/38	5/144			7/176	2/41	5/88	0/0		5/72	2/45	2/36
Int. Ret./Yds.	1/1	0/0	2/4	1/0	1/62	0/0	1/21	1/0	1/32t	0/0	0/0	1/0	0/0	0/0	0/0	0/0
Penalties/Yds.	4/25	5/35	2/20	11/88	4/25	5/34	4/38	7/73		14/163			9/89	3/35	4/40	3/25
Fumbles/Lost	0/0	4/1	0/0	1/0	1/0	4/2	2/1	2/1	0/0	1/1	1/1	1/0	1/0	2/0	2/2	0/0
Touchdowns	1	1	5	2	4	2	1	3	3	5	1	1	2	2	3	5
Rushing	1	0	1	2	1	0	1	1	0	2	1	0	0	1	2	2
Passing	0	0	3	0	3	2	0	2	3	3	0	1	0	1	1	3
Returns	0	1	0	0	0	0	0	0	0	0	0	0	0	0	0	0
Defense	0	0	1	0	0	0	0	0	0	0	0	0	2	0	0	0
Safeties Allowed	0	0	0	0	0	0	0	0	0	0	0	0	0	1	0	0
PAT/Att.	0/0	1/1	5/5	2/2	4/4	2/2	1/1	3/3	1/1	5/5	1/1	1/1	2/2	2/2	3/3	5/5
FG/Att.	3/5	4/4	1/1	0/2	0/0	3/3	1/2	2/3	1/2	0/0	4/4	2/2		1/1	2/3	2/2
2PT/Att.	0/0	0/0	0/0	0/0	0/0	0/0	0/0	0/0	2/2	0/0	0/0	0/0	0/0	0/0	0/0	0/0
Time of Poss.	32:06	33:40			31:56				28:32							
Give/Take Rat.	1/1	1/7	2/2	1/2	1/3	2/2	2/2	2/2	1/0	1/3	1/2	1/1	0/3	0/0	2/2	0/3
Avg. Drive Start	Pit 25	Pit 43	Pit 33	Pit 28	Pit 33	Pit 35	Pit 30	Pit 37	Pit 26	Pit 39	Pit 19	Pit 31	Pit 22	Pit 22	Pit 36	Pit 35

2010 GAME-BY-GAME DEFENSE

Games	1 Sept	2 Sept	3 Sept	4 Oct	5 Oct	6 Oct	7 Oct	8 Nov	9 Nov	10 Nov	11 Nov	12 Dec	13 Dec	14 Dec	15 Dec	16 Jan
	12	19	26	3	17	24	31	8	14	21	28	5	12	19	23	2
		@	@			@	@	@			@	@				@
	ATL	TEN	ТАМ	BAL	CLE	MIA	NO	CIN	NE	OAK	BUF	BAL	CIN	NYJ	CAR	CLE
Points Allowed	9	11	13	17	10	22	20	21	39	3	16	10	7	22	3	9
1st Quarter	0	3	3	0	3	6	0	0	10	3	0	7	7	7	0	0
2nd Quarter	3	0	3	10	0	10	3	7	0	0	0	0	0	3	0	3
3rd Quarter	3	0	0	0	0	3	3	0	13	0	7	3	0	7	0	0
4th Quarter	3	8	7	7	7	3	14	14	16	0	9	0	0	5	3	6
Overtime	0	0	0	0	0	0	0	0	0	0	0	0	0	0	0	0
First Downs	18	14	18	22	17	15	19	18	26	17	19	14	14	17	7	17
Rushing	6	2	5	4	2	2	3	3	5	4	3	2	2	8	4	6
Passing	11	12	12	14	14	13	14	10	20	8	14	9	10	8	3	10
Penalty	1	0	1	4	1	0	2	5	1	5	2	3	2	1	0	1
3rd Down Eff.	6-16	4-14	6-14	4-11	6-13	3-12	7-16	3-12	3-10	3-14	4-13	4-13	2-8	6-13	3-13	6-17
Percentage	38%	29%	43%	36%	46%	25%	44%	25%	30%	21%	31%	31%	25%	46%	23%	35%
4th Down Eff.	0-0	1-1	1-1	0-1	0-0	0-1	1-1	0-1	0-0	0-1	1-1	1-2	1-1	1-1	0-1	3-3
Percentage	0%	100%	100%	0%	0%	0%	100%	0%	0%		100%	50%			• •	100%
Total Net Yards	295	238	303	320	328	313	318	272	453		329	269	190	276	119	225
Plays	71	230 61	62	65	60	58	67	58	433 67	65	5 2 5 64	203 57	49	57	49	64
Avg./Play	4.2	3.9	4.9	4.9	5.5	5.4	4.7	4.7	6.8	2.8	3.1	4.7	49 3.9	4.8	2.4	3.5
		3.9 46			5.5 70			4.7 54	103	2.0 61	74	4.7	3.9 34	4.0 106		43
Net Yards Rush	58 05		75 21	70	22	64 21	30								74	
Plays	25	22		27	3.2		21	18	24	16 3.8	17	20 2.2	14 2.4	27	22	17
Avg./Play	2.3	2.1	3.6	2.6		3.0	1.4	3.0	4.3		4.4			3.9	3.4	2.5
Net Yards Pass.	237	192	228	250	258	249	288	218	350	121	255	226	156	170	45	182
Sack/loss	2/15	4/23	4/23	1/6	6/23	1/8	2/17	4/30	0/0	6/47	2/10	4/40	3/22	1/0	4/27	4/28
Gross Yards	252	215	251	256	281	257	305	248	350	168	265	266	178	170	72	210
Att./Comp.	44/27	35/24	37/26	37/24	33/23	36/23	44/34	36/22			45/23		32/20	29/19	23/10	
Int.	1	3	1	1	2	1	1	1	0	2	1	0	3	0	1	3
Avg./Play	5.2	4.9	5.6	6.6	6.8	6.7	6.3	5.5	8.1	2.5	5.4	6.1	4.5	5.7	1.7	3.9
Punts/Avg.	7/40.1	5/48.8	5/31.0	3/42.0	5/40.8		4/43.8			8/48.8			5/43.4		8/34.0	
Blocked	0	0	0	0	0	0	0	1	0	0	0	0	0	0	0	0
Punt Ret./Yds.	2/20	3/43	0/0	3/19	1/0	2/27	1/17	3/9	1/12		2/-1					
Kickoff Ret./Yds.	4/82	4/97		3/55	4/81	5/90		6/132			5/131				6/132	
Int. Ret./Yds.	/1	3/8	1/79	1/2	2/16	1/0	1/9	1/0	0/0	2/38	1/5	0/0	3/71	0/0	1/-3	3/22
Penalties/Yds.	3/24	11/72	4/45	7/52	4/46	3/24	3/35		10/113	7/55	4/20	9/53		3/19	6/62	
FF/FR	0/0	7/4	2/1	2/1	2/1	1/1	1/1	2/1	0/0	3/1	3/1	2/1	0/0	0/0	0/0	2/0
TD's Allowed	0	1	1	2	1	1	2	3	5	0	1	1	1	2	0	1
Rushing	0	0	1	1	0	0	0	1	1	0	0	0	0	1	0	0
Passing	0	1	0	1	1	1	2	2	3	0	1	1	1	0	0	1
Returns	0	0	0	0	0	0	0	0	0	0	0	0	0	1	0	0
Defense	0	0	0	0	0	0	0	0	1	0	0	0	0	0	0	0
Safeties	0	0	0	0	0	0	0	0	0	0	0	0	0	0	0	0
PAT/Att.	0/0	1/1	1/1	2/2	1/1	1/1	2/2	3/3	3/4	0/0	1/1	1/1	1/1	2/2	0/0	0/0
FG/Att.	3/4	1/1	2/2	1/1	1/1	5/5	2/2	0/2		1/1	3/3	1/1	0/0	2/2	1/1	1/1
2PT/Att.	0/0	1/1	0/0	0/0	0/0	0/0	0/0	0/0	0/1	0/0	0/0	0/0	0/0	0/0	0/0	0/1
Time of Poss.	30:29	26:20		30:31	28:04					27:13						
Take/Give Rat.	1/1	7/1	2/2	2/1	3/1	2/2	2/2	2/2	0/1	3/1	2/1	1/1	3/0	0/0	2/2	3/0
1 MILO/ 017 6 ILULI	1/1		<u> </u>	_ / 1	5/1			_ _	0/1	U 1	<i>_</i> /1	1/1	5/5	0/0		5/5

2010 GAME-BY-GAME SPECIAL TEAMS

Games	1	2	3	4	5	6	7	8	9	10	11	12	13	14	15	16
	Sept	Sept	Sept	Oct	Oct	Oct	Oct	Nov	Nov	Nov	Nov	Dec		Dec	Dec	Jan
	12	19	26	3	17	24	31	8	14	21	28	5	12	19	23	2
		@	@			@	@	@			@	@				@
	ATL	TEN	TAM	BAL	CLE	MIA	NO	CIN	NE	OAK	BUF	BAL	CIN	NYJ	CAR	CLE
PUNTS	5	8	1	5	6	3	4	5	5	7	5	6	5	4	3	2
Punts/Avg.	5/50.8	8/43.5	1/62.0	5/49.4	6/42.8	3/47.3	4/48.0	5/40.6	5/45.2	7/45.0	5/41.2	6/41.3		4/38.0	3/45.3	2/56.0
Yards	254	348	62	247	257	142	192	203	226	315	206	248	176	152	136	112
Long	55	59	62	57	60	51	54	48	53	54	55	53	53	47	52	59
Blocked	0	0	0	0	0	0	0	0	0	0	0	0	0	0	0	0
Touchback	0	3	0	0	1	0	0	1	1	1	1	1	0	0	0	1
Fair Catch	3	2	0	2	2	1	3	1	2	2	2	1	2	1	1	0
50+	3	2	1	2	2	1	2	0	2	3	1	1	1	0	1	1
120	0	0	1	1	4	1	2	2	0	4	0	2	3	0	2	0
KICKS	0	1	5	2	4	1	1	3	1	5	1	1	2	2	3	5
PAT/Att.	0/0	1/1	5/5	2/2	4/4	1/1	1/1	3/3	1/1	5/5	1/1	1/1	2/2	2/2	3/3	5/5
2-PT/Att.	0/0	0/0	0/0	0/0	0/0	0/0	0/0	0/0	2/2	0/0	0/0	0/0	0/0	0/0	0/0	0/0
Safeties	0	0	0	0	0	0	0	0	0	0	0	0	0	0	0	0
Points	0	1	5	2	4	1	1	3	1	5	1	1	2	2	3	5
FIELD GOALS	3	4	1	0	0	3	1	2	1	0	4	2	3	1	2	2
Made/Att.	3/5	4/4	1/1	0/2	0/0	3/3	1/2	2/3	1/2	0/0	4/4	2/2		1/1	2/3	2/2
Long	52	36	24	0	0	39	19	53	22	0	48	45	41	42	29	41
Blocked	0	0	0	0	0	0	0	0	0	0	0	0	0	0	0	0
Points	9	12	3	0	0	9	3	6	3	0	12	6	9	3	6	6
RETURNS	3	6	5	4	3	7	5	5	9	9	6	2	4	6	7	5
Punt Ret./Yds.	2/7	4/33	1/8	2/4	1/0	2/2	1/38	1/0	2/22	7/66	1/15	2/11	2/1	1/4	5/10	3/5
Long	7	21	8	4	0	1	38	0	12	20	15	11	1	4	9	7
Kickoff Ret./Yds.	1/23	2/115	4/84	2/45	2/38	5/144	4/118	4/88	7/176	2/41	5/88	0/0	2/40	5/72	2/45	2/36
Long	23	89t	25	25	21	48	41	30	34	21	25	0	24	24	27	27



TOP INDIVIDUAL PERFORMANCES

TOP STEELERS PERFORMANCES IN 2010

Rushing Yards (100 or More)										
Player	Opponent	Date	No.	Yds.	Avg.	LG	TD			
Rashard Mendenhall	Buffalo	11/28	36	151	4.2	22	1			
Rashard Mendenhall	Tampa Bay	9/26	19	143	7.5	34	1			
Rashard Mendenhall	Atlanta	9/12	22	120	5.5	50	1			
Receiving Yards (100 or More)										
Player	Opponent	Date	No.	Yds.	Avg.	LG	TD			
Mike Wallace	New England	11/14	8	136	17.0	33	2			
Hines Ward	Miami	10/24	7	131	18.7	43	1			
Mike Wallace	Oakland	11/21	3	116	38.7	52	1			
Hines Ward	Cincinnati	12/12	8	115	14.4	29	0			
Mike Wallace	Cincinnati	11/8	5	110	22.0	39	1			
Hines Ward	Atlanta	9/12	6	108	18.0	25	0			
Hines Ward	Buffalo	11/28	7	107	15.3	24	0			
Mike Wallace	Cleveland	1/2	3	105	35.0	56	1			
Mike Wallace	Carolina	12/23	4	104	26.0	43	1			
Mike Wallace	N.Y. Jets	12/19	7	102	14.6	23	0			
Mike Wallace	Tampa Bay	9/26	3	100	33.3	46	2			
Passing Yards (300 o	r More)									
Player	Opponent	Date	Att.	Comp.	Yds.	TD	Int.			
Ben Roethlisberger	New England	11/14	49	30	387	3	1			
Ben Roethlisberger	Carolina	12/23	32	22	320	1	0			
Ben Roethlisberger	Miami	10/24	27	19	302	2	0			

TOP OPPONENT INDIVIDUAL PERFORMANCES IN 2010

Rushing Yards (100 or More)											
Player	Opponent	Date	No.	Yds.	Avg.	LG	TD				
Receiving Yards (100 or More)											
Player	Opponent	Date	No.	Yds.	Avg.	LG	TD				
Terrell Owens	Cincinnati	11/8	10	141	14.1	27	2				
Anquan Boldin	Baltimore	12/5	5	118	23.6	61	1				
Roddy White	Atlanta	9/12	13	111	8.5	18	0				
Fred Jackson	Buffalo	11/28	5	104	20.8	65	1				
Braylon Edwards	N.Y. Jets	12/19	8	100	12.5	38	0				
Passing Yards (300 c	or More)										
Player	Opponent	Date	Att.	Comp.	Yds.	TD	Int.				
Tom Brady	New England	11/14	43	30	350	3	0				
Drew Brees	New Orleans	10/31	44	34	305	2	1				

MISCELLANEOUS DEFENSE

QUARTERBACK SACKS (48-319)

9/12	ATLANTA	(2)	LaMarr Woodley (1-10), James Harrison (1-5)
9/19	at Tennessee	(4)	James Harrison (2-18), LaMarr Woodley (1-5), Brett Keisel (1-0)
9/26	at Tampa Bay	(4)	Nick Eason (1-9), William Gay (1-7), Jason Worilds (1-7), Lawrence Timmons (1-0)
10/3	BALTIMORE	(1)	Casey Hampton (1-6)
10/17	CLEVELAND	(6)	Lawrence Timmons (2-10), James Harrison (2-2), LaMarr Woodley (1.5-9), Nick Eason (.5-2)
10/24	at Miami	(1)	Larry Foote (1-8)
10/31	at New Orleans	(2)	James Harrison (1-10), Bryant McFadden (1-7)
11/8	at Cincinnati	(4)	LaMarr Woodley (2-16), James Harrison (1-8), James Farrior (1-6)
11/14	NEW ENGLAND	(0)	
11/21	OAKLAND	(6)	James Harrison (2-19), James Farrior (1-8), Bryant McFadden (1-9), LaMarr Woodley (1-5), Jason Worilds (1-6)
11/28	at Buffalo	(2)	James Harrison (1-7), James Farrior (1-3)
12/5	at Baltimore	(4)	Troy Polamalu (1-15), Ike Taylor (1-11), James Farrior (1-8), Ziggy Hood (1-6)
12/12	CINCINNATI	(3)	LaMarr Woodley (2-14), William Gay (1-8)
12/19	NEW YORK JETS	(1)	James Farrior (1-0)
12/23	CAROLINA	(4)	Brett Keisel (1-10), Ziggy Hood (1-7), James Harrison (1-6), James Farrior (1-4)
1/2	at Cleveland	(4)	Anthony Madison (1-9), Ziggy Hood (1-8), LaMarr Woodley (1-6), Brett Keisel (1-5)

Individual Totals

Player	Total
Harrison	10.5
Woodley	10.0
Farrior	6.0
Hood	3.0
Keisel	3.0
Timmons	3.0
Gay	2.0
McFadden	2.0
Worilds	2.0
Eason	1.5
Foote	1.0
Hampton	1.0
Madison	1.0
Polamalu	1.0
Taylor	1.0
Team Totals	48.0

QUARTERBACK HURRIES/PRESSURES (169)

9/12	ATLANTA	(10)	James Harrison (2), LaMarr Woodley (2), Ziggy Hood (2), James Farrior (1), Lawrence Timmons (1), Aaron Smith (1), Chris Hoke (1)
9/19	at Tennessee	(11)	Aaron Smith (4), James Harrison (2), LaMarr Woodley (2), James Farrior (1), Chris Hoke (1), Ziggy Hood (1)
9/26	at Tampa Bay	(17)	Brett Keisel (4), James Harrison (3), LaMarr Woodley (3), Chris Hoke (3), Aaron Smith (2), James Farrior (1), Casey Hampton (1)
10/3	BALTIMORE	(6)	James Farrior (2), Brett Keisel (2), James Harrison (1), Aaron Smith (1)
10/17	CLEVELAND	(7)	Aaron Smith (2), James Harrison (1), LaMarr Woodley (1), Chris Hoke (1), Nick Eason (1), Ziggy Hood (1)
10/24	at Miami	(12)	Jason Worilds (4), Aaron Smith (3), LaMarr Woodley (2), Larry Foote (2), Casey Hampton (1)
10/31	at New Orleans	(7)	James Harrison (3), Lawrence Timmons (2), LaMarr Woodley (1), Casey Hampton (1)
11/8	at Cincinnati	(10)	James Farrior (4), James Harrison (3), LaMarr Woodley (2), Ziggy Hood (1)
11/14	NEW ENGLAND	(10)	Ziggy Hood (3), James Farrior (2), Casey Hampton (2), Nick Eason (1), Larry Foote (1), LaMarr Woodley (1)
11/21	OAKLAND	(18)	James Farrior (4), James Harrison (4), Ziggy Hood (4), LaMarr Woodley (2), Nick Eason (1), Casey Hampton (1), Chris Hoke (1), Steve McLendon (1)
11/28	at Buffalo	(17)	LaMarr Woodley (4), James Farrior (3), James Harrison (3), Ziggy Hood (3), Nick Eason (2), Casey Hampton (1), Chris Hoke (1)
12/5	at Baltimore	(14)	LaMarr Woodley (4), James Harrison (3), Casey Hampton (2), Brett Keisel (2), Nick Eason(1), James Farrior (1), Lawrence Timmons (1)
12/12	CINCINNATI	(11)	LaMarr Woodley (4), James Harrison (3), James Farrior (1), Casey Hampton (1), Brett Keisel (1), Lawrence Timmons (1)
12/19	NEW YORK JETS	(5)	James Harrison (2), LaMarr Woodley (2), James Farrior (1)
12/23	CAROLINA	(5)	Ziggy Hood (2), Brett Keisel (2), LaMarr Woodley (1)
1/2	at Cleveland	(9)	Lawrence Timmons (3), Harrison (2), Hoke (1), Hood (1), Keisel (1), Sylvester (1)

Individual Totals

Player	Total
Harrison	32
Woodley	31
Farrior	21
Hood	18
Smith	13
Keisel	12
Hampton	10
Hoke	9
Timmons	8
Eason	6
Worilds	4
Foote	3
McLendon	1
Sylvester	1
Team Totals	169

PASSES DEFENSED (87)

9/12	ATLANTA	(3)	Ike Taylor (1), Bryant McFadden (1), William Gay (1)
9/19	at Tennessee	(2)	Ryan Clark (1), Bryant McFadden (1)
9/26	at Tampa Bay	(8)	Bryant McFadden (2), LaMarr Woodley (2), Ziggy Hood (1), Nick Eason (1), Ike Taylor (1), Lawrence Timmons (1)
10/3	BALTIMORE	(4)	William Gay (2), Ike Taylor (1), Ryan Clark (1)
10/17	CLEVELAND	(6)	LaMarr Woodley (2), James Harrison (1), Ike Taylor (1), Bryant McFadden (1), William Gay (1)
10/24	at Miami	(1)	Lawrence Timmons (1)
10/31	at New Orleans	(2)	Ryan Clark (1), lke Taylor (1)
11/8	at Cincinnati	(9)	Will Gay (3), Bryant McFadden (2), Lawrence Timmons (2), James Harrison (1), Ike Taylor (1)
11/14	NEW ENGLAND	(2)	Bryant McFadden (1), Lawrence Timmons (1)
11/21	OAKLAND	(6)	James Farrior (1), Keyaron Fox (1), Will Gay (1), Troy Polamalu (1), Ike Taylor (1), Lawrence Timmons (1)
11/28	at Buffalo	(12)	William Gay (4), James Farrior (2), Troy Polamalu (2), Ryan Clark (1), Nick Eason (1), Ziggy Hood (1), Ike Taylor (1)
12/5	at Baltimore	(8)	Bryant McFadden (3), Troy Polamalu (2), Ryan Clark (1), Brett Keisel (1), Ike Taylor (1)
12/12	CINCINNATI	(5)	Troy Polamalu (2), Ryan Clark (1), William Gay (1), Brett Keisel (1)
12/19	NEW YORK JETS	(3)	Brett Keisel (2), Ryan Mundy (1)
12/23	CAROLINA	(8)	Brett Keisel (2), Ryan Clark (1), James Harrison (1), Bryant McFadden (1), Ryan Mundy (1), Ike Taylor (1), LaMarr Woodley (1)
1/2	at Cleveland	(8)	William Gay (2), Ryan Mundy (2), Larry Foote (1), Keenan Lewis (1), Ike Taylor (1), Lawrence Timmons (1)

Individual Totals

Player	Total
Gay	15
McFadden	12
Taylor	11
Clark	7
Polamalu	7
Timmons	7
Keisel	6
Woodley	5
Mundy	4
Farrior	3
Harrison	3
Eason	2
Hood	2
Foote	1
Fox	1
Lewis	1
Team Totals	87

BLOCKED KICKS by Pittsburgh (1)

9/12	ATLANTA	(0)	
9/19	at Tennessee	(0)	
9/26	at Tampa Bay	(0)	
10/3	BALTIMORE	(0)	
10/17	CLEVELAND	(0)	
10/24	at Miami	(0)	
10/31	at New Orleans	(0)	
11/8	at Cincinnati	(1)	В
11/14	NEW ENGLAND	(0)	
11/21	OAKLAND	(0)	
11/28	at Buffalo	(0)	
12/5	at Baltimore	(0)	
12/12	CINCINNATI	(0)	
12/19	NEW YORK JETS	(0)	
12/23	CAROLINA	(0)	
1/2	at Cleveland	(0)	

Blocked Punt (Gay), FG (Reed)

BLOCKED KICKS by Opponent (0)

9/12	ATLANTA	(0)
9/19	at Tennessee	(0)
9/26	at Tampa Bay	(0)
10/3	BALTIMORE	(0)
10/17	CLEVELAND	(0)
10/24	at Miami	(0)
10/31	at New Orleans	(0)
11/8	at Cincinnati	(0)
11/14	NEW ENGLAND	(0)
11/21	OAKLAND	(0)
11/28	at Buffalo	(0)
12/5	at Baltimore	(0)
12/12	CINCINNATI	(0)
12/19	NEW YORK JETS	(0)
12/23	CAROLINA	(0)
1/2	at Cleveland	(0)

FORCED TURNOVERS & RESULTS

STEELERS GIVEAWAYS (18)

9/12	ATLANTA	(1)	INT (Dixon) – FG (Bryant)
9/19	at Tennessee	(1)	FUM (Dixon) – FG (Bironas)
9/26	at Tampa Bay	(2)	INT (Batch) – FG (Barth), INT (Batch) – Rush TD (Blount)
10/3	BALTIMORE	(1)	INT (Batch) – End of game
10/17	CLEVELAND	(1)	INT (Roethlisberger) – Made FG (Dawson)
10/24	at Miami	(2)	FUM (Sanders) – FG (Carpenter), FUM (Roethlisberger) – FG (Carpenter)
10/31	at New Orleans	(2)	FUM (Miller) – Pass TD (Brees to Moore), INT (Roethlisberger) – End of Game
11/8	at Cincinnati	(2)	FUM (Ward) – Pass TD (Palmer to Owens), INT (Roethlisberger) – Pass TD (Palmer to Owens)
11/14	NEW ENGLAND	(1)	INT (Roethlisberger) – INT Return TD (Sanders)
11/21	OAKLAND	(1)	FUM (Mendenhall) – Turnover on Downs (Oakland)
11/28	at Buffalo	(1)	FUM (Mendenhall) – Made FG (Lindell)
12/5	at Baltimore	(1)	INT (Roethlisberger) – Punt
12/12	CINCINNATI	(0)	
12/19	NEW YORK JETS	(0)	
12/23	CAROLINA	(2)	FUM (Roethlisberger) – Punt, FUM (Redman) – Punt
1/2	at Cleveland	(0)	

FORCED TURNOVERS & RESULTS

STEELERS TAKEAWAYS (35)

9/12	ATLANTA	(1)	INT (Ryan) – Missed FG (Reed)
9/19	at Tennessee	(7)	FUM (Mariani) – FUM (Dixon), INT (Young) – FG (Reed), INT (Young) – Punt, FUM (Johnson) – FG (Reed), FUM (Young) – FG (Reed), INT (Collins) – Punt, FUM (Collins) – Made FG (Reed)
9/26	at Tampa Bay	(2)	FUM (Williams) – Pass TD (Batch to Wallace), INT (Freeman) – 79-yard TD return (Keisel)
10/3	BALTIMORE	(2)	FUM (McGahee) – Missed FG (Reed), INT (Flacco) – Missed FG (Reed)
10/17	CLEVELAND	(3)	INT (McCoy) – INT (Roethlisberger), Muffed Punt (Stuckey) – Rush TD (Mendenhall), INT (McCoy) – Pass TD (Roethlisberger to Miller)
10/24	at Miami	(2)	FUM (Hartline) – Pass TD (Roethlisberger to Ward), INT (Henne) – End of game
10/31	at New Orleans	(2)	INT (Brees) – Missed FG (Reed), FUM (Brees) – FUM (Miller)
11/8	at Cincinnati	(2)	FUM (Scott) – Rush TD (Mendenhall), INT (Palmer) – Pass TD (Roethlisberger to Ward)
11/14	NEW ENGLAND	(0)	
11/21	OAKLAND	(3)	FUM (Murphy) – Pass TD (Roethlisberger to Sanders), INT (Campbell) – Punt, INT (Gradkowski) – Pass TD (Roethlisberger to Wallace)
11/28	at Buffalo	(2)	FUM (Evans) – Punt, INT (Fitzpatrick) – Punt
12/5	at Baltimore	(1)	FUM (Flacco) – Pass TD (Roethlisberger to Redman)
12/12	CINCINNATI	(3)	INT (Palmer) – 45-yard TD return (Polamalu), INT (Palmer) – 14-yard TD return (Woodley), INT (Palmer) – Punt
12/19	NEW YORK JETS	(0)	
12/23	CAROLINA	(2)	INT (Clausen) – Rush TD (Mendenhall), FUM (Goodson), Missed FG (Suisham)
1/2	at Cleveland	(3)	INT (McCoy) – Pass TD (Roethlisberger to Wallace), INT (McCoy) – (Pass TD (Roethlisberger to Miller), INT (McCoy) – Made FG (Suisham)

TURNOVERS

		OFFENSE Giveaways			DEFENSE Takeaways Fum Int Tot			MISC. Fum/	Game	Season	AFC	NFL
		Fum	Int	Tot	Fum	Int	Tot	Rec	Net	Cumulative	Rank	Rank
9/12	ATLANTA	0	1	1	0	1	1	0/0	0	0	6t	13t
9/19	at Tennessee	1	0	1	4	3	7	4/3	+6	+6	1	1
9/26	at Tampa Bay	0	2	2	1	1	2	0/0	0	+6	1t	1t
10/3	BALTIMORE	0	1	1	1	1	2	1/0	+1	+7	2	2
10/10	BYE	_	_	_	-	_	_	-	_	+7	2	2t
10/17	CLEVELAND	0	1	1	1	2	3	1/0	+2	+9	2	2
10/24	at Miami	2	0	2	1	1	2	4/2	0	+9	2	2
10/31	at New Orleans	1	1	2	1	1	2	2/1	0	+9	1	1
11/8	at Cincinnati	1	1	2	1	1	2	2/1	0	+9	1	1t
11/14	NEW ENGLAND	0	1	1	0	0	0	0/0	-1	+8	1	3
11/21	OAKLAND	1	0	1	1	2	3	1/1	+2	+10	1	2t
11/28	at Buffalo	1	0	1	1	1	2	1/1	+1	+11	1t	2t
12/5	at Baltimore	0	1	1	1	0	0	1/0	0	+11	2	3
12/12	CINCINNATI	0	0	0	0	3	3	1/0	+3	+14	2	3
12/19	NEW YORK JETS	0	0	0	0	0	0	2/0	0	+14	2	2t
12/23	CAROLINA	2	0	2	1	1	2	2/2	0	+14	2	2
1/2	at Cleveland	0	0	0	0	3	3	0/0	+3	+17	2	2

t = Tied for Position

WEEK-BY-WEEK RANKINGS

				OF	FENSE				DEFENSE					
		A	AFC Rankings				ings	AF	C Ranl	kings	N	NFL Rankings		
		Tot.	Rush	Pass	Tot.	Rush	Pass	Tot.	Rush	Pass	Tot.	Rush	Pass	
Week	1	7	3	8	11	4	16	7	4	11	13	6	22	
Week	2	15	8	15	31	10	31	4	3	11	6	4	17	
Week	3	13	2	15t	26	3	31t	4	2	8	6	3	17	
Week	4	15	5	15	29	7t	31	3	*1	10	5	*1	19	
Week	5	15	7	16	29	8	32	3	*1	10	4	*1	20	
Week	6	15	6	14	28	9	28	3	*1	2	6	*1	24	
Week	7	14	7	12	26	11	26	2	*1	11	4	*1	24	
Week	8	15	7	15	27	11	29	2	*1	12	5	*1	25	
Week	9	16	8	14	28	12	27	2	*1	12	4	*1	24	
Week	10	13	9	10	24	13	22	5	*1	13	9	*1	26	
Week	11	13	7	10	22	11	21	2	*1	10	5	*1	22	
Week	12	12	6	10	19	9	22	3	*1	11	5	*1	22	
Week	13	12	6	9	21	10	18	3	*1	13	5	*1	24	
Week	14	11	6	9	19	10	18	3	*1	12	4	*1	23	
Week	15	11	5	9	19	8	18	2	*1	12	3	*1	24	
Week	16	10	5	8	15	9	16	2	*1	8	2	*1	14	
Week	17	9	7	7	14	11	14	2	*1	6	2	*1	12	

t = Tied for Position * = League Leader

OPPOSING QUARTERBACKS vs. STEELERS

· · ·

Date 9/12	Opponent ATLANTA	Quarterback Matt Ryan	Att. 44	Comp . 27	Pct. 61.4	Yds . 252	Yds./Att 5.7	TD 0	Int 1	Sk 2	Yds. Lst Rtg. 15 67.6
9/19	at Tennessee	Vince Young Kerry Collins	10 25	7 17	70.0 68.0	66 149	6.6 6.0	0 1	2 1	2 2	18 48.3 5 80.2
9/26	at Tampa Bay	Josh Freeman Josh Johnson	31 6	20 6	64.5 100.0	184 67	5.9 11.1	0 0	1 0	3 1	16 67.1 7 113.2
10/3	BALTIMORE	Joe Flacco	37	24	64.9	256	6.9	1	1	1	6 82.7
10/17	CLEVELAND	Colt McCoy	33	23	69.9	281	8.5	1	2	5	23 80.5
10/24	at Miami	Chad Henne	36	23	63.9	257	7.1	1	1	1	8 82.8
10/31	at New Orleans	Drew Brees	44	34	77.3	305	6.9	2	1	2	17 101.0
11/8	at Cincinnati	Carson Palmer	36	22	61.1	248	6.7	2	1	4	30 88.7
11/14	NEW ENGLAND	Tom Brady	43	30	69.8	350	8.1	3	0	0	0 117.4
11/21	OAKLAND	Jason Campbell Bruce Gradkowski	19 24	7 13	36.8 54.2	70 98	3.7 4.1	0 0	1 1	4 2	32 26.2 15 46.9
11/28	at Buffalo	Ryan Fitzpatrick	45	23	51.1	265	5.9	1	1	2	10 67.4
12/5	at Baltimore	Joe Flacco	33	17	51.5	266	8.1	1	0	4	40 88.7
12/12	CINCINNATI	Carson Palmer	32	20	62.5	178	5.6	0	3	3	22 48.7
12/19	NEW YORK JETS	Mark Sanchez	29	19	65.5	170	5.9	0	0	1	0 81.1
12/23	CAROLINA	Jimmy Clausen	23	10	43.5	72	3.1	0	1	4	27 33.2
1/2	at Cleveland	Colt McCoy	41	20	48.9	209	5.1	1	3	4	28 41.6

RASHARD MENDENHALL...BY THE HALF

			FI	RST HAI	_F	SECOND HALF					
Date	Opponent	Att	Yds	Avg	Lg	TD	Att	Yds	Avg	Lg	TD
9/12	ATLANTA	12	41	3.4	9	0	10	79	7.9	50t	1
9/19	at Tennessee	9	40	4.4	20	0	14	29	2.1	10	0
9/26	at Tampa Bay	9	40	4.4	15	1	10	103	10.3	34	0
10/3	BALTIMORE	11	33	3.0	10	1	14	46	4.3	11	1
10/17	CLEVELAND	12	53	4.4	25	0	15	31	2.1	13	1
10/24	at Miami	7	30	4.3	9	0	8	7	0.8	2	0
10/31	at New Orleans	11	28	2.5	7	0	4	43	10.8	38t	1
11/8	at Cincinnati	8	40	5.0	22	1	14	59	4.2	18	0
11/14	NEW ENGLAND	7	43	6.1	34	0	4	7	1.8	4	0
11/21	OAKLAND	15	42	2.8	9	1	8	17	2.1	7	0
11/28	at Buffalo	18	65	3.6	10	1	18	86	4.8	22	0
12/5	at Baltimore	8	27	3.4	8	0	11	18	1.6	5	0
12/12	CINCINNATI	5	22	4.4	7	0	13	44	3.4	10	0
12/19	NEW YORK JETS	8	42	5.2	10	0	9	57	6.3	21	1
12/23	CAROLINA	7	35	5.0	35	1	11	30	2.7	6	0
1/2	at Cleveland	10	29	2.9	7	2	4	7	1.8	6	0
SEASO	N TOTALS	157	610	3.9	35	8	167	663	4.0	50t	5

	RECEIVING												
			FI	RST HA		SE	COND	HALF					
Date	Opponent	Tar	Rec	Yds	Avg	Lg	TD	Tar	Rec	Yds	Avg	Lg	TD
9/12	ATLANTA	1	1	9	9.0	9	0	1	1	6	6.0	6	0
9/19	at Tennessee	0	0	0	0.0	0	0	1	1	3	3.0	0	0
9/26	at Tampa Bay	0	0	0	0.0	0	0	0	0	0	0.0	0	0
10/3	BALTIMORE	1	1	4	4.0	4	0	1	1	5	5.0	5	0
10/17	CLEVELAND	2	2	7	3.5	4	0	2	1	8	8.0	8	0
10/24	at Miami	0	0	0	0.0	0	0	1	1	6	6.0	6	0
10/31	at New Orleans	2	2	14	7.0	9	0	1	0	0	0.0	0	0
11/8	at Cincinnati	3	3	31	10.3	17	0	0	0	0	0.0	0	0
11/14	NEW ENGLAND	2	1	2	2.0	2	0	1	1	3	3.0	3	0
11/21	OAKLAND	1	0	0	0.0	0	0	0	0	0	0.0	0	0
11/28	at Buffalo	1	0	0	0.0	0	0	0	0	0	0.0	0	0
12/5	at Baltimore	3	1	0	0.0	0	0	4	2	18	9.0	9	0
12/12	CINCINNATI	1	1	9	9.0	9	0	1	0	0	0.0	0	0
12/19	NEW YORK JETS	1	0	0	0.0	0	0	0	0	0	0.0	0	0
12/23	CAROLINA	1	1	18	18.0	18	0	1	1	0	0.0	0	0
1/2	at Cleveland	1	1	24	24.0	24	0	0	0	0	0.0	0	0
SEASO	N TOTALS	20	14	118	8.4	24	0	14	9	49	5.4	9	0

MEWELDE MOORE...BY THE HALF

			FI	RST HAL	F		SE	COND	HALF		
Date	Opponent	Att	Yds	Avg	Lg	TD	Att	Yds	Avg	Lg	TD
9/12	ATLANTA	1	0	0.0	Ō	0	0	0	0.0	Ō	0
9/19	at Tennessee	2	1	0.5	1	0	0	0	0.0	0	0
9/26	at Tampa Bay	1	4	4.0	4	0	0	0	0.0	0	0
10/3	BALTIMORE	0	0	0.0	0	0	0	0	0.0	0	0
10/17	CLEVELAND	1	1	1.0	1	0	0	0	0.0	0	0
10/24	at Miami	3	11	3.7	16	0	1	0	0.0	0	0
10/31	at New Orleans	2	19	9.5	18	0	0	0	0.0	0	0
11/8	at Cincinnati	2	5	2.5	3	0	0	0	0.0	0	0
11/14	NEW ENGLAND	4	14	3.5	5	0	0	0	0.0	0	0
11/21	OAKLAND	0	0	0.0	0	0	1	2	2.0	2	0
11/28	at Buffalo	1	1	1.0	1	0	2	11	5.5	11	0
12/5	at Baltimore	0	0	0.0	0	0	0	0	0.0	0	0
12/12	CINCINNATI	3	15	5.0	9	0	1	3	3.0	3	0
12/19	NEW YORK JETS	2	8	4.0	6	0	2	-1	-0.5	1	0
12/23	CAROLINA	1	2	2.0	2	0	3	3	1.0	1	0
1/2	at Cleveland				INA	ACTIVE					
SEASO	N TOTALS	23	71	3.1	18	0	10	18	1.8	11	0

RECEIVING

			SECOND HALF										
Date	Opponent	Tar	Rec	Yds	Avg	Lg	TD	Tar	Rec	Yds	Avg	Lg	TD
9/12	ATLANTA	2	2	3	1.5	4	0	0	0	0	0.0	0	0
9/19	at Tennessee	1	1	0	0.0	0	0	0	0	0	0.0	0	0
9/26	at Tampa Bay	3	2	4	2.0	7	0	0	0	0	0.0	0	0
10/3	BALTIMORE	0	0	0	0.0	0	0	0	0	0	0.0	0	0
10/17	CLEVELAND	0	0	0	0.0	0	0	0	0	0	0.0	0	0
10/24	at Miami	3	3	19	6.3	7	0	1	1	29	29.0	29	0
10/31	at New Orleans	1	0	0	0.0	0	0	0	0	0	0.0	0	0
11/8	at Cincinnati	2	2	8	4.0	5	0	0	0	0	0.0	0	0
11/14	NEW ENGLAND	3	3	47	15.7	29	0	2	2	32	16.0	24	0
11/21	OAKLAND	1	1	7	7.0	7	0	3	2	10	5.0	16	0
11/28	at Buffalo	2	2	18	9.0	11	0	3	2	15	7.5	8	0
12/5	at Baltimore	1	1	2	2.0	2	0	0	0	0	0.0	0	0
12/12	CINCINNATI	0	0	0	0.0	0	0	0	0	0	0.0	0	0
12/19	NEW YORK JETS	1	1	0	0.0	0	0	0	0	0	0.0	0	0
12/23	CAROLINA	0	0	0	0.0	0	0	1	1	11	11.0	11	0
1/2	at Cleveland					IN/	ACTIVE						
SEASO	N TOTALS	20	18	108	6.0	29	0	10	8	97	12.1	29	0

ISAAC REDMAN...BY THE HALF

		FI	RST HA	LF			SI	ECOND	HALF		
Date	Opponent	Att	Yds	Avg	Lg	TD	Att	Yds	Avg	Lg	TD
9/12	ATLANTA	4	13	3.3	5	0	2	6	3.0	3	0
9/19	at Tennessee	0	0	0.0	0	0	4	8	2.0	6	0
9/26	at Tampa Bay	0	0	0.0	0	0	5	31	6.2	16	0
10/3	BALTIMORE	0	0	0.0	0	0	0	0	0.0	0	0
10/17	CLEVELAND	3	11	3.7	6	0	3	20	6.7	13	0
10/24	at Miami	1	1	1.0	1	0	2	8	4.0	6	0
10/31	at New Orleans	2	14	7.0	9	0	1	5	5.0	5	0
11/8	at Cincinnati	1	1	1.0	1	0	1	1	1.0	1	0
11/14	NEW ENGLAND	0	0	0.0	0	0	0	0	0.0	0	0
11/21	OAKLAND	0	0	0.0	0	0	5	27	5.4	17	0
11/28	at Buffalo	1	9	9.0	9	0	4	16	4.0	7	0
12/5	at Baltimore	2	12	6.0	12	0	2	-2	-1.0	0	0
12/12	CINCINNATI	0	0	0.0	0	0	1	4	4.0	4	0
12/19	NEW YORK JETS	1	7	7.0	7	0	0	0	0.0	0	0
12/23	CAROLINA	1	12	12.0	12	0	4	31	7.8	23	0
1/2	at Cleveland	3	12	4.0	5	0	0	0	0.0	0	0
SEASO	N TOTALS	19	92	4.8	12	0	34	155	4.6	23	0

RECEIVING

		FIRST HALF						SI	HALF				
Date	Opponent	Tar	Rec	Yds	Avg	Lg	TD	Tar	Rec	Yds	Avg	Lg	TD
9/12	ATLANTA	0	0	0	0.0	Ō	0	0	0	0	0.0	Ō	0
9/19	at Tennessee	0	0	0	0.0	0	0	0	0	0	0.0	0	0
9/26	at Tampa Bay	0	0	0	0.0	0	0	1	1	9	9.0	9	0
10/3	BALTIMORE	0	0	0	0.0	0	0	1	1	6	6.0	6	0
10/17	CLEVELAND	0	0	0	0.0	0	0	0	0	0	0.0	0	0
10/24	at Miami	0	0	0	0.0	0	0	0	0	0	0.0	0	0
10/31	at New Orleans	0	0	0	0.0	0	0	0	0	0	0.0	0	0
11/8	at Cincinnati	0	0	0	0.0	0	0	0	0	0	0.0	0	0
11/14	NEW ENGLAND	0	0	0	0.0	0	0	0	0	0	0.0	0	0
11/21	OAKLAND	0	0	0	0.0	0	0	1	1	16	16.0	16t	1
11/28	at Buffalo	0	0	0	0.0	0	0	0	0	0	0.0	0	0
12/5	at Baltimore	1	1	14	14.0	14	0	1	1	9	9.0	9t	1
12/12	CINCINNATI	0	0	0	0.0	0	0	1	1	6	6.0	6	0
12/19	NEW YORK JETS	0	0	0	0.0	0	0	0	0	0	0.0	0	0
12/23	CAROLINA	1	1	2	2.0	2	0	0	0	0	0.0	0	0
1/2	at Cleveland	1	1	7	7.0	7	0	1	0	0	0.0	0	0
SEASO	N TOTALS	3	3	23	7.7	14	0	6	5	46	9.2	16t	2

JONATHAN DWYER...BY THE HALF

			FI	RST HAL	_F		SE	COND	HALF		
Date	Opponent	Att	Yds	Avg	Lg	TD	Att	Yds	Avg	Lg	TD
9/12	ATLANTA				INA	CTIVE					
9/19	at Tennessee				INA	CTIVE					
9/26	at Tampa Bay				INA	CTIVE					
10/3	BALTIMORE				INA	CTIVE					
10/17	CLEVELAND				INA	CTIVE					
10/24	at Miami				INA	CTIVE					
10/31	at New Orleans				INA	CTIVE					
11/8	at Cincinnati				INA	CTIVE					
11/14	NEW ENGLAND				INA	CTIVE					
11/21	OAKLAND				INA	CTIVE					
11/28	at Buffalo					CTIVE					
12/5	at Baltimore					CTIVE					
12/12	CINCINNATI				INA	CTIVE					
12/19	NEW YORK JETS					CTIVE					
12/23	CAROLINA				INA	CTIVE					
1/2	at Cleveland	0	0	0.0	0	0	9	28	3.1	7	0
SEASO	N TOTALS	0	0	0.0	0	0	9	28	3.1	7	0

RECEIVING

			FI	RST HA	LF			S	ECOND	HALF			
Date	Opponent	Tar	Rec	Yds	Avg	Lg	TD	Tar	Rec	Yds	Avg	Lg	TD
9/12	ATLANTA				INA	ACTIVE							
9/19	at Tennessee				INA	ACTIVE							
9/26	at Tampa Bay				INA	ACTIVE							
10/3	BALTIMORE				INA	ACTIVE							
10/17	CLEVELAND				INA	ACTIVE							
10/24	at Miami				IN/	ACTIVE							
10/31	at New Orleans				INA	ACTIVE							
11/8	at Cincinnati				IN/	ACTIVE							
11/14	NEW ENGLAND				INA	ACTIVE							
11/21	OAKLAND				IN/	ACTIVE							
11/28	at Buffalo				INA	ACTIVE							
12/5	at Baltimore				IN/	ACTIVE							
12/12	CINCINNATI				INA	ACTIVE							
12/19	NEW YORK JETS				INA	ACTIVE							
12/23	CAROLINA				IN/	ACTIVE							
1/2	at Cleveland	0	0	0	0.0	0	0	0	0	0	0.0	0	0
SEASO	N TOTALS	0	0	0	0.0	0	0	0	0	0	0.0	0	0

MIKE WALLACE...BY THE HALF

			FI	RST HA	LF			SE	COND	HALF			
Date	Opponent	Tar	Rec	Yds	Avg	Lg	TD	Tar	Rec	Yds	Avg	Lg	TD
9/12	ATLANTA	2	1	10	10.0	10	0	3	1	52	26.0	52	0
9/19	at Tennessee	4	2	25	12.5	15	0	0	0	0	0.0	0	0
9/26	at Tampa Bay	4	3	100	33.3	46t	2	0	0	0	0.0	0	0
10/3	BALTIMORE	2	1	20	20.0	20	0	4	1	4	4.0	4	0
10/17	CLEVELAND	4	2	40	20.0	29t	1	2	1	50	50.0	50	0
10/24	at Miami	4	2	53	26.5	53t	1	0	0	0	0.0	0	0
10/31	at New Orleans	2	2	34	17.0	21	0	2	1	9	9.0	9	0
11/8	at Cincinnati	3	2	59	29.5	35	0	4	3	51	17.0	39t	1
11/14	NEW ENGLAND	4	1	7	7.0	7	0	7	7	129	18.4	33t	2
11/21	OAKLAND	2	1	27	27.0	27	0	4	2	89	44.5	52t	1
11/28	at Buffalo	2	1	12	12.0	12	0	3	2	21	10.5	17	0
12/5	at Baltimore	3	1	18	18.0	18	0	4	4	58	14.5	24	0
12/12	CINCINNATI	2	1	12	12.0	12	0	7	4	66	16.5	33	0
12/19	NEW YORK JETS	4	1	16	16.0	16	0	6	6	86	14.3	23	0
12/23	CAROLINA	4	3	98	32.7	43t	1	2	1	6	6.0	6	0
1/2	at Cleveland	2	2	97	48.5	56t	1	3	1	8	8.0	8	0
SEASO	N TOTALS	48	26	628	24.2	56t	6	51	34	629	18.5	52t	4

RUSHING

		FI	RST HA	LF			S	ECOND	HALF		
Date	Opponent	Att	Yds	Avg	Lg	TD	Att	Yds	Avg	Lg	TD
9/12	ATLANTA	0	0	0.0	Ō	0	0	0	0.0	Ō	0
9/19	at Tennessee	0	0	0.0	0	0	0	0	0.0	0	0
9/26	at Tampa Bay	1	-1	-1.0	-1	0	0	0	0.0	0	0
10/3	BALTIMORE	0	0	0.0	0	0	1	1	1.0	1	0
10/17	CLEVELAND	0	0	0.0	0	0	0	0	0.0	0	0
10/24	at Miami	0	0	0.0	0	0	0	0	0.0	0	0
10/31	at New Orleans	0	0	0.0	0	0	0	0	0.0	0	0
11/8	at Cincinnati	0	0	0.0	0	0	0	0	0.0	0	0
11/14	NEW ENGLAND	0	0	0.0	0	0	0	0	0.0	0	0
11/21	OAKLAND	1	19	19.0	19	0	0	0	0.0	0	0
11/28	at Buffalo	0	0	0.0	0	0	0	0	0.0	0	0
12/5	at Baltimore	0	0	0.0	0	0	0	0	0.0	0	0
12/12	CINCINNATI	0	0	0.0	0	0	1	12	12.0	12	0
12/19	NEW YORK JETS	1	8	8.0	8	0	0	0	0.0	0	0
12/23	CAROLINA	0	0	0.0	0	0	0	0	0.0	0	0
1/2	at Cleveland	0	0	0.0	0	0	0	0	0.0	0	0
SEASO	N TOTALS	3	26	8.7	19	0	2	13	6.5	12	0

HINES WARD...BY THE HALF

			FI	RST HA	LF			SE		HALF			
Date	Opponent	Tar	Rec	Yds	Avg	Lg	TD	Tar	Rec	Yds	Avg	Lg	TD
9/12	ATLANTA	3	2	30	15.0	21	0	4	4	78	19.5	25	0
9/19	at Tennessee	3	1	9	9.0	9	0	1	0	0	0.0	0	0
9/26	at Tampa Bay	3	3	34	11.1	19	1	0	0	0	0.0	0	0
10/3	BALTIMORE	1	1	5	5.0	5	0	3	1	9	9.0	9	0
10/17	CLEVELAND	3	2	11	5.5	7	0	5	3	43	14.3	26	1
10/24	at Miami	5	4	93	23.3	43	1	5	3	38	12.7	24	0
10/31	at New Orleans	5	2	3	1.5	2	0	1	1	12	12.0	12	0
11/8	at Cincinnati	6	3	10	3.3	8t	1	0	0	0	0.0	0	0
11/14	NEW ENGLAND	1	0	0	0.0	0	0	0	0	0	0.0	0	0
11/21	OAKLAND	4	3	28	9.3	13	0	1	0	0	0.0	0	0
11/28	at Buffalo	7	6	83	13.8	21	0	1	1	24	24.0	24	0
12/5	at Baltimore	1	0	0	0.0	0	0	3	1	13	13.0	13	0
12/12	CINCINNATI	5	3	34	11.3	18	0	5	5	81	16.2	29	0
12/19	NEW YORK JETS	2	2	34	17.0	18	0	1	0	0	0.0	0	0
12/23	CAROLINA	5	2	15	7.5	15	0	3	1	23	23.0	23	0
1/2	at Cleveland	4	3	32	10.7	16	0	2	2	13	6.5	10	1
SEASO	N TOTALS	58	37	421	11.4	43	3	35	22	334	15.2	29	2

ANTWAAN RANDLE EL...BY THE HALF

			FI	RST HA	LF			SE		HALF			
Date	Opponent	Tar	Rec	Yds	Avg	Lg	TD	Tar	Rec	Yds	Avg	Lg	TD
9/12	ATLANTA	4	1	4	4.0	4	0	1	1	4	4.0	4	0
9/19	at Tennessee	1	1	0	0.0	0	0	1	0	0	0.0	0	0
9/26	at Tampa Bay	1	1	14	14.0	14	0	0	0	0	0.0	0	0
10/3	BALTIMORE	1	1	34	34.0	34	0	1	1	16	16.0	16	0
10/17	CLEVELAND	0	0	0	0.0	0	0	2	1	11	11.0	11	0
10/24	at Miami	1	1	13	13.0	13	0	3	0	0	0.0	0	0
10/31	at New Orleans	4	1	11	11.0	11	0	2	2	22	11.0	13	0
11/8	at Cincinnati	2	1	10	10.0	10	0	1	0	0	0.0	0	0
11/14	NEW ENGLAND	2	0	0	0.0	0	0	7	5	66	13.2	20	0
11/21	OAKLAND	0	0	0	0.0	0	0	0	0	0	0.0	0	0
11/28	at Buffalo	0	0	0	0.0	0	0	1	0	0	0.0	0	0
12/5	at Baltimore	0	0	0	0.0	0	0	0	0	0	0.0	0	0
12/12	CINCINNATI	1	1	22	22.0	22	0	1	1	-3	-3.0	-3	0
12/19	NEW YORK JETS	1	1	8	8.0	8	0	0	0	0	0.0	0	0
12/23	CAROLINA	0	0	0	0.0	0	0	0	0	0	0.0	0	0
1/2	at Cleveland	1	0	0	0.0	0	0	3	2	21	10.5	14	0
SEASO	N TOTALS	19	9	116	12.9	34	0	23	13	137	10.5	20	0

ARNAZ BATTLE...BY THE HALF

			FI	RST HA	LF			SE	COND	HALF			
Date	Opponent	Tar	Rec	Yds	Avg	Lg	TD	Tar	Rec	Yds	Avg	Lg	TD
9/12	ATLANTA	0	0	0	0.0	Ō	0	0	0	0	0.0	Ō	0
9/19	at Tennessee	0	0	0	0.0	0	0	0	0	0	0.0	0	0
9/26	at Tampa Bay	0	0	0	0.0	0	0	0	0	0	0.0	0	0
10/3	BALTIMORE	0	0	0	0.0	0	0	1	0	0	0.0	0	0
10/17	CLEVELAND	0	0	0	0.0	0	0	0	0	0	0.0	0	0
10/24	at Miami	0	0	0	0.0	0	0	0	0	0	0.0	0	0
10/31	at New Orleans	0	0	0	0.0	0	0	0	0	0	0.0	0	0
11/8	at Cincinnati	0	0	0	0.0	0	0	0	0	0	0.0	0	0
11/14	NEW ENGLAND	1	0	0	0.0	0	0	0	0	0	0.0	0	0
11/21	OAKLAND	0	0	0	0.0	0	0	0	0	0	0.0	0	0
11/28	at Buffalo	0	0	0	0.0	0	0	0	0	0	0.0	0	0
12/5	at Baltimore	0	0	0	0.0	0	0	0	0	0	0.0	0	0
12/12	CINCINNATI	0	0	0	0.0	0	0	0	0	0	0.0	0	0
12/19	NEW YORK JETS	0	0	0	0.0	0	0	0	0	0	0.0	0	0
12/23	CAROLINA	0	0	0	0.0	0	0	0	0	0	0.0	0	0
1/2	at Cleveland	0	0	0	0.0	0	0	0	0	0	0.0	0	0
SEASO	N TOTALS	1	0	0	0.0	0	0	1	0	0	0.0	0	0

ANTONIO BROWN...BY THE HALF

			FII	RST HA	LF			SE	COND	HALF			
Date	Opponent	Tar	Rec	Yds	Avg	Lg	TD	Tar	Rec	Yds	Avg	Lg	TD
9/12	ATLANTA	0	0	0	0.0	Ō	0	0	0	0	0.0	Ō	0
9/19	at Tennessee	0	0	0	0.0	0	0	0	0	0	0.0	0	0
9/26	at Tampa Bay	0	0	0	0.0	0	0	0	0	0	0.0	0	0
10/3	BALTIMORE	0	0	0	0.0	0	0	1	1	6	6.0	6	0
10/17	CLEVELAND					INA	CTIVE						
10/24	at Miami					INA	CTIVE						
10/31	at New Orleans					INA	CTIVE						
11/8	at Cincinnati					INA	CTIVE						
11/14	NEW ENGLAND					INA	CTIVE						
11/21	OAKLAND	1	1	21	21.0	21	0	0	0	0	0.0	0	0
11/28	at Buffalo					INA	CTIVE						
12/5	at Baltimore	3	2	15	7.5	10	0	1	1	11	11.0	11	0
12/12	CINCINNATI	3	2	18	9.0	12	0	1	1	9	9.0	9	0
12/19	NEW YORK JETS	1	1	-1	-1.0	-1	0	2	1	16	16.0	16	0
12/23	CAROLINA	1	1	13	13.0	13	0	1	1	7	7.0	7	0
1/2	at Cleveland	1	1	26	26.0	26	0	3	3	26	8.7	13	0
SEASO	N TOTALS	10	8	92	11.5	26	0	9	8	75	9.4	16	0

EMMANUEL SANDERS...BY THE HALF

			FI	RST HA	LF			SI	ECOND	HALF			
Date	Opponent	Tar	Rec	Yds	Avg	Lg	TD	Tar	Rec	Yds	Avg	Lg	TD
9/12	ATLANTA	0	0	0	0.0	Ō	0	0	0	0	0.0	Ō	0
9/19	at Tennessee					INA	ACTIVE						
9/26	at Tampa Bay					INA	ACTIVE						
10/3	BALTIMORE					INA	ACTIVE						
10/17	CLEVELAND	1	1	22	22.0	22	0	1	1	15	15.0	15	0
10/24	at Miami	0	0	0	0.0	0	0	1	1	18	18.0	18	0
10/31	at New Orleans	0	0	0	0.0	0	0	2	1	21	21.0	21	0
11/8	at Cincinnati	0	0	0	0.0	0	0	0	0	0	0.0	0	0
11/14	NEW ENGLAND	2	0	0	0.0	0	0	7	5	41	8.2	11	1
11/21	OAKLAND	4	2	35	17.5	22t	1	0	0	0	0.0	0	0
11/28	at Buffalo	4	2	27	13.5	16	0	1	0	0	0.0	0	0
12/5	at Baltimore	3	1	12	12.0	12	0	3	2	37	18.5	28	0
12/12	CINCINNATI	1	0	0	0.0	0	0	0	0	0	0.0	0	0
12/19	NEW YORK JETS	6	4	34	8.5	13	0	7	3	44	14.7	29	0
12/23	CAROLINA	5	4	54	13.5	35	0	0	0	0	0.0	0	0
1/2	at Cleveland	1	1	16	16.0	16	0	1	0	0	0.0	0	0
SEASO	N TOTALS	27	15	200	13.3	35	1	23	13	176	13.5	29	1

DAVID JOHNSON...BY THE HALF

			FI	RST HA	LF			SE	ECOND	HALF			
Date	Opponent	Tar	Rec	Yds	Avg	Lg	TD	Tar	Rec	Yds	Avg	Lg	TD
9/12	ATLANTA	0	0	0	0.0	Ō	0	0	0	0	0.0	Ō	0
9/19	at Tennessee	0	0	0	0.0	0	0	0	0	0	0.0	0	0
9/26	at Tampa Bay	1	0	0	0.0	0	0	0	0	0	0.0	0	0
10/3	BALTIMORE	0	0	0	0.0	0	0	0	0	0	0.0	0	0
10/17	CLEVELAND	0	0	0	0.0	0	0	0	0	0	0.0	0	0
10/24	at Miami	0	0	0	0.0	0	0	0	0	0	0.0	0	0
10/31	at New Orleans	1	1	9	9.0	9	0	0	0	0	0.0	0	0
11/8	at Cincinnati	0	0	0	0.0	0	0	0	0	0	0.0	0	0
11/14	NEW ENGLAND	0	0	0	0.0	0	0	0	0	0	0.0	0	0
11/21	OAKLAND	0	0	0	0.0	0	0	0	0	0	0.0	0	0
11/28	at Buffalo	0	0	0	0.0	0	0	0	0	0	0.0	0	0
12/5	at Baltimore	2	2	31	15.5	25	0	1	1	6	6.0	6	0
12/12	CINCINNATI	0	0	0	0.0	0	0	0	0	0	0.0	0	0
12/19	NEW YORK JETS	1	0	0	0.0	0	0	0	0	0	0.0	0	0
12/23	CAROLINA	0	0	0	0.0	0	0	0	0	0	0.0	0	0
1/2	at Cleveland	0	0	0	0.0	0	0	0	0	0	0.0	0	0
SEASO	N TOTALS	5	3	40	13.3	25	0	1	1	6	6.0	6	0

HEATH MILLER...BY THE HALF

			FI	RST HA	LF			SE		HALF			
Date	Opponent	Tar	Rec	Yds	Avg	Lg	TD	Tar	Rec	Yds	Avg	Lg	TD
9/12	ATLANTA	4	3	35	11.7	17	0	1	1	5	5.0	5	0
9/19	at Tennessee	3	1	5	5.0	5	0	1	1	-2	-2.0	-2	0
9/26	at Tampa Bay	2	2	25	12.5	21	0	0	0	0	0.0	0	0
10/3	BALTIMORE	1	0	0	0.0	0	0	3	2	32	16.0	19	0
10/17	CLEVELAND	1	0	0	0.0	0	0	3	2	50	25.0	36	1
10/24	at Miami	2	2	17	8.5	14	0	1	1	16	16.0	16	0
10/31	at New Orleans	0	0	0	0.0	0	0	2	2	39	19.5	25	0
11/8	at Cincinnati	3	2	14	7.0	9	0	2	1	7	7.0	7	0
11/14	NEW ENGLAND	5	2	34	17.0	18	0	4	3	26	8.7	11	0
11/21	OAKLAND	5	3	26	8.7	18	0	0	0	0	0.0	0	0
11/28	at Buffalo	4	3	20	6.7	13	0	3	1	26	26.0	26	0
12/5	at Baltimore	2	0	0	0.0	0	0	2	1	9	9.0	9	0
12/12	CINCINNATI					IN/	ACTIVE						
12/19	NEW YORK JETS					INA	ACTIVE						
12/23	CAROLINA	5	4	59	14.8	20	0	1	1	14	14.0	14	0
1/2	at Cleveland	5	2	16	8.0	12	1	2	2	39	19.5	23	0
SEASO	N TOTALS	42	24	251	10.5	21	1	25	18	261	14.5	36	1

MATT SPAETH...BY THE HALF

			FI	RST HA	LF			SE		HALF			
Date	Opponent	Tar	Rec	Yds	Avg	Lg	TD	Tar	Rec	Yds	Avg	Lg	TD
9/12	ATLANTA	0	0	0	0.0	Ō	0	0	0	0	0.Ū	Ō	0
9/19	at Tennessee	0	0	0	0.0	0	0	0	0	0	0.0	0	0
9/26	at Tampa Bay	0	0	0	0.0	0	0	0	0	0	0.0	0	0
10/3	BALTIMORE	0	0	0	0.0	0	0	0	0	0	0.0	0	0
10/17	CLEVELAND	0	0	0	0.0	0	0	1	0	0	0.0	0	0
10/24	at Miami	1	0	0	0.0	0	0	0	0	0	0.0	0	0
10/31	at New Orleans	0	0	0	0.0	0	0	2	2	21	11.0	12	0
11/8	at Cincinnati	1	1	12	12.0	12	0	0	0	0	0.0	0	0
11/14	NEW ENGLAND	0	0	0	0.0	0	0	0	0	0	0.0	0	0
11/21	OAKLAND	1	1	8	8.0	8	0	1	1	8	8.0	8	0
11/28	at Buffalo	0	0	0	0.0	0	0	0	0	0	0.0	0	0
12/5	at Baltimore	0	0	0	0.0	0	0	0	0	0	0.0	0	0
12/12	CINCINNATI	3	1	4	4.0	4	0	0	0	0	0.0	0	0
12/19	NEW YORK JETS	6	3	27	9.0	13	1	2	0	0	0.0	0	0
12/23	CAROLINA	0	0	0	0.0	0	0	0	0	0	0.0	0	0
1/2	at Cleveland	0	0	0	0.0	0	0	0	0	0	0.0	0	0
SEASO	N TOTALS	12	6	51	8.5	13	1	6	3	29	9.7	12	0

DENNIS DIXON...BY THE HALF

	FIRST HALF									
Date	Opponent	Att	Cmp	Pct	Yds	TD	Int	Lg	Rtg	
9/12	ATLANTA	16	10	62.5	91	0	1	21	51.8	
9/19	at Tennessee	6	4	66.6	18	0	0	15	70.1	
9/26	at Tampa Bay					INA	ACTIVE			
10/3	BALTIMORE						NJURED			
10/17	CLEVELAND						NJURED			
10/24	at Miami						NJURED			
10/31 11/8	at New Orleans at Cincinnati						NJURED			
11/0	NEW ENGLAND						NJURED			
11/21	OAKLAND						NJURED			
11/28	at Buffalo						NJURED			
12/5	at Baltimore						NJURED			
12/12	CINCINNATI				RE	SERVE/I	NJURED	LIST		
12/19	NEW YORK JETS						NJURED			
12/23	CAROLINA						NJURED			
1/2	at Cleveland						NJURED			
SEASO	N TOTALS	22	14	63.7	109	0	1	21	56.8	
	SECOND HALF									
Date	Opponent	Att	Стр	Pct	Yds	TD	Int	Lg	Rtg	
9/12	Opponent ATLANTA	Att 10	Cmp 8	Pct 80.0	Yds 145	0	0	Lg 52	Rtg 118.8	
9/12 9/19	Opponent ATLANTA at Tennessee					0	0 DNP			
9/12 9/19 9/26	Opponent ATLANTA at Tennessee at Tampa Bay				145	0 INA	0 DNP ACTIVE	52		
9/12 9/19 9/26 10/3	Opponent ATLANTA at Tennessee at Tampa Bay BALTIMORE				145 RE	0 IN/ SERVE/I	0 DNP ACTIVE NJURED	52 LIST		
9/12 9/19 9/26 10/3 10/17	Opponent ATLANTA at Tennessee at Tampa Bay BALTIMORE CLEVELAND				145 RE	0 IN/ SERVE/I SERVE/I	0 DNP ACTIVE NJURED NJURED	52 LIST LIST		
9/12 9/19 9/26 10/3	Opponent ATLANTA at Tennessee at Tampa Bay BALTIMORE				145 RE RE RE	0 IN/ SERVE/I SERVE/I SERVE/I	0 DNP ACTIVE NJURED	52 LIST LIST LIST		
9/12 9/19 9/26 10/3 10/17 10/24	Opponent ATLANTA at Tennessee at Tampa Bay BALTIMORE CLEVELAND at Miami				145 RE RE RE	0 IN/ SERVE/I SERVE/I SERVE/I SERVE/I	0 DNP ACTIVE NJURED NJURED NJURED	52 LIST LIST LIST LIST		
9/12 9/19 9/26 10/3 10/17 10/24 10/31 11/8 11/14	Opponent ATLANTA at Tennessee at Tampa Bay BALTIMORE CLEVELAND at Miami at New Orleans at Cincinnati NEW ENGLAND				145 RE RE RE RE	0 IN/ SERVE/I SERVE/I SERVE/I SERVE/I SERVE/I	0 DNP ACTIVE NJURED NJURED NJURED NJURED	52 LIST LIST LIST LIST LIST		
9/12 9/19 9/26 10/3 10/17 10/24 10/31 11/8 11/14 11/21	Opponent ATLANTA at Tennessee at Tampa Bay BALTIMORE CLEVELAND at Miami at New Orleans at Cincinnati NEW ENGLAND OAKLAND				145 RE RE RE RE RE RE RE	0 IN/ SERVE/I SERVE/I SERVE/I SERVE/I SERVE/I SERVE/I SERVE/I	0 DNP ACTIVE NJURED NJURED NJURED NJURED NJURED NJURED	52 LIST LIST LIST LIST LIST LIST LIST		
9/12 9/19 9/26 10/3 10/17 10/24 10/31 11/8 11/14 11/21 11/28	Opponent ATLANTA at Tennessee at Tampa Bay BALTIMORE CLEVELAND at Miami at New Orleans at Cincinnati NEW ENGLAND OAKLAND at Buffalo				145 RE RE RE RE RE RE RE RE RE	0 IN/ SERVE/I SERVE/I SERVE/I SERVE/I SERVE/I SERVE/I SERVE/I	0 DNP ACTIVE NJURED NJURED NJURED NJURED NJURED NJURED NJURED	52 LIST LIST LIST LIST LIST LIST LIST LIST		
9/12 9/19 9/26 10/3 10/17 10/24 10/31 11/8 11/14 11/21 11/28 12/5	Opponent ATLANTA at Tennessee at Tampa Bay BALTIMORE CLEVELAND at Miami at New Orleans at Cincinnati NEW ENGLAND OAKLAND at Buffalo at Baltimore				145 RE RE RE RE RE RE RE RE	0 IN/ SERVE/I SERVE/I SERVE/I SERVE/I SERVE/I SERVE/I SERVE/I SERVE/I	0 DNP ACTIVE NJURED NJURED NJURED NJURED NJURED NJURED NJURED	52 LIST LIST LIST LIST LIST LIST LIST LIST		
9/12 9/19 9/26 10/3 10/17 10/24 10/31 11/8 11/14 11/21 11/28 12/5 12/12	Opponent ATLANTA at Tennessee at Tampa Bay BALTIMORE CLEVELAND at Miami at New Orleans at Cincinnati NEW ENGLAND OAKLAND at Bulfalo at Baltimore CINCINNATI				145 RE RE RE RE RE RE RE RE RE	IN/ SERVE/I SERVE/I SERVE/I SERVE/I SERVE/I SERVE/I SERVE/I SERVE/I SERVE/I	0 DNP ACTIVE NJURED NJURED NJURED NJURED NJURED NJURED NJURED	52 LIST LIST LIST LIST LIST LIST LIST LIST		
9/12 9/19 9/26 10/3 10/17 10/24 10/31 11/8 11/14 11/21 11/28 12/5 12/12 12/19	Opponent ATLANTA at Tennessee at Tampa Bay BALTIMORE CLEVELAND at Miami at New Orleans at Cincinnati NEW ENGLAND OAKLAND at Buffalo at Baltimore CINCINNATI NEW YORK JETS				145 RE RE RE RE RE RE RE RE RE RE RE RE RE	IN/ SERVE/I SERVE/I SERVE/I SERVE/I SERVE/I SERVE/I SERVE/I SERVE/I SERVE/I SERVE/I	0 DNP ACTIVE NJURED NJURED NJURED NJURED NJURED NJURED NJURED NJURED	52 LIST LIST LIST LIST LIST LIST LIST LIST		
9/12 9/19 9/26 10/3 10/17 10/24 10/31 11/8 11/14 11/21 11/28 12/5 12/12	Opponent ATLANTA at Tennessee at Tampa Bay BALTIMORE CLEVELAND at Miami at New Orleans at Cincinnati NEW ENGLAND OAKLAND at Bulfalo at Baltimore CINCINNATI				145 RE RE R	INA SERVE/I SERVE/I SERVE/I SERVE/I SERVE/I SERVE/I SERVE/I SERVE/I SERVE/I SERVE/I SERVE/I	0 DNP ACTIVE NJURED NJURED NJURED NJURED NJURED NJURED NJURED	52 LIST LIST LIST LIST LIST LIST LIST LIST		
9/12 9/19 9/26 10/3 10/17 10/24 10/31 11/8 11/14 11/28 12/5 12/12 12/19 12/23 1/2	Opponent ATLANTA at Tennessee at Tampa Bay BALTIMORE CLEVELAND at Miami at New Orleans at Cincinnati NEW ENGLAND OAKLAND at Buffalo at Baltimore CINCINNATI NEW YORK JETS CAROLINA				145 RE RE R	INA SERVE/I SERVE/I SERVE/I SERVE/I SERVE/I SERVE/I SERVE/I SERVE/I SERVE/I SERVE/I SERVE/I	0 DNP ACTIVE NJURED NJURED NJURED NJURED NJURED NJURED NJURED NJURED	52 LIST LIST LIST LIST LIST LIST LIST LIST		

RUSHING

			FI	RST HAL	F		SECOND HALF						
Date	Opponent	Att	Yds	Avg	Lg	TD	Att	Yds	Avg	Lg	TD		
9/12	ATLANTA	1	2	2.0	2	0	1	2	2.0	2	0		
9/19	at Tennessee	3	28	9.3	21	0	0	0	0.0	0	0		
9/26	at Tampa Bay					INACTIVE							
10/3	BALTIMORE				RE	SERVE/INJURED LIST							
10/17	CLEVELAND				RE	SERVE/INJURED LIST							
10/24	at Miami				RE	SERVE/INJURED LIST							
10/31	at New Orleans				RE	SERVE/INJURED LIST							
11/8	at Cincinnati				RE	SERVE/INJURED LIST							
11/14	NEW ENGLAND				RE	SERVE/INJURED LIST							
11/21	OAKLAND				RE	SERVE/INJURED LIST							
11/28	at Buffalo				RE	SERVE/INJURED LIST							
12/5	at Baltimore				RE	SERVE/INJURED LIST							
12/12	CINCINNATI				RE	SERVE/INJURED LIST							
12/19	NEW YORK JETS				RE	SERVE/INJURED LIST							
12/23	CAROLINA				RE	SERVE/INJURED LIST							
1/2	at Cleveland				RE	SERVE/INJURED LIST							
SEASO	N TOTALS	4	30	7.5	21	0	1	2	2.0	2	0		

CHARLIE BATCH...BY THE HALF

Date 9/12 9/19 9/26 10/3 10/17 10/24 10/31 11/8 11/14 11/21 11/28 12/5 12/12 12/19 12/23 1/2 SEASOI	FIRST HALF Opponent ATLANTA at Tennessee at Tampa Bay BALTIMORE CLEVELAND at Miami at New Orleans at Cincinnati NEW ENGLAND OAKLAND at Buffalo at Baltimore CINCINNATI NEW YORK JETS CAROLINA at Cleveland NTOTALS	Att 0 7 14 6	Cmp 0 3 11 4	Pct 0.0 43.0 78.6 66.6	Yds 0 24 177 63	IN / IN / IN / IN / IN / IN / IN / IN /	Int 0 0 ACTIVE ACTIVE ACTIVE ACTIVE ACTIVE ACTIVE ACTIVE ACTIVE ACTIVE ACTIVE ACTIVE ACTIVE ACTIVE ACTIVE ACTIVE	Lg 0 15 46t 34	Rtg 0.0 52.1 128.6 101.4				
Date	SECOND HALF Opponent	Att	Cmp	Pct	Yds	TD	Int	Lg	Rtg				
9/12	ATLANTA	0	0	0.0	0	0	0	0	0.0				
9/19	at Tennessee	4	2	50.0	1	0	0	1	56.3				
9/26 10/3	at Tampa Bay BALTIMORE	3 15	1 8	33.3 53.3	9 78	0 0	1 1	9 19	2.7 40.4				
10/17	CLEVELAND	10	0	00.0	10	-	CTIVE	10	40.4				
10/24	at Miami						ACTIVE						
10/31 11/8	at New Orleans at Cincinnati												
11/14	NEW ENGLAND												
11/21	OAKLAND						CTIVE						
11/28 12/5	at Buffalo at Baltimore												
12/3	CINCINNATI						ACTIVE						
12/19	NEW YORK JETS					INA	CTIVE						
12/23 1/2	CAROLINA at Cleveland												
	N TOTALS	22	11	50.0	88	0	2	19	22.5				
						RUSHIN	IG						
-	. .	• · ·		RST HA					-	COND			
Date 9/12	Opponent ATLANTA	Att	Yds	Avg	Lg	TD	DNP		Att	Yds	Avg	Lg	TD
9/19	at Tennessee	0	0	0.0	0	0	2.11		0	0	0.0	0	0
9/26	at Tampa Bay	1	24	24.0	24	0			4	2	0.5	2	0
10/3 10/17	BALTIMORE CLEVELAND	1	4	4.0	4	0	CTIVE		0	0	0.0	0	0
10/24	at Miami						ACTIVE						
10/31	at New Orleans						CTIVE						
11/8 11/14	at Cincinnati NEW ENGLAND						ACTIVE ACTIVE						
11/21	OAKLAND						ACTIVE						
11/28	at Buffalo					INA	ACTIVE						
12/5	at Baltimore												
12/12 12/19	CINCINNATI NEW YORK JETS						ACTIVE ACTIVE						
12/13	CAROLINA						CTIVE						
1/2	at Cleveland	-			<u>.</u>		CTIVE			-	<u> </u>	-	-
SEASO	N TOTALS	2	28	14.0	24	0			4	2	0.5	2	0

BEN ROETHLISBERGER...BY THE HALF

FIRST	HALF									
Date	Opponent	Att	Cmp	Pct	Yds	TD	Int	Lg	Rtg	
9/12	ATLANTA					P SUSPE				
9/19	at Tennessee					P SUSPE				
9/26	at Tampa Bay					P SUSPE				
10/3	BALTIMORE		7	<u> </u>		P SUSPE		001	77.0	
10/17	CLEVELAND	11	7	63.6	80	1	1	29t	77.8	
10/24 10/31	at Miami	16 16	12 8	75.0 50.0	195 71	2 0	0 0	53t 21	154.9 62.2	
10/31	at New Orleans at Cincinnati	21	ہ 14	50.0 66.6	144	1	0	35	102.2	
11/0	NEW ENGLAND	21	7	00.0 35.0	90	0	0	35 29	50.0	
11/21	OAKLAND	19	12	63.2	152	1	0	25	105.6	
11/28	at Buffalo	21	14	66.6	160	0	0	21	89.4	
12/5	at Baltimore	19	9	47.4	92	0	1	25	39.8	
12/12	CINCINNATI	17	9	53.0	99	0	0	22	70.5	
12/19	NEW YORK JETS	23	13	56.5	118	1	Ő	18	85.1	
12/23	CAROLINA	23	16	69.6	259	1	Ő	43t	121.5	
1/2	at Cleveland	16	11	68.8	218	2	Õ	56t	151.0	
SEASO	N TOTALS	222	132	59.5	1678	9	2	56t	92.9	
SECO	ND HALF									
Date	Opponent	Att	Cmp	Pct	Yds	TD	Int	Lg	Rtg	
9/12	ATLANTA					P SUSPE				
9/19	at Tennessee					P SUSPE				
9/26	at Tampa Bay					P SUSPE				
10/3	BALTIMORE		•			P SUSPE				
10/17	CLEVELAND	16	9	56.3	177	2	0	50	134.6	
10/24	at Miami	11	7	63.6	107	0	0	29	95.6	
10/31	at New Orleans	12	9	75.0	124	0	1	25	72.9	
11/8	at Cincinnati	6	3	50.0 79.3	19	0 3	1	7	17.4	
11/14 11/21	NEW ENGLAND OAKLAND	29 10	23 6	79.3 60.0	297 123		1 0	33t 52t	129.5 142.9	
11/21	at Buffalo	10	6	60.0 50.0	86	2 0	0	52t 26	73.6	
12/5	at Baltimore	12	13	50.0 68.4	00 161	1	0	20 28	112.0	
12/5	CINCINNATI	19	13	75.0	159	0	0	20 33	106.0	
12/12	NEW YORK JETS	21	12	47.6	146	0	0	29	70.7	
12/19	CAROLINA	9	6	66.7	61	0	0	23	85.9	
1/2	at Cleveland	6	4	66.7	62	0	0	23	100.7	

6 4 108

167

64.7

1522

1/2 at Cleveland SEASON TOTALS

RUSHING

0 8

0 3

23 100.7 52t 102.4

		FIRST HALF					SECOND HALF							
Date 9/12 9/19 9/26 10/3	Opponent ATLANTA at Tennessee at Tampa Bay BALTIMORE	Att	Yds	Avg	DN DN	TD P SUSPENDED P SUSPENDED P SUSPENDED P SUSPENDED	Att	Yds	Avg	Lg	TD			
10/17	CLEVELAND	1	5	5.0	5	0	0	0	0.0	0	0			
10/24	at Miami	0	0	0.0	0	0	5	1	0.2	2	0			
10/31	at New Orleans	1	-1	-1.0	-1	0	0	0	0.0	0	0			
11/8	at Cincinnati	1	1	1.0	1	0	4	12	3.0	12	0			
11/14	NEW ENGLAND	1	12	12.0	12	0	0	0	0.0	0	0			
11/21	OAKLAND	1	16	16.0	16t	1	2	39	19.5	31	0			
11/28	at Buffalo	0	0	0.0	0	0	1	18	18.0	18	0			
12/5	at Baltimore	0	0	0.0	0	0	1	-1	-1.0	-1	0			
12/12	CINCINNATI	3	23	7.7	13	0	0	0	0.0	0	0			
12/19	NEW YORK JETS	1	3	3.0	3	0	1	22	22.0	22	0			
12/23	CAROLINA	1	0	0.0	0	0	6	2	0.3	3	1			
1/2	at Cleveland	2	14	7.0	10	0	2	10	5.0	8	0			
SEASO	N TOTALS	12	73	6.1	16t	1	22	103	4.7	31	1			

BYRON LEFTWICH...BY THE HALF

FIRST HALFDateOpponent9/12ATLANTA9/19at Tennessee9/26at Tampa Bay10/3BALTIMORE10/17CLEVELAND10/24at Miami10/31at New Orleans11/8at Cincinnati11/14NEW ENGLAND11/21OAKLAND11/28at Buffalo12/5at Baltimore	Att	Стр	Pct	INACT NOT WITH DI DI DI DI DI DI DI DI DI DI DI DI DI	H TEAM NP NP NP NP NP NP NP NP NP	Lg	Rtg
12/12 CINCINNATI 12/19 NEW YORK JETS 12/23 CAROLINA 1/2 at Cleveland SEASON TOTALS	0 0	0 0	0.0 0.0	D	NP NP 0 0 0 0	0 0	0.0 0.0
SECOND HALFDateOpponent9/12ATLANTA9/19at Tennessee9/26at Tampa Bay10/3BALTIMORE10/17CLEVELAND10/24at Miami10/31at New Orleans11/8at Cincinnati11/14NEW ENGLAND11/28at Buffalo12/2at Buffalo12/12CINCINNATI12/19NEW YORK JETS12/23CAROLINA	Att	Cmp	Pct	INACT NOT WIT DI DI DI DI DI DI DI DI DI DI DI DI DI	H TEAM NP NP NP NP NP NP NP NP NP NP NP	Lg	Rtg
1/2 at Cleveland SEASON TOTALS	7 7	5 5	71.4 71.4	42 42	0 0 0 0	14 14	86.6 86.6

2010 OPENING DRIVES (OPPONENTS)

1st HALF

2nd HALF

<u>OPPONENTS</u>	POINTS	<u>1ST DOWNS</u>	YDS	POINTS	<u>1ST DOWNS</u>	<u>YDS</u>
Sept. 12 vs. Atl	0	1	6	3	4	61
Sept. 19 at Ten	0	0	0	0	1	15
Sept. 26 at Tam	3	0	9	0	0	-4
Oct. 3 vs. Bal	0	4	53	0	1	16
Oct. 17 vs. Cle	0	2	20	0	3	51
Oct. 24 at Mia	3	0	1	0	1	11
Oct. 31 at NO	0	1	18	3	5	51
Nov. 8 at Cin	0	0	0	0	1	30
Nov. 14 vs. NE	7	5	70	7	5	78
Nov. 21 vs. Oak	3	3	49	0	2	2
Nov. 28 at Buf	0	1	12	0	4	58
Dec. 5 at Bal	0	0	-6	3	5	60
Dec. 12 vs. Cin	7	5	69	0	0	0
Dec. 19 vs. NYJ	7	0	0	7	4	66
Dec. 23 vs. Car	0	3	42	0	0	0
Jan. 2 at Cle	0	1	14	0	0	0
TOTAL	30	26	357	23	36	495



Postseason

Statistics

- Postseason Cumulative (Offensive) Statistics
- Postseason Defensive/Special Teams Stats
- Postseason Starting Lineups
- Postseason Player Participation
- Postseason Individual highs
- Postseason Drive Engineering
- Postseason Scoring Drives
- **Postseason Third Down / Fourth Down Conversions**

PITTSBURGH STEELERS / WEEK 22 / THROUGH SUNDAY, FEBRUARY 6, 2011 / POSTSEASON

WON 2, LOST 1				* RUSHING No. Yds Avg Long TD
01/15 W 31-24	Baltim	ore	64,879	Mendenhall 61 230 3.8 35 4
01/23 W 24-19	New Yo	ork Jets	66,662	Roethlisberger 21 63 3.0 18 1
02/06 L 25-31	Green	Вау	91,060	Redman 7 50 7.1 16 0
	F	itt.	Opp.	Moore 6 22 3.7 7 0
TOTAL FIRST DOWN	IS	63	44	Wallace 2 -2 -1.0 4 0
Rushing		25	8	TEAM 97 363 3.7 35 5
Passing		31	31	OPPONENTS 53 155 2.9 23 1
Penalty		7	5	* RECEIVING No. Yds Avg Long TD
3rd Down: Made	/Att	20/38	16/39	Wallace 13 115 8.8 25t 1
3rd Down Pct.		52.6	41.0	Ward 12 117 9.8 17 2
4th Down: Made	/Att	1/3	2/4	Miller 9 89 9.9 24 1
4th Down Pct.		33.3	50.0	Sanders 7 91 13.0 20 0
POSSESSION AVG.		34:11	25:49	Brown 5 90 18.0 58 0
TOTAL NET YARDS		937	753	Mendenhall 4 52 13.0 18 0
Avg. Per Game		312.3	251.0	Randle El 2 50 25.0 37 0
Total Plays		197	165	Moore 1 9 9.0 9 0
Avg. Per Play		4.8	4.6	Spaeth 1 9 9.0 9 0
NET YARDS RUSHIN	IG	363	155	TEAM 54 622 11.5 58 4
Avg. Per Game		121.0	51.7	OPPONENTS 60 662 11.0 45t 6
Total Rushes		97	53	* INTERCEPTIONS No. Yds Avg Long TD
NET YARDS PASSIN	IG	574	598	Clark 1 17 17.0 17 0
Avg. Per Game		191.3	199.3	TEAM 1 17 17.0 17 0
Sacked/Yards L	ost	9/48	10/64	OPPONENTS 4 48 12.0 37t 1
Gross Yards	.000	622	662	* PUNTING No. Yds Avg Net TB In Lg B
Att./Completio	ng	91/54	102/60	Kapinos LG 8 385 48.1 38.5 2 2 56
Completion Pct		59.3	58.8	Kapinos TM 8 385 48.1 38.5 2 2 56 0
Had Intercepte		4	1	TEAM 8 385 48.1 38.5 2 2 56 0
PUNTS/AVERAGE	.u	8/48.1	14/43.1	OPPONENTS 14 604 43.1 37.6 2 4 61 0
NET PUNTING AVG.		8/38.5	14/37.6	* PUNT RETURNS Ret FC Yds Avg Long TD
PENALTIES/YARDS		19/173	19/191	$\begin{array}{cccccccccccccccccccccccccccccccccccc$
FUMBLES/BALL LOS	י די	6/3	5/3	Blown 0 21 5.5 12 0 Randle El 3 1 16 5.3 10 0
TOUCHDOWNS		10	9	TEAM 9 1 37 4.1 12 0
Rushing		5	1	OPPONENTS 3 1 37 1.1 12 0
Passing		4	6	* KICKOFF RETURNS No. Yds Avg Long TD
Returns		1	2	Brown 11 241 21.9 38 0
* SCORE BY PERIO	ישמי ה	2 Q2 Q3		Johnson 1 16 16.0 16 0
TEAM		4 27 21	~	Moore 1 10 10.0 10 0
OPPONENTS		8 17 7		Redman 1 11 11.0 11 0
	_	-Rt K-PAT		
	4 4 C			TEAM 1 2 2.0 2 0 TEAM 15 282 18.8 38 0
	0 0 0			IS 202 10.0 30 0 OPPONENTS 14 231 16.5 38 0
	2 0 2			* FIELD GOALS 1–19 20–29 30–39 40–49 50+
-	1 0 0 1 0 1			Suisham0/01/12/20/10/1TEAM0/01/12/20/10/1
Roethlisberger				IEAM 0/0 1/1 2/2 0/1 0/1 OPPONENTS 0/0 2/2 0/0 1/1 0/0
	1 0 1			
				Suisham: (43N,35G)(20G)(33G,52N)
				TM: $(43N, 35G)(20G)(33G, 52N)$
			3/31 74	OPP: (24G)(42G)(23G)
2-Pt Conv: Randl				
SACKS: Harrison			0u 2,	
I. Taylor 1, TM				
FUM/LOST: Roethl				
Mendenhall 2/2,	Randle	ET T/O		
* האפפידאיפ		7 H H 0		Vda/Att mp mp& Tat Tat& I and Carly/I art Date
* PASSING			p Yds Cmp%	
Roethlisberger				3 6.84 4 4.4 4.4 58 9/ 48 76.4 0 6.84 4 4.4 58 9/ 48 76.4
TEAM			54 622 59.3	
OPPONENTS		102	60 662 58.8	8 6.49 6 5.9 1 1.0 45t 10/ 64 93.7

2010 POSTSEASON PITTSBURGH STEELERS DEFENSIVE/SPECIAL TEAMS STATISTICS

				Sacks/		Int./				S	PECIA		IS STA	TISTIC	s
Player	U	Α	Tot	Yds.	QH/P	Yards	PD	FF	FR	U	Α	Tot	FF	FR	BL
Timmons	16	5	21	0/0	0/3	0/0	2	0	0	0	1	1	0	0	0
Clark	11	10	21	0/0	0/0	1/17	2	1	0	0	1	1	0	0	0
Farrior	12	6	18	0/0	0/2	0/0	2	0	0	0	0	0	0	0	0
Polamalu	8	9	17	0/0	0/0	0/0	0	0	0	0	0	0	0	0	0
Harrison	10	5	15	4/27	0/5	0/0	2	0	0	0	0	0	0	0	0
Taylor	12	1	13	1/7	0/0	0/0	3	1	0	2	0	2	0	0	0
Woodley	8	3	11	3/18	0/5	0/0	1	0	1	0	0	0	0	0	0
Hood	8	2	10	2/12	0/5	0/0	0	0	0	0	0	0	0	0	0
Keisel	4	4	8	0/0	0/3	0/0	1	0	1	0	0	0	0	0	0
Gay	6	1	7	0/0	0/0	0/0	3	0	1	0	0	0	0	0	0
Hampton	4	1	5	0/0	0/4	0/0	1	0	0	0	0	0	0	0	0
McFadden	4	0	4	0/0	0/0	0/0	0	0	0	0	0	0	0	0	0
Madison	2	0	2	0/0	0/0	0/0	0	0	0	3	2	5	0	0	0
Hoke	1	0	1	0/0	0/0	0/0	0	0	0	0	0	0	0	0	0
Mundy	0	1	1	0/0	0/0	0/0	0	0	0	1	2	3	0	0	0
Sanders	0	0	0	0/0	0/0	0/0	0	0	0	3	2	5	0	0	0
Battle	0	0	0	0/0	0/0	0/0	0	0	0	4	0	4	0	0	0
Foote	0	0	0	0/0	0/0	0/0	0	0	0	3	0	3	0	0	0
Allen	0	0	0	0/0	0/0	0/0	0	0	0	2	0	2	0	0	0
Fox	0	0	0	0/0	0/0	0/0	0	0	0	2	0	2	0	0	0
Lewis	0	0	0	0/0	0/0	0/0	0	0	0	1	0	1	0	0	0
Suisham	0	0	0	0/0	0/0	0/0	0	0	0	1	0	1	0	0	0
OTALS PPONENTS	106 127	48 55	154 182	10/64 9/48	27 15	1/17 4/48	17 15	2 3	3 3	22 21	8 11	30 32	0	0 1	0

2010 POSTSEASON STARTING LINEUPS

OFFENSE

Opponent

	<u>WR</u>	<u>LT</u>	<u>LG</u>	<u>C</u>	<u>RG</u>	<u>RT</u>	<u>TE</u>	<u>WR</u>	<u>QB</u>	<u>RB</u>	<u>FB</u>
Postseason											
BALTIMORE (1/15/11)	Wallace	Scott	Kemoeatu	Pouncey	Foster	Adams	Miller	Ward	Roethlisberger	Mendenhall	Johnson
N.Y. JETS (1/23/11)	Wallace	Scott	Kemoeatu	Pouncey	Foster	Adams	Miller	Spaeth (TE) Roethlisberger	Mendenhall	Johnson
vs. Green Bay (2/6/11)	Spaeth (TE)	Scott	Kemoeatu	Legurksy	Foster	Adams	Miller	Ward	Roethlisberger	Mendenhall	Johnson

2010 POSTSEASON STARTING LINEUPS

DEFENSE

Opponent

	<u>LE</u>	<u>NT</u>	<u>RE</u>	LOLB	LILB	RILB	ROLB	<u>RCB</u>	LCB	<u>SS</u>	<u>FS</u>
Postseason											
BALTIMORE (1/15/11)	Hood	Hampton	Keisel	Woodley	Farrior	Timmons	Harrison	Taylor	McFadden	Polamalu	Clark
N.Y. JETS (1/23/11)	Hood	Hampton	Keisel	Woodley	Farrior	Timmons	Harrison	Gay	Taylor	Polamalu	Clark
vs. Green Bay (2/6/11)	Gay (CB)	Hampton	Keisel	Woodley	Farrior	Timmons	Harrison	Taylor	McFadden	Polamalu	Clark

2010 POSTSEASON PLAYER PARTICIPATION

Games

1 Jan Jan Feb

15 23 6 RAL NY ICR

2 3

	15 23 BAL NY			2	010 Injury	2010
	DALINI	00	Career	Consec.	Games	Games/
			G-S	G-S	Missed	Starts
Names	DT DT	DT.	10/10	40/40	0	0.10
,	RT RT		10/10	10/10	0	3/3
Allen, Will	P SI	P	4/0	1/0	1	2/0
Batch, Charlie	SI SI	SI P	0/0	0/0	0	0/0
Battle, Arnaz	P P		3/0	3/0	0	3/0
0 / 0	PS PS	PS	0/0	0/0	0	0/0
,	PS PS	SI	0/0	0/0	0	0/0
Brown, Antonio	P P	P	3/0	3/0	0	3/0
,	SI SI	SI	0/0	0/0	0	0/0
	FS FS	FS	8/8	6/6	0	3/3
Colon, Willie	IR IR	IR	4/4	0/0	3	0/0
	PS PS	PS	0/0	0/0	0	0/0
,	IR IR	IR	0/0	0/0	3	0/0
	SI SI	SI	0/0	0/0	0	0/0
Eason, Nick	ΡР	P	7/0	7/0	0	3/0
,	PS PS	PS	0/0	0/0	0	0/0
Essex, Trai	ΡР	P	5/1	3/0	0	3/0
,	ILB ILB		18/15	18/14	0	3/3
Foote, Larry	ΡР	P	15/10	15/0	0	3/0
Foster, Ramon	RG RG		3/3	3/3	0	3/3
Fox, Keyaron	ΡР	P	7/0	7/0	0	3/0
Gay, William	P CB		7/2	7/2	0	3/2
Grisham, Tyler	PS PS	PS	0/0	0/0	0	0/0
	NT NT	NT	15/14	11/11	0	3/3
Harris, Sunny	PS PS	PS	0/0	0/0	0	0/0
Harris, Tuff	IR IR	IR	0/0	0/0	3	0/0
Harrison, James	OLBOLE	OLB	11/8	7/7	0	3/3
Hills, Tony	SI SI	Р	1/0	1/0	0	1/0
Hoke, Chris	ΡР	Р	13/2	13/0	0	3/0
Hood, Ziggy	DE DE	Р	3/2	3/0	0	3/2
Johnson, David	FB FB	FB	3/3	3/3	0	3/3
	PS PS	PS	0/0	0/0	0	0/0
Kapinos, Jeremy	ΡР	Р	4/0	4/0	0	3/0
	DE DE		15/7	15/7	0	3/3
	LG LG		7/6	7/6	0	3/3
	DNPDN		2/1	0/0	0	0/0
Legursky, Doug	P P	C	3/1	3/1	0 0	3/1
Lewis, Keenan	РР	Р	3/0	3/0	0	3/0

Bold denotes starter and position

Played Did not play

P — DNP — IR — SI — PUP — PS — SUS — Injured reserve

- Sunday inactive
- Physically unable to perform Practice squad
- Suspended

2010 POSTSEASON PLAYER PARTICIPATION

Games

1 Jan Jan Feb

15 23 6 BALNYJ GB

2 3

BALNYJ GB Career	Consec.	010 Injury Games	2010 Games/
G-S	G-S	Missed	Starts
Names			
McFadden, Bryant CB P CB 13/7	13/1	0	3/2
McLendon, Steve SI SI SI 0/0	0/0	0	0/0
Mendenhall, Rashard RB RB RB 3/3	3/3	0	3/3
Miller, Heath TE TE 11/11	11/11	0	3/3
Moore, Mewelde P P P 8/0	8/0	0	3/0
Mundy, Ryan P P P 3/0	3/0	0	3/0
Polamalu, Troy SS SS SS 13/13	13/13	0	3/3
Pouncey, Maurkice C C IR 2/2	0/0	1	2/2
Randle El, Antwaan P P P 12/5	12/5	0	3/0
Redman, Isaac P P P 3/0	3/0	0	3/0
Roethlisberger, Ben QB QB QB 13/13	13/13	0	3/3
Sanders, Emmanuel P P P 3/0	3/0	0	3/0
Scott, Chris SI SI SI 0/0	0/0	0	0/0
Scott, Jonathan LT LT LT 3/3	3/3	0	3/3
Sepulveda, Daniel IR IR IR 1/0	0/0	3	0/0
Smith, Aaron SI SI SI 13/13	0/0	3	0/0
Spaeth, Matt P TE TE 7/6	7/6	0	3/2
Starks, Max IR IR IR 9/7	0/0	3	0/0
Suisham, Shaun P P P 6/0	6/0	0	3/0
Summers, Frank PS PS PS 0/0	0/0	0	0/0
Sweed, Limas IR IR IR 3/0	0/0	3	0/0
Sylvester, Stevenson P P P 3/0	3/0	0	3/0
Taylor, Ike CB CB CB 13/11	13/11	0	3/3
Timmons, Lawrence ILB ILB ILB 7/3	7/3	0	3/3
Wallace, Mike WR WR P 3/2	3/2	0	3/2
Ward, Hines WR P WR 17/16	17/1	0	3/2
Warren, Greg P P P 8/0	3/0	0	3/0
Woodley, LaMarr OLBOLBOLB 7/6	7/6	0	3/3
Worilds, Jason SI P SI 1/0	1/0	1	1/0

Bold denotes starter and position

Р —	Played
DNP —	Did not play
IR —	Injured reserve
SI —	Sunday inactive

Physically unable to perform Practice squad PUP —

- PS SUS —
- Suspended

2010 POSTSEASON INDIVIDUAL HIGHS

	OPPONENTS				STEELERS	
			RUSHING			
vs. Bal (1/15/11)	Ray Rice	12	Rushes	27	Rashard Mendenhall	vs. NYJ (1/23/11)
vs. NYJ (1/23/11)	Shonn Greene	52	Yards	121	Rashard Mendenhall	vs. NYJ (1/23/11)
vs. GB (2/6/11)	James Starks	52				
vs. NYJ (1/23/11)	Shonn Greene	23	Long	35	Rashard Mendenhall	vs. NYJ (1/23/11)
vs. Bal (1/15/11)	Ray Rice	1	TDs	2	Rashard Mendenhall	vs. Bal (1/15/11)
VS. Dal (1/13/11)	Ray RICE	1	TDS	Z	Rasharu Menuerinan	VS. Dal (1/13/11)
		_	RECEIVING	_		
vs. GB (2/6/11)	Jordy Nelson	9	Receptions	9	Mike Wallace	vs. GB (2/6/11)
vs. GB (2/6/11)	Jordy Nelson	140	Yards	89	Mike Wallace	vs. GB (2/6/11)
vs. NYJ (1/23/11)	Santonio Holmes	45t	Long	58	Antonio Brown	vs. Bal (1/15/11)
vs. GB (2/6/11)	Greg Jennings	2	TDs	1	Heath Miller	vs. Bal (1/15/11)
				1	Hines Ward	vs. Bal (1/15/11)
				1	Mike Wallace	vs. GB (2/6/11)
				1	Hines Ward	vs. GB (2/6/11)
						(_, _, _,))
			PASSING			
vs. GB (2/6/11)	Aaron Rodgers	39	Attempts	40	Ben Roethlisberger	vs. GB (2/6/11)
vs. GB (2/6/11)	Aaron Rodgers	24	Completions	25	Ben Roethlisberger	vs. GB (2/6/11)
vs. GB (2/6/11)	Aaron Rodgers	304	Yards	263	Ben Roethlisberger	vs. GB (2/6/11)
vs. NYJ (1/23/11)	Mark Sanchez	45t	Long	58	Ben Roethlisberger	vs. Bal (1/15/11)
vs. GB (2/6/11)	Aaron Rodgers	3	TDs	2	Ben Roethlisberger	vs. Bal (1/15/11)
. ,	č			2	Ben Roethlisberger	vs. GB (2/6/11)
vs. Bal (1/15/11)	Joe Flacco	1	INTs	2	Ben Roethlisberger	vs. NYJ (1/23/11)
vo. Bar (1/10/11)		•		2	Ben Roethlisberger	vs. GB (2/6/11)
				2	Den Koethisberger	V3. OD (2/0/11)
			PUNT RETURNS			
D-1 (4 (4 5 (4 4)	Landaria Attable	0		4	Autoria Davan	00 (0/0/44)
vs. Bal (1/15/11)	Lardarius Webb	2	Returns	4	Antonio Brown	vs. GB (2/6/11)
vs. Bal (1/15/11)	Lardarius Webb	37	Yards	16	Antonio Brown	vs. Bal (1/15/11)
vs. Bal (1/15/11)	Lardarius Webb	36	Long	12	Antonio Brown	vs. Bal (1/15/11)
	NONE		TDs		NONE	
			KICKOFF RETURNS	5		
vs. Bal (1/15/11)	Lardarius Webb	2	Returns	4	Antonio Brown	vs. Bal (1/15/11)
vs. Bal (1/15/11)	Jalen Parmele	2		4	Antonio Brown	vs. GB (2/6/11)
vs. Bal (1/15/11)	Le'Ron McClain	2		-	Automo Brown	V3. OD (2/0/11)
vs. NYJ (1/23/11)	Jericho Cotchery	2				
vs. NYJ (1/23/11)	Brad Smith	2				
vs. GB (2/6/11)	Pat Lee	2				
vs. Bal (1/15/11)	Lardarius Webb	59	Yards	88	Antonio Brown	vs. GB (2/6/11)
vs. Bal (1/15/11)	Lardarius Webb	38	Long	38	Antonio Brown	vs. GB (2/6/11)
	NONE		TDs		NONE	
			.20			
			PUNTS			
vs. GB (2/6/11)	Tim Masthay	6	Punts	4	Jeremy Kapinos	vs. Bal (1/15/11)
	2					(/
vs. GB (2/6/11)	Tim Masthay	243	Yards	194	Jeremy Kapinos	vs. Bal (1/15/11)
vs. Bal (1/15/11)	Sam Koch	53.8	Avg.	51.0	Jeremy Kapinos	vs. GB (2/6/11)
vs. Bal (1/15/11)	Sam Koch	43.3	Net	44.3	Jeremy Kapinos	vs. GB (2/6/11)
vs. Bal (1/15/11)	Sam Koch	61	Long	56	Jeremy Kapinos	vs. GB (2/6/11)
vs. Bal (1/15/11)	Sam Koch	2	In 20	1	Jeremy Kapinos	vs. Bal (1/15/11)
. ,				1	Jeremy Kapinos	vs. NYJ (1/23/11)
vs. Bal (1/15/11)	Sam Koch	1	Touchbacks	1	Jeremy Kapinos	vs. Bal (1/15/11)
vs. GB (2/6/11)	Tim Masthay	1	rouonbuoko	1	Jeremy Kapinos	vs. GB (2/6/11)
····	in Madridy			· ·		
			INTERCEPTIONS			
VO. NV 1 (4/00/44)	Brodnov Dool	4		4	Byon Clark	No. Pol (4/45/44)
vs. NYJ (1/23/11)	Brodney Pool	1	Interceptions	1	Ryan Clark	vs. Bal (1/15/11)
vs. NYJ (1/23/11)	Bryan Thomas	1				
vs. GB (2/6/11)	Nick Collins	1				
vs. GB (2/6/11)	Jarrett Bush	1				
vs. GB (2/6/11)	Nick Collins	37t	Long Return	17	Ryan Clark	vs. Bal (1/15/11)
vs. GB (2/6/11)	Nick Collins	1	TDs		NONE	····/
····/		-	-			
			TACKLES			
vs. Bal (1/15/11)	Dawan Landry	10	Total	10	James Farrior	vs. NYJ (1/23/11)
			i utai	10		vo. 110 (1/20/11)
vs. GB (2/6/11)	Charlie Peprah	10	0	-	1	
vs. GB (2/6/11)	Charlie Peprah	9	Solo	7	Lawrence Timmons	vs. NYJ (1/23/11)
vs. Bal (1/15/11)	Dawan Landry	6	Assisted	6	Ryan Clark	vs. Bal (1/15/11)
vs. Bal (1/15/11)	Terrell Suggs	3	Sacks	3	James Harrison	vs. Bal (1/15/11)

2010 DRIVE ENGINEERING

<u>Steelers</u>

POSTSEASON

	No.		М	issed	Blkd		Blkd						S	Scoring	1st
STEELERS	Drives	TD	FG	FG	FG	<u>Punt</u>	<u>Punt</u>	Downs	Fum.	Int.	Safety	<u>Time</u>	Pts 1	Effic.	<u>Drive</u>
Jan. 15 vs. Bal	13	4	1	1	0	4	0	0	2	0	0	1	31	38.5	TD
Jan. 23 vs. NYJ	9	2	1	0	0	1	0	0	0	2	1	2	17	33.3	TD
<u>Feb. 6 vs. GB</u>	12	3	1	1	0	3	0	1	1	2	0	0	25	33.3	Punt
TOTAL	34	9	3	2	0	8	0	1	3	4	1	3	73	35.3	

Opponents

POSTSEASON

	No.		м	issed	Blkd		Blkd						S	Scoring	1st
OPPONENTS	Drives	TD	FG	FG	FG	<u>Punt</u>	<u>Punt</u>	Downs	Fum.	Int.	Safety	<u>Time</u>	<u>Pts</u>	Effic.	Drive
Jan 15. vs. Bal	12	3	1	0	0	4	0	1	2	1	0	1	24	33.3	Punt
Jan. 23 vs. NYJ	9	2	1	0	0	4	0	1	1	0	0	0	19	33.3	Punt
<u>Feb. 6 vs. GB</u>	12	4	1	0	0	6	0	0	0	0	0	2	31	41.7	Punt
TOTAL	33	9	3	0	0	14	0	2	3	1	0	3	74	36.4	

2010 STEELERS SCORING DRIVES

POSTSEASON

					Drive	Score		Time
Opponent	Obtained	Scoring Play	Plays	Yards	Time	Pit-Opp	Qtr	Remain
Baltimore	Punt	Mendenhall 1 yd. run	10	80	6:04	7-0	1	6:18
Baltimore	Fumble	Roethlisberger 9 yd. pass to Miller	2	23	0:53	14-21	3	9:11
Baltimore	Interception	Roethlisberger 8 yd. pass to Ward	4	25	2:17	21-21	3	1:21
Baltimore	Fumble	Suisham 35 yd. FG	8	6	3:49	24-21	4	12:15
Baltimore	Kickoff	Mendenhall 1 yd. run	11	65	2:21	31-24	4	1:33
N.Y. Jets	Kickoff	Mendenhall 1 yd. run	15	66	9:06	7-0	1	5:54
N.Y. Jets	Punt	Suisham 20 yd. FG	8	60	3:41	10-0	2	6:51
N.Y. Jets	Punt	Roethlisberger 2 yd. run	7	66	3:57	17-0	2	2:00
N.Y. Jets		Gay 19 yd. fumble return	_	_	0:10	24-0	2	1:13
Green Bay	Kickoff	Suisham 33 yd. FG	13	49	7:12	3-14	2	11:08
Green Bay	Kickoff	Roethlisberger 8 yd. pass to Ward	7	77	1:45	10-21	2	0:39
Green Bay	Punt	Mendenhall 8 yd. run	5	50	2:20	17-21	3	10:19
Green Bay	Kickoff	Roethlisberger 25 yd. pass to Wallace	7	66	4:23	25-28	4	7:34

2010 OPPONENTS SCORING DRIVES

POSTSEASON

					Drive	Score		Time
Opponent	Obtained	Scoring Play	Plays	Yards	Time	Pit-Opp	Qtr	Remain
Baltimore	Kickoff	Rice 14 yd. run	10	68	4:58	7-7	1	1:20
Baltimore	Fumble	Redding 13 yd. fumble return	_	—	0:14	7-14	1	0:53
Baltimore	Fumble	Flacco 4 yd. pass to Heap	6	16	3:02	7-21	2	5:43
Baltimore	Punt	Cundiff 24 yd. FG	5	23	2:01	24-24	4	3:54
N.Y. Jets	Kickoff	Folk 42 yd. FG	7	44	1:04	24-3	2	0:09
N.Y. Jets	Kickoff	Sanchez 45 yd. pass to Holmes	5	90	2:47	24-10	3	12:13
N.Y. Jets		Roethlisberger tackled in endzone for a safe	ty —	—	0:00	24-12	4	7:38
N.Y. Jets	Kickoff	Sanchez 4 yd. pass to Cotchery	10	58	4:32	24-19	4	3:06
Green Bay	Punt	Rodgers 29 yd. pass to Nelson	9	80	4:33	0-7	1	3:44
Green Bay		Collins 37 yd. interception return	_	_	0:14	0-14	1	3:20
Green Bay	Interception	Rodgers 21 yd. pass to Jennings	4	53	2:04	3-21	2	2:24
Green Bay	Fumble	Rodgers 8 yd. pass to Jennings	8	55	2:53	17-28	4	11:57
Green Bay	Kickoff	Crosby 23 yd. FG	10	70	5:27	25-31	4	2:07

POSTSEASON THIRD/FOURTH DOWN CONVERSIONS

		THIR	D DOWN	DOWN FOURTH DOV		TH DOWN	
Date	<u>Opponent</u>	Made	<u>Att.</u>	Pct.	Made	<u>Att.</u>	Pct.
1/15/11	STEELERS	7	14	50%	1	1	100%
	vs. Baltimore	5	12	42%	0	1	0%
1/23/11	STEELERS	6	11	55%	0	1	0%
	vs. N.Y. Jets	5	14	36%	2	3	67%
2/6/11	STEELERS	7	13	54%	0	1	0%
2/0/11	vs. Green Bay	6	13	46%	0	0	0%
	STEELERS	20	38	53%	1	3	33%
	OPPONENTS	16	39	41%	2	4	50%

Steelers

Postseason Miscellaneous

Statistics

- Steelers Long Plays
- Opponents Long Plays
- Game-By-Game Offense
- Game-By-Game Defense
- Game-By-Game Special Teams
- **Top Individual Performances**
- Quarterback Sacks
 - Quarterback Hurries/Pressures
- Passes Defensed
- Blocked Kicks
- Forced Turnovers & Results
- Game-By-Game Turnovers/Ratio
- Week-By-Week Rankings
- Opposing Quarterbacks vs. Steelers
- Individual Statistics By-The-Half
- Steelers/Opening Drives By-The-Half



STEELERS LONG PLAYS POSTSEASON

Min. passing/kickoff returns 25 yards; runs/punt returns 15 yards

STEELERS (11)

Runs (5)

35 yards	Rashard Mendenhall
18 yards	Ben Roethlisberger
17 yards	Rashard Mendenhall
16 yards	Isaac Redman
15 yards	Rashard Mendenhall

Passes (3)

58 yards	Ben Roethlisberger to Antonio Brown
37 yards	Ben Roethlisberger to Antwaan Randle El
25 yards*	Ben Roethlisberger to Mike Wallace

Punt Returns (0)

Kickoff Returns (3)

38 yards	Antonio Brown
27 yards	Antonio Brown
27 yards	Antonio Brown

*Touchdown

vs. N.Y. Jets (1/23/11) vs. Green Bay (2/6/11) vs. Green Bay (2/6/11) vs. Green Bay (2/6/11) vs. Green Bay (2/6/11)

vs. Baltimore (1/15/11) vs. Green Bay (2/6/11) vs. Green Bay (2/6/11)

vs. Green Bay (2/6/11) vs. Baltimore (1/15/11) vs. N.Y. Jets (1/23/11)



STEELERS OPPONENTS LONG PLAYS POSTSEASON

Min. passing/kickoff returns 25 yards; runs/punt returns 15 yards

OPPONENTS (9)

Runs (2)

23 yards 16 yards

-		
Passes	(4)	

es

Pat Lee

Shonn Greene

Shonn Greene

Punt Returns (1) Lardarius Webb

36 yards

Kickoff Returns (2) Lardarius Webb 38 yards

28 yards

*Touchdown

vs. N.Y. Jets (1/23/11) vs. N.Y. Jets (1/23/11)

vs. Green Bay (2/6/11) vs. N.Y. Jets (1/23/11) vs. Green Bay (2/6/11) vs. Green Bay (2/6/11)

vs. Baltimore (1/15/11)

vs. Baltimore (1/15/11) vs. Green Bay (2/6/11)

2010 POSTSEASON GAME-BY-GAME OFFENSE

Games	1	2	3
	Jan	Jan	Feb
	15	23	6
	BAL	NYJ	GB
POINTS	31	24	25
1st Quarter	7	7	0
2nd Quarter	0	17	10
3rd Quarter	14	0	7
4th Quarter	10	0	8
Overtime	0	0	0
First Downs	21	23	19
Rushing	7	10	8
Passing	11	9	11
Penalty	3	4	0
3rd Down Eff.	7-14	6-11	7-13
Percentage	50%	55%	54%
4th Down Eff.	1-1	0-1	0-1
Percentage	100%	0%	0%
Total Net Yards	263	287	387
Plays	69	64	64
Avg./Play	3.8	4.5	6.0
Net Yards Rush	71	166	126
Plays	31	43	23
Avg./Play	2.3	3.9	5.5
Net Yards Pass.	192	121	261
Sack/loss	6/34	2/12	1/2
Gross Yards	226	133	263
Att./Comp.	32/19	19/10	40/25
Int.	0	2	2
Avg./Play	5.1	5.8	6.4
Punts/Avg.	4/48.5	1/38.0	3/51.0
Blocked	0	0	0
Punt Ret./Yds.	3/22	2/10	4/5
Kickoff Ret./Yds.	5/101	4/70	6/111
Int. Ret./Yds.	0/0	2/10	2/38
Penalties/Yds.	9/93	4/25	6/55
Fumbles/Lost	2/2	3/0	1/1
Touchdowns	4	3	3
Rushing	2	2	1
Passing	2	0	2
Returns	0	0	0
Defense	0	1	0
Safeties Allowed	0	1	0
PAT/Att.	4/4	3/3	2/2
FG/Att.	1/2	1/1	1/2
2PT/Att.	0/0	0/0	1/1
Time of Poss.	34:28	34:41	33:25
Give/Take Rat.	2/3	2/1	3/0
Avg. Drive Start	Pit 37	Pit 28	Pit 29

2010 POSTSEASON GAME-BY-GAME DEFENSE

Jan Jan Feb 15 23 6 BAL NYJ GB Points Allowed 24 19 31 1st Quarter 14 0 14 2nd Quarter 7 3 7 3rd Quarter 0 7 0 4th Quarter 3 9 10 Overtime 0 0 0 First Downs 12 17 15 Rushing 2 2 4 Passing 8 12 11 Penalty 2 3 0 23rd Down Eff. 5-12 5-14 6-13 Percentage 0% 67% 0% 4th Down Eff. 0-1 2-3 0-0 Percentage 0% 67% 0% Plays 13 57 55 Avg./Play 1.4 3.1 6.1 Plays 18 22 13 <	Games	1	2	3
BALNYJGBPoints Allowed2419311st Quarter140142nd Quarter7373rd Quarter0704th Quarter3910Overtime000First Downs121715Rushing224Passing81211Penalty2303rd Down Eff.5-125-146-13Percentage42%36%46%4th Down Eff.0-12-30-0Percentage0%67%0%Pays535755Avg./Play2.45.16.1Plays182213Avg./Play1.93.23.8Plays537050Plays182213Avg./Play1.93.23.8Net Yards Pass.91219288Sack/loss5/342/143/10Gross Yards125233304Att./Comp.30/1633/203/24Int.1170/00/0Punt Ret./Yds.1/175/113/63Int. Ret./Yds.1/170/00/0Passing123Int. Ret./Yds.00Passing100Passing100Passing100 </th <th></th> <th>Jan</th> <th></th> <th></th>		Jan		
Points Allowed 24 19 31 1st Quarter 14 0 14 2nd Quarter 7 3 7 3rd Quarter 0 7 0 4th Quarter 3 9 10 Overtime 0 0 0 First Downs 12 17 15 Rushing 2 2 4 Passing 8 12 11 Penalty 2 3 0 3rd Down Eff. 5-12 5-14 6-13 Percentage 0% 67% 0% 4th Down Eff. 0-1 2-3 0-0 Percentage 0% 67% 0% Total Net Yards 126 289 338 Plays 53 57 55 Avg./Play 1.4 2.1 6.1 Yards Pass. 91 219 288 Sack/loss 5/34 2/14 3/16				-
1st Quarter 14 0 14 2nd Quarter 7 3 7 3rd Quarter 0 7 0 4th Quarter 3 9 10 Overtime 0 0 0 First Downs 12 17 15 Rushing 2 2 4 Passing 8 12 11 Penalty 2 3 0 3rd Down Eff. 5-12 5-14 6-13 Percentage 42% 36% 46% 4th Down Eff. 0-1 2-3 0-0 Percentage 0% 67% 0% Total Net Yards 126 289 338 Plays 13 57 55 Avg./Play 2.4 5.1 6.1 Net Yards Rush 35 70 50 Plays 18 22 13 Avg./Play 1.9 3.2 3.8 Net Yards Pass. 91 219 288 Sack/loss 5/3		DITE		00
2nd Quarter 7 3 7 3rd Quarter 0 7 0 4th Quarter 3 9 10 Overtime 0 0 0 First Downs 12 17 15 Rushing 2 2 4 Passing 8 12 11 Penalty 2 3 0 3rd Down Eff. 5-12 5-14 6-13 Percentage 42% 36% 46% 4th Down Eff. 0-1 2-3 0-0 Percentage 0% 67% 0% Total Net Yards 126 289 338 Plays 53 57 55 Avg./Play 2.4 5.1 6.1 Net Yards Rush 35 70 50 Plays 18 22 13 Avg./Play 1.9 3.2 3.8 Net Yards Pass. 91 219 288 Sack/loss 5/34 2/14 3/16 Gross Yards				
3rd Quarter 0 7 0 4th Quarter 3 9 10 Overtime 0 0 0 First Downs 12 17 15 Rushing 2 2 4 Passing 8 12 11 Pensing 8 12 11 Penalty 2 3 0 3rd Down Eff. 5-12 5-14 6-13 Percentage 42% 36% 46% 4th Down Eff. 0-1 2-3 0-0 Percentage 0% 67% 0% Total Net Yards 126 289 338 Plays 53 57 55 Avg./Play 2.4 5.1 6.1 Net Yards Rush 35 70 50 Plays 18 22 13 Avg./Play 1.9 3.2 3.8 Net Yards Pass. 91 219 288 Sack/loss 5/34 2/14 3/16 Gross Yards <t< td=""><td></td><td></td><td></td><td></td></t<>				
4th Quarter 3 9 10 Overtime 0 0 0 First Downs 12 17 15 Rushing 2 2 4 Passing 8 12 11 Penalty 2 3 0 3rd Down Eff. 5-12 5-14 6-13 Percentage 42% 36% 46% 4th Down Eff. 0-1 2-3 0-0 Percentage 0% 67% 0% Total Net Yards 126 289 338 Plays 53 57 55 Avg./Play 2.4 5.1 6.1 Net Yards Rush 35 70 50 Plays 18 22 13 Avg./Play 1.9 3.2 3.8 Net Yards Pass. 91 219 288 Sack/loss 5/34 2/14 3/16 Gross Yards 125 233 304 Att./Comp. 30/16 33/20 39/24 Int. </td <td></td> <td></td> <td></td> <td>-</td>				-
Overtime 0 0 0 First Downs 12 17 15 Rushing 2 2 4 Passing 8 12 11 Penalty 2 3 0 3rd Down Eff. 5-12 5-14 6-13 Percentage 42% 36% 46% 4th Down Eff. 0-1 2-3 0-0 Percentage 0% 67% 0% Total Net Yards 126 289 338 Plays 53 57 55 Avg./Play 2.4 5.1 6.1 Net Yards Rush 35 70 50 Plays 18 22 13 Avg./Play 1.9 3.2 3.8 Net Yards Pass. 91 219 288 Sack/loss 5/34 2/14 3/16 Gross Yards 125 233 304 Att./Comp. 30/16 33/20 9/		-		
First Downs 12 17 15 Rushing 2 2 4 Passing 8 12 11 Penalty 2 3 0 3rd Down Eff. 5-12 5-14 6-13 Percentage 42% 36% 46% 4th Down Eff. 0-1 2-3 0-0 Percentage 0% 67% 0% Total Net Yards 126 289 338 Plays 53 57 55 Avg./Play 2.4 5.1 6.1 Net Yards Rush 35 70 50 Plays 18 22 13 Avg./Play 1.9 3.2 3.8 Net Yards Pass. 91 219 288 Sack/loss 5/34 2/14 3/16 Gross Yards 125 233 304 Att./Comp. 30/16 33/20 39/24 Int. 1 0 0 0 Punts/Avg. 2/37 0/0 1/0 <tr< td=""><td></td><td></td><td></td><td></td></tr<>				
Rushing 2 2 4 Passing 8 12 11 Penalty 2 3 0 3rd Down Eff. 5-12 5-14 6-13 Percentage 42% 36% 46% 4th Down Eff. 0-1 2-3 0-0 Percentage 0% 67% 0% Total Net Yards 126 289 338 Plays 53 57 55 Avg./Play 2.4 5.1 6.1 Net Yards Rush 35 70 50 Plays 18 22 13 Avg./Play 1.9 3.2 3.8 Net Yards Pass. 91 219 288 Sack/loss 5/34 2/14 3/16 Gross Yards 125 233 304 Att./Comp. 30/16 33/20 39/24 Int. 1 0 0 0 Punts/Avg. 4/53.8 4/36.5 6/40.5 Blocked 0 0 0 0				
Passing 8 12 11 Penalty 2 3 0 3rd Down Eff. 5-12 5-14 6-13 Percentage 42% 36% 46% 4th Down Eff. 0-1 2-3 0-0 Percentage 0% 67% 0% Total Net Yards 126 289 338 Plays 53 57 55 Avg./Play 2.4 5.1 6.1 Net Yards Rush 35 70 50 Plays 18 22 13 Avg./Play 1.9 3.2 3.8 Net Yards Pass. 91 219 288 Sack/loss 5/34 2/14 3/16 Gross Yards 125 233 304 Att./Comp. 30/16 33/20 39/24 Int. 1 0 0 0 Avg./Play 2.6 6.3 6.9 Punts/Avg. 4/53.8				
Penalty 2 3 0 3rd Down Eff. 5-12 5-14 6-13 Percentage 42% 36% 46% 4th Down Eff. 0-1 2-3 0-0 Percentage 0% 67% 0% Total Net Yards 126 289 338 Plays 53 57 55 Avg./Play 2.4 5.1 6.1 Net Yards Rush 35 70 50 Plays 18 22 13 Avg./Play 1.9 3.2 3.8 Net Yards Pass. 91 219 288 Sack/loss 5/34 2/14 3/16 Gross Yards 125 233 304 Att./Comp. 30/16 33/20 39/24 Int. 1 0 0 Avg./Play 2.6 6.3 6.9 Punts/Avg. 4/53.8 4/36.5 6/40.5 Blocked 0 0 0 Penalties/Yds. 6/117 5/51 3/63	-			
3rd Down Eff. 5-12 5-14 6-13 Percentage 42% 36% 46% 4th Down Eff. 0-1 2-3 0-0 Percentage 0% 67% 0% Total Net Yards 126 289 338 Plays 53 57 55 Avg./Play 2.4 5.1 6.1 Net Yards Rush 35 70 50 Plays 18 22 13 Avg./Play 1.9 3.2 3.8 Net Yards Pass. 91 219 288 Sack/loss 5/34 2/14 3/16 Gross Yards 125 233 304 Att./Comp. 30/16 33/20 39/24 Int. 1 0 0 Avg./Play 2.6 6.3 6.9 Punts/Avg. 2/37 0/0 1/0 Kickoff Ret./Yds. 6/117 5/51 3/63 Int. Ret./Yds. 1/17 0/0 0/0 Passing 1 2 3	•	-		
Percentage42%36%46%4th Down Eff.0-12-30-0Percentage0%67%0%Total Net Yards126289338Plays535755Avg./Play2.45.16.1Net Yards Rush357050Plays182213Avg./Play1.93.23.8Net Yards Pass.91219288Sack/loss5/342/143/16Gross Yards125233304Att./Comp.30/1633/2039/24Int.100Avg./Play2.66.36.9Punts/Avg.4/53.84/36.56/40.5Blocked000Punt Ret./Yds.2/370/01/0Kickoff Ret./Yds.1/170/00/0Penalties/Yds.6/746/507/67FF/FR2/21/10/0Passing123Returns000Defense101Safeties000PAT/Att.3/32/24/4FG/Att.1/11/11/12PT/Att.0/00/00/0	•		-	-
4th Down Eff. 0-1 2-3 0-0 Percentage 0% 67% 0% Total Net Yards 126 289 338 Plays 53 57 55 Avg./Play 2.4 5.1 6.1 Net Yards Rush 35 70 50 Plays 18 22 13 Avg./Play 1.9 3.2 3.8 Net Yards Pass. 91 219 288 Sack/loss 5/34 2/14 3/16 Gross Yards 125 233 304 Att./Comp. 30/16 33/20 39/24 Int. 1 0 0 Avg./Play 2.6 6.3 6.9 Punts/Avg. 4/53.8 4/36.5 6/40.5 Blocked 0 0 0 Penalties/Yds. 6/117 5/51 3/63 Int. Ret./Yds. 1/17 0/0 0/0 Passing 1 2 3 Returns 0 0 0				• ••
Percentage0%67%0%Total Net Yards126289338Plays535755Avg./Play2.45.16.1Net Yards Rush357050Plays182213Avg./Play1.93.23.8Net Yards Pass.91219288Sack/loss5/342/143/16Gross Yards125233304Att./Comp.30/1633/2039/24Int.100Avg./Play2.66.36.9Punts/Avg.4/53.84/36.56/40.5Blocked000Punt Ret./Yds.2/370/01/0Kickoff Ret./Yds.6/1175/513/63Int. Ret./Yds.6/1175/513/63Int. Ret./Yds.1/170/00/0Penalties/Yds.6/746/507/67FF/FR2/21/10/0Defense100Passing123Returns000Parsing10/11/1Safeties000PAT/Att.3/32/24/4FG/Att.1/11/11/12PT/Att.0/00/00/0Time of Poss.25:3225:1926:35Take/Give Rat.3/21/20/3	•			
Total Net Yards 126 289 338 Plays 53 57 55 Avg./Play 2.4 5.1 6.1 Net Yards Rush 35 70 50 Plays 18 22 13 Avg./Play 1.9 3.2 3.8 Net Yards Pass. 91 219 288 Sack/loss 5/34 2/14 3/16 Gross Yards 125 233 304 Att./Comp. 30/16 33/20 39/24 Int. 1 0 0 Avg./Play 2.6 6.3 6.9 Punts/Avg. 4/53.8 4/36.5 6/40.5 Blocked 0 0 0 Punt Ret./Yds. 1/17 0/0 0/0 Penalties/Yds. 6/117 5/51 3/63 Int. Ret./Yds. 1/17 0/0 0 Penalties/Yds. 6/14 6/50 7/67 FF/FR 2/2				
Plays 53 57 55 Avg./Play 2.4 5.1 6.1 Net Yards Rush 35 70 50 Plays 18 22 13 Avg./Play 1.9 3.2 3.8 Net Yards Pass. 91 219 288 Sack/loss 5/34 2/14 3/16 Gross Yards 125 233 304 Att./Comp. 30/16 33/20 39/24 Int. 1 0 0 Avg./Play 2.6 6.3 6.9 Punts/Avg. 4/53.8 4/36.5 6/40.5 Blocked 0 0 0 Punt Ret./Yds. 2/37 0/0 1/0 Kickoff Ret./Yds. 6/117 5/51 3/63 Int. Ret./Yds. 1/17 0/0 0/0 Penalties/Yds. 6/74 6/50 7/67 FF/FR 2/2 1/1 0/0 0 Passing 1 2 3 2 4 Rushing 1	•			
Avg./Play2.45.16.1Net Yards Rush357050Plays182213Avg./Play1.93.23.8Net Yards Pass.91219288Sack/loss5/342/143/16Gross Yards125233304Att./Comp.30/1633/2039/24Int.100Avg./Play2.66.36.9Punts/Avg.4/53.84/36.56/40.5Blocked000Punt Ret./Yds.2/370/01/0Kickoff Ret./Yds.6/1175/513/63Int. Ret./Yds.1/170/00/0Penalties/Yds.6/746/507/67FF/FR2/21/10/00Passing123Returns000Defense100Paft/Att.3/32/24/4FG/Att.1/11/11/12PT/Att.0/00/00/0Time of Poss.25:3225:1926:35Take/Give Rat.3/21/20/3				
Net Yards Rush Plays 35 70 50 Plays 18 22 13 Avg./Play 1.9 3.2 3.8 Net Yards Pass. 91 219 288 Sack/loss 5/34 2/14 3/16 Gross Yards 125 233 304 Att./Comp. 30/16 33/20 39/24 Int. 1 0 0 Avg./Play 2.6 6.3 6.9 Punts/Avg. 4/53.8 4/36.5 6/40.5 Blocked 0 0 0 Punt Ret./Yds. 2/37 0/0 1/0 Kickoff Ret./Yds. 6/117 5/51 3/63 Int. Ret./Yds. 1/17 0/0 0/0 Penalties/Yds. 6/74 6/50 7/67 FF/FR 2/2 1/1 0/0 TD's Allowed 3 2 4 Rushing 1 0 0 Passing 1				
Plays 18 22 13 Avg./Play 1.9 3.2 3.8 Net Yards Pass. 91 219 288 Sack/loss 5/34 2/14 3/16 Gross Yards 125 233 304 Att./Comp. 30/16 33/20 39/24 Int. 1 0 0 Avg./Play 2.6 6.3 6.9 Punts/Avg. 4/53.8 4/36.5 6/40.5 Blocked 0 0 0 Punt Ret./Yds. 2/37 0/0 1/0 Kickoff Ret./Yds. 6/117 5/51 3/63 Int. Ret./Yds. 1/17 0/0 0/0 Penalties/Yds. 6/147 5/51 3/63 Int. Ret./Yds. 1/17 0/0 0/0 Penalties/Yds. 6/14 6/50 7/67 FF/FR 2/2 1/1 0/0 0 Passing 1 2 3 2 Returns 0 0 0 0 Defense	• •			
Avg./Play1.93.23.8Net Yards Pass.91219288Sack/loss5/342/143/16Gross Yards125233304Att./Comp.30/1633/2039/24Int.100Avg./Play2.66.36.9Punts/Avg.4/53.84/36.56/40.5Blocked000Punt Ret./Yds.2/370/01/0Kickoff Ret./Yds.1/175/513/63Int. Ret./Yds.1/170/00/0Penalties/Yds.6/746/507/67FF/FR2/21/10/0Passing123Returns000Defense101Safeties000PAT/Att.3/32/24/4FG/Att.1/11/11/12PT/Att.0/00/00/0Time of Poss.25:3225:1926:35Take/Give Rat.3/21/20/3				
Net Yards Pass. 91 219 288 Sack/loss 5/34 2/14 3/16 Gross Yards 125 233 304 Att./Comp. 30/16 33/20 39/24 Int. 1 0 0 Avg./Play 2.6 6.3 6.9 Punts/Avg. 4/53.8 4/36.5 6/40.5 Blocked 0 0 0 Punt Ret./Yds. 2/37 0/0 1/0 Kickoff Ret./Yds. 6/117 5/51 3/63 Int. Ret./Yds. 1/17 0/0 0/0 Penalties/Yds. 6/74 6/50 7/67 FF/FR 2/2 1/1 0/0 Passing 1 2 3 Returns 0 0 0 Defense 1 0 1 Safeties 0 0 0 PAT/Att. 3/3 2/2 4/4 FG/Att. 1/1 1/1	•			
Sack/loss 5/34 2/14 3/16 Gross Yards 125 233 304 Att./Comp. 30/16 33/20 39/24 Int. 1 0 0 Avg./Play 2.6 6.3 6.9 Punts/Avg. 4/53.8 4/36.5 6/40.5 Blocked 0 0 0 Punt Ret./Yds. 2/37 0/0 1/0 Kickoff Ret./Yds. 6/117 5/51 3/63 Int. Ret./Yds. 1/17 0/0 0/0 Penalties/Yds. 6/74 6/50 7/67 FF/FR 2/2 1/1 0/0 Passing 1 0 0 Passing 1 2 3 Returns 0 0 0 Defense 1 0 1 Safeties 0 0 0 PAT/Att. 3/3 2/2 4/4 FG/Att. 1/1 1/1 1/1	• •	-		
Gross Yards125233304Att./Comp.30/1633/2039/24Int.100Avg./Play2.66.36.9Punts/Avg.4/53.84/36.56/40.5Blocked000Punt Ret./Yds.2/370/01/0Kickoff Ret./Yds.6/1175/513/63Int. Ret./Yds.1/170/00/0Penalties/Yds.6/746/507/67FF/FR2/21/10/0TD's Allowed324Rushing100Passing123Returns000Defense101Safeties000PAT/Att.3/32/24/4FG/Att.1/11/11/12PT/Att.0/00/00/0Time of Poss.25:3225:1926:35Take/Give Rat.3/21/20/3			-	
Att./Comp.30/1633/2039/24Int.100Avg./Play2.66.36.9Punts/Avg.4/53.84/36.56/40.5Blocked000Punt Ret./Yds.2/370/01/0Kickoff Ret./Yds.6/1175/513/63Int. Ret./Yds.1/170/00/0Penalties/Yds.6/746/507/67FF/FR2/21/10/0Passing123Returns000Defense101Safeties000PAT/Att.3/32/24/4FG/Att.1/11/11/12PT/Att.0/00/00/0Time of Poss.25:3225:1926:35Take/Give Rat.3/21/20/3				
Int. 1 0 0 Avg./Play 2.6 6.3 6.9 Punts/Avg. 4/53.8 4/36.5 6/40.5 Blocked 0 0 0 Punt Ret./Yds. 2/37 0/0 1/0 Kickoff Ret./Yds. 6/117 5/51 3/63 Int. Ret./Yds. 1/17 0/0 0/0 Penalties/Yds. 6/74 6/50 7/67 FF/FR 2/2 1/1 0/0 Passing 1 0 0 Passing 1 0 0 Passing 1 0 0 Defense 1 0 0 Defense 1 0 0 PAT/Att. 3/3 2/2 4/4 FG/Att. 1/1 1/1 1/1 2PT/Att. 0/0 0/0 0/0 Time of Poss. 25:32 25:19 26:35 Take/Give Rat. 3/2 1/2 0/3				
Avg./Play 2.6 6.3 6.9 Punts/Avg. 4/53.8 4/36.5 6/40.5 Blocked 0 0 0 Punt Ret./Yds. 2/37 0/0 1/0 Kickoff Ret./Yds. 6/117 5/51 3/63 Int. Ret./Yds. 1/17 0/0 0/0 Penalties/Yds. 6/74 6/50 7/67 FF/FR 2/2 1/1 0/0 Passing 1 2 3 Returns 0 0 0 Defense 1 0 0 Safeties 0 0 0 PAT/Att. 3/3 2/2 4/4 FG/Att. 1/1 1/1 1/1 Safeties 0 0 0 Defense 1 0/0 0/0 0/0 PAT/Att. 3/3 2/2 4/4 FG/Att. 1/1 1/1 1/1 2PT/Att. 0/0 0/0 0/0 Time of Poss. 25:32 25:19 26:35	•			
Punts/Avg. Blocked 4/53.8 4/36.5 6/40.5 Blocked 0 0 0 Punt Ret./Yds. 2/37 0/0 1/0 Kickoff Ret./Yds. 6/117 5/51 3/63 Int. Ret./Yds. 1/17 0/0 0/0 Penalties/Yds. 6/74 6/50 7/67 FF/FR 2/2 1/1 0/0 TD's Allowed 3 2 4 Rushing 1 0 0 Passing 1 2 3 Returns 0 0 0 Defense 1 0 0 PAT/Att. 3/3 2/2 4/4 FG/Att. 1/1 1/1 1/1 2PT/Att. 0/0 0 0 0 PAT/Att. 3/3 2/2 4/4 FG/Att. 1/1 1/1 1/1 2PT/Att. 0/0 0/0 0/0 Time of Poss. 25:32 <	-			
Blocked 0 0 0 Punt Ret./Yds. 2/37 0/0 1/0 Kickoff Ret./Yds. 6/117 5/51 3/63 Int. Ret./Yds. 1/17 0/0 0/0 Penalties/Yds. 6/74 6/50 7/67 FF/FR 2/2 1/1 0/0 TD's Allowed 3 2 4 Rushing 1 0 0 Passing 1 2 3 Returns 0 0 0 Defense 1 0 0 PAT/Att. 3/3 2/2 4/4 FG/Att. 1/1 1/1 1/1 2PT/Att. 0/0 0 0 0 Time of Poss. 25:32 25:19 26:35 26:35	• •			
Punt Ret./Yds. 2/37 0/0 1/0 Kickoff Ret./Yds. 6/117 5/51 3/63 Int. Ret./Yds. 1/17 0/0 0/0 Penalties/Yds. 6/74 6/50 7/67 FF/FR 2/2 1/1 0/0 TD's Allowed 3 2 4 Rushing 1 0 0 Passing 1 2 3 Returns 0 0 0 Defense 1 0 1 Safeties 0 0 0 PAT/Att. 3/3 2/2 4/4 FG/Att. 1/1 1/1 1/1 2PT/Att. 0/0 0/0 0/0 Time of Poss. 25:32 25:19 26:35 Take/Give Rat. 3/2 1/2 0/3	•			
Kickoff Ret./Yds. 6/117 5/51 3/63 Int. Ret./Yds. 1/17 0/0 0/0 Penalties/Yds. 6/74 6/50 7/67 FF/FR 2/2 1/1 0/0 TD's Allowed 3 2 4 Rushing 1 0 0 Passing 1 2 3 Returns 0 0 0 Defense 1 0 1 Safeties 0 0 0 PAT/Att. 3/3 2/2 4/4 FG/Att. 1/1 1/1 1/1 2PT/Att. 0/0 0/0 0/0 Time of Poss. 25:32 25:19 26:35 Take/Give Rat. 3/2 1/2 0/3			-	
Int. Ret./Yds. 1/17 0/0 0/0 Penalties/Yds. 6/74 6/50 7/67 FF/FR 2/2 1/1 0/0 TD's Allowed 3 2 4 Rushing 1 0 0 Passing 1 2 3 Returns 0 0 0 Defense 1 0 1 Safeties 0 0 0 PAT/Att. 3/3 2/2 4/4 FG/Att. 1/1 1/1 1/1 2PT/Att. 0/0 0/0 0/0 Time of Poss. 25:32 25:19 26:35 Take/Give Rat. 3/2 1/2 0/3			•.•	
Penalties/Yds. 6/74 6/50 7/67 FF/FR 2/2 1/1 0/0 TD's Allowed 3 2 4 Rushing 1 0 0 Passing 1 2 3 Returns 0 0 0 Defense 1 0 0 PAT/Att. 3/3 2/2 4/4 FG/Att. 1/1 1/1 1/1 2PT/Att. 0/0 0/0 0/0 Time of Poss. 25:32 25:19 26:35 Take/Give Rat. 3/2 1/2 0/3	Int. Ret./Yds.		0/0	0/0
FF/FR2/21/10/0TD's Allowed324Rushing100Passing123Returns000Defense101Safeties000PAT/Att.3/32/24/4FG/Att.1/11/11/12PT/Att.0/00/00/0Time of Poss.25:3225:1926:35Take/Give Rat.3/21/20/3				
Rushing 1 0 0 Passing 1 2 3 Returns 0 0 0 Defense 1 0 1 Safeties 0 0 0 PAT/Att. 3/3 2/2 4/4 FG/Att. 1/1 1/1 1/1 2PT/Att. 0/0 0/0 0/0 Time of Poss. 25:32 25:19 26:35 Take/Give Rat. 3/2 1/2 0/3	FF/FR	2/2		
Passing 1 2 3 Returns 0 0 0 Defense 1 0 1 Safeties 0 0 0 PAT/Att. 3/3 2/2 4/4 FG/Att. 1/1 1/1 1/1 2PT/Att. 0/0 0/0 0/0 Time of Poss. 25:32 25:19 26:35 Take/Give Rat. 3/2 1/2 0/3	TD's Allowed	3	2	4
Passing 1 2 3 Returns 0 0 0 Defense 1 0 1 Safeties 0 0 0 PAT/Att. 3/3 2/2 4/4 FG/Att. 1/1 1/1 1/1 2PT/Att. 0/0 0/0 0/0 Time of Poss. 25:32 25:19 26:35 Take/Give Rat. 3/2 1/2 0/3	Rushing	1	0	0
Defense 1 0 1 Safeties 0 0 0 PAT/Att. 3/3 2/2 4/4 FG/Att. 1/1 1/1 1/1 2PT/Att. 0/0 0/0 0/0 Time of Poss. 25:32 25:19 26:35 Take/Give Rat. 3/2 1/2 0/3	Passing	1	2	3
Safeties 0 0 0 PAT/Att. 3/3 2/2 4/4 FG/Att. 1/1 1/1 1/1 2PT/Att. 0/0 0/0 0/0 Time of Poss. 25:32 25:19 26:35 Take/Give Rat. 3/2 1/2 0/3	Returns	0	0	0
PAT/Att. 3/3 2/2 4/4 FG/Att. 1/1 1/1 1/1 2PT/Att. 0/0 0/0 0/0 Time of Poss. 25:32 25:19 26:35 Take/Give Rat. 3/2 1/2 0/3	Defense	1	0	1
FG/Att.1/11/11/12PT/Att.0/00/00/0Time of Poss.25:3225:1926:35Take/Give Rat.3/21/20/3	Safeties	0	0	0
2PT/Att. 0/0 0/0 0/0 Time of Poss. 25:32 25:19 26:35 Take/Give Rat. 3/2 1/2 0/3	PAT/Att.	3/3	2/2	4/4
Time of Poss. 25:32 25:19 26:35 Take/Give Rat. 3/2 1/2 0/3	FG/Att.	1/1	1/1	1/1
Take/Give Rat. 3/2 1/2 0/3	2PT/Att.	0/0	0/0	0/0
	Time of Poss.	25:32	25:19	26:35
Avg. Drive Start Bal 36 NYJ 28 GB 30	Take/Give Rat.	3/2	1/2	0/3
	Avg. Drive Start	Bal 36	NYJ 28	GB 30

2010 POSTSEASON GAME-BY-GAME SPECIAL TEAMS

Games	1	2	3
	Jan	Jan	Feb
	15	23	6
	BAL	NYJ	GB
PUNTS Punts/Avg. Yards Long Blocked Touchback Fair Catch 50+ 120 KICKS PAT/Att. 2-PT/Att. Safeties Points FIELD GOALS Made/Att. Long Blocked Points RETURNS Punt Ret./Yds. Long Kickoff Ret./Yds. Long	4 4/48.5 194 55 0 1 0 1 1 4 /4 4/4 0/0 0 4 1 1/2 35 0 3 3/22 12 5/101 27	1 1/38.0 38 38 0 0 1 1 0 2 3/3 3/3 0/0 0 3 3/3 0/0 0 3 1 1/1 20 0 3 3 6 2/10 10 4/70 27	3 3/51.0 153 56 0 1 0 2 2/2 2/2 1/1 0 2 2/2 1/1 0 2 1 1/2 33 0 3 10 4/5 2 6/111 38



TOP INDIVIDUAL PERFORMANCES

TOP STEELERS PERFORMANCES IN 2010 POSTSEASON

Rushing Yards (100 o Player Rashard Mendenhall	r More) Opponent N.Y. Jets	Date 1/23/11	No. 27	Yds. 121	Avg. 4.5	LG 35	TD 1
Receiving Yards (100 Player	or More) Opponent	Date	No.	Yds.	Avg.	LG	TD
Passing Yards (300 o Player	r More) Opponent	Date	Att.	Comp.	Yds.	TD	Int.

TOP OPPONENT INDIVIDUAL PERFORMANCES IN 2010 POSTSEASON

Rushing Yards (100 Player	or More) Opponent	Date	No.	Yds.	Avg.	LG	TD
Receiving Yards (10 Player Jordy Nelson	0 or More) Opponent Green Bay	Date 2/6/11	No. 9	Yds. 140	Avg. 15.6	LG 38	TD 1
Passing Yards (300 Player Aaron Rodgers	or More) Opponent Green Bay	Date 2/6/11	Att. 39	Comp. 24	Yds. 304	TD 3	Int. 0

POSTSEASON MISCELLANEOUS DEFENSE

QUARTERBACK SACKS (10-64)

1/15/11	BALTIMORE	(!
1/10/11	DALETIMORE	(•

N.Y. JETS

(5) James Harrison (3-21), Ziggy Hood (1-8), LaMarr Woodley (1-5)

- (2) Ike Taylor (1-7), LaMarr Woodley (1-7)
- 2/6/11 vs. Green Bay
- (3) James Harrison (1-6), LaMarr Woodley (1-6), Ziggy Hood (1-4)

Individual Totals

1/23/11

Player	Total
Harrison	4.0
Woodley	3.0
Hood	2.0
Taylor	1.0
Team Totals	10.0

QUARTERBACK HURRIES/PRESSURES (27)

1/15/11	BALTIMORE	(11)	James Harrison (2), Ziggy Hood (2), Lawrence Timmons (2), LaMarr Woodley (2), James Farrior (1), Casey Hampton (1), Brett Keisel (1)
1/23/11	N.Y. JETS	(8)	Casey Hampton (3), James Farrior (1), Ziggy Hood (1) Brett Keisel (1), Lawrence Timmons (1), LaMarr Woodley (1)
2/6/11	vs. Green Bay	(8)	James Harrison (3), Ziggy Hood (2), LaMarr Woodley (2), Brett Keisel (1)
Individual To	otals		

Player	Total
Harrison	5
Hood	5
Woodley	5
Hampton	4
Keisel	3
Timmons	3
Farrior	2
Team Totals	27

PASSES DEFENSED (17)

Individual Ta	tala		
2/6/11	vs. Green Bay	(1)	William Gay (1)
1/23/11	N.Y. JETS	(8)	Lawrence Timmons (2), Ryan Clark (1), William Gay (1), Casey Hampton (1), Brett Keisel (1), Ike Taylor (1), LaMarr Woodley (1)
1/15/11	BALTIMORE	(8)	James Harrison (2), James Farrior (2), Ike Taylor (2), Ryan Clark (1), William Gay (1)

Individual Totals

Player	Total
Gay	3
Taylor	3
Harrison	2 2
Farrior	2
Timmons	2
Clark	2
Hampton	1
Keisel	1
Woodley	1
Team Totals	17

BLOCKED KICKS by Pittsburgh (0)

1/15/11	BALTIMORE	(0)
1/23/11	N.Y. JETS	(0)
2/6/11	vs. Green Bay	(0)

BLOCKED KICKS by Opponents (0)

1/15/11	BALTIMORE	(0)
1/23/11	N.Y. JETS	(0)
2/6/11	vs. Green Bay	(0)

FORCED TURNOVERS & RESULTS

STEELERS GIVEAWAYS (7)

N.Y. JETS

1/15/11 BALTIMORE (2) FUM (Roethlisberger) – Fumble return for TD (Redding), FU (Mendenhall) – Pass TD (Flacco to Heap)	1/15/11	BALTIMORE	(2) FUM (Roethlisberger) – Fumble return for TD (Redding), FUI (Mendenhall) – Pass TD (Flacco to Heap)
---	---------	-----------	--

- (2) INT (Roethlisberger) Punt, INT (Roethlisberger) Punt
- (3) INT (Roethlisberger) Interception return for TD (Collins), INT (Roethlisberger) – Pass TD (Rodgers to Jennings), FUM (Mendenhall) – Pass TD (Rodgers to Jennings)

2/6/11 vs. Green Bay

1/23/11

FORCED TURNOVERS & RESULTS

STEELERS TAKEAWAYS (4)

1/15/11	BALTIMORE	(3)	FUM (Rice) – Pass TD (Roethlisberger to Miller), INT (Flacco) – Pass TD (Roethlisberger to Ward), FUM (Flacco) – Made FG (Suisham)
1/23/11	N.Y. JETS	(1)	FUM (Sanchez) – Fumble return for TD (Gay)
2/6/11	vs. Green Bay	(0)	

TURNOVERS

			OFFENSE Giveaways			EFENS keaway		MISC. Fum/	Game	Postseason	AFC	NFL
		Fum	Int	Tot	Fum	Int	Tot	Rec	Net	Cumulative	Rank	Rank
1/15/11	BALTIMORE	2	0	2	2	1	3	2/2	+1	+1	2t	3t
1/23/11	N.Y. JETS	0	2	2	1	0	1	3/0	-1	0	4	7t
2/6/11	vs. Green Bay	1	2	3	0	0	0	1/1	-3	-3	5t	10t

t = Tied for Position

WEEK-BY-WEEK RANKINGS

			OFFENSE							DEFENSE					
		A	AFC Rankings		NF	NFL Rankings		AF	AFC Rankings			NFL Rankings			
		Tot.	Rush	Pass	Tot.	Rush	Pass	Tot.	Rush	Pass	Tot.	Rush	Pass		
Week	19	4	6	3	9	11	8	*1	1	*1	*1	2	*1		
Week	20	4	2	5	9	3	10	*1	*1	2	*1	*1	2		
Week	21	3	1	4	8	2	9	2	*1	4	2	*1	5		

t = Tied for Position * = League Leader

OPPOSING QUARTERBACKS vs. STEELERS

											Yds.	
Date	Opponent	Quarterback	Att.	Comp.	Pct.	Yds. \	Yds./Att	TD	Int	Sk	Lst Rt	tg.
1/15/11	BALTIMORE	Joe Flacco	30	16	53.3	125	4.1	1	1	5	34 61	.1
1/23/11	N.Y. JETS	Mark Sanchez	33	20	60.6	233	7.1	2	0	2	14 102	2.2
2/6/11	vs. Green Bay	Aaron Rodgers	39	23	59.0	304	7.8	3	0	3	16 111	.5

RASHARD MENDENHALL...BY THE HALF

FIRST HALF

SECOND HALF

POSTSE	EASON										
Date	Opponent	Att	Yds	Avg	Lg	TD	Att	Yds	Avg	Lg	TD
1/15/11	BALTIMORE	10	27	2.7	8	1	10	21	2.1	14	1
1/23/11	N.Y. JETS	17	95	5.6	35	1	10	26	2.6	8	0
2/6/11	vs. Green Bay	8	30	3.8	15	0	6	33	5.5	17	1
POSTSE	EASON TOTALS	35	152	4.3	35	2	26	78	3.0	17	2

RECEIVING

			FI	RST HA	LF			SE	COND	HALF			
POSTSE Date	ASON Opponent	Tar	Rec	Yds	Avg	Lg	TD	Tar	Rec	Yds	Avg	Lg	TD
1/15/11	BALTIMORE	0	0	0	0.Õ	Ō	0	1	1	13	13.0	13	0
1/23/11	N.Y. JETS	3	2	32	16.0	18	0	0	0	0	0.0	0	0
2/6/11 Postse	vs. Green Bay ASON TOTALS	1 4	1 3	7 39	7.0 13.0	7 18	0 0	0 1	0 1	0 13	0.0 13.0	0 13	0 0

MEWELDE MOORE...BY THE HALF

	FI	RST HA	LF				SECOND	HALF				
POSTSEASON	A 44	Vda	A	1	TD		A 44	Vala	A	1	тр	
Date Opponent	Att	Yds	Avg	Lg	TD		Att	Yds	Avg	Lg	TD	
1/15/11 BALTIMORE	2	12	6.0	7	0		0	0	0.0	0	0	
1/23/11 N.Y. JETS	0	0	0.0	0	0		1	-3	-3.0	-3	0	
2/6/11 vs. Green Bay	2	6	3.0	7	0		1	7	7.0	7	0	
POSTSEASON TOTALS	4	18	4.5	7	0		2	4	2.0	7	0	
					RECEIV	ING						
	FI	RST HA	LF				SECOND	HALF				
POSTSEASON												
Date Opponent	Tar	Rec	Yds	Avg	Lg	TD	Tar	Rec	Yds	Avg	Lg	TD

Date	Opponent	lar	Rec	Yds	Avg	Lg	ID	lar	Rec	Yds	Avg	Lg	ID
1/15/11	BALTIMORE	0	0	0	0.0	Ō	0	0	0	0	0.0	Ō	0
1/23/11	N.Y. JETS	0	0	0	0.0	0	0	1	1	9	9.0	9	0
2/6/11	vs. Green Bay	0	0	0	0.0	0	0	0	0	0	0.0	0	0
POSTSE	EASON TOTALS	0	0	0	0.0	0	0	1	1	9	9.0	9	0

ISAAC REDMAN...BY THE HALF

	FI	RST HA	LF			SECOND	HALF				
POSTSEASON Date Opponent	Att	Yds	Avg	Lg	TD	Att	Yds	Avg	Lg	TD	
1/15/11 BALTIMORE	1	4	4.0	4	0	0	0	0.0	Ō	0	
1/23/11 N.Y. JETS	4	27	6.8	13	0	0	0	0.0	0	0	
2/6/11 vs. Green Bay	0	0	0.0	0	0	2	19	9.5	16	0	
POSTSEASON TOTALS	5	31	6.2	13	0	2	19	9.5	16	0	
					RECEIVING						

					I	RECEIVI	NG						
		FI	RST HA	LF				SECOND	HALF				
POSTSE	ASON												
Date	Opponent	Tar	Rec	Yds	Avg	Lg	TD	Tar	Rec	Yds	Avg	Lg	TD
1/15/11	BALTIMORE	0	0	0	0.0	0	0	0	0	0	0.0	0	0
1/23/11	N.Y. JETS	0	0	0	0.0	0	0	0	0	0	0.0	0	0
2/6/11	vs. Green Bay	0	0	0	0.0	0	0	0	0	0	0.0	0	0
POSTSE	EASON TOTALS	0	0	0	0.0	0	0	0	0	0	0.0	0	0

JONATHAN DWYER...BY THE HALF

FIRST HALF

SECOND HALF

POSTSEASON											
Date Opponent	Att	Yds	Avg	Lg	TD	Att	Yds	Avg	Lg	TD	
1/15/11 BALTIMORE					INACTIVE						
1/23/11 N.Y. JETS					INACTIVE						
2/6/11 vs. Green Bay	•	•	• •	•	INACTIVE	•	•	• •	•	•	
POSTSEASON TOTALS	0	0	0.0	0	0	0	0	0.0	0	0	
				I	RECEIVING						
	FI	RST HA	LF			SECOND	HALF				
	FI	RST HA	LF			SECOND	HALF				
POSTSEASON		-		•				N de	•		TD
Date Opponent	FII Tar	RST HA Rec	LF Yds	Avg	Lg TD	SECOND Tar	HALF Rec	Yds	Avg	Lg	TD
Date Opponent 1/15/11 BALTIMORE		-		Avg	INACTIVE			Yds	Avg	Lg	TD
DateOpponent1/15/11BALTIMORE1/23/11N.Y. JETS		-		Avg				Yds	Avg	Lg	TD
Date Opponent 1/15/11 BALTIMORE		-		Avg 0.0	INACTIVE			Yds 0	Avg 0.0	Lg 0	TD

MIKE WALLACE...BY THE HALF

		FI	RST HA	LF			SE	COND	HALF			
POSTSEASON												
Date Opponent	Tar	Rec	Yds	Avg	Lg	TD	Tar	Rec	Yds	Avg	Lg	TD
1/15/11 BALTIMORE	4	2	23	11.5	20	0	3	1	-3	-3.0	-3	0
1/23/11 N.Y. JETS	3	1	6	6.0	6	0	0	0	0	0.0	0	0
2/6/11 vs. Green Bay	6	3	25	8.3	16	0	10	6	64	10.7	25t	1
POSTSEASON TOTALS	13	6	54	9.0	20	0	13	7	61	8.7	25t	1

HINES WARD...BY THE HALF

			FI	RST HA	LF			SE	COND	HALF			
POSTSE Date	ASON Opponent	Tar	Rec	Yds	Avg	Lg	TD	Tar	Rec	Yds	Avg	Lg	TD
1/15/11	BALTIMORE	1	0	0	0.0	ŏ	0	5	3	25	8.3	12	1
1/23/11	N.Y. JETS	2	2	14	7.0	7	0	0	0	0	0.0	0	0
2/6/11	vs. Green Bay	5	4	43	10.8	17	1	4	3	35	11.7	17	0
POSTSE	ASON TOTALS	8	6	57	9.5	17	1	9	6	60	10.0	17	1

ANTWAAN RANDLE EL...BY THE HALF

			FI	RST HA	LF			SE	COND	HALF			
POSTSE	ASON												
Date	Opponent	Tar	Rec	Yds	Avg	Lg	TD	Tar	Rec	Yds	Avg	Lg	TD
1/15/11	BALTIMORE	0	0	0	0.0	Ō	0	1	0	0	0.0	Ō	0
1/23/11	N.Y. JETS	0	0	0	0.0	0	0	0	0	0	0.0	0	0
2/6/11	vs. Green Bay	2	2	50	25.0	37	0	0	0	0	0.0	0	0
POSTSE	ASON TOTALS	2	2	50	25.0	37	0	1	0	0	0.0	0	0

ARNAZ BATTLE...BY THE HALF

		FI	RST HA	LF			SE	COND	HALF			
POSTSEASON												
Date Oppon	ent Tar	Rec	Yds	Avg	Lg	TD	Tar	Rec	Yds	Avg	Lg	TD
1/15/11 BALTIN	MORE 0	0	0	0.0	Ō	0	0	0	0	0.0	Ō	0
1/23/11 N.Y. JE	TS 0	0	0	0.0	0	0	0	0	0	0.0	0	0
2/6/11 vs. Gre	en Bay 0	0	0	0.0	0	0	0	0	0	0.0	0	0
POSTSEASON 1	TOTALS 0	0	0	0.0	0	0	0	0	0	0.0	0	0

ANTONIO BROWN...BY THE HALF

		FI	RST HA	LF			SE	COND	HALF			
POSTSEASON Date Opponent	Tar	Rec	Yds	Avg	Lg	TD	Tar	Rec	Yds	Avg	Lg	TD
1/15/11 BALTIMORE	E 1	1	7	7.0	7	0	2	2	68	34.0	58	0
1/23/11 N.Y. JETS	0	0	0	0.0	0	0	1	1	14	14.0	14	0
2/6/11 vs. Green Ba	ay 2	1	1	1.0	1	0	1	0	0	0.0	0	0
POSTSEASON TOTA	LS 3	2	8	4.0	7	0	4	3	82	27.3	58	0

EMMANUEL SANDERS...BY THE HALF

		FI	RST HA	LF			SE	COND	HALF			
POSTSEASON Date Opponent	Tar	Rec	Yds	Avg	Lg	TD	Tar	Rec	Yds	Avg	Lg	TD
1/15/11 BALTIMORE	2	2	27	13.5	14	0	5	2	27	13.5	17	0
1/23/11 N.Y. JETS	2	1	20	20.0	20	0	1	0	0	0.0	0	0
2/6/11 vs. Green Bay	3	2	17	8.5	13	0	0	0	0	0.0	0	0
POSTSEASON TOTALS	7	5	64	12.8	20	0	6	2	27	13.5	17	0

DAVID JOHNSON...BY THE HALF

		FI	RST HA	LF			SE	COND	HALF			
POSTSEASON Date Opponent	Tar	Rec	Yds	Avg	Lg	TD	Tar	Rec	Yds	Avg	Lg	TD
1/15/11 BALTIMORE	0	0	0	0.0	Ō	0	0	0	0	0.0	Ō	0
1/23/11 N.Y. JETS	0	0	0	0.0	0	0	0	0	0	0.0	0	0
2/6/11 vs. Green Bay	0	0	0	0.0	0	0	0	0	0	0.0	0	0
POSTSEASON TOTALS	0	0	0	0.0	0	0	0	0	0	0.0	0	0

HEATH MILLER...BY THE HALF

		FIRST HALF				SE	SECOND HALF						
POSTSE	ASON												
Date	Opponent	Tar	Rec	Yds	Avg	Lg	TD	Tar	Rec	Yds	Avg	Lg	TD
1/15/11	BALTIMORE	4	2	21	10.5	13	0	3	3	18	6.0	9t	1
1/23/11	N.Y. JETS	3	1	24	24.0	24	0	1	1	14	14.0	14	0
2/6/11	vs. Green Bay	2	0	0	0.0	0	0	2	2	12	6.0	15	0
POSTSE	ASON TOTALS	9	3	45	15.0	13	0	5	6	44	7.3	15	1

MATT SPAETH...BY THE HALF

		FI	RST HA	LF			SE	COND	HALF			
POSTSEASON Date Opponent	Tar	Rec	Yds	Avg	Lg	TD	Tar	Rec	Yds	Avg	Lg	TD
1/15/11 BALTIMORE	0	0	0	0.0	õ	0	0	0	0	0.0	ŏ	0
1/23/11 N.Y. JETS	1	0	0	0.0	0	0	0	0	0	0.0	0	0
2/6/11 vs. Green Bay	0	0	0	0.0	0	0	1	1	9	9.0	9	0
POSTSEASON TOTALS	1	0	0	0.0	0	0	1	0	0	0.0	0	0

CHARLIE BATCH...BY THE HALF

FIRST HALF

POSTSEASON Date Opponent 1/15/11 BALTIMORE 1/23/11 N.Y. JETS 2/6/11 vs. Green Bay POSTSEASON TOTALS	Att 0	Cmp 0	Pct 0.0	Yds O	INA	Int ACTIVE ACTIVE ACTIVE 0	Lg 0	Rtg 0.0	
SECOND HALF									
POSTSEASONDateOpponent1/15/11BALTIMORE1/23/11N.Y. JETS2/6/11vs. Green Bay	Att	Стр	Pct	Yds	INA	Int ACTIVE ACTIVE ACTIVE	Lg	Rtg	
POSTSEASON TOTALS	0	0	0.0	0	0	0	0	0.0	
BEN ROETHLISBERGERBY THE HALF									
POSTSEASONDateOpponent1/15/11BALTIMORE1/23/11N.Y. JETS2/6/11vs. Green BayPOSTSEASON TOTALS	Att 12 14 21 47	Cmp 7 7 13 27	Pct 58.3 50.0 62.0 57.4	Yds 78 96 143 317	TD 0 1 1	Int 0 1 2 3	Lg 20 24 37 37	Rtg 77.8 42.6 58.3 58.6	
SECOND HALF									
POSTSEASONDateOpponent1/15/11BALTIMORE1/23/11N.Y. JETS2/6/11vs. Green BayPOSTSEASON TOTALS	Att 20 5 19 44	Cmp 12 3 12 27	Pct 60.0 60.0 63.2 61.4	Yds 148 37 120 305	TD 2 0 1 3 RUSHIN	Int 0 1 0 1	Lg 58 14 25t 58	Rtg 116.3 43.3 98.6 95.4	
FIRST HALF								SEC	OND HALF

POSTSE	EASON						
Date	Opponent	Att	Yds	Avg	Lg	TD	Att Yds Avg Lg TD
1/15/11	BALTIMORE	1	6	6.0	6	0	5 5 1.0 3 0
1/23/11	N.Y. JETS	3	13	4.3	12	1	8 8 1.0 5 0
2/6/11	vs. Green Bay	3	25	8.3	18	0	1 6 6.0 6 0
POSTSE	EASON TOTALS	7	44	6.3	18	1	14 19 1.4 6 0

BYRON LEFTWICH...BY THE HALF

FIRST HALF

POSTSEASONDateOpponent1/15/11BALTIMORE1/23/11N.Y. JETS2/6/11vs. Green BayPOSTSEASON TOTALS	Att 0	Cmp 0	Pct 0.0	Yds O	TD DNP DNP DNP 0	Int O	Lg 0	Rtg 0.0
SECOND HALF								
POSTSEASON Date Opponent 1/15/11 BALTIMORE 1/23/11 N.Y. JETS 2/6/11 vs. Green Bay	Att	Cmp	Pct	Yds	TD DNP DNP DNP	Int	Lg	Rtg
POSTSEASON TOTALS	0	0	0.0	0	0	0	0	0.0

2010 POSTSEASON OPENING DRIVES (STEELERS)

	1 st	HALF		2 nd HALF				
STEELERS	POINTS	1 ST DOWNS	<u>YDS</u>	POINTS	1 ST DOWNS	<u>YDS</u>		
Jan. 15 vs. Bal	7	5	80	0	1	7		
Jan. 23 vs. NYJ	7	7	66	0	2	35		
Feb. 6 vs. GB	0	0	0	7	3	50		
TOTAL	14	12	146	7	6	92		

2010 POSTSEASON OPENING DRIVES (OPPONENTS)

1st HALF

2nd HALF

OPPONENTS	POINTS	1 ST DOWNS	<u>YDS</u>	POINTS	1 ST DOWNS	<u>YDS</u>
Jan. 15 vs. Bal	0	1	26	0	0	1
Jan. 23 vs. NYJ	0	3	29	7	3	90
Feb. 6 vs. GB	0	1	28	0	0	5
TOTAL	0	5	83	7	3	96



Steelers Postseason History

- Steelers in the Postseason
- Steelers Postseason Experience
- Steelers Postseason Records
- Steelers Postseason Game Summaries

PITTSBURGH STEELERS IN THE POSTSEASON (33.21)

(ear	Record	Game	Date	Opponent	Att.	Steelers	Орр.	Resu
947	8-4	Eastern Division Playoff	12/21/47	Philadelphia	35,729	0	21	l
962	9-5	Playoff Bowl	1/6/63	Detroit	36,284	10	17	L
972*	11-3	AFC Divisional Playoff	12/23/72	Oakland	50,327	13	7	V
		AFC Championship	12/31/72	Miami	50,845	17	21	l
973	10-4	AFC Divisional Playoff	12/22/73	at Oakland	52,646	14	33	l
974*+	10-3-1	AFC Divisional Playoff	12/22/74	Buffalo	49,841	32	14	V
		AFC Championship	12/29/74	at Oakland	53,800	24	13	V
	40.0	Super Bowl IX	1/12/75	Minnesota	80,997	16	6	V
975*+	12-2	AFC Divisional Playoff	12/27/75	Baltimore	49,557	28	10	N N
		AFC Championship	1/4/76	Oakland	50,609	16	10	, N
70*	40.4	Super Bowl X	1/18/76	Dallas	80,187	21	17	V
976*	10-4	AFC Divisional Playoff	12/19/76	at Baltimore	59,296	40 7	14 24	V
977*	9-5	AFC Championship	12/26/76 12/24/77	at Oakland at Denver	53,821 75,059	21	24 34	l
978*+	9-5 14-2	AFC Divisional Playoff AFC Divisional Playoff	12/30/78	Denver	50,230	33	54 10	l V
510 +	14-2	AFC Championship	1/7/79	Houston	50,230	34	5	v
		Super Bowl XIII	1/21/79	Dallas	50,725 79,484	34	31	v
979*+	12-4	AFC Divisional Playoff	12/30/79	Miami	50,214	34	14	Ň
513 +	12-4	AFC Championship	1/6/80	Houston	50,214	27	13	v
		Super Bowl XIV	1/20/80	L.A. Rams	103,985	31	19	, v
982	6-3	AFC Tournament	1/9/83	San Diego	53,546	28	31	
983*	10-6	AFC Divisional Playoff	1/1/84	at L.A. Raiders	90,380	10	38	
84*	9-7	AFC Divisional Playoff	12/30/84	at Denver	74,981	24	17	,
	51	AFC Championship	1/6/85	at Miami	76,029	28	45	
89	9-7	AFC Wild Card Game	12/31/89	at Houston	58,306	26	23	оτ
	• •	AFC Divisional Playoff	1/7/90	at Denver	75,868	23	24	•••
992*	11-5	AFC Divisional Playoff	1/9/93	Buffalo	60,407	3	24	
993	9-7	AFC Wild Card Game	1/8/94	at Kansas City	75,868	24	27	OT
994*	12-4	AFC Divisional Playoff	1/7/95	Cleveland	58,185	29	9	1
		AFC Championship	1/15/95	San Diego	61,545	13	17	
95*+	11-5	AFC Divisional Playoff	1/6/96	Buffalo	50,072	40	21	1
		AFC Championship	1/14/96	Indianapolis	61,062	20	16	1
		Super Bowl XXX	1/28/96	Dallas	76,347	17	27	
996*	10-6	AFC Wild Card Game	12/29/96	Indianapolis	58,078	42	14	1
		AFC Divisional Playoff	1/5/97	at New England	60,188	3	28	
97*	11-5	AFC Divisional Playoff	1/3/98	New England	61,228	7	6	١
		AFC Championship	1/11/98	Denver	61,382	21	24	I
)01*	13-3	AFC Divisional Playoff	1/20/02	Baltimore	63,976	27	10	١
		AFC Championship	1/27/02	New England	64,704	17	24	
)02#	10-5-1	AFC Wild Card Game	1/5/03	Cleveland	62,595	36	33	١
		AFC Divisional Playoff	1/11/03	at Tennessee	68,809	31	34	OT
)04#	15-1	AFC Divisional Playoff	1/15/05	N.Y. Jets	64,915	20	17	0T ۱
		AFC Championship	1/23/05	New England	65,242	27	41	
)05+	11-5	AFC Wild Card Game	1/8/06	at Cincinnati	65,870	31	17	١
		AFC Divisional Playoff	1/15/06	at Indianapolis	57,449	21	18	١
		AFC Championship Game	1/22/06	at Denver	76,174	34	17	١
		Super Bowl XL	2/5/06	Seattle	68,206	21	10	1
07#	10-6	AFC Wild Card Game	1/5/08	Jacksonville	63,629	29	31	
08#+	12-4	AFC Divisional Playoff	1/11/09	San Diego	63,899	35	24	
		AFC Championship Game	1/18/09	Baltimore	65,350	23	14	
		Super Bowl XLIII	2/1/09	Arizona	70,774	27	23	
)10#	12-4	AFC Divisional Playoff	1/15/11	Baltimore	64,879	31	24	l.
		AFC Championship Game	1/23/11	New York Jets	66,662	24	19	١
		Super Bowl XLV	2/6/11	Green Bay	103,219	25	31	

PLAYOFF BERTHS SINCE 1970 MERGER

+ AFC Champion

* AFC Central Champion

Dallas PITTSBURGH	
Minnesota	24
Miami	22
San Francisco	21
Philadelphia	19
St. Louis	19
Indianapolis	19
Oakland	18
Denver	17

CONSECUTIVE PLAYOFF VICTORIES

#AFC North Champion

New England (2002-05)	. 10
Green Bay (1961-62, 1965-67)	9
PITTSBURGH (1974-76)	7
San Francisco (1988-90)	7
Dallas (1992-94)	7
Denver (1997-1998)	7

DIVISION TITLES SINCE 1970 MERGER

PITTSBURGH	20
Dallas	17
San Francisco	17
Minnesota	16
Oakland	13
Indianapolis	13
Miami	
St. Louis	11
New England	11
Chicago	10
Denver	

2010 STEELERS EXPERIENCE IN THE POSTSEASON

STEELERS WITH POSTSEASON EXPERIENCE AS STEELERS (48):

17 games	(1) -	WR Hines Ward
15 games	(4) -	LB James Farrior, LB Larry Foote, NT Casey Hampton, DE Brett Kiesel
13 games	(5) -	DT Chris Hoke, S Troy Polamalu, QB Ben Roethlisberger, DE Aaron Smith, CB Ike Taylor
11 games	(4) -	LB James Harrison, CB Bryant McFadden, TE Heath Miller, WR Antwaan Randle El
8 games	(1) -	LS Greg Warren
7 games	(7) -	DE Nick Eason, CB William Gay, OG Chris Kemoeatu, CB Anthony Madison
		TE Matt Spaeth, LB Lawrence Timmons, LB LaMarr Woodley
6 games	(3) -	S Ryan Clark, LB Keyaron Fox, RB Mewelde Moore
5 games	(1) -	OT Trai Essex
3 games	(17) -	OT Flozell Adams, WR Arnaz Battle, <u>WR Antonio Brown</u> , OG Ramon Foster,
		DE Ziggy Hood, TE David Johnson, P Jeremy Kapinos, G/C Doug Legurksy,
		CB Keenan Lewis, RB Rashard Mendenhall, S Ryan Mundy, RB Isaac Redman, <u>WR</u>
		Emmanuel Sanders, OT Jonathan Scott, K Shaun Suisham, LB Stevenson Sylvester,
		WR Mike Wallace
2 games	(2) -	S Will Allen, <u>C Maurkice Pouncey</u> ,
1 game	(3) -	OT Tony Hills, QB Byron Leftwich, <u>LB Jason Worilds</u>
STEELERS W	ITH POSTSE	ASON EXPERIENCE ON OTHER NFL TEAMS (11):
7 games	(1) -	OT Flozell Adams (Dallas)
3 games	(1) -	LB James Farrior (New York Jets)
2 games	(5) -	S Ryan Clark (Washington), RB Mewelde Moore (Minnesota), S Will Allen (Tampa Bay),
-		K Shaun Suisham (Washington/Dallas), CB Bryant McFadden (Arizona)
1 game	(4) -	LB Keyaron Fox (Kansas City), QB Byron Leftwich (Jacksonville), WR Antwaan Randle
=		El (Washington), P Jeremy Kapinos (Green Bay)

CURRENT STEELERS WITH NO POSTSEASON EXPERIENCE (5):

QB Charlie Batch, CB Crezdon Butler, RB Jonathan Dwyer, DT Steve McLendon, OT Chris Scott

NOTES:

NT Casey Hampton (knee) missed the 2004 postseason due to injury...**LB James Harrison** missed the 2005 Divisional Game and AFC Championship Game with an ankle injury...**DE Aaron Smith** (arm) and **S Ryan Clark** (internal) missed the 2007 AFC Wild Card Game...**RB Rashard Mendenhall** (shoulder) missed the 2008 postseason due to injury...**DE Aaron Smith** (arm) missed the 2010 postseason due to injury...**LB Jason Worilds** (knee) missed the 2010 AFC Divisional Game...**S Will Allen** (knee) missed the 2010 AFC Championship Game.

• <u>Underline</u> indicates rookies (8).

INDIVIDUAL RECORDS

SERVICE

MOST GAMES

- 19 Mel Blount (1970-83) Terry Bradshaw (1970-83) Franco Harris (1972-83)
- 18 Larry Brown (1972-83)

SCORING

MOST TOTAL POINTS

- CAREER
 - 102 Franco Harris (1972-83)
 - 85 Jeff Reed (2003-10)
 - 81 Roy Gerela (1971-78)
 - 72 John Stallworth (1974-87)

GAME

- 18 Franco Harris (12-22-74 vs. Buffalo)
- 16 Norm Johnson (1-6-96 vs. Buffalo)
- 14 Gary Anderson (12-31-89 at Houston)

MOST TOUCHDOWNS

CAREER

- 17 Franco Harris (1972-83)
- 12 John Stallworth (1974-87)
- 10 Hines Ward (1998-Pres.)
- 9 Lynn Swann (1974-82) Jerome Bettis (1996-05)

GAME

- 3 Franco Harris (12-22-74 vs. Buffalo)
- 2 Reggie Harrison (12-19-76 at Baltimore) Lynn Swann (12-19-76 at Baltimore) Franco Harris (12-30-78 vs. Denver) John Stallworth (1-21-79 vs. Dallas) Franco Harris (1-20-80 vs. Los Angeles Rams) Frank Pollard (12-30-84 at Denver) John Stallworth (1-6-85 at Miami) Bam Morris (1-6-96 vs. Buffalo) Kordell Stewart (12-29-96 vs. Indianapolis) Jerome Bettis (12-29-96 vs. Indianapolis) Amos Zereoue (1-20-02 vs. Baltimore) Hines Ward (1-11-03 at Tennessee) Willie Parker (1-11-09 vs. San Diego) Rashard Mendenhall (1-15-11 vs. Baltimore)

MOST FIELD GOALS

CAREER

- 16 Jeff Reed (2003-10)
- 15 Roy Gerela (1971-78)
- Gary Anderson (1982-94)
- 10 Norm Johnson (1997)

GAME

- 4 Gary Anderson (12-31-89 at Houston) Norm Johnson (1-6-95 vs. Buffalo)
- 3 Gary Anderson (1-7-90 at Denver) Jeff Reed (1-11-03 at Tennessee)

Jeff Reed (1-18-09 vs. Baltimore)

MOST CONSECUTIVE FIELD GOALS

CAREER

13 Gary Anderson (12-31-89 at Houston through 1-15-95 vs. San Diego)

LONGEST FIELD GOAL

- 50 Gary Anderson (12-31-89 at Houston)
 - Norm Johnson (12-29-96 vs. Indianapolis)
- 48 Gary Anderson (12-31-89 at Houston)
- 47 Jeff Reed (1-22-06 at Denver)
- 46 Norm Johnson (1-28-96 vs. Dallas) Kris Brown (1-20-02 vs. Baltimore) Jeff Reed (1-18-09 vs. Baltimore)

MOST FIELD GOAL ATTEMPTS

CAREER

- 27 Roy Gerela (1971-78)
- 19 Gary Anderson (1982-94)
- 18 Jeff Reed (2002-10)
- 12 Norm Johnson (1995-97)

GAME

- 4 Roy Gerela (1-18-76 vs. Dallas) Roy Gerela (1-7-79 vs. Houston) Gary Anderson (12-30-84 at Denver) Gary Anderson (12-31-89 at Houston) Norm Johnson (1-6-96 vs. Buffalo)
- Roy Gerela (12-23-72 vs. Oakland) Roy Gerela (12-31-72 vs. Miami) Roy Gerela (1-4-76 vs. Oakland) Matt Bahr (1-6-80 vs. Houston) Gary Anderson (1-7-90 at Denver) Norm Johnson (1-14-96 vs. Indianapolis) Kris Brown (1-20-02 vs. Baltimore) Jeff Reed (1-18-09 vs. Baltimore)

MOST EXTRA POINTS

CAREER 37 Jeff Ree

37 Jeff Reed (2003-10)36 Roy Gerela (1971-78)

GAME

- 5 Roy Gerela (1-21-79 vs. Dallas) Jeff Reed (1-11-09 vs. San Diego)
- 4 Roy Gerela (1-21-79 vs. Baltimore) Roy Gerela (12-27-75 at Baltimore) Roy Gerela (12-27-75 at Baltimore) Roy Gerela (1-7-79 vs. Houston) Matt Bahr (1-20-80 vs. Los Angeles Rams) Gary Anderson (1-9-83 at San Diego) Gary Anderson (1-6-85 at Miami) Norm Johnson (1-6-96 vs. Buffalo) Norm Johnson (12-29-96 vs. Indianapolis) Jeff Reed (1-5-03 vs. Cleveland) Jeff Reed (1-8-06 at Cincinnati) Jeff Reed (1-22-06 at Denver)
 Shaun Suisham (1-15-11 vs. Baltimore)

MOST EXTRA POINT ATTEMPTS

CAREER

42	Roy Gerela (1971-78)
37	Jeff Reed (2002-2010)
22	Gary Anderson (1982-94)

GAME

5	Roy Gerela (1-21-79 vs. Dallas)
	Matt Bahr (12-30-79 vs. Miami)
	Jeff Reed (1-11-09 vs. San Diego)
4	12 times, last time by Shaun Suisham

(1-15-11 vs. Baltimore)

RUSHING

MOST YARDS RUSHING

ITANDOT	
CAREER	
1,556	Franco Harris (1972-83)
674	Jerome Bettis (1996-05)
480	Rocky Bleier (1968, 1970-80)
471	Willie Parker (2004-09)
GAME	
158	Franco Harris (1-12-75 vs. Minnesota)
153	Franco Harris (12-27-75 vs. Baltimore)
146	Willie Parker (1-11-09 vs. San Diego)
133	Barry Foster (1-7-95 vs. Cleveland)
132	Franco Harris (12-19-76 at Baltimore)
121	Rashard Mendenhall (1-23-11 vs. N.Y. Jets)
120	Merril Hoge (1-7-90 at Denver)
111	Franco Harris (12-29-74 at Oakland)
106	Bam Morris (1-6-96 vs. Buffalo)
105	Franco Harris (12-30-78 vs. Denver)
	Jerome Bettis (1-11-98 vs. Denver)
104	Barry Foster (1-9-93 vs. Buffalo)
102	Jerome Bettis (12-29-96 vs. Indianapolis)

MOST RUSHING ATTEMPTS

CAREER

- 400 Franco Harris (1972-83)
- 196 Jerome Bettis (1996-05)
- 141 Rocky Bleier (1968, 1970-80)
- 127 Willie Parker (2005-09)
- 75 Bam Morris (1994-95)
- 64 Barry Foster (1990-94)

GAME

- 34 Franco Harris (1-12-75 vs. Minnesota)
- 29 Franco Harris (12-29-74 at Oakland)
- Franco Harris (12-27-75 vs. Baltimore) Jerome Bettis (1-15-05 vs. N.Y. Jets) Willie Parker (1-11-09 vs. San Diego)
 Rashard Mendenhall (1-23-11 vs. N.Y. Jets)
 Leroy Thompson (1-8-94 at Kansas City)
- Bam Morris (1-6-96 vs. Buffalo) Jerome Bettis (12-29-96 vs. Indianapolis) Jerome Bettis (1-3-98 vs. New England)

MOST RUSHING TOUCHDOWNS

CAREER 16

Franco Harris (1972-83)

- 9 Jerome Bettis (1996-05)
- 4 Rocky Bleier (1968, 1970-80) Bam Morris (1994-96) Kordell Stewart (1995-02) Amos Zereoue (2001-02) Rashard Mendenhall (2008-Pres.)
- 3 Terry Bradshaw (1970-83) Willie Parker (2004-09)

GAME

Franco Harris (12-22-74 vs. Buffalo)
 Franco Harris (12-29-74 at Oakland)
 Franco Harris (12-30-78 vs. Denver)
 Frank Pollard (12-30-84 at Denver)
 Bam Morris (1-6-96 vs. Buffalo)
 Kordell Stewart (12-29-96 vs. Indianapolis)
 Jerome Bettis (12-29-96 vs. Indianapolis)
 Amos Zereoue (1-20-02 vs. Baltimore)
 Najeh Davenport (1-5-08 vs. Jacksonville)
 Willie Parker (1-11-09 vs. San Diego)
 Rashard Mendenhall (1-15-11 vs. Baltimore)

HIGHEST AVERAGE PER RUSH

CAREER

- 6.3 Merril Hoge (1987-93)
- 5.6 Terry Bradshaw (1970-83)
- 4.4 Barry Foster (1990-94)
 - Erric Pegram (1995)
- 3.9 Franco Harris (1972-83)
- 3.8 Rashard Mendenhall (2008-Pres.)
- 3.7 Willie Parker (2004-09)

LONGEST RUNS FROM SCRIMMAGE

- 75 Willie Parker (2-5-06 vs. Seattle)
- 50 Franco Harris (12-19-76 at Baltimore)
- 49 Merril Hoge (12-31-89 at Houston)
- 45 Merril Hoge (1-7-90 at Denver)
- 40 Kordell Stewart (1-3-98 vs. New England)
- 36 Amos Zereoue (1-5-03 vs. Cleveland)
- 35 Rashard Mendenhall (1-23-11 vs. N.Y. Jets)
- 34 Kordell Stewart (1-27-02 vs. New England)
- 33 Kordell Stewart (1-11-98 vs. Denver)
- 31 John Witman (12-29-96 vs. Indianapolis)
- 27 Willie Parker (1-11-09 vs. San Diego)

PASSING

MOST YARDS PASSING

- CAREER 3,883 Terry Bradshaw (1970-83)
- 2,861 Ben Roethlisberger (2004-Pres.)

GAME

- 367 Tommy Maddox (1-5-03 vs. Cleveland)
- 349 Neil O'Donnell (1-15-95 vs. San Diego)
- 337 Ben Roethlisberger (1-5-08 vs. Jacksonville)
- 325 Terry Bradshaw (1-9-83 vs. San Diego)
- 318 Terry Bradshaw (1-21-79 vs. Dallas)
- Mark Malone (1-6-85 at Miami)
 Terry Bradshaw (1-20-80 vs. Los Angeles Rams)

MOST PASSING ATTEMPTS

ST PASSING	ST PASSING ATTEMPTS	
CAREER		
456	Terry Bradshaw (1970-83)	
369	Ben Roethlisberger (2004-Pres.)	
273	Neil O'Donnell (1990-95)	
142	Kordell Stewart (1995-02)	
89	Tommy Maddox (2001-02)	
71	Mark Malone (1980-87)	
62	Bubby Brister (1986-89)	
50	Mike Tomczak (1993-97)	
GAME		
54	Neil O'Donnell (1-15-95 vs. San Diego)	
49	Neil O'Donnell (1-28-96 vs. Dallas)	
48	Tommy Maddox (1-5-03 vs. Cleveland)	
42	Ben Roethlisberger (1-5-08 vs. Jacksonville) Kordell Stewart (1-27-02 vs. New England)	
	Neil O'Donnell (1-8-94 at Kansas City)	
41	Neil O'Donnell (1-14-96 vs. Indianapolis)	
	Tommy Maddox (1-11-03 at Tennessee)	
40	Ben Roethlisberger (2-6-11 vs. Green Bay)	
39	Terry Bradshaw (1-9-83 vs. San Diego)	
37	Terry Bradshaw (12-24-77 at Denver)	
36	Mark Malone (1-6-85 at Miami)	
	Kordell Stewart (1-11-98 vs. Denver)	
35	Terry Bradshaw (12-26-76 at Oakland)	
	Neil O'Donnell (1-6-96 vs. Buffalo)	
33	Bubby Brister (12-31-89 at Houston)	
	Ben Roethlisberger (1-18-09 vs. Baltimore)	

MOST PASSES COMPLETED

CAREER	
261	Terry Bradshaw (1970-83)
226	Ben Roethlisberger (2004-Pres.)
150	Noil O'Dennell (1000.05)

- 158
 Neil O'Donnell (1990-95)

 69
 Kordell Stewart (1995-02)
- 51 Tommy Maddox (2001-02)

GAME

o)

- 30 Tommy Maddox (1-5-03 vs. Cleveland)
- 29 Ben Roethlisberger (1-5-08 vs. Jacksonville)
- 28 Terry Bradshaw (1-9-83 vs. San Diego) Neil O'Donnell (1-28-96 vs. Dallas)
- 25 Neil O'Donnell (1-14-96 vs. Indianapolis) Ben Roethlisberger (2-6-11 vs. Green Bay)
- 24 Kordell Stewart (1-27-02 vs. New England)
- 23 Neil O'Donnell (1-8-94 at Kansas City)
- 21 Terry Bradshaw (12-30-79 vs. Miami) Ben Roethlisberger (1-22-06 at Denver) Ben Roethlisberger (2-1-09 vs. Arizona)
- 20 Mark Malone (1-6-85 at Miami)

MOST CONSECUTIVE PASSES COMPLETED

15 Terry Bradshaw (1-9-83 vs. San Diego)

LONGEST PASS COMPLETIONS

- 76t Terry Bradshaw to Frank Lewis (12-19-76 at Baltimore)
 75t Terry Bradshaw to John Stallworth (1-21-79 vs. Dallas)
- 73t Terry Bradshaw to John Stallworth (1-20-80 vs. L.A. Rams)

HIGHEST COMPLETION PERCENTAGE

GHEST COM	IFLETION FERGENTAGE
CAREER	(min. 25 pass attempts)
61.2%	Ben Roethlisberger (226-369, 2004-Pres.)
58.0%	Mike Tomczak (29-50, 1993-1997)
57.3%	Neil O'Donnell (133-232, 1990-95)
57.2%	Terry Bradshaw (261-456, 1970-83)
56.3%	Mark Malone (40-70, 1980-87)
GAME	
83.3%	Mike Kruczek (5-6, 12-19-76 at Baltimore)
73.7%	Ben Roethlisberger (14-19, 1-8-06 at Cincinnati)
72.4%	Ben Roethlisberger (21-29, 1-22-06 at Denver)
71.8%	Terry Bradshaw (28-39, 1-9-83 vs. San Diego)
71.0%	Ben Roethlisberger (21-30, 2-1-09 vs. Arizona)
69.5%	Neil O'Donnell 23-16, 1-7-95 vs. Cleveland)
69.0%	Ben Roethlisberger (29-42, 1-5-08 vs. Jacksonville)

MOST TOUCHDOWN PASSES

CAREER

- 30 Terry Bradshaw (1970-83)
- 19 Ben Roethlisberger (2004-Pres.)
- 9 Neil O'Donnell (1990-95)

GAME

- 4 Terry Bradshaw (1-21-79 vs. Dallas)
- 3 Terry Bradshaw (12-19-76 at Baltimore) Mark Malone (1-6-85 at Miami) Neil O'Donnell (1-8-94 at Kansas City) Tommy Maddox (1-5-03 vs. Cleveland) Ben Roethlisberger (1-8-06 at Cincinnati)

MOST PASSES HAD INTERCEPTED

CAREER

26 Terry Bradshaw (1970-83)

GAME

 Terry Bradshaw (12-22-73 at Oakland) Terry Bradshaw (1-4-76 vs. Oakland) Terry Bradshaw (1-24-77 at Denver) Terry Bradshaw (1-20-80 vs. Los Angeles Rams) Mark Malone (1-6-85 at Miami) Neil O'Donnell (1-28-96 vs. Dallas) Kordell Stewart (1-11-98 vs. Denver) Kordell Stewart (1-11-98 vs. Denver) Kordell Stewart (1-27-02 vs. New England) Tommy Maddox (1-5-03 vs. Cleveland) Ben Roethlisberger (1-23-05 vs. New England) Ben Roethlisberger (1-5-08 vs. Jacksonville)

RECEIVING

MOST RECEPTIONS

- CAREER 88 Hines Ward (1998-Pres.) 57 John Stallworth (1974-87) 51 Franco Harris (1972-83)
 - 48 Lynn Swann (1974-82)
 - 43 Ernie Mills (1991-97)
 - 33 Heath Miller (2005-Pres.)
 - Andre Hastings (1993-96)
 - Yancey Thigpen (1992-97)
 - 27 Antwaan Randle El (2002-05, 2010)

Bold - Current Players

GAME

- 11 Franco Harris (1-9-83 vs.San Diego)
- Hines Ward (1-5-03 vs. Cleveland)
- 10 John Stallworth (12-30-78 vs. Denver) Andre Hastings (1-28-96 vs. Dallas) Hines Ward (1-15-05 vs. N.Y. Jets) Hines Ward (1-5-08 vs. Jacksonville)
- 9 Santonio Holmes (2-1-09 vs. Arizona)
 Mike Wallace (2-6-11 vs. Green Bay)
- 8 Merril Hoge (1-7-90 at Denver) Ernie Mills (1-9-93 vs. Buffalo, 1-15-95 vs. San Diego, *1-28-96 vs. Dallas*) Heath Miller (1-5-08 vs. Jacksonville)

MOST YARDS RECEIVING

CAREER

1,181	Hines Ward (1998-Pres.)
1,054	John Stallworth (1974-87)
907	Lynn Swann (1974-82)
587	Ernie Mills (1991-1997)
504	Franco Harris (1972-83)
437	Heath Miller (2005-Pres.)
352	Yancey Thigpen (1992-1997)
SAME	

GAME

- 161 Lynn Swann (1-18-76 vs. Dallas)
- 156 John Stallworth (12-30-78 vs. Denver)
- 135Hines Ward (1-5-08 vs. Jacksonville)
- 131 Santonio Holmes (2-1-09 vs. Arizona)
- 124 Lynn Swann (1-21-79 vs. Dallas)
- 123 Hines Ward (2-5-06 vs. Seattle)
- 121 John Stallworth (1-20-80 vs. Los Angeles Rams)
- 117 Ernie Mills (1-7-95 vs. Cleveland)
- 116 John Stallworth (1-9-83 vs. San Diego)
- 115 John Stallworth (1-21-79 vs. Dallas)
- 111 John Stallworth (1-6-85 at Miami)

MOST TOUCHDOWNS RECEIVING

CAREER

- 12 John Stallworth (1974-87)
- 10 Hines Ward (1998-Pres.)
- 9 Lynn Swann (1974-82)
- 4 Heath Miller (2005-Pres.)
- 3 Santonio Holmes (2006-2009)

GAME

 Lynn Swann (12-19-73 at Baltimore) John Stallworth (1-21-79 vs. Dallas) John Stallworth (1-6-85 at Miami)
 Hines Ward (1-11-03 at Tennessee)

MOST CONSECUTIVE GAMES CAUGHT PASS

17 John Stallworth (12-29-74 at Oakland to 1-6-85 at Miami)

Hines Ward (1-20-02 vs. Baltimore to Pres.)

13 Lynn Swann (12-27-75 vs. Baltimore to 1-9-83 vs. San Diego)

SPECIAL TEAMS

MOST PUNTS

CAREER 49 26

Bobby Walden (1968-77) Craig Colguitt (1978-81, 83-84)

GAME

- 9 Josh Miller (1-5-97 at New England, 1-3-98 vs. New England)
- 8 Craig Colquitt (1-1-84 at Los Angeles Raiders)
- 7 Mitch Berger (1-18-09 vs. Baltimore) Bobby Walden (12-26-76 at Oakland) Bobby Walden (1-12-75 vs. Minnesota)
- 6 Mark Royals (1-8-94 at Kansas City) Bobby Walden (12-23-72 vs. Oakland) Josh Miller (1-20-02 vs. Baltimore) Josh Miller (1-27-02 vs. New England) Tom Rouen (1-11-03 at Tennessee)

HIGHEST PUNTING AVERAGE

CAREER

- 48.1 Jeremy Kapinos (2007-Pres.)
- 42.1 Craig Colquitt (1978-81, 1983-84)
- 42.0 Josh Miller (1996-97)
- 41.7 Mark Royals (1992-94)
- 40.8 Rick Engles (1977)

GAME

- 53.0 Craig Colquitt (1-7-79 vs.Houston)
- 51.3 Bobby Walden (12-31-72 vs. Miami)
- 51.1 Craig Colquitt (1-6-80 vs. Houston)
- 51.0 Jeremy Kapinos (2-6-11 vs. Green Bay)
- 48.7 Chris Gardocki (2-5-06 vs. Seattle)

LONGEST PUNTS

- 66 Craig Colquitt (1-6-80 vs. Houston)
- 61 Bobby Walden (12-23-72 vs. Oakland)
- 60 Bobby Walden (12-31-72 vs. Miami) Chris Gardocki (2-5-06 vs. Seattle)
- 59 Bobby Walden (1-18-76 vs. Dallas) Josh Miller (12-29-96 vs. Indianapolis)
- 56 Jeremy Kapinos (2-6-11 vs. Green Bay)
- 55 Rick Engles (12-24-77 at Denver) Mark Royals (1-15-95 vs. San Diego) Rohn Stark (1-28-96 vs. Dallas) Jeremy Kapinos (1-15-11 vs. Baltimore)

MOST PUNT RETURNS

CAREER

- 26 Antwaan Randle El (2002-05)
- 23 Theo Bell (1976, 1978-80)
- 14 Glen Edwards (1971-77)
- 12 Lynn Swann (1974-82)

GAME

6 Theo Bell (1-7-79 vs. Houston)
5 Theo Bell (1-21-79 vs. Dallas) Jim Smith (12-24-77 at Denver) Jahine Arnold (1-5-97 at New England)
Antwaan Randle El (1-15-06 at Indianapolis)

MOST YARDS PUNT RETURNS CAREER

AREER	
280	Antwaan Randle El (2002-05, 2010-Pres.)
195	Theo Bell (1976, 1978-80)
133	Glen Edwards (1971-77)
103	Santonio Holmes (2006-09)
97	Will Blackwell (1997)
92	Lynn Swann (1974-82)
	,

GAME

- 91 Theo Bell (1-7-79 vs. Houston)
- 78 Will Blackwell (1-3-98 vs. New England)
- 77Jahine Arnold (12-29-96 vs. Indianapolis)
- Antwaan Randle El (1-5-03 vs. Cleveland)
- 73 Santonio Holmes (1-11-09 vs. San Diego)
- 65 Troy Edwards (1-20-02 vs. Baltimore)
- 53 Andre Hastings (1-14-96 vs. Indianapolis)
- 50 Antwaan Randle El (1-15-06 at Indianapolis)

MOST TOUCHDOWNS PUNT RETURNS

CAREER

1 Antwaan Randle El (1-5-03 vs. Cleveland) Santonio Holmes (1-11-09 vs. San Diego)

GAME

HIGHEST AVERAGE PER PUNT RETURN

CAREER

- 14.7 Santonio Holmes (2006-09)
- 12.0 Andre Hastings (1993-95)
- 11.1 Jahine Arnold 1996-97)
- 10.8 Antwaan Randle El (2002-05, 2010-Pres.)
- 9.5 Glen Edwards (1971-77)
- 8.5 Theo Bell (1976, 1978-80)
- 7.7 Lynn Swann (1974-82)
- 7.5 Jim Smith (1977-82)

GAME

- 36.5 Santonio Holmes (1-11-09 vs. San Diego)
- 21.0 Jack Deloplaine (12-30-78 vs. Denver)
- 20.0 Glen Edwards (12-22-73 at Oakland)
- 19.5 Will Blackwell (1-3-98 vs. New England)
- 19.3 Antwaan Randle El (1-5-03 vs. Cleveland)
- 17.7 Andre Hastings (1-14-96 vs. Indianapolis)
- 17.0 Mike Collier (12-27-75 vs. Baltimore)
- 16.3 Troy Edwards (1-20-02 vs. Baltimore)
- 16.0 Antwaan Randle El (2-5-06 vs. Seattle)

LONGEST PUNT RETURNS

- 67t Santonio Holmes (1-11-09 vs. San Diego)
- 66t Antwaan Randle El (1-5-03 vs. Cleveland)
- 58 Will Blackwell (1-3-98 vs. New England)
- 35 Troy Edwards (1-20-02 vs. Baltimore)
- 33 Andre Hastings (1-14-96 vs. Indianapolis)
- 31 Jahine Arnold (12-29-96 vs. Indianapolis)
- 30 Theo Bell (1-7-79 vs. Houston)

MOST KICKOFF RETURNS

- CAREER 17
 - Ernie Mills (1991-96)

- 16 Larry Anderson (1978-81)
- 11 Preston Pearson (1970-74)
 - Antonio Brown (2010-Pres.)
- 10 Rod Woodson (1987-94)
- 8 Steve Davis (1972-74)
- 7 Troy Edwards (1999-01) Will Blackwell (1997-01)

GAME

- 5 Larry Anderson (1-20-80 vs. Los Angeles Rams) Rich Erenberg (1-6-85 at Miami) Ernie Mills (1-5-97 at New England) Troy Edwards (1-27-02 vs. New England) Najeh Davenport (1-5-08 vs. Jacksonville)
- Preston Pearson (12-22-73 at Oakland) Larry Anderson (1-6-80 vs. Houston) Larry Anderson (1-9-83 vs. San Diego) Henry Odom (1-1-84 at Los Angeles Raiders) Rod Woodson (12-31-89 at Houston) Charles Johnson (1-15-95 vs. San Diego) Ernie Mills (1-14-96 vs. Indianapolis, *1-28-96 vs. Dallas*) Will Blackwell (1-3-98 vs. New England) Hank Poteat (1-5-03 vs. Cleveland) Antonio Brown (1-15-11 vs. Baltimore) Antonio Brown (2-6-11 vs. Green Bay)

MOST KICKOFF RETURN YARDS

CAREER

- 387 Larry Anderson (1978-81)
- 265 Preston Pearson (1971-74)
- 354 Ernie Mills (1991-996)
- 241 Antonio Brown (2010-Pres.)

GAME

- 162 Larry Anderson (1-20-80 vs. Los Angeles Rams)
- 106 Rich Erenberg (1-6-85 at Miami)
- 99 Ernie Mills (1-5-97 at New England)
- 96 Ernie Mills (1-14-96 vs. Indianapolis)
- 88 Antonio Brown (2-6-11 vs. Green Bay)
- 86 Troy Edwards (1-27-02 vs. New England) Lee Mays (1-11-03 at Tennessee)
- 85 Antonio Brown (1-15-11 vs. Baltimore)

MOST TOUCHDOWNS / KICKOFF RETURNS

CAREER

0

GAMES

0

HIGHEST AVERAGE PER KICKOFF RETURN

CAREER

- 40.5 Theo Bell (1976, 1978-80)
- 25.6 Steve Davis (1972-74)
- 24.2 Larry Anderson (1978-81)
- 24.1 Preston Pearson (1970-74)

GAME

- 32.4 Larry Anderson (1-20-80 vs. Los Angeles Rams)
- 31.5 Preston Pearson (12-31-72 vs. Miami)
- 30.0 Steve Davis (12-22-74 vs. Buffalo)

¹ Antwaan Randle El (1-5-03 vs. Cleveland) Santonio Holmes (1-11-09 vs. San Diego)

LONGEST KICKOFF RETURNS

- Theo Bell (12-19-76 at Baltimore) 60
- 45 Larry Anderson (1-20-80 vs. Los Angeles Rams)
- 42 Rod Woodson (1-8-94 at K.C.)
 - Mel Blount (12-22-74 vs. Buffalo)

INTERCEPTIONS

MOST INTERCEPTIONS

- CAREER 5
 - Mel Blount (1970-83) Jack Ham (1971-82) Glen Edwards (1971-77) Mike Wagner (1971-80)

GAME

Jack Ham (12-29-74 at Oakland) 2 Mike Wagner (1-4-76 vs. Oakland) Brent Alexander (1-20-02 vs. Baltimore)

MOST YARDS / INTERCEPTION RETURNS

CAREER

100t James Harrison (2002-Pres.) 91 Mike Wagner (1971-80) 89 Glen Edwards (1971-77) 59 Mel Blount (1970-83) 58 Troy Polamalu (2003-Pres.) 56 Ike Taylor (2003-Pres.) 46 Chad Scott (1997-02)

GAME

- 100t James Harrison (2-1-09 vs. Arizona)
- 40 Troy Polamalu (1-18-09 vs. Baltimore)
- 35 Mike Wagner (1-4-76 vs. Oakland)
- Glen Edwards (1-18-76 vs. Dallas)
- 32 Brent Alexander (1-20-02 vs. Baltimore)
- 31 Ike Taylor (1-5-08 vs. Jacksonville)
- 28 Eric Williams (12-30-84 at Denver)
- 27 Chad Scott (1-3-98 vs. New England) 26
- Thomas Everett (1-7-90 at Denver) 22
- James Farrior (1-8-06 at Cincinnati) 21 Tim McKyer (1-7-95 vs. Cleveland)
- Levon Kirkland (1-3-98 vs. New England)

MOST TOUCHDOWNS / INTERCEPTION RETURNS

CAREER

1 James Harrison (2-1-09 vs. Arizona) Troy Polamalu (1-18-09 vs. Baltimore)

GAME

James Harrison (2-1-09 vs. Arizona) 1 Troy Polamalu (1-18-09 vs. Baltimore)

LONGEST INTERCEPTION RETURNS

- 100t James Harrison (2-1-09 vs. Arizona)
- 40t Troy Polamalu (1-18-09 vs. Baltimore)
- 37 J.T. Thomas (12-29-74 at Oakland)
- 35 Glen Edwards (1-18-76 vs. Dallas)
- 32 Brent Alexander (1-20-02 vs. Baltimore)
- 31 Ike Taylor (1-5-08 vs. Jacksonville)
- 28 Glen Edwards (12-31-72 vs. Miami)
- 28 Eric Williams (12-30-84 at Denver)

- 27 Chad Scott (1-3-98 vs. New England)
- 26 Thomas Everett (1-7-90 at Denver) Mike Wagner (1-12-75 vs. Minnesota) Glen Edwards (12-19-76 at Baltimore)

TEAM RECORDS

SCORING

MOST POINTS SCORED

- 42 vs. Indianapolis (12-29-96)
- 40 vs. Buffalo (1-6-96), at Baltimore (12-19-76)
- 36 vs. Cleveland (1-5-03)
- 35 vs. Dallas (1-21-79)
 - vs. San Diego (1-11-09)

MOST POINTS SCORED BY OPPONENT

- 45 at Miami (1-6-85)
- 41 vs. New England (1-23-05)
- 38 at Los Angeles Raiders (1-1-84)
- 34 2 times, last time at Tennessee (1-11-03)

FEWEST POINTS SCORED

- 3 vs. Buffalo (1-9-93)
 - at New England (1-5-97)
 - 7 at Oakland (12-26-76)
 - vs. New England (1-3-98)
- 10 at Los Angeles Raiders (1-1-84) 13
 - vs. Oakland (12-23-72)
 - vs. San Diego (1-15-95)

FEWEST POINTS SCORED BY OPPONENT

- 5 vs. Houston (1-7-79)
- 6 2 times, last time vs. New England (1-3-98)
- 7 vs. Oakland (12-23-72)
- 9 vs. Cleveland (1-7-95) 10
 - vs. Denver (12-30-78)
 - vs. Baltimore (12-27-75)
 - vs. Oakland (1-4-76)
 - vs. Baltimore (1-20-02)
 - vs. Seattle (2-5-06)

MOST POINTS SCORED BY BOTH TEAMS

- 73 at Miami (1-6-85, Mia. 45, Pitt. 28)
- 69 vs. Cleveland (1-5-03, Pitt. 36, Cle. 33)
- 68 vs. New England (1-23-05, N.E. 41, Pitt. 27)
- vs. Dallas (1-21-79, Pitt. 35, Dal. 31) 66
- 65 at Tennessee (1-11-03, Tenn. 34, Pitt. 31) 61
 - vs. Buffalo (1-6-96, Pitt. 40, Buf. 21)

FEWEST POINTS SCORED BY BOTH TEAMS

- vs. New England (1-3-98, Pitt. 7, NE 6)
- 20 at Oakland (12-23-72, Pitt. 13, Oak. 7)
- 22 vs. Minnesota (1-12-75, Pitt. 16, Minn. 6)
- 26 vs. Oakland (1-4-76, Pitt. 16, Oak. 10)
- 27 vs. Buffalo (1-9-93, Buff. 24, Pitt. 3)
- 30 vs. San Diego (1-15-95, S.D. 17, Pitt. 13)

13

MOST TOUCHDOWNS SCORED

- 5 times, last time vs. San Diego (1-11-09) 5
- 4 11 times, last time vs. Baltimore (1-15-11)
- 3 15 times, last time vs. Green Bay (2-6-11)

MOST TOUCHDOWNS SCORED BY OPPONENT

- at Miami (1-6-85) 6
- 5 2 times, last time vs. New England (1-23-05)
- 4 7 times, last time vs. Green Bay (2-6-11)
- 3 13 times, last time vs. Baltimore (1-15-11)

MOST TOUCHDOWNS RUSHING

- 5 vs. Indianapolis (12-29-96)
- 3 6 times, last time vs. Baltimore (1-15-11)

MOST TOUCHDOWNS RUSHING BY OPPONENT

- 4 2 times, last time vs. Cleveland (1-5-03)
- 3 at New England (1-5-97)

MOST TOUCHDOWNS PASSING

- vs. Dallas (1-21-79) 4
- 3 5 times, last time at Cincinnati (1-8-06)
- 2 15 times, last time vs. Green Bay (2-6-11)

MOST TOUCHDOWNS PASSING BY OPPONENT

- 4 at Miami (1-6-85)
- 3 5 times, last time vs. Green Bay (2-6-11)

MOST DEFENSIVE TOUCHDOWNS

1 6 times, last time vs. N.Y. Jets (1-23-11)

MOST DEFENSIVE TOUCHDOWNS BY OPPONENT

1 11 times, last time vs. Green Bay (2-6-11)

MOST PATs/ATTEMPTS

- 5/5 vs. Dallas (1-21-79) vs. Indianapolis (12-29-96) vs. San Diego (1-11-09)
- 4/4 10 times, last time vs. Baltimore (1-15-11)

MOST PATS/ATTEMPTS BY OPPONENT

- 6/6 at Miami (1-6-85)
- 5/5 2 times, last time vs. New England (1-23-05)
- 4/4 8 times, last time vs. Green Bay (2-6-11)

MOST FIELD GOALS

- 4 3 times, last time at Denver (1-7-90)
- 3 2 times, last time vs. Baltimore (1-18-09)
- 2 16 times, last time vs. Arizona (2-1-09)

MOST FIELD GOALS BY OPPONENT

- 4 at Oakland (12-22-73)
- 3 2 times, last time vs. Indianapolis (1-14-96)
- 2 9 times, last time vs. New England (1-23-05)

MOST FIELD GOAL ATTEMPTS

4 4 times, last time at Tennessee (1-11-03)

FIRST DOWNS

MOST FIRST DOWNS

- vs. Cleveland (1-5-03) 30 29
 - at Baltimore (12-19-76) vs. Buffalo (12-22-74)
 - vs. Miami (12-30-79)
- 27 26 vs. San Diego (1-9-83)
- at Denver (12-30-84) 25
 - vs. Dallas (1-28-96)

MOST FIRST DOWNS BY OPPONENT

- 29 2 times, last time at Tennessee (1-11-03)
- 28 2 times, last time at Kansas City (OT) (1-8-94)
- 2 times, last time at L.A. Raiders (1-1-84) 24
- 23 2 times, last time vs. Arizona (2-1-09)
- 22 at Houston (OT) (12-31-89)
- 21 vs. Cleveland (1-5-03)
- 20 2 times, last vs. Seattle (2-5-06)

MOST FIRST DOWNS BY BOTH TEAMS

- 55 vs. San Diego (1-9-83, S.D. 29, Pitt. 26)
- vs. Cleveland (1-5-03, Pitt. 30, Clev. 21) 51
- 50 2 times, last time at Tennessee (1-11-03, Pitt. 21, Ten. 29)
- at Kansas City (OT) (1-8-94, K.C. 28, Pitt. 21) 49
- vs. Denver (1-11-98, Den. 23, Pitt. 23) 46
- 45 at Baltimore (12-19-76, Pitt. 26, Balt. 19)
- 44 vs. Buffalo (12-22-74, Pitt. 29, Buff. 16)
- 43 2 times, last time vs. Arizona (2-1-09, Ari. 23, Pitt. 20)

FEWEST FIRST DOWNS

- vs. Baltimore (1-18-09) 11
- 12 at New England (1-5-97)
- 13 4 times, last time at Oakland (12-26-76)
- 14 vs. Seattle (2-5-06)
- 15 at Oakland (12-22-73)

FEWEST FIRST DOWNS BY OPPONENT

- 7 vs. Baltimore (1-20-02)
- 8 vs. Indianapolis (12-29-96)
- 9 vs. Minnesota (1-12-75)
- 10 3 times, last time vs. Cleveland (1-7-95)
- 11 vs. Houston (1-6-80)
- 12 vs. Baltimore (1-15-11)

MOST FIRST DOWNS RUSHING

- 18 vs. Buffalo (12-22-74)
- 16 vs. Indianapolis (12-29-96)
- 14 vs. Miami (12-30-79), vs. Cleveland (1-7-95)
- 13 vs. Baltimore (12-27-75)

MOST FIRST DOWNS RUSHING BY OPPONENT

- 14 at Oakland (12-22-73)
- 13 at Los Angeles Raiders (1-1-84)
- 11 vs. Miami (12-31-72)

Bold – Current Players

10 2 times, last time at Tennessee (1-11-03)

FEWEST FIRST DOWNS RUSHING

- vs. Baltimore (1-18-09) 1
- 2 vs. Dallas (1-21-79)
- 3 2 times, last time vs. Cleveland (1-5-03)
- 4 4 times, last time vs. Arizona (2-1-09)

FEWEST FIRST DOWNS RUSHING BY OPPONENT

- 3 times, last time vs. Baltimore (1-20-02) 0
- 1 2 times, last time vs. San Diego (1-11-09)
- 2 7 times, last time vs. N.Y. Jets (1-23-11)
- 3 3 times, last time vs. Cleveland (1-7-95)

MOST FIRST DOWNS PASSING

- 24 vs. Cleveland (1-5-03)
- 19 vs. San Diego (1-9-83)
- 17 2 times, last time vs. Jacksonville (1-5-08)
- 5 times, last time vs. Dallas (1-28-96) 15

MOST FIRST DOWNS PASSING BY OPPONENT

- 20 vs. Arizona (2-1-09)
- 19 2 times, last time at Kansas City (OT) (1-8-94)
- 18 4 times, last at Tennessee (1-11-03)
- 15 2 times, last time vs. Seattle (2-5-06)

FEWEST FIRST DOWNS PASSING

- vs. Baltimore (12-27-75) 3
- 4 vs. Minnesota (1-12-75)
- 6 3 times, last time vs. Dallas (1-18-76)

FEWEST FIRST DOWNS PASSING BY OPPONENT

- 3 vs. Houston (1-7-79)
- 4 3 times, last time vs. Baltimore (12-27-75)
- 5 2 times, last time vs. Jacksonville (1-5-08)

MOST FIRST DOWNS BY PENALTY

- 5 2 times, last time at Tennessee (1-11-03)
- 4 3 times, last time vs. N.Y. Jets (1-23-11)
- 3 5 times, last time vs. Baltimore (1-15-11)

MOST FIRST DOWNS BY PENALTY BY OPPONENT

- 2 times, last time vs. San Diego (1-9-83) 4
- 3 3 times, last time vs. N.Y. Jets (1-23-11)
- 2 18 times, last time vs. Baltimore (1-15-11)

NET YARDS

MOST NET YARDS GAINED

- 526 at Baltimore (12-19-76) 455 at Miami (1-6-85) 438 vs. Buffalo (12-22-74) 432 vs. Cleveland (1-5-03)
- 425 vs. Denver (12-30-78)

MOST NET YARDS GAINED BY OPPONENT

569 at Miami (1-6-85)

- 479 vs. San Diego (1-9-83)
- 447 vs. Cleveland (1-5-03)
- 430 at Tennessee (1-11-03)
- 413 at Los Angeles Raiders (1-1-84)

FEWEST NET YARDS GAINED

- at New England (1-5-97) 213
- 223 at Oakland (12-22-73)
- 237 at Oakland (12-26-76)
- 240 vs. Buffalo (1-9-93)
- 250 vs. Miami (12-31-72)
- 263 vs. Baltimore (1-15-11)

FEWEST NET YARDS GAINED BY OPPONENT

- 123 vs. Minnesota (1-12-75)
- 126 vs. Baltimore (1-15-11)
- 142 vs. Houston (1-7-79)
- vs. Indianapolis (12-29-96) 146
- vs. Baltimore (1-20-02) 150

TOTAL PLAYS

MOST TOTAL PLAYS

- vs. Dallas (1-28-96) 84
- 80 2 times, last time vs. San Diego (1-15-95)
- 78 vs. Buffalo (1-6-96)
- at Denver (12-24-77) 76
- 74 3 times, last vs. Jacksonville (1-5-08)
- 73 3 times, last vs. Baltimore (1-20-02)

MOST TOTAL PLAYS BY OPPONENT

- 82 at Tennessee (1-11-03)
- 81 at Kansas City (OT) (1-8-94)
- 77 vs. Seattle (2-5-06)
- 76 vs. Oakland (1-4-76)
- 73 3 times, last time vs. Baltimore (1-18-09)
- 71 at Miami (1-6-85), vs. San Diego (1-9-83)

FEWEST TOTAL PLAYS

- 2 times, last time vs. Seattle (2-5-06) 56
- 58 3 times, last time vs. Arizona (2-1-09)
- 59 2 times, last time vs. Baltimore (12-27-75)

FEWEST TOTAL PLAYS BY OPPONENT

- 3 times, last time vs. San Diego (1-15-95) 47
- 50 2 times, last time vs. Dallas (1-28-96)
- 51 2 times, last time vs. San Diego (1-11-09)
- 52 3 times, last time vs. Indianapolis (12-29-96)
 - at Baltimore (12-19-76)
 - vs. Baltimore (1-15-11)
- 54 2 times, last time vs. Jacksonville (1-5-08)

RUSHING

MOST YARDS GAINED RUSHING

249	vs. Minnesota (1-12-75)
238	vs. Cleveland (1-7-95)

vs. Cleveland (1-7-95)

Bold – Current Players

53

18

- 231 vs. Indianapolis (12-29-96)
- 225 at Baltimore (12-19-76)
- 224 at Oakland (12-29-74)

MOST YARDS GAINED RUSHING BY OPPONENT

- 232 at Oakland (12-22-73)
- 195 vs. Denver (1-11-98)
- 194 at New England (1-5-97)
- 193 vs. Miami (12-31-72)
- 188 at Los Angeles Raiders (1-1-84)

FEWEST YARDS GAINED RUSHING

- 43 vs. Jacksonville (1-5-08)
- 52 vs. Baltimore (1-18-09)
- 58 2 times, last time vs. Arizona (2-1-09)
- 65 at Oakland (12-22-73)
- 66 3 times, last time vs. Indianapolis (1-14-96)
- 67 at Tennessee (1-11-03)
- 71 vs. Baltimore (1-15-11)

FEWEST YARDS GAINED RUSHING BY OPPONENT

- 15 vs. San Diego (1-11-09)
- 17 vs. Minnesota (1-12-75)
- 22 vs. Baltimore (1-20-02)
- 24 vs. Houston (1-6-80)
- 25 vs. Miami (12-30-79)
- 29 at Oakland (12-29-74)
- 33 vs. Arizona (2-1-09)
- 35 vs. Baltimore (1-15-11)

MOST RUSHING ATTEMPTS

- 57 vs. Minnesota (1-12-75)
- 51 vs. Cleveland (1-7-95)
- 51 2 times, last time vs. Indianapolis (12-29-96)
- 50 at Oakland (12-29-74)
- 49 vs. Baltimore (1-20-02)
- 47 vs. Houston (1-7-79)

MOST RUSHING ATTEMPTS BY OPPONENT

- 55 at Oakland (12-22-73)
- 51 at Oakland (12-26-76)
- 49 vs. Miami (12-31-72)
- 41 vs. Baltimore (12-27-75)

FEWEST RUSHING ATTEMPTS

- 17 vs. Cleveland (1-7-95)
- 20 3 times, last time at Tennessee (1-11-03)
- 21 at Oakland (12-26-76)
- 22 vs. New England (1-27-02)
- 23 vs. San Diego (1-9-83)
- 23 vs. Green Bay (2-6-11)

FEWEST RUSHING ATTEMPTS BY OPPONENT

- 11 vs. Baltimore (1-20-02)
- 12 2 times, last time vs. Arizona (2-1-09)
- 14 at Indianapolis (1-15-06)
- 15 vs. Green Bay (2-6-11)

- vs. Baltimore (1-15-11)
- 19 vs. New England (1-3-98)

PASSING

MOST YARDS GAINED PASSING

- 367 vs. Cleveland (1-5-03)
- 349 vs. San Diego (1-15-95)
- 325 vs. San Diego (1-9-83)
- 312 at Miami (1-6-85)
- 309 vs. Los Angeles Rams (1-20-80)
- 301 at Baltimore (12-19-76)
- 297 vs. Jacksonville (1-5-08)
- 291 vs. Dallas (1-21-79)

MOST YARDS GAINED PASSING BY OPPONENT

- 435 at Miami (1-6-85)
- 429 vs. Cleveland (1-5-03)
- 374 vs. Arizona (2-1-09)
- 338 at Tennessee (1-11-03)
- 333 vs. San Diego (1-9-83)
- 315 at Houston (OT) (12-31-89)

FEWEST YARDS GAINED PASSING

- 76 vs. Baltimore (12-27-75)
- 81 at Oakland (12-29-74)
- 84 vs. Minnesota (1-12-75)
- 111 vs. Buffalo (1-9-93)
- 112 at Houston (OT) (12-31-89)
- 121 vs. N.Y. Jets (1-23-11)

FEWEST YARDS GAINED PASSING BY OPPONENT

- 63 at Oakland (12-26-76)
- 70 vs. Houston (1-7-79)
- 72 vs. Baltimore (12-27-75)
- 78 vs. Oakland (12-23 72)
- 91 vs. Baltimore (1-15-11)

MOST PASS ATTEMPTS

- 54 vs. San Diego (1-15-95)
- 49 vs. Dallas (1-28-96)
- 48 vs. Cleveland (1-5-03)
- 42 3 times, last time vs. Jacksonville (1-5-08)
- 41 2 times, last time at Tennessee (1-11-03)
- 40 vs. Green Bay (2-6-11)
- 39 2 times, last time at New England (1-5-97)

MOST PASS ATTEMPTS BY OPPONENT

- 49 vs. Seattle (2-5-06)
- 48 at Houston (OT) (12-31-89)
- 44 3 times, last time at Tennessee (1-11-03)
- 43 2 times, last time vs. Arizona (2-1-09)
- 42 vs. Oakland (1-4-76)

FEWEST PASS ATTEMPTS

Bold – Current Players

13 vs. Baltimore (12-27-75)

- 14 vs. Minnesota (1-12-75)
- 17 at Oakland (12-29-74)
- 19 3 times, last time vs. N.Y. Jets (1-23-11)

FEWEST PASS ATTEMPTS BY OPPONENT

- 16 2 times, last time vs. Miami (12-31-72)
- 17 at Oakland (12-22-73)
- 20 at Denver (1-7-90)
- 21 vs. Jacksonville (1-5-08)
- 22 3 times, last time vs. San Diego (1-15-95)

MOST PASS COMPLETIONS

- 32 vs. San Diego (1-15-95)
- 30 vs. Cleveland (1-5-03)
- 29 vs. Jacksonville (1-5-08)
- 28 2 times, last time vs. Dallas (1-28-96)
- 25 vs. Indianapolis (1-14-96)
- 25 vs. Green Bay (2-6-11)

MOST PASS COMPLETIONS BY OPPONENT

- 31 vs. Arizona (2-1-09)
- 29 2 times, last time at Houston (OT) (12-31-89)
- 27 at Tennessee (OT) (1-11-03)
- 26 2 times, last time vs. Seattle (2-5-06)
- 25 at Cincinnati (1-8-06)

FEWEST PASS COMPLETIONS

- 8 2 times, last time at Oakland (12-29-74)
- 9 2 times, last time vs. Minnesota (1-12-75)
- 10 3 times, last time vs. N.Y. Jets (1-23-11)

FEWEST PASS COMPLETIONS BY OPPONENT

- 8 vs. Baltimore (12-27-75)
- 9 vs. Jacksonville (1-5-08)
- 10 2 times, last time vs. Miami (12-31-72)
- 11 5 times, last time vs. San Diego (1-15-95)

MOST PASSES ATTEMPTED BY BOTH TEAMS

- 91 vs. Cleveland (1-5-03, Pitt. 48, Clev. 43)
- 86 at Kansas City (OT) (1-8-94, K.C. 44, Pitt. 42)
- 85 at Tennessee (1-11-03, Tenn. 44, Pitt. 41)
- 81 3 times, last time vs. New England (1-27-02, Pitt. 42, N.E. 39)
- 76 vs. San Diego (1-15-95, Pitt. 54, S.D. 22)

MOST PASSES HAD INTERCEPTED

- 2 12 times, last time vs. Green Bay (2-6-11)
- 1 13 times, last time vs. Arizona (2-1-09)
- 0 15 times, last time San Diego (1-11-09)

MOST PASSES HAD INTERCEPTED FROM OPPONENT

- 5 vs. Houston (1-7-79)
- 3 6 times, last time vs. Baltimore (1-18-09)
- 2 12 times, last time vs. Jacksonville (1-5-08)
- 1 14 times, last time vs. Baltimore (1-15-11)
- 0 15 times, last time at Indianapolis (1-15-06)

6

6

- 7 vs. Buffalo (1-9-93)
 - vs. Jacksonville (1-5-08)
 - vs. Baltimore (1-15-11)
- 5 at Los Angeles Raiders (1-1-84)
- 4 3 times, last time vs. Baltimore (1-18-09)

MOST QB SACKS ON OPPONENT

- 7 vs. Dallas (1-18-76)
 - vs. Denver (12-30-78)
- 5 5 times, last time vs. Baltimore (1-15-11)
- 4 10 times, last time vs. San Diego (1-11-09)
- 3 8 times, last time vs. Green Bay (2-6-11)

PUNTING

MOST PUNTS

- 9 at New England (1-5-97), vs. New England (1-3-98)
- 8 at Los Angeles Raiders (1-1-84)
- 7 4 times, last time vs. Baltimore (1-18-09)

MOST PUNTS BY OPPONENT

- 9 vs. Baltimore (12-27-75)
- 8 3 times, last time vs. Baltimore (1-20-02)
- 7 7 times, last time vs. Baltimore (1-18-09)

FEWEST PUNTS

- 1 3 times, last time vs. N.Y. Jets (1-23-11)
- 2 6 times, last time vs. Indianapolis (12-29-96)
- 3 9 times, last time vs. Green Bay (2-6-11)

FEWEST PUNTS BY OPPONENT

- 1 vs. San Diego (1-9-83)
- 2 3 times, last time at Denver (1-22-06)
- 3 at Cincinnati (1-8-06)

HIGHEST PUNTING AVERAGE

- 53.0 vs. Houston (1-7-79)
- 51.3 vs. Miami (12-31-72)
- 51.0 vs. Houston (1-6-80)
- 51.0 vs. Green Bay (2-6-11)
- 48.7 vs. Seattle (2-5-06)
- 48.5 vs. Baltimore (1-15-11)

HIGHEST PUNTING AVERAGE BY OPPONENT

- 53.8 vs. Baltimore (1-15-11)
- 50.2 vs. Seattle (2-5-06)
- 50.0 vs. Indianapolis (1-14-96)
- vs. Jacksonville (1-5-08)
- 48.0 vs. Oakland (1-9-83)
- 47.2 vs. San Diego (1-11-09)
- 45.3 at Indianapolis (1-15-06)

PENALTIES

MOST PENALTIES

12 at Baltimore (12-19-76)

- 11 vs. Denver (12-30-78)
- 10 at Denver (12-24-77)

MOST PENALTIES BY OPPONENT

- 12 vs. New England (1-27-02)
- 11 vs. Arizona (2-1-09)
- 9 5 times, last time at Indianapolis (1-15-06)
- 8 4 times, last time vs. San Diego (1-11-09)

MOST YARDS PENALIZED

- 111 vs. San Diego (1-15-95)
- 107 vs. Minnesota (1-12-75)
- 93 vs. Baltimore (1-15-11)
- 88 2 times, last time at Baltimore (12-19-76)
- 86 vs. Cleveland (1-5-03)

MOST YARDS PENALIZED BY OPPONENT

- 106 vs. Arizona (2-1-09)
- 104 2 times, last time vs. San Diego (1-11-09)
- 92 at Tennessee (1-11-03)
- 90 at Cincinnati (1-8-06)
- 89 vs. Dallas (1-21-79)

FUMBLES

MOST FUMBLES

- 6 vs. Houston (1-7-79)
- 5 vs. Oakland (1-4-76)
- 4 4 times, last time vs. Buffalo (1-9-93)

MOST FUMBLES BY OPPONENT

- 6 vs. Houston (1-7-79)
- 4 3 times, last time vs. Houston (1-6-80)
- 3 8 times, last time vs. Baltimore (1-18-09)

MOST FUMBLES LOST

- 5 vs. Oakland (1-4-76)
- 3 3 times, last time vs. Miami (12-30-79)
- 2 6 times, last time vs. Baltimore (1-15-11)

MOST FUMBLES LOST BY OPPONENT

- 4 vs. Houston (1-7-79)
- 3 3 times, last time vs. Oakland (1-4-76)
- 2 11 times, last time vs. Baltimore (1-15-11)

1947 NFL Divisional Game Philadelphia 21, Pittsburgh 0 December 21, 1947

PHILADELPHIA — The Eagles of coach Earle (Greasy) Neale were on the rise, destined to play the next three NFL title games, whereas Jock Sutherland's Steelers-the last of the Single-Wing offenses to make the playoffs-would have only one winning season in the next decade and that is how each played.

The Eagles capitalized early on a Pittsburgh error. Pete Pihos blocked a punt by Bob Cifers, and the Eagles gained possession at the Steelers' 14. Two plays later, Tommy Thompson threw a 15yard touchdown pass to Steve Van Buren. The next period, Thompson went to the air again and found Jack Ferrante for 28 vards and a score that made it 14-0.

In the third quarter, the punting game again got the Steelers into trouble. Cifers outkicked his coverage and Bosh Pritchard wound his way through the Pittsburgh defense, going 79 yards for the final score.

Going into the game the Steelers were torn by controversy. The players demanded an extra paycheck for the playoff. Although they got their money, they outraged their coach Jock Sutherland, who proceeded to hold his pre-game practices outdoors in the snow and ice.

GAME SUMMARY

STEELERS Eagles		0 7	0 7	0 7	0 0	0 21
TEAM	Q	PLAY				SCORE
PHI	1	Van Buren 15 pass from 1	Thompson (Pa	atton kick)		0-7
PHI	2	Ferrante 28 pass from Th	ompson (Patt	on kick)		0-14
PHI	3	Pritchard 79 punt return (I	Patton kick)			0-21

1962 Playoff Bowl Detroit 17, Pittsburgh 10 January 6, 1963

MIAMI — The Steelers and Lions met in the third game of what was known as the Playoff Bowl. From 1960-66, the Playoff Bowl was played in Miami, Fla., consisting of the runners-up in each division. Detroit won its third consecutive Playoff Bowl, a 17-10 victory over the Steelers.

In what was a very physical game, the Steelers lost three key starters throughout the game. Halfback Willie Daniel sustained a concussion and a broken jaw, eventual Hall-of-Fame fullback John Henry Johnson left the game with a concussion, and tackle Dan James fractured his leg.

The Lions had the only scoring opportunity of the first quarter, however, a Wayne Walker 27-yard field goal attempt was wide left. He had a second chance in the second guarter and connected to give the Lions a 3-0 lead. The Steelers answered with a five-yard touchdown run by Dick Hoak, giving them a 7-3 lead. Detroit scored on their following drive thanks to a 20-yard pass from Milt Plum to Ken Webb, to give the Lions a 10-7 lead at halftime.

The Steelers tied the game halfway through the third quarter when Lou Michaels kicked a 40-yard field goal.

Detroit clinched the game with an 80-yard, four-play drive. Plum hit Dan Lewis for a gain of 73 yards. Then Ken Webb clinched the victory for the Lions with a three-yard touchdown run.

Bobby Layne replaced Ed Brown at quarterback with 7:46 remaining in the game and almost completed a Steelers' comeback. However, his effort fell short. Layne did complete 4-of-8 passes for 69 yards and one interception.

GAME SUMMARY

STEELERS Lions			0 0	7 10	3 7	0 0	10 17
TEAM	Q	PLAY					SCORE
DET	2	Walker 27 FG					0-3
PIT	2	Hoak 5 run (Mic	haels kic	:k)			7-3
DET	2	Webb 20 pass f	rom Plum	n (Walker kick)			7-10
PIT	3	Michaels 40 FC	3				10-10
DET	3	Webb 2 run (Wa	alker kick)			10-17

1972 AFC Divisional Playoff Pittsburgh 13, Oakland 7 December 23, 1972 (50, 350)

PITTSBURGH — Two unusual plays, one perhaps the oddest and certainly the most controversial-in the long history of professional football, provided most of the offense in the final two minutes of what had been a tension-filled defensive struggle.

Field goals of 18 and 20 yards by Roy Gerela had given Pittsburgh a 6-0 lead. QB Ken Stabler erased it as he scrambled 30 yards on a broken play to put Oakland in front with one minute and 13 seconds remaining.

Down to their last play, the Steelers were 60 yards from the Oakland goal when rookie Franco Harris made an incredible shoetop catch off a ricocheted pass and ran 42 yards for the TD.

The dispute on the game-winning play centered on whether the flight of the ball was altered by the contact of Oakland's Jack Tatum or the Steelers' John "Frenchy" Fugua.

GAME SUMMARY

Oakland STEELERS		0 0	0 0	0 3	7 10	7 13
TEAM	Q	PLAY			DRIVE	SCORE
PIT	3	Gerela 18 FG			12-78, 5:08	3-0
PIT	4	Gerela 29 FG			5-13, 2:15	6-0
OAK	4	Stabler 30 run (Blanda	kick)		12-80, 2:29	6-7
PIT	4	Harris 60 pass from Bra	adshaw (Gere	la kick)	6-80, 1:13	13-7

TEAM STATISTICS Raiders Steelers First Downs 13 (9-4-0) 13 (7-6-0) Third Downs 5-16 (31%) 6-18 (33%) Total Net Yards 216 252 Plays-Avg. 65-3.5 64-4.0 Rushing Yards 138 108 Att.-Avg. 31 - 4.536-3.0 Passing Yards 78 144 Sacked by Opp. 4-24 3-31 Pass.-Att.-Comp. 30-12-2 25-11-1 Punts-Avg. 7-45.1 7-48.2 Penalties 2-15 1-5 Fumbles-Lost 0-0 3-2

INDIVIDUAL STATISTICS

RUSHING: Pit. - Harris 18-64; Fugua 16-25: Bradshaw 2-19. Oak. - Hubbard 14-44; Smith 14-57; Davis 2-7; Stabler 1-30, 1 TD.

PASSING: Pit. - Bradshaw 25-11-1, 175 1 TD. Oak. - Lamonica 18-6-2, 45; Stabler 12-6-0, 57.

RECEIVING: Pit. - Shanklin 3-55; Harris 5-96, 1 TD; McMakin 1-9; Young 1-4; Fuqua 1-11. Oak. - Hubbard 1-2; Biletnikoff 3-28; Smith 2-8; Chester 3-40; Otto 1-5; Banaszak 1-12; Siani 1-7.

1972 AFC Championship Miami 21, Pittsburgh 17 December 31, 1972 (50,350)

PITTSBURGH — The Steelers stumbled on the last step to a Super Bowl berth when QB Bob Griese rallied the unbeaten Miami Dolphins.

Actually, the outcome may have been determined on a trick play. With the Steelers leading 7-0 by virtue of a TD the first time they had the ball, Larry Seiple ran 37 yards on a fake punt deep into Pittsburgh territory.

The play took away the Steelers' early momentum and led to the Dolphins tying score. After a field goal early in the third quarter gave Pittsburgh its last lead, Griese took over from Earl Morrall and drove his team 80 yards for the go-ahead TD.

A blocked field goal attempt paved the way for Miami's third TD. Terry Bradshaw made it necessary as he returned to the game after suffering a first quarter head injury. He completed four straight passes for 71 yards to pull his team within four points, but two interceptions ended Pittsburgh's Cinderella season.

GAME SUMMARY

Dolph STEEL			0 7	7 0	7 3	7 7	21 17
TEAM	Q	PLAY				DRIVE	SCORE
PIT	1	Mullins recovered Brac	lshaw fum	ble in end zone	e (Gerela kick)	11-48, 6:44	7-0
MIA	2	Csonka 9 pass from N	Aorrall (Ye	epremian kick))	6-54, 3:03	7-7
PIT	3	Gerela 14 FG				9-73, 4:00	10-7
MIA	3	Kiick 2 run (Yepremia	n kick)			12-80, 6:29	10-14
MIA	4	Kiick 3 run (Yepremia	n kick)			11-49, 5:22	10-21
PIT	4	Young 12 pass from E	Bradshaw	(Gerela kick)		4-71, 2:04	17-21

TEAM STATISTICS

INDIVIDUAL STATISTICS

Dolphins Steelers First Downs 19 (11-6-2) 13 (6-6-1) Third Downs 9-20 (45%) 5-12 (42%) Total Net Yards 314 250 Plays-Avg. 65-48 46-5.4 Rushing Yards 193 128 Att.-Avg. 49-3.9 26-4.9 Passing Yards 121 122 20-10-2 Pass.-Att.-Comp. 16-10-1 Punts-Avg. 4-35.5 4-51.3 Penalties-Yds. 2-19 4-30 Fumbles-Lost 0-0 2-0 RUSHING: Mia. - Morris 16-76; Csonka 24-68; Seiple 1-37; Kiick 8-12, 2 TD. Pit. - Harris 16-76; Fuqua 8-47; Bradshaw 2-5.

PASSING: Mia. - Morrall 11-7-1, 51, 1 TD; Griese 5-3-0, 70. **Pit**. - Bradshaw 10-5-2, 80, 1 TD; Hanratty 10-5-0, 57.

 2
 RECEIVING: Mia. - Fleming 5-50; Warfield 2-63; Csonka 1-9, 1 TD; Mandich 1-5; Morris 1-(-6). Pit. - Young 4-54, 1 TD; Shanklin 2-49; Harris 0

 2-3; McMakin 1-22; Brown 1-9.

1973 AFC Wild Card Game Oakland 33, Pittsburgh 14 December 22, 1973 (51,110)

OAKLAND, Calif. — The Raiders got a full measure of revenge for three straight losses to the Steelers, including one on the opening round of the AFC playoffs in 1972.

Oakland drove 80 yards for a touchdown the first time they had the ball and quarterback Ken Stabler mixed a strong inside running game with accurate short passes, a pattern he was to follow all afternoon.

A Steelers' touchdown late in the second quarter narrowed the halftime score to 10-7.

The Raiders added field goals on their first two third-quarter possessions. Two plays after the second one Willie Brown picked off a Terry Bradshaw pass in the flat and returned it 54 yards to put the game out of reach.

A fourth George Blanda field goal preceded Bradshaw's second touchdown pass—a 26-yarder to Frank Lewis.

GAME SUMMARY

STEEL	ER	S	0	7	0	7	14
Raiders 7 3				13	10	33	
TEAM	Q	PLAY				SCORE	
OAK	1	Hubbard 1 run (Bla	nda kick)			0-7	
OAK	2	Blanda 25 FG				0-10	
PIT	2	Pearson 4 pass fro	m Bradsha	aw (Gerela kick)		7-10	
OAK	3	Blanda 31 FG				7-13	
OAK	3	Blanda 22 FG				7-16	
OAK	3	Brown 54 Intercept	ion return ((Blanda kick)		7-23	
OAK	4	Blanda 10 FG				7-26	
PIT	4	Lewis 26 pass from	n Bradshav	w (Gerela kick)		14-26	
OAK	4	Hubbard 1 run (Bla	nda kick)			14-33	

TEAM STATISTICS

___ __

	Steelers	Raiders
First Downs	15 (2-10-3)	24 (14-8-2)
Third Downs	5-11 (45%)	10-17 (59%)
Total Net Yards	5 223	361
Plays-Avg.	46-4.8	74-4.8
Rushing Yards	65	232
AttAvg.	20-3.2	55-4.2
Passing Yards	158	129
PassAttCom	p. 25-12-3	17-14-0
Punts-Avg.	5-41.6	2-39.0
Penalties-Yds.	4-60	9-75
Fumbles-Lost	1-0	0-0

INDIVIDUAL STATISTICS

. .

RUSHING: Pit. – Harris 10-29; Pearson 4-14; Fuqua 3-13; Bradshaw 3-9. Oak. – Hubbard 20-91, 2 TD; Smith 17-73; Davis 12-48; Banaszak 5-17; Moore 1-3.

PASSING: Pit. – Bradshaw 12-25-3, 167, 2 TD. Oak. – Stabler 14-17-0, 142.

RECEIVING: Pit. – Lewis 4-70, 1 TD, Fuqua 4-52; B. Pearson 2-7 1 TD; P. Pearson 1-24; Williams 1-14. Oak. – Siani 5-68; Moore 3-26; Smith 2-10; Hubbard 1-17; Biletnikoff 1-8; Branch 1-8; Banaszak 1-5.

1974 AFC Divisional Playoff Pittsburgh 32, Buffalo 14 December 22, 1974 (48,321)

PITTSBURGH - The Steelers' offense took the pressure off their defensive teammates early by exploding for four secondquarter touchdowns as Terry Bradshaw played one of the finest games of his pro career.

Trailing 7-3 after young Joe Ferguson led the Bills on a wellexecuted 56-yard drive, the Steelers went ahead for good when Bradshaw connected with Rocky Bleier for a 27-yard scoring toss. Before the halftime intermission, Franco Harris ripped off three touchdown runs in less than five minutes to tie an NFL record and put the game out of Buffalo's reach.

Harris' middle score was set up by Lynn Swann's sensational diving catch on the Buffalo four-yard line that was the game's biggest play and probably the turning point.

The game's most crucial turnover, a Jim Braxton fumble after he had run 30 yards into Steelers' territory, preceded that Pittsburgh series.

The big halftime margin forced the Bills out of their normal ballcontrol offense and Ferguson was greatly handicapped as he threw 15 times in the second half against a stacked defense. While Buffalo played catch-up, the Steelers were content to run the ball. Bradshaw threw just five times in the final half.

GAME SUMMARY

Bills STEEL	.ER	S	7 3	0 26	7 0	0 3	14 32
TEAM	Q	PLAY				SCORE	
PIT	1	Gerela 21 FG				0-3	
BUF	1	Seymour 22 pass fr	om Fergu	uson (Leypoldt kie	ck)	7-3	
PIT	2	Bleier 27 pass from	Bradsha	w (kick failed)		7-9	
PIT	2	Harris 1 run (Gerela	kick)			7-16	
PIT	2	Harris 4 run (kick fa	iled)			7-22	
PIT	2	Harris 1 run (Gerela	kick)			7-29	
BUF	3	Simpson 3 pass fro	m Fergus	on (Leypoldt kick	k)	14-29	
PIT	4	Gerela 22 FG				14-32	

TEAM STATISTICS

	Bills	Steelers
First Downs 15	5 (5-10-0)	29 (18-9-2)
Third Downs 3-	·11 (27%)	7-14 (50%)
Total Net Yards	264	438
Plays-Avg.	47-5.6	72-6.1
Rushing Yards	100	235
AttAvg.	21-4.8	51-4.6
Passing Yards	164	203
PassAttComp.	26-11-0	21-12-0
Punts-Avg.	5-39.4	3-38.7
Penalties-Yds.	3-15	2-10
Fumbles-Lost	2-1	2-0

INDIVIDUAL STATISTICS

RUSHING: Buf. - Simpson 15-49; Braxton 5-48; Ferguson 1-3. Pit. - Harris 24-74, 2 TD; Bradshaw 5-48; Bleier 14-45; Davis 5-32; Swann 2-24; Gilliam 1-12.

PASSING: Buf. - Ferguson 26-11-0, 164, 2 TD. Pit. - Bradshaw 19-12-0 203, 1 TD; Gilliam 2-0-0

RECEIVING: Buf. - Hill 4-59; Simpson 3-37; Seymour 2-35; Rasha 1-25; Braxton 1-8. Pit. -Swann 3-60; Bleier 3-54, 1 TD; Lewis 2-18; Brown 1-29; McMakin 1-22; Shanklin 1-15; Harris 1-5.

1974 AFC Championship Pittsburgh 24, Oakland 13 December 29, 1974 (53, 513)

OAKLAND, Calif. - The Steelers combined the power running of Franco Harris and Rocky Bleier with a defense that held the Raiders to an incredible 29 yards rushing and intercepted three Ken Stabler passes en route to a 24-13 victory.

The Steelers took command of the game after Stabler combined with Cliff Branch on a 38-yard touchdown pass to give the Raiders a 10-3 lead in the third quarter.

The teams had traded first half field goals. Taking the kickoff following Branch's score, the Steelers grinded out 61 yards in nine plays with Harris blasting up the middle for eight yards and the touchdown on the first play of the fourth quarter. Jack Ham's second interception of the day paved the way to the Steelers' winning score. He returned it 24 yards to the Oakland nine.

Terry Bradshaw, who played another outstanding game, hit Lynn Swann in the end zone for the touchdown. The Raiders added a second field goal but it was the end of the line for them as the Steeler defense totally dominated the line of scrimmage.

J.T. Thomas' interception with just over a minute to play ended any Oakland comeback hopes. Harris followed with a 21-yard touchdown run.

GAME SUMMARY

STEELERS Raiders		0 3	3 0	0 7	21 3	24 13
TEAM	Q	PLAY			DRIVE	SCORE
OAK	1	Blanda 40 FG			7-41, 2:45	0-3
PIT	2	Gerela 23 FG			9-50, 5:12	3-3
OAK	3	Branch 38 pass from Sta	bler (Bland	a kick)	8-80, 4:10	3-10
PIT	4	Harris 8 run (Gerela kick)		9-61, 4:59	10-10
PIT	4	Swann 6 pass from Brac	lshaw (Gere	ela kick)	4-9, 1:23	17-10
OAK	4	Blanda 24 FG			9-85, 4:00	17-13
PIT	4	Harris 21 run (Gerela kic	k)		2-24, 0:13	24-13

TEAM STATISTICS

	Steelers	Raiders
First Downs	20 (11-7-2)	15 (0-13-2)
Third Downs	9-16 (56%)	4-13 (31%)
Total Net Yard	s 305	278
Plays-Avg.	67-4.6	57-4.8
Rushing Yards	5 224	29
AttAvg.	50-4.5	21-1.4
Passing Yards	81	249
PassAttCom	np. 17-8-1	36-19-3
Punts-Avg.	4-41.0	5-43.4
Penalties-Yds	. 4-30	5-60
Fumbles-Lost	3-2	0-0

INDIVIDUAL STATISTICS

RUSHING: Pit. - Harris 29-111, 2 TD; Bleier 18-98; Bradshaw 3-15. Oak. - Davis 10-16; Banaszak 3-7; Hubbard 7-6; Stabler 1-0

PASSING: Pit. - Bradshaw 17-8-1, 95, 1 TD. Oak. - Stabler 36-19-3 271, 1 TD.

RECEIVING: Pit. - Brown 2-37; Bleier 2-25; Swann 2-17, 1 TD; Stallworth. Oak. - Branch 9-186, 1 TD; Moore 4-32; Biletnikoff 3-45; Davis 2-8: Banaszak 1-0.

1975 AFC Divisional Playoff Pittsburgh 28, Baltimore 10 December 27, 1975 (49,053)

PITTSBURGH — Franco Harris ran for an AFC playoff record 153 yards but it was Mel Blount's interception late in the third quarter that provided the Steelers with the impetus to overcome a 10-7 Baltimore lead, propelling the Steelers to a 28-10 victory.

Following Jack Ham's interception, the Steelers put together a 61-yard, four-play drive, highlighted by Frank Lewis' sensational one-handed 34-yard catch, to take a 7-0 lead late in the first quarter.

Playing without regular quarterback Bert Jones, the Colts used a Lloyd Mumphord interception to tie the game on Marty Domres' pass to Glenn Doughty.

Another turnover, one of four by the Steelers, a fumble by Harris at his own 19, gave the Colts a field goal and their only lead of the game. Three minutes later Blount made his steal and Bleier scored standing up on the first play.

The Pittsburgh defense stiffened, holding the Colts without a first down on their next three possessions. The Steelers put it out of reach with Terry Bradshaw's gutty two-yard touchdown run which capped a 39-yard drive.

Then Andy Russell scored on a record 93-yard fumble return following a Ham sacking of Jones who had returned at the start of the final quarter.

GAME SUMMARY

Colts STEEL	.ER	S	0 7	7 0	3 7	0 14	10 28
TEAM	Q	PLAY				DRIVE	SCORE
PIT	1	Harris 8 run (Gerela	kick)			4-61, 1:30	7-0
BAL	1	Doughty 5 pass from	n Domres	(Linhart kick)		5-19, 2:33	7-7
BAL	3	Linhart 24 FG				7-15, 2:54	7-10
PIT	3	Bleier 7 run (Gerela	i kick)			1-7, 0:05	14-10
PIT	4	Bradshaw 2 run (G	erela kick)		7-39, 2:21	21-10
PIT	4	Russell 93 fumble re	eturn (Gei	rela kick)		_	28-10

211

5-45

43-4.9

TEAM STATISTICS Colts

154

82

72

68-2.3

41-2.3

22-8-2

9-40.1

2-1

6-53

First Downs

Plays-Avg.

Att.-Avg.

Total Net Yards

Rushing Yards

Passing Yards

Punts-Avg.

Fumbles-Lost

Penalties-Yds.

Pass.-Att.-Comp.

INDIVIDUAL STATISTICS

RUSHING: Bal. - Mitchell 26-63: Domres 4-Steelers 10 (4-4-2) 16 (13-3-0) 17; Jones 2-6; Olds 5-6; McCauley 3-3; Carr 1-Third Downs 6-21 (28%) 4-12 (33%) (-13). Pit. - Harris 27-153, 1 TD; Bleier 12-28, 287 1 TD; Bradshaw 3-22; Collier 1-8. 59-4.9

> PASSING: Bal. - Jones 11-6-0, 91; Domres 11-2-2, 9, 1 TD. Pit. - Bradshaw 13-8-2, 103.

76 13-8-2 RECEIVING: Bal. - Mitchell 4-20; Doughty 2-4-39.8 63; McCauley 1-9; Kennedy 1-8. Pit. - Lewis 3-3-3 65; Swann 2-15; Bleier 2-14; Brown 1-9.

1975 AFC Championship Pittsburgh 16, Oakland 10 January 4, 1976 (49, 103)

PITTSBURGH - In a game that was not decided until the final play, the Steelers overcame eight turnovers, including a lost onside kick, which gave the Raiders a final opportunity to win, for a 16-10 victory.

The game was played on an icy field with temperatures in the teens and strong, gusty winds.

Oakland intercepted two passes in the first quarter but the best they could get out of them was a missed 38-yard field goal. The Steelers took advantage of the initial Raider turnover, the first of Mike Wagner's two interceptions and a 20-yard return, to get on the board with a field goal.

The Steelers missed two field-goal attempts, 44- and 48-yard tries, in a third guarter in which the Raiders committed three turnovers to the Steelers' one.

Franco Harris completed a 70-yard drive when he found the middle jammed and swung around his left side for 25 yards scoring the game's first TD on the second play of the final quarter.

Ken Stabler responded with a 60-yard, six-pass drive to reduce the Steeler lead to three again.

Another Oakland fumble, which Jack Lambert grabbed for his third recovery of the game on the Oakland 25, set up the final Steelers score. While the Steelers were running out the clock, Harris fumbled and the Raiders quickly moved into position for a 41-yard field goal. The Steelers committed their third fumble in the final five minutes of the game on the ensuing onside kickoff but time ran out on the Raiders.

GAME SUMMARY ۵

۵

ER			-	13	16
Q	PLAY			DRIVE	SCORE
2	Gerela 36 FG			5-31, 2:29	3-0
4	Harris 25 run (Gerela kick)			5-70, 2:15	10-0
4	Siani 14 pass from Stabler (Blanda kic	:k)		6-60, 1:45	10-7
4	Stallworth 20 pass from Bradshaw (sna	ap fumbled)		3-25, 1:18	16-7
4	Blanda 41 FG			6-41, 1:14	16-10
	C 2 4 4 4	ERS 0 3 O PLAY 2 Gerela 36 FG 4 Harris 25 run (Gerela kick) 4 Siani 14 pass from Stabler (Blanda kic 4 Stallworth 20 pass from Bradshaw (sna	ERS 0 3 0 PLAY 2 Gerela 36 FG 4 Harris 25 run (Gerela kick) 4 Siani 14 pass from Stabler (Blanda kick) 4 Stallworth 20 pass from Bradshaw (snap fumbled)	ERS 0 3 0 0 PLAY 2 Gerela 36 FG 4 2 Harris 25 run (Gerela kick) 4 Siani 14 pass from Stabler (Blanda kick) 4 Stallworth 20 pass from Bradshaw (snap fumbled)	ERS 0 3 0 13 O PLAY DRIVE 2 Gerela 36 FG 5-31, 2:29 4 Harris 25 run (Gerela kick) 5-70, 2:15 5 ani 14 pass from Stabler (Blanda kick) 6-60, 1:45 4 5 atllworth 20 pass from Bradshaw (snap fumbled) 3-25, 1:18

TEAM STATISTICS

Paidore

	Raiders	Steelers	RUSHING: Oak.
First Downs	18 (3-13-2)	16 (5-10-1)	10-30; C. Davis 13-2
Third Downs	7-18 (39%)	5-13 (38%)	27-79; Bradshaw 2
Total Net Yards	321	332	
Plays-Avg.	76-4.2	64-5.2	PASSING: Oak
Rushing Yards	93	117	Pit Bradshaw 25-
AttAvg.	32-2.9	39-3.0	
Passing Yards	228	215	RECEIVING: Oak
PassAttCom	p. 42-18-2	25-15-3	5-67; Branch 2-56;
Punts-Avg.	8-37.8	4-38.5	12; Hart 1-16; C. D
Fumbles-Lost	4-3	5-5	Grossman 4-36; Sv
Penalties-Yds.	4-40	3-32	1 TD; Lewis 1-33; I

INDIVIDUAL STATISTICS

10

10

- Banaszak 8-33; Hubbard 29; J. Phillips 1-1. Pit. - Harris 2-22; Bleier 10-16.

Stabler 42-18-2, 246, 1 TD. -15-3, 215, 1 TD.

k. - Siani 5-80, 1 TD; Casper ; Banaszak 2-12; Moore 2-Davis 1-3. Pit. - Harris 5-58: wann 2-45: Stallworth 2-30. Brown 1-13.

1976 AFC Divisional Playoff Pittsburgh 40, Baltimore 14 December 19, 1976 (60,020)

PITTSBURGH — The Steelers struck quick with a 76-yard touchdown pass from Terry Bradshaw to Frank Lewis on the game's third play en route to setting league marks for total yardage and a then-team postseason record for points, with a 40-14 win.

Terry Bradshaw played the finest game of his career, setting then-personal highs by completing 78 percent of his passes for three touchdowns.

The Steelers scored five of the first six times they had the ball and their 17-point second guarter sealed the victory.

First-half interceptions by Mike Wagner and Glen Edwards and five quarterback sacks, two by Andy Russell on successive plays, paced the defense.

However, the victory was a very costly one, which would take its toll one week later.

Both Franco Harris and Rocky Bleier suffered injuries which sidelined them for the AFC title game. Harris was hurt early in the third quarter after rushing for 132 yards. Frenchy Fuqua and Reggie Harrison picked up the slack, making large contributions rushing and receiving.

GAME SUMMARY

STEELERS		9	17	0	14	40
Colts		7	0	0	7	14
TEAM	Q	PLAY			DRIVE	SCORE
PIT	1	Lewis 76 pass from Bra	adshaw (kick	failed)	3-78, 1:28	6-0
PIT	1	Gerela 45 FG			8-50, 4:06	9-0
BAL	1	Carr 17 pass from Jones (Linhart kick)		k)	9-69, 5:04	9-7
PIT	2	Harrison 1 run (Gerela	kick)		6-32, 3:00	16-7
PIT	2	Swann 29 pass from B	radshaw (Gei	ela kick)	5-54, 1:45	23-7
PIT	2	Gerela 25 FG			5-39, 0:36	26-7
PIT	4	Swann 11 pass from B	radshaw (Ger	ela kick)	9-68, 4:34	33-7
BAL	4	Leaks 1 run (Linhart kid	ck)		9-65, 3:17	33-14
PIT	4	Harrison 10 run (Mansf	ield kick)		5-50, 3:04	40-14

Colts

170

71

99

53-3.2

23-3.1

16 (4-8-4) 4-9 (44%)

TEAM STATISTICS Steelers

526

225

301

1-33

2-1

12-8

65-8.1

40-56

First Downs 29 (12-15-2)

Third Downs 9-10 (90%)

Pass.-Att.-Comp. 24-19-0

Total Net Yards

Rushing Yards

Passing Yards

Plays-Avg.

Att.-Avg.

Punts-Avg.

Fumbles-Lost

Penalties-Yds

INDIVIDUAL STATISTICS

RUSHING: Pit. - Harris 18-132; Fugua 11-54; Harrison 10-40, 2 TD; Bleier 1-(-1). Bal. -Mitchell 16-55; Leaks 4-12, 1 TD; McCauley 1-1. Jones 2-3

PASSING: Pit. - Bradshaw 18-14-0, 264, 3 TD; Kruczek 6-5-0, 44. Bal. - Jones 25-11-2, 144, 1 TD

25-11-2 4-40.5 RECEIVING: Pit. - Swann 5-77, 2 TDs; 0-0 Harrison 4-37; Harris 3-24; Lewis 2-103, 1 TD; Fugua 2-34; Bell 2-25; Stallworth 1-8. Bal. -7-59 Mitchell 5-42, Chester 3-42; Carr 2-35; Doughty 1-25.

1976 AFC Championship Oakland 24, Pittsburgh 7 December 26, 1976 (53, 739)

OAKLAND, Calif. - The Steelers and Raiders met for a fifth straight year in the playoffs and third season in a row for the AFC title.

The Raiders ended the Steelers seven-game postseason winning streak with a surprisingly strong running game and the timely passing of Ken Stabler, which they parlayed with a tenacious defense onto a 24-7 victory.

Oakland grabbed a 10-point lead on a pair of Steelers' errors. A partially blocked punt led to a field goal and an interception on a deflection that was returned to the one vard-line set up a touchdown.

Forced to throw because of injuries to Franco Harris and Rocky Bleier, neither of whom played, the Steelers fought back and on their next possession and went 75 yards with all but 16 coming through the air. However, the Raiders matched it by storming 69 yards to score with 23 seconds left in the half.

After their 63-yard scoring drive in the third quarter, the Raiders were content to play conservatively while the desperate Steelers were forced to play catch-up, something they were unable to do this day.

GAME SUMMARY

STEELERS Raiders		0 3	7 14	0 7	0 0	7 24
TEAN	A Q	PLAY			DRIVE	SCORE
OAK	1	Mann 39 FG			7-38, 3:20	0-3
OAK	2	Davis 1 run (Mann kick)			3-1, 5:30	0-10
PIT	2	Harrison 3 run (Mansfie	ld kick)		8-75, 5:00	7-10
OAK	2	Bankston 4 pass from S	itabler (Manı	n kick)	14-69, 4:04	7-17
OAK	3	Banaszak 5 pass from S	Stabler (Man	n kick)	12-63, 6:47	7-24

TEAM STATISTICS

	Steelers	Raiders
First Downs	13 (3-8-2)	15 (7-7-1)
Third Downs 4-	14 (28%)	7-18 (39%)
Total Net Yards	237	220
Plays-Avg.	59-4.0	68-3.3
Rushing Yards	72	157
AttAvg.	21-3.4	51-3.1
Passing Yards	165	63
PassAttComp.	35-14-1	16-10-0
Punts-Avg.	7-37.3	7-44
Fumbles-Lost	1-0	2-0
Penalties-Yds.	5-29	7-34

INDIVIDUAL STATISTICS

RUSHING: Pit. - Harrison 11-44, 1 TD; Fuqua 8-24; Bradshaw 1-4; Cunningham 1-0. Oak. -Van Eeghen 22-66; Davis 11-54, 1 TD; Banaszak 15-46; Garrett 2-4; Casper 1-(-13).

PASSING: Pit. - Bradshaw 35-14-1, 176. Oak. - Stabler 16-10-0, 88, 2 TD; Rae 0-0-0, 0.

RECEIVING: Pit. - Cunningham 4-36; Swann 3-58; Fugua 2-11; Harrison 2-10; Brown 1-32; Stallworth 1-18; Lewis 1-11. Oak. - Branch 3-46; Bankston 2-11, 1 TD; Davis 2-7; Van Eeghen 1-14; Banaszak 1-5, 1 TD; Casper 1-5.

1977 AFC Divisional Playoff Denver 34, Pittsburgh 21 December 24, 1977 (75,011)

DENVER — Making the same mistakes that typified their play during the regular season, the Steelers were eliminated in the opening round of the playoffs for the first time since 1973, losing to Denver 34-21.

Pittsburgh lost the football on four turnovers plus a blocked punt, which accounted for 24 of Denver's points. The blocked punt and a Franco Harris fumble set up short scoring drives of 17 and 10 yards which kept the Broncos in the game in the first half when the Steelers held a 183-44 edge in offensive yardage. Both Steelers touchdowns came on long, time-consuming drives in the second quarter as Harris ran for 82 yards in the first half with 60 of them coming during the two scoring efforts.

In the second half, the Steelers deserted their productive running game and rushed the ball just nine times with Harris getting it five times after carrying on 23 occasions in the initial 30 minutes. They were outgained by Denver, 214-121.

After stopping the Broncos four times from inside the two-yard line in the third quarter, the Steelers could not get out of the hole that led to Denver's third score, a first down pass for 30 yards.

The Steelers had one more comeback attempt left as they came from behind for the third time to even the score on a 60-yard, fourplay march with all but one of the yards coming through the air.

After that, Pittsburgh got just one first down on its final three possessions and turned the ball over twice on interceptions to set up Denver's last 10 points.

The lone positive note for the Steelers was Harris becoming the first pro player to gain 1,000 yards in postseason play, pushing his total to 1,050.

GAME SUMMARY							
STEELERS Broncos		0 7	14 7	0 7	7 13	21 34	
TEAM	Q	PLAY				DRIVE	SCORE
DEN	1	Lytle 7 run (Tur	Lytle 7 run (Turner kick)				0-7
PIT	2	Bradshaw 1 rur	Bradshaw 1 run (Gerela kick)			11-56, 5:10	7-7
DEN	2	Armstrong 10 ru	Armstrong 10 run (Turner kick)			1-10, 0:43	7-14
PIT	2	Harris 1 run (G	erela kick)			9-65, 2:23	14-14
DEN	3	Odoms 30 pass	s from Morton (Turner kick)		4-41, 0:51	14-21
PIT	4	Brown 1 pass f	rom Bradshaw	(Gerela kick)		4-61, 1:42	21-21
DEN	4	Turner 44 FG	Turner 44 FG			7-39, 2:29	21-24
DEN	4	Turner 35 FG				4-2, 0:36	21-27
DEN							21-34

TEAM STATISTICS

INDIVID		τλτις	TICO
	JAL 3	IAIIS	1163

	Steelers	Broncos	
First Downs 18	8 (10-8-0)	15 (5-9-1)	В
Third Downs 11-	22 (50%)	4-13 (31%)	K
Total Net Yards	304	258	Т
Plays-Avg.	76-4.0	61-4.2	
Rushing Yards	127	103	
AttAvg.	39-3.3	37-2.8	D
Passing Yards	177	155	
PassAttComp.	37-19-3	23-11-0	
Punts-Avg.	6-34.0	5-37.6	4
Fumbles-Lost	2-1	3-1	E
Penalties-Yds.	10-67	3-20	D
			4

RUSHING: Pit. - Harris 28-92, 1 TD; Bleier 7-14; Bradshaw 4-21, 1 TD. Den. - Lytle 12-26, 1 TD; Keyworth 5-20; Jensen 4-13; Armstrong 11-44, 1 TD; Morton 5-0.

PASSING: Pit. - Bradshaw 37-19-3, 177, 1 TD. Den. - Morton 23-11-0, 164, 1 TD.

RECEIVING: Pit. - Harris 4-20; Cunningham 3-42; Swann 1-6; Stallworth 4-80; Bleier 2-10; Brown 1-1, 1 TD; Maxson 3-11; Grossman 1-7. Den. - Jensen 2-33; Odoms 5-43, 1 TD; Moses 2-45; Armstrong 1-9; Dolbin 1-34, 1 TD.

1978 AFC Divisional Playoff Pittsburgh 33, Denver 10 December 30, 1978 (48,921)

PITTSBURGH — Playing their first playoff game at home in three years, the Steelers advanced to the AFC Championship game for the fourth time in six years with one of their best overall performances ever in postseason play, defeating Denver, 33-10.

After falling behind 3-0, the Steelers scored touchdowns on back-to-back possessions to assume a commanding lead and were never seriously threatened thereafter.

The offense gained 425 yards, while Terry Bradshaw had a postseason career-high of 272 yards passing and was aided by the great touchdown receptions of John Stallworth and Lynn Swann, both of whom took balls away from Denver defenders in the end zone. Stallworth set a then-NFL Divisional Playoff record with his 10 catches. Franco Harris added to four NFL postseason records he already held. He increased his totals to 1,155 yards, 282 rushing attempts, five 100-yard games and 12 touchdowns.

The Pittsburgh defense was no less than devastating, completely shutting down the Broncos' running game and marking the sixth straight game in which it did not allow 100 yards rushing. This forced Denver to go to a passing game and resulted in six quarterback sacks.

Joe Greene took away the Broncos early second-half momentum when he blocked a field goal attempt. Then Stallworth and Swann settled the issue with two big catches in a 32-second span of the fourth quarter. Sandwiched between those two plays was Rick Upchurch's fumble on the kickoff following Stallworth's big play, which Dennis Winston recovered.

GAME SUMMARY

Broncos STEELERS			0 0	0 14	10 33
TEAM	Q	PLAY		DRIVE	SCORE
DEN	1	Turner 37 FG		5-6, 3:41	0-3
PIT	1	Harris 1 run (kick failed)		8-66, 3:14	6-3
PIT	2	Harris 18 run (Gerela kick)		4-43, 2:05	13-3
PIT	2	Gerela 24 FG		8-38, 2:20	16-3
DEN	2	Preston 3 run (Turner kick)		4-49, 1:00	16-10
PIT	2	Gerela 27 FG		7-45, 1:42	19-10
PIT	4	Stallworth 48 pass from Bradshaw (Gere	ela kick)	4-71, 2:14	26-10
PIT	4	Swann 38 pass from Bradshaw (Gerela	kick)	2-29, 0:39	33-10

TEAM STATISTICS

	Broncos	Steelers
First Downs	15 (5-8-2)	24 (9-11-4)
Third Downs 3	-14 (21%)	6-14 (43%)
Total Net Yards	218	425
Plays-Avg.	55-3.9	69-6.1
Rushing Yards	87	153
AttAvg.	27-3.2	40-3.8
Passing Yards	131	272
PassAttComp.	22-12-0	29-16-1
Punts-Avg.	6-34	2-36
Fumbles-Lost	2-2	4-1
Penalties-Yds.	8-104	11-88

INDIVIDUAL STATISTICS

RUSHING: Den. - Keyworth 6-12; Lytle 5-6; Canada 1-3; Perrin 6-6; Preston 4-14, 1 TD; Weese 4-43; Armstrong 1-3. Pit. – Harris 24-105, 2 TD; Bleier 8-26; Bradshaw 2-4; Thornton 2-4; Moser 2-6; Smith 1-4; Deloplaine 1-4.

PASSING: Den. - Morton 5-3-0, 34; Weese 16-8-0, 118; Dilts 1-1-0, 16. Pit. - Bradshaw 29-16-1, 272, 2 TD.

RECEIVING: Den. - Moses 2-33; Dolbin 4-77; Lytle 1-(-1); Perrin 2-16; Odoms 1-24; Preston 2-19. Pit. - Stallworth 10-156, 1 TD; Grossman 4-64; Swann 2-52, 1 TD.

1978 AFC Championship Pittsburgh 34, Houston 5 January 7, 1979 (49, 417)

PITTSBURGH — The Steelers won their third AFC Championship in five years with an awesome offensive and defensive display, defeating the Houston Oilers, 34-5.

The game was played in a cold, steady rain which contributed to an NFL postseason record of 12 fumbles.

The Steelers built a 14-3 lead on touchdown runs by Franco Harris (seven yards) and Rocky Bleier (17 yards). They broke the game open with a 17-point burst in the last 52 seconds of the first half by capitalizing on three Houston fumbles. Both touchdowns in this span came on Terry Bradshaw passes to John Stallworth and Lvnn Swann.

The Steelers guarterback was spectacular in completing 11-of-19 attempts for 200 vards while Dan Pastorini, his counterpart. was harassed by the Pittsburgh defense and the weather. He was intercepted five times and sacked on four occasions, and the tremendous Steelers pass rush forced him to throw most of the time under severe pressure.

Rookie Earl Campbell, the NFL's leading rusher, was limited to 26 yards on 15 carries in the first half and finished the game with just 62 yards on 22 attempts.

The Steelers' dominance was best exhibited by the first half vardage totals of 287 to 54. All-Pro linebacker Jack Ham was a standout with an interception, two fumble recoveries and a sack. The Steelers enjoyed great field position most of the game that was aided by 90 yards in interception returns and 91 yards on Theo Bell's six punt returns.

GAME SUMMARY

Oilers		0	3	2	0	5
STEEL	ERS	14	17	3	0	34
TEAM	Q	PLAY			DRIVE	SCORE
PIT	1	Harris 7 run (Gerela kick)			5-57, 1:14	7-0
PIT	1	Bleier 17 run (Gerela kick	()		2-17, 0:38	14-0
HOU	2	Fritsch 19 FG			5-16, 1:18	14-3
PIT	2	Swann 29 pass from Bra	dshaw (Ge	erela kick)	4-69, 0:25	21-3
PIT	2	Stallworth 17 pass from E	Bradshaw (Gerela kick)	2-17, 0:13	28-3
PIT	2	Gerela 37 FG			3-5, 0:14	31-3
PIT	3	Gerela 22 FG			6-9, 2:32	34-3
HOU	3	Washington tackled Bleie	er for safet	y	-	34-5

TEAM STATISTICS

	Oilers	Steelers
First Downs	10 (5-3-2)	21 (8-11-2)
Third Downs	1-11 (9%)	1-9 (11%)
Total Net Yards	142	379
Plays-Avg.	56-3.0	66-5.7
Rushing Yards	72	179
AttAvg.	26-2.8	47-3.8
Passing Yards	70	200
PassAttComp	. 26-12-5	19-11-2
Punts-Avg.	6-39.5	1-53
Fumbles-Lost	6-4	6-3
Penalties-Yds.	5-48	4-32

INDIVIDUAL STATISTICS

RUSHING: Hou. - Campbell 22-62; Woods 1-9; Coleman 1-(-5); Wilson 2-6. Pit. - Harris 20-51, 1 TD; Bleier 10-45, 1 TD; Bradshaw 7-29; Deloplaine 3-28; Thornton 3-22; Moser 3-7; Kruczek 1-(-3).

PASSING: Hou. - Pastorini 26-12-5, 96. Pit. -Bradshaw 19-11-2, 200, 2 TD; Kruczek 0-0-0, 0

RECEIVING: Hou. - Caster 5-44; Wilson 5-33; Coleman 1-15; Campbell 1-4. Pit. - Swann 4-98, 1 TD; Grossman 2-43; Bleier 4-42; Stallworth 1-17, 1 TD.

1979 AFC Divisional Playoff Pittsburgh 34, Miami 14 December 30, 1979 (50, 214)

PITTSBURGH — The Steelers were flawless in the first quarter, controlling the football for more than 13 minutes and scoring touchdowns the first three times they had the ball en route to a 34-14 victory. Miami was able to run just seven plays for a net of two vards.

Pittsburgh converted four of four third-down plays in the opening period and was successful on 11-of-14 the entire game. In directing the three early drives, Terry Bradshaw completed 7-of-9 passes.

With a big cushion, the defense never gave Miami a chance, stopping the Dolphins without a score twice in the second guarter when they had first downs inside the Pittsburgh 10-yard line. Dennis Winston's interception ended one drive and a great goalline stand the other.

At halftime the Steelers held a 229-35 edge in vardage and a 15-4 margin in first downs. For the game, the Dolphins, a ballcontrol team, rushed for 25 yards on 22 carries with 21 of those yards coming in the final quarter.

It was the fourth straight postseason game in which the Steelers had scored over 30 points. Bradshaw set a personal postseason record with 21 completions, and Franco Harris was the leading rusher for the 12th time in 15 postseason games increasing his all-time lead total to 1,357 yards and scored his 15th touchdown, another postseason record. The victory was the Steelers' 15th straight at home and sixth postseason win in a row at Three Rivers Stadium.

GAME SUMMARY

Dolphins STEELERS		0 0 20 0	-	7 7	14 34
TEAM	Q	PLAY		DRIVE	SCORE
PIT	1	Thornton 1 run (Bahr kick)		13-62, 6:53	7-0
PIT	1	Stallworth 17 pass from Brads	Stallworth 17 pass from Bradshaw (kick blocked)		13-0
PIT	1	Swann 20 pass from Bradshav	Swann 20 pass from Bradshaw (Bahr kick)		20-0
MIA	3	Harris 7 pass from Griese (Vor	n Schamann kick)	2-11, 0:49	20-7
PIT	3	Bleier 1 run (Bahr kick)		12-69, 3:53	27-7
PIT	4	Harris 5 run (Bahr kick)		9-43, 5:08	34-7
MIA	4	Csonka 1 run (Von Schamann	kick)	13-76, 5:48	34-14

TEAM STATISTICS

	Dolphins	Steelers
First Downs	16 (2-11-3)	27 (14-12-1)
Third Downs	7-19 (36%)	11-14 (78%)
Total Net Yards	249	379
Plays-Avg.	65-3.8	72-5.3
Rushing Yards	25	159
AttAvg.	65-3.8	72-5.3
Passing Yards	224	220
PassAttCom	p. 40-22-2	31-21-0
Punts-Avg.	4-36.3	2-29.5
Fumbles-Lost	0-0	3-3
Penalties-Yds.	4-35	8-41

INDIVIDUAL STATISTICS

RUSHING: Mia. - Csonka 10-20, 1 TD; Williams 8-1; Davis 2-12; Griese 1-1; Roberts 1-(-9). Pit. - Harris 21-83, 1 TD; Thornton 12-52, 1 TD; Bleier 4-13, 1 TD; Hawthorne 2-15; Anderson 1-(-4)

PASSING: Mia. - Griese 26-14-1, 118, 1 TD; Strock 14-8-1, 125. Pit. - Bradshaw 31-21-0, 230, 2 TD.

RECEIVING: Mia. - Williams 6-26; Moore 5-93; Harris 3-61, 1 TD; Nathan 3-27; Davis 2-24; Hardy 2-12. Pit. - Stallworth 6-86, 1 TD; Smith 4-41; Harris 5-32; Swann 3-37, 1 TD; Thornton 3-34.

1979 AFC Championship Pittsburgh 27, Houston 13 January 6, 1980 (50, 475)

PITTSBURGH - The Steelers won their fourth AFC Championship in six years in a hard-fought, physical game over the Houston Oilers that was much closer than the 27-13 final score indicates, typifying the rivalry that exists between the AFC Central rivals.

Even though the statistics favored the Steelers, their last touchdown came in the final minute and the final score was their largest margin of the game.

Terry Bradshaw continued his spectacular postseason play, converting 13-of-19 third-down opportunities, and the defense did not allow a touchdown, holding the Oilers to just 24 vards rushing and Earl Campbell to 15 yards on 17 attempts.

Houston jumped in front when Vernon Perry stopped a promising drive with an interception which he returned 75 yards for a score. The teams traded field goals on back-to-back possessions.

Bradshaw guided his team to touchdowns on their next two chances which gave the Steelers a lead they never surrendered although it was seriously threatened late in the third quarter when the officials ruled Mike Renfro did not have possession on what appeared to be a tying touchdown pass. The Oilers settled for a field goal which the Steelers soon matched.

A fumble led to Pittsburgh's last score.

Bradshaw's two touchdown passes gave him a postseason career total of 26, an NFL record, increasing his yardage record to 3,199. Franco Harris was the leading rusher for the 13th time in 16 postseason games and increased his rushing yardage to 1,442, another NFL mark. The win was the Steelers 16th straight at home and seventh playoff win in a row at Three Rivers Stadium.

GAME SUMMARY							
Oilers STEEL	-	s	7 3	3 14	0 0	3 10	13 27
TEAM	Q	PLAY				DRIVE	SCORE
HOU	1	Perry 75 interception return (Fritsch kick)			_	0-7	
PIT	1	Bahr 21 FG			7-36, 3:06	3-7	
HOU	2	Fritsch 27 FG				8-72, 4:33	3-10
PIT	2	Cunningham 16	pass from Bra	adshaw (Bahr k	lick)	10-67, 4:31	10-10
PIT	2	Stallworth 20 pa	ss from Brad	shaw (Bahr kic	k)	6-49, 3:22	17-10
HOU	4	Fritsch 23 FG				12-81, 6:42	17-13
PIT	4	Bahr 39 FG				11-55, 4:55	20-13
PIT	4	Bleier 4 run (Bal	nr kick)			9-45, 4:52	27-13

TEAM STATISTICS

INDIVIDUAL STATISTICS

	Oilers	Steelers	RUSHING: Hou Campbell 17-15; Wilson 4-
First Downs	11 (2-7-2)	22 (9-13-0)	9; Caster 1-0. Pit Harris 21-85; Bleier 13-52,
Third Downs 3	-11 (27%)	13-19 (68%)	1 TD; Bradshaw 1-25; Thornton 1-(-1).
Total Net Yards	227	358	
Plays-Avg.	52-4.4	69-5.2	PASSING: Hou Pastorini 28-19-1, 203, 1 TD;
Rushing Yards	24	161	Nielsen 1-1-0, 9. Pit Bradshaw 30-18-1, 219,
AttAvg.	22-1.1	36-4.5	2 TD.
Passing Yards	203	197	
PassAttComp.	29-20-1	30-18-1	RECEIVING: Hou Wilson 7-60; Carpenter
Punts-Avg.	4-30	3-51	5-23; Renfro 3-52; Coleman 2-46; Merkens 1-
Fumbles-Lost	4-2	1-1	12; Campbell 1-11; Barber 1-8. Pit Harris 6-
Penalties-Yds.	2-10	5-34	50, Swann 4-64; Stallworth 3-52, 1 TD; Bleier
			3-39; Cunningham 2-14, 1 TD.

1982 AFC Tournament San Diego 31, Pittsburgh 28 January 9, 1983 (53, 546)

PITTSBURGH — The Steelers ended their 50th season with one of their most bitter losses ever, a 31-28 defeat to the San Diego Chargers.

Dan Fouts threw two short touchdown passes to Kellen Winslow in the final nine minutes after the Steelers had taken an 11-point lead early in the fourth guarter.

Terry Bradshaw played one of the greatest games of his career, completing 25 of his first 28 passes, including 15 in a row, but threw two interceptions, which knocked the Steelers out of the playoffs.

The initial interception came on a first down play from the San Diego 29-yard line on the first play after the two-minute warning in the second quarter with the Steelers leading, 14-10. Bruce Laird returned the interception 35 yards and the Chargers drove 64 yards to take their first lead, 17-14.

The last and most costly interception came with 11 minutes to play and the Steelers holding a 28-17 margin. This one was returned by Jeff Allen to the Pittsburgh 29-yard line from where the Chargers scored on five plays plus an important holding penalty which nullified a Mel Blount interception.

After two Steelers first downs on the next series, John Goodson's 20-yard punt gave San Diego decent field position and they capitalized on the winning score.

The game started on a bizarre note when rookie Guy Ruff recovered James Brooks' fumble off the opening kickoff in the end zone to set an NFL record for the quickest score at the start of the game.

GAME SUMMARY

Charg STEEL	-		14 0	0 7	14 7	31 28
TEAM	Q	PLAY			DRIVE	SCORE
PIT	1	Ruff recovered Brooks fur	nble in end zone (A	nderson kick)	_	7-0
SD	1	Benirschke 25 FG			11-91, 4:21	7-3
PIT	1	Bradshaw 1 run (Andersor	n kick)		9-71, 5:06	14-3
SD	2	Brooks 18 run (Benirschke kick)			11-80, 4:53	14-10
SD	2	Sievers 10 pass from Fouts (Benirschke kick)			7-64, 1:18	14-17
PIT	3	Cunningham 2 pass from Bradshaw (Anderson kick)			8-74, 4:40	21-17
PIT	4	Stallworth 9 pass from Bra	dshaw (Anderson	kick)	10-86, 6:37	28-17
SD	4	Winslow 8 pass from Fout	is (Benirschke kick	()	5-29, 2:19	28-24
SD	4	Winslow 2 pass from Fout	is (Benirschke kick	()	8-64, 2:59	28-31

TEAM STATISTICS

	Chargers	Steelers
First Downs	29 (6-19-4)	26 (6-19-1)
Third Downs	9-14 (64%)	6-12 (50%)
Total Net Yards	s 479	422
Plays-Avg.	71-6.7	62-6.8
Rushing Yards	146	97
AttAvg.	29-5.0	23-4.2
Passing Yards	333	325
PassAttCom	p. 42-21-0	39-28-2
Punts-Avg.	1-48	2-32.5
Fumbles-Lost	3-2	1-0
Penalties-Yds.	6-51	6-54

INDIVIDUAL STATISTICS

RUSHING: S.D. - Muncie 25-126: Brooks 3-20, 1 TD; Cappelletti 1-0. Pit. - Harris 10-35; Pollard 9-47; Hawthorne 2-3; Bradshaw 2-12, 1 TD

PASSING: S.D. - Fouts 42-27-0, 333, 3 TD. Pit. - Bradshaw 39-28-2, 325, 2 TD.

RECEIVING: S.D. - Chandler 9-124; Winslow 7-102, 2 TD; Joiner 5-68; Sievers 2-17, 1 TD; Muncie 1-12; Fitzkee 1-8; Brooks 1-4; Cappelletti 1-(-2). Pit. - Harris 11-71; Stallworth 8-116, 1 TD; Cunningham 5-55, 1 TD; Pollard 2-29; Smith 1-40; Swann 1-14.

1983 AFC Divisional Playoff Los Angeles 38, Pittsburgh 10 January 1, 1984 (90,334)

LOS ANGELES — For the second straight year, the Steelers were eliminated in the first round of the playoffs, losing 38-10, to the Los Angeles Raiders. The defeat was their fifth in the last six games and their sixth straight to the Raiders.

After taking the lead on an impressive 78-yard drive, which produced three first downs, the Pittsburgh offense struggled for the balance of the game.

On their first scoring series, the Steelers elected to kick a field goal rather than try for a touchdown inches from the Raider goal line. The march was highlighted by a spectacular 44-yard reception by Wayne Capers. The Raiders took the lead the next time the Steelers had the ball when Lester Hayes stepped in front of a Cliff Stoudt to Calvin Sweeney sideline pass. Los Angeles scored on its next possession and added a field goal with six seconds remaining in the first half.

The Raiders scored the first three times they had the ball in the second half with drives of 72, 58, and 65 yards, while the Steelers settled for a 58-yard scoring pass from Stoudt to John Stallworth.

It was a record-tying 10th touchdown reception for Stallworth and the eighth straight playoff game in which he had scored to extend his own NFL mark.

The attendance of 90,334 was the largest postseason crowd in NFL history other than a Super Bowl and the second largest to ever see the Steelers play.

GAME SUMMARY

STEELI Raider		3 7	0 10	1 21	0 0	10 38
TEAM	Q	PLAY			DRIVE	SCORE
PIT	1	Anderson 17 FG			8-78, 3:29	3-0
LA	1	Hayes 18 interception return (Bahr kick)			_	3-7
LA	2	Allen 4 run (Bahr kick)			9-80, 4:23	3-14
LA	2	Bahr 45 FG			7-43, 0:57	3-17
LA	3	King 9 run (Bahr kick)			9-72, 4:55	3-24
LA	3	Allen 49 run (Bahr kick)		2-58, 0:48	3-31
PIT	3	Stallworth 58 pass from	n Stoudt (And	derson kick)	4-75, 1:19	10-31
LA	3	Hawkins 2 run (Bahr ki	ck)		10-65, 4:41	10-38

TEAM STATISTICS

	Steelers	Raiders
First Downs	17 (9-8-0	24 (13-9-2)
Third Downs 4-	14 (29%)	5-13 (38%)
Total Net Yards	331	413
Plays-Avg.	64-5.2	68-6.1
Rushing Yards	162	188
AttAvg.	32-5.1	33-5.7
Passing Yards	169	225
PassAttComp.	27-13-1	34-21-0
Punts-Avg.	8-40.9	6-41.3
Fumbles-Lost	2-1	2-0
Penalties-Yds.	4-30	2-15

INDIVIDUAL STATISTICS

RUSHING: Pit. - Stoudt 9-50; Pollard 9-37; Abercrombie 6-36; F. Harris 6-33; Odom 1-4; T. Harris 1-2. L.A. - Allen 13-121, 2 TD; Hawkins 10-25, 1 TD; King 6-20, 1 TD; Plunkett 2-23; Guy 1-2; Wilson 1-(-3).

PASSING: Pit. - Stoudt 20-10-1, 187, 1 TD; Malone 7-3-0, 22. L.A. - Plunkett 34-21-0, 232.

RECEIVING: Pit. - F. Harris 4-31; Capers 2-54; Cunningham 2-32; Sweeney 2-24; Stallworth 1-58, 1 TD; Odom 1-6; Abercrombie 1-4. L.A. - Christensen 7-88; Branch 6-76; Allen 5-38; Barnwell 3-30.

1984 AFC Divisional Playoff Pittsburgh 24, Denver 17 December 30, 1984 (74,981)

DENVER — The Steelers overcame a near-disastrous start, a blocked punt and three missed field goals to earn their first postseason win since Super Bowl XIV, a 24-17 victory over Denver.

Eric Williams' interception and 28-yard return to the two-yard line with three and a half minutes to go set up the winning touchdown, scored on a gutty two-yard plunge by Frank Pollard. Twice the Steelers came back from seven point deficits and their three scoring drives prior to the final TD averaged almost 70 yards while the Broncos, meanwhile, never traveled more than 46 yards for their 17 points.

The game opened with Mark Malone losing two fumbles in Pittsburgh's first two possessions. However, Malone rebounded from his early miscues to complete six-of-eight passes on the Steelers' two scoring drives that gave them a halftime lead, 10-7.

A blocked punt on Pittsburgh's first second half possession gave Denver the ball on the four-yard line but for the second time inside their own 10, the Steeler defense stiffened and the Broncos had to settle for a field goal. The next time the Broncos had the ball they broke the 10-10 tie with their most impressive offensive series of the game with the touchdown coming on a John Elway bullet to Steve Watson, the Denver offensive hero with 11 receptions. After a 10-yard touchdown reception by Louis Lipps on which he broke several tackles, the Broncos managed only two first downs the rest of the game.

Two plays after a Gary Anderson missed field goal attempt, Williams turned the game around again with his big interception. Pollard with 99 yards and Abercrombie with 75 had postseason career highs rushing while Gary Dunn had his first career interception in the second quarter to end a Denver threat on the four-yard line.

GAME SUMMARY

STEEL Bronc	-	0 7	10 0	7 10	7 0	24 17
TEAM	Q	PLAY			DRIVE	SCORE
DEN	1	Wright 9 pass from El	way (Karlis ki	ck)	5-22, 8:30	0-7
PIT	2	Anderson 28 FG			12-62, 0:04	3-7
PIT	2	Pollard 1 run (Anderson kick)		8-78, 13:46	10-7	
DEN	3	Karlis 21 FG			4-0, 2:50	10-10
DEN	3	Watson 20 pass from	Watson 20 pass from Elway (Karlis kick)		6-46, 7:45	10-17
PIT	3	Lipps 10 pass from Ma	alone (Anders	on kick)	7-66, 11:41	17-17
PIT	4	Pollard 2 run (Anderso	n kick)		3-2, 13:01	17-24

TEAM STATISTICS

	Broncos	Steelers
First Downs	15 (4-11-0)	25 (12-13-0)
Third Downs	4-13 (31%)	5-13 (39%)
Total Net Yards	250	381
Plays-Avg.	64-3.9	70-5.4
Rushing Yards	51	169
AttAvg.	22-2.3	40-4.2
Passing Yards	199	212
PassAttCom	o. 38-20-2	28-17-0
Punts-Avg.	4-42.3	3-28.3
Fumbles-Lost	2-0	3-2
Penalties-Yds.	1-5	4-30

INDIVIDUAL STATISTICS

RUSHING: Pit. - Pollard 16-99, 2 TD; Abercrombie 17-75; Veals 1-1; Lipps 1-0; Malone 5-(-6). **Den.** - Winder 15-37; Elway 4-16; Willhite 1-1; Parros 1-0; Watson 1-(-3).

PASSING: Pit. - Malone 28-17-0, 224 1 TD. Den. - Elway 37-19-2, 184 2 TD; Willhite 1-1-0, 52.

RECEIVING: Pit. – Lipps 5-86, 1 TD; Pollard 4-48; Stallworth 3-38; Abercrombie 3-18; Cunningham 1-19; Thompson 1-15. **Den.** – Watson 11-177, 1 TD; Winder 4-22; Wright 2-16, 1 TD; Willhite 2-12; Alexander 1-9.

28

45

07

SCORE

1984 AFC Championship Miami 45, Pittsburgh 28 January 6, 1985 (76,029)

MIAMI — Dan Marino set AFC Championship game records with 421 yards passing and four touchdowns to lead the Dolphins to a 45-28 victory over Pittsburgh.

Eleven of Marino's 21 completions were for 20 yards or more and three were at least 40 yards, as the Steelers secondary could not contain the ultra-quick Dolphin receivers and three of their touchdown drives took less than two minutes to complete.

The Steelers controlled the ball on the ground most of the first half but after they had taken a 14-10 lead on John Stallworth's NFL record 11th touchdown reception in postseason, the Dolphins scored two touchdowns in the last 2:52 of the half and added another one on their first possession of the second half.

Following the scoring barrage, the Steelers were forced to open up their offense and stray away from their ball-control game which was very effective in the first 30 minutes and had accounted for 123 yards rushing and a four-minute edge in possession time. If there was a turning point, it came with a minute and a half left in the first half and Miami holding a 17-14 lead when Mark Malone suffered his third interception which the Dolphins quickly converted into a touchdown and a 10-point margin.

From the end of the first half to their first series of the fourth quarter, the Dolphins scored on five straight possessions. The 1,024 total yards by both teams was an AFC title game record as was the 50 first downs. Stallworth added to his touchdown reception mark with a tumbling third-quarter touchdown reception that brought the Steelers to within 10 points. Marino answered with 80 and 66-yard drives to put the game out of reach. Malone had career-highs with 20 completions and 312 yards passing.

STEEL Dolph		-	7 7	7 17	7 14	7 7
TEAM	Q					DRIVE
ΜΙΔ	1	Clayton 40 pass	; from Marino ((von Schaman	in kick)	4.67 7.15

GAME SUMMARY

IVIIA	1	Ciayton 40 pass from Marino (von Schamann Rick)	4-07,7:15	0-7	
PIT	1	Erenberg 7 run (Anderson kick)	7-66, 11:30	7-7	
MIA	2	von Schamann 26 FG	8-55, 5:56	7-10	
PIT	2	Stallworth 65 pass from Malone (Anderson kick)	3-71, 12:08	14-10	
MIA	2	Duper 41 pass from Marino (von Schamann kick)	5-77, 13:30	14-17	
MIA	2	Nathan 2 run (von Schamann kick)	5-35, 14:24	14-24	
MIA	3	Duper 36 pass from Marino (von Schamann kick)	4-78, 1:48	14-31	
PIT	3	Stallworth 19 pass from Malone (Anderson kick)	9-72, 7:05	21-31	
MIA	3	Bennett 1 run (von Schamann kick)	10-80, 13:20	21-38	
MIA	4	Moore 6 pass from Marino (von Schamann kick)	9-66, 3:55	21-45	
PIT	4	Capers 29 pass from Malone (Anderson kick)	5-84, 14:35	28-45	

TEAM STATISTICS

	Dophins	Steelers
First Downs 28	(10-18-0)	22 (8-14-0)
Third Downs 4-	11 (36%)	6-11 (54%)
Total Net Yards	569	455
Plays-Avg.	71-8.0	68-6.7
Rushing Yards	134	143
AttAvg.	38-3.5	32-4.5
Passing Yards	435	312
PassAttComp.	33-22-1	36-20-3
Punts-Avg.	2-42.5	3-43.7
Fumbles-Lost	1-1	2-1
Penalties-Yds.	3-25	3-30

INDIVIDUAL STATISTICS

RUSHING: Pit. - Abercrombie 15-68; Pollard 11-48; Erenberg 6-27, 1 TD. Mia. - Nathan 19-64, 1 TD; Bennett 8-33, 1 TD; Johnson 10-39; Strock 1-(-2).

PASSING: Pit. Malone 36-20-3, 312, 3 TD. Mia. - Marino 32-21-1, 421, 4 TD; Nathan 1-1-0, 9.

RECEIVING: Pit. -Stallworth 4-111, 2 TD; Erenberg 5-59; Lipps 3-45; Sweeney 3-42; Pollard 3-13; Capers 1-29; Abercrombie 1-13. Mia. - Nathan 8-114; Duper 5-148, 2 TD; Clayton 4-95 1 TD; Moore 2-34, 1 TD; Hardy 2-16; Rose 1-28.

1989 AFC Wild Card Game Pittsburgh 26, Houston 23 (OT) December 31, 1989 (58, 306)

HOUSTON - Houston attempted and missed a 55-yard field goal on their first possession and had a punt blocked by linebacker Jerry Olsavsky on their second to set up running back Tim Worley's nine-yard touchdown run which came on a fourth-and-one situation to set the tone for a 26-23 overtime win.

Both teams then added three field goals each before the Oilers staged a fourth-guarter comeback.

Quarterback Warren Moon hit wide receiver Ernest Givins with touchdown passes of 19 and nine yards to put Houston ahead 23-16 with 6:02 left in the game. The Steelers then marched 82 yards on 11 plays, including a 22-yard reverse by wide receiver Dwight Stone, to tie the score at 23-23 with 46 seconds remaining.

In overtime, Pittsburgh got the ball first but was forced to punt after three plays, giving Houston possession at their own 45-yard line. On the Oilers' first play, running back Lorenzo White ran left and fumbled when hit by cornerback Rod Woodson, who recovered the ball at the Houston 46. Five plays later, Gary Anderson booted a 50-yard field goal to end the game at 3:26 of overtime.

Anderson's field goal broke two Steelers postseason records, for most in a game (four) and longest. Running back Merril Hoge became the second Steelers running back to rush for 100 yards in a postseason game, while the Oilers' Givins finished with 11 receptions for 136 yards and two touchdowns.

GAME SUMMARY

STEELERS Oilers		S	7 0	3 6	3 3	10 14	3 0	26 23
TEAM	Q	PLAY					DRIVE	SCORE
PIT	1	Worley 9 ru	un (Ander	son kick)			5-32, 12:07	7-0
HOU	2	Zendejas	26 FG				18-87, 5:53	7-3
HOU	2	Zendejas	35 FG				5-24, 8:50	7-6
PIT	2	Anderson	25 FG				8-78, 13:03	10-6
HOU	3	Zendejas	26 FG				4-6, 3:30	10-9
PIT	3	Anderson	30 F G				7-30, 11:55	13-9
PIT	4	Anderson	Anderson 48 FG 9-33, 0:30 16-9					
HOU	4	Givins 18 pass from Moon (Zendejas kick) 10-80, 5:46 16-16					16-16	
HOU	4	Givins 9 pass from Moon (Zendejas kick) 5-38, 8:58 16				16-23		
PIT	4	Hoge 2 run	(Anderso	on kick)			11-82, 14:14	23-23
PIT	5	Anderson	50 FG				5-14, 3:26	26-23
	TEAM STATISTICS INDIVIDUAL STATISTICS							

Steelers	Oilers
17 (8-9-0)	22 (2-18-2)
-14 (21%)	8-18 (44%)
289	380
64-4.5	73-5.2
177	65
30-5.9	25-2.6
112	315
33-15-0	48-29-0
6-25.3	4-33.0
1-1	3-2
5-40	8-45
	17 (8-9-0) -14 (21%) 289 64-4.5 177 30-5.9 112 33-15-0 6-25.3 1-1

RUSHING: Pit. - Hoge 17-100, 1 TD; Worley 11-54, 1 TD; Stone 1-22; Brister 1-1. Hou. Pinkett 8-26; White 7-13; Rozier 5-12; Moon 3-12; Highsmith 2-2.

PASSING: Pit. - Brister 33-15-0 127. Hou. -Moon 48-29-0 315, 2 TD.

RECEIVING: Pit. - Worley 4-23; Mularkey 3-40; Hoge 3-26; Lipps 3-24; HIII 1-7; Stock 1-7. Hou. - Givins 11-136 2 TD; Hill 6-98; Pinkett 3-24; Highsmith 3-21; Jeffires 3-16; Duncan 2-15; Rozier 1-5.

1989 Divisional Playoff Denver 24, Pittsburgh 23 January 7, 1990 (75,868)

DENVER — The Steelers dominated Denver throughout the game before falling behind by one point with 2:27 remaining, and suffered a 24-23 loss. A fumbled snap from shotgun formation on third down led to the defeat and eliminated them from advancing to the AFC Championship game.

The Steelers produced a season-high 404 offensive yards including 180 total yards by running back Merril Hoge, but Denver marched 71 yards in nine plays on a fourth-quarter drive for the winning touchdown.

The Steelers had a lead throughout the game, opening with the first of Gary Anderson's three field goals. In the second quarter, Hoge swept left end untouched for a seven-yard touchdown run that extended the Steelers' lead to 10-0 and capped a 93-yard drive that began with a 45-yard run by Hoge.

The Broncos responded with a 12-play, 75-yard drive with running back Melvin Bratton scoring the first of his two one-yard touchdown runs.

Wide receiver Louis Lipps gave Pittsburgh a 10-point lead again with a nine-yard touchdown catch from Bubby Brister, but the Broncos tied the score at 17-17 on wide receiver Vance Johnson's 37-yard reception. Anderson's 35- and 32-yard field goals extended the Steelers' lead to six before Bratton's touchdown and the PAT put Denver ahead, 24-23.

Hoge became the first Steelers player to have consecutive 100yard rushing games in postseason as he ran 10 times for 100 yards in the first half. Anderson set a team record with his seventh consecutive field goal in postseason, while Brister's 65.5 percent completion rate (19 of 29) was the fourth highest in team history for a game.

GAME SUMMARY								
STEELERS Broncos		3 14 3 0 10 7		3 7	23 24			
TEAM	Q	PLAY			DRIVE	SCORE		
PIT	1	Anderson 32 FG			13-65	3-0		
PIT	2	Hoge 7 run (Anderson k	5-93	10-0				
DEN	2	Bratton 1 run (Treadwe		12-75	10-7			
PIT	2	Lipps 9 pass from Briste	kick)	12-77	17-7			
DEN	2	Treadwell 43 FG		3-41	17-10			
DEN	3	Johnson 37 pass from	dwell kick)	1-37	17-17			
PIT	3	Anderson 35 FG		10-62	20-17			
PIT	4	Anderson 32 FG			10-34	23-17		
DEN	4	Bratton 1 run (Treadwell kick) 9-71 23-24						

TEAM STATISTICS

	Steelers	Broncos
First Downs	19 (7-12-0)	19 (8-9-2)
Third Downs	9-15 (60%)	6-10 (60%)
Total Net Yard	s 404	364
Plays-Avg.	61-6.6	52-7.0
Rushing Yards	s 175	138
AttAvg.	32-5.5	31-4.5
Passing Yards	229	226
PassAttCon	np. 29-19-0	20-12-1
Punts-Avg.	2-43.0	4-37.5
Fumbles-Lost	2-2	1-0
Penalties-Yds	8-50	2-19

INDIVIDUAL STATISTICS

RUSHING: Pit. - Hoge 16-120, 1 TD; Worley 13-50; Brister 2-4; Lipps 1-1. Den. - Humphrey 18-85; Elway 7-44; Sewell 1-6; Bratton 4-3, 2 TD; Winder 1-0.

PASSING: Pit. - Brister 29-19-0 229, 1 TD. Den. - Elway 20-12-1 239, 1 TD.

RECEIVING: Pit. - Hoge 8-60; Lipps 3-29, 1 TD; Stone 3-18, Mularkey 2-36; Worley 1-33; Stock 1-30; Thompson 1-23. Den. - Jackson 5-111; Johnson 3-85, 1 TD; Young 2-22; Nattiel 1-15; Humphrey 1-6.

1992 AFC Divisional Playoff
Buffalo 24, Pittsburgh 3
January 9, 1993
(60.407)

PITTSBURGH — Ten years to the day since their last home playoff game, the Steelers fell victim to turnovers and a tough Buffalo defense in front of a then-Three Rivers Stadium-record crowd of 60,407, for a 24-3 loss.

Gary Anderson's 38-yard field goal on their first drive was the extent of Pittsburgh's scoring as Neil O'Donnell threw two interceptions, fumbled once and was sacked seven times in his first action since December 6.

The Bills' first touchdown came on a one-yard pass from Frank Reich to offensive lineman Mitch Frerotte while the Steelers lost two interceptions and a fumble in the first half to fall behind 7-3. Buffalo scored on their first three possessions of the second half while the Steelers punted twice, failed to convert a fourth-down attempt and gave the ball up on downs following an aborted field goal try on their four second-half drives.

A turning point in the game came in the middle of the third quarter when left cornerback Richard Shelton stepped in front of Don Beebe but was unable to make the interception with an open field in front of him. James Lofton caught a 17-yard scoring pass on the next play to give the Bills a 14-3 lead.

The Steelers got inside the Buffalo 20 only twice and got a field goal, but Buffalo capitalized with three touchdowns on three trips inside the Pittsburgh 20.

Thurman Thomas was held to 54 yards rushing although Kenneth Davis gained 104 yards on 10 carries. Barry Foster countered with 104 yards on 20 carries in his first postseason game.

GAME SUMMARY

Bills STEELERS		0 3	7 0	7 0	10 0	24 3
TEAM	Q	PLAY			DRIVE	SCORE
PIT	1	Anderson 38 FG			9-33, 4:32	3-0
BUF	2	Frerotte 1 pass from Rei	ich (Christie	kick)	9-59, 4:31	3-7
BUF	3	Lofton 17 pass from Rei	ch (Christie	kick)	13-80, 6:44	3-14
BUF	4	Christie 43 FG (Christie	kick)		10-44, 5:49	3-17
BUF	4	Gardner 1 run (Christie k	(ick)		8-86.5:20	3-24

TEAM STATISTICS

	Bills	Steelers
First Downs 19	9 (7-11-1)	18 (7-10-1)
Third Downs 8-	14 (57%)	6-12 (50%)
Total Net Yards	325	240
Plays-Avg.	63-5.2	63-3.8
Rushing Yards	169	129
AttAvg.	39-4.3	27-4.8
Passing Yards	156	111
PassAttComp.	23-16-0	29-15-2
Punts-Avg.	4-42.3	3-37.3
Fumbles-Lost	0-0	4-1
Penalties-Yds.	4-33	2-23

INDIVIDUAL STATISTICS

RUSHING: Pit. – Foster 20-104; O'Donnell 4-26; Thompson1-3; Stone 1(-4); Royals 1-0. Buf. – Thomas 19-54; Gardner 7-22, 1 TD; Davis 10-104; Reed 1-(-8); Reich 2-(-3).

PASSING: Pit. – O'Donnell 29-15-2, 163. Buf. – Reich 23-16-0, 160, 2 TD.

RECEIVING: Pit. – Mills 8-93; Davenport 3-54; Stone 1-9; Foster 3-7. Buf. – Metzelaars 2-11; Beebe 6-72; Thomas 3-25; Frerotte1-1, 1 TD; Lofton 2-29 1 TD; McKeller 2-22.

1993 Wild Card Game Kansas City 27, Pittsburgh 24 (OT) January 8, 1994 (74,515)

KANSAS CITY — The Steelers never trailed until Nick Lowery's 32-yard field goal 11:03 into overtime clinched the 27-24 Kansas City win.

Scoring on their first drive, Pittsburgh held a 10-point lead at halftime before the Chiefs came back with 17 second-half points, tying the Steelers at 17-17 in the fourth quarter and at 24-24 with 1:43 left in the game.

The final tying touchdown was set up on a blocked punt by the Chiefs' Keith Cash, which was returned 31 yards by Fred Jones to the Pittsburgh nine-yard line.

From there, on fourth-and-goal, Joe Montana found Tim Barnett in the back of the end zone with his only touchdown pass.

The Steelers were then forced to punt again, and the Chiefs drove to the Pittsburgh 25 with an opportunity to take the lead, but Lowery's 43-yard field goal try was wide right with 12 seconds remaining.

In overtime, both teams punted on their first possession before Kansas City marched 66 yards in 11 plays to the Pittsburgh 14, setting up Lowery's game-winner.

Neil O'Donnell threw three touchdown passes, one each to tight ends Adrian Cooper and Eric Green as well as wide receiver Ernie Mills, while completing 23-of-42 attempts for 286 yards. Despite throwing incomplete on his first seven passes, Montana completed 28 of 42 for 276 yards and was sacked four times, three by Gerald Williams.

The Steelers converted nine of 19 third-down plays with a good mix of runs and passes, and had a possession advantage of 32:08 to 27:52 in regulation, but the Chiefs held the ball for 8:13 in overtime and limited the Steelers to just 2:50.

GAME S	UMMARY
--------	--------

STEELERS		S 7	10	0	7	0	24
Chief	s	7	0	3	14	3	27
TEAM	Q	PLAY				DRIVE	SCORE
PIT	1	Cooper 10 pass fro	om O'Donnell	(Anderson k	ick)	9-66, 5:00	7-0
KC	1	Birden 23 pass fro	Birden 23 pass from Krieg (Lowry kick)			7-75, 2:21	7-7
PIT	2	Anderson 30 FG			15-63, 7:05	10-7	
PIT	2	Mills 26 from O'Do	Mills 26 from O'Donnell (Anderson kick)			6-51, 0:37	17-7
KC	3	Lowery 23 FG	Lowery 23 FG			11-49, 5:11	17-10
KC	4	Allen 2 run (Lower	Allen 2 run (Lowery kick)			9-80, 5:18	17-17
PIT	4	Green 22 pass from	m O'Donnell (Anderson ki	ck)	9-74, 4:47	24-17
KC	4	Barnett 7 pass from	n Montana (Lo	owery kick)		4-9, 0:46	24-24
KC	5	Lowery 32 FG				11-66, 5:59	24-27

TEAM STATISTICS

	Steelers	Chiefs
First Downs	21 (5-15-1)	28 (7-19-2)
Third Downs	9-19 (47%)	4-13 (31%)
Total Net Yards	369	401
Plays-Avg.	80-4.6	81-5.0
Rushing Yards	97	125
AttAvg.	35-2.8	33-3.8
Passing Yards	272	276
PassAttComp). 42-23-0	44-29-0
Punts-Avg.	7-38.3	6-44.8
Fumbles-Lost	1-0	0-0
Penalties-Yds.	5-40	5-25

INDIVIDUAL STATISTICS

RUSHING: Pit. – Thompson 25-60; Hoge 6-27; Stone 3-11; O'Donnell 1-(-1). K.C. – Allen 21-67 1 TD; Anders 5-27; Montana4-13; McNair 2-9; Jones 1-9.

PASSING: Pit. – O'Donnell 42-23-0, 286 3 TD. K.C. – Montana 43-28-0, 276 1 TD; Krieg 1-1-0, 23 1 TD.

RECEIVING: Pit. – Graham 7-96; Mills 4-60, 1 TD; Hoge 3-43; Stone 3-36; Thompson 3-4; Green 2-37, 1 TD; Cooper 1-10, 1 TD. K.C. – Cash 7-56; Birden 6-72, 1 TD; Allen 4-29; Anders 3-30; Barnett 3-30, TD; Davis 2-47; Hayes 2-11; Hughes 1-15; McNair 1-9.

1994 AFC Divisional Playoff Pittsburgh 29, Cleveland 9 January 7, 1995 (58,185)

PITTSBURGH — Pittsburgh scored on its first three possessions on drives of 65, 53 and 74 yards en route to a 29-9 victory at Three Rivers Stadium.

The Browns made it 17-3 with a 22-yard Matt Stover field goal. Pittsburgh got one more opportunity when Tim McKyer intercepted Vinny Testaverde on the Cleveland 27 yard-line and returned it to the six, with 46 seconds remaining in the half. Three plays later, Pittsburgh took a 24-3 halftime lead when Neil O'Donnell hit Yancey Thigpen for a nine-yard grab.

The Steelers added a 40-yard Anderson field goal in the third quarter and a safety by Carnell Lake in the fourth quarter.

Cleveland drove into Pittsburgh territory just three times in 12 possessions. The Steelers outgained Cleveland 424 yards to 186, 23 first downs to 10 and had 42:27 to 17:33 advantage in time of possession.

The victory was Pittsburgh's first playoff win in five years.

GAME SUMMARY

Browns STEELERS		S 3) 3	3 21	0 3	6 2	9 29
TEAM	Q	PLAY				DRIVE	SCORE
PIT	1	Anderson 29 FG				13-65, 7:20	3-0
PIT	2	Green 2 pass from O'De	onnell (Anc	lerson kick)		8-53, 4:37	10-0
PIT	2	Williams 26 run (Anders	son kick)			6-74, 3:10	17-0
CLE	2	Stover 22 FG				6-25, 2:27	17-3
PIT	2	Thigpen 9 pass from O'	Donnell (A	nderson kick)		3-6, 0:20	24-3
PIT	3	Anderson 40 FG				14-72, 7:52	27-3
CLE	4	McCardell 20 pass from	n Testaverd	e (pass failed))	3-73, 0:43	27-9
PIT	4	Testaverde sacked by L	ake for a s	afety		-	29-9

TEAM STATISTICS

Browns Steelers 23 (14-9-0) First Downs 10 (3-6-1) Third Downs 2-11 (18%) 8-15 (53%) Fourth Downs 1-2 (50%) 0-0 (0%) Total Net Yards 186 424 75-5.7 Plays-Avg. 50-3.7 Rushing Yards 55 238 Att.-Avg. 51-4.7 17 - 3.2Passing Yards 131 186 Sacked by Opp. 2-13 0-0 Pass.-Att.-Comp. 31-13-2 23-16-0 Punts-Avg. 5-38 5-38.2 Penalties 2-17 4-50 Fumbles-Lost 0-0 2-1 Time of Poss. 17:33 42:27

INDIVIDUAL STATISTICS

RUSHING: Cle. - Byner 9-43; Hoard 3-8; Metcalf 5-4. Pit. - Foster 24-133; Morris 22-60; Williams 2-43, 1 TD; Tomczak 3-2.

PASSING: Cle. - Testaverde 31-13-2, 144, 1 TD. Pit. - O'Donnell 23-16-0, 186, 2 TD.

RECEIVING: Cle. - Jackson 3-47; McCardell 3-47, 1 TD; Metcalf 2-18; Carrier 2-8; Byner 1-14; Hoard 1-5; Kinchen 1-5. Pit. - Mills 5-117; Williams 4-20; Green 3-21, 1 TD; Hastings 2-18; Thigpen 2-10, 1 TD.

1994 AFC Championship San Diego 17, Pittsburgh 13 January 15, 1995 (61,545)

PITTSBURGH — The Chargers used a goal-line stand in the final two minutes to deal Pittsburgh a heart-breaking 17-13 loss before a record crowd of 61,545 at Three Rivers Stadium.

Pittsburgh opened the game with a 13-play, 67-yard drive to take a 7-0 lead. Twice the Steelers advanced inside San Diego's 20-yard line but only came away with two Gary Anderson field goals.

Pittsburgh led 13-3 until midway through the third quarter when Chargers' quarterback Stan Humphries connected with Alfred Pupunu for a 43-yard score.

The Steelers, who nearly doubled San Diego's offensive output in all categories, didn't fall behind until there were less than six minutes remaining in the game. A San Diego false start penalty on Harry Swayne nullified a third-down defensive stand to give the Chargers one more chance. On third-down and in need of 14 yards, Humphries hit Tony Martin with a 43-yard score with Tim McKeyer in coverage to give the Chargers a 17-13 lead.

The Steelers began their final drive at their 17 yard-line to the Chargers' three. On fourth down and three yards, San Diego linebacker Dennis Gibson batted down the scoring strike intended for Barry Foster. San Diego controlled the clock for the game's final minute.

GAME SUMMARY

Chargers STEELERS		0 7	3 3	7 3	7 0	17 13
TEAM	Q	PLAY			DRIVE	SCORE
PIT	1	Williams 16 run (Anders	13-67, 7:32	7-0		
SD	2	Carney 20 FG			6-77, 3:11	7-3
PIT	2	Anderson 39 FG	12-51, 3:32	10-3		
PIT	3	Anderson 23 FG			9-50, 3:22	13-3
SD	3	Pupunu 43 pass from Humphries (Carney kick)			5-64, 2:34	13-10
SD	4	Martin 43 pass from Hur	ney kick)	8-80, 4:44	13-17	

TEAM STATISTICS

INDIVIDUAL STATISTICS

Chargers Steelers First Downs 13 (4-8-1) 22 (4-17-1) Third Downs 3-11 (27%) 11-20 (55%) 0-0 (0%) 2-3 (67%) Fourth Downs 226 Total Net Yards 415 80-5.2 47-4.8 Plays-Avg. Rushing Yards 66 66 Att.-Avg. 24-2.8 26-2.5 Passing Yards 160 349 Sacked by Opp. 1-5 0-0 54-32-0 Pass.-Att.-Comp. 22-11-1 Punts-Avg. 5-38.4 5-44.4 3-15 8-111 Penalties Fumbles-Lost 0-0 3-1 Time of Poss. 22:47 37:13 RUSHING: S.D. - Means 20-69; Humphries 4-(-3). Pit. - Foster 20-47; Williams 3-16; Morris 2-2; O'Donnell 1-1.

PASSING: S.D. - Humphries 22-11-1, 165, 2 TD. Pit. - O'Donnell 54-32-0, 349, 1 TD.

RECEIVING: S.D. - Pupunu 4-76, 1 TD; Means 2-19; Jefferson 2-16; Martin 1-43, 1 TD; Mitchell 1-19; 1-(-8). Pit. - Mills 8-106; Williams 7-45, 1 TD; Hastings 5-55; Green 4-80; Thigpen 3-35; Foster 3-12; Hayes 1-16; Morris 1-0. 1995 AFC Divisional Playoff Pittsburgh 40, Buffalo 21 January 6, 1996 (59,072)

PITTSBURGH — The Pittsburgh Steelers dealt the Buffalo Bills their worst postseason loss in non-Super Bowl play with a 40-21 defeat in Three Rivers Stadium.

Pittsburgh scored on five of their seven first-half possessions, including touchdowns by John L. Williams and Ernie Mills on their first two drives. Buffalo added a Thurman Thomas touchdown at 49 seconds before the half, but Pittsburgh closed the half with Norm Johnson's third field goal to take a 23-7 halftime lead.

It seemed the game might turn into a rout when Pittsburgh marched to the Bills' four yard-line on the first possession of the second half, but the drive ended with a Greg Evans interception.

The Steelers added a record (tied) fourth field goal by Norm Johnson in the third quarter to take a 19-point lead.

Buffalo battled back with a touchdown pass from Jim Kelly to Thurman Thomas to cut the lead to less than a touchdown with over 11 minutes remaining in the game. Pittsburgh responded with a 76-yard drive that included key third-down receptions by Yancey Thigpen for 21 yards and Andre Hastings for 17 yards. Bam Morris finished off the drive with a 13-yard touchdown run.

Interceptions by Jerry Olsavsky and Levon Kirkland ended the Bills' next two drives, the latter at the Bills' 17 yard-line. Four plays later, the Steelers added a second Bam Morris touchdown and gained a 40-21 advantage at the two-minute warning.

The 40 points scored tied a then Steelers postseason game high (40, Dec. 19, 1976 at Baltimore). The offense ran 78 plays, second most all-time postseason, and the line allowed no sacks for the 12th time in postseason history.

GAME SUMMARY

Bills STEELERS		0 7	7 16	7 3	7 14	21 40
TEAM	Q	PLAY			DRIVE	SCORE
PIT	1	Williams 1 run (Johns	son kick)		9-76, 5:31	7-0
PIT	2	Mills 10 pass from O'	Donnell (Johns	son kick)	10-58, 5:23	14-0
PIT	2	Johnson 45 FG			5-16, 1:14	17-0
PIT	2	Johnson 38 FG			4-8, 1:43	20-0
BUF	2	Thomas 1 run (Christ	ie kick)		4-49, 0:55	20-7
PIT	2	Johnson 34 FG			5-53, 0:38	23-7
PIT	3	Johnson 39 FG			4-4, 0:56	26-7
BUF	3	Cline 2 pass from Var	n Pelt (Christie	kick)	4-42, 2:00	26-14
BUF	4	Thomas 9 pass from Kelly (Christie kick)			6-36, 2:46	26-21
PIT	4	Morris 13 run (Johnson kick)		9-76, 5:07	33-21	
PIT	4	Morris 2 run (Johnson kick)			4-23, 1:48	40-21

TEAM STATISTICS

Bills Steelers First Downs 18 (6-11-1) 23 (8-15-15) Third Downs 3-12 (25%) 5-16 (31%) Fourth Downs 0-0 (0%) 0-0 (0%) Total Net Yards 250 409 Plays-Avg. 62-4.0 78-5.2 Rushing Yards 94 147 21-4.5 Att.-Avg. 43-3.4 Passing Yards 156 262 Sacked by Opp. 2-6 0-0 Pass.-Att.-Comp. 39-18-3 35-19-2 Punts-Avg. 5-39.8 5-32.8 Penalties 5-25 5-41 Fumbles-Lost 3-1 1-0 21:56 38:04 Time of Poss.

INDIVIDUAL STATISTICS

RUSHING: Buf. - Thomas 13-46, 1 TD; Tasker 1-40; Holmes 4-14; Van Pelt 2-8; Mohr 1-(-14). Pit. - Morris 25-106, 2 TD; Pegram 8-33; Stewart 1-5; Williams 4-3, 1 TD; Mills 1-3; O'Donnell 4-(-3).

PASSING: Buf. - Kelly 29-14-3, 135, 1 TD; Van Pelt 10-4-1, 27, 1 TD. Pit. - O'Donnell 35-19-2, 262, 1 TD.

RECEIVING: Buf. - Johnson 5-28; Cline 3-36, 1 TD; Brooks 3-28; Thomas 3-12, 1 TD; Tasker 2-38; Reed 2-20. Pit. - Mills 5-66, 1 TD; Thigpen 3-77; Hastings 3-39; Stewart 2-27; Pegram 2-21; Morris 2-7; Hayes 1-17; Williams 1-8.

1995 AFC Championship Pittsburgh 20, Indianapolis 16 January 14, 1996 (61,062)

PITTSBURGH — The Pittsburgh Steelers exorcised the demons of the 1994 AFC Championship game with a 20-16 heart-stopper over the Indianapolis Colts to advance to the Super Bowl.

For the second straight year it was a pass on the game's final play that determined Pittsburgh's Super Bowl future. A Hail Mary pass by Colts' quarterback Jim Harbaugh to Aaron Bailey was batted away by DB Randy Fuller to send the Steelers to Arizona.

The game was reminiscent of the 1995 AFC Championship game. The Steelers had a 10-6 advantage at halftime with a fivevard touchdown pass from Neil O'Donnell to Kordell Stewart in the closing seconds of the half and a first guarter Norm Johnson field goal.

The Colts' scoring came from the foot of kicker Cary Blanchard. Indianapolis added a third field goal on their opening drive in the third quarter to pull within one point.

The Steelers countered with a second Norm Johnson field goal, but found themselves behind 16-13 after Jim Harbaugh hit Floyd Turner for a 47-yard touchdown strike with 8:46 remaining in the game.

The Steelers and the Colts traded punts as the clock slipped to 3:03 and Pittsburgh took over the ball at their own 33 yard-line. After a fourth-down reception by Andre Hastings, O'Donnell hit Ernie Mills along the right sideline for a 37-yard gain to advance to the Colts' one-yard line. Two plays later, Bam Morris punched in the go-ahead touchdown.

However, the Colts weren't ready to be corralled. Starting at his own 16-yard line, Jim Harbaugh led Indianapolis to the Pittsburgh 29-yard line before throwing the "Hail Mary" pass with just five seconds left in the game.

GAME SUMMARY								
Colts 3 3 3 STEELERS 3 7 3						7 7	16 20	
TEAM	Q	PLAY				DRIVE	SCORE	
IND	1	Blanchard 34 FG				4-7, 1:58	0-3	
PIT	1	Johnson 31 FG				11-40, 5:53	3-3	
IND	2	Blanchard 36 FG				17-80, 7:27	3-6	
PIT	2	Stewart 5 pass from	n O'Donne	ell (Johnson kick	()	10-61, 5:03	10-6	
IND	3	Blanchard 37 FG	Blanchard 37 FG 10-61, 5:03 10-9					
PIT	3	Johnson 36 FG 7-44, 3:17 13-9					13-9	
IND	4	Turner 47 pass from Harbaugh (Blanchard kick) 4-70, 2:11 13-16						
PIT	T 4 Morris 1 run (Johnson kick) 8-67, 1:29 20-16						20-16	

TEAM STATISTICS Colto

Pena Fumbles-Lost

Time of Poss

	STATIS	TICS
VIDUAL		1100

	COILS	Steelers	RU.
First Downs 16	6 (4-12-0)	21 (6-12-3)	29; C
Third Downs 5-	15 (33%)	6-14 (43%)	10-46
Fourth Downs 1-	1 (100%)	1-1 (100%)	Mills
Total Net Yards	186	285	
Plays-Avg.	50-3.7	66-4.3	PAS
Rushing Yards	83	80	Warre
AttAvg.	23-3.6	24-4.3	TD.
Passing Yards	245	205	
Sacked by Opp.	3-22	1-0	REC
PassAttComp.	34-21-0	41-25-1	37; T
Punts-Avg.	4-50	4-38.8	Baile
Penalties	5-57	4-25	Morri

1-0

30:36

Stoolors

0-0

29:24

RUSHING: Ind. - Warren 15-53; Harbaugh 6-Crockett 1-2; Humphrey 1-(-1). Pit. - Pegram 6; Stewart 4-12; Morris 7-9; Williams 1-6; 1-5; O'Donnell 1-2.

SSING: Ind. - Harbaugh 33-21, 267, 1 TD; ren 1-0-0. Pit. - O'Donnell 41-25-1, 205, 1

CEIVING: Ind. - Dawkins 7-96; Warren 7-Furner 3-73; Crockett 2-22; Dilger 1-30; ey 1-9. Pit. - Thigpen 6-65; Williams 4-21; is 4-11; Mills 3-52; Hastings 3-21; Stewart 2-18; Holliday 1-8; Bruener 1-6; Pegram 1-3.

1996 AFC Wild Card Game Pittsburgh 42, Indianpolis 14 December 29, 1996 (61,062)

PITTSBURGH — The Steelers overcame two first-half turnovers to score the most points in Steelers playoff history and the team's most decisive postseason win in 18 years with a 42-14 victory against Indianapolis.

The team scored the game's first 13 points and final 29 with a ground attack that ranked fourth in Steelers postseason history.

The Steelers took a 10-0 lead with Norm Johnson field goal and Kordell Stewart's one-yard touchdown scamper that was set up by a Jahine Arnold 31-yard punt return. Pittsburgh added a 50vard Johnson field goal to start the second guarter.

Indianapolis responded with 14 unanswered points for a 14-13 halftime lead.

Pittsburgh regained the momentum on the opening drive of the second half. Starting from their own nine-yard line, the Steelers marched 91 yards in 16 plays while running 9:30 off the clock. The drive ended with a Jerome Bettis touchdown and a Stewart to John Farquhar two-point conversion.

The Steelers offense churned out 228 yards in the second half, while the defense held the Colts to 22 second-half yards and two first downs. Included in the Steelers three fourth-quarter touchdowns was Witman's 31-yard rushing touchdown which was his first NFL touchdown and second-longest postseason touchdown run in Steelers' history.

Five rushing touchdowns was a single-game postseason record. It was the fourth time in a Steeler playoff history they had a 100-yard rusher and 100-yard receiver in a game. The Steelers' 42 points was their highest point total in the postseason.

GAME SUMMARY

Colts014STEELERS103		0 8	0 21	14 42	
TEAM	Q	PLAY		DRIVE	SCORE
PIT	1	Johnson 29 FG		8-51, 3:26	3-0
PIT	1	Stewart 1 run (Johnson kick)	4-31, 1:39	10-0	
PIT	2	Johnson 50 FG		7-26, 2:25	13-0
IND	2	Daniels 59 interception return (Blanchar	d kick)	-	13-7
IND	2	Bailey 9 pass from Harbaugh (Blanchard	l kick)	4-60, 1:50	13-14
PIT	3	Bettis 1 run (Stewart pass to Farquhar)		16-91, 9:30	21-14
PIT	4	Bettis 1 run (Johnson kick)		5-18, 2:13	28-14
PIT	4	Witman 31 run (Johnson kick)		5-71, 2:39	34-14
PIT	4	Stewart 3 run (Johnson kick)		7-40, 3:14	42-14

TEAM STATISTICS

	Colts	Steelers
First Downs	8 (0-7-1)	24 (16-7-1)
Third Downs 5	-15 (33%)	6-12 (50%)
Fourth Downs	0-1 (0%)	0-0 (0%)
Total Net Yards	146	407
Plays-Avg.	52-2.8	73-5.6
Rushing Yards	41	231
AttAvg.	15-2.7	51-4.5
Passing Yards	105	176
Sacked by Opp.	4-35	0-0
Pass AttComp.	33-13-1	22-14-2
Punts-Avg.	8-42.4	2-41.5
Penalties	6-30	3-19
Fumbles-Lost	1-1	2-1
Time of Poss.	22:24	37:36

INDIVIDUAL STATISTICS

RUSHING: Ind. - Faulk 9-25; Groce 2-11; Harbaugh 3-6; Warren 1-(-1). Pit. - Bettis 25-102, 2 TD; Stewart 9-48, 2 TD; Witman 7-48; 1 TD; McAfee 5-21; Hastings 2-7; Mills 1-4; Lester 1-2; Tomczak 1-(-1).

PASSING: Ind. - Harbaugh 32-12-1, 134, 1 TD; Justin 1-1-0, 6. Pit. - Tomczak 21-13-2, 176; Stewart 1-1-0, 0.

RECEIVING: Ind. - Harrison 3-71; Stablein 3-28; Faulk 3-10; Dawkins 2-18; Baily 1-9, 1 TD; Dilger 1-4. Pit. - Johnson 5-109; Hastings 3-30; Botkin 2-26; Lester 2-7; Bettis 1-4; McAfee 1-0.

1996 AFC Divisional Playoff New England 28, Pittsburgh 3 January 5, 1997 (60, 188)

FOXBORO, Mass. - The Steelers playoff hopes ended on a fog enshrouded field in Foxboro and a 28-3 defeat.

It was a game of big plays from the opening drive. Unfortunately, the Patriots made them and scored on three of their first four possessions.

Quarterback Drew Bledsoe hit Terry Glenn for a 53-yard gain against Rod Woodson on New England's first play from scrimmage. One play later, Curtis Martin made the score, 7-0.

The Steelers second possession ended with their second punt. New England used a short field to gain a 14-0 lead with a Bledsoe to Keith Byars 34-vard touchdown reception.

New England added an exclamation point when Martin broke a 78-vard touchdown run to open the second quarter. Pittsburgh's struggling offense gained just 29 yards in 13 plays in three firstquarter possessions. They fared no better in the second quarter, converting just one of seven third-down plays.

Jerome Bettis, despite two pulled groin muscles, tried to carry the ground attack. The Steelers turned a Chad Brown interception into a Norm Johnson field goal, giving them their only points of the day. But two second-half interceptions, including one that led to a third Martin touchdown, kept the Steelers from making a rally.

GAME SUMMARY

STEELERS Patriots		0 14	0 7	3 0	0 7	3 28	
TEAM	Q	PLAY			DRIVE	SCORE	
NE	1	Martin 2 run (Vinatieri k	Martin 2 run (Vinatieri kick)			0-7	
NE	1	Byars 34 pass from Bledsoe (Vinatieri kick)			4-59, 1:59	0-14	
NE	2	Martin 78 run (Vinatieri kick)			1-78, 0:12	0-21	
PIT	3	Johnson 29 FG			5-26, 2:50	3-21	
NE	4	Martin 23 run (Vinatieri	kick)		6-61, 3:49	3-28	

TEAM STATISTICS

	Steelers	Patriots
First Downs	12 (7-5-0)	17 (9-6-2)
Third Downs 3-	18 (17%)	5-13 (38%)
Fourth Downs 2	2-4 (50%)	0-1 (0%)
Total Net Yards	213	346
Plays-Avg.	69-3.1	60-5.8
Rushing Yards	123	194
AttAvg.	27-4.6	32-6.1
Passing Yards	90	152
Sacked by Opp.	3-20	2-15
PassAttComp.	39-16-2	26-15-2
Punts-Avg.	9-42	7-43.6
Penalties	3-15	2-21
Fumbles-Lost	0-0	0-0
Time of Poss.	28:39	31:21

INDIVIDUAL STATISTICS RUSHING: Pit. - Bettis 13-43; McAfee 5-30; Tomczak 2-20: Stewart 4-19: Witman 3-11. N.E.

- Martin 19-166, 3 TD; Meggett 2-18; Byars 2-8; Greier 5-7; Zolak 3-(-4); Bledsoe 1(-2)

PASSING: Pit. - Tomczak 29-16-2, 110; Stewart 10-0-0. N.E. - Bledsoe 24-14-2, 164, 1 TD; Zolak 2-1-0, 3.

RECEIVING: Pit. - Hastings 5-35; Botkin 2-20; Arnold 2-16; Mills 2-15; McAfee 2-7; Bettis 2-(-1); Witman 1-(-2). N.E. - Byars 4-53, 1 TD; Glenn 3-69; Coates 3-18; Jefferson 3-18; Martin 2-9.

1997 AFC Divisional Playoff Pittsburgh 7, New England 6 January 3, 1998 (61, 228)

PITTSBURGH — The Steelers defeated the New England Patriots for the second time in three weeks, 7-6, in the AFC Divisional Playoff.

Pittsburgh forced four turnovers, including two in the final 1:44 of the game, and advanced to the AFC Championship for the third time in four years.

The Steelers struck early when Kordell Stewart scampered around left end and raced 40 yards for a touchdown on the team's opening possession with 9:49 left in the first guarter. The drive began when rookie cornerback Chad Scott intercepted guarterback Drew Bledsoe and returned it 27 yards to the Steelers 38.

New England was limited to a pair of short field goals by Adam Vinatieri and fell two games short of a return to the Super Bowl.

Linebacker Jason Gildon recovered a pair of fumbles for the Steelers. The second recovery came after backup left end Mike Vrabel stripped Bledsoe of the ball, and Gildon pounced on it at the Pittsburgh 34 with 1:44 to play.

The Patriots got back the ball in the final seconds before linebacker Levon Kirkland intercepted a long pass by Bledsoe to seal the win.

GAME SUMMARY

Patriots STEELERS		0 7	3 0	0 0	3 0	6 7
TEAM	Q	PLAY			DRIVE	SCORE
PIT	1	Stewart 40 run (Johnson kick)			8-62, 3:41	7-0
NE	2	Vinatieri 31 FG			10-65, 3:37	7-3
NE	4	Vinatieri 46 FG			10-52, 4:44	7-6

TEAM STATISTICS

	Patriots	Steelers
First Downs	15 (1-14-0)	16 (6-8-2)
Third Downs	6-15 (40%)	8-18 (44%)
Fourth Downs	0-0 (0%)	0-1 (0%)
Total Net Yards	280	279
Plays-Avg.	65-4.3	70-4.0
Rushing Yards	36	145
AttAvg.	19-1.9	37-3.9
Passing Yards	244	134
Sacked by Opp	. 2-20	2-0
Pass AttComp	. 44-23-2	31-14-1
Punts-Avg.	7-42	9-32.7
Penalties	7-68	5-41
Fumbles-Lost	2-2	0-0
Time of Poss.	24:23	35:37

INDIVIDUAL STATISTICS

RUSHING: Pit. - Stewart 11-68 1 TD; Bettis 25-67; McAfee 1-10. N.E. - Shaw 10-22; Cullors 7-18; Bledsoe 2(-4).

PASSING: Pit. - Stewart 31-14-1, 134. N.E. -Bledsoe 44-23-2, 264.

RECEIVING: Pit. - Hawkins 4-28; Thigpen 3-54; Johnson 3-28; Lester 2-3; Blackwell 1-14; Bettis 1-7. N.E. - Jefferson 9-104; Glenn 5-96; Brisby 3-37; Byars 2-1; Shaw 1-13; Brown 1-6; Gash 1-6; Cullors 1-1.

1997 AFC Championship Denver 24, Pittsburgh 21 January 11, 1998 (61,382)

PITTSBURGH — John Elway passed for two touchdowns in the final 1:47 of the first half to help Denver build a 24-14 lead, while the Broncos defense forced four turnovers by Pittsburgh quarterback Kordell Stewart to propel Denver to a 24-21 victory against the Steelers in the AFC Championship Game.

The Steelers, who were hosting the AFC Championship for the third time in four years under coach Bill Cowher, had a 14-7 lead after a Kordell Stewart 33-yard touchdown run in the first guarter.

Stewart was 6-of-17 for 69 yards with two interceptions in the first half. He finished 18-of-36 for 201 yards with three interceptions and a fumble.

The only score of the second half was a 15-yard touchdown pass from Stewart to Charles Johnson that pulled the Steelers within 24-21 with 2:46 left in the fourth guarter. The touchdown capped a 10-play, 79-yard drive in just 2:57.

Because Pittsburgh had all three timeouts left, Cowher opted not to attempt an on-side kick. But just after the two-minute warning on a third-and-six play, Elway drilled an 18-yard pass to tight end Shannon Sharpe to the Denver 33 with Jason Gildon in coverage. On the next play, Elway rolled right and flipped a 10-yard pass to Ed McCaffrey. Davis then broke off a 19-yard run with less than 50 seconds remaining to seal the win.

GAME SUMMARY

Brono STEEL			7 7	17 7	0 0	0 7	24 21
TEAM	Q	PLAY				DRIVE	SCORE
DEN	1	Davis 8 run (Elam kick)				6-72, 3:15	0-7
PIT	1	Stewart 33 run (Johnson kick)				6-65, 3:02	7-7
PIT	2	Bettis 1 run (Johnson kick)			11-68, 4:46	14-7	
DEN	2	Elam 43 FG			11-45, 4:22	14-10	
DEN	2	Griffith 15 pass from Elway (Elam kick)			5-80, 2:53	14-17	
DEN	2	McCaffrey 1 pass from Elway (Elam kick)			4-54, 0:30	14-24	
PIT	4	C. Johnson 14 pass	from Ste	ewart (Johnson k	ick)	10-79, 2:57	21-24

TEAM STATISTICS

	Broncos	Steelers
First Downs	23 (6-15-2)	23 (8-13-2)
Third Downs	8-14 (57%)	6-11 (55%)
Fourth Downs	0-0 (0%)	0- (0%)
Total Net Yards	345	354
Plays-Avg.	63-5.5	66-5.4
Rushing Yards	150	161
AttAvg.	30-5.0	27-6.0
Passing Yards	195	193
Sacked by Opp	. 2-15	3-8
PassAttCom	p. 31-18-1	36-18-3
Punts-Avg.	5-31.4	4-42
Penalties	4-21	4-71
Fumbles-Lost	2-1	1-1
Time of Poss.	30:01	29:59

INDIVIDUAL STATISTICS

RUSHING: Pit. - Bettis 23-104, 1 TD; Stewart 3-44, 1 TD; McAfee 1-12. Den. - Davis 26-139, 1 TD; Elway 2-9; Hebron 2-2.

PASSING: Pit. - Stewart 36-18-3, 201, 1 TD. Den. - Elway 31-18-1, 210, 3 TD.

RECEIVING: Pit. - Thigpen 6-92; Hawkins 4-30; Johnson 3-34; Blackwell 2-19; Bruener 1-16; Lester 1-7; Bettis 1-3. Den. - Smith 6-87; McCaffery 5-37, 1 TD; Sharpe 3-49; Griffith 2-26, 1 TD; Hebron 1-9; Davis 1-2.

2001 AFC Divisional Playoff
Pittsburgh 27, Baltimore 10
January 20, 2002
(63,976)

PITTSBURGH - The Steelers advanced to the AFC Championship Game by dominating the Baltimore Ravens during a 27-10 victory at Heinz Field.

Starting running back Jerome Bettis missed the game due to an adverse reaction to pain medication that he received prior to the game.

However, the Steelers' defense dominated the game, limiting Baltimore to only 22 yards rushing and 150 yards total, while intercepting Ravens guarterback Elvis Grbac three times, including two interceptions in the end zone by free safety Brent Alexander.

Steelers' cornerback Chad Scott intercepted Grbac's first pass of the game to set up Kris Brown's 21-yard field goal that gave Pittsburgh a 3-0 first guarter lead.

Pittsburgh extended their lead to 10-0 later in the quarter when running back Amos Zereoue capped a 51-yard drive with a oneyard touchdown run.

Zereoue's second touchdown, also from one yard out, increased the Steelers' lead to 17-0 midway through the second quarter. Brown's 46-yard field goal on Pittsburgh's next drive gave the Steelers a 20-0 advantage with 3:46 left in the first half.

A 26-yard field goal by Baltimore kicker Matt Stover made the score 20-3 at halftime. Jermaine Lewis' 88-yard punt return for a touchdown in the third quarter pulled the Ravens to within 20-10.

Pittsburgh made the final score 27-10 when quarterback Kordell Stewart completed a 32-yard touchdown pass to wide receiver Plaxico Burress early in the fourth quarter.

GAME SUMMARY

Ravens STEELERS			0 10	3 10	7 0	0 7	10 27
TEAM	Q	TIME	PLAY			DRIVE	SCORE
PIT	1	9:07	Brown 21 FG			7-40; 4:16	7-0
PIT	1	3:49	Zereoue 1 run (Brown ki	ck)		7-51; 3:13	10-0
PIT	2	5:43	Zereoue 1 run (Brown ki	ck)		6-43; 3:27	17-0
PIT	2	3:46	Brown 46 FG			4-6; 1:33	20-0
BAL	2	0:51	Stover 26 FG			11-57; 2:55	20-3
BAL	3	7:18	J. Lewis 88 punt return (Stover kick	.)	—;—	20-10
PIT	4	14:11	Burress 32 pass from St	ewart (Bro	wn kick)	12-83; 5:54	27-10

TEAM STATISTICS

Ravens Steelers 21 (11-8-2) 1st Downs 7 (0-6-1) 1-12 (8%) 7-16 (44%) 3rd Downs 4th Downs 1-1 (100%) 0-0 (0%) Total Net Yards 150 297 Plays-Avg. 51-2.9 73-4.1 Rushing Yards 22 154 Att.-Avg. 49-3.1 11-2.0 Passing Yards 128 143 Sacked by Opp. 3-25 2-11 Pass-Att.-Comp. 37-18-3 22-12-1 Punts-Avg. 8-37.4 5-41.6 6-70 Penalties 6-40.3 Fumbles-Lost 1-1 3-0 Time of Poss. 19:15 40:45

INDIVIDUAL STATISTICS

RUSHING: Bal. - Allen 4-11; Brookins 4-6; Williams 3-5. Pit. - Zereoue 24-63, 2 TD; Fuamatu-Ma'afala 12-30; Stewart 10-30; Edwards 1-23; Ward 1-6; Witman 1-2.

PASSING: Bal. — Grbac 37-18-3, 153. Pit. — Stewart 22-12-1, 154, 1 TD.

RECEIVING: Bal. - Sharpe 5-56; Taylor 4-27; Williams 4-24; Allen 3-11; Stokley 1-27; Ismail 1-8. Pit. — Burress 5-84, 1 TD; Ward 3-37; Zereoue 2-13; Shaw 1-14; Edwards 1-6.

2001 AFC Championship Game New England 24, Pittsburgh 17 January 27, 2002 (64,704)

PITTSBURGH — After trailing 21-3 in the third guarter, a Steelers' comeback fell short as Pittsburgh was defeated by the Patriots, 24-17, ending their Super Bowl hopes.

Despite the anticipated return of running back Jerome Bettis, the Steelers ground game never got rolling against a Patriots defense that held Pittsburgh's league leading rushing attack to a season-low 58 yards.

New England jumped out to a 7-0 lead after a penalty nullified a 64-yard Josh Miller punt and Troy Brown returned the second kick 55 yards for a touchdown in the first guarter. The Steelers responded with a 10-play, 65-yard drive that ended with Kris Brown booting a 30-yard field goal to cut the Patriots' lead to 7-3.

With two minutes left in the first half. New England guarterback Tom Brady was forced out of the game with an ankle injury after completing a 28-yard pass to Troy Brown on a key third-down play. Drew Bledsoe came in and moved the offense 40-yards in four plays, capped by an 11-yard touchdown pass to David Patten, giving the Patriots to take a 14-3 halftime lead.

Things continued to look glum for Pittsburgh when Kris Brown's 34-yard field goal attempt was blocked by defensive lineman Brian Mitchell and recovered by Troy Brown who lateraled the ball to Antwan Harris for a 49-yard return for a touchdown to give New England a 21-3 advantage.

The Steelers offense then found their rhythm, scoring on the next two possessions with touchdown runs (1, 11) by Jerome Bettis and Amos Zereoue, respectively, pulling Pittsburgh within 21-17 through three quarters.

New England kicker Adam Vinatieri's 44-yard field goal early in the fourth quarter put the Patriots up 24-17 with 11:12 left. The Steelers were forced to punt on the ensuing drive and Kordell Stewart was intercepted in their final two possessions.

GAME SUMMARY

Patriots STEELERS			7 0	7 3	7 14	3 0	24 17
TEAM	Q	TIME	PLAY			DRIVE	SCORE
N.E.	1	3:42	T. Brown 55 punt retu	rn		_;_	7-0
PIT	2	13:33	K. Brown 30 FG			10-65; 5:09	7-3
N.E.	2	0:58	Patten 11 pass from E	Bledsoe (Vin	atieri kick)	7-70; 1:44	14-3
N.E.	3	8:51	Harris 49 return of blo	ocked FG (V	inatieri kick)	_;_	21-3
PIT	3	5:11	Bettis 1 run (Brown k	ick)		8-79; 3:40	21-10
PIT	3	1:29	Zereoue 11 run (Brow	n kick)		5-32; 1:41	21-17
N.E.	4	11:12	Vinatieri 44 FG			11-45; 5:17	24-17

TEAM STATISTICS

	Patriots	Steelers
1st Downs	15 (4-11-0)	23 (4-14-5)
3rd Downs	6-17 (35%)	4-14 (29%)
4th Downs	0-1 (0%)	0-0 (0%)
Total Net Yards	259	306
Plays-Avg.	68-3.8	67-4.6
Rushing Yards	67	58
AttAvg.	25-2.7	22-2.6
Passing Yards	192	248
Sacked by Opp	. 4-25	3-7
Pass-AttComp). 39-22-0	42-24-3
Punts-Avg.	7-39.1	6-43.0
Penalties	12-87	3-25
Fumbles-Lost	0-0	2-1
Time of Poss.	30:55	29:05

INDIVIDUAL STATISTICS

RUSHING: N.E. - Smith 15-47; Redmond 3-'S 13; Brady 2-3; Edwards 1-3; Bledsoe 4-1. Pit. - Stewart 8-41; Zereoue 4-11, 1 TD; Bettis 9-8, 1 TD; Ward 1-(-2). 5)

PASSING: N.E. - Bledsoe 21-10-0, 102, 1 TD; Brady 18-12-0, 115. Pit. - Stewart 42-24-3, 255.

RECEIVING: N.E. - Brown 8-121; Patten 4-39. 1 TD; Edwards 4-26; Johnson 2-22; Wiggins 2-7; Redmond 2-2. Pit. - Ward 6-64; Burress 5-67; Zereoue 4-50; Bettis 2-23; Edwards 2-16; Kreider 2-13; Cushing 1-10; Shaw 1-9; Tuman 1-3

2002 AFC Wild Card Game Pittsburgh 36, Cleveland 33 January 5, 2003 (63,976)

PITTSBURGH - The Steelers rallied from a 13-point, fourthquarter deficit to defeat the Cleveland Browns, 36-33, in one of the most thrilling games in team history.

The Steelers overcame three early turnovers and several big plays by Cleveland to register the come-from-behind victory. Pittsburgh trailed 24-7 in the third guarter and 33-21 in the fourth before scoring two touchdowns in the final 3:06 to win.

The Browns led 14-0 after a touchdown run by RB William Green and a 32-yard TD pass by QB Kelly Holcomb to WR Dennis Northcutt.

Steelers' rookie WR Antwaan Randle El muffed a punt earlier that set up a Browns' score, but he rebounded to return his next punt 66 yards for a touchdown to make the score, 14-7. It was the longest postseason punt return in Steelers' history and the first punt return for a touchdown in the postseason by a Steeler.

The Browns increased their lead to 24-7 on a 31-yard field goal by K Phil Dawson and a 15-yard touchdown pass.

Steelers QB Tommy Maddox, who threw for a team postseasonrecord 367 yards and three touchdowns, connected with WR Plaxico Burress for a six-yard touchdown pass with 3:50 left in the third quarter to close the score to 24-14.

A 22-yard touchdown pass by Holcomb increased Cleveland's lead to 33-21 after a failed two-point conversion attempt.

Maddox led Pittsburgh on a 10-play, 77-yard drive, capped off by a five-yard TD pass to WR Hines Ward to pull within five, 33-28.

Pittsburgh forced the Browns to punt and then drove 61 yards in 1:41, culminating with a three-yard touchdown run by RB Chris Fuamatu-Ma'afala. Randle El then completed a pass to Tuman for the two-point conversion to give the Steelers a 36-33 lead.

GAME SUMMARY

Browns STEELERS			7 0	10 7	7 7	9 22	33 36
TEAM CLE CLE PIT CLE CLE PIT CLE PIT CLE PIT	Q 1 2 2 3 3 4 4 4 4 4	TIME 13:44 14:38 9:35 0:49 12:11 3:50 14:52 12:28 10:17 3:06	PLAY Green 1 run (Dawso Northcutt 32 pass froi Randle El 66 punt re Dawson 31 FG Northcutt 15 pass from Dawson 24 FG Tuman 3 pass from Andre Davis 22 pass Ward 5 pass from M	n kick) m Holcomb (Da turn (Reed kic m Holcomb (Da Maddox (Ree Maddox (Ree from Holcomb	awson kick) k) awson kick) d kick) d kick) (pass failed)	DRIVE 1:16 1-32:0:06 ; 10-45;4:24 3:14;0:49 10-71;3:45 8-64;3:58 6-65;2:24 5-61;2:11 10-77:2:24	SCORE 0-7 0-14 7-14 7-17 7-24 14-24 14-27 21-27 21-33 28-33
PIT	4	0:54	Fuamatu-Ma'afala 3 r	un (Randle El-	Tuman pass)	6-61; 1:41	36-33

TEAM STATISTICS

	Browns	Steelers
1st Downs	21 (2-18-1)	30 (3-24-3)
3rd Downs	8-17 (47%)	3-10 (30%)
4th Downs	0-0 (0%)	0-0 (0%)
Total Net Yards	s 447	432
Plays-Avg.	73-6.1	71-6.1
Rushing Yards	38	89
AttAvg.	28-1.4	20-4.5
Passing Yards	409	343
Sacked by Opp	o. 2-20	3-24
Pass-AttCom	p. 43-26-1	48-30-2
Punts-Avg.	7-38.6	6-35.3
Penalties	9-75	4-35
Fumbles-Lost	0-0	1-1
Time of Poss.	33:02	26:58

INDIVIDUAL STATISTICS

RUSHING: Cle. - Green 25-30, 1 TD: Northcutt 1-5; Holcomb 2-3. Pit. - Zereoue 13-73; Maddox 2-7: Euamatu-Ma'afala 2-4, 1 TD: Ward 1-4; Randle El 1-3; Bettis 1- (-2).

PASSING: Cle. - Holcomb 43-26-1 429 3 TD; Johnson 0-0-0, 0. Pit. - Maddox 48-30-2, 367.3 TD

RECEIVING: Cle. - Northcutt 6-92, 2 TD; White 5-45; Johnson 4-140; Campbell 3-31; Andre Davis 2-65, 1 TD; Morgan 2-30; Green 2-8; King 1-16; Sanders 1-2. Pit. - Ward 11-104, 1 TD; Burress 6-100, 1 TD; Randle El 5-85; Mathis 3-40: Tuman 3-18, 1 TD: Fuamatu-Ma'afala 2-20.

2002 AFC Divisional Playoff Tennessee 34, Pittsburgh 31 (OT) January 11, 2003 (68,809)

NASHVILLE — The Steelers lost a hard-fought game against the Tennessee Titans in overtime, 34-31.

The Titans jumped out to a 14-0 first-quarter lead, but the Steelers scored 20 straight points by early in the third quarter.

QB Tommy Maddox led Pittsburgh on an eight-play, 61-yard drive at the end of the second quarter and Reed's 39-yard field goal made the score 14-13 at the half.

On Tennessee's first play from scrimmage in the second half, Steelers NT Casey Hampton tackled George for a two-yard loss, forcing a fumble that was recovered by DE Aaron Smith. George received a concussion and did not return to the game.

Pittsburgh capitalized on the fumble when RB Amos Zereoue broke several tackles and raced 31 yards for a touchdown on the first play, which put it ahead 20-14.

Two Tennessee scores made it 28-20 before Maddox connected with Ward for a 21-yard touchdown pass in the fourth quarter to make the score 28-26. Ward tied the game with a pass to Plaxico Burress for the two-point conversion.

Reed's 40-yard field goal and a 42-yard kick by Tennessee K Joe Nedney made the score 31-31 in the fourth quarter. Nedney missed a 48-yard attempt at the end of regulation.

Tennessee got the ball in overtime and McNair completed two passes to WR Justin McCareins to put the Titans in field-goal position. Nedney missed a 31-yard attempt, but Steelers CB Dewayne Washington was flagged for running into the kicker. Nedney then converted a 26-yarder to give the Titans a 34-31 victory.

GAME SUMMARY

STEELERS Titans		0 14	13 0	7 14	11 3	0 3	31 34	
_	тиле						CODE	
Q							SCORE	
1	11:01	McNair 8 r	un (Nedney	/ kick)		7-52; 3:19	0-7	
1	0:17	George 1 r	un (Nedne	y kick)		16-76; 9:03	0-14	
2	9:29	Ward 8 pas	ss from Ma	ddox (Reed l	kick)	2-8; 9:03	7-14	
2	6:47	Reed 30 F	G			5-47; 1:53	10-14	
2	0:00	Reed 39 F	G			8-61; 1:35	13-14	
3	14:37	Zereoue 3	1 run (Reed	l kick)		1-31:0:08	20-14	
3	9:37	Wycheck 7	pass from	McNair (Ne	dney kick)	8-63; 5:00	20-21	
3	4:38	Kinney 2 pa	ass from Mc	Nair (Nedney	/ kick)	8-58; 4:04	20-28	
4	10:09	Ward 21 pa	ass from Ma	addox (Ward	-Burress pass)	6-65; 2:07	28-28	
4	8:30	Reed 40 F	G			5-35; 1:24	31-28	
4	5:40	Nedney 42	FG			7-34; 2:50	31-31	
OT	12:45	Nedney 26	FG			5-61; 2:15	31-34	
	Q 1 1 2 2 3 3 3 4 4 4 4	Q TIME 1 11:01 1 0:17 2 9:29 2 6:47 2 0:00 3 14:37 3 9:37 3 4:38 4 10:09 4 8:30	No. No. <td>14 0 0 TIME PLAY 1 11:01 McNair 8 run (Nedney 0 0:17 George 1 run (Nedney 1 0:17 George 1 run (Nedney 2 9:29 Ward 8 pass from Ma 2 6:47 Reed 30 FG 3 14:37 Zereoue 31 run (Reed 3 9:37 Wycheck 7 pass from Ma 4 10:09 Ward 21 pass from Ma 4 8:30 Reed 40 FG 4 5:40 Nedney 42 FG</td> <td>Image Image <th< td=""><td>Id 0 14 3 0 TIME PLAY 1 11:01 McNair 8 run (Nedney kick) 1 1 10:17 George 1 run (Nedney kick) 2 9:29 Ward 8 pass from Maddox (Reed kick) 2 2 6:47 Reed 30 FG 2 0:00 Reed 39 FG 3 3 14:37 Zereoue 31 run (Reed kick) 3 9:37 Wycheck 7 pass from McNair (Nedney kick) 3 4:38 Kinney 2 pass from McNair (Nedney kick) 4 10:09 Ward 21 pass from Maddox (Ward-Burress pass) 4 8:30 Reed 40 FG 4 5:40 Nedney 42 FG</td><td>No. 14 0 14 3 3 0 TIME PLAY DRIVE 1 11:01 McNair 8 run (Nedney kick) 7-52; 3:19 1 0:17 George 1 run (Nedney kick) 16-76; 9:03 2 9:29 Ward 8 pass from Maddox (Reed kick) 2-8; 9:03 2 6:47 Reed 30 FG 5-47; 1:53 2 0:00 Reed 39 FG 8-61; 1:35 3 14:37 Zereoue 31 run (Reed kick) 1-31: 0:08 3 9:37 Wycheck 7 pass from McNair (Nedney kick) 8-63; 5:00 3 4:38 Kinney 2 pass from McNair (Nedney kick) 8-58; 4:04 4 10:09 Ward 21 pass from Maddox (Ward-Burress pass) 6-65; 2:07 4 8:30 Reed 40 FG 5-35; 1:24 4 5:40 Nedney 42 FG 7-34; 2:50</td><td>No. 14 0 14 3 3 34 0 TIME PLAY DRIVE SCORE 1 11:01 McNair 8 run (Nedney kick) 7-52; 3:19 0-7 1 0:17 George 1 run (Nedney kick) 16-76; 9:03 0-14 2 9:29 Ward 8 pass from Maddox (Reed kick) 2-8; 9:03 7-14 2 6:47 Reed 30 FG 5-47; 1:53 10-14 2 0:00 Reed 39 FG 8-61; 1:35 13-14 3 14:37 Zereoue 31 run (Reed kick) 1-31: 0:08 20-14 3 9:37 Wycheck 7 pass from McNair (Nedney kick) 8-63; 5:00 20-21 3 4:38 Kinney 2 pass from McNair (Nedney kick) 8-58; 4:04 20-28 4 10:09 Ward 21 pass from Maddox (Ward-Burress pass) 6-65; 2:07 28-28 4 8:30 Reed 40 FG 5-35; 1:24 31-28 4 5:40 Nedney 42 FG 7-34; 2:50 31-31 </td></th<></td>	14 0 0 TIME PLAY 1 11:01 McNair 8 run (Nedney 0 0:17 George 1 run (Nedney 1 0:17 George 1 run (Nedney 2 9:29 Ward 8 pass from Ma 2 6:47 Reed 30 FG 3 14:37 Zereoue 31 run (Reed 3 9:37 Wycheck 7 pass from Ma 4 10:09 Ward 21 pass from Ma 4 8:30 Reed 40 FG 4 5:40 Nedney 42 FG	Image Image <th< td=""><td>Id 0 14 3 0 TIME PLAY 1 11:01 McNair 8 run (Nedney kick) 1 1 10:17 George 1 run (Nedney kick) 2 9:29 Ward 8 pass from Maddox (Reed kick) 2 2 6:47 Reed 30 FG 2 0:00 Reed 39 FG 3 3 14:37 Zereoue 31 run (Reed kick) 3 9:37 Wycheck 7 pass from McNair (Nedney kick) 3 4:38 Kinney 2 pass from McNair (Nedney kick) 4 10:09 Ward 21 pass from Maddox (Ward-Burress pass) 4 8:30 Reed 40 FG 4 5:40 Nedney 42 FG</td><td>No. 14 0 14 3 3 0 TIME PLAY DRIVE 1 11:01 McNair 8 run (Nedney kick) 7-52; 3:19 1 0:17 George 1 run (Nedney kick) 16-76; 9:03 2 9:29 Ward 8 pass from Maddox (Reed kick) 2-8; 9:03 2 6:47 Reed 30 FG 5-47; 1:53 2 0:00 Reed 39 FG 8-61; 1:35 3 14:37 Zereoue 31 run (Reed kick) 1-31: 0:08 3 9:37 Wycheck 7 pass from McNair (Nedney kick) 8-63; 5:00 3 4:38 Kinney 2 pass from McNair (Nedney kick) 8-58; 4:04 4 10:09 Ward 21 pass from Maddox (Ward-Burress pass) 6-65; 2:07 4 8:30 Reed 40 FG 5-35; 1:24 4 5:40 Nedney 42 FG 7-34; 2:50</td><td>No. 14 0 14 3 3 34 0 TIME PLAY DRIVE SCORE 1 11:01 McNair 8 run (Nedney kick) 7-52; 3:19 0-7 1 0:17 George 1 run (Nedney kick) 16-76; 9:03 0-14 2 9:29 Ward 8 pass from Maddox (Reed kick) 2-8; 9:03 7-14 2 6:47 Reed 30 FG 5-47; 1:53 10-14 2 0:00 Reed 39 FG 8-61; 1:35 13-14 3 14:37 Zereoue 31 run (Reed kick) 1-31: 0:08 20-14 3 9:37 Wycheck 7 pass from McNair (Nedney kick) 8-63; 5:00 20-21 3 4:38 Kinney 2 pass from McNair (Nedney kick) 8-58; 4:04 20-28 4 10:09 Ward 21 pass from Maddox (Ward-Burress pass) 6-65; 2:07 28-28 4 8:30 Reed 40 FG 5-35; 1:24 31-28 4 5:40 Nedney 42 FG 7-34; 2:50 31-31 </td></th<>	Id 0 14 3 0 TIME PLAY 1 11:01 McNair 8 run (Nedney kick) 1 1 10:17 George 1 run (Nedney kick) 2 9:29 Ward 8 pass from Maddox (Reed kick) 2 2 6:47 Reed 30 FG 2 0:00 Reed 39 FG 3 3 14:37 Zereoue 31 run (Reed kick) 3 9:37 Wycheck 7 pass from McNair (Nedney kick) 3 4:38 Kinney 2 pass from McNair (Nedney kick) 4 10:09 Ward 21 pass from Maddox (Ward-Burress pass) 4 8:30 Reed 40 FG 4 5:40 Nedney 42 FG	No. 14 0 14 3 3 0 TIME PLAY DRIVE 1 11:01 McNair 8 run (Nedney kick) 7-52; 3:19 1 0:17 George 1 run (Nedney kick) 16-76; 9:03 2 9:29 Ward 8 pass from Maddox (Reed kick) 2-8; 9:03 2 6:47 Reed 30 FG 5-47; 1:53 2 0:00 Reed 39 FG 8-61; 1:35 3 14:37 Zereoue 31 run (Reed kick) 1-31: 0:08 3 9:37 Wycheck 7 pass from McNair (Nedney kick) 8-63; 5:00 3 4:38 Kinney 2 pass from McNair (Nedney kick) 8-58; 4:04 4 10:09 Ward 21 pass from Maddox (Ward-Burress pass) 6-65; 2:07 4 8:30 Reed 40 FG 5-35; 1:24 4 5:40 Nedney 42 FG 7-34; 2:50	No. 14 0 14 3 3 34 0 TIME PLAY DRIVE SCORE 1 11:01 McNair 8 run (Nedney kick) 7-52; 3:19 0-7 1 0:17 George 1 run (Nedney kick) 16-76; 9:03 0-14 2 9:29 Ward 8 pass from Maddox (Reed kick) 2-8; 9:03 7-14 2 6:47 Reed 30 FG 5-47; 1:53 10-14 2 0:00 Reed 39 FG 8-61; 1:35 13-14 3 14:37 Zereoue 31 run (Reed kick) 1-31: 0:08 20-14 3 9:37 Wycheck 7 pass from McNair (Nedney kick) 8-63; 5:00 20-21 3 4:38 Kinney 2 pass from McNair (Nedney kick) 8-58; 4:04 20-28 4 10:09 Ward 21 pass from Maddox (Ward-Burress pass) 6-65; 2:07 28-28 4 8:30 Reed 40 FG 5-35; 1:24 31-28 4 5:40 Nedney 42 FG 7-34; 2:50 31-31

TEAM STATISTICS

	Steelers	Titans
1st Downs	21 (4-12-5)	29 (10-18-1)
3rd Downs	4-14 (29%)	12-18 (67%)
4th Downs	0-0 (0%)	1-1 (100%)
Total Net Yards	324	430
Plays-Avg.	63-5.1	82-5.2
Rushing Yards	67	99
AttAvg.	20-3.4	36-2.8
Passing Yards	257	331
Sacked by Opp	. 1-9	1-7
Pass-AttComp). 42-21-1	45-27-2
Punts-Avg.	6-31.8	4-28.8
Penalties	6-41	8-92
Fumbles-Lost	0-0	2-2
Time of Poss.	24:33	37:32

INDIVIDUAL STATISTICS

RUSHING: Pit. – Zereoue 14-49, 1 TD; Randle El 1-11; Bettis 3-6; Ward 2-1. Ten. – George 15-33, 1 TD; McNair 8-29, 1 TD; Mason 2-20; Holcombe 11-17.

PASSING: Pit. – Maddox 41-21-1, 266, 2 TD; Randle El 1-0-0, 0. Ten. – McNair 44-27-2, 338, 2 TD; O'Donnell 1-0-0, 0.

RECEIVING: Pit. –Ward 7-82, 2 TD; Randle El 4-53, Mathis 3-40; Burress 2-62; Kreider 2-14; Zereoue 2-10; Fuamatu-Ma'afala 1-5. Ten. – Wycheck 10-123, 1 TD; Bennett 7-85; Mason 5-47; McCareins 2-53; Kinney 2-20; Holcombe 1-10. 2004 AFC Divisional Playoff Pittsburgh 20, New York Jets 17 (OT) January 15, 2005 (64,917)

PITTSBURGH — A 33-yard field goal by K Jeff Reed allowed the Steelers to pull out a thrilling, 20-17, overtime victory against the New York Jets at Heinz Field.

The Steelers nearly saw their Super Bowl dreams end twice in the fourth quarter, but Jets K Doug Brien missed field goals of 47 and 43 yards in the final 2:02, sending the game into overtime tied at 17-17.

Pittsburgh took a 3-0 lead in the first quarter on a 45-yard field goal by Reed. Steelers' SS Troy Polamalu intercepted Pennington's next pass and returned it 14 yards to the Jets 25yard line, setting up a three-yard touchdown run by RB Jerome Bettis for a 10-0 Pittsburgh lead.

The Jets tied the game in the second quarter on a field goal (42) by Brien and a 75-yard punt return by Santana Moss.

The game remained tied until late in the third quarter when Steelers QB Ben Roethlisberger was intercepted by Jets SS Reggie Tongue, who returned the ball 86 yards for a touchdown and a 17-10 New York lead.

The Jets held the lead until Roethlisberger completed a fouryard shovel pass to WR Hines Ward, tying the game at 17-17, with six minutes left in regulation.

Brien missed a 47-yard field-goal attempt with 2:02 left in regulation, but Roethlisberger was intercepted by Jets CB David Barrett, who returned it 24 yards to the Pittsburgh 37. Brien, however, missed a 43-yard attempt at the end of regulation to send the game into overtime.

After the Jets were forced to punt on their first drive in overtime, Pittsburgh regained possession at their own 13-yard line and moved the ball 72 yards on 13 plays, to the New York 15-yard line. After a New York timeout, Reed booted his 33-yard field goal to win the game.

GAME SUMMARY

Jets STEELERS		0 10	10 0	7 0	0 7	0 3	17 20	
TEAM	Q	TIME	PLAY				DRIVE	SCORE
PIT	1	5:18	Reed 45 FC	3			7-37; 3:20	3-0
PIT	1	1:58	Bettis 3 run	(Reed kic	k)		5-25; 2:18	10-0
NYJ	2	10:33	Brien 42 FC	3			11-38; 6:25	10-3
NYJ	2	3:00	Moss 75 pu	ınt return (I	Brien kick)		_;_	10-10
NYJ	3	3:52	Tongue 86	interceptio	n return (Briei	n kick)	_;_	10-17
PIT	4	6:00	Ward 4 pas	s from Roe	ethlisberger (F	Reed kick)	12-66; 6:41	17-17
PIT	5	3:56	Reed 33 FC	3			14-72; 8:19	20-17

TEAM STATISTICS

Jets Steelers 17 (4-11-2) 23 (10-13-0) 1st Downs 3rd Downs 3-12 (25%) 8-15 (53%) 4th Downs 0-0 (0%) 0-0 (0%) Total Net Yards 275 364 Plays-Avg. 63-4.4 74-4.9 Rushing Yards 110 193 Att.-Avg. 27 - 4.143-4.5 Passing Yards 165 171 Sacked by Opp. 3-17 1-10 Pass-Att.-Comp. 33-21-1 30-17-2 5-39.6 Punts-Ava. 6-38 5 Penalties 4-35 6-45 Fumbles-Lost 0-0 1-1 Time of Poss 31:22 39:42

INDIVIDUAL STATISTICS

RUSHING: N.Y.J. – Martin 19-77; Jordan 5-30; Pennington 2-3; Cotchery 1-0. **Pit.** – Bettis 27-101, 1 TD; Staley 11-54; Roethlisberger 4-30; Haynes 1-8.

PASSING: N.Y.J. – Pennington 33-21-1, 182. Pit. – Roethlisberger 30-17-2, 181, 1 TD.

RECEIVING: N.Y.J. – McCareins 5-82; Moss 4-31; Martin 4-29; Sowell 3-11; Becht 2-15; Baker 2-8; Jordan 1-6. Pit. – Ward 10-105, 1 TD; Burress 2-28; Mays 2-19; Bettis 1-21; Randle El 1-6; Haynes 1-2.

2004 AFC Championship Game New England 41, Pittsburgh 27 January 23, 2005 (65,242)

PITTSBURGH — The Steelers dreams of advancing to the Super Bowl ended as they lost a disappointing 41-27 loss to New England in the AFC Championship Game at Heinz Field.

Three first-half Steelers' turnovers were converted into 17 New England points as the Patriots jumped out to a 24-3 lead at halftime, despite controlling the ball for only 10:19.

Steelers rookie QB Ben Roethlisberger suffered his first career loss as a starter. His first pass of the game was intercepted by New England, setting up a 48-yard Adam Vinatieri field goal.

New England capitalized on its next possession when QB Tom Brady hit WR Deion Branch for a 60-yard touchdown score.

Pittsburgh cut the lead to 10-3 on a 43-yard field goal by K Jeff Reed. The Patriots extended their lead to 17-3 on a nine-yard TD pass to WR David Givens.

The Steelers were ready to answer on their next drive, moving the ball to the New England 19. But Roethlisberger's pass was picked off by S Rodney Harrison and returned 87 yards for a touchdown.

Steelers RB Jerome Bettis scored on a five-yard touchdown run to bring Pittsburgh within 24-10 in the third. On the next drive, though, the Patriots increased the lead to 31-10 on a 25-yard touchdown run by Corey Dillon.

A 30-yard touchdown pass to WR Hines Ward and a 20-yard field goal by Jeff Reed trimmed the lead to 31-17.

Vinatieri's 31-yard field goal and a 23-yard touchdown pass to Branch extended the Patriots lead to 41-20.

Pittsburgh scored its final touchdown on a seven-yard pass to Burress, but New England ran out the clock for the victory.

GAME SUMMARY

Patriots				10 14	(10	41	
STEELERS			S	3 0	14	10	27	
TE	AM	Q	TIME	PLAY		DRIVE	SCORE	
NE		1	11:20	Vinatieri 48 FG		5-18; 2:13	0-3	
NE		1	6:49	Branch 60 pass from Brady (V	natieri kick)	1-60; 0:09	0-10	
PIT	Γ	1	1:22	Reed 43 FG		5-23; 2:10	3-10	
NE		2	7:08	Givens 9 pass Brady (Vinatier	i kick)	5-70; 2:52	3-17	
NE		2	2:14	Harrison 87 interception return		—;—	3-24	
PIT	Г	3	10:54	Bettis 5 run (Reed kick)		5-56; 2:39	10-24	
NE		3	7:27	Dillon 25 run (Vinatieri kick)		7-69; 3:27	10-31	
PIT	Г	3	2:35	Ward 30 pass from Roethlisber	ger (Reed kick)	10-60; 4:52	17-31	
PIT	Г	4	13:29	Reed 20 FG		6-53; 2:14	20-31	
NE		4	8:03	Vinatieri 31 FG		10-49; 5:26	20-34	
NE		4	2:23	Branch 23 run (Vinatieri kick)		10-55; 5:06	20-41	
PIT	Г	4	0:52	Burress 7 pass from Roethlisbe	erger (Reed kick)	6-61; 1:31	27-41	

TEAM STATISTICS

Detriete

INDIVIDUAL STATISTICS

	Patriots	Steelers	RUS
1st Downs	18 (7-9-2)	19 (8-11-0)	1 TD;
3rd Downs 5	5-12 (42%)	4-12 (33%)	(-2). I
4th Downs 1	-1 (100%)	1-2 (50%)	5-45;
Total Net Yards	322	388	
Plays-Avg.	55-5.9	62-6.3	PA
Rushing Yards	126	163	Pit
AttAvg.	32-3.9	37-4.4	
Passing Yards	196	225	RE
Sacked by Opp.	2-11	1-1	4-116
Pass-AttComp.	21-14-0	24-14-3	8; Dill
Punts-Avg.	4-40.3	3-43.0	1 TD;
Penalties	1-5	2-20	14; T
Fumbles-Lost	1-0	2-1	
Time of Poss.	28:29	31:31	

RUSHING: N.E. – 24-73, 1 TD; Branch 2-37, 1 TD; Faulk 3-20, 1 TD; Brady 2-(-2); Givens 1-(-2). Pit. – Bettis 17-64, 1 TD; Roethlisberger 5-45; Haynes 5-28; Staley 10-26. PASSING: N.E. – Brady 21-14-0, 207, 2 TD. Pit. – Roethlisberger 24-14-3, 226, 2 TD.

RECEIVING: N.E. – Givens 5-59, 1 TD; Branch 4-116, 1 TD; Brown 1-11; Fauria 1-9; Patten 1-8; Dillon 1-5; Graham 1-(-1). Pit. – Ward 5-109, 1 TD; Randle El 3-52; Burress 3-37; Haynes 1-14; Tuman 1-8; Rasby 1-6. 2005 AFC Wild Card Game Pittsburgh 31, Cincinnati 17 January 8, 2006 (65,870)

CINCINNATI — Pittsburgh scored 24 unanswered points to turn a 17-7 deficit into a 31-17 victory over Cincinnati in the AFC Wild Card Game at Paul Brown Stadium. The win marked the first road playoff victory for head coach Bill Cowher.

The Pittsburgh offense compiled 346 total yards led by QB Ben Roethlisberger, who tossed three touchdowns and finished with a QB rating of 148.7. RB Jerome Bettis ran for 52 yards on 10 carries (5.2 avg.) and one touchdown. WR Cedrick Wilson caught three passes for 104 yards (34.7 avg.), with one touchdown.

The Steelers defense recorded four sacks and two interceptions while holding the Bengals to just 84 yards rushing.

Cincinnati was dealt an early blow when starting QB Carson Palmer suffered a torn ACL on the first offensive play of the game. The Bengals jumped out to a 10-0 lead with a 23-yard field goal by K Shayne Graham and a 20-yard touchdown run by RB Rudi Johnson.

Pittsburgh got on the board when RB Willie Parker took a screen pass 19 yards for a touchdown, the first postseason touchdown catch by a Steelers' running back since Rocky Bleier in Super Bowl XIII (Jan. 21, 1979).

Backup QB Jon Kitna gave the Bengals another 10-point lead after he hit WR T.J. Houshmandzadeh for a seven-yard score.

Pittsburgh responded with four straight scores. Roethlisberger completed a five-yard touchdown pass to WR Hines Ward for the final score of the first half. Ward extended his streak to five consecutive postseason games with at least one touchdown and the Steelers trailed, 17-14, at halftime.

The Steelers scored on their opening drive of the second half with a five-yard touchdown run by Bettis to give Pittsburgh its first lead at 21-17. Pittsburgh extended its lead with a trick play. WR Antwaan Randle EI took a direct snap and ran to his right. He stopped and threw the ball across the field to Roethlisberger, who then threw a 43-yard touchdown strike to Wilson.

James Farrior ended the next Bengals' possession by intercepting a Kitna pass. The turnover led to a 21-yard field goal by K Jeff Reed to complete the scoring. SS Troy Polamalu also intercepted a Kitna pass.

GAME SUMMARY

STEELERS Bengals		1	0 0	14 7	14 0	3 0	31 17	
TEAN	1Q	TIME	PLAY				DRIVE	SCORE
CIN	1	6:54	Graham 23 FC	3			9-84; 4:25	0-3
CIN	1	1:09	Johnson 20 ru	n (Graham k	tick)		7-76; 3:26	0-10
PIT	2	13:11	Parker 19 pas	s from Roeth	lisberger	(Reed kick)	8-60; 2:58	7-10
CIN	2	6:13	Houshmandza	adeh 7 pass	from Kitn	a (Graham kick)	14-57; 6:58	7-17
PIT	2	3:48	Ward 5 pass fi	om Roethlis	berger (F	Reed kick)	6-76; 2:25	14-17
PIT	3	5:12	Bettis 5 run (F	leed kick)			8-66; 4:39	21-17
PIT	3	1:13	Wilson 43 pas	s from Roetl	nlisberge	r (Reed kick)	3-50; 1:25	28-17
PIT	4	10:29	Reed 21 FG				6-37; 2:56	31-17

TEAM STATISTICS

	Steelers	Bengals
1st Downs	19 (9-8-2)	19 (4-13-2)
3rd Downs	5-11 (55%)	9-16 (56%)
4th Downs	0-0 (0%)	0-1 (0%)
Total Net Yards	3 46	327
Plays-Avg.	56-6.2	65-5.0
Rushing Yards	144	84
Rush AttAvg.	34-4.2	20-4.2
Passing Yards	202	243
Sacks	4-20	1-6
AttCompInt.	21-14-0	41-25-2
Punts-Avg.	3-47.0	3-43.7
Penalties	6-39	7-90
Fumbles-Lost	0-0	2-0
Time of Poss.	28:57	31:03

INDIVIDUAL STATISTICS

RUSHING: Pit. – Bettis 10-52, 1 TD; Haynes 3-46; Parker 16-38; Randle El 1-5; Roethlisberger 4-3. Cin. – Johnson 13-56, 1 TD; Kitna 4-25; Perry 2-3; Larson 1-0.

PASSING: Pit. – Roethlisberger 19-14-0, 208, 3 TDs; Bettis 1-0-0, 0; Randle 1-0-0, 0. Cin. – Kitna 40-24-2, 197, 1 TD; Palmer 1-1-0, 66.

RECEIVING: Pit. – Wilson 3-104, 1 TD; Parker 3-41, 1 TD; Miller 2-15; Randle El 2-15; Ward 2-10, 1 TD; Haynes 1-14; Tuman 1-9. Cin. – Perry 6-11; Walter 5-73; C. Johnson 4-59; Houshmandzadeh 4-25, 1 TD; R. Johnson 2-14; Schobel 2-11; Henry 1-66; Kelly 1-4.

2005 AFC Divisional Playoff Pittsburgh 21, Indianapolis 18 Jan. 15, 2006 RCA Dome (57,449)

INDIANAPOLIS — Pittsburgh advanced to its second straight AFC Championship Game with a dramatic 21-18 victory over the Indianapolis Colts at the RCA Dome. The win propelled the Steelers to their sixth appearance in the conference title game during Bill Cowher's 14 seasons as head coach for Pittsburgh and it also marked the first time a six seed advanced to the conference championship in league history.

Avenging an earlier-season setback to the Colts, Pittsburgh came out of the gates on fire by scoring on a 10-play, 84-yard drive to open the game that culminated with a six-yard touchdown pass from QB Ben Roethlisberger to WR Antwaan Randle EI.

The Steelers upped their lead to 14-0 in the first quarter after Roethlisberger connected with rookie TE Heath Miller on a seven-yard score.

Pittsburgh's defense, which kept the high-scoring Indianapolis offense in check for most of the game, allowed just a field goal in the first half as they entered the half with a 14-3 advantage.

The Steelers stretched the lead to 21-3 with under two minutes remaining in the third quarter as RB Jerome Bettis dove in from one yard out. It was his eighth career postseason rushing touchdown and the fourth straight game with a rushing score.

Indianapolis finally posted a touchdown as Peyton Manning hit Dallas Clark for a 50-yard strike early in the fourth quarter, pulling the Colts to within 21-10.

Pittsburgh took over with eight minutes off the clock but came up empty on their next offensive drive. Indianapolis then used a three-yard rushing touchdown by Edgerrin James and a successful two-point conversion to make the game 21-18 with 4:24 remaining.

After punting the ball back to the Colts with 2:31 left in the game, Pittsburgh's defense appeared to have sealed the victory by pressuring Indianapolis to minus-16 yards while giving the ball back to its' offense on the two-yard line.

However, on the first play Bettis uncharacteristically fumbled and Nick Harper picked up the ball and darted to the Colts' 42-yard line before Roethlisberger made a shoestring tackle. Five plays later, Mike Vanderjagt's potential game-tying 46-yard field goal sailed wide right with 21 seconds remaining.

Pittsburgh posted five sacks on the day, including 2.5 by LB James Farrior. It limited the Colts to just 58 yards rushing.

Roethlisberger became the first quarterback in NFL history to reach the conference championship game in each of his first two seasons as he finished 14-of-24 for 197 yards and two touchdowns and one interception.

GAME SUMMARY

STEELERS Colts		14 0	0 3	7 0	0 15	21 18
PIT 1 9:2 PIT 1 3:1 IND 2 1:2 PIT 3 1:2	2 Miller 7 pa 20 Vanderjag 26 Bettis 1 ru	6 pass from Rod iss from Roethlis t 20 FG n (Reed kick) ass from Manni	sberger (Re	eed kick)	DRIVE 10-84; 5:35 7-72; 2:53 15-96; 9:39 6-30; 3:21 6-72; 2:17	SCORE 7-0 14-0 14-3 21-3 21-10
IND 4 4:2		un (Manning to)			6-80; 1:39	21-18
TE/	AM STATIS	TICS		NDIVIDU	AL STATIS	STICS
1st Downs 3rd Downs 4th Downs Total Net Yau Plays-Avg. Rush AttAv Passing Yard Sacks AttCompIr Punts-Avg. Penalties Fumbles-Los Time of Poss	68-4.3 ds 112 g. 42-2.7 ds 183 5-43 nt. 24-14-1 5-41.6 2-8 st 1-1	Colts 15 (4-11-0) 3-13 (23%) 1-2 (50%) 305 57-5.4 58 14-4.1 247 2-14 38-22-0 6-45.3 9-67 1-0 25:08	1 TD; H 5-(-3). PAS 197, 2 REC TD; Ra 1-19; H 5-26; C	Haynes 2-8; Ind. – Jame SING: Pit. TDs. Ind. – I EIVING: Pit Indle EI 3-30 Haynes 1-0.	Parker 17-59; Kreider 1-2; F s 13-56, 1 TD – Roethlisber Manning 38-22 . – Ward 3-68;), 1 TD; Parker Ind. – Wayne TD; Harrison 3	Roethlisberger Rhodes 1-2. rger 24-14-1, -1, 290, 1 TD. Miller 3-61, 1 3-19; Tuman 7-97; James

2005 AFC Championship Pittsburgh 34, Denver 17 Jan. 22, 2006 INVESCO Field at Mile High (76,174)

DENVER — Pittsburgh advanced to its first Super Bowl in 10 years as it defeated the Denver Broncos, 34-17, at INVESCO Field at Mile High. The Steelers, who won their seventh straight game overall, became the first team in NFL history to win three straight road playoff games and became the first sixth seed to play in the Super Bowl.

Pittsburgh QB Ben Roethlisberger continued his outstanding postseason play as he finished 21-of-29 for 275 yards with two touchdowns and no interceptions for a passer rating of 124.9. He also added a four-yard rushing touchdown late in the game.

The Steelers jumped out to a 3-0 lead in the first quarter as K Jeff Reed booted a 47-yard field goal with 4:11 left. It was the longest postseason field goal for Pittsburgh since Norm Johnson had a 50-yarder in the 1996 AFC Wild Card Game.

Roethlisberger then hit WR Cedrick Wilson on a 12-yard touchdown pass on the first play of the second quarter to up the lead to 10-0.

After a Jason Elam field goal pulled the Broncos to within 10-3, Pittsburgh scored two times in the final two minutes of the first half to take a 24-3 halftime lead. RB Jerome Bettis scored from three yards out and WR Hines Ward hauled in a 17-yard pass from Roethlisberger with seven seconds left.

Denver used a 30-yard pass from Jake Plummer to Ashley Lelie with 3:36 left in the third quarter to trim the Steelers' advantage to 24-10. However, Reed came right back with a 42-yard field goal on the next possession to make it a 27-10 lead with 13:38 left in the game.

Mike Anderson scored on a three-yard run with just under eight minutes left to bring Denver to within 10 points (27-17), but Roethlisberger's fouryard touchdown sealed the victory for Pittsburgh.

Wilson finished with a game-high five catches for 92 yards while Ward added five receptions for 59 yards. WR Antwaan Randle El also pulled in four catches for 52 yards.

Pittsburgh held the ball for 36:07 but was outgained on the ground 97-90. The Steelers finished with 358 total yards to the Broncos' 308.

CB lke Taylor and LB Larry Foote each collected an interception for the Pittsburgh defense, while DE Brett Keisel posted two sacks. LB Joey Porter added one sack and also forced a fumble by Plummer.

The Steelers finished the game with an astounding 63 percent (10 of 16) conversion rate on third down.

GAME SUMMARY

STEELERS	3	21	0	10	34
Broncos	0	3	7	7	17

TEAM	Q	тіме	PLAY	DRIVE	SCORE
PIT	1	4:11	Reed 47 FG	12-62; 6:29	3-0
PIT	2	14:54	Wilson 12 pass from Roethlisberger (Reed kick)	5-39; 2:53	10-0
DEN	2	9:23	Elam 23 FG	12-55; 5:31	10-3
PIT	2	1:55	Bettis 3 run (Reed kick)	14-80; 7:28	17-3
PIT	2	0:07	Ward 17 pass from Roethlisberger (Reed kick)	5-38; 1:41	24-3
DEN	3	3:36	Lelie 30 pass from Plummer (Elam kick)	5-80; 2:24	24-10
PIT	4	13:38	Reed 42 FG	8-47; 4:58	27-10
DEN	4	7:52	Anderson 3 run (Elam kick)	7-72; 3:47	27-17
PIT	4	2:59	Roethlisberger 4 run (Reed kick)	5-17; 1:53	34-17

TEAM STATISTICS

	Steelers	Broncos
1st Downs 2	0 (5-15-0)	16 (5-8-3)
3rd Downs 10	-16 (63%)	5-11 (45%)
4th Downs	0-0 (0%)	2-3 (67%)
Total Net Yards	358	308
Plays-Avg.	64-5.6	54-5.7
Rushing Yards	90	97
Rush AttAvg.	33-2.7	21-4.6
Passing Yards	268	211
Sacks	3-12	2-7
AttCompInt.	29-21-0	30-18-2
Punts-Avg.	4-37.0	2-43.5
Penalties	8-61	4-20
Fumbles-Lost	1-0	2-2
Time of Poss.	36:07	23:53

INDIVIDUAL STATISTICS

RUSHING: Pit. – Bettis 15-39, 1 TD; Parker 14-35; Roethlisberger 3-12, 1 TD; Ward 1-4. **Den.** – Anderson 9-36, 1 TD; Bell 5-31; Plummer 7-30.

PASSING: Pit. – Roethlisberger 29-21-0, 275, 2 TDs. **Den.** – Plummer 30-18-2, 223, 1 TD.

RECEIVING: Pit. – Wilson 5-92, 1 TD; Ward 5-59, 1 TD; Randle El 4-52; Parker 3-20; Miller 2-31; Washington 1-13; Haynes 1-8. Den. – Bell 5-28; Smith 4-61; Putzier 4-55; Anderson 3-11; Lelie 2-68, 1 TD.

2007 AFC Wild Card Game Jacksonville 31, Pittsburgh 29 Jan. 5, 2008 Heinz Field (63,629)

PITTSBURGH — The Steelers came back from an 18-point deficit in the fourth quarter but eventually fell to the visiting Jacksonville Jaguars, 31-29, in the AFC Wild Card Game at Heinz Field. The loss snapped a fourgame postseason winning streak for Pittsburgh and it marked the fourth straight loss to the Jaguars overall.

Pittsburgh jumped out to a 7-0 lead on its first drive as RB Najeh Davenport ran for his first of two one-yard touchdowns on the night. However, on the ensuing kickoff the Jaguars' RB Maurice Jones-Drew returned it 96 yards to the Steelers' three and RB Fred Taylor scored one play later to knot the score at 7-7.

Three first-half interceptions by QB Ben Roethlisberger dug Pittsburgh into a 21-7 halftime deficit. The Steelers would then fall behind 28-10 entering the fourth quarter before igniting the rally.

Roethlisberger found WR Santonio Holmes for a 37-yard touchdown pass on the first play of the final quarter to cut the lead to 28-17.

After a three-and-out by Jacksonville, Roethlisberger again engineered a scoring drive on the next possession as he hit TE Heath Miller for a 14yard touchdown with 10:25 remaining in the game. A failed two-point conversion made the score 28-23.

CB lke Taylor then intercepted a David Garrard pass on the second play of the ensuing Jaguars possession before Davenport pushed his way into the end zone for his second score of the night at the 6:21 mark of the fourth quarter.

Both teams were unable to score on the next two drives, which gave Jacksonville the ball back with 2:38 to go in the game. The Jaguars eventually marched down to the Steelers' seven-yard line, thanks in large part to a 32-yard run by Garrard on a fourth-and-two play earlier in the drive. K Josh Scobee booted the game-winning 25-yard field goal with 37 seconds left in the contest.

WR Hines Ward had a standout game for the Steelers by catching 10 passes for a playoff career-high 135 yards (13.5 avg.). Miller added eight catches for 85 yards and a touchdown.

Rookie LB LaMarr Woodley posted a team-high two sacks as the Steelers held Jacksonville to just 239 yards of total offense.

Jagua STEEI			7 14 7 0	7 3	3 19	31 29
TEAM	Q	TIME	PLAY		DRIVE	SCORE
PIT	1	10:03	Davenport 1 run (Reed kick)		10-80; 4:57	7-0
JAC	1	9:39	Taylor 1 run (Scobee kick)		1-1; 0:24	7-7
JAC	2	10:19	Mathis 63 interception return (Scobee kick)	_;_	7-14
JAC	2	8:34	Jones-Drew 43 yard pass from (Garrad (Scobee kick)	3-46; 0:56	7-21
PIT	3	9:24	Reed 28 FG		8-33; 4:45	10-21
JAC	3	4:39	Jones-Drew 10 run (Scobee ki	ck)	8-82; 4:45	10-28
PIT	4	14:53	Holmes 37 pass from Roethlish	berger (Reed kick)	10-69; 4:46	17-28
PIT	4	10:25	Miller 14 pass from Roethlisberge	r (2-pt. attempt failed)	10-69; 3:49	23-28
PIT	4	6:21	Davenport 1 run (2-pt. attempt 1	ailed)	7-16; 2:29	29-28
JAC	4	0:37	Scobee 25 FG		8-44; 2:01	29-31

GAME SUMMARY

TEAM STATISTICS

	Jaguars	Steelers
1st Downs	14 (8-5-1)	24 (5-17-2)
3rd Downs	4-11 (36%)	7-14 (50%)
4th Downs	1-1 (100%)	1-1 (100%)
Total Net Yard	s 239	340
Plays-Avg.	54-4.4	74-4.6
Rushing Yards	135	43
Rush AttAvg.	29-4.7	26-1.7
Passing Yards	104	297
AttCompInt.	21-9-2	42-29-3
Sacks By	6-40	4-36
Punts-Avg.	4-50.0	4-44.3
Penalties	6-40	5-50
Fumbles-Lost	0-0	1-1
Time of Poss.	27:01	32:59

INDIVIDUAL STATISTICS

RUSHING: Jac. – Garrard 5-58; Taylor 16-48, 1 TD; Jones-Drew 8-29, 1 TD. Pit. – Davenport 16-25, 2 TDs; Roethlisberger 4-13; Davis 3-3; Russell 3-2.

PASSING: Jac. – Garrard 21-9-2, 140, 1 TD. Pit. – Roethlisberger 42-29-3, 337, 2 TDs.

RECEIVING: Jac. – Wilford 2-39; Williams 2-23; Lewis 2-16; Jones-Drew 1-43, 1 TD; Northcutt 1-17; Taylor 1-2. **Pit.** – Ward 10-135; Miller 8-85, 1 TD; Holmes 3-49, 1 TD; Davenport 2-23; Davis 2-14; Wilson 1-10; Washington 1-8; Spaeth 1-7; Russell 1-6. 2008 AFC Divisional Playoff Game Pittsburgh 35, San Diego 24 Jan. 11, 2009 Heinz Field (63,899)

 $\ensuremath{\text{PITTSBURGH}}$ — The Steelers advanced to their fourth AFC Championship Game in eight seasons as they defeated the San Diego Chargers 35-24 in an AFC Divisional contest at Heinz Field. Pittsburgh advanced to its 14th career AFC Championship Game with the win.

San Diego struck first on the opening possession of the game, covering 75 yards in only four plays, taking barely two minutes off the game clock. WR Vincent Jackson got behind Steelers' CB lke Taylor and hauled in a 41-yard touchdown reception to give the Chargers a 7-0 lead.

Steelers' WR Santonio Holmes evened the score when he returned a punt 67 yards for a score. San Diego retook the lead, 10-7, courtesy of a 42-yard field goal by K Nate Kaeding.

RB Willie Parker gave the Steelers a 14-10 lead that they would never relinquish with 40 seconds remaining in the first half when he ran into the end zone around left end on a three-yard touchdown scamper.

The Steelers stretched that lead to 21-10 as they drove 77 yards in 13 plays, taking 7:56 off the clock with their opening possession of the third quarter. QB Ben Roethlisberger found TE Heath Miller on an eight-yard touchdown reception to cap the drive.

RB Gary Russell swelled the lead to 28-10 when he plunged across the goal-line from one-yard out in the beginning of the fourth quarter.

San Diego scored two touchdowns, a four-yard reception by WR Legedu Naanee and a 62-yard reception by RB Darren Sproles, sandwiched around a 16-yard touchdown run by Parker, his second score of the evening, to conclude the scoring in favor of the Steelers, 35-24.

Roethlisberger had a very efficient game, completing 17-of-26 passes for 181 yards with one touchdown and a passer rating of 98.4. He improved to 6-2 (.750 pct.) in the playoffs. Parker recorded his first career 100-yard rushing performance in the postseason with 146 yards on 27 attempts (5.4 avg.) with two touchdowns. WR Hines Ward had another big postseason performance with four receptions for 70 yards (17.5 avg.), including a long reception of 41 yards.

Defensively, the Steelers sacked Rivers four times, with LB LaMarr Woodley leading the charge with two sacks. LB James Harrison and DE Brett Keisel had the other two Steelers' sacks. LB Larry Foote had a thirdquarter interception, the second of his postseason career.

GAME SUMMARY

Charg STEEL			7 7	3 7	0 7	14 14	24 35
TEAM	Q	TIME	PLAY			DRIVE	SCORE
SD	1	12:59	Jackson 41 pass from	Rivers (Kaed	ing kick)	4-75; 2:01	0-7
PIT	1	7:41	Holmes 67 punt return	(Reed kick)		_;_	7-7
SD	2	1:56	Kaeding 42 FG			7-20; 3:09	7-10
PIT	2	0:40	Parker 3 run (Reed kicl	k)		7-66; 1:16	14-10
PIT	3	7:04	Miller 8 pass from Roe	thlisberger (R	eed kick)	13-77; 7:56	21-10
PIT	4	12:52	Russell 1 run (Reed ki	ck)		2-49; 0:49	28-10
SD	4	9:09	Naanee 4 pass from R	ivers (Kaedin	g kick)	10-73; 3:43	28-17
PIT	4	4:11	Parker 16 run (Reed ki	ck)		9-73; 4:58	35-17
SD	4	1:53	Sproles 62 pass from I	Rivers (Kaedi	ng kick)	4-79; 0:50	35-24

TEAM STATISTICS

Chargers Steelers 1st Downs 15 (1-13-1) 22 (12-8-2) 3rd Downs 5-12 (42%) 6-14 (43%) 4th Downs 0-0 (0%) 0-2 (0%) Total Net Yards 290 342 Plays-Avg. 51-5.7 70-4.9 Rushing Yards 165 15 Rush Att.-Avg. 12-1.3 42-3.9 Passing Yards 275 177 Att.-Comp.-Int. 27-17-0 35-21-1 Sacks By 1-4 4-33 6-47.2 5-43.4 Punts-Avg Penalties 8-104 7-44 Fumbles-Lost 1-1 0-0 Time of Poss. 23:30 36:30

INDIVIDUAL STATISTICS

RUSHING: S.D. – Sproles 11-15; Bennett 1-0. Pit. – Parker 27-146, 2 TDs; Moore 3-13; Holmes 2-7; Russell 4-5, 1 TD; Davis 1-0; Leftwich 4-(-2); Clark 1-(-4).

PASSING: S.D. – Rivers 35-21-1, 308, 3 TDs. Pit. – Roethlisberger 26-17-0, 181, 1 TD; Leftwich 1-0-0, 0.

RECEIVING: S.D. – Sproles 5-91, 1 TD; Gates 5-59; Chambers 4-72; Jackson 2-49, 1 TD; Hester 2-13; Manumaleuna 1-14; Bennett 1-6; Naanee 1-4, 1 TD. **Pit.** – Ward 4-70; Miller 3-37, 1 TD; Washington 3-30; Davis 3-7; Holmes 2-25; Moore 2-12.

2008 AFC Championship Game Pittsburgh 23, Baltimore 14 Jan. 18, 2009 Heinz Field (65,350)

PITTSBURGH — The Steelers put themselves in position to become the first NFL franchise to win six Vince Lombardi Trophies when they face the Arizona Cardinals in Super Bowl XLIII on February 1. Pittsburgh earned their second trip to the Super Bowl in four seasons by defeating the Baltimore Ravens 23-14 in the AFC Championship Game at Heinz Field.

Pittsburgh struck first following the opening kickoff, covering 50 yards in seven plays, the key play being a 45-yard pass from QB Ben Roethlisberger to WR Hines Ward. K Jeff Reed connected from 34 yards out to make it 3-0 in favor of Pittsburgh.

Reed would increase the Pittsburgh lead to 6-0 when he nailed his second field goal, this time a 42-yarder, following an interception by Steelers' CB Deshea Townsend.

The Steelers faced a third-and-nine situation from their own 36-yard line barely a minute into the second quarter when Roethlisberger and WR Santonio Holmes teamed up on a 65-yard scoring strike that put the Steelers ahead 13-0.

Baltimore got on the scoreboard with 2:40 remaining in the first half when RB Willis McGahee ran into the end zone from three yards out to cut the Pittsburgh lead to 13-7.

Reed converted his third field goal of the afternoon, a 46-yarder, with 3:38 left to play in the third quarter to increase the Steelers' lead to 16-7. McGahee's one-yard run with 9:29 to play in regulation allowed Baltimore to creep within two points of the lead, 16-14.

Steelers' S Troy Polamalu ended any thoughts Baltimore had of completing the comeback when he intercepted a QB Joe Flacco pass and took it 40 yard into the end zone to clinch a 23-14 Steelers' victory.

Roethlisberger led the Steelers offensively, completing 16-of-33 passes for 255 yards with one touchdown for a passer rating of 84.8. RB Willie Parker rushed 24 times for 47 yards (2.0 avg.). Holmes caught two passes for 70 yards (35.0 avg.) and one touchdown.

Defensively, the Steelers sacked Flacco three times, including two by LB LaMarr Woodley, his third consecutive postseason game with twosacks, and one by DE Aaron Smith. Along with Polamalu and Townsend, S Tyrone Carter had the Steelers' other interception. S Ryan Clark forced a fumble near the end of regulation which was recovered by LB Lawrence Timmons.

GAME SUMMARY

Rave STEE		RS	0 6	7 7	0 3	7 7	14 23
TEAM	Q	TIME	PLAY			DRIVE	SCORE
PIT	1	11:22	Reed 34 FG			7-50; 3:38	3-0
PIT	1	6:11	Reed 42 FG			7-11; 1:19	6-0
PIT	2	13:58	Holmes 65 pass fror	n Roethlisberger	(Reed kick)	3-66; 1:37	13-0
BAL	2	2:40	McGahee 3 run (Sto	over kick)		3-17; 0:57	13-7
PIT	3	3:38	Reed 46 FG			11-51; 5:29	16-7
BAL	4	9:29	McGahee 1 run (Sto	over kick)		6-58; 3:09	16-14
PIT	4	4:24	Polamalu 40 interce	ption return (Ree	ed kick)	—; —	23-14

TEAM STATISTICS

	Ravens	Steelers
1st Downs	13 (5-6-2)	11 (1-9-1)
3rd Downs 3-	13 (23%)	7-18 (39%)
4th Downs	0-1 (0%)	0-0 (0%)
Total Net Yards	198	275
Plays-Avg.	58-3.4	65-4.2
Rushing Yards	73	52
Rush AttAvg.	25-2.9	28-1.9
Passing Yards	125	223
AttCompInt.	30-13-3	33-16-0
Sacks By	4-32	3-16
Punts-Avg.	7-40.9	7-37.7
Penalties	6-53	6-67
Fumbles-Lost	3-1	2-1
Time of Poss.	26:51	33:09

INDIVIDUAL STATISTICS

RUSHING: Bal. – McGahee 20-60, 2 TDs; Clayton 1-16; McClain 1-3; Rice 1-2; Flacco 2-(-8). **Pit.** – Parker 24-47; Moore 1-6; Washington 1-1; Roethlisberger 2-(-2).

PASSING: Bal. – Flacco 30-13-3, 141. Pit. – Roethlisberger 33-16-0, 255, 1 TD.

RECEIVING: Bal. – Rice 3-43; Mason 3-41; Heap 3-26; Clayton 2-18; McGahee 2-13. Pit. – Miller 3-62; Ward 3-55; Washington 3-21; Holmes 2-70, 1 TD; Sweed 2-20; Davis 1-20; Moore 1-9; Parker 1-(-2). 2010 AFC Divisional Playoff Game Pittsburgh 31, Baltimore 24 Jan. 15, 2011 Heinz Field (64,879)

PITTSBURGH — Down 14 points at halftime, the Steelers rallied to score 24 second-half points to beat the Baltimore Ravens in the AFC Divisional Playoff Game. With the victory, Pittsburgh improved to 3-0 all-time against the Ravens in the postseason. The Steelers advanced to their 15th AFC Championship game since 1970 and for the fifth time since 2001.

The Steelers got off to a hot start as **RB Rashard Mendenhall** scored from one-yard out on the Steelers' first drive of the game. It was Mendenhall's first career postseason rushing touchdown. The Ravens responded with a 10-play drive that was capped off with a 14-yard touchdown run by RB Ray Rice.

The Ravens went up 14-7 when DE Cory Redding returned **QB Ben Roethlisberger's** fumble 13 yards for a touchdown. And following another Steelers' turnover, QB Joe Flacco found TE Todd Heap for a fouryard touchdown and a 21-7 Ravens' lead at halftime.

Early in the third quarter the Steelers defense took over the game, forcing turnovers on three consecutive Ravens' possessions. After a fumble by Rice, Roethlisberger found **TE Heath Miller** for a nine-yard score to cut the lead 21-14. **S Ryan Clark** then posted his first career postseason interception, picking off Flacco to set the Steelers up in Ravens' territory. Roethlisberger then found **WR Hines Ward** for an eight-yard touchdown and the game was tied 21-21. Roethlisberger finished the game with 226 yards passing with two touchdowns and no interceptions.

Another Ravens fumble led to **K Shaun Suisham's** 35-yard field goal, which gave the Steelers a 24-21 lead. But the Ravens tied the game on K Billy Cundiff's 24-yard field goal late in the fourth quarter. The Steelers took over with less than four minutes left in the game, and they faced a third-and-19 from their own 38-yard line. Roethlisberger found rookie **WR Antonio Brown** streaking down the sideline for a 58-yard completion to set up Mendenhall's game-winning one-yard touchdown run, his second of the game.

The Steelers defense limited the Ravens to just 126 yards, the secondlowest total in team postseason history. The defense had five sacks, including three by **LB James Harrison**, forced three turnovers and held the Ravens to just 28 yards in the second half.

GAME SUMMARY

Rave STEEI		RS	14 7	7 0	0 14	3 10	24 31
TEAM	Q	TIME	PLAY			DRIVE	SCORE
PIT	1	6:18	Mendenhall 1 run (Suisham I	kick)		10-80; 6:04	7-0
BAL	1	1:20	Rice 14 run (Cundiff kick)			10-69: 4:58	7-7
BAL	1	0:53	Redding 13 fumble return (Cu	Indiff	kick)	—;—	7-14
BAL	2	5:43	Heap 4 pass from Flacco (Cu	Indiff	kick)	6-16; 3:02	7-21
PIT	3	9:11	Miller 9 pass from Roethlisbe	rger (Suisham kick)	2-23; 0:53	14-21
PIT	3	1:21	Ward 8 pass from Roethlisbe	rger (Suisham kick)	4-25; 2:17	21-21
PIT	4	12:15	Suisham 35 FG			8-6; 3:49	24-21
BAL	4	3:54	Cundiff 24 FG			5-23; 2:01	24-24
PIT	4	1:33	Mendenhall 2 run (Suisham I	kick)		11-65; 2:21	31-24

TEAM STATISTICS

	Ravens	Steelers
1st Downs	12 (2-8-2)	21 (7-11-3)
3rd Downs	5-12 (42%)	7-14 (50%)
4th Downs	0-1 (0%)	1-1 (100%)
Total Net Yard	s 126	263
Plays-Avg.	53-2.4	69-3.8
Rushing Yards	s 35	71
Rush AttAvg	. 18-1.9	31-2.3
Passing Yards	s 91	192
AttCompInt.	30-16-1	32-19-0
Sacks By	6-34	5-34
Punts-Avg.	4-53.8	4-48.5
Penalties	6-74	9-93
Fumbles-Lost	2-2	2-2
Time of Poss.	25:32	34:28

INDIVIDUAL STATISTICS

RUSHING: Bal. - Rice 12-32, 1 TD; McGahee 4-4; Flacco 2-(-1). Pit. - Mendenhall 20-46, 2 TDs; Moore 2-12; Roethlisberger 6-11; Redman 1-4; Wallce 2-(-2).

PASSING: Bal. – Flacco 30-16-1, 125, 1 TD. Pit. – Roethlisberger 32-19-0, 226, 2 TDs.

RECEIVING: Bal. – Rice 7-32; Heap 3-43, 1 TD; Houshmandzadeh 3-38; McGahee 2-14; Boldin 1-(-2). Pit. – Miller 5-39, 1 TD; Sanders 4-54; Brown 3-75; Ward 3-25, 1 TD; Wallace 3-20; Mendenhall 1-13.

2010 AFC Championship Game Pittsburgh 24, New York Jets 19 Jan. 23, 2011 Heinz Field (66,662)

PITTSBURGH — The Pittsburgh Steelers advanced to their eighth Super Bowl with a 24-19 victory over the New York Jets in the AFC Championship at Heinz Field. The eight trips to the Super Bowl are tied for the most in NFL history with the Dallas Cowboys, and the Steelers' eight wins in an AFC Championship Game are the most in conference history.

The Steelers grabbed a 7-0 lead on the opening drive of the game as **RB Rashard Mendenhall** capped off the 15-play drive with a one-yard rushing touchdown. Mendenhall finished with a game-high 121 yards rushing, which is the sixth-most in team postseason history.

K Shaun Suisham added to the Steelers' lead with his 20-yard field goal in the second quarter to make it 10-0, and with two minutes left in the half, **QB Ben Roethlisberger** scored on a two-yard touchdown run to give the Steelers a 17-0 lead. It was Roethlisberger's third career postseason rushing touchdown.

On the Jets' ensuing drive, **CB Ike Taylor** posted a sack and forced fumble, both career firsts in the postseason, and **CB William Gay** returned the fumble 19 yards to make it 24-0. It was Gay's first career postseason touchdown and the first defensive touchdown for Pittsburgh in the postseason since **LB James Harrison's** 100-yard interception return for touchdown in Super Bowl XLIII.

The Jets got on the board just prior to halftime when K Nick Folk connected from 42 yards out to trim the lead to 24-3. On the Jets' first drive of the second half, QB Mark Sanchez found WR Santonio Holmes for a 45-yard touchdown pass to cut the lead to 24-10. Following a goal-line stand by the Steelers' defense, Roethlisberger fumbled the first snap and was tackled in the end zone for a safety.

On the Jets' next drive, Sanchez found **WR Jericho Cotchery** for a four-yard touchdown to make it 24-19 with three minutes left in the game. The Steelers converted on two key third-downs on their ensuing drive, including the game-winning first down reception by **WR Antonio Brown** to seal their second AFC Championship in the last three seasons.

Pittsburgh improved to 5-1 in the postseason under **Head Coach Mike Tomlin** with the victory. Tomlin joined Hall of Famer Joe Gibbs as the only head coaches to reach two Super Bowls in their first four seasons as a head coach.

GAME SUMMARY

Jets STEELERS			RS	0 7	3 17	7 0	9 0	19 24	
	TEAM	Q	TIME	PLAY			DRIVE	SCORE	
	PIT	1	5:54	Mendenhall 1 run (Suisham kick)			15-66; 9:06	7-0	
	PIT	2	6:51	Suisham 20 FG			8-60; 3:41	10-0	
	PIT	2	2:00	Roethlisberger 2 run)	7-66; 3:57	17-0		
	PIT	2	1:13	Gay 19 fumble return	(Suisham kicl	k)	-;-	24-0	
	NYJ	2	0:09	Folk 42 FG			7-44; 1:04	24-3	
	NYJ	3	12:13	Holmes 45 pass from	Sanchez (Fo	lk kick)	5-90; 2:47	24-10	
	NYJ	4	7:38	Safety (Roethlisberge	er tackled in er	nd zone)	-;-	24-12	
	NY.J	4	3:06	Cotchery 4 pass from	Sanchez (Fo	lk kick)	10-58 4.32	24-19	

TEAM STATISTICS

INDIVIDUAL STATISTICS

	Jets	Steelers
1st Downs	17 (2-12-3)	23 (10-9-4)
3rd Downs	5-14 (36%)	6-11 (55%)
4th Downs	2-3 (67%)	0-1 (0%)
Total Net Yard	is 289	287
Plays-Avg.	57-5.1	64-4.5
Rushing Yard	s 70	166
Rush AttAvg	. 22-3.2	43-3.9
Passing Yards	s 219	121
AttCompInt	. 33-20-0	19-10-2
Sacks By	2-12	2-14
Punts-Avg.	4-36.5	1-38.0
Penalties	6-50	4-25
Fumbles-Lost	2-1	3-0
Time of Poss.	25:19	34:41

RUSHING: N.Y. – Greene 9-52; Tomlinson 9-16; Sanchez 3-6; Cotchery 1-(-4). Pit. – Mendenhall 27-121, 1 TD; Redman 4-27; Roethlisberger 11-21, 1 TD; Moore 1-(-3).

PASSING: N.Y. – Sanchez 33-20-0, 233, 2 TDs. Pit. – Roethlisberger 19-10-2, 133.

RECEIVING: N.Y. – Keller 8-64; Cotchery 5-33, 1 TD; Edwards 3-50; Holmes 2-61, 1 TD; Smith 2-25. Pit. – Miller 2-38; Mendenhall 2-32; Ward 2-14; Sanders 1-20; Brown 1-14; Moore 1-9; Wallace 1-6.

PIT

Super Bowl IX Pittsburgh 16, Minnesota 6 January 12, 1975 (80,997)

NEW ORLEANS — The Steelers made their first appearance in the Super Bowl and captured their first NFL Championship with a 16-6 victory.

The veteran Vikings, meanwhile, had been to the Super Bowl twice before. The Vikings had a savvy leader in quarterback Fran Tarkenton. The Steelers had a strong defense but their quarterback, Terry Bradshaw, was unproven.

The first half was dominated by both defenses. Pittsburgh concentrated on the middle of the Minnesota defensive line. One defensive tackle, Ernie Holmes, played over Vikings' center Mick Tingelhoff, while the other tackle, Joe Greene, lined up at an angle pointed directly at Tingelhoff. Holmes sometimes took on the Vikings' center directly, allowing Greene to knife through and pursue Tarkenton. At other times, Greene would smash into Tingelhoff while Holmes looped behind him.

The only score in the first half was a safety registered by the Pittsburgh Steelers. Fran Tarkenton fumbled a handoff to Dave Osborn, scrambled to recover the ball in the end zone, and was downed by Pittsburgh defensive end Dwight White.

Leading 2-0, Pittsburgh kicked to Minnesota to open the second half and the Vikings' Bill Brown fumbled and Marv Kellum recovered for Pittsburgh at the Minnesota 30. The Steelers took four plays to go the distance, with Franco Harris taking the ball in from the 9.

Harris was named game MVP. He ran for 158 yards on 34 tries, both new highs for the Super Bowl, and Rocky Bleier added 65 yards on 17 carries. Minnesota, meanwhile, managed only 17 yards rushing.

Denied on the ground, the Vikings weren't much better in the air. Tarkenton, under constant pressure from Greene, Holmes, White, and L.C. Greenwood, completed only 11-of-26 attempts for 102 yards—an average of fewer than four yards per pass.

Despite their dominance, Pittsburgh's 9-0 lead was far from safe, and it narrowed to 9-6 in the final quarter when Matt Blair blocked Bobby Walden's punt, and Terry Brown recovered in the end zone.

After that touchdown, Pittsburgh put the game on ice with a drive that began on its 34. The big play of the drive was a 30-yard toss from Bradshaw to Larry Brown, who later scored the final TD.

Soon after the ensuing kickoff, Pittsburgh's Mike Wagner intercepted a Tarkenton pass, and the Steelers held possession until the game was nearly over.

STEELERS Vikings		S	0 0	2 0	7 0	7 6	16 6
TEAM	Q	PLAY				DRIVE	SCORE
PIT	2	Safety (White downe	Safety (White downed Tarkenton in end zone)			_	2-0
PIT	3	Harris 9 run (Gerela kick)				4-30, 1:24	9-0
MIN	4	Brown Recovered blo	ocked pu	nt (kick failed)		_	9-6

4 Brown 4 pass from Bradshaw (Gerela kick)

TEAM STATISTICS

	Steelers	Vikings
First Downs 1	7 (11-5-1)	9 (2-5-2)
Third Downs	7-18	5-12
Fourth Downs	0-0 (0%)	0-0 (0%)
Total Net Yards	333	119
Plays-Avg.	73-4.6	47-2.5
Rushing Yards	249	17
AttAvg.	57-4.4	21-0.8
Passing Yards	84	102
Sacked by Opp.	2-12	0-0
PassAttComp.	14-9-0	26-11-3
Punts-Avg.	7-34.7	6-37.2
Penalties	8-122	4-18
Fumbles-Lost	4-2	3-2
Time of Poss.	30:36	29:24

INDIVIDUAL STATISTICS


11-66.6:47

16-6

RUSHING: Pit. - Harris 34-158, 1 TD; Bleier 17-65; Bradshaw 5-33; Swann 1-(-7). Min. -Foreman 12-18; Tarkenton 1-0; Osborn 8-(-1).

PASSING: Pit. - Bradshaw 14-9-0, 96, 1 TD. Min. - Tarkenton 26-11-3, 102.

RECEIVING: Pit. - Brown 3-49, 1 TD; Stallworth 3-24; Bleier 2-11; Lewis 1-12. Min. - Foreman 5-50; Voigt 2-31; Osborn 2-7; Gilliam 1-16; Reed 1-(-2-9.



The Steelers celebrate their safety against Vikings' quarterback Fran Tarkenton in Super Bowl IX.

Super Bowl X Pittsburgh 21, Dallas 17 January 18, 1976 (80,197)

MIAMI — What were, at the time, the two most popular teams in the NFL met in Super Bowl X, and the contrast between their styles was as great as the hue of their jerseys.

The glitzy, white-clad Dallas Cowboys—"America's Team" combined a high-tech offense and a state-of-the-art Flex Defense to put on a dazzling show each Sunday. They were easy to like, and for once, they even had something of an underdog aura, having reached the Super Bowl as a Wild Card team. The blackclad Pittsburgh Steelers, out to defend their Super Bowl victory of the year before, lived by a Steel-hard defense occasionally spelled by a grind-it-out running attack that would have been at home in the NFL of the 1930s.

The Cowboys struck first when Roger Staubach zeroed in on Drew Pearson for a 29-yard touchdown pass.

Before the end of the quarter, Pittsburgh evened the score on a seven-yard pass from Terry Bradshaw to tight end Randy Grossman. Setting up the score was a 32-yard pass to Lynn Swann, whose health was questionable because of a concussion he had suffered in the AFC Championship Game. Swann outleaped a Dallas defender, then magically kept both feet inside the sideline to make his catch.

Dallas reclaimed the lead at 10-7 only 15 seconds into the second quarter when Toni Fritsch booted a 36-yard field goal.

Later, Pittsburgh's Roy Gerela, playing at less than 100 percent because of a cracked rib he suffered making a tackle on the opening kickoff, shanked a field-goal try and Dallas went to the locker room with a 10-7 lead.

Defense continued to dominate in the scoreless third quarter. Pittsburgh sacked Staubach seven times during the game and forced him to scramble on numerous occasions. Moreover, they pressured him into an uncharacteristic 3 interceptions.

One of the interceptions set up another field-goal try by Gerela, but he pulled it left from 33 yards. Dallas safety Cliff Harris mockingly patted him on the helmet, only to be unceremoniously dumped on his hip pads by irate Pittsburgh linebacker Jack Lambert. The inspired Steelers dominated after that.

In the fourth quarter, Steelers reserve fullback Reggie Harrison blocked Mitch Hoopes's punt. The ball rolled through the end zone for a safety to cut the Cowboys' lead to 10-9. Gerela, who'd donned a corset to protect his ribs, regained his kicking touch with field goals of 36 and 18 yards to put the Steelers in front 15-10.

With 3:02 left in the game, Bradshaw lofted a long pass to game MVP Swann, who caught the ball at the five and took it over the goal line to complete a 64-yard lightning strike. Swann finished the day with 161 yards on four catches, a 40.3 average-per-catch. Gerela missed the extra point.

It took Staubach only 1:14 to get the touchdown back, completing a drive with a 34-yard bulls-eye to Percy Howard—the only pass Howard caught during his entire career.

Terry Hanratty replaced Bradshaw, still woozy from the hit suffered after his touchdown pass to Swann, but the Steelers were stalled on a fourth-and-9 at the Dallas 41 with almost a minute and a half to go. Coach Noll feared a blocked kick and called for a Rocky Bleier run that gained only 2 yards. Noll was gambling that his defense could stop the Cowboys.

Trailing only 21-17, Staubach had the ball back with more time than he usually needed to negotiate 61 yards. The Cowboys reached Pittsburgh's 38. With five seconds left, Staubach launched his final pass into the end zone. Steelers Mike Wagner batted the ball, which was caught by the Steelers, Glen Edwards and the Steelers had their second consecutive Super Bowl victory.

Cowboys STEELERS			7 7	3 0	0 0	7 14	17 21	
TEAM	Q	PLAY				SCORE		
DAL	1	D. Pearson 29 pass from Staubach (Fritsch kick)			0-7			
PIT	1	Grossman 7 pass	Grossman 7 pass from Bradshaw (Gerela kick)			7-7		
DAL	2	Fritsch 36 FG				7-10		
PIT	4	Safety, Harrison b	locks kick			9-10		
PIT	4	Gerela 36 FG				12-10		
PIT	4	Gerela 18 FG				15-10		
PIT	4	Swann 64 pass fro	m Bradsha	w (kick failed)		21-10		

 PIT
 4
 Swann 64 pass from Bradshaw (kick failed)
 21-10

 DAL
 4
 Howard 34 pass from Staubach (Fritsch kick)
 21-17

TEAM STATISTICS

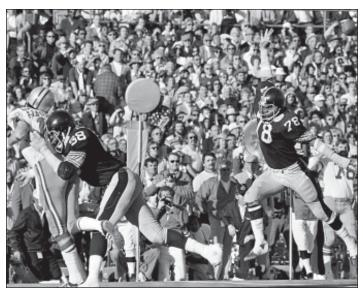
	Cowboys	Steelers	
First Downs	14 (6-8-0)	13 (7-6-0)	5
Third Downs 4	-15 (27%)	8-21 (38%)	H
Total Net Yards	270	339	
Plays-Avg.	62-4.4	67-5.1	
Rushing Yards	108	149	P
AttAvg.	31-3.5	46-3.2	
Passing Yards	162	209	
PassAttComp	24-15-3	19-9-0	3
Punts-Avg.	7-35	4-39.8	1
Fumbles-Lost	4-0	4-0	1
Penalties-Yds.	2-20	0-0	H

INDIVIDUAL STATISTICS

RUSHING: Dal. - Newhouse 16-56; Staubach 5-22; Dennison 5-16; Pearson 5-14. Pit. -Harris 27-82; Bleier 15-51; Bradshaw 4-16.

PASSING: Dal. - Staubach 24-15-3 204, 2 TD. Pit. - Bradshaw 19-9-0 209, 2 TD.

 RECEIVING: Dal. - P. Pearson 5-53; Young 3-31, 1 TD; D. Pearson 2-59, 1 TD; Newhouse 2-12; Howard 1-34, 1 TD; Fugett 1-9; Dennison 1-6. Pit. - Swann 4-161, 1 TD; Stallworth 2-8; Harris 1-26; Grossman 1-7, 1 TD; Brown 1-7.



Pittsburgh's "Steel Curtain" defense forced Cowboys' quarterback Roger Staubach into throwing three interceptions in the Steelers' Super Bowl X victory.

Super Bowl XIII Pittsburgh 35, Dallas 31 January 21, 1979 (78,656)

MIAMI — This was more than just the first rematch in Super Bowl history: It re-staged what many still consider the most enjoyable and dramatic Super Bowl battle to that point. Opportunity—recognizing it and capitalizing on it—was the theme. Failure to embrace it would play a hand too. It was the Steelers, though, who managed a 35-31 victory.

Dallas had its chances. The Cowboys took a 14-7 lead in the second quarter when linebacker Mike Hegman simply took the ball away from Steelers quarterback Terry Bradshaw and ran 37 yards to score. But Bradshaw countered immediately with a 75-yard touchdown strike to John Stallworth.

In the third quarter, trailing 21-14, Dallas marched from its 42 to the Steelers' 10. On third-and-three, Cowboys quarterback Roger Staubach saw tight end Jackie Smith alone in the end zone. Smith slipped and fell reaching for Staubach's pass and Dallas settled for a 27-yard field goal.

Pittsburgh scored two touchdowns early in the fourth quarter a 22-yard run by Franco Harris and an 18-yard pass from Bradshaw to Swann. Harris' score followed a pass-interference call against Dallas cornerback Benny Barnes, who was covering Swann. The mistake cost the Cowboys 33 yards. Dallas did score touchdowns with 2:27 and 22 seconds to play, on passes from Staubach to tight end Billy Joe Dupree and wide receiver Butch Johnson, but Pittsburgh held on to win, 35-31.

With the victory, the Steelers became the first team to win three Super Bowls. The two teams set a Super Bowl record for points scored.

STEELERS			7	14	0	14	35	
Cowb	оу	S	7	7	3	14	31	
TEAM	Q	PLAY				SCORE		
PIT	1	Stallworth 28 pass	from Brad	shaw (Gerela ki	ick)	7-0		
DAL	1	Hill 39 pass from S	Hill 39 pass from Staubach (Septien kick)					
DAL	2	Hegman 37 fumble	kick)	7-14				
PIT	2	Stallworth 75 pass	Stallworth 75 pass from Bradshaw (Gerela kick)					
PIT	2	Bleier 7 pass from	Bleier 7 pass from Bradshaw (Gerela kick)					
DAL	3	Septien 27 FG				21-17		
PIT	4	Harris 22 run (Gere	ela kick)			28-17		
PIT	4	Swann 18 pass fro	m Bradsha	aw (Gerela kick))	35-17		
DAL	4	DuPree 7 pass from	n Staubac	h (Septien kick)		35-24		
DAL	4	Johnson 4 pass fro	om Stauba	ch (Septien kick	.)	35-31		

TEAM STATISTICS

First Downs 19 Third Downs 9- Total Net Yards Plays-Avg. Rushing Yards AttAvg. Passing Yards PassAttComp. Punts-Avg.	Steelers (2-15-2) 15 (60%) 357 58-6.2 66 24-2.8 291 30-17-1 3-43.0	Cowboys 20 (6-13-1) 9-16 (56%) 317 67-4.7 141 32-4.4 176 30-17-1 5-39.6
Fumbles-Lost Penalties-Yds.	2-2 5-35	3-2 9-89

INDIVIDUAL STATISTICS

RUSHING: Pit. - Harris 20-68, 1 TD; Bleier 2-3; Bradshaw 2-(-5). Dal. - Dorsett 15-96; Newhouse 8-3; Pearson 1-(-13); Staubach 4-37; Pearson 1-6; Laidlaw 3-12.

PASSING: Pit. - Bradshaw 30-17-1, 318, 4 TD. Dal. - Staubach 30-17-1, 228, 3 TD.

RECEIVING: Pit. - Swann 7-154, 1 TD; Stallworth 3-115, 2 TDs; Grossman 3-29; Harris 1-22; Bleier 1-7, 1 TD; Bell 2-21. **Dal.** - Dorsett 5-44; D. Pearson 4-73; Hill 2-49, 1 TD; Johnson 2-30, 1 TD; Dupree 2-17, 1 TD; P. Pearson 2-15.



Steeler's quarterback Terry Bradshaw threw for 318 yards and four touchdowns in the 35-31 victory over Dallas in Super Bowl XIII.

Super Bowl XIV Pittsburgh 31, Los Angeles 19 January 20, 1980 (103, 985)

PASADENA, Calif. - There was a moment of heroism and selfsacrifice when an old warrior, Los Angeles Rams defensive end Jack Youngblood, announced his intention to play in his team's first Super Bowl despite a fractured leg.

There was a rush of "What if?" euphoria as the underdog Rams took a 19-17 lead into the fourth guarter.

And there was cold reality: Pittsburgh, a team with as much patience as talent, struck quickly and surely for two touchdowns in the fourth guarter and it was over. The 31-19 victory was the Steelers' fourth in the Super Bowl in only six seasons.

The signature image of Super Bowl XIV is of Steelers wide receiver John Stallworth at the Rams' 32, looking back over his head for a lofty Terry Bradshaw pass, catching it in stride just over the outstretched arms of Rams cornerback Rod Perry, and continuing into the end zone for a 73-yard touchdown.

The Steelers had taken the lead and then surrendered it in the third quarter. Bradshaw hit wide receiver Lynn Swann over the middle for a 47-yard score. The Rams came back with a 24-yard halfback pass from Lawrence McCutcheon to Ron Smith that made it 19-17 before Bradshaw-to-Stallworth put Pittsburgh ahead for good.

Los Angeles intercepted Bradshaw three times, but it was the Steelers' lone interception-by Jack Lambert-that punctuated the ending. With the score 24-19 and the Rams driving, Lambert intercepted a pass from quarterback Vince Ferragamo at the Pittsburgh 14.

For the second year in a row, Bradshaw was named the game's most valuable player after passing for 309 yards and 2 touchdowns.

GAME SUMMARY

Rams STEELERS		7 6 S 3 7		6 7	0 14	19 31
TEAM	Q	PLAY			SCORE	
PIT	1	Bahr 41 FG			3-0	
LA	1	Bryant 1 run (Corral kick)			3-7	
PIT	2	Harris 1 run (Bahr kick)			10-7	
LA	2	Corral 31 FG			10-10	
LA	2	Corral 45 FG			10-13	
PIT	3	Swann 47 pass from Bradshaw (Bahr k	ick)		17-13	
LA	3	Smith 24 pass from McCutcheon (kick	failed)		17-19	
PIT	4	Stallworth 73 pass from Bradshaw (Bal	nr kick)		24-19	
PIT	4	Harris 1 run (Bahr kick)			31-19	

TEAM STATISTICS


	Rams	Steelers
First Downs 1	6 (6-9-1)	19 (8-10-1)
Third Downs 6-	16 (38%)	9-14 (64%)
Total Net Yards	301	393
Plays-Avg.	59-5.1	58-6.8
Rushing Yards	107	84
AttAvg.	29-3.7	37-2.3
Passing Yards	194	309
PassAttComp.	26-16-1	21-14-3
Punts-Avg.	5-44.0	2-42.5
Fumbles-Lost	0-0	0-0
Penalties-Yds.	2-26	6-65

INDIVIDUAL STATISTICS

RUSHING: L.A. - Tyler 17-60; Bryant 6-30, 1 TD; McCutcheon 5-10; Ferragamo 1-7. Pit. -Harris 20-46, 2 TD; Bleier 10-25; Bradshaw 3-9; Thornton 4-4.

PASSING: L.A. - Ferragamo 25-15-1, 212; McCutcheon 1-1-0, 24, 1 TD. Pit. - Bradshaw 21-14-3, 309, 2 TD.

RECEIVING: L.A. - Waddy 3-75; Bryant 3-21; Tyler 3-20; Dennard 2-32; Nelson 2-20; Hill 1-28; Smith 1-24, 1 TD; McCutcheon 1-16. Pit. -Swann 5-79, 1 TD: Stallworth 3-121, 1 TD: Harris 3-66; Cunningham 2-21; Thornton 1-22.



Steelers' running back Franco Harris ran for two touchdowns, including the game's final score, as Pittsburgh recorded a 31-19 win over the Los Angeles Rams in Super Bowl XIV.

Super Bowl XXX Dallas 27, Pittsburgh 17 January 28, 1996 (76, 347)

TEMPE, Ariz. — After producing 10 lopsided outcomes in its last 12 editions, the Super Bowl was due for some drama. Pittsburgh was up to the task and made a game of it, but the game turned on two interceptions by the game's Most Valuable Player, Dallas cornerback Larry Brown as the Steelers fell to the Cowboys, 27-17.

The first of Brown's interceptions came midway through the third quarter. No Steelers receiver was within 10 yards when Brown accepted Neil O'Donnell's misfired pass at the Cowboys' 38 and returned it 44 yards to the Steelers' 18. Troy Aikman's pass to Michael Irvin took Dallas to the one, and Emmitt Smith scored to give the Cowboys a 20-7 lead.

The Steelers made it 20-10 with Norm Johnson's 46-yard field goal, and then recovered an onside kick. They reduced the gap to 20-17 when Bam Morris scored from the one with 6:36 to play. With 4:15 left, Pittsburgh had the ball again at its 32 after forcing Dallas to punt.

Two plays later, Brown intercepted O'Donnell at the Steelers' 39 and returned it to the six. Smith scored from the four two plays later, and the Cowboys had locked up their record-tying fifth Super Bowl. The Steelers never led, and Dallas scored on its first three possessions-a three-yard pass from Aikman to tight end Jay Novacek and two field goals by Chris Boniol-for a 13-0 lead. Shortly before halftime, the Steelers made it 13-7 when O'Donnell threw a six-yard touchdown pass to Yancey Thigpen.

The statistical irony of the day was that O'Donnell entered the game as the NFL's career leader in fewest interceptions per pass attempt. On the game's final play, he was intercepted for the third time.

GAME SUMMARY

Cowboys STEELERS		10 0	3 7	7 0	7 10	27 17
TEAM	Q	PLAY			DRIVE	SCORE
DAL	1	Boniol 42 FG			7-47, 2:55	0-3
DAL	1	Novacek 3 pass from A	likman (Boni	ol kick)	8-75, 4:35	0-10
DAL	2	Boniol 35 FG			14-62, 8:44	0-13
PIT	2	Thigpen 6 pass from O	Donnell		13-54, 3:39	7-13
DAL	3	Smith 1 run (Boniol kick	k)		2-18, 0:36	7-20
PIT	4	Johnson 46 FG			11-52; 4:13	10-20
PIT	4	Morris 1 run (Johnson k	cick)		9-52, 4:44	17-20
DAL	4	Smith 4 run (Boniol kich	k)		2-6, 0:18	17-27

TEAM STATISTICS

Cowboys Steelers 15 (5-10-0) 25 (9-15-1) First Downs Third Downs 2-10 (20%) 9-19 (47%) Total Net Yards 254 310 Plays-Avg. 50-5.1 84-3.7 Rushing Yards 56 103 Att.-Avg. 25-22 31-3.3 Passing Yards 198 207 Pass.-Att.-Comp. 23-15-0 49-28-3 Punts-Ava. 5 - 38.24-44.8 Fumbles-Lost 0-0 2-0 Penalties-Yds. 5-25 2-15

INDIVIDUAL STATISTICS

RUSHING: Dal. - Smith 18-49, 2 TD; Johnston 2-8; Williams 1-2; Aikman 4-(-3). Pit. - Morris 19-73, 1 TD; Pegram 6-15; Stewart 4-15; O'Donnell 1-0; Williams 1-0.

PASSING: Dal. - Aikman 23-15-0, 209, 1 TD. Pit. - O'Donnell 49-28-3, 239, 1 TD.

RECEIVING: Dal. - Irvin 5-76; Novacek 5-50; Williams 2-29: Sanders 1-47: Johnston 1-4: Smith 1-3. Pit. - Hastings 10-98; Mills 8-78; Thigpen 3-19, 1 TD; Morris 3-18; Holliday 2-19: Williams 2-7.



Pittsburgh's defense limited Dallas to just 56 rushing yards in their Super Bowl XXX matchup.

Pittsburgh Steelers Playoff Summaries GAME SUMMARY

Sea

STE

Super Bowl XL Pittsburgh 21, Seattle 10 Feb. 5, 2006 Ford Field (68,206)

DETROIT — Pittsburgh won its fifth Super Bowl title and its first in 26 years as it captured a 21-10 victory over the Seattle Seahawks at Ford Field. The Steelers' fifth title matched the most in NFL history, tying the San Francisco 49ers and Dallas Cowboys.

Backed by predominantly a Pittsburgh crowd, the Steelers were led by Super Bowl MVP Hines Ward, who finished with a gamehigh 123 receiving yards on five catches (24.6 avg.) with one touchdown.

Pittsburgh struggled offensively in the first guarter as it did not gain a single first down, but found itself down only 3-0 after Seattle's Josh Brown booted a 47-yard field goal with 22 seconds remaining in the opening period.

The Steelers' offense came to life briefly on their first drive of the second quarter, including a 18-yard end-around run by Ward, but it was stalled as QB Ben Roethlisberger was picked off by the Seahawks' S Michael Boulware.

However, Pittsburgh's defense, which gave up just three points in both of its two previous games in the first half, continued to buckle down and halt any Seattle chances of extending its lead.

The Steelers finally got on the board late in the second quarter as Roethlisberger followed a block by RB Jerome Bettis and dove into the end zone for a one-yard touchdown run, giving Pittsburgh a 7-3 halftime lead. It was his second postseason rushing touchdown and the first-ever by a Steelers' quarterback in a Super Bowl.

Pittsburgh came out of halftime and stretched its lead to 14-3 on the second play of the half as RB Willie Parker darted 75 yards for a score, just 22 seconds into the third quarter. The 75-yard run was the longest in Super Bowl history, surpassing L.A. Raider Marcus Allen's 74-yard run against Washington in Super Bowl XVIII.

After a missed field goal by Brown on Seattle's first drive of the second half, the Steelers appeared on the verge of breaking the game open as they drove down to the Seahawks' seven-yard line on the ensuing drive. However, Roethlisberger threw an interception at the four-yard line to Kelly Herndon, which he returned 76 yards to the Pittsburgh 20. Three plays later Seattle scored on a 16-yard pass from QB Matt Hasselbeck to TE Jerramy Stephens to cut the lead to 14-10.

The Seahawks had an opportunity to take the lead early in the fourth guarter before Hasselbeck was picked off by CB lke Taylor at the Steelers' five-yard line. Taylor finished with a team-best seven tackles.

Pittsburgh all but sealed the game four plays later on a gadget play, which became a part of the Steelers' arsenal throughout the season. WR Antwaan Randle El took a reverse handoff from Parker and threw a 43-yard strike to Ward, pushing the Pittsburgh lead to 21-10 with just under nine minutes remaining in the game. Randle El became the first wide receiver in Super Bowl history to throw for a touchdown.

The Steelers' defense clamped down on the final two Seattle possessions while the offense milked the clock for over four minutes in the final minutes of the game to post the victory.

Roethlisberger became the youngest starting guarterback to win a Super Bowl and finished 9-of-21 for 123 yards. Parker finished with a team-high 93 yards on 10 carries, while Bettis added 43 yards on 14 rushes.

Pittsburgh's defense racked up three sacks, including one each from CB Deshea Townsend, LB Clark Haggans and NT Casey Hampton.

3	0	7	0	10
0	7	7	7	21

---т

TEAM	Q	TIME	PLAY	DRIVE	SCORE
SEA	1	0:22	Brown 47 FG	7-22; 3:39	0-3
PIT	2	1:55	Roethlisberger 1 run (Reed kick)	11-59; 6:20	7-3
PIT	3	14:38	Parker 75 run (Reed kick)	2-75; 0:22	14-3
SEA	3	6:45	Stevens 16 pass from Hasselbeck (Brown kick)	3-20; 0:53	14-10
PIT	4	8:56	Ward 43 pass from Randle El (Reed kick)	4-56; 1:50	21-10

TEAM STATISTICS


	Seahawks	Steelers
1st Downs	20 (5-15-0)	14 (6-8-0)
3rd Downs	5-17 (29%)	8-15 (53%)
4th Downs	1-2 (50%)	0-0 (0%)
Total Net Yard	is 396	339
Plays-Avg.	77-5.1	56-6.1
Rushing Yard	s 137	181
Rush AttAvg	. 25-5.5	33-5.5
Passing Yards	s 259	158
Sacks	1-8	3-14
AttCompInt	. 49-26-1	22-10-2
Punts-Avg.	6-50.2	6-48.7
Penalties	7-70	3-20
Fumbles-Lost	0-0	0-0
Time of Poss.	33:02	26:58

INDIVIDUAL STATISTICS

RUSHING: Sea. - Alexander 20-95; Hasselbeck 3-35; Strong 2-7. Pit. - Parker 10-93, 1 TD; Bettis 14-43; Roethlisberger 7-25, 1 TD; Ward 1-18; Haynes 1-2.

PASSING: Sea. - Hasselbeck 49-26-1, 273, 1 TD. Pit. - Roethlisberger 21-9-2, 123, 0 TDs; Randle El 1-1-0, 43, 1 TD.

RECEIVING: Sea. - Engram 6-70; Jurevicius 5-93; Jackson 5-50; Stevens 3-25, 1 TD; Strong 2-15; Hannam 2-12; Alexander 2-2; Morris 1-6. Pit. - Ward 5-123, 1 TD; Randle El 3-22; Wilson 1-20; Parker 1-1.



Pittsburgh's Deshea Townsend had one of three sacks in the Steelers' 21-10 victory over the Seattle Seahawks in Super Bowl XL.

Super Bowl XLIII Pittsburgh 27, Arizona 23 Feb. 1, 2009 Raymond James Stadium (70,774)

TAMPA — Trailing by three points with only 2:30 left in the fourth quarter, QB Ben Roethlisberger led the Steelers on an eight -play, 78-yard scoring drive, punctuated by a six-yard touchdown pass to WR Santonio Holmes to clinch the Steelers' NFL record sixth Lombardi Trophy with a 27-23 victory over the Arizona Cardinals in Super Bowl XLIII.

Pittsburgh, which led most of the evening, struck first after Arizona deferred the opening kick. Roethlisberger and WR Hines Ward connected for a 38-yard gain on the Steelers' second play from scrimmage, setting up an eventual 18-yard field goal by K Jeff Reed to make it 3-0.

RB Gary Russell increased that lead to double digits, 10-0, when he plunged in from one-yard out early in the second quarter. Arizona quickly answered that score as QB Kurt Warner hit TE Ben Patrick in the back of the end zone on a one-yard scoring strike to cut the Pittsburgh lead to 10-7.

Arizona appeared as though they were going to take their first lead as the first half was set to expire, but LB James Harrison swung momentum back into Pittsburgh's favor by intercepting Warner at the goal-line, racing 100 yards behind several outstanding blocks by his teammates, and diving into the end zone with two Cardinals on his back for the longest play in Super Bowl history, and a 17-7 Steelers advantage at the half.

A 21-yard field goal by Reed capped a 16-play, 79-yard drive which took 8:39 off the third quarter clock, upping the Steelers' lead to 20-7.

Arizona got back onto the scoreboard midway through the fourth quarter as Warner tossed another one-yard score, this time to WR Larry Fitzgerald, cutting the Steelers' lead to 20-14. A costly holding penalty in the end zone against Steelers' C Justin Hartwig gave the Cardinals a safety, further decreasing the Steelers' advantage to 20-16.

On the second play following the ensuing free kick, Warner found Fitzgerald on a 64-yard scoring strike through the middle of the Steelers' defense to give Arizona its first lead of the night, 23-20.

Roethlisberger and the Steelers were down, but not out. Backed up to their own 12-yard line following a holding call, Roethlisberger promptly completed four-of-six passes, three to Holmes, including a 40-yarder that moved the ball to the Arizona six. On second-andgoal, Roethlisberger scrambled to his right and threaded a perfect pass through three defenders, where Holmes kept his toes in bounds for a six-yard touchdown reception and a 27-23 Steelers' lead with 42 seconds remaining.

Arizona had one more chance, but LB LaMarr Woodley sacked Warner, forcing a fumble recovered by DE Brett Keisel, and the Steelers had their second championship in four seasons.

Holmes was named the game's MVP after catching nine passes for 131 yards (14.6 avg.) and the game-winning touchdown reception. He caught four passes for 73 yards on the winning drive. Roethlisberger finished 21-of-30 for 256 yards with one touchdown and one interception for a passer rating of 93.2.TE Heath Miller caught five passes for 57 yards (11.4 avg.).

Defensively, Woodley recorded both Steelers' sacks, giving him two sacks in each of his four postseason games, an NFL record.

GAME SUMMARY

STEELERS Cardinals			3 0	14 7	3 0	7 16	27 23
TEAN	IQ	тіме	PLAY			DRIVE	SCORE
PIT	1	9:45	Reed 18 FG			9-71; 5:15	3-0
PIT	2	14:01	Russell 1 run (Reed ki	ck)		11-69; 7:12	10-0
ARI	2	8:34	Patrick 1 pass from W	arner (Rackei	rs kick)	9-83; 5:27	10-7
PIT	2	0:00	Harrison 100 intercept	ion return (Re	ed kick)	—;—	17-7
PIT	3	2:11	Reed 21 FG			16-79; 8:39	20-7
ARI	4	7:33	Fitzgerald 1 pass from	Warner (Rac	kers kick)	8-87; 3:57	20-14
ARI	4	2:58	Safety (Hartwig Holdin	ng in End Zon	e)	—;—	20-16
ARI	4	2:37	Fitzgerald 64 pass from	m Warner (Ra	ickers kick)	2-64; 0:21	20-23
PIT	4	0:35	Holmes 6 pass from R	oethlisberger	(Reed kick)	8-78; 2:02	27-23

TEAM STATISTICS

	Steelers	Cardinals
1st Downs	20 (4-12-4)	23 (2-20-1)
3rd Downs	4-10 (40%)	3-8 (38%)
4th Downs	0-0 (0%)	0-0 (0%)
Total Net Yard	dis 292	407
Plays-Avg.	58-5.0	57-7.1
Rushing Yard	s 58	33
Rush AttAvg	. 26-2.2	12-2.8
Passing Yard	s 234	374
Sacks	2-3	2-22
AttCompInt	. 30-21-1	43-31-1
Punts-Avg.	3-46.3	5-36.0
Penalties	7-56	11-106
Fumbles-Lost	0-0	2-1
Time of Poss.	33:01	26:59

INDIVIDUAL STATISTICS

RUSHING: Pit. - Parker 19-53: Moore 1-6: Roethlisberger 4-2; Russell 2-(-3), 1 TD. Ari. -James 9-33; Warner 1-0; Hightower 1-0; Arrington 1-0.

PASSING: Pit. - Roethlisberger 30-21-1, 256, 1 TD. Ari. - Warner 43-31-1, 377, 3 TDs.

RECEIVING: Pit. - Holmes 9-131, 1 TD: Miller 5-57; Ward 2-43; Washington 1-11; Davis 1-6; Spaeth 1-6; Moore 1-4; Parker 1-(-2). Ari. -Boldin 8-84; Fitzgerald 7-127, 2 TDs; Breaston 6-71; James 4-28; Arrington 2-35; Hightower 2-13: Urban 1-18: Patrick 1-1, 1 TD.



WR Santonio Holmes catches the game-winning six-yard touchdown pass from QB Ben Roethlisberger to seal the Steelers' victory in Super Bowl XI III.

Super Bowl XLV Green Bay 31, Pittsburgh 25 Feb. 6, 2011 Cowboys Stadium (103,219)

ARLINGTON, Texas - The Steelers could not overcome an early 18-point deficit and fell short in their quest for their seventh Super Bowl victory, losing to the Green Bay Packers 31-25 in Super Bowl XLV.

The Packers struck first when QB Aaron Rodgers found WR Jordy Nelson for a 29-yard touchdown pass late in the first quarter to give Green Bay the 7-0 lead. Only 24 seconds later, Steelers' QB Ben Roethlisberger was picked off by S Nick Collins, who returned it 37 yards for a touchdown to give the Packers a 14-0 lead at the end of the first quarter.

The Steelers got on the board early in the second guarter when K Shaun Suisham connected from 33 yards to cut the Packers' lead to 14-3. On the Steelers' next possession, Roethlisberger was picked off again. On the Packers' ensuing drive, Rodgers found WR Greg Jennings for a 21-yard touchdown to put Green Bay ahead 21-3.

The Steelers though would cut the lead to 21-10 when WR Hines Ward caught an eight-yard touchdown pass from Roethlisberger late in the first half. Ward finished the game with seven catches for 78 yards and one touchdown.

Pittsburgh cut the lead to 21-17 in the third quarter when RB Rashard Mendenhall scored from eight yards. Mendenhall finished with a game-high 63 yards rushing and one touchdown.

The Steelers' defense forced the Packers to punt on every thirdquarter possession, and the offense looked to take the lead. However, on the first play of the fourth quarter, Mendenhall fumbled, the Packers marched down the field, and Rodgers found Jennings again, this time for an eight-yard score, increasing their lead to 28-17.

The Steelers, however, responded on their ensuing posession as Roethlisberger found WR Mike Wallace for a 25-yard touchdown pass, and with a two-point conversion, the Steelers were only down 28-25.

On the Packers' next drive, K Mason Crosby connected from 23 yards out to give Green Bay a six-point lead. The Steelers still had time, taking over with two minutes left in the game, but they failed to convert a fourth-and-five from their own 33-yard line.

GAME SUMMARY

STEE Pack			0 10 14 7	7 0	8 10	25 31
TEAM	Q	TIME	PLAY		DRIVE	SCORE
GB	1	3:44	Nelson 29 pass from Rodgers (Crosby kick)	9-80; 4:33	0-7
GB	1	3:20	Collins 37 interception return (C	rosby kick)	—;—	0-14
PIT	2	11:08	Suisham 33 FG		13-49; 7:12	3-14
GB	2	2:24	Jennings 21 pass from Rodgers	s (Crosby kick)	4-53; 2:04	3-21
PIT	2	0:39	Ward 8 pass from Roethlisberg	er (Suisham kick)	7-77; 1:45	10-21
PIT	3	10:19	Mendenhall 8 run (Suisham kic	k)	5-50; 2:20	17-21
GB	4	11:57	Jennings 8 pass from Rodgers	(Crosby kick)	8-55; 2:53	17-28
PIT	4	7:34	Wallace 25 pass from Roethlisbe	rger (Suisham kick)	7-66; 4:23	25-28
GB	4	2:07	Crosby 23 FG		10-70; 5:27	25-31

Packers

0-0 (0%)

338

50

55-6.1

13-3.8

39-24-0

288

1-2

6-40.5

7-67

26:35

1-0

15 (4-11-0)

TEAM STATISTICS Steelers

19 (8-11-0)

0-1(0%)

387

126

261

3-16

6-55

1-1

33:25

3-51.0

64-6 0

23-5.5

40-25-2

7-13 (54%) 6-13 (46%)

1st Downs

3rd Downs

4th Downs

Plays-Avg.

Total Net Yards

Rushing Yards

Rush Att.-Avg.

Passing Yards

Att.-Comp.-Int.

Sacks By

Punts-Avg.

Penalties

Fumbles-Lost


Time of Poss

INDIVIDUAL STATISTICS

RUSHING: Pit. - Mendenhall 14-63, 1 TD: Roethlisberger 4-31; Redman 2-19; Moore 3-13. G.B. - Starks 11-52; Rodgers 2-(-1).

PASSING: Pit. - Roethlisberger 40-25-2, 263, 2 TDs. G.B. - Rodgers 39-24-0, 304, 3 TDs

RECEIVING: Pit. - Wallace 9-89, 1 TD: Ward 7-78, 1 TD; Randle El 2-50; Sanders 2-17; Miller 2-12; Spaeth 1-9; Mendenhall 1-7; Brown 1-1. G.B. - Nelson 9-140, 1 TD; Jones 5-50; Jennings 4-64, 2 TDs; Driver 2-28; Jackson 1-14; Quarless 1-5; Hall 1-2; Crabtree 101.



WR Mike Wallace finished with nine catches for 89 yards and a touchdown in Super Bowl XLV.