

## 2012 SEASON IN REVIEW

#### 2012 FINAL NFL REGULAR-SEASON STANDINGS

#### AMERICAN FOOTBALL CONFERENCE

#### NATIONAL FOOTBALL CONFERENCE **X**

East Division  y-New England Miami New York Jets Buffalo	<b>W</b> 12 7 6 6	<u>L</u> 4 9 10	<u>T</u> 0 0 0	Pct. .750 .438 .375 .375	Pts 557 288 281 344	<u>OP</u> 331 317 375 435	East Division  y-Washington New York Giants Dallas Philadelphia	<u><b>W</b></u> 10 9 8 4	<u>L</u> 6 7 8 12	<u>T</u> 0 0 0	Pct. .625 .563 .500 .250	Pts 436 429 376 280	<u>OP</u> 388 344 400 444
y-Baltimore x-Cincinnati Pittsburgh Cleveland	<u>W</u> 10 10 <b>8</b> 5	<u>L</u> 6 6 <b>8</b> 11	<u>T</u> 0 0 <b>0</b> 0	Pct. .625 .625 . <b>500</b> .313	Pts 398 391 <b>336</b> 302	<u>OP</u> 344 320 <b>314</b> 368	y-Green Bay x-Minnesota Chicago Detroit	<u>W</u> 11 10 10 4	<u>L</u> 5 6 6 12	<u>T</u> 0 0 0	Pct688 .625 .625 .250	Pts 433 379 375 372	OP 336 348 277 437
y-Houston x-Indianapolis Tennessee Jacksonville	<u><b>W</b></u> 12 11 6 2	<u>L</u> 4 5 10 14	<u>T</u> 0 0 0	Pct. .750 .688 .375 .125	Pts 416 357 330 255	<u>OP</u> 331 387 471 444	*-Atlanta Carolina New Orleans Tampa Bay	<u><b>W</b></u> 13 7 7 7	<u>L</u> 3 9 9	<u>T</u> 0 0 0	Pct813 .438 .438 .438	Pts 419 357 461 389	OP 299 363 454 394
*-Denver San Diego Oakland Kansas City	<u><b>W</b></u> 13 7 4 2	<u>L</u> 3 9 12 14	<u>T</u> 0 0 0	Pct. .813 .438 .250 .125	Pts 481 350 290 211	<b>OP</b> 289 350 443 425	West Division  y-San Francisco x-Seattle St. Louis Arizona	<u>W</u> 11 11 7 5	<u>L</u> 4 5 8 11	<u>T</u> 1 0 1 0	Pct. .719 .688 .469 .313	Pts 397 412 299 250	<u>OP</u> 273 245 348 357

<sup>\*-</sup>Clinched home-field advantage

#### AFC Seeds:

- 1. Denver (AFC West champion)
- 2. New England (AFC East champion)
- 3. Houston (AFC South champion)
- 4. Baltimore (AFC North champion)
- 5. Indianapolis
- 6. Cincinnati

#### NFC Seeds:

- Atlanta (NFC South Champion)
   San Francisco (NFC West champion)
   Green Bay (NFC North Champion)
   Washington (NFC East champion)
   Seattle

- 6. Minnesota

y-Clinched division title

x-Clinched playoff berth



# Pittsburgh Steelers 2012 Season in Review



#### **TABLE OF CONTENTS**

- · 2012 Final NFL Standings
- · 2012 Season at a Glance
- · Head Coach Mike Tomlin Bio
- Tomlin end of the season Press Conference Transcript

#### 2012 SEASON IN REVIEW

- · Season-in-Review Notes
- · The Steelers When...
- · Game Summaries
- · Steelers 2012 Attendance Facts
- · AFC North Playoff Race Week-by-Week
- Steelers NFL Rankings
- · Steelers in Domes (since 1970)
- · Steelers Rushing Combinations
- Steelers Receiving Combinations
- · Steelers Quarterbacks Starting Records
- · Steelers All-Time Leaders

#### 2012 FINAL ROSTERS/Depth Chart

- · Depth Chart
- · Final Rosters
- · Roster Moves
- · How the 2012 Steelers Were Built

#### 2012 STEELERS

- · Updated Bios
- Supplemental Bios

#### 2012 FINAL PRESEASON STATS

- · Preseason Statistics (Off./Def./Spec. Teams)
- · Preseason Starting Lineups

#### 2012 FINAL REGULAR-SEASON STATS

- · Statistics (Offense/Def./Spec. Teams)
- Starting Lineups
- Player Participation
- Individual Highs
- · Drive Engineering, Scoring Drives
- Third/Fourth Down Conversions

#### 2012 FINAL REGULAR-SEASON MISC. STATS

- · Steelers Long Plays
- Opponents Long Plays
- · Game-by-Game Off./Def./Spec. Teams
- Top Individual Performances
- · Steelers/Opening Drives By-The-Half
- Individual Statistics By-The-Half
- · Steelers Individual Stats Breakdown
- · Quarterback Sacks/Hurries/Pressures
- · Passes Defensed
- · Blocked Kicks
- · Forced Turnovers-Results
- · Game-by-Game Turnovers/Ratio
- · Week-by-Week Rankings
- · Opposing Quarterbacks vs. Steelers



#### Pittsburgh Steelers 2012 Schedule/Results

#### Preseason (3-1)

Thursday, Aug. 9 at Philadelphia L, 23-24 (KDKA)

Sunday Aug. 19 INDIANAPOLIS W, 26-24 (NBC)

Saturday, Aug. 25 at Buffalo W, 38-7 (KDKA)

Thursday, Aug. 30 CAROLINA W, 17-16 (KDKA)

Regular Season (8-8) Sunday, Sept. 9 at Denver L, 19-31 (NBC) Sunday, Sept. 16 NEW YORK JETS W, 27-10 (CBS) Sunday, Sept. 23 at Oakland L, 31-34 (CBS) Sunday, Sept. 30 BYE Sunday, Oct. 7 PHILADELPHIA W, 16-14 (FOX) L, 23-26 (NFL Net./WPCW) Thursday, Oct. 11 at Tennessee Sunday, Oct. 21 W, 24-17 (NBC) at Cincinnati Sunday, Oct. 28 W, 27-12 (FOX) WASHINGTON Sunday, Nov. 4 at New York Giants W, 24-20 (CBS) Monday, Nov. 12 KANSAS CITY W, 16-13, OT (ESPN) Sunday, Nov. 18 BALTIMORE L, 10-13 (NBC) Sunday, Nov. 25 at Cleveland L, 14-20 (CBS) Sunday, Dec. 2 at Baltimore W, 23-20 (CBS) Sunday, Dec. 9 SAN DIEGO L, 24-34 (CBS) Sunday, Dec. 16 at Dallas L, 24-27, OT (CBS) Sunday, Dec. 23 CINCINNATI L, 10-13 (CBS) Sunday, Dec. 30 **CLEVELAND** W, 24-10 (CBS)

NOTE: Home games in Bold/CAPS.

Steelers 2013 Home Opponents: Baltimore Ravens, Cincinnati Bengals, Cleveland Browns, Buffalo Bills, Miami Dolphins, Tennessee Titans, Chicago Bears, Detroit Lions

Steelers 2013 Away Opponents: Baltimore Ravens, Cincinnati Bengals, Cleveland Browns, New England Patriots, New York Jets, Oakland Raiders, Green Bay Packers, Minnesota Vikings (London)

#### 2012 AFC North Final Standings

<u>Team</u>	<u>w</u>	L	I	Pct.	<u>PF</u>	<u>PA</u>	<u>Home</u>	<u>Road</u>	<u>AFC</u>	NFC	<u>DIV</u>
y-Baltimore	10	6	0	.625	398	344	6-2	4-4	8-4	2-2	4-2
x-Cincinnati	10	6	0	.625	391	320	4-4	6-2	7-5	3-1	3-3
Pittsburgh	8	8	0	.500	336	314	5-3	3-5	5-7	3-1	3-3
Cleveland	5	11	0	.313	302	368	4-4	1-7	5-7	0-4	2-4

y-Clinched division title x-Clinched Wild Card berth

#### www.steelers.com

For all of the most up-to-date information on the Pittsburgh Steelers, visit the team's official web site at www.steelers.com. Updated daily, the web site has the most extensive information on upcoming games and the most comprehensive news on the Steelers.

#### Mike Tomlin Bio

**Mike Tomlin** was named the 16th head coach in Pittsburgh Steelers history on Jan. 22, 2007. Hired at the age of 34, Tomlin became only the third head coach hired by the Steelers since 1969.

Tomlin became the youngest head coach in NFL history to both coach in and win a Super Bowl when he led the Steelers to a 27-23 victory over the Arizona Cardinals in Super Bowl XLIII. By winning the Super Bowl in only his second season as a head coach, he also became the fastest to win a Super Bowl title in Steelers' history.

In Tomlin's six years as head coach, he has guided the Steelers' defense to the NFL's top ranking in total defense four times, including most recently in 2012. He has also sent a total of 38 selections to the league's annual Pro Bowl, including two following the 2012 season. Tomlin has reached the playoffs four times in his first six seasons, including two trips to the Super Bowl (winning Super Bowl XLIII).

Tomlin is one of only seven coaches in league history to win a Super Bowl within his first two seasons as an NFL head coach. Tomlin is the only head coach in Steelers history to lead the team to two Super Bowls in his first four seasons at the helm, including an appearance against the Green Bay Packers in Super Bowl XLV. He is one of only two Steelers' head coaches to win three division titles in his first four seasons.

Tomlin has compiled a 63-33 record in the regular season during his six-year head coaching career. His .656 winning percentage in his first six seasons is the second-best in team history and it is the fifth-highest winning percentage amongst active NFL coaches.

In 2012, Tomlin led the Steelers to a 27-10 victory over the New York Jets in the home opener, becoming the first coach in team history to win his first six home openers. The Steelers finished the season with the top-ranked overall defense (275.8 ypg) and finished first in passing defense (185.2 ypg).

In 2011, Tomlin led the Steelers to a 12-4 record, marking the second straight season the team has posted 12 wins, which marked only the second time in team history it has been achieved. The Steelers finished the season with the top-ranked total defense (271.8 ypg) and scoring defense (14.2 ppg). Pittsburgh posted a 7-1 record at home in 2011, for the second time in his career (2007). He also had five players (QB Ben Roethlisberger, WR Mike Wallace, C Maurkice Pouncey, S Troy Polamalu and KR/WR Antonio Brown) selected to the Pro Bowl following the season.

Tomlin's seven road wins during the 2010 regular season tied a Steelers record previously set in 1978 and 2004. The Steelers finished second in total defense under Tomlin's guidance in 2010, allowing only 276.8 yards per game. Pittsburgh led the NFL and set a team record in rushing defense, yielding only 62.8 yards per game (1,004 yards), the third-best total in NFL history dating back to 1970. The Steelers also established an NFL record in 2010 by not allowing an opponent to rush for more than 75 yards in any of their first eight games during the regular season.

In all, the Steelers defense led the NFL in 2010 in rushing yards allowed, points allowed (232), touchdowns (22), quarterback sacks (48), rushing average (3.0), yards per play (4.5) and yards allowed on first down (4.08). It finished second in the league in passing average (6.31), turnover advantage (+14) and red-zone efficiency (40.0, tied).

Under Tomlin, the Steelers broke new ground on offense in 2009. Pittsburgh's offense ranked seventh in the NFL (ninth passing, 19th rushing) but became the first unit in team history to boast a 4,000-yard passer (Roethlisberger), two 1,000-yard receivers (WR Hines Ward, WR Santonio Holmes) and a 1,000-yard rusher (RB Rashard Mendenhall) in the same season. Pittsburgh's defense ranked fifth in the NFL (third vs. run, 16th vs. pass) while leading the AFC and finishing one shy of the NFL lead with 47 quarterback sacks.

The Steelers continued to be dominant at Heinz Field under Tomlin in 2009. Pittsburgh finished with a 6-2 home record in 2009 after finishing 7-1 (2007) and 6-2 (2008) at home during Tomlin's first two seasons.

Tomlin finished the 2008 season with a 12-4 record and his second consecutive AFC North Division title, becoming the only Steelers head coach to win division crowns in each of his first two seasons. He also set a record with 22 regular-season wins in his first two years at the helm and is the only Steelers head coach to win at least 10 games in each of his first two seasons. Tomlin's .688 winning percentage (22-10) after two years is the best in Steelers' history.

The Steelers' defense was dominant under Tomlin's guidance in 2008, leading the NFL in total defense (237.2), pass defense (156.9), points per game (13.9), total yards per play (3.9), rushing yards per attempt (3.3), passing yards per attempt (4.7) and third-down efficiency (31.4), while finishing second in rushing defense (80.3).

Tomlin led the Steelers to a 10-6 record in 2007 and became just the second coach in team history to post a winning record, win a division title and earn a playoff berth in his inaugural season. Tomlin began his head coaching career by becoming only the second Steelers' head coach to win his first three games. During 2007, the Steelers became just the fifth team in NFL history to win their first four home games by at least 20 points.

Tomlin guided the Steelers to the NFL's top-ranked defense in 2007, yielding only 266.4 yards per game. The Steelers' defense ranked third in the NFL against both the run (89.9 avg.) and the pass (176.5 avg.), and also finished third in the league in total yards allowed per play (4.6). Pittsburgh's defense led the NFL in passing yards per play (5.7) and first downs allowed per game (15.6), and finished second in the league in points allowed per game (16.8).

The Steelers' offense finished third in the NFL in rushing (135.5 avg.) during Tomlin's first season, sparked by running back Willie Parker, who led the league in rushing before injuring his leg in Week 16. Roethlisberger enjoyed a record-setting season during Tomlin's first year, establishing new team records for touchdown passes (32) and passer rating (104.1) while earning his first career Pro Bowl appearance.

Tomlin was the NFL's second-youngest head coach in 2007, and he became only the second Steelers' coach in team history to win at least 10 games during his first year at the helm. The Steelers posted a 7-1 record at home in 2007 and were 5-1 in the AFC North (3-0 at home).

Tomlin spent the 2006 season as the Minnesota Vikings' defensive coordinator. That season, the Vikings ranked eighth in the NFL in total defense and first against the run while not allowing a 100-yard rusher the entire season.

Tomlin was the defensive backs coach with the Tampa Bay Buccaneers from 2001-05. In 2002, Tomlin guided one of the most productive defensive backfields in the NFL, culminating with its performance in Super Bowl XXXVII. The secondary recorded four of the team's five interceptions, returning two for touchdowns, to help Tampa Bay capture the franchise's first Super Bowl title.

Before joining Tampa Bay's staff, Tomlin served two seasons as the defensive backs coach at the University of Cincinnati (1999-00). He took over a secondary that ranked 111th in the nation in pass defense in 1998 and helped them improve to 61st overall in his first season. Under Tomlin's direction in 2000, the Bearcats ranked eighth in the nation in interceptions as well as fourth nationally in total turnovers.

Prior to joining the Cincinnati staff, Tomlin had a short stint on the coaching staff at Tennessee-Martin and then spent two seasons at Arkansas State, coaching wide receivers in 1997 before switching to defensive backs in 1998. Tomlin spent the 1996 season as a graduate assistant at the University of Memphis, where he worked with the Tiger defensive backs and special teams units. He began his coaching career in 1995 as wide receivers coach at Virginia Military Institute.

Tomlin was a three-year starter at wide receiver at William and Mary (1990-94) and finished his career with 101 receptions for 2,054 yards and 20 touchdown catches. A first-team All-Yankee Conference selection in 1994, he established a school record with a 20.2 yards-per-catch average.



Coach Tomlin: Good afternoon. This being the last press conference of the 2012 season, there are a few things that I'd like to outline in terms of what I will talk about. I will wrap a bow around our last performance yesterday and summarize that. I will talk about the status of some injuries coming out of the game. I will give you a quick assessment or feeling of the 2012 season, and outline the plan moving forward, and how we will go about pushing into 2013. Lastly, I will be happy to field any questions. In regards to vesterday's game, I was really pleased with the effort of the men. I thought they played extremely hard. I thought in many ways, it mirrored a lot of the challenges that we've had this season. I was really proud of guys like John Malecki, who stepped in and played a substantial amount of guard for us. Ramon Foster ended up playing guite a bit of right tackle. Guys like Ramon, who have played right quard, left guard and now right tackle, I just really appreciate their efforts. On the other side of the ball, we had some young cornerbacks that played quite a bit of football after Keenan Lewis went down. We essentially had two cornerbacks up in the game, Cortez Allen and Josh Victorian. They had responsibility on defense but Victorian played a lot of special teams for us. There were a lot of unique efforts by a lot of people to produce that victory. I am just appreciative of their efforts and proud of them. It wasn't a perfect game by any stretch but we made the necessary plays. I thought the defense did a nice job of providing short fields. I thought the offense did a nice job of capitalizing on those opportunities, not only in terms of putting points on the board but putting seven points on the board, to maximize the turnovers. I thought that was big for us. I thought it was the deciding factor in terms of the outcome of the game for us. It's good to go out on a winning note. We talked a little bit about that vesterday. I don't have any preconceived notions about this being a building block pushing forward into 2013 for us collectively. 2012 is 2012. 2013 is 2013. But I did think some of the things that transpired in the stadium can be helpful to individuals as they grow as professional football players. Hopefully that can be a springboard for them as they push into the offseason and ready themselves to expand their roles and etch out their roles for us in 2013. I thought a lot of young guys got an opportunity to play. Some special teams guys, guys that can singularly be described as special teams guys, got an opportunity to play on offense and defense. Some inactive-types got an opportunity to be active. Some practice squad-types got an opportunity to put their hand in the pile and contribute. All of those can be positive things for the men that I talked about, if they use it as a springboard and move forward. Obviously, those will be our intentions as we get into the offseason as we get into the process of signing futures to the roster, and as we attack our offseason opportunities. Some of the in-game injuries and some of the recent surgeries. I will talk about some of the prospects and overall health as we push into the offseason. Kelvin Beachum sustained a concussion in the game. We don't expect any long-term effects from that. David DeCastro had a severe stinger. We don't expect any long-term effect from that. Cameron Heyward probably has a rib fracture. Brett Keisel has an MCL sprain. Surgery will not be required for him. Keenan Lewis, same thing. It's his MCL, a right knee sprain. It won't require surgery. Ryan Clark had a contusion to his left quad, and it was a pretty severe one. He spent the night last night in the hospital from a precautionary standpoint. I've touched based with him this morning. He has been released. He is resting comfortably at home. We did want to exercise precaution with his left quad contusion, to make sure nothing unfortunate developed over the course of the night. He said it was uneventful. He is rested, and he has been released. Some other recent guys that had surgery, Heath Miller had his MCL and ACL reconstructed. There is no timetable on his rehabilitation or the steps to that at this point. DeMarcus Van Dyke had his shoulder reconstructed. That appears to be positive. Again, it's too early to have a timetable in terms of what is going on with him. The same can be said for Baron Batch. He had a plate inserted into his arm from his broken arm the other week. That surgery was completed. Really, there is no concrete timetable on him. Some of the other preexisting injuries to guys like Mike Adams, Curtis Brown, Ike Taylor and others, they will be able to get healthy without surgery. We will continue to monitor these guys. They will have exit interviews and physical examinations.



They are a critical component of wrapping a bow around this 2012 season to make sure that we got off on 2013 in as positive of a manner as we can. Quickly, just assessing the 2012 season, it was what it was. Obviously, there is a certain level of disappointment that comes with sitting here, even right now, having an end of the season press conference. Those are never our intentions. Obviously, we desire to be a team that is consistently in the battle for the Vince Lombardi trophy. That didn't transpire this year for a number of reasons, primarily that we didn't do enough in the closing moments of close football games. I think we outlined it here a few weeks ago. We've been in eight or so games that have been decided by three points or less. I think we were 3-5 in those games. That will produce an 8-8-like record that will have you on the outside looking in. those of us that have been in this business for any length of time, we understand that and embrace that. The good teams, the dominant teams, aren't necessarily dominant inside stadiums but they are dominant largely in moments, and they do what is required to get out of stadiums with victories. We didn't do that consistently enough. We didn't. If you look at us as units, offensively I thought we started off on the right foot in terms of dominating time of possession and converting third downs. We did what was required in those areas to possess the ball and win football games. Obviously we didn't ascend in the second half of the season in those areas. It was an Achilles' heel for us. Defensively, I thought we didn't start out very well, particularly in situational football and getting off on third downs, and the end of the half and end of the game type of things. I thought we grew into those roles and improved over the course of the season. It was a really good defense in the latter portions of season, particularly in those settings. I think the statistics show that. But again, not enough significant plays in those moments at the early portion of the season that produced wins, such as Tennessee and others. It is what it is. On special teams, I thought we had some positive things, particularly on kickoff returns. I thought we were in the top 5-10 in that for the better portion of the season. I thought Shaun Suisham was rock-solid all season. I thought our punt return game had potential but it never really developed. We had some explosion plays called back due to penalties, ones that we are responsible for. Then, Antonio Brown was limited with his injury for the better part of the second half of the season. That never really materialized. It is what it is. Like I said, we are an 8-8 team. We are on the outside looking in. we don't feel great about it. As a matter of fact, we dislike it. We are committed to doing what is required for us, in terms of moving forward, to ensure that we are not having similar conversations in the future. Moving forward, I will quickly outline a plan for you guys as we sit here today. We have a 60-day calendar to get this offseason started. We have a 2 p.m. team meeting today. We will summarize and start the exit procedure for our players. I look forward to having exit interviews with those guys. That will take up the bulk of this week and maybe even into next week. I always value those interactions. Those sit-downs, I have an opportunity to review, evaluate and plan, and just to hear from the men. Also, I will have an opportunity to sit down with coaches and do similar things with them. That probably won't transpire at until the very earliest, the latter parts of this week, but more probable next week. All of those things, the natural procedures, wrapping a bow around 2012, I expect our coaches to be doing the same things schematically, setting up schedules in terms of reviewing what it is that we do from a schematic standpoint and watching cut-ups. They will have exit interviews with some of the players that they work with. All in an effort to summarize, evaluate and think critically about what has transpired, so we can gather information to be better in 2013. I know there are some common business things that are transpiring this time of year, some questions that you might have, whether it be about coaches, players whose contracts are up, potential free agents and draft planning, I acknowledge that we are multi-tasking and working in all those areas, but I will also acknowledge that I don't have any concrete answers as I sit here today in regards to those things. I think a big component of us moving forward and being as good as we can be in 2013, is doing a great job of evaluating what has transpired here over the last 6-7 months. I intend to do that, first and foremost, over the course of the next week or two weeks.



Is the evaluation process intensified this offseason because of how the season went?

No, I take it very seriously, even in seasons where you could characterize it as success, even after the 2008 season where we were World Champions. This is a critical part of getting started in the right frame of mind and with the right vision with complete clarity for 2013. I can't tell you that my mentality regarding this process is any different than it normally is. Obviously, there is some urgency that's involved with what is happening.

With QB Ben Roethlisberger's shoulder and rib injuries, is any surgery required?

#### Why did the offense struggle in the second half of the season?

We weren't as good as we were initially. We didn't coach as well, we didn't play as well. That's obvious. The result clearly exemplifies that. There were injuries at multiple positions. Obviously, we never use injuries as an excuse but we acknowledge that it was a component of maybe the degree of our success. I still thought we were capable of playing winning football because as professionals that's what we're expected and required to do. But it was myriad of things and I think that's what these upcoming days and weeks are about for us, taking the emotions out, looking at it critically and doing the type of self-examination necessary to move forward in a positive manner.

#### Did the lack of having a number one, go-to running back part of that equation?

Sure. I'm sure that would be a fair assessment. But there are also several reasons why that didn't occur, and just general ineffectiveness being one of them.

#### Are you happy with Dick LeBeau's performance this season?

I think everybody is aware that I'm happy with the work of Dick LeBeau. He's a special guy, a special man and a special coach.

#### Would you like to expedite the process of finding a new offensive line coach?

I'm not on any timetable there. I think it's important that we hire the right man. We're going to work swiftly but diligently. We're not going to put any time constraints on it. The big thing is that we come out of it with the correct man to move forward with that group in 2013. I don't have any preconceived notions in terms of the number of people I might interview and things of that nature or how it could transpire. Obviously, I've been gathering information informally. I'll continue to do that in a more formal manner here moving forward.

Do you expect Sean Kugler to take any coaches with him? No.

### How would you evaluate Todd Haley's performance this season and his relationship with his players?

It was about 8-8, like all of us. I'm a black-and-white kind of a guy. He was an 8-8 coordinator. I was an 8-8 head coach. I don't think that's what either of us desire to be. I don't think that we have players that desire to be 8-8 players. We're going to proceed with that understanding and with a mentality toward being better and maximizing our talents here to the best of our capabilities.



You went over and talked to NT Casey Hampton and LB Larry Foote at the end of the game yesterday. Do you appreciate the contributions of those guys who may or may not be back next season?

I was trying to figure out what they were doing, is why I went over there. I said, "Let's get out of here. What are you guys doing?" They were taking it in. They're veteran guys. They don't take any of this for granted, and rightfully so. Obviously, it's a very fragile business and an everchanging business that we're in. It was a funny little exchange there but really nothing more than that. I've always wanted to appreciate the now. Hopefully, I'm the type of person that appreciates the contributions of men while I have them in the midst of it, the excitement that is the National Football League and the now. I've been around long enough to do that and I'm thankful that I have.

How do you take the emotion out of what you have to do now with evaluation process? It's tough but necessary. Tough but necessary. It's a part of the job. It's a part of the business. I don't run away from it. I embrace it.

#### Has NT Steve McLendon shown that he is capable of being a starter?

We thought [McLendon] was solid enough and proved that he was solid enough to be a reason why we won this year. Nothing has transpired to change my feelings about Steve in that regard, and that's even with the inclusion of Casey on our team.

### When guys who have been Foote's backup at inside linebacker get healthy do you see them being able to fill a starting role?

We've got some questions in that area. We've got some guys that are injured. We've got some guys that are free agents, so free agency could be a part of the discussion. So, I don't have great clarity in regards to that position and the depth at that position as I sit here.

#### Were there growing pains with the offense this year?

Certainly, but not that it is unexpected and not that it is an excuse, much like the injuries. I acknowledge that growing pains are a part of transition but I didn't believe that it would be significant enough to prevent us from winning and I still don't. It's not an excuse, much like the injuries.

#### What was the risk with Ryan Clark going to the hospital? Was it a blood clot?

It was a severe quad contusion and the potential things that could come from that. Of course, I don't want to speculate. That was the information that I received and that was the course of action that was taken. I'd be presuming if I went so far as to say blood clot or anything of that nature.

Do you feel like you were able to replace the leadership that you lost after last season? I think we have quality leadership guys on our football team. Obviously, when you finish 8-8 after the transition that we had in that realm, it leaves you open to some questions. But I'm comfortable with the quality of leadership and players that we have on our football team. Obviously, I'm not comfortable with the result of our season. But I do think we have strong leadership candidates, strong professionals, guys that know what this thing is about and exemplify it on a day-to-day basis.



What are your thoughts on Bruce Arians and the situation with the Indianapolis Colts? I'm happy for him and I'm happy for Chuck [Pagano]. Obviously, that's something that's transpired out there that is bigger than football and to see something as difficult as the situation that Chuck has gone through galvanize their team and maybe be a positive contribution to their efforts in some way, is encouraging and positive. But make no mistake, the fight that Chuck is going through is a significant one and is bigger than the job itself.

Re: S Troy Polamalu and LB James Harrison being healthy heading into the offseason: I hadn't thought a lot about that but I will say this, it's good for any player to go into the offseason healthy, as opposed to going in the offseason with an injury situation to deal with it on any level. Whether it's a surgery, whether it's rest and recuperation, to go into the offseason with health is a positive thing in the National Football League. It's a good springboard for 2013 for those two.

### Do you have any comment on the change at special teams coordinator right before the season began?

Nothing to add, other than what I said originally when it transpired. My feelings in that regard have not changed. I'll look at that area of our football team like I will look at any other area, in terms of reviewing the season and planning for 2013.

### Do you consider the special teams coordinator an unfilled position? Will you be looking for a new one or are you going to keep things as they are?

I'm going to have a blank canvas in that regard. It's going to be a part of the evaluation process of the 2012 season, assessing the differences between that and multiple men moving forward.

#### How do you approach this offseason and the future with WR Mike Wallace?

Like we will all other potential free agents. We're going to communicate with them and make a decision whether or not they fit or he fits and kind of go from there. Obviously, free agency is what it is. It's a two-way street. They'll have an opportunity to decide where it is they'd like to continue their career. It's going to require some discussion, but discussion is not different than any other discussion we might have with any other potential free agent.

**Does Wallace fit this offense and what Haley wants to do?** Certainly.



## 2012 Season In Review

- ♦ Season-in-Review Notes
- Game Summaries
- ♦ Steelers 2012 Attendance Facts
- ★ AFC North Playoff Race Week-by-Week
- → Steelers NFL Rankings
- Steelers in Domes (Since 1970)
- ★ Steelers Rushing/Receiving Combinations
- ★ Steelers Quarterbacks Starting Records
- ♦ Steelers All-Time Leaders





### 2012 Season-in-Review Notes



#### **TEAM NOTES**

All About Defense: The Pittsburgh Steelers yielded an NFL-low 275.8 yards per game in 2012, becoming the first team to lead the league in net yards allowed in 10 different seasons, including five times since **Dick LeBeau** returned to the Steelers in 2004 as defensive coordinator. Dating back to 1970, the 2012 season was the second time (2008) that Pittsburgh finished in the top two of fewest net yards, rushing yards and passing yards allowed.

Below are more statistical highlights for the Steelers' defense in 2012:

- Finished second in the AFC, giving up only 19.6 points per game.
- Led the NFL by only yielding 185.2 net passing yards per game.
- Finished second in the league in rush defense (90.6 yards per game).
- Allowed the fewest yards per pass attempt (6.04).
- Only gave up 19 pass plays of 25+ yards, the fewest in the NFL.
- Ranked third in the league by only yielding 31 running plays of 10+ yards.
- Only allowed 22 touchdowns inside the 20-yard line, the third-fewest in the AFC.
- Pittsburgh only allowed opponents to gain 1,376 yards after the catch, ranking second in the NFL.
- Steelers' opponents converted 35.4 percent of third downs, the fifth lowest in the league.

**Among The Best**: The Steelers have 599 career wins (including postseason), which is the fourth-most in NFL history.

The following is a list of the top five teams in the NFL for career wins (including postseason):

	<u>Team</u>	Wins
1.	Chicago Bears	739
2.	Green Bay Packers	720
3.	New York Giants	678
4.	Pittsburgh Steelers	599*
5	Washington Podskins	595

\*Total includes 1943 season when Pittsburgh joined Philadelphia

Additionally, Pittsburgh owns the third-best regular season record in the NFL since the free-agency era (since 1993) with a 201-118-1 (.630) record. The Steelers are one of three teams (New England, 210 / Green Bay, 205) to recorded over 190 wins since 1993.

The following is a look at the top three regular-season records in the free agency era (since 1993):

<u>Team</u>	<u>w</u>	L	Ι	<u>Pct.</u>
<ol> <li>New England Patriots</li> </ol>	210	110	0	.656
2. Green Bay Packers	205	115	0	.641
3. Pittsburgh Steelers	201	118	1	.630

**Limiting What Counts Most:** Pittsburgh held its opponent to 20 points or less in 11 games in the 2012 regular season. The Steelers were 8-3 in 2012 when holding teams to 20 points or fewer. Pittsburgh allowed the sixth-fewest points per game last season (19.6) in the NFL and the second fewest in the AFC.

Pittsburgh has allowed the fewest points in the NFL since the beginning of the 2007 season, allowing just 1,589 points during that span.

The following is a list of the top four teams in the NFL who have allowed the fewest points since the start of the 2007 campaign:

<u>Team</u>	<b>Points Allowed</b>
Pittsburgh	1,589
Baltimore	1,769
New England	1,854
San Francisco	1,874

Controlling The NFC: The Steelers have won 29 of their past 36 regular-season games versus teams in the NFC, dating back to 2003, including a 3-1 record in 2012. Including the postseason, Pittsburgh has recorded at least three wins against NFC teams each season since 2004.

The Steelers are 102-61-1 all-time against the NFC, including 59-19-1 at home. Pittsburgh has won 11 of its last 14 games against NFC opponents.

The Steelers have nine consecutive home victories versus NFC teams. Pittsburgh last lost to an NFC team at Heinz Field in 2008 (21-14, vs. New York Giants). Prior to losing to the Giants, Pittsburgh had won eight straight games versus NFC teams at home. The Steelers are 6-2 versus the NFC in the Super Bowl.

**Defense Feels At Home**: The Steelers yielded only 119 points at home during the 2012 season. Pittsburgh's 14.9 points per game allowed at home were the third-fewest in the NFL and first in the AFC in 2012.

<u>Team</u>	Home GP	Points Per Game Allowed at Home
Seattle	8	11.9
San Francisc	o 8	13.9
Pittsburgh	8	14.9
Chicago	8	15.4

Since **Dick LeBeau** has been defensive coordinator (2004-present), the Steelers have allowed an average of 15.4 points per game at Heinz Field, which is the lowest in the NFL over that time span for points given up at home during the regular season.

Coach LeBeau's defenses have been consistently stingy at home over the last three seasons. In 2010 the Steelers allowed only 13.8 points per game, followed by 10.0 in 2011 and 14.9 in 2012. Holding away teams to under 15.0 points per game in each of the last three seasons ties 1992-94 (11.4, 12.1 and 13.0) for the second-longest streak of only giving up an average of less than 15.0 points per home game. The longest such streak in team history was eight years, 1972-79 (10.3, 13.8, 9.4, 13.3, 9.9, 14.9, 13.4 and 10.5).

Part Of The Challenge: From the minute training camp opened in Latrobe, Pittsburgh dealt with a serious number of injuries in 2012. LB James Harrison and LB Jason Worllds missed most, if not all, of training camp due to injuries.

Harrison missed three games during the regular season and fellow former Defensive MVP, **S Troy Polamalu**, missed nine. Steelers' 2012 first-round pick, **G David DeCastro**, who go hurt in the preseason, spent the first 11 games of the season on the Reserve/Injured; Designated to Return List before being reactivated. The Steelers third-round pick in the 2012 NFL Draft, **LB Sean Spence**, and **TE/FB David Johnson**, who started all 16 games for the Steelers in 2011, also suffered injuries during the preseason and were sidelined all year. As the 2012 season progressed, starting **T Marcus Gilbert**, **G Willie Colon**, **T Mike Adams** and reserve **LB Chris Carter** were placed on injured reserve.

The injuries forced Pittsburgh to count on backups at quarterback, running back, wide receiver, tight end, tackle, guard, center, outside linebacker, cornerback and both safety positions during the 2012 season.

As the Steelers got players back from injury others were lost. Just as Pittsburgh saw the return of Polamalu for the win over the Ravens (Week 13), they lost **CB lke Taylor**, who missed most of the final five games of the season.

Over the final three weeks of the season, the Steelers started two rookies on the right side of the offensive line, **OT Kelvin Beachum** and DeCastro, who had only played in four games since coming back from a knee injury. Pittsburgh was without its number one and three cornerbacks (Taylor and **Cortez Allen**) at Dallas, which created a starting opportunity for first-year **CB Josh Victorian** who was playing in his second career game after being promoted from the practice squad.

The Steelers even moved guys to different positions to cover for injured players. **Maurkice Pouncey** had started his entire career at center until Week 13 at Baltimore, when he moved to guard due to Colon's injury.

Below is a list of Steelers' players and how many games they missed during the 2012 season:

<u>Player</u>	Games Missed Due To Injury
Sean Spence	16 (IR)
David Johnson	16 (IR)
David DeCastro	11
Marcus Gilbert	11 (IR)
Troy Polamalu	9
Rashard Mendenhall	7
Stevenson Sylvester	6
Chris Carter	8 (IR)
Mike Adams	6 (IR)
LaMarr Woodley	4
Antonio Brown	3
James Harrison	3
Ben Roethlisberger	3
Byron Leftwich	3
lke Taylor	4
Willie Colon	3 (IR)
Isaac Redman	2
Jerricho Cotchery	2
Ryan Clark	1
Maurkice Pouncey	1
Cortez Allen	1
Jonathan Dwyer	1
Brandon Johnson	1
Heath Miller	1 (IR)
Regular Starters in bold	

Heinz Field Advantage: The Steelers own the best home record in the NFL with a 239-92-1 record (.721) since 1970. Pittsburgh started 4-0 at Heinz Field this season for the fourth time under Head Coach Mike Tomlin (2007, '09, '11). Since the start of the 2011 regular season the Steelers are 12-4 at home during the regular season, including a 5-3 record in 2012. Pittsburgh is 70-25-1 (.734) at home since Heinz Field opened in 2001.

The Steelers' .734 winning percentage in regular-season games at Heinz Field is the third-highest winning percentage of any team at a stadium since 1970 (min. 25 games).

<u>Team</u>	<u>Stadium</u>	Record	Win Pct.
New England Patriots	Gillete Stadium*	73-15-0	.830
Miami Dolphins	Orange Bowl	101-22-1	.819
Pittsburgh Steelers	Heinz Field*	70-25-1	.734
Minnesota Vikings	Metropolitan Stadium	64-23-1	.733
L.A. Rams	LA Memorial Coliseum	53-20-2	.726
*current NFL stadium			

Note: Ties prior to 1972 do not count in winning percentage

In the first six seasons under Tomlin, the Steelers won at least five games at home each season. The last time Pittsburgh did not win at least five home games in a season was 2003. Since 2004, Pittsburgh and New England are the only teams in the league to register at least five wins at home during each regular season.

Pittsburgh finished the 2004 regular season with an undefeated (8-0) home record for only the third time in team history and for the first time in 25 years.

The Steelers finished the 1979 regular season with an undefeated home record (8-0) and eventually won Super Bowl XIV. The Steelers were also undefeated at home (7-0) in 1972.

The following is a look at the list of the Steelers' records at home since 2004:

<u>Year</u>	Record
2004	8-0
2005	5-3
2006	5-3
2007	7-1
2008	6-2
2009	6-2
2010	5-3
2011	7-1
2012	5-3

If You Build It, They Will Come: The Steelers averaged 61,141 fans in eight home games during the 2012 season. It was the 11th time in 12 seasons at Heinz Field that Pittsburgh averaged over 61,000 fans per game.

In the 2010 AFC Championship victory over the N.Y. Jets, the Steelers broke the single-game record. The attendance of 66,662 surpassed the old mark of 65,597 set October 25, 2009, during a game versus the Minnnesota Vikings.

The previous regular-season record was 65,392, which was set on November 16, 2009 versus Cincinnati.

Pittsburgh set the team home attendance record in 2009 by averaging 63,458 (507,882 total). Pittsburgh has sold out 309 straight games at home, dating back to Nov. 5, 1972 versus Cincinnati.

Following is a look at the team's average attendance in its 10-plus years at Heinz Field:

<u>Year</u>	Total Attendance	<u>Avg.</u>
2001	499,191	62,399
2002	490,274	61,284
2003	477,584	59,698
2004	507,385	63,423
2005	507,434	63,429
2006	499,461	62,433
2007	496,675	62,084
2008	503,125	62,890
2009	507,882 •	63,458 •
2010	504,669	63,084
2011	504,279	63,035
2012	489,135	61,141
_		

Team record

**Continued Success:** With a victory over the Washington Redskins in Week 8, the Steelers became the first team to reach 400 wins since the 1970 merger of the National and American Football Leagues.

The following is a look at the top-three regular-season records since the merger in 1970:

<u>Team</u>	<u>W</u>	L	I	Pct.
1. Pittsburgh Steelers	404	258	2	.610
Miami Dolphins	392	270	2	.592
<ol><li>Dallas Cowbovs</li></ol>	389	275	0	.586

**Regular-Season Success:** Pittsburgh owns the second-best regular-season record in the NFL since 2000. The Steelers have earned eight playoff berths, six division titles and two Super Bowl victories in that time period.

The following are the top-five teams in regular-season winning percentage from 2000-Present:

#### LOOKING AHEAD...

The Steelers 2013 regular-season opponents:

Home: Buffalo, Miami, Tennessee, Chicago, Detroit,

Baltimore, Cincinnati and Cleveland

Away: New England, N.Y. Jets, Oakland, Green Bay, Minnesota (in London), Baltimore, Cincinnati and Cleveland

<u>Team</u>	<u>w</u>	<u>L</u>	I	Pct.	Playoff Berths
New England	151	57	0	.726	10*
Indianapolis	138	70	0	.663	10*
Pittsburgh	135	72	1	.651	8
Green Bay	131	77	0	.630	9*
*Made the 2013	2 Playoffs				

In the Red Zone: The Steelers converted 45-of-49 red zone opportunities into points during the 2012 regular season. Pittsburgh's scoring percentage of 91.8 was the fourth highest in the NFL. The only four times they did not score points in the red zone was when they ended the game by taking a knee, had a 15-point lead with 29 seconds left in the game and decided to run the ball on 4th-and-8, when the they failed to convert a fake field goal and they had a field goal deflected.

Following is a look at how the Steelers offense performed in the red zone during the 2012 season:

<u>Opponent</u>	Att./Scores	<u>TDs</u>	<u>FGs</u>	<u>Pts</u>
@ Denver	4/4	2	2	19
New York Jets	3/3	2	1	17
@ Oakland	4/4	3	1	24
Philadelphia	4/4	1	3	16
@ Tennessee	3/3	1	2	13
@ Cincinnati	3/2	2	0	14
Washington	5/4	3	1	24
@ New York Giants				
Kansas City	4/4	1	3	16
Baltimore	1/1	0	1	3
@ Cleveland	1/1	1	0	7
@ Baltimore	3/3	2	1	17
San Diego	2/2	2	0	14
@ Dallas	3/3	2	1	17
Cincinnati	2/1	0	1	3
Cleveland	3/3	3	0	21
Total	49/45	27	18	242

Red Zone Defense: The Steelers only allowed 22 touchdowns inside the 20-yard line this season, the third fewest in the AFC. Over the last 11 games of the 2012 season the Steelers defense only allowed opponents to enter the red zone 25 times and yielded only 12 touchdowns. In Week 13 and 17 victories over Baltimore and Cleveland, as well as a Week 16 loss to Cincinnati, Pittsburgh's defense limited the Ravens, Browns and Bengals to one trip inside the 20-yard line each and only allowed one field goal and a touchdown. In Week 14 the Steelers only allowed San Diego into the red zone twice.

Following is a look at how the Steelers' defense performed in the red zone during the 2012 season:

Opponent	Att./Scores	<u>TDs</u>	FGs	Pts
@ Denver				
New York Jets				
@ Oakland	4/4	3	1	24
Philadelphia	3/2	2	0	14
@ Tennessee	4/4	2	2	20
@ Cincinnati	2/2	2	0	14
Washington				
@ New York Giants				
Kansas City	3/2	1	1	10
Baltimore				
@ Cleveland	4/4	2	2	20
@ Baltimore	1/1	0	1	3
San Diego	2/2	2	0	14
@ Dallas	4/3	2	1	17
Cincinnati				
Cleveland	1/1	1	0	7
Total	42/35	22	13	192

**Five & 10:** The Steelers ranked in the top five in the AFC and/or the top 10 in the NFL in several team and individual categories in 2012. Following is a list of those rankings:

#### Pittsburgh Steelers - 2012 AFC/NFL Final Rankings

Dank (AEC/NEL)

		Rank (AFC/NFL)
Third-Down Efficiency	42.0	4th/10th
Average Time of Possession		
Completions		
Passing Yards Per Attempt		
Passing Touchdowns		
Passer Rating		
Scoring % Inside the 20-yard line	91.8	3rd/4th
Team Defense	Statistic	Rank (AFC/NFL)
Points Per Game	19.6	2nd/6th
Yards Per Game		
Passing Yards Per Game		
Rushing Yards Per Game		
Fewest TDs Inside the 20-Yard Line		
First Downs	273	1st/1st
Individual Offense	<u>Statistic</u>	Rank (AFC/NFL)
Individual Offense Roethlisberger (Passing Avg.)	<u>Statistic</u> 7.27	Rank (AFC/NFL) 4th/13th
Individual Offense Roethlisberger (Passing Avg.)Roethlisberger (INT Thrown, min. 182	<u>Statistic</u> 7.27 att.) 8	Rank (AFC/NFL) 4th/13th T-2nd/T-4th
Individual Offense Roethlisberger (Passing Avg.) Roethlisberger (INT Thrown, min. 182 Roethlisberger (Passer Rating)	<u>Statistic</u> 7.27 att.) 8 97.0	Rank (AFC/NFL)4th/13th
Individual Offense Roethlisberger (Passing Avg.) Roethlisberger (INT Thrown, min. 182 Roethlisberger (Passer Rating) Roethlisberger (Interception Percentage	<u>Statistic</u> 7.27 att.) 8 97.0 ge) 1.8	Rank (AFC/NFL) 4th/13th T-2nd/T-4th 3rd/7th 2nd/4th
Individual Offense Roethlisberger (Passing Avg.) Roethlisberger (INT Thrown, min. 182 Roethlisberger (Passer Rating) Roethlisberger (Interception Percentage Roethlisberger (Completion Percentage	Statistic 7.27 97.0 97.0 1.8 63.3	Rank (AFC/NFL)
Individual Offense Roethlisberger (Passing Avg.) Roethlisberger (INT Thrown, min. 182 Roethlisberger (Passer Rating) Roethlisberger (Interception Percentage	Statistic 7.27 att.) 8	Rank (AFC/NFL)
Individual Offense Roethlisberger (Passing Avg.)	Statistic 7.27	Rank (AFC/NFL) 4th/13th T-2nd/T-4th 3rd/7th 2nd/4th 4th/9th 2nd/5th 5th/13th
Individual Offense Roethlisberger (Passing Avg.)	Statistic 7.27 att.) 8	Rank (AFC/NFL) 4th/13th T-2nd/T-4th 3rd/7th 2nd/4th 4th/9th 2nd/5th 5th/13th 2nd/3rd
Individual Offense Roethlisberger (Passing Avg.)	Statistic 7.27 att.) . 8	Rank (AFC/NFL)
Individual Offense Roethlisberger (Passing Avg.)	Statistic 7.27 att.) . 8	Rank (AFC/NFL)
Individual Offense Roethlisberger (Passing Avg.)	Statistic 7.27	Rank (AFC/NFL)



#### STEELERS TRAVEL TO LONDON IN 2013

The Pittsburgh Steelers will travel to London to take on the Minnesota Vikings at historic Wembley Stadium on Sunday, September 29, 2013. Kickoff is set for 1 p.m. ET. It will be the first of two regular-season games played at Wembley Stadium next season with the Jacksonville Jaguars hosting the San Francisco 49ers on October 27, 2013.

"We are thrilled that our players and Steelers fans around the world will be able to enjoy the atmosphere at historic Wembley Stadium," said Steelers President Art Rooney II.

The game will mark the first time the Steelers have played in London, as well as the first time they have played a regular season game outside of the United States. The international series of regular-season games to date has contributed to increased NFL fan interest in the UK, with a current fan base of 11 million, including more than two million avid fans, a 32 percent increase in the past two years.

The following is a list of the previous games the Steelers have played internationally since 1965, all taking place during the preseason:

<u>Date</u>	<u>Location</u>	<u>Opponent</u>	<u>Result</u>
August 14, 2008	Toronto	Buffalo	L, 24-21
August 19, 2000	Mexico City	Indianapolis	L, 24-23
July 27, 1997	Dublin	Chicago	W, 30-17
July 27, 1996	Tokyo	San Diego	L, 20-10
August 1, 1993	Barcelona	San Francisco	L, 21-14
August 9, 1990	Montreal	New England	W, 30-14
September 11, 1969	Montreal	N.Y. Giants	W, 17-13

#### **COACHING NOTES**

Good First Six: Head Coach Mike Tomlin has accomplished a lot in his first six seasons as head coach of the Steelers. Tomlin's 63 wins, four playoff appearances and three division titles are the second most in franchise history. His two Super Bowl appearances also are a franchise best for a coach in his first six seasons.

Below is how Tomlin ranks among Steelers' coaches after their first six seasons:

Head Coach	Record
Bill Cowher (1992-2006)	64-32 (.667) (1992-1997)
Mike Tomlin (2007-present)	63-33 (.656) (2007-2012)
Buddy Parker (1957-1964)	39-34 (.534) (1957-1962)
Chuck Knoll (1969-1991)	43-40 (.518) (1969-1974)

Head Coach Mike Tomlin Chuck Knoll Bill Cowher	<u>Super Bowl App.</u> <b>2 (2008</b> , ' <b>10)</b> 1 (1974) 1 (1995)	<u>Super Bowl Wins</u> 1 (2008) 1 (1974) 0
Head Coach Bill Cowher Mike Tomlin Chuck Knoll Buddy Parker	Playoff Appearance 6 (1992-97) 4 (2007, '08, '10, '11) 3 (1972, '73, '74) 1 (1962)	<u>es</u>
Head Coach	<b>Division Titles</b>	

 Bill Cowher
 5 (1992, '94-'97) (AFC Central)

 Mike Tomlin
 3 (2007, '08, '10) (AFC North)

 Chuck Knoll
 2 (1972, '74) (AFC Central)

In The Division: Head Coach Mike Tomlin owns an 25-11 all-time mark against teams in the AFC North. Tomlin's 25 regular-season wins against division opponents are tied for the third most in the NFL and the most of any AFC North team since 2007 (Baltimore: 22-14 / Cincinnati: 17-19 / Cleveland: 8-28).

Tomlin has won at least four games against division opponents in four of his first six seasons. Tomlin owns an impressive 13-5 record against divisional foes at Heinz Field.

Tomlin Versus the NFC: During his career, Head Coach Mike Tomlin's regular-season record against the NFC is 17-7, including 11-1 at home. The Steelers finished 3-1 against the NFC in 2012. Over the past three regular seasons, the Steelers are 12-4 against the NFC.

The Steelers .708 regular-season winning percentage against the NFC since 2007 is tied for the second-best among AFC teams.

<u>Team</u>	<u>w</u>	L	Pct.
New England	19	5	.792
Pittsburgh	17	7	.708
Tennessee	17	7	.708
Baltimore	16	8	.667

Among The Best: Since Mike Tomlin was named head coach of the Steelers in 2007, Pittsburgh has compiled the third-most wins in the NFL during that time span (63). The following is the top three regular-season records in the NFL since 2007:

<u>Team</u>	Record	Playoff App.	Super Bowl App.
NE	76-20	5*	2
GB	66-30	5*	1
PIT	63-33	4	2
*Made the	playoffs in 2012		

Tomlin also has the fourth-highest regular-season winning percentage (.656) amongst active NFL head coaches who have coached a minimum of 40 regular-season games:

<u>Name</u>	W	L	I	Win Pct.
Mike Smith (ATL 2008-12)	56	24	0	.700
John Harbaugh (Bal 2008-12)	54	26	0	.675
Mike McCarthy (GB 2006-12)	74	38	0	.661
Mike Tomlin (Pit 2007-12)	63	33	0	.656
Bill Belichick (Cle 1991-95, NE 2000-12)	187	101	0	.649
Andy Reid (Phi 1999-12, KC 2013)	130	93	1	.583

Tomlin reached 60 regular-season wins in 88 games, tying Chuck Knox (88) for the fourth-fewest games to reach 60 career victories among coaches who began their career since 1970. The coaches who began their career since 1970 to win 60 games in the fewest games:

COACH	TEAM(S)^	NO. OF GAMES
George Seifert	San Francisco	75
Joe Gibbs	Washington	84
Mike Ditka	Chicago	85
Mike Tomlin	Pittsburgh	88
Chuck Knox	LA Rams, Buffalo	88
Bill Cowher	Pittsburgh	90
Andy Reid	Philadelphia	90
^ Through first 60 wins		

**Our House:** Head Coach **Mike Tomlin** owns a 36-12 regularseason record at Heinz Field in his six seasons in Pittsburgh. In 2012, Tomlin won his first four home games for the fourth time in his career (2007, '09 and '11). Tomlin has led Pittsburgh to at least five home wins in each of his first six seasons as head coach.

Tomlin's 36 home wins during the regular season are tied for the fourth-most in the NFL since 2007. Below is a look at the best home records during the regular season since 2007:

w	L	Pct.
42	6	.875
39	9	.813
37	11	.771
36	12	.750
36	12	.750
	42 39 37 <b>36</b>	42 6 39 9 37 11 36 12

With a win in Week 2 over the New York Jets, Tomlin became the first coach in team history to win his first six home openers.

For the second time in the Tomlin era, the Steelers finished 7-1 at home in 2011 (2007).

**Primetime Specialist:** For the second consecutive season, the Steelers played five regular-season games in primetime. Head Coach **Mike Tomlin** is 20-10 overall in primetime games, including a 10-6 record on the road. He is 7-1 on Monday Night Football, 8-7 on Sunday Night Football and 5-2 on Thursday Night Football.

Tomlin joined only Bill Cowher (Steelers), Tom Flores (Raiders), Steve Mariucci (49ers), George Siefert (49ers) and Don Shula (Colts, Dolphins) as coaches to win their first six Monday Night Football games.

Strong Out Of The Gate: Head Coach Mike Tomlin is the only Steelers head coach to win his first six home openers. In each of his six seasons as head coach Tomlin has led the Steelers to at least six wins in their first nine games of the season.

In 2012, for only the second time as head coach, Tomlin lost the season opener. In 2011, after the Steelers lost in Week 1 at Baltimore, Pittsburgh responded with a 24-0 win over Seattle at home. Duriong the 2012 season they beat the New York Jets at home in Week 2.

Tomlin led Pittsburgh to a 12-4 record three times in his first five years as head coach of the Steelers (2008, 10). The 2011 season also marked the second time in team history that the Steelers recorded back-to-back regular seasons with at least 12 wins (1978, 14-2 and 1979, 12-4).

www.steelers.com

Under Tomlin, Pittsburgh has recorded a 9-3 record in the first 12 games four times. Tomlin is the only head coach in Steelers' history to lead his team to at least nine wins through the first 12 games in four of his first five seasons.

**High Honor Roll**: Defensive coordinator **Dick LeBeau** was inducted into the Pro Football Hall of Fame in August of 2010. LeBeau had an outstanding NFL career, finishing with 62 career interceptions (seventh all-time) and 171 consecutive starts (then-NFL record for a cornerback) with the Detroit Lions.

LeBeau was also inducted into the Ohio State University Hall of Fame in 2009. He played at Ohio State as a cornerback and halfback and was a member of the 1957 national championship team.

**Defensive Mastermind:** The Steelers defense has been led by defensive coordinator **Dick LeBeau** since 2004. During that time span it has been regarded as one of the top defenses in the NFL, helping to lead the Steelers to three Super Bowls. Below is how the LeBeau's defenses rank since the start of the 2004 season:

<b>Defensive Category</b>	<b>Statistic</b>	Rank (NFL)
Sacks	381	1st
Passing Touchdowns	155	1st
Points Allowed Per Game	16.8	1st
First Downs	2,364	1st
Yards From Scrimmage	291.5	1st
Scrimmage Yards/Game	291.9	1st
Scrimmage Yards/Touch	6.8	1st
Net Passing Yards/Game	189.7	1st
Passing Yards/Attempt	6.16	1st
Rushing Yards	12,298	1st
Rushing Yards/Game	85.4	1st
Rushes of 10+ Yards	283	1st
Rushing Touchdowns	68	1st
25+ Yard Passes	172	1st
Touchdowns/Game	1.78	T-1st
Rushing Average	3.6	2nd
QB Rating	74.2	2nd

#### INDIVIDUAL OFFENSIVE NOTES

Making The Most Of His Time: Despite missing three games due to injury, QB Ben Roethlisberger performed at a high level during the 2012 season:

- Averaged 251.2 passing yards per game, the fourth highest per game average of his career.
- Threw for 3,265 yards, marking the fifth consecutive season he recorded at least 3,200 passing yards.
- Tied for the third most passing touchdowns in franchise history (26) and the second most of his career.
- Finished the season with the second-fewest interceptions in his career. Marked the third time in his career that Roethlisberger has thrown for less than 10 interceptions in a season.

<u>Season</u>	<u>GP</u>	<u>Interceptions</u>	Passing Attempts
2010	12	5	389
2012	13	8	449
2005	12	9	268

• Completed the fourth most passes in franchise history (284):

<u>Rk.</u>	<u>Player</u>	<u>Season</u>	<u>GP</u>	<u>Completions</u>
1.	Ben Roethlisberger	2009	15	337
2.	Ben Roethlisberger	2011	15	324
3.	Tommy Maddox	2003	16	298
4.	Ben Roethlisberger	2012	13	284
5.	Ben Roethlisberger	2008	16	281

• Registered a passer rating of at least 120.0 four times, one shy of his career high (five in 2009).

• He was only sacked 30 times, tying 2004 for the second fewest times he was sacked in his career (23 in 12 games in 2005).

Finding The End Zone: QB Ben Roethlistberger recorded at least one touchdown pass in each of the 13 games he played in during the 2012 season. It was the first time in his career that he recorded at least one passing touchdown in each game he played during the regular season. Roethlisberger totaled at least three touchdown passes in 24 games during his career, including four times in 2012 (4 at Oak / 3 vs. Was / 3 vs. SD / 3 vs. Cle), marking the second most times he has thrown for at least three touchdowns in a game in one season (5 in 2007 and 2009).

In 2012, Roethlisberger threw 26 touchdowns, tying for the second most touchdowns he has thrown in his career and the third most in franchise history.

Rk.	Player	Season	GP	Passing TDs
1.	Ben Roethlisberger	2007	15	32
2.	Terry Bradshaw	1978	16	28
3.	Ben Roethlisberger	2012	13	26
	Ben Roethlisberger	2009	15	26
	Terry Bradshaw	1979	16	26

It was the fourth time in Roethlisberger's career that he threw for at least 20 touchdowns during the regular season. It was also the first time he threw for at least 20 touchdowns in back-to-back seasons. Roethlisberger tied Terry Bradshaw (4: 1978-81) for the franchise record of the most seasons with at least 20 touchdown passes.

<u>Year</u>	Passing Touchdowns	<u>GP</u>
2007	32	15
2009	26	15
2012	26	13
2011	21	15

Roethlisberger has thrown four touchdown passes four times in his career, including in Week 3 at Oakland during the 2012 season. Roethlisberger is the only Steelers quarterback to throw for a franchise-best five touchdowns in a single game twice during the regular season:

<u>Player</u>	<u>Орр</u>	<u>Passing TDs</u>
Ben Roethlisberger	Ten (10/9/11)	5
Ben Roethlisberger	Bal (11/5/07)	5
Mark Malone	Ind (9/8/85)	5
Terry Bradshaw	Atl (11/15/81)	5

Since the start of the 2007 season, Roethlisberger has the fourth-most games (tied) with at least five touchdown passes in the NFL.

<u>Player</u>	Game of 5+ Passing TDs
Drew Brees	5
Tom Brady	4
Matthew Stafford	3
Ben Roethlisberger	2
Aaron Rodgers	2
Carson Palmer	2

Third-Down Success: In the 13 games QB Ben Roethlisberger played in 2012, he was 75-of-124 (60.5 pct.) for 918 yards, 10 touchdowns, one interception and a passer rating of 106.9 on third downs. Roethlisberger's passer rating of 106.9 on third downs was the third highest of his career (114.2 in 2010 and 107.8 in 2007). His 10 touchdown passes on third down were the second most he has thrown for on third down in a single season (13 in 2007). In 2012 Roethlisberger's one interception thrown on third down tied for the fewest of his career (one in 2010).

Roethlisberger ranked third in the league in passer rating on third down. He was one of four quarterbacks in 2012 to record a passer rating above 97.0 on third down. Below is a list of the leading passer ratings on third down for the 2012 season (min. 50 att.):

<u>Player</u>	<u>Team</u>	Third-Down QB Rating
Tom Brady	New England	110.8
Aaron Rodgers	Green Bay	110.8
Ben Roethlisberger	Pittsburgh	106.9
Pevton Manning	Denver	101.6

For his career, Roethlisberger has a passer rating of 92.4 on third down, ranking fourth among active quarterbacks (min. 335 attempts). He also ranks fifth among active quarterbacks with a 61.3 career completion percentage on third down (min. 335 attempts).

Controlling The North: QB Ben Roethlisberger is 35-10 (.778) as a starter against AFC North opponents during his career. He is 11-3 since 2010 against divisional foes during the regular season, including 2-1 in 2012. Roethlisberger has finished with an above .500 record against division opponents during the regular season in seven of his nine years, including winning at least five games four times.

Regular Season	Record vs. AFC North as a starter
2008	6-0
2004	5-0
2010	5-0
2007	5-0
2011	4-2
2006	3-3
2005	3-1
2012	2-1
2009	2-3

Roethlisberger had won 12 straight games against divisional foes as the starter prior to a Week 3 setback at Cincinnati in 2009, which was the longest streak in the NFL since Peyton Manning won 12 straight from 2004-06.

In his 45 career games versus division opponents, Roethlisberger has posted a perfect passer rating once (11/5/07 vs. Baltimore) and has recorded a passer rating of over 100.0 a total of 17 times, including a rating of 120.3 in the 2012 regular season finale against the Browns. It marked the sixth time in Roethlisberger's career that he registered a passer rating of at least 120.0 against a division opponent (four vs. Cle and two vs. Ral)

The following is a look at his statistics against the AFC North in his 45 games as a starter:

	45 games vs.
<u>Statistic</u>	AFC North (as a starter)
Record	35-10
Completion Pct. (CompAtt.)	61.3 (792-1,291)
Passing Yards	10,040
Passing Touchdowns	63
Interceptions	41
Passer Rating	

Also, the following is a look at Roethlisberger's career statistics against AFC North opponents as a starter at home compared to the road:

<u>Statistic</u>	Home vs. AFC North	Away vs. AFC North
Record	18-6 .	17-4
Completion Pct. (CompAtt.)	61.0 (412-677) .	61.4 (382-622)
Passing Yards	5,498.	4,566
Passing Touchdowns	37 .	
Interceptions		
Passer Rating		

Home Cooking: QB Ben Roethlisberger owns a 49-15 (.766) mark in the regular season in his career at Heinz Field, including winning his first eight starts as a rookie in 2004. Roethlisberger was 5-2 at home in 2012 and 6-1 in 2011. In seven home games this season, Roethlisberger recorded 1,440 passing yards, 14 touchdown passes, three interceptions and a passer rating of 97.2.

At Heinz Field, Roethlisberger has completed 63.0 percent of his passes for 15,135 yards with 100 touchdowns and 49 interceptions for a passer rating of 95.2. He has thrown for more than 300 yards 11 times and has 30 multi-touchdown games at home (24-6 record in such games), including a franchise and career-high (tied) five touchdowns versus the Titans in Week 5 (2011).

Roethlisberger has twice posted a perfect passer rating at home, including most recently in Week 9 of 2007 against Baltimore. He also had a perfect passer rating (158.3) against Tennessee in the 2005 season opener and has posted at least a 125.0 passer rating eight times.

The Steelers have scored at least 20 points in 50 of the 64 games at home with Roethlisberger as the starter.

**300-Yard Plateau**: **QB Ben Roethlisberger** has registered 23 300+ yard passing games in his career during the regular season, including throwing for 384 yards at Oakland in Week 3, 363 yards at Tennessee in Week 6 and 339 yards at Dallas in Week 15 this year.

In 2011 Roethlisberger recorded five 300+ yard passing performances, which tied his career high for a single season.

In Weeks 7 and 8 last season, Roethlisberger became the first Steelers' quarterback to register at least 360 passing yards in back-to-back games (361, 365). For his career, Roethlisberger has thrown for at least 360 yards 12 times, a franchise best.

Good Way To Start: QB Ben Roethlisberger performed well in the first half of games during the 2012 season. In 13 games played, Roethlisberger recorded first-half passer ratings over 100.0 five times: 126.0 (Week 2 vs. NYJ), 120.4 (Week 8 vs. Was), 110.6 (Week 3 at Oak), 104.9 (Week 17 vs. Cle) and 101.0 (Week 1 at Den). Roethlisberger's 126.0 passer rating in Week 2 marked the 22nd regular-season game where he registered a passer rating of at least 125.0 in the first half.

Roethlisberger has totaled 1,774 passing yards while completing 159-of-256 passes with 14 touchdowns, three interceptions and a passer rating of 96.1 in 13 first halves this season

Roethlisberger has a career passer rating of 95.6 in the first half of games, ranking fifth in the NFL among active quarterbacks (min. 670 attempts):

<u>Player</u>	<u>Team</u>	QB Rating
Aaron Rodgers	Green Bay	106.3
Tom Brady	New England	97.9
Peyton Manning	Denver/Indianapolis	97.7
Drew Brees	New Orleans	96.2
Ben Roethlisberger	Pittsburgh	95.6

Roethlisberger led the Steelers offense to points on 54-of-124 first-half possesions (30 TDs, 24 FGs) over the last 21 games he has played in, including the 2011 and 2012 regular seasons. In Week 8 of the 2012 season vs. Washington Roethlisberger guided the Steelers offense to scores on their first four possessions (two touchdown passes, two field goals). The Steelers offense scored in the final two minutes of the first half in 11 games in 2012.

Roethlisberger threw for at least one touchdown in 12 of 13 first halves he played in during the 2012 season. Four times in his career Roethlisberger has recorded at least three touchdown passes in the first half.

<u>Player</u>	<u>Орр.</u>	Passing TDs/First Half
Ben Roethlisberger	Bal (11/5/07)	5
Ben Roethlisberger	Ten (10/9/11)	3
Ben Roethlisberger	StL (12/20/07)	3
Ben Roethlisberger	Atl (10/22/06)	3
Charlie Batch	TB (9/26/10)	3
Kordell Stewart	Den (12/7/97)	3

Starting In Style: In his career, QB Ben Roethlisberger owns an 87-39 (.690) record as a starting quarterback in the regular season. That mark is the third-best record in the NFL among all active quarterbacks (min. 50 starts).

Roethlisberger registered his 80<sup>th</sup> career win in his 113<sup>th</sup> career start, becoming the fourth quarterback who began their career in the Super Bowl era to reach 80 wins in 113 or fewer starts: Tom Brady (104), Roger Staubach (105) and Ken Stabler (112).

His 63-27 record after his first 90 starts in the NFL ranks third (tied) in league history for the best record in such starts. Only Brady (67-23) and Stabler (66-23-1) had better records in their first 90 starts in the NFL. Roethlisberger's record is tied with Jim McMahon.

The following is a look at the top five starting records among active quarterbacks in the NFL (min. 50 starts):

<u>Name</u>	W	L	I	Pct.
<ol> <li>Tom Brady, Patriots</li> </ol>	136	41	0	.768
<ol><li>Matt Ryan, Falcons</li></ol>	56	22	0	.718
3. Ben Roethlisberger, Steelers	87	39	0	.690
4. Peyton Manning, Colts/Broncos	154	70	0	.688
5. Joe Flacco, Ravens	54	26	0	.675

**Facing The NFC:** With a career record of 86-38 as a starter, **QB Ben Roethlisberger** has posted gaudy numbers no matter the opposition.

Throughout his career, Roethlisberger has feasted on competition from the NFC. In 32 career regular-season games against NFC opponents, Roethlisberger has posted a 24-8 record while completing 548-of-883 passes (62.1 pct.) for 7,227 yards with 45 touchdowns, 22 interceptions and a passer rating of 94.5.

Roethlisberger's statistics against the NFC are equally impressive in games at Heinz Field. In 16 career games against NFC opponents at home, Roethlisberger has a 15-1 mark while completing 262-of-435 passes (60.2 pct.) for 3,568 yards with 21 touchdowns and eight interceptions for a passer rating of 94.9.

Roethlisberger won his first seven starts against NFC teams.

**Title Man: QB Ben Roethlisberger** led the Steelers to the AFC Championship Game four times in his first nine seasons. He is one of only three active NFL quarterbacks to win multiple Super Bowl titles (Tom Brady, Eli Manning).

Roethlisberger joined Roger Staubach, Bernie Kosar, Tom Brady and Donovan McNabb as the only quarterbacks to lead their teams to the conference title game at least three times in their first five seasons as the starting quarterback.

Movin' On Up: QB Ben Roethlisberger leads the Steelers in nearly 40 different career categories and is tied for first in five other categories. The following is where Roethlisberger ranks in Steelers history in several key passing categories:

Roethlisberger's Career Rankings Among Steelers QBs

Category	<b>Statistic</b>	<u>Rank</u>
Single-Season TD Passes (2007)	32	1st
Single-Season Passing Yards (2009)	4,328	1st
Single-Season Completions (2009)	337	1st
Single-Season Completion Pct. (2004)	66.4	1st
Single-Season Passer Rating (2007)	104.1	1st
3,000-Yard Passing Seasons (2006-12)	7	1 <sup>st</sup>
Consecutive 3,000-Yard Passing Seasons (2006	-12) 7	1st
Single-Game Completion Pct. (11/26/07 vs. Miar	ni) 85.7	1st
Seasons w/ 250+ Completions (2006-09, '11, '12)	)6	1 <sup>st</sup>
Seasons w/ Completion Pct. of 60.0+ (2004, '05, '07, '0	9-'12) 7	1st

Seasons w/ Passer Rating of 90.0+ (2004, '05, '07, '09-'12) 6
Completions in Single Game (11/5/06 vs. Denver) 38
Passing Yards in Single Game (12/20/09 vs. G.B.) 503 1st
Career Winning Pct
Career Completions
Career Passing Yards
Career Completion Pct
Career Passing Yards/Attempts
Career QB Rating92.71st
Career 300-yard Passing Games
Career Games w/ 30+ Completions
Career Games w/ 100.0+ Passer Rating53
Career Perfect Passer Rating Games (158.3) **
Career QB Rating in 4th Qtr. *
Career Touchdown Passes in Final 2 mins./game * 32
Consecutive Games w/ At Least One TD Pass (2006-07) 15 1st
Games Played by Rookie QB (2004)14
Passing Attempts by Rookie QB (2004)
Pass Completions by Rookie QB (2004)
Passing Yards by Rookie QB (2004)2,6211st
Passing TDs by Rookie QB (2004)1 <sup>st</sup>
Rushing Attempts by Rookie QB (2004)56
Rushing Yards by Rookie QB (2004)1st
Completion Pct. by Rookie QB (2004) **
Passer Rating by Rookie QB (2004) **
Comp. %./Single Game by Rookie QB (10/17/04 vs. Dal.) ** 84.0
Consecutive Wins to Start Career (2004) **13
Total Wins by Rookie QB (2004) **
Single-Game TD Passes at Heinz Field (107 vs. Bal., 111 vs. Ten) 5
Total Wins When Throwing for 300-plus Yards 11
Single-Game TD Passes on MNF (11/5/07 vs. Bal.) ** 5 T-1st
Consecutive Passes Completed (11/26/07 vs. Miami) 15 T-1 <sup>st</sup>
Seasons w/ 25+ Passing TDs (2007, '09, '12) 3
Career TD Passes (indoors)
Passing TDs in Single Game ('07 vs. Bal; '11 vs. Ten) 5 T-1st
Career QB Rating in Final 2 mins./game *81.1
Career Yards/Attempt in Final 2 mins./game *7.012 <sup>nd</sup>
Career Attempts
Career Passing TDs
Career TD Passes (on road)91
Career Passing Yards vs. NFC
Career Touchdown Passes in Dec./Jan 56
Career Rushing Yards (by QB)1,036
Attempts in Single Game (11/5/06 vs. Denver)54
+0/ /00/

<sup>\*</sup> Since 1991 \*\* NFL Record

the NFL.

Passing Perfection: QB Ben Roethlisberger has achieved a number of outstanding single-season accomplishments in his career, including achieving a feat three times that is rarely done in

Roethlisberger, who set the team's single-season mark for passer rating (104.1) in 2007, has had a perfect passer rating (158.3) three times in his career, tying him with QB Peyton Manning for the most in NFL history (minimum 10 attempts).

Roethlisberger's 50 career 100-plus passer rating games in the regular season rank first in team history, surpassing Terry Bradshaw, who had 31 such games since the passer rating rule was implemented in 1973. Of his 50 100-plus passer rating performances 18 were higher than 125.0, including registering a rating of 125.1 in a win over the New York Jets in Week 2 this season.

During the 2012 season, Roethlisberger played in 13 games and recorded a passer rating over 120.0 four times, tying for the second-most times he recorded a rating of 120.0+ in the same regular season (four in 2004 / five in 2009). Roethlisberger finished the 2012 season with a passer rating of 97.0, which tied (2010) for the fifth-highest passer rating of his career.

Steelers Highest Single-Season Passer-Ratings Leaders (Among Qualifiers)

	<u>Player</u>	Rating
1.	Ben Roethlisberger (2007)	104.1
2.	Ben Roethlisberger (2009)	100.5
3.	Ben Roethlisberger (2005)	98.6
4.	Ben Roethlisberger (2004)	98.1
5.	Ben Roethlisberger (2012)	97.0
	Ben Roethlisberger (2010)	97.0

Roethlisberger also recorded the fourth highest completion percentage (63.3) of his career in 2012.

Steelers Top Single-Season Completion Percentage Leaders (Minimum 250 Attempts)

	<u>Player</u>	Att.	Comp.	Pct.
1.	Ben Roethlisberger (2009)	506	337	66.6
2.	Ben Roethlisberger (2004)	295	196	66.4
3.	Ben Roethlisberger (2007)	404	264	65.3
4.	Ben Roethlisberger (2012)	449	284	63.3
5.	Ben Roethlisberger (2011)	513	324	63.2

Deadly Combination: QB Ben Roethlisberger and WR Mike Wallace have combined for 14 touchdowns of at least 40 yards since the start of 2009, including three in 2012. The 14 touchdowns rank first in team history.

During the 2012 season the two recorded a 40-yard touchdown in Week 14 vs. San Diego, a 82-yard touchdown in Week 6 at Tennessee, which is the fourth longest pass play of Roethlisberger's career, and a 51-yard touchdown early in the fourth quarter against the Giants in Week 9. The two connected for eight touchdowns in just 12 games that they played together in 2012.

In 2011, Roethlisberger and Wallace recorded three touchdowns of at least 40 yards. In 2011, Roethlisberger and Wallace connected on a 95-yard touchdown at Arizona, the longest pass play and second-longest offensive play from scrimmage in Steelers history. The following is a list of the top QB-WR combos in terms of touchdowns of 40 yards in club history:

	Career IDS of
Quarterback/Wide Receiver	40-plus yds.
Ben Roethlisberger/Mike Wallace	14
Bubby Brister/Louis Lipps	7
Terry Bradshaw/John Stallworth	6
Jim Finks/Ray Mathews	6

Best of the Batch: QB Charlie Batch has a 25-30 record as a starting quarterback, including a 6-3 record in his nine seasons with Pittsburgh. In his nine career starts with the Steelers, Batch is 137-of-221 (62.0 pct.) for 1,652 yards with nine touchdowns and 11 interceptions (75.4 passer rating).

With the Week 13 victory at Baltimore during the 2012 season, Batch is 3-2 as the Steelers starter since 2010. Batch threw for 276 yards against the Ravens, the most passing yards he threw since 11/18/01 at Arizona (436) when he was a member of the Detroit Lions. Batch has thrown for over 200 yards in two of his last three starts (208 vs. StL in 2011).

He started two games in 2010 for the Steelers (Weeks 3-4) and went 1-1 in those two starts. In 2011, Batch filled in for an injured Ben Roethlisberger in Week 15 vs. St. Louis and led the Steelers to a 27-0 win while throwing for 208 yards on 15-of-22 passing (68.1).

Miller Time: TE Heath Miller has been a consistent performer for the Steelers throughout his career and that continued in 2012 when Miller was named Steelers MVP and selected to his second career Pro Bowl. Miller's 71 receptions on the season led the team and ranked second in the AFC among tight ends.

In 2012, Miller set career highs with 816 receiving yards and eight touchdown receptions. Miller's 816 receiving yards led all AFC tight ends and his eight touchdowns were second-most in the AFC amongst tight ends.

• Miller played in 15 games in 2012 and registered at least six receptions five times. From 2010-11, he had only registered six-plus receptions once in 30 games played. The only other time Miller has tallied at least six receptions in five games was in 2009.

- Miller registered at least four receptions in a career-best 12 games during the 2012 season. It was only the second time in his career that he recorded 4+ receptions in at least eight games (11 in 2009).
- Has recorded 5+ receptions in four straight games (Weeks 12-15) for the second time in his career (2009, Weeks 4-7).
- In a Week 13 victory at Baltimore, Miller totaled a gamehigh 97 yards on five receptions with one touchdown. It was the third most receiving yards Miller registered during the regular season in his career (118 vs. GB, 12/20/09 / 101 vs. Mia, 9/7/06). Two weeks later Miller registered 92 yards on seven receptions and one touchdown at Dallas. It was only the second time in his career that Miller registered at 90 receiving yards in two games in the same season (2009).
- Miller recorded six receptions in Week 6 and Week 7, marking the first time in his career that he has totaled at least six receptions in back-to-back games in the same season.
- For the first time in his career, Miller recorded a touchdown in each of the first three games of the season, tying for the second-longest streak of his career in which he recorded at least one receiving touchdown (Games 4-6 in 2009 / Games 4-7 in 2005).
- Both of Miller's touchdowns in Week 3 at Oakland came in the first quarter, making him the first Steelers' player since WR Plaxico Burress (10/31/04) to register two receiving touchdowns in the first quarter.

Miller Climbs The Ranks: TE Heath Miller has 39 career receiving touchdowns, passing Elbie Nickel (37) for the most by a Pittsburgh tight end and tying Louis Lipps for the fifth-most in franchise history. The Steelers are 26-9 when Miller finds the end zone.

Miller (408) passed Nickel (329) for the franchise lead in receptions by a tight end in 2011. He ranks in the top-10 in franchise history in receptions (3rd, 408), receiving yards (7th, 4,680) and receiving touchdowns (T-5th, 39).

Miller has registered at least one reception in 127-of-135 career games played, including the postseason. Miller has recorded at least one reception in every game he has played in, regular and postseason, dating back to 11/3/08 vs. Washington, a streak of 73 games.

Since 2008, Miller has surpassed 40 receptions each season, including a career-best 76-reception performance in 2009. During the first eight years of his career, Miller averaged over 10 yards per catch each season including 11.5 yards per catch in 2012.

Wallace Continues To Thrive: WR Mike Wallace continues to contribute in big way for the Steelers. Despite missing one game during the 2012 season, Wallace tied for first on the team in touchdown receptions (8), third in receptions (64) and first in receiving yards (836). Wallace tied his single-game career high of eight receptions twice in 2012 and five times in his career.

Wallace followed up his breakout 2010 season with a stellar 2011, recording a career-high 72 receptions for 1,193 yards and eight touchdowns. He was named a starter for his first career Pro Bowl, becoming the first Steelers wide receiver to start in the Pro Bowl since 1985 when John Stallworth was named a starter.

In 2011, Wallace joined **WR Antonio Brown** (1,108 yards) as the third Steeler duo since 1960 to each register at least 1,100+receiving yards in the same season (2002: Hines Ward, 1,329 / Plaxico Burress, 1,325 and 2009: Ward, 1,167 / Santonio Holmes, 1,248).

**100 Is the Number: WR Mike Wallace** registered two 100-yard games in 2012 to give him 14 for his career:

- In Week 3 at Oakland, he registered 123 yards on a careerhigh (tied) eight receptions. His 123 receiving yards were the fourth-highest single game total of his career.
- Wallace registered 112 receiving yards on seven receptions with two touchdowns vs. San Diego in Week 14.

Wallace's 14 career 100-yard receiving games during the regular season are two shy of Louis Lipps (16) for the third most in franchise history:

			Career 100-yard
Rk.	<u>Player</u>	<u>Years</u>	<b>Receiving Games</b>
1.	Hines Ward	1998-2011	29
2.	John Stallworth	1974-87	25
3.	Louis Lipps	1984-91	16
4.	Mike Wallace	2009-Present	14

Wallace posted 100 yards receiving in each of the first three games in 2011, setting a franchise-best streak of six consecutive games with at least 100 yards receiving.

Wallace's six consecutive games with 100+ yards receiving tied the second longest streak in NFL history:

			100-yard Receiving Games
<u>Player</u>	<u>Team</u>	<u>Year</u>	In a Row
Charley Hannigan	Hou	1961	7
Michael Irvin	Dal	1995	7
Mike Wallace	Pit	2010-11	6
Raymond Berry	Bal	1960	6
Bill Groman	Hou	1961	6
Pat Studstill	Det	1966	6
Isaac Bruce	StL	1995	6

**Speedy Start: WR Mike Wallace** has been an explosive player since entering the NFL in 2009. He once again got off to a quick start this season, recording a touchdown in each of the first three regular-season games for the first time in his career. It was the second time in his career that he recorded at least one receiving touchdown in three consecutive games (Games 5-7 in 2011).

Wallace registered his fifth multi-touchdown performance versus San Diego in Week 14 (2 touchdowns). His eight touchdowns in 2012 tied for the second most (2011) he has recorded in his career (10 in 2010). Wallace's 32 receiving touchdowns since 2009 are tied for fifth in the NFL over that time period (Calvin Johnson, 38 / Rob Gronkowski, 38 / Roddy White, 36 / Marques Colston 34 / Antonio Gates 32).

In Week 6, Wallace registered the second-longest reception of his career, an 82-yard touchdown at Tennessee. Wallace added another expolsive play in a Week 9 victory over the New York Giants by recording a 51-yard touchdown in the fourth quarter, and he went 40 yards for a touchdown versus San Diego in Week 14. Against Dallas in Week 15, Wallace set up a touchdown with a 60-yard reception to the Cowboys' two-yard line. Wallace has regsitered at least three receptions of 50 yards or more in each of his four seasons.

The fourth-year wide receiver is third in the league with 45 receptions of 25+ yards since the start of the 2009 season, trailing Calvin Johnson (53) and DeSean Jackson (49). Dating back to 1991, his 45 receptions of 25+ yards are second among Steelers (Hines Ward, 81).

In 2011, Wallace registered a reception of at least 40 yards in six consecutive games (Games 2-7), the longest such streak in the NFL since Isaac Bruce in 2000 (Games 2-7).

The following is a list of all of Wallace's receptions (27) of at least 40 yards:

Reception	<u>Opponent</u>	<u>Date</u>
95 yards (TD)	at Arizona	10/23/11
82 yards (TD)	at Tennessee	10/11/12
81 yards (TD)	at Indianapolis	9/25/11
60 yards	at Dallas	12/16/12
60 yards (TD)	vs. Green Bay	12/20/09
56 yards (TD)	at Cleveland	1/2/11
54 yards (TD)	at Miami	1/3/10
53 yards (TD)	at Miami	10/24/10
53 yards	vs. Seattle	9/18/11
52 yards (TD)	vs. Oakland	11/21/10
52 yards	vs. Atlanta	9/12/10
51 yards (TD)	at New York Giants	11/4/12
51 yards	at Cincinnati	9/27/09
50 yards	vs. Cleveland	10/17/10
48 yards	vs. Jacksonville	10/16/11
47 yards (TD)	at Detroit	10/11/09
46 yards	vs. St. Louis	12/24/11
46 yards (TD)	at Tampa Bay	9/26/10
45 yards	vs. Baltimore	12/27/09
43 yards (TD)	vs. Carolina	12/23/10
41 yards	at Cleveland	1/2/11
41 yards (TD)	at Tampa Bay	9/26/10
40 yards (TD)	vs. San Diego	12/9/12
40 yards (TD)	vs. Tennessee	10/9/11
40 yards	at Houston	10/2/11
40 yards (TD)	vs. Minnesota	10/25/09
40 yards	vs. Carolina	12/23/10

**Brown Steps Up: WR Antonio Brown** was a third-year player that continued to get better. His quick progression earned him a five-year contract extension that will keep him with the Steelers through 2017.

Although Brown missed three games this season with an ankle injury, he was second on the Steelers with 66 receptions for 787 yards (11.9 avg.) and a career-high five touchdowns in 2012.

Of Brown's 66 receptions, 43 of them went for first downs. Since the start of the 2011 season, Brown ranks seventh in the league with 74.1% of his receptions resulting in first downs (minimum 90 receptions).

<u>Rk.</u>	<u>Player</u>	1st Down%	Receptions
1.	Malcolm Floyd	88.9	99
2.	Vincent Jackson	87.1	132
3.	Rob Gronkowski	78.6	145
4.	Roddy White	78.1	192
5.	Calvin Johnson	77.5	218
6.	Lance Moore	76.9	117
7.	Antonio Brown	74.1	135

Brown led or tied for the team lead in receptions, receiving yards or both, eight times in 2012, including a season-high eight receptions for 76 yards and one touchdown at Dallas. In Week 16 vs. Cincinnati, Brown led the Steelers with a season-high 97 yards on six receptions.

In games 2-4 during the 2012 season, Brown registered seven receptions in each, marking the first time in his career that he recorded at least seven receptions in three consecutive games.

Center Of Attention: For the third consective season C Maurkice Pouncey was named to the Pro Bowl. It is his second selection as a starter. Pouncey is the first center in NFL history to be selected to a Pro Bowl in each of his first three seasons.

Pouncey is the anchor of the Steelers offensive line. He was also selected, along with **LS Greg Warren**, to the 2012 USA Football All-Fundamentals Team, which honors 26 NFL players who exhibit exemplary football techniques for youth players to emulate (11 offense, 11 defense and four special teams).

In 2010, he was the first Steelers rookie offensive lineman to make the Pro Bowl since offensive tackle Frank Varrichione in 1956 and the first Steelers rookie since linebacker Kendrell Bell in 2002.

#### **INDIVIDUAL DEFENSIVE NOTES**

**Timmons Time:** On a defense that has struggled to stay healthy over the last couple of seasons, **LB Lawrence Timmons** has been a player the Steelers can count on being in the lineup each week. In 2012, Timmons became the first player since Joey Porter in 2002 to lead the team or tie for the team lead in tackles, sacks and interceptions.

Timmons, who has missed only two games his entire career, has recorded a team-best 37 consecutive starts. Since the start of the 2010 season, Timmons has started (47) and played in (48) the most games out of any Steelers' linebackers, while also leading the group in tackles over that time.

While Timmons is a steady player that the defense can count on game-in and game-out, he also makes plays. During the 2012 season, Timmons:

- Led the team with 134 tackles on the season. It was Timmons' second 100+ tackle season of his career (149 in 2010).
- Tied for the team lead in sacks with six, the second-most he has recorded in one season (seven in 2009).
- Led the team with a career-high three interceptions.
- Led or tied for the team lead in tackles in nine games, including five of the final seven.
- Registered at least 10 tackles in five games (10 at Cin, 10 vs. Cin, 10 vs. Bal, 13 at Cle and 17 vs. SD).
- Recorded a career-high 17 tackles (14 solo) against San Diego in Week 14. It was the most tackles by a Steelers player since LB James Farrior totaled 17 stops against the Tampa Bay Buccaneers on December 3, 2006.
- Led all Steelers with eight tackles in a Week 13 victory in Baltimore while also registering two quarterback pressures.
- Recorded the first defensive touchdown of his career, a 53-yard interception return at Cleveland in Week 12.
- Recorded five sacks in the final three weeks of the season: one at Dallas, two vs. Cincinnati and two vs. Cleveland. It was the first time in his career that he registered at least one sack in three consecutive games. It also marked the first time that Timmons' registered two sacks in back-to-back games. Timmons has six multi-sack games in his career.
- Forced a fumble of Eagles QB Michael Vick (Week 5).
- Intercepted Tennessee QB Matt Hasselbeck in the fourth quarter (Week 6).
- Registered an 11-yard sack on QB Eli Manning on third down to force a punt early in the fourth quarter in a win at the Giants (Week 9).
- Returned an intereption 23 yards to the Kansas City fiveyard line to set up the game-winning field goal in overtime (Week 10).

**Tackling Machine: S Ryan Clark** has teamed with perennial All-Pro Troy Polamalu to form one of the finest safety duos in the NFL. Since coming to the Steelers in 2006, Clark has started 94 of 95 regular-season games played, including all 16 in both 2010 and 2011.

After missing the 2012 season opener in Denver due to a health issue, Clark returned to the Steelers starting lineup and was a key part of a secondary that ranked number one in the NFL in pass defense despite being with out Polamalu for nine games in 2012. Below are some highlights from Clark's 2012 season:

- Finished third on the team with 106 tackles. It was the fifth consecutive season he recorded at least 100 tackles.
- Clark recorded at least seven tackles in nine games.
- He led or tied for the team lead in tackles in seven games, including a 13 tackle (10 solo) performance at Cleveland

- in Week 12 and an 11 tackle (9 solo) showing in Week 15 at Dallas.
- With two forced fumbles, Clark tied his career high set in 2005.
- Registered two interceptions, which tied (2010) for the second most he registered in a single season (three in 2005).
- In Week 3 at Oakland, he registered an interception off of QB Carson Palmer and returned it for a career long 26 yards to the Oakland 36-yard line, helping set up a Steelers' touchdown. It marked Clark's ninth interception as a Steeler, the 12th of his career and first since 10/23/11 at Arizona.
- In a Week 5 win over Philadelphia, Clark forced a Michael Vick fumble at the Steelers' one-yard line that **LB Larry Foote** recovered in the end zone for a touchback.
- He tied for the team lead with seven tackles in a victory over the Giants in Week 9 and led the Steelers with 10 tackles in a Week 10 win against the Kansas City Chiefs.
- Recorded his fifth career fumble recovery in Week 16 vs. Cincinnati. It was Clark's first fumble recovery since 2010.

Clark's stellar on field play mirrors what he does off the field in the community. Clark and his wife, Yonka, have turned their personal experiences with Sickle Cell trait into a mission to help others. The Clark's teamed up with the University of Pittsburgh and UPMC to create **Ryan Clark's Cure League**, which raises money for Sickle Cell research, clinical care and increases awareness about the disease. Clark is also active in many other community efforts including being the local spokesman for Dairy Management's Fuel Up to Play 60 program.

For his efforts Clark was named the **Steelers 2012 Walter Payton Man of the Year**. He is one of 32 NFL teams' Man of the Year winners who qualify for the league's national 2012 Walter Payton Man of the Year award. The award recognizes a player's off-the-field community service as well his playing excellence. The overall winner will be announced during Super Bowl XLVII week in Indianapolis.

**Keenan's Corner: CB Keenan Lewis** was thrust into the starting lineup in 2012 and did not disappoint. Lewis started each game at left cornerback and was one of the main reasons the Steelers led the NFL in pass defense. He registered at least one pass defensed in 12 consecutive games.

He set career highs in starts (16) and tackles (78, fourth most on the team), and he led the team with a career-high 28 pass breakups.

In the second half of the season Lewis' put together a few steller performances:

- In Week 11 versus Baltimore he tied for the team lead with 10 tackles (eight solo), helping a defense that limited the Ravens to 200 total net yards.
- In Week 12 at Cleveland, Lewis registered 10 tackles again and one pass defensed, helping lead a secondary that limited the Browns to 130 net passing yards.
- Lewis was part of a secondary in Baltimore (Week 13) that stepped up when Ike Taylor got injured on the first series of game. Lewis and company held Ravens QB Joe Flacco to a passer rating of 61.9 and 188 passing yards.
- Led the Steelers with three passes defensed at Dallas in Week 15 and also recorded seven tackles.
- Despite missing practice time due to injury, recorded six tackles and two passes defensed vs. Cincinnati in Week

Earlier in the season Lewis forced his first career fumble when he tackled and stripped Eagles' WR DeSean Jackson in Week 5.

In 2011, Lewis mainly served as the team's nickel-back, seeing action in all 16 games. He earned his first career start in Week 3 at Indianapolis where he recorded a season-high five tackles. In 2011, Lewis recorded 31 tackles, five pass breakups and had the game-clinching interception in Week 12 at Kansas City.

Not Backing Down: CB Ike Taylor is consistently matched up with the other team's top receiving threat, routinely minimizing their impact. Before missing the last four weeks of the 2012 season due to injury, Taylor had played in 135 consecutive games.

Taylor was part of a secondary that limited the Browns to 130 net passing yards in Week 12. The week before, Taylor primarily covered Ravens WR Torrey Smith and limited him to one reception for seven yards while being targeted seven times.

Against the Giants in Week 9, Taylor earned AFC Defensive Player of the Week honors for the second time in his career (Wk. 5 vs. Seattle, 10/7/07) by intercepting QB Eli Manning once and registering five tackles. Taylor led a secondary that held Manning to a passer rating of 41.1, the sixth lowest rating of his career and the lowest since 11/25/07 against Minnesota (33.8).

In Week 8, Taylor helped the Steelers limit Redskins QB Robert Griffin III to season lows in quarterback rating (72.8), yards per attempt (5.2) and completion percentage (47.1) as well as his second fewest passing yards (177).

In a Week 6 victory at Cincinnati, Taylor was primarily matched up with WR A.J. Green, who entered the game averaging 104.7 receiving yards and 7.2 receptions per game. Against Taylor and the Steelers secondary Green hauled in one pass for an eightyard touchdown. In Week 2 against the New York Jets, Taylor took on the challenge of covering receiver Santonio Holmes and held his former teammate to three receptions for 28 yards while being targeted 11 times.

Since Taylor became a regular starter (2005-present), the Steelers have led the league in pass defense, allowing only 191.3 net passing yards per game. Since 2005 Taylor has started 103 of the 124 regular season games he has played in. In those 124 games the defense only allowed seven players to record double-digit receptions in a single game. Also, in those 124 games, Pittsburgh's defense allowed only nine 300-yard passers, including only one in 2011 and none in the 12 games he played in in 2012.

Allen Steps In: CB Cortez Allen was a second-year player that has started to establish himself in the defensive backfield. Allen played in 15 games in 2012 and started three of the last four games in place of injured CB Ike Taylor.

Allen played his best in the final two weeks of the season, playing a role in five turnovers. In Week 16 vs. Cincinnati. With Taylor out, Allen primarily was matched up on WR A.J. Green. He registered two interceptions off of QB Andy Dalton and forced Green to fumble.

He first intercepted Dalton at the Bengals' 38-yard line on the first offensive play of the second half. Allen returned his first career interception six yards to the 32-yard line. His second interception came after **CB Josh Victorian** deflected a pass and Allen hauled it in on the Pittsburgh 23-yard line. Dating back to 2000, it was the 12<sup>th</sup> time a Steelers' player has recorded two interceptions in one game. Allen was the first player to record two interceptions in a game since **S Troy Polamalu** on 12/12/10 vs. Cincinnati.

Allen recorded his first career forced fumble when he stripped Green early in the fourth quarter. **S Ryan Clark** recovered the fumble and returned it two yards to the Steelers 28-yard line.

The following week vs. Cleveland Allen recorded a career-high eight tackles and forced two fumbles, one that was recovered by **LB Lawrence Timmons** at the Browns' 24-yard line and the other Allen recovered himself and returned 21 yards to the Cleveland

27-yard line. Both turnovers resulted in Steelers' touchdowns on the ensuing drives.

Gotta Be Da Beard: DE Brett Keisel finished the 2012 season with a team and career-high 40 quarterback pressures. He registered 21 more quarterback pressures than LB Lawrence Timmons, who finished second on the team with 19. It is the most quarterback pressures by a Pittsburgh defender since LB James Harrison recorded 44 in 2008. Since the start of the 2011 season Keisel has totaled 77 quarterback pressures to lead the Steelers.

Keisel also led the defensive line with 58 tackles in 2012, tying (2006) for the second most he has registered in a single seaon in his career (63 in 2009). Keisel started and played in all 16 games for the third time in his career and the first time since 2007.

He recorded 1.5 sacks against Cincinnati and two sacks in a win over Kansas City. It was the first time in his career he registered at least 1.5 sacks in two games in one season. For his career, Keisel has registered at least 1.5 sacks in six games.

Taking The Lead: With the loss of long-time starting inside linebacker James Farrior, veteran LB Larry Foote was asked to step up from his recent supporting roll and back into the defensive leader in 2012. Foote finished the season second on the team in tackles (114) and forced fumbles (2, tied), while tying for the team lead in fumble recoveries (2). He also recorded four sacks on the season to tie his career high set in 2006. He surpassed 100 tackles for only the third time in his career (118 in 2006 and 123 in 2005).

In Week 1 at Denver, Foote exceeded expections, registering a team-high 12 tackles, one sack, one forced fumble, one QB pressure and one pass defensed. It was his first 10+ tackle game since 11/22/09 vs. Cleveland (12).

Twice in 2012 (Weeks 1 and 6) Foote recorded a sack and a forced fumble, marking the fourth and fifth times in his career, and the first since 12/2/07 vs. Cincinnati, that he registered a forced fumble and a sack in the same game.

In Week 3 at Oakland, Foote tied for the team lead with three quarterback hurries, while also chipping in eight tackles. A Week 5 win over Philadelphia saw Foote register a career-high two fumble recoveries. In a road win over the Giants in Week 9 Foote tied for the team lead with seven tackles.

In a Week 13 victory at Baltimore, Foote registered a sack and QB pressure. Foote finished the season with 10 tackles in a win vs. Cleveland, marking his second performance in 2012 with at least 10 tackles and the 17th of his career.

Climbing The Ranks: With a team-high six sacks (tied) in 13 games played during the 2012 season LB James Harrison has 64.0 for his career, passing Joey Porter for the second most by a Steelers' player since sacks became an official statistic in 1982.

<u>Rk.</u>	<u>Player</u>	<u>Sacks</u>
1.	Jason Gildon (1994-2003)	77.0
2.	James Harrison (2002-Present)	64.0
3.	Joey Porter (1999-2006)	60.0
4.	Keith Willis (1982-91)	59.0

Harrison registered two forced fumbles in 2012. In Week 13 at Baltimore when he sacked QB Joe Flacco early in the fourth quarter. The Steelers capitalized on the turnover with a touchdown to tie the game at 20. In Week 15, with Dallas on the Pittsburgh seven-yard line, Harrison forced a fumble of RB DeMarco Murray that was recovered by **DE Brett Keisel** at the eight-yard line.

Harrison's 28 forced fumbles rank second in team history for career forced fumbles, behind only Greg Lloyd. The following is a list of the top five career forced fumble leaders for the Steelers since 1987:

Rk.	<u>Name</u>	# of FF
1.	Greg Lloyd	36
2.	James Harrison	28
3.	Jason Gildon	18
4.	Rod Woodson	17
5.	Joey Porter	16
	Carnell Lake	16

Elite Company: LB LaMarr Woodley registered his 50th career sack in Week 3 at Oakland to become the eighth player in Steelers' history to reach the mark (including players that played before sacks became an official statistic in 1982).

Among Steelers to reach 50.0 sacks since 1982, Woodley got to the mark the fastest, reaching 50.0 in just 73 regular-season games played. Below is a list of the other Steelers who reached 50.0 career sacks since 1982 and how many games it took:

<u>Player</u>	Games To Get To 50.0 Sacks
LaMarr Woodley (2007-present)	73
Jason Gildon (1994-2003)	95
Keith Willis (1982-87, 89-91)	105
Joey Porter (1999-2006)	106
James Harrison (2002, 2004-11)	109
Greg Lloyd (1988-97)	119

Woodley's 52.0 sacks are the most by a Steelers' player in their first six seasons. The following is a breakdown of sacks in the history of the club in player's first two, three, four, five and six seasons (Kevin Greene had 35.5 sacks in his first three seasons with the team, but he had previously played with the L.A. Rams):

Most Sacks (two consecutive seasons) Name	Sacks	<u>Years</u>
James Harrison	26.0	2008-09
Jason Gildon	25.5	2000-01
LaMarr Woodley	25.0	2008-09
Lamair Woodicy	20.0	2000 03
Most Sacks (first three seasons with tea	<u>m)</u>	
<u>Name</u>	Sacks	<u>Years</u>
LaMarr Woodley	29.0	2007-09
Keith Willis	20.0	1982-84
Most Sacks (first four seasons with team	-	
<u>Name</u>	Sacks N	<u>Years</u>
LaMarr Woodley	39.0	2007-10
Joey Porter	30.5	1999-02
Chad Brown	30.0	1993-96
Most Sacks (first five seasons with team	ı)	
Name	Sacks	Years
LaMarr Woodley	48.0	2007-11
Keith Willis	37.5	1982-86
Joey Porter	35.5	1999-03
Most Sacks (first six seasons with team)	)	
Name	Sacks	Years
LaMarr Woodley	52.0	2007-12
Joey Porter	42.5	
Keith Willis	40.5	1982-87
LICIUI WIIIIO	40.5	1302-07

**Bringing The Wood:** Although **LB LaMarr Woodley** only played in just over 11 games during the 2012 season (left Philadelphia game in the first quarter and game at Cleveland in second quarter), he registered 42 tackles, four sacks, a forced fumble, a fumble recovery, 15 quarterback pressures and an interception.

In 2011, Woodley registered nine sacks through the first eight games. Woodley's nine sacks were the second most he recorded in the first eight games of a season during his career (9.5, 2008). Woodley's nine sacks also marked the fourth-highest total for a Steeler in the first half of a season since sacks became an official statistic in 1982:

<u>Rk.</u>	<u>Player (Year)</u>	Sacks in Games 1-8
1.	James Harrison (2008)	10.0
	Keith Willis (1983)	10.0
3.	LaMarr Woodley (2008)	9.5
4.	LaMarr Woodley (2011)	9.0

In 2011, Woodley became the first Steelers' player to register at least 1.5 sacks in four consecutive regular-season games since sacks became an official statistic in 1982. The last player in the NFL with more than one sack in four straight games was Simeon Rice in 2002 (five straight).

It's Worlds' World: LB Jason Worlds is limited in his defensive opportunities due to the players he backs up, Pro Bowl linebackers James Harrison and LaMarr Woodley. When Worlds does get his opportunity to play on defense he takes advantage.

Worilds has started 10-of-42 games played during the regular season since he entered the league in 2010. After recording five sacks in his first two seasons, Worilds finished third on the team with five sacks in 16 games in 2012, while also registering 26 tackles and eight quarterback pressures to go with four special teams tackles.

Twice during his career, Week 12 at Cleveland in 2012 and Week 14 versus the Browns in 2011, Worilds has regsitered two sacks in one game.

#### **INDIVIDUAL SPECIAL TEAMS NOTES**

Oh So Suisham: K Shaun Suisham was 28-of-31 on field goals during the 2012 season, with two of his misses coming from 53 and 54 yards away late in games at Tennessee and vs. Cincinnati. Earlier in the Titans game, Suisham tied his career-long with a 52-yard field goal. Suisham made 15 consecutive field goals during the 2012 season, which tied for the longest streak of his career (15, 12/28/08 thru 11/22/09 as a member of the Washington Redskins).

Suisham clinched a victory for the Steelers three times in 2012. He connected on a 42-yard field with no time on the clock to give the Steelers a 23-20 win at Baltimore (Week 13). His effort earned him AFC Special Teams Player of the Week honors for the second time this season (vs. Phi, Week 5) and the third time in his career (NFC, Week 9, 2007).

Three weeks earlier Suisham made a 23-yard field goal in overtime to beat Kansas City in Week 10. Suisham also recorded a 34-yard game-winning field goal to lift the Steelers to a 16-14 victory as time expired against Philadelphia in Week 5. Suisham has seven career game-winning field goals, including five as a Steeler.

Suisham has a current streak of 89 consecutive PATs made as a Steeler. Since October 4, 2009, Suisham has made 110 straight PATs, which is the longest streak of his career.

In addition to his place kicking, Suisham set a career high with 29 touchbacks in 2012.

Rookie Returner: RB Chris Rainey emerged as a threat on kickoff returns in 2012. The rookie running back/returner recorded 1,035 yards on kickoff returns during the 2012 season, passing Rod Woodson (982 in 1989) for the third-most yards on kickoff returns in a single season by a Steelers' player.

Rk.	Player	Kickoff Return Yards
1.	Stefan Logan (2009)	1,466
2.	Ernie Mills (1995)	1,306
3.	Chris Rainey (2012)	1,035
4.	Rod Woodson (1989)	982
5.	Larry Anderson (1978)	930

Rainey's 26.5 average per kick return tied Sid Watson (1955) for the eighth highest single season average in Steelers' history. In a Week 13 victory at Baltimore, Rainey registered a 42-yard

kickoff return to the Pittsburgh 40-yard line following a Baltimore touchdown. The Steelers would turn the good field position into a field goal to pull with seven heading into halftime.

Before leaving the game in the third quarter with a rib injury against the New York Giants in Week 9, Rainey registered 173 yards on five kickoff returns, marking the fifth most kickoff return yards by a Steelers' player in a single game, dating back to 1941. He recorded a 50-yard kickoff return to the Giants 48-yard line in the middle of the second quarter and a career long 68-yard kickoff return to New York's 35-yard line to start the second half.

In the Week 7 victory at Cincinnati, Rainey helped set up two Steelers' scoring drives, that both resulted in field goals, with good field position by recording a 41-yard return to the Steelers' 40-yard line and a 36-yard return to the Pittsburgh 39-yard line. During the 2012 season, Rainey had six returns over 40 yards:

<u>Opponent</u>	<u>Yards</u>	Yard Line Returned To	Result of Ensuing Drive
@ N.Y. Giants	68	NYG 35	Punt
@ N.Y. Giants	50	NYG 48	Fumble (Roethlisberger)
@ Tennessee	49	PIT 45	29-yd FG (7-44; 3:29)
vs. Philadelphia	44	PIT 40	Punt
@ Baltimore	42	PIT 40	41-yd. FG (9-37, 2:44)
@ Cincinnati	41	PIT 40	42-yd. FG (9-36, 4:34)

#### THE STEELERS IN 2012

	Regular Season	Post Season
Overall:	8-8	0-0
At Home:	5-3	0-0
On the Road: Neutral:	3-5 0-0	0-0 0-0
	0 0	0 0
By Month: September:	1-2	0-0
October:	3-1	0-0
November:	2-2	0-0
December:	2-3	0-0
January:	0-0	0-0
vs. AFC:	5-7	0-0
vs. AFC North	3-3	0-0
vs. AFC East vs. AFC South	1-0 0-1	0-0 0-0
vs. AFC West	1-3	0-0
vs. NFC:	3-1	0-0
vs. NFC East	3-1	0-0
vs. NFC North	0-0	0-0
vs. NFC South	0-0	0-0
vs. NFC West	0-0	0-0
When Scoring First:	7-4	0-0
When Opponent Scored First:	1-4	0-0
When Scoring 20 or More Points: When Scoring Less Than 20 Points:	6-4 2-4	0-0 0-0
When Leading after the first quarter:	3-3	0-0
When Trailing after the first quarter:	3-4	0-0
When Tied after the first quarter:	2-1	0-0
When Leading at the Half:	4-3	0-0
When Trailing at the Half: When Tied at the Half:	2-4 2-1	0-0 0-0
When Leading after three quarters:	4-1	0-0
When Trailing after three quarters:	2-5	0-0
When Tied after three quarters:	2-2	0-0
When Outrushing the Opponent:	4-2	0-0
With 35 or More Rushing Attempts: With Less Than 25 Passing Attempts:	1-0 1-0	0-0 0-0
When Led in Time of Possession:	8-4	0-0
When Trailed in Time of Possession:	0-4	0-0
On Turf:	3-1	0-0
On Grass:	5-7	0-0
When led in Takeaway/Turnover Ratio:	3-0	0-0
When even in Takeaway/Turnover Ratio:	2-3	0-0
When trailed in Takeaway/Turnover Ratio:	2-6	0-0
With an Individual 100-Yard Rusher:	3-0	0-0
With an Individual 300-Yard Passer: With an Individual 100-Yard Receiver:	0-3 0-3	0-0 0-0
With an Ind. Opponent 100-Yard Rusher:	1-1	0-0
With an Ind. Opponent 300-Yard Passer:	0-1	0-0
With an Ind. Opponent 100-Yard Receiver:	0-1	0-0
When winning the coin toss:	5-5	0-0
When losing the coin toss:	3-3	0-0
When playing indoors:	8-8 0-0	0-0
When playing indoors: In overtime games:	0-0 1-1	0-0 0-0
- 0	-	- <del>-</del>

## Preseason Game #1 Philadelphia 24, Pittsburgh 23 Aug. 9, 2012

Lincoln Financial Field (69,144)

**PHILADELPHIA** – K Alex Henery nailed a 51-yard field goal with 12 seconds left in the game to give the Eagles a 24-23 victory over the Steelers in the 2012 preseason opener.

The Steelers got off to a great start and went up 3-0 when **K** Shaun Suisham connected on a 46-yard field goal midway through the first quarter. Early in the second quarter, QB Byron Leftwich found WR Emmanuel Sanders for a two-yard touchdown pass to give the Steelers a 10-0 lead. DE Al Woods' interception of QB Mike Kafka set up a Suisham 31-yard field goal, and the Steelers went into halftime with a 13-0 lead.

The Eagles responded with two big pass plays in the third quarter by QB Nick Foles. In a span of three minutes, Foles found WR Damaris Johnson for a 70-yard touchdown and WR Mardy Gilyard for a 44-yard touchdown to put the Eagles up 14-13. Foles finished with a game-high 144 passing yards and two touchdowns.

**QB Jerrod Johnson** found **RB Chris Rainey** on a slip screen for a 57-yard touchdown to give the Steelers a 20-14 lead late in the third quarter. Johnson finished the game with a team-high 93 passing yards and registered 26 rushing yards. Rainey finished with a team-high 65 receiving yards.

The Eagles took the lead back with about five minutes remaining when QB Trent Edwards found WR Jamel Hamler for a 16-yard score. Steelers appeared to have the game won when rookie **K Daniel Hrapmann** nailed a 43-yard field goal right after the two-minute warning but Edwards led the Eagles down the field to set up Henery's game-winning field goal.

Despite being outgained in total yards, the Steelers defense had a strong showing. They held the Eagles to only one thirddown conversion, 74 rushing yards and forced seven punts.

## GAME SUMMARY

Eagle		•	0 0	) 1	4	10	24
TEAM PIT PIT PHI PHI PHI PIT PHI PHI PHI PHI PHI	Q 1 2 2 3 3 4 4 4	TIME 5:12 11:10 1:41 7:49 5:52 2:57 5:26 1:57 0:12	PLAY Suisham 46 yd. FG Sanders 2 yd. pass from Leftwich Suisham 31 yd. FG D. Johnson 70 yd. pass from 1 Gilyard 44 yd. pass from Fole Rainey 57 yd. pass from J. Johr Hamler 16 yd. pass from Edwi Hrapmann 43 yd. FG Henery 51 yd. FG	Foles (Hener s (Henery kid nson (Hrapma	y kick) ck) ınn kick)	DRIVE 16-52; 9:48 10-70; 6:32 4-(-9); 1:37 1-70; 0:12 1-44; 0:31 6-75; 2:55 9-60; 3:46 10-55; 3:29 11-46; 1:45	SCORE 3-0 10-0 13-0 13-7 13-14 20-14 20-21 23-21 23-34

#### **TEAM STATISTICS**

STEEL FRS (0-1)

	Steelers	Eagles
1st Downs	14 (6-7-1)	18 (4-13-1)
	6-16 (38%)	1-11 (9%)
	1-1 (100%)	2-2 (100%)
Total Net Yard:	(,	354
Plays-Avg.	65-3.5	58-6.1
Rushing Yards	131	74
Rush AttAvg.	39-3.4	14-5.3
Passing Yards	99	280
AttCompInt.	19-13-0	43-26-1
Sacks By	1-7	7-57
Punts-Avg.	6-49.7	7-39.7
Penalties	7-62	6-65
Fumbles-Lost	1-0	0-0
Time of Poss.	34:32	25:28

#### INDIVIDUAL STATISTICS

23

RUSHING: Pit. – B. Batch 19-41; Dwyer 2-40; J. Johnson 3-26; Redman 5-14; Clay 5-8; Rainey 4-1; Maze 1-1. Phi. – Brown 3-33; Lewis 4-22; Edwards 2-14; Akpla 1-6; Polk 3-1; McCoy 1-(-2).

PASSING: Pit. – Roethlisberger 7-8-0, 49; J. Johnson 3-6-0, 93, 1 TD; Leftwich 3-5-0, 14, 1 TD. Phi. – Edwards 12-20-0, 106, 1 TD; Foles 6-10-0, 144, 2 TD; Kafka 5-9-1, 31; Vick 3-4-0, 4-0, 144, 2 TD; Kafka 5-9-1, 31; Vick 3-4-0, 14-0, 14-0, 14-0, 14-0, 14-0, 14-0, 14-0, 14-0, 14-0, 14-0, 14-0, 14-0, 14-0, 14-0, 14-0, 14-0, 14-0, 14-0, 14-0, 14-0, 14-0, 14-0, 14-0, 14-0, 14-0, 14-0, 14-0, 14-0, 14-0, 14-0, 14-0, 14-0, 14-0, 14-0, 14-0, 14-0, 14-0, 14-0, 14-0, 14-0, 14-0, 14-0, 14-0, 14-0, 14-0, 14-0, 14-0, 14-0, 14-0, 14-0, 14-0, 14-0, 14-0, 14-0, 14-0, 14-0, 14-0, 14-0, 14-0, 14-0, 14-0, 14-0, 14-0, 14-0, 14-0, 14-0, 14-0, 14-0, 14-0, 14-0, 14-0, 14-0, 14-0, 14-0, 14-0, 14-0, 14-0, 14-0, 14-0, 14-0, 14-0, 14-0, 14-0, 14-0, 14-0, 14-0, 14-0, 14-0, 14-0, 14-0, 14-0, 14-0, 14-0, 14-0, 14-0, 14-0, 14-0, 14-0, 14-0, 14-0, 14-0, 14-0, 14-0, 14-0, 14-0, 14-0, 14-0, 14-0, 14-0, 14-0, 14-0, 14-0, 14-0, 14-0, 14-0, 14-0, 14-0, 14-0, 14-0, 14-0, 14-0, 14-0, 14-0, 14-0, 14-0, 14-0, 14-0, 14-0, 14-0, 14-0, 14-0, 14-0, 14-0, 14-0, 14-0, 14-0, 14-0, 14-0, 14-0, 14-0, 14-0, 14-0, 14-0, 14-0, 14-0, 14-0, 14-0, 14-0, 14-0, 14-0, 14-0, 14-0, 14-0, 14-0, 14-0, 14-0, 14-0, 14-0, 14-0, 14-0, 14-0, 14-0, 14-0, 14-0, 14-0, 14-0, 14-0, 14-0, 14-0, 14-0, 14-0, 14-0, 14-0, 14-0, 14-0, 14-0, 14-0, 14-0, 14-0, 14-0, 14-0, 14-0, 14-0, 14-0, 14-0, 14-0, 14-0, 14-0, 14-0, 14-0, 14-0, 14-0, 14-0, 14-0, 14-0, 14-0, 14-0, 14-0, 14-0, 14-0, 14-0, 14-0, 14-0, 14-0, 14-0, 14-0, 14-0, 14-0, 14-0, 14-0, 14-0, 14-0, 14-0, 14-0, 14-0, 14-0, 14-0, 14-0, 14-0, 14-0, 14-0, 14-0, 14-0, 14-0, 14-0, 14-0, 14-0, 14-0, 14-0, 14-0, 14-0, 14-0, 14-0, 14-0, 14-0, 14-0, 14-0, 14-0, 14-0, 14-0, 14-0, 14-0, 14-0, 14-0, 14-0, 14-0, 14-0, 14-0, 14-0, 14-0, 14-0, 14-0, 14-0, 14-0, 14-0, 14-0, 14-0, 14-0, 14-0, 14-0, 14-0, 14-0, 14-0, 14-0, 14-0, 14-0, 14-0, 14-0, 14-0, 14-0, 14-0, 14-0, 14-0, 14-0, 14-0, 14-0, 14-0, 14-0, 14-0, 14-0, 14-0, 14-0, 14-0, 14-0, 14-0, 14-0, 14-0, 14-0, 14-0, 14-0, 14-0, 14-0, 14-0, 14-0, 14-0, 14-0, 14-0, 14-0, 14-0, 14-0, 14-0, 14-0, 14-0

RECEIVING: Pit. – Rainey 2-65, 1 TD; Brown 2-21; Sanders 2-19, 1 TD; D. Johnson 2-13; Redman 2-4; Beiler 1-30; Dwyer 1- (-2). Phi. – D. Johnson 4-85, 1 TD; Hamler 3-34, 1 TD; Polk 3-28; Brown 2-16; Jacobson 2-14; Ford 2-2; Jones 2-10; Brackett 2-9; Gilyard 1-44; Akpla 1-12; Hall 1-11; Igwenagu 1-8; Jackson 1-5; McCoy 1-(-3).

#### Preseason Game #2

Pittsburgh 26, Indianapolis 24 Aug. 19, 2012 Heinz Field (54,559)

**PITTSBURGH – K Daniel Hrapmann** nailed a 22-yard field goal with 22 seconds left in the fourth quarter to give the Steelers a 26-24 victory in their 2012 preseason home opener.

The Steelers took a 14-point lead in the first quarter thanks to two big plays. **QB Ben Roethlisberger** found **WR Antonio Brown** on a screen pass for a 57-yard touchdown. Late in the first quarter, **CB Ike Taylor** picked off QB Andrew Luck and returned it 49 yards for a touchdown.

The Colts responded with 17 unanswered points on two rushing touchdowns and a field goal. RB Donald Brown scored on a one-yard run early in the second quarter, and Luck scored on a one-yard run right after the two-minute warning. As time expired in the second quarter, K Adam Vinatiere connected on a 53-yard field to give the Colts a 17-14 lead going into the half.

Early in the third quarter, Hrapmann connected on a 39-yard field goal to tie the game 17-17. But the Colts scored on their next drive to take a 24-17 lead as QB Drew Stanton found WR Griff Whalen for a four-yard touchdown.

Hrapmann connected from 39 yards out late in the third quarter and from 43 yards out early in the fourth quarter to cut the lead to 24-23. The Colts were driving with five minutes to play and found themselves at the Steelers' 31-yard line until **CB Josh Victorian** picked off QB Chandler Harnish's pass. **QB Jerrod Johnson** then led the Steelers on a 15-play, 65-yard drive to set up Hrapmann's game-winning field goal.

The Steelers defense and special teams had a big showing. The defense had three interceptions, eight passes defensed and held the Colts to 85 yards rushing. The special teams unit had seven total tackles, held the Colts to less than 100 combined total punt and kickoff return yards and had a blocked punt that set up a third-quarter field goal.

#### **GAME SUMMARY**

Colts STEE			0 1) 14	17 0	7 6	0 6	24 26
TEAM	Q	TIME	PLAY			DRIVE	SCORE
PIT	1	7:44	Brown 57-yd. pass from	m Roethlisber	ger	6-80; 3:01	7-0
PIT	1	2:56	Taylor 49-yd. intercept		3	-;-:-	14-0
IND	2	13:08	Brown 1-yd. run			10-80; 4:48	14-7
IND	2	1:56	Luck 1-yd. run			10-80; 5:19	14-14
IND	2	0:00	Vinatieri 53-yd. FG			5-31; 0:42	14-17
PIT	3	11:14	Hrapmann 25-yd. FG			4-3; 2:11	17-17
IND	3	8:23	Whalen 4-yd. pass from	m Stanton		9-74; 2:41	17-24
PIT	3	0:11	Hrapmann 39-yd. FG			12-64; 6:20	20-24
PIT	4	10:40	Hrapmann 43-yd. FG			8-34; 4:07	23-24
PIT	4	0:20	Hrapmann 22-yd. FG			15-65; 5:17	26-24

#### TEAM STATISTICS

	Colts	Steelers
1st Downs	20 (6-14-0)	15 (7-8-0)
3rd Downs	6-15 (40%)	8-18 (44%)
4th Downs	1-2 (50%)	0-0 (0%)
Total Net Yard	ds 369	364
Plays-Avg.	72-5.1	63-5.8
Rushing Yard	<b>s</b> 85	146
Rush AttAvg	J. 24-3.5	36-4.1
Passing Yard:	s 284	218
AttCompInt	. 47-23-3	24-16-1
Sacks By	3-12	1-5
Punts-Avg.	5-36.4	5-44.8
Penalties	4-26	8-55
Fumbles-Lost	1-0	1-0
Time of Poss.	28:53	31:07

#### INDIVIDUAL STATISTICS

RUSHING: Ind. – Ballard 10-34; Brown 6-30, 1 TD; Evans 6-15; Karim 1-5; Luck 1-1, 1 TD. Pit. – Dwyer 8-43; Ford 8-42; Rainey 6-20; B. Batch 8-19; J. Johnson 3-11; C. Batch 1-9; Roethlisberger 1-2; W. Johnson 1-0.

PASSING: Ind. – Luck 16-25-2, 175; Stanton 4-13-0, 69, 1TD; Harnish 3-9-1, 45 Pit. – C. Batch 7-10-0, 84; Roethlisberger 5-9-1, 81, 1 TD; J. Johnson 4-5-0, 65.

RECEIVING: Ind. – Wayne 6-74; Whalen 4-59, 1 TD; Fleener 3-33; Hilton 2-37; Brazill 2-25; Allen 2-18; Ross 1-28; Brown 1-9; Adams 1-8; Sambrano 1-2. Pit. – Gilreath 4-78; A. Brown 2-75, 1 TD; Paulson 2-11; Pope 2-9; Rainey 2-3; Peelle 1-21; Clemons 1-14; Saunders 1-10; B. Batch 1-9.

## Preseason Game #3 Pittsburgh 38, Buffalo 7 Aug. 25, 2012 Ralph Wilson Stadium (67,383)

**ORCHARD PARK** – Trailing 7-0 midway through the second quarter, the Steelers offense scored 38 unanswered points to beat the Buffalo Bills 38-7 at Ralph Wilson Stadium.

The Bills scored first when RB Fred Jackson rushed for a oneyard touchdown to put Bills up 7-0 but it would be the last points Buffalo would score. **LB Lawrence Timmons** forced a fumble that was recovered by **DE Ziggy Hood**, which set up the Steelers in Bills' territory.

**RB Isaac Redman** scored on a two-yard run five plays later to tie the game 7-7. With less than two minutes remaining in the half, **QB Ben Roethlisberger** led the team on an 11-play, 98-yard drive that was capped off with a six-yard touchdown pass to **WR Antonio Brown** and the Steelers went into halftime with a 14-7 lead.

S Troy Polamalu's interception of QB Vince Young set up the Steelers third score of the contest. On the first play after the interception, QB Byron Leftwich found Brown for a 39-yard touchdown to put the Steelers up 21-7. Brown finished with game highs in receptions (7), receiving yards (108) and receiving touchdowns (2).

**S Robert Golden's** interception of Young gave the Steelers another opportunity to put points on the board. Leftwich found **WR Derrick Williams** for a 10-yard touchdown to give the Steelers a 28-7 lead. Leftwich finished 5-of-8 for 105 yards and two touchdowns.

The Steelers made it 31-7 on **K Daniel Hrapmann's** 40-yard field goal midway through the fourth quarter. With less than three minutes remaining in the game, **RB Chris Rainey** broke off a 41-yard touchdown run to cap off the 38-7 victory.

Despite a slow start on offense, the Steelers scored on six of their final 10 drives. The Steelers offense tallied 378 total net yards (269 passing, 109 rushing) and did not commit any turnovers.

The Steelers defensed had another strong showing. It forced three turnovers, had two sacks and held the Bills to less than 200 passing yards.

#### **GAME SUMMARY**

STEE Bills		-	1) 0 7	14 0	7 0	17 0	38 7
TEAM BUF PIT PIT PIT PIT PIT PIT	Q 1 2 2 3 4 4 4	TIME 10:04 7:37 0:13 14:02 10:34 6:45 2:44	PLAY F. Jackson 1-yd. run Redman 2-yd. run A. Brown 6-yd. pass fr A. Brown 39-yd. pass Williams 10-yd. pass Hrapmann 40-yd. FG Rainey 41-yd. run	om Roethlisber s from Leftwich from Leftwich	ger 1	DRIVE 5-49: 1:27 5-18: 2:50 11-98; 1:33 1-39: 0:07 2-8; 0:43 8-36; 3:03 3-74: 0:54	SCORE 0-7 7-7 14-7 21-7 28-7 31-7 38-7

#### **TEAM STATISTICS**

	Steelers	Bills
1st Downs	20 (7-12-1)	17 (8-9-0)
3rd Downs	4-14 (29%)	5-15 (33%)
4th Downs	0-0 (0%)	0-1 (0%)
Total Net Yard	ds 378	286
Plays-Avg.	66-5.7	70-4.1
Rushing Yard	s 109	96
Rush AttAvg	j. 32-3.4	24-4.0
Passing Yard	s 269	190
AttCompInt	. 32-22-0	44-19-2
Sacks By	2-2	2-5
Punts-Avg.	8-49.3	9-40.2
Penalties	2-11	4-44
Fumbles-Lost	1-0	1-1
Time of Poss.	29:55	30:55

#### INDIVIDUAL STATISTICS

RUSHING: Pit. – Rainey 3-41, 1 TD; B. Batch 7-33; Redman 12-24, 1 TD; Roethlisberger 1-5; Leftwich 2-2; W. Johnson 1-2; Dwyer 5-1; Gilreath 1-1. Buf. – 7-50; Jackson 7-34, 1 TD; Spiller 4-10; Young 2-2; White 1-1; Z. Brown 2-0; Fitzpatrick 1-(-1).

**PASSING:** Pit. – Roethlisberger 17-24-0, 169, 1 TD; Leftwich 5-8-0, 105, 2 TD. **Buf.**. – Young 12-26-2, 103; Fitzpatrick 7-18-0, 89.

RECEIVING: Pit. – A. Brown 7-108, 2 TD; Cotchery 4-38; Dwyer 3-48; Williams 2-36, 1 TD; Sanders 2-18; Miller 2-15; Redman 1-8; Pope 1-3. Buf. – S. Johnson 3-36; Graham 3-28; Roosevelt 2-21; B. Smith 2-15; Nelson 1-25; Jones 1-20; Choice 1-18; Martin 1-14; Clowney 1-9; Hagan 1-4; Jackson 1-4; Easley 1-3; Z. Brown 1-(-5).

## Preseason Game #4 Pittsburgh 17, Carolina 16 Aug. 30, 2012 Heinz Field (50,122)

**PITTSBURGH** – K Justin Medlock missed a 50-yard field goal with 38 seconds left in the game, and the Steelers capped the 2012 preseason with a 17-16 victory over the Carolina Panthers. The Steelers finished the preseason with a record of 3-1.

Pittsburgh wasted no time scoring as they marched right down the field after the opening kickoff. **QB Charlie Batch** led the team on a five-play, 80-yard drive that he capped off with a 37-yard touchdown pass to **WR Emmanuel Sanders.** 

**K Shaun Suisham** put the Steelers up 10-0 late in the first quarter when he connected on a 49-yard field goal. Midway through the second quarter Medlock connected on a 31-yard field goal to cut the lead 10-3, which the score remained into halftime.

The Panthers tied the game 10-10 when QB Jimmy Clausen found WR Jared Green for a three-yard touchdown pass early in the third quarter. Medlock had a chance to put the Panthers up late in the third quarter, but his 56-yard field goal went wide left.

The Steelers took the lead for good midway through the fourth quarter when **QB Jerrod Johnson** found **TE Weslye Saunders** for a six-yard touchdown pass.

The Panthers made it interesting down the stretch. With less than three minutes left to play, Clausen found WR Lamont Bryant for a 79-yard touchdown pass. After the touchdown, the Panthers went for the win and attempted a two-point conversion, but Clausen's pass to Bryant fell incomplete. The Panthers had one more chance for the win but Medlock's kick was wide right.

The majority of the Steelers starters did not see game action, but the Steelers got quality play from their backups. Batch finished the game 11-of-14 for 102 yards and one touchdown. Three different Steelers (**RB Jonathan Dwyer**, **RB DuJuan Harris** and **RB Baron Batch**) all had at least 30 yards rushing, and 12 different Steelers had at least one reception.

#### **GAME SUMMARY**

Panth STEE				3 0	7 0	6 7	16 17
TEAM	Q	TIME	PLAY			DRIVE	SCORE
PIT PIT CAR	1	12:29 0:41 8:18	Sanders 37-yd. pa: Suisham 49-yd. FC Medlock 31-yd. FC	ss from Batch		5-80; 2:31 10-53; 5:20 17-73: 7:23	7-0 10-0 10-3
CAR PIT	3	10:34 7:23	Green 3-yd. pass fi Saunders 6-yd. pa Bryant 79-yd. pass	rom Clausen		10-87: 4:26	10-3 10-10 17-10
CAR	4	2:31	Bryant 79-yd, pass	from Clausen (2-p	t. conv. failed)	2-90: 0:39	17-16

#### TEAM STATISTICS

	<b>Panthers</b>	Steelers
1st Downs	22 (7-13-2)	16 (8-7-1)
3rd Downs	5-14 (36%)	5-16 (31%)
4th Downs	0-0 (0%)	1-1 (100%)
Total Net Yard	ls 379	311
Plays-Avg.	60-6.3	64-4.9
Rushing Yards	s 115	137
Rush AttAvg	. 23-5.0	38-3.6
Passing Yards	264	180
AttCompInt.	. 37-17-0	24-18-0
Sacks By	2-6	0-0
Punts-Avg.	6-48.7	9-40.9
Penalties	7-55	9-81
Fumbles-Lost	2-1	0-0
Time of Poss.	26:11	33:49

#### INDIVIDUAL STATISTICS

**RUSHING:** Car. –A. Smith 16-85; Poole 7-30. **Pit.** – Dwyer 13-63; Harris 12-45; B. Batch 7-30; W. Johnson 2-1; Rainey 3-(-1); J. Johnson 1-(-1).

PASSING: Car.. – Clausen 9-19-0, 173, 2 TD; Anderson 8-18-0, 91. Pit. – C. Batch 11-14-0, 102, 1 TD; J. Johnson 7-10-0, 78, 1 TD. RECEIVING: Car. – Finley 4-57; Poole 4-37; Edwards 2-32; Murphy 2-25; Pilares 2-24; Bryant 1-79, 1 TD; Barnridge 1-7; Green 1-3,1 TD. Pit. – Saunders 2-35, 1 TD; Maze 2-32; Cotchery 2-15; Williams 2-13; Pope 2-4; Rainey 2-(-1); Sanders 1-37, 1 TD; W. Johnson 1-27; B. Batch 1-11; Harris 1-4; Paulson 1-3; Gilreath 1-0.

Denver 31, Pittsburgh 19 Sept. 9, 2012 Sports Authority Field at Mile High (76,823)

**DENVER** – CB Tracy Porter intercepted **QB Ben Roethlisberger** and returned it 43 yards for a touchdown with less than two minutes remaining to seal the 31-19 Broncos victory over the Steelers in the 2012 season opener.

Both teams got off to a slow start as neither team scored in the first quarter. Pittsburgh struck early in the second quarter when **K Shaun Suisham** nailed a 21-yard field goal to give the Steelers a 3-0 lead. Midway through the second quarter the Broncos went up 7-3 when RB Knowshon Moreno scored on a seven-yard run.

The Steelers capitalized right before halftime when Roethlisberger connected with **TE Heath Miller** on a four-yard touchdown, and the Steelers took a 10-7 lead into the break.

Suisham connected on a 35-yard field goal midway through the third quarter to give Pittsburgh a 13-7 lead. But on Denver's ensuing drive, QB Peyton Manning and WR Demaryius Thomas connected on a 71-yard touchdown to put the Broncos up 14-13.

The Steelers took the lead back early in the fourth quarter and went up 19-14 when Roethlisberger found **WR Mike Wallace** for a three-yard touchdown. Roethlisberger finished 22-of-40 for 245 yards and two touchdowns.

The Broncos went on to score 17 unanswered points. Manning connected with TE Jacob Tamme on a one-yard score to put Denver up 22-19. Denver then extended their lead to 25-19 on K Matt Prater's 26-yard field goal. The Steelers had one final chance to win the game but Porter stepped in front of Roethlisberger's pass and returned it for a touchdown.

The Steelers controlled the ball for 35:05 compared to the Broncos 24:55, and the Steelers' offense converted 11-of-19 (58%) of their third-down attempts.

#### **GAME SUMMARY**

Brond		•	0	10 7	3 7	6 17	19 31
TEAM PIT DEN PIT PIT DEN PIT DEN PIT DEN DEN DEN DEN	Q 2 2 2 3 3 4 4 4 4	TIME 10:10 5:16 0:28 6:05 5:29 14:11 9:23 3:00 1:58	PLAY Suisham 21-yd. FG Moreno 7-yd. run Miller 4-yd. pass from Roe Suisham 35-yd. FG Thomas 71-yd. pass from Wallace 3-yd pass from Roe Tamme -yd. pass from Mann Prater 26-yd. FG Porter 43-yd. interception i	Manning ethlisberger (pa ing (Manning-M	cGahee pass	DRIVE 10-35; 4:50 12-80; 4:54 14-79; 4:48 16-64; 8:55 2-80; 0:36 14-80; 6:18 3)10-80; 4:48 12-55; 5:18	SCORE 3-0 3-7 10-7 13-7 13-14 19-14 19-22 19-25 19-31

#### **TEAM STATISTICS**

	Steelers	Broncos
1st Downs 1	9 (2-15-2)	20 (8-11-1)
3rd Downs 11	-19 (58%)	5-9 (56%)
4th Downs	1-2 (50%)	0-0 (0%)
Total Net Yards	284	334
Plays-Avg.	71-4.0	55-6.1
<b>Rushing Yards</b>	75	94
Rush AttAvg.	26-2.9	27-3.5
Passing Yards	209	240
AttCompInt.	40-22-1	26-19-0
Sacks By	2-13	5-36
Punts-Avg.	3-47.3	2-45.0
Penalties	8-52	6-49
Fumbles-Lost	1-0	0-0
Time of Poss.	35:05	24:55

#### INDIVIDUAL STATISTICS

**RUSHING:** Pit. –Dwyer 9-43; Redman 11-20; Rainey 2-5; Roethlisberger 2-4; A. Brown 1-4; B. Batch 1-(1). **Den.** – McGahee 16-64; Ball 2-14; Moreno 5-13; Manning 4-3.

PASSING: Pit. – Roethlisberger 22-40-1, 245, 2 TD. Den. – Manning 19-26-0, 253, 2 TD. RECEIVING: Pit. – A. Brown 4-74; Sanders 4-55; Miller 4-50, 1 TD; Wallace 4-37, 1 TD; Dwyer 2-11; Redman 2-7; W. Johnson 1-12; Rainey 1-(-1). Den. – Thomas 5-110, 1 TD; Decker 5-54; Tamme 5-43, 1 TD; Stokley 2-26; Willis 1-14; Dreessen 1-6.

#### Game #2

Pittsburgh 27, New York Jets 10 Sept. 16, 2012 Heinz Field (64,511)

**PITTSBURGH** – The Steelers defeated the New York Jets 27-10 in the 2012 home opener at Heinz Field. With the victory, the Steelers won their 10<sup>th</sup> consecutive home opener.

The Steelers got on the board first when **K Shaun Suisham** nailed a 45-yard field goal to put the Steelers up 3-0. The Jets responded on their ensuing drive as QB Mark Sanchez led New York on an eight-play, 90-yard drive that he capped off with a 14-yard touchdown pass to WR Santonio Holmes.

Suisham connected from 45-yards out again early in the second quarter to cut the lead 7-6. New York extended its lead to 10-6 on K Nick Folk's 38-yard field goal midway through the second quarter but it would be the last points the Jets would score.

Just before halftime, the Steelers went up 13-10 when **QB Ben Roethlisberger** found **TE Heath Miller** for a one-yard touchdown, capping off an 11-play, 80-yard drive. Early in the third quarter, Roethlisberger found **WR Mike Wallace** for a 37-yard score to give the Steelers a 20-10 lead.

Roethlisberger finished 24-of-31 for 275 yards and two touchdowns for a quarterback rating of 125.1. It marked the 47<sup>th</sup> time Roethlisberger recorded a quarterback rating of 100.0+ during the regular season.

Pittsburgh sealed the victory late in the fourth quarter when **RB Isaac Redman** scored on a two-yard run. The Steelers controlled the ball for 10:13 on that drive, going 75 yards on 14 plays.

The Steelers defense held the Jets to 219 total net yards (129 passing and 90 rushing), while registering two sacks and holding the Jets to 4-of-12 on third-down conversions.

The Steelers dominated the time of possession 36:36-23:24 and continued their success on third-down conversions. For the second week in a row, the Steelers converted at least 50% of their third-down attempts.

#### **GAME SUMMARY**

Jets STEE			7 1) 3	3 10	0 7	0 7	10 27
TEAM	Q	TIME	PLAY			DRIVE	SCORE
PIT	1	9:07	Suisham 45-yd. FO	à		10-53; 5:53	3-0
NYJ	1	4:19	Holmes 14-yd. pas	s from Sanchez		8-90; 4:48	3-7
PIT	2	14:56	Suisham 45-yd. FC	ì		9-48; 4:23	6-7
NYJ	2	9:35	Folk 38-yd. FG	Folk 38-yd. FG		12-61; 5:21	6-10
PIT	2	1:03	Miller 1-yd. pass fro	m Roethlisberge	r	11-80; 5:40	13-10
PIT	3	8:44	Wallace 37-yd. pass f	rom Roethlisberger		5-59; 2:14	20-10
PIT	4	3:34	Redman 2-yd. run	Ü		14-75′ 10:13	27-10

#### TEAM STATISTICS

	Jets	Steelers
1st Downs	16 (5-6-5)	21 (5-13-3)
3rd Downs 4	-12 (33%)	8-15 (53%)
4th Downs	0-0 (0%)	0-0 (0%)
Total Net Yards	219	331
Plays-Avg.	51-4.3	62-5.3
Rushing Yards	90	66
Rush AttAvg.	22-4.1	28-2.4
Passing Yards	209	265
AttCompInt.	40-22-1	31-24-0
Sacks By	3-10	2-9
Punts-Avg.	6-45.3	5-41.0
Penalties	7-63	10-107
Fumbles-Lost	1-1	0-0
Time of Poss.	23:24	36:36

#### **INDIVIDUAL STATISTICS**

**RUSHING:** N.Y. – Powell 9-33; Greene 11-23; Tebow 1-22; McKnight 1-12. **Pit.** – Dwyer 12-28; Redman 12-25, 1 TD; A. Brown 1-9; Rainey 2-3; B. Batch 1-1.

PASSING: N.Y. – Sanchez 10-27-0, 138, 1 TD. Pit. – Roethlisberger 24-31-0, 275, 2 TD. RECEIVING: N.Y. – Holmes 3-28, 1 TD; Kerley 2-67; Reuland 2-20; Cumberland 2-13; Gates 1-10. Pit. – A. Brown 7-79; Wallace 5-74, 1 TD; Sanders 3-33; Miller 3-19, 1 TD; W. Johnson 1-26; Redman 1-14; Dwyer 1-12; Pope 1-7; Cotchery 1-6; Rainey 1-5.

Oakland 34, Pittsburgh 31 Sept. 23, 2012 Oakland-Alameda County Coliseum (62,373)

OAKLAND - K Sebastian Janikowski kicked a 43-yard field goal as time expired to beat the Steelers 34-31. Pittsburgh dropped to 1-2 on the season.

S Ryan Clark's interception of QB Carson Palmer on the Raiders' first play of the game set the Steelers up at Oakland's 36-yard line. Seven plays later, QB Ben Roethlisberger found TE Heath Miller for a four-yard touchdown to put the Steelers up 7-0.

The Raiders responded on their next drive as RB Darren McFadden scored on a 64-yard run to tie the game 7-7. Late in the first quarter, Roethlisberger hooked up with Miller again for another four-yard touchdown to put the Steelers up 14-7.

Oakland tied the game 14-14 right after the two-minute warning when Palmer found WR Darius Heyward-Bey for a three-yard touchdown. But Pittsburgh took a 17-14 lead into halftime on K Shaun Suisham's 33-yard field goal.

The Steelers scored on their first drive of the second half to take a 24-14 lead when Roethlisberger found WR Mike Wallace for a 22-yard touchdown. Midway through the third guarter the Raiders cut the lead to 24-21 when Palmer found TE Richard Gordon for a one-vard touchdown.

Pittsburgh extended their lead 31-21 late in the third quarter when Roethlisberger found WR Antonio Brown for an 11-yard score. Roethlisberger finished with a game-high 384 passing yards and four touchdown passes.

Oakland scored the next 13 points. Palmer found WR Denarius Moore for a six-yard touchdown early in the fourth quarter to cut the lead 31-28. Janikowski connected from 32 yards out midway through the fourth quarter to tie the game 31-31. After the Raiders recovered a Steelers' fumble after the two-minute warning, Palmer led them down the field for Janikowski's game-winning kick.

#### **GAME SUMMARY**

STEELERS (1-2) Raiders (1-2)			2) 14 7	3 7	14 7	0 13	31 34
TEAM PIT OAK PIT OAK	Q 1 1 1 2	TIME 11:33 10:33 3:49 1:54	PLAY Miller 4-yd. pass from R McFadden 64-yd. run Miller 4-yd. pass from R Heyward-Bey 3-yd. pas	oethlisberg	er	DRIVE 7-36; 3:06 3-80; 1:00 12-81; 6:44 6-30; 2:26	SCORE 7-0 7-7 14-7 14-14
PIT PIT OAK PIT OAK OAK OAK	2 3 3 4 4 4	0:00 11:40 6:35 1:31 12:13 6:30 0:00	Suisham 33-yd. FG Wallace 22-yd. pass fro Gordon 1-yd. pass from A. Brown 11-yd. pass from Moore 6-yd. pass from F Janikowski 32-yd. FG Janikowski 43-yd. FG	m Roethlisb Palmer om Roethlisl	erger	9-64; 1:54 9-80; 3:20 10-48; 5:05 8-48; 5:04 11-80; 4:18 9-50; 4:15 9-49; 1:43	17-14 24-14 24-21 31-21 31-28 31-31 31-34

#### **TEAM STATISTICS**

	Steelers	Raiders
1st Downs 2	24 (6-18-0)	21 (4-15-2)
3rd Downs 8	3-14 (57%)	7-12 (58%)
4th Downs 2	2-2 (100%)	0-0 (0%)
Total Net Yards	s 433	321
Plays-Avg.	70-6.2	56-5.7
<b>Rushing Yards</b>	54	119
Rush AttAvg.	20-2.7	21-5.7
Passing Yards	379	202
AttCompInt.	49-36-0	34-24-1
Sacks By	1-7	1-5
Punts-Avg.	3-36.0	3-51.7
Penalties	10-81	3-25
Fumbles-Lost	4-2	0-0
Time of Poss.	36:15	23:45

#### INDIVIDUAL STATISTICS

RUSHING: Pit. - Redman 9-27; B. Batch 4-12; Roethlisberger 1-8; Rainey 2-7; Wallace 1-1; Dwyer 3-(-1). Oak. - McFadden 18-113, 1 TD; Palmer 2-5; Goodson 1-1.

PASSING: Pit. - Roethlisberger 36-49-0, 384, 4 TD. Oak. - Palmer 24-34-1, 209, 3 TD. RECEIVING: Pit. - Wallace 8-123, 1 TD; Miller 8-60, 2 TD; A. Brown 7-87, 1 TD; Sanders 3-33; Redman 3-24; Rainey 2-23; B. Batch 2-20; Cotchery 1-9; W. Johnson 1-4; Dwyer 1-1. Oak. - Moore 5-45, 1 TD; Myers 4-55; Reece 4-27; Hagan 3-30; Streater 2-22; Heyward-Bey 2-14, 1 TD; McFadden 2-2; Ausberry 1-13; Gordon 1-1, 1 TD.

#### Game #4

#### Pittsburgh 16, Philadelphia 14 Oct. 7, 2012 Heinz Field (64,737)

PITTSBURGH - K Shaun Suisham nailed a 34-yard field goal in the rain as time expired to lift the Steelers to a 16-14 victory against the Philadelphia Eagles at Heinz Field. It was Suisham's fifth career game-winning field goal and third as a Steeler.

After a scoreless first quarter, the Steelers found the end zone with five minutes left before the half. RB Rashard Mendenhall, in his first game of the 2012 season, scored on a 13-yard run to give the Steelers a 7-0 lead. It marked Mendehall's 30th career rushing touchdown, making him the fifth Steeler to reach 30 career rushing touchdowns in the regular season.

Seconds before halftime, Suisham connected on a 20-yard field goal. For the fourth consecutive game, the Steelers scored on their final drive before halftime, and Pittsburgh took a 10-0 lead into halftime.

The Eagles responded midway through the third quarter when QB Michael Vick found RB LeSean McCoy for a 15-yard touchdown to cut the lead 10-7. Suisham connected on a 34-vard field goal early in the fourth guarter to give the Steelers a 13-7 lead.

Philadelphia went 79 yards on 17 plays and took a 14-13 lead as Vick found TE Brent Celek for a two-yard touchdown. The Eagles controlled the football for more than eight minutes on the drive.

Pittsburgh took over with more than six minutes left in the game. QB Ben Roethlisberger then led the team on a 14-play, 64-yard drive to set up Suisham's game-winning kick. It marked the 25th time in Roethlisberger's career that he registered a fourth-quarter/ overtime game-winning drive.

The Steelers offensive line did not allow a sack and they paved the way for Steelers' rushers to gain a season-high 136 rushing yards. The Steelers defense forced a total of four fumbles and had two fumble recoveries. The defense forced three fumbles in the first half alone.

#### **GAME SUMMARY**

Eagles (3-2) STEELERS (2-2)			0 0	0 10	7 0	7 6	14 16
TEAM	Q	TIME	PLAY			DRIVE	SCORE
PIT	2	5:01	Mendenhall 13-yd	l, pass from Roeth	lisberaer	12-75: 7:21	7-0
PIT	2	0:06	Suisham 20-yd. F		J.	12-77; 2:28	10-0
PHI	3	6:32	McCoy 15-yd. pas	ss from Vick		8-80; 3:50	10-7
PIT	4	14:51	Suishám 34-yd. F			9-51; 4:25	13-7
PHI	4	6:33	Celek 2-yd. pass	from Vick		17-79; 8:18	13-14
PIT	4	0:00	Suisham 34-vd. F	G		14-64: 6:33	16-14

#### TEAM STATISTICS

	Eagles	Steelers
1st Downs	19 (7-9-3)	22 (6-14-2)
3rd Downs	4-10 (40%)	6-14 (43%)
4th Downs	2-2 (100%)	0-1 (0%)
Total Net Yard	s 246	343
Plays-Avg.	56-4.4	68-5.0
Rushing Yards	78	123
Rush AttAvg.	. 23-3.4	30-4.1
Passing Yards	168	220
AttCompInt.	30-20-0	38-22-0
Sacks By	0-0	3-7
Punts-Avg.	4-44.0	4-46.3
Penalties	5-35	9-106
Fumbles-Lost	4-2	3-0
Time of Poss.	26:29	33:31

#### **INDIVIDUAL STATISTICS**

RUSHING: Phi. - McCoy 16-53; Vick 5-16; Havili 1-5; B. Brown 1-4. Pit. - Mendenhall 13-68; Redman 13-41; Roethlisberger 3-14; Rainey 1-0.

PASSING: Phi. - Vick 20-30-0, 175, 2 TD. Pit. - Roethlisberger 22-38-0, 220, 1 TD. RECEIVING: Phi. - Maclin 5-39; D. Jackson 4-58; McCoy 4-27, 1 TD; Avant 3-34; Celek 3-9, 1 TD; Harbor 1-8. Pit. - A. Brown 7-86; Miller 4-41; Sanders 3-22; Mendenhall 3-33, 1 TD;

Wallace 2-17; Paulson 1-8; Cotchery 1-7;

Rainey 1-6.

## Game #5 Tennessee 26, Pittsburgh 23 Oct. 11, 2012 LP Field (69,143)

**NASHVILLE** – K Rob Bironas connected on a 40-yard field goal as time expired to lift the Tennessee Titans to a 26-23 victory over the Steelers at LP Field.

The Titans took the opening kickoff and drove 69 yards on nine plays and went up 3-0 on Bironas' 22-yard field goal. Pittsburgh tied the game midway through the first when **K Shaun Suisham** connected on a 29-yard field goal.

After forcing Tennessee to punt, the Steelers took over at their own 18-yard line. On the very first play, **QB Ben Roethlisberger** found **WR Mike Wallace** for an 82-yard touchdown. It was the fourth-longest passing play of Roethlisberger's career and second-longest reception of Wallace's career.

Bironas nailed a 38-yard field goal near the end of the first quarter to cut the Steelers lead 10-6. And at the very end of the first quarter, LB Tim Shaw blocked a **Drew Butler** punt to set the Titans up at the Steelers' one-yard line. RB Jamie Harper then scored from one-yard out to give the Titans a 13-10 lead.

Bironas added another field goal, a 47-yarder as the halftime whistle sounded, and the Titans took a 16-10 lead into halftime.

The only score in the third quarter came on Suisham's 28-yard field goal and the Steelers faced a 16-13 deficit heading into the fourth quarter. Early in the fourth, **RB Baron Batch** scored his first career touchdown on a one-yard run to give the Steelers a 20-16 lead.

On the Titans' ensuing drive, **LB Lawrence Timmons** stepped in front of a Matt Hasselbeck pass and picked it off setting the Steelers up in Titans' territory. Suisham then made a 52-yard field goal to extend the Steelers lead to 23-16.

Tennessee started their ensuing drive on their own 20-yard line. Hasselbeck then led the Titans on an 11-play, 80-yard drive that was capped off by a five-yard touchdown pass to WR Kenny Britt. With the game tied 23-23, Pittsburgh took over at their own 11-yard line. Roethlisberger led the team into Titans' territory where Suisham attempted a career-long 54-yard field goal. The kick fell short.

With 49 seconds left in the game, Hasselbeck drove Tennessee into Steelers' territory, setting up Bironas' gamewinning kick.

#### **GAME SUMMARY**

STEELERS (2-3)			3) 10	0	3	10	23
Titans (2-3)			6	10	0	10	26
TEAM TEN PIT PIT TEN TEN TEN PIT PIT PIT PIT FIN TEN TEN TEN TEN	Q 1 1 1 1 2 2 3 4 4 4 4 4	TIME 10:53 7:24 5:25 1:11 14:14 0:00 9:03 13:34 8:18 4:19 0:00	PLAY Bironas 22-yd. FG Suisham 29-yd. FG Wallace 82-yd. pass frc Bironas 38-yd. FG Bironas 47-yd. FG Suisham 28-yd. FG B. Balch 1-yd. run Suisham 25-yd. FG Britt 5-yd. pass from Hasse Bironas 44-yd. FG		er	DRIVE 9-69; 4:07 7-44; 3:29 1-82; 0:12 8-52; 4:14 2-1; 0:46 10-59; 1:31 11-65; 5:57 15-80; 6:42 5-14; 1:38 11-80; 3:59 5-33; 0:49	SCORE 0-3 3-3 10-3 10-6 10-13 10-16 13-16 23-16 23-23 23-26

### TEAM STATISTICS Steelers Tita

	Steelers	Titans
1st Downs	19 (3-14-2)	21 (3-16-2
3rd Downs	7-15 (47%)	9-16 (56%
4th Downs	0-0 (0%)	0-0 (0%
Total Net Yard	ds 412	359
Plays-Avg.	63-6.5	69-5.2
Rushing Yard	s 56	94
Rush AttAvg	. 22-2.5	22-4.3
Passing Yards	s 356	265
AttCompInt	. 40-24-1	44-25-1
Sacks By	3-25	1-7
Punts-Avg.	4-30.8	5-52.2
Penalties	4-50	5-45
Fumbles-Lost	0-0	2-0
Time of Poss.	29:57	30:03

#### INDIVIDUAL STATISTICS

RUSHING: Pit. – B. Batch 10-22, 1 TD; Redman 5-14; Roethlisberger 1-14; Mendenhall 6-6. Ten. – C. Johnson 19-91; Hasselbeck 1-2; Harper 2-1, 1 TD.

**PASSING:** Pit. – Roethlisberger 24-40-1, 363, 1 TD. Ten. – Hasselbeck 25-44-1, 290, 1 TD

RECEIVING: Pit. – Miller 6-67; Redman 4-105; Sanders 4-43; A. Brown 4-20; Wallace 2-94, 1 TD; Rainey 1-12; Mendenhall 1-11; Paulson 1-8; B. Batch 1-3. Ten. – Wright 6-71; Britt 4-62. 1 TD; Cook 4-54; C. Johnson 4-23; Washington 3-57; D. Williams 2-14; Thompson 1-5; Stevens 1-4.

## Game #6 Pittsburgh 24, Cincinnati 17 Oct. 21, 2012 Paul Brown Stadium (63,411)

**CINCINNATI** – Facing a third-and-seven with less than two minutes remaining in the game, **RB Jonathan Dwyer** sprinted up the middle for 32 yards to seal the Steelers' 24-17 victory over the Cincinnati Bengals at Paul Brown Stadium.

Pittsburgh scored on its opening possession to take a 3-0 lead on **K Shaun Suisham's** 42-yard field goal. On the ensuing kickoff, the Bengals took over at their own 20-yard line. QB Andy Dalton then led Cincinnati on a 15-play, 80-yard drive that was capped off with a five-yard touchdown run by RB Cedric Peerman to give the Bengals a 7-3 lead.

After a Kevin Huber punt was downed in Steelers' territory, Pittsburgh took over at its own 13-yard line. On the very first play, **QB Ben Roethlisberger** was sacked by DT Devon Still and DE Robert Geathers and fumbled the football. The Bengals recovered the ball and set up at the Pittsburgh eight-yard line. Dalton found WR A.J. Green for an eight-yard touchdown on the first play and the Bengals led 14-3.

Late in the second quarter, Suisham connected on a 47-yard field goal to cut the lead 14-6. On the Bengals' ensuing drive, LB LaMarr Woodley picked off Dalton to set the Steelers up at the Bengals 29-yard line. Roethlisberger then found TE Heath Miller for a nine-yard score. The Steelers then went for a two-point conversion, and Roethlisberger and Miller hooked up again for the two point-try and the teams entered halftime tied 14-14.

Cincinnati scored on its first drive of the second half to take a 17-14 lead when K Mike Nugent connected on a 48-yard field goal. It would be the last points the Bengals would score. Suisham would connect on a 42-yard field goal on the Steelers ensuing possession to tie the game 17-17.

The Steelers started a drive at their own 33-yard line late in the third quarter. Roethlisberger then led his team on an eight-play, 67-yard drive that was capped off by **RB Chris Rainey's** 11-yard touchdown run. It marked Rainey's first career touchdown.

After the Steelers made it 24-17, the Bengals had three more chances to tie the game but the Steelers defense forced Cincinnati to punt all three times on their final three drives.

#### **GAME SUMMARY**

7 0	24 17
DRIVE	SCORE
	3-0
15-80; 8:09	3-7
1-8; 0:05	3-14
10-60; 5:22	6-14
rpass) 6-29; 0:59	14-14
7-32; 3:51	14-17
6-37; 2:52	17-17
8-67; 4:42	24-17
	9-36; 4:34 15-80; 8:09 1-8; 0:05 10-60; 5:22 rpass) 6-29; 0:59 7-32; 3:51 6-37; 2:52

#### TEAM STATISTICS

	Steelers	Bengals
1st Downs 22	(10-12-0)	11 (6-5-0)
3rd Downs 10	-16 (63%)	5-13 (38%)
4th Downs	0-0 (0%)	1-1 (100%)
Total Net Yards	431	185
Plays-Avg.	70-6.2	49-3.8
Rushing Yards	167	80
Rush AttAvg.	29-5.8	21-3.8
Passing Yards	264	105
AttCompInt.	38-27-1	28-14-1
Sacks By	0-0	3-14
Punts-Avg.	3-40.0	6-51.8
Penalties	5-50	2-20
Fumbles-Lost	1-1	0-0
Time of Poss.	37:30	22:30

#### **INDIVIDUAL STATISTICS**

RUSHING: Pit. – Dwyer 17-122; Rainey 4-17, 1 TD; A. Brown 2-13; Wallace 2-7; W. Johnson 1-5; B. Batch 2-4; Roethlisberger 1 - (-1). Cin. – Green-Ellis 18-69; Sanu 1-7; Peerman 1-5, 1 TD; Dalton 1-(-1).

**PASSING:** Pit. – Roethlisberger 27-37-1, 278, 1 TD; A. Brown 0-1-0, 0. **Cin**. – Dalton 14-28-1, 105, 1 TD.

RECEIVING: Pit. – Wallace 8-52; A. Brown 7-96; Miller 6-53, 1TD; Sanders 2-40; Cotchery 1-20; Rainey 1-8; Paulson 1-7; W. Johnson 1-2. Cin. – Whalen 4-31; Sanu 3-27; Gresham 3-19; Hawkins 2-17; Green 1-8, 1 TD; Tate 1-3.

### Game #7 Pittsburgh 27, Washington 12

Oct. 28, 2012 Heinz Field (62,371)

**PITTSBURGH – RB Jonathan Dwyer** rushed for 107 yards and **QB Ben Roethlisberger** threw for three touchdowns, guiding the Steelers to a 27-12 victory over the Washington Redskins at Heinz Field. The Steelers improved to 4-3 on the season.

Pittsburgh took a 7-0 lead on its opening possession, marching 76 yards on 12 plays. Roethlisberger capped off the drive with a one-yard touchdown pass to **TE Leonard Pope**. The Steelers increased their lead 10-0 on their next drive on **K Shaun Suisham's** 48-yard field goal.

Early in the second quarter, Washington cut the lead 10-6 when QB Robert Griffin III found WR Santana Moss for a two-yard touchdown but the Redskins' extra point attempt was blocked by **DE Ziggy Hood**. It was the first time the Steelers blocked a PAT since 2003.

Midway through the second quarter, Roethlisberger connected with **TE Heath Miller** on a seven-yard touchdown reception to increase Pittsburgh's lead 17-6. With the touchdown, Miller tied former TE Elbie Nickel (37) for the most receiving touchdowns by a tight end in team history.

Suisham connected on a 27-yard field goal late in the second and the Steelers took a 20-6 lead into halftime. K Kai Forbath made a 48-yard field goal to cut the Steelers' lead to 20-9 on Washington's first possession of the second half.

Roethlisberger threw his final touchdown pass of the afternoon midway through the third quarter, finding **FB Will Johnson** for a one-yard score. The Redskins scored their final points of the afternoon on Forbath's 45-yard field goal.

The Steelers used a heavy dose of the run game throughout the second half, racking up 72 yards on 17 carries (4.2 avg.) Dwyer's final run of 13 yards put him over the century mark for the second-straight week.

Pittsburgh controlled the ball for more than 33 minutes and for the second time this season, the offensive line did not allow a quarterback sack. The defense held the Redskins' number-one rushing attack to just 86 yards and held Griffin III to 177 passing yards and a completion percentage of 47.1.

#### **GAME SUMMARY**

STEE				6 10	3 7	3 0	12 27
TEAM PIT PIT WAS PIT PIT WAS PIT WAS	Q 1 1 2 2 2 3 3 4	7:55 2:49 11:33 6:17 1:56 11:52 5:13 12:06	PLAY Pope 1-yd. pass from Suisham 48-yd. FG Moss 2-yd. pass from Miller 7-yd. pass from Suisham 27-yd. FG Forbath 48-yd. FG W. Johnson 1-yd. pass Forbath 45-yd. FG	Griffin (kick b Roethlisberge	locked) er	DRIVE 12-76; 7:05 5-42; 2:59 13-80; 6:16 10-74; 5:16 6-46; 2:13 7-49; 3:08 11-80; 6:39 9-15; 4:02	SCORE 7-0 10-0 10-6 17-6 20-6 20-9 27-9 27-12

IEA	iics	
	Redskins	Steelers
1st Downs	17 (6-10-1)	25 (7-16-2)
3rd Downs	3-12 (25%)	4-14 (36%)
4th Downs	2-3 (67%)	1-2 (50%)
Total Net Yard	ds 255	355
Plays-Avg.	57-4.5	61-5.8
Rushing Yard	s 86	140
Rush AttAvg	j. 21-4.1	27-5.2
Passing Yard	s 169	215
AttCompInt	. 35-16-0	43-24-0
Sacks By	1-7	1-8
Punts-Avg.	4-37.8	3-50.7
D 111	7 55	0.00

7-55

26:47

1-0

3-20

33.13

0 - 0

#### **INDIVIDUAL STATISTICS**

RUSHING: Was. – Morris 13-59; D. Young 1-10; Morgan 1-9; Griffin 6-8. Pit. – Dwyer 17-107; Rainey 4-26; Roethlisberger 2-6; B. Batch 4-1

**PASSING:** Was. – Griffin 16-34-0, 177, 1 TD; Morgan 0-1-0, 0. **Pit.** – Roethlisberger 24-33-0, 222, 3 TD; Sanders 0-0-0, 0.

RECEIVING: Was. – Morgan 5-46; Paulsen 4-43; Moss 4-21, 1 TD; Paul 1-37; Hankerson 1-16; Briscoe 1-14. Pit. – Wallace 7-62; Miller 4-46, 1 TD; A. Brown 4-38; Sanders 3-56; W. Johnson 2-8, 1 TD; B. Batch 1-8; Dwyer 1-8; Pope 1-1, 1 TD; Rainey 1-(-5).

## Game #8 Pittsburgh 24, New York Giants 20 Nov. 4, 2012 MetLife Stadium (80,991)

**EAST RUTHERFORD, N.J. – RB Isaac Redman** scored on a one-yard run with four minutes left in the game to seal the Steelers 24-20 victory over the New York Giants at MetLife Stadium. The Steelers improved to 5-3 on the season with the win.

After a scoreless first quarter, the Steelers took a 7-0 lead early in the second quarter. **QB Ben Roethlisberger** found **WR Emmanuel Sanders** for a four-yard touchdown pass that capped off an 11-play, 58-yard drive.

The Giants then scored 14-consecutive points in less than seven minutes. RB Andre Brown scored on a one-yard run to tie the game 7-7. And on the Steelers ensuing drive, Roethlisberger fumbled and Giants' LB Michael Boley returned it 70 yards for a touchdown.

Pittsburgh cut the lead 14-10 when **K Shaun Suisham** connected on a 30-yard field goal as the halftime whistle sounded.

The Giants extended their lead 17-10 on K Lawrence Tynes' 50-yard field goal midway through the third quarter. Tynes added a 23-yard field goal late in the fourth quarter to give New York a 20-10 lead but it would be the last points the Giants would score.

Early in the fourth quarter, Roethlisberger found **WR Mike Wallace** in the middle of the field and Wallace raced past defenders for a 51-yard touchdown. It marked Wallace's 25<sup>th</sup> career reception of 25+ yards and the 15<sup>th</sup> that went for a touchdown.

The Steelers defense forced a three-and-out on the Giants' ensuing drive. **WR Emmanuel Sanders** then returned a punt 63 yards to set the Steelers up at the Giants' 12-yard line. The Steelers drive stalled and the team set up for a field goal. Pittsburgh went for the fake but the Giants stopped them short of the goal line.

Pittsburgh's defense forced another Giants' three-and-out. And on the Steelers next possession, the team drove 51 yards on nine plays for the game-winning touchdown.

Entering the game, the Giants had outscored their opponents by 42 points in the fourth quarter. The Steelers defense didn't allow the Giants to score and the Steelers offense put up 14 points. After only being sacked six times all season, the Steelers defense brought down Giants' QB Eli Manning twice.

### GAME SUMMARY

Giants (6-3)			•	0	14	6	0	20
	TEAM PIT NYG	<b>Q</b> 2 2	<b>TIME</b> 12:09 7:01	PLAY Sanders 4-yd. pass fr A. Brown 1-yd. run	om Roethlisberg	er	<b>DRIVE</b> 11-58; 5:54 8-72; 5:08	SCORE 7-0 7-7
	NYG PIT	2	5:11 0:00	Boley 70-yd. fumble r Suisham 30-yd. FG	eturn		: 4-47: 0:31	7-14 10-14
	NYG	3	8:25	Tyned 50-yd. FG			9-61; 4:37	10-17
	NYG	3	1:32	Tynes 23-yd. FG	D		9-28; 5:37	10-20
	PIT PIT	4	14:05 4:02	Wallace 51-yd. pass f Redman 1-yd. run	irom koetulisber	yei	5-75; 2:27 9-51: 4:53	17-20 24-20
							, 1100	0

TEAM STATISTICS						
	Steelers	Giants				
1st Downs	22 (9-12-1)	13 (4-6-3)				
3rd Downs	6-13 (46%)	2-10 (20%)				
4th Downs	1-2 (50%)	0-0 (0%)				
Total Net Yar	ds 349	182				
Plays-Avg.	69-5.1	48-3.8				
Rushing Yard	ls 158	68				
Rush AttAvg	<b>35-4.5</b>	22-3.1				
Passing Yard	s 191	114				
AttCompInt	t. 30-21-1	24-10-1				
Sacks By	2-11	4-25				
Punts-Avg.	4-41.3	5-47.4				
Penalties	6-119	7-40				
Fumbles-Los	t 2-1	1-0				

35.15

24.45

Time of Poss.

CTEEL EDC /E 2\

#### **INDIVIDUAL STATISTICS**

RUSHING: Pit. – Redman 26-147, 1 TD; B. Batch 2-7; Rainey 1-4; W. Johnson 1-2; Roethlisberger 4-(-1); Suisham 1(-1).

NYG – Bradshaw 15-48; A. Brown 7-20, 1 TD. PASSING: Pit. – Roethlisberger 21-30-1, 216, 2 TD. NYG – Manning 10-24-1, 125.

RECELVING: Pit. – Cotchery 4-50; Miller 4-48; Wallace 3-66, 1 TD; Sanders 2-20, 1 TD; A. Brown 2-19; Redman 2-4; Rainey 2-(-3); Paulson 1-7; W. Johnson 1-5. NYG – Cruz 5-67; Bennett 3-40; Nicks 1-10; Hynoski 1-8.

Penalties

Fumbles-Lost

Time of Poss.

## Game #9 Pittsburgh 16, Kansas City 13 Nov. 12, 2012 Heinz Field (57,644)

PITTSBURGH – LB Lawrence Timmons intercepted QB Matt Cassel on the second play of overtime and K Shaun Suisham booted a 23-yard field goal one play later as the Steelers overcame a sluggish game to capture a 16-13 victory over the visiting Kansas City Chiefs. The Steelers improved to 6-3 on the year and won their fourth straight game, including their record 15th consecutive win on Monday Night Football.

The Steelers struggled most of the night getting in sync on a cold, rainy night at Heinz Field. Pittsburgh fell behind 10-0 early in the second quarter after a pair of Kansas City scores. The offense was able to respond and knot the score at 10-10 by the half as Suisham connected on 35-yard field goal and **QB Ben Roethlisberger** hit **WR Mike Wallace** for a seven-yard touchdown.

Pittsburgh suffered a significant injury in the third quarter, though, as Roethlisberger was taken from the game with a right shoulder injury. He did not return, and **QB Byron Leftwich** finished the game. Leftwich, in his first action of the season, was 7-of-14 for 73 yards.

Suisham added his second of three field goals in the game with 12:37 remaining in the contest to give Pittsburgh a 13-10 lead. However, the Chiefs were able to tie the game and force overtime as K Ryan Succop booted a 46-yard, game-tying field goal as time expired in the fourth quarter.

Suisham finished the game 3-for-3 in field goals on a night when both offenses struggled. Both teams managed 14 first downs but the Steelers were just 6-of-16 on third downs while Kansas City was a mere 2-of-13 on such downs.

**S Ryan Clark** led the Steeler with 10 tackles before leaving the game in the fourth quarter with a possible concussion. Timmons added seven tackles, one interception and two passes defensed in the win.

#### **GAME SUMMARY**

0

STE	ELE	RS (6-	3)	0	10	0	3	3	16
TEAI KC KC PIT PIT PIT KC PIT	1 2 2 2 4 4	TIME 8:37 14:20 9:02 3:16 12:37 0:00	PLAY Charles 12-yd Succop 22-yd Suisham 35-y Wallace 7-yd. p Suisham 31-y Succop 46-yd Suisham 23-y	l. FG d. FG ass fro d. FG l. FG	om Roethlisb	,	am kick)	DRIVE 4-70; 1:46 4-6; 1:47 11-43; 5:18 7-50; 3:46 11-73; 6:06 9-52; 1:51 1-0; 0:04	SCORE 0-7 0-10 3-10 10-10 13-10 13-13 16-13

#### **TEAM STATISTICS**

Chiefs (1-8)

	Chiefs	Steelers
1st Downs 1	4 (7-7-0)	14 (3-8-3)
3rd Downs 2-	13 (15%)	6-16 (38%)
4th Downs 1-1	1 (100%)	0-1 (0%)
Total Net Yards	290	249
Plays-Avg.	63-4.6	62-4.0
Rushing Yards	142	95
Rush AttAvg.	35-4.1	29-3.3
Passing Yards	148	154
AttCompInt.	26-11-1	32-16-0
Sacks By	1-3	2-6
Punts-Avg.	8-42.1	6-42.7
Penalties	6-76	2-19
Fumbles-Lost	1-0	3-1
Time of Poss.	29:18	31:37

#### INDIVIDUAL STATISTICS

13

RUSHING: K.C. - Charles 23-100, 1 TD; Hillis 10-30; Cassel 2-12. Pit. - Dwyer 19-56; Redman 8-21; Roethlisberger 1-14; Sanders

**PASSING:** K.C. – Cassel 11-26-1, 154. **Pit.** – Roethlisberger 9-18-0, 84, 1 TD; Leftwich 7-14-0, 73

RECEIVING: K.C. – Bowe 4-55; Moeaki 3-68; McCluster 2-18; Baldwin 1-11; Hillis 1-2. Pit. – Miller 4-47; Wallace 3-14, 1 TD; Sanders 2-30; Redman 2-18; Paulson 2-15; Cotchery 1-22; Johnson 1-7; Dwyer 1-4.

#### **Game #10**

Baltimore 13, Pittsburgh 10 Nov. 18, 2012 Heinz Field (63,446)

**PITTSBURGH** – The Ravens converted two field goals and WR Jacoby Jones returned a punt 63 yards for a touchdown to beat the Steelers 13-10 at Heinz Field. The Steelers fell to 6-4 on the season and the Ravens improved to 8-2.

It only took the Steelers two plays to score their first touchdown. **QB Byron Leftwich**, starting in place of injured **QB Ben Roethlisberger**, led the team 80 yards on just two plays to take a 7-0 lead. Leftwich capped off the drive with a career-long 31-yard touchdown run.

Pittsburgh held the Ravens to a three-and-out and forced a punt on their first possession. On the Steelers' ensuing drive, Leftwich found **WR Mike Wallace** for a 15-yard gain on a third-and-10 but Wallace was stripped of the football by CB Chris Johnson. S Ed Reed picked up the fumble and returned it to the Steelers' 14-yard line. The Steelers defense forced another Ravens three-and-out but K Justin Tucker connected on a 26-yard field goal to cut the lead to 7-3.

Late in the first quarter, Jones returned Drew Butler's punt 63 yards for a touchdown. It marked Jones' third return for a touchdown on the season. Baltimore looked to extend its lead early in the second quarter but Tucker's 41-yard attempt sailed to the right. Neither team scored points in the second quarter and the Ravens took a 10-7 lead into halftime.

Pittsburgh forced another Baltimore three-and-out on the Ravens first possession of the second half. On the Steelers first drive of the second half, Leftwich led the team into Ravens' territory. But on a third-and-eight, Leftwich's pass that was intended for **WR Emmanuel Sanders** was picked off by CB Corey Graham.

Tucker connected from 39 yards out on the Ravens' ensuing drive to give the Ravens a 13-7 lead. **K Shaun Suisham** made a 22-yard field goal late in the third quarter to cut the lead 13-10. But it would be the closest the Steelers would get.

The Steelers outgained the Ravens 311-to-200 in total net yards and Steelers' rushers outgained the Ravens 134-to-47 on the ground. For the 33<sup>rd</sup> consecutive game, the Steelers held their opponent to less than 300 net passing yards in a game.

#### **GAME SUMMARY**

Raver STEE		` '	10 4) 7	0 0	3 3	0 0	13 10
	<b>Q</b> 1	<b>TIME</b> 14:17	PLAY Leftwich 31-yd. run			<b>DRIVE</b> 2-80; 0:43	SCORE 7-0
BAL	1	8:22	Tucker 26-yd. FG			4-4; 2:09	7-3
BAL	1	3:16	J. Jones 63-yd. punt return			;	7-10
BAL	3	6:49	Tucker 39-yd. FG			8-41; 2:38	7-13
PIT	3	0:34	Suisham 22-vd. FG			12-80: 6:15	10-13

#### TEAM STATISTICS

Ravens	Steelers
12 (4-7-1)	17 (5-10-2)
3-14 (21%)	5-17 (29%)
0-0 (0%)	0-1 (0%)
s 200	311
57-3.5	69-4.5
47	134
23-2.0	27-5.0
153	199
32-20-0	39-18-1
3-24	2-11
8-46.5	8-44.6
4-68	6-43
2-0	3-2
27:09	32:51
	12 (4-7-1) 3-14 (21%) 0-0 (0%) 5 200 57-3.5 47 23-2.0 153 32-20-0 3-24 8-46.5 4-68 2-0

#### **INDIVIDUAL STATISTICS**

**RUSHING: Bal.** – Rice 20-40; Pierce 2-8; Flacco 1-(-1). **Pit.** – Dwyer 12-55; Mendenhall 11-33; Leftwich 1-31, 1 TD; Gilreath 1-7; Redman 1-5; B. Batch 1-3.

PASSING: Bal. – Flacco 20-32-0, 164. Pit. – Leftwich 18-39-1, 201.

RECEIVING: Bal. – Boldin 8-79; Rice 5-53; Dickson 2-8; J. Jones 2-1; Pierce 1-11; Smith 1-7; Pitta 1-5. Pit. – Wallace 4-26; Sanders 3-82; Dwyer 3-26; Mendenhall 3-17; Cotchery 2-22; Miller 2-22; Paulson 1-6.

Cleveland 20, Pittsburgh 14 Nov. 25, 2012 Cleveland Browns Stadium (69,661)

**CLEVELAND** – The Steelers could not overcome a seasonhigh eight turnovers (five fumbles and three interceptions) and fell to the Cleveland Browns, 20-14, at Cleveland Browns Stadium.

Pittsburgh's defense got off to a quick start. On the Browns' first drive of the game, **DE Brett Keisel** tipped QB Brandon Weeden's pass, and **LB Lawrence Timmons** picked it off and returned in 53 yards for a touchdown to give the Steelers a 7-0 lead. It marked Timmons' third interception of the season, which is a career high.

The Steelers' defense held the Browns to a three-and-out on their next drive, and the Steelers' offense, led by veteran **QB Charlie Batch**, took over from their own 41-yard line. But two plays later, **RB Rashard Mendenhall** fumbled, which gave the Browns the ball in Steelers' territory. Seven plays later, the Browns cut the lead 7-3 on K Phil Dawson's 28-yard field goal.

Early in the second quarter, the Steelers faced a third-and-19 from their own five-yard line. **RB Isaac Redman** took a handoff and fumbled, setting the Browns up at the Steelers' 10-yard line. Three plays later, Weeden found TE Cameron Jordan for a five-yard touchdown to give the Browns a 10-7 lead.

Midway through the second quarter, Weeden led the Browns on a 10-play, 44-yard drive that ended with a 32-yard Phil Dawson field goal to extend Cleveland's lead 13-7. On the Steelers' ensuing drive, **RB Jonathan Dwyer** fumbled. Pittsburgh's defense forced the Browns to punt on the ensuing drive, and the Steelers took over with less than two minutes remaining in the half.

Batch then led the Steelers on a nine-play, 84-yard drive that was capped off with a one-yard touchdown run by **RB Chris Rainey** with only one second left. It marked Rainey's second career touchdown, and the Steelers took a 14-13 lead into halftime.

Midway through the third quarter, Batch was intercepted by CB Sheldon Brown. Three plays later, RB Trent Richardson scored on a 15-yard run to give the Browns a 20-14 lead, and ultimately the win. The Steelers had opportunities to capture the go-ahead score, but the Steelers turned the ball over four more times in the fourth quarter.

#### **GAME SUMMARY**

STEELERS (6-5 Browns (3-8)			•	5) 7 3	7 10	0 7	0 0	14 20
	TEAM PIT	<b>Q</b> 1	<b>TIME</b> 13:49	PLAY Timmons 53-yd. interce	eption return		DRIVE ;	SCORE 7-0
	CLE	1	8:25	Dawson 28-yd. FG			7-33; 3:13	7-3
	CLE	2	12:20	Cameron 5-yd. pass fro	m Weeden		3-10; 1:21	7-10
	CLE	2	3:26	Dawson 32-yd. FG			10-44; 5:34	7-13
	PIT	2	0:01	Rainey 1-yd. run			9-84; 1:50	14-13
	CLE	3	5:19	Richardson 15-yd. run			3-31; 1:46	13-20

TEAMSTATISTICS						
	Steelers	Browns				
1st Downs	13 (1-10-2)	14 (3-10-1)				
3rd Downs	1-9 (11%)	3-16 (19%)				
4th Downs	0-0 (0%)	0-0 (0%)				
Total Net Yard	ls 242	238				
Plays-Avg.	55-4.4	64-3.7				
Rushing Yards	s 49	108				
Rush AttAvg	. 20-2.5	34-3.2				
Passing Yards	193	130				
AttCompInt.	. 34-20-3	26-17-1				
Sacks By	4-28	1-6				

6-45.8

9-68

8-5

10-38.3

10-90

33:30

0-0

#### INDIVIDUAL STATISTICS

RUSHING: Pit. – Dwyer 9-19; Rainey 5-17, 1 TD; Redman 2-7; Mendenhall 4-6 Cle. – Richardson 29-85, 1 TD; Hardesty 2-14; Weeden 2-8; Benjamin 1-1.

PASSING: Pit. – C. Batch 20-34-3, 199.
Cle. – Weeden 17-26-1, 158, 1 TD.

RECEIVING: Pit. – Miller 6-63; Sanders 5-75; Rainey 4-15; Dwyer 2-9; Redman 1-15; W. Johnson 1-13; Wallace 1-9.
Cle. – Gordon 4-60; Richardson 4-27;

Massaquoi 3-27; Watson 3-26; Cameron 2-12;

#### **Game #12**

Pittsburgh 23, Baltimore 20 Dec. 2, 2012 M&T Bank Stadium (71,442)

**BALTIMORE – K Shaun Suisham** nailed a 42-yard field goal as time expired to lift the Steelers to a 23-20 victory over the Baltimore Ravens at M&T Bank Stadium. The win snapped the Ravens' 15-game home winning streak and 12-game AFC North winning streak.

Suisham nailed a 46-yard field goal to give the Steelers a 3-0 lead, capping off an 11-play, 48-yard drive on Pittsburgh's first possession. The Ravens tied the game, 3-3, on K Justin Tucker's 45-yard field goal early in the second quarter. Tucker added a 23-yard field goal midway through the second quarter to give Baltimore a 6-3 lead.

The Steelers marched into Ravens' territory on their ensuing drive, but CB Corey Graham picked off **WR Antonio Brown's** pass on a trick play. **QB Joe Flacco** then led the team on a four-play, 69-yard drive that was capped off by a 28-yard touchdown pass to WR Anquan Boldin. Suisham added a 41-yard field goal prior to halftime and the Steelers trailed 13-6 going into the break.

Pittsburgh tied the game 13-13 on its first drive of the second half. **QB Charlie Batch** led the team on a seven-play, 78-yard drive and threw a key block on **RB Jonathan Dwyer's** 16-yard touchdown run. Midway through the third, the Ravens took a 20-13 lead when RB Ray Rice scored on a 34-yard touchdown run.

**LB James Harrison** sacked and stripped Flacco early in the fourth quarter. The Steelers took over in Ravens' territory and tied the game 20-20 when Batch found **TE Heath Miller** for a seven-yard touchdown pass midway through the fourth quarter. It was Miller's 38th career receiving touchdown, giving him the team's all-time record for receiving touchdowns by a tight end.

Pittsburgh held the Ravens on their next possession and forced a punt. Batch and the Steelers took over at their own 15-yard line. Batch then led the team on a 12-play, 61-yard drive that took up the remaining 6:14 left in the game. Suisham's gamewinning kick was the seventh of his career, the third this season and the fifth as a Steeler.

#### **GAME SUMMARY**

Ravens (9-3)			•	,	3	7	0	23 20
	TEAM PIT	<b>Q</b> 1	<b>TIME</b> 7:12	PLAY Suisham 46-yd. FG			<b>DRIVE</b> 11-48; 5:30	SCORE 3-0
	BAL	2	13:52	Tucker 45-yd. FG			10-40; 4:30	3-3
	BAL	2	9:34	Tucker 23-yd. FG			8-54; 2:29	3-6
	BAL	2	3:16	Boldin 28-yd. pass from Fla	CCO		4-69; 2:00	3-13
	PIT	2	0:32	Suisham 41-yd. FG			9-37; 2:44	6-13
	PIT	3	11:05	Dwyer 16-yd. run			7-78; 3:55	13-13
	BAL	3	4:50	Rice 34-yd. run			6-63; 2:10	13-20
	PIT	4	7:24	Miller 7-yd. pass from Batch			4-27; 2:17	20-20
	PIT	4	0:00	Suisham 42-yd. FG			12-61; 6:14	23-20

<b>TF</b> A	мет	ATIST	100
^	$\mathbf{w} > \mathbf{r}$	•	

CTEEL EDC /7 E

	Steelers	Ravens
1st Downs 1	9 (6-12-1)	19 (6-11-2)
3rd Downs 5	-13 (38%)	3-11 (27%)
4th Downs	0-0 (0%)	0-0 (0%)
Total Net Yards	366	288
Plays-Avg.	65-5.6	58-5.0
Rushing Yards	96	111
Rush AttAvg.	26-3.7	21-5.3
Passing Yards	270	177
AttCompInt.	37-25-2	34-16-1
Sacks By	3-11	2-6
Punts-Avg.	4-38.5	5-50.6
Penalties	4-50	8-70
Fumbles-Lost	2-1	1-1
Time of Poss.	34:21	25:39

#### **INDIVIDUAL STATISTICS**

**RUSHING:** Pit. – Dwyer 16-49, 1 TD; Redman 9-43; A. Brown 1-4. **Bal.** – Rice 12-78, 1 TD; Pierce 8-34; Flacco 1-

(-1). PASSING: Pit. – C. Batch 25-36-1, 276, 1 TD; A. Brown 0-1-1, 0. Bal. – Flacco 16-34-1, 188,

RECEIVING: Pit. – Miller 5-97, 1 TD; Sanders 5-60; A. Brown 5-58; Wallace 5-44; Dwyer 3-8; W. Johnson 2-9. Bal. – Boldin 5-81, 1 TD; Leach 4-40; T. Smith 3-33; Pitta 1-19; J. Jones 1-5; Rice 1-5; Pierce 1-5.

Punts-Avg.

Fumbles-Lost

Time of Poss.

Penalties

San Diego 34, Pittsburgh 24 Dec. 9, 2012 Heinz Field (61,359)

**PITTSBURGH** – QB Philip Rivers threw for 200 yards and three touchdowns, lifting the visiting San Diego Chargers to a 34-24 victory over the Steelers at Heinz Field. The Steelers dropped to 7-6 on the season.

San Diego scored the first 13 points of the contest. Late in the first quarter, K Nick Novak connected on a 51-yard field goal to give the Chargers a 3-0 lead. Late in the second quarter, Rivers found WR Danario Alexander down the sideline for a 39-yard touchdown to give San Diego a 10-0 lead. With just 50 seconds left in the half, Novak drilled a 39-yard field goal to give the Chargers a 13-0 lead.

The Steelers managed to cut the lead to 13-3 when **K Shaun Suisham** connected on a 49-yard field goal at the end of the first half. On the Chargers first drive of the second half, Rivers led the team on a 17-play, 78-yard drive that took 9:32 off the clock. Rivers capped off that drive with a three-yard pass to WR Malcom Floyd, and San Diego took a 20-3 lead.

On Pittsburgh's ensuing drive, QB Ben Roethlisberger attempted to throw a screen pass to WR Antonio Brown but the ball ricocheted off TE David Paulson and rolled into the endzone. CB Quentin Jammer recovered the ball in the endzone for the touchdown and the Chargers took a 27-3 lead.

Roethlisberger found **WR Mike Wallace** on the Steelers' ensuing possession for a 40-yard touchdown pass to cut the lead 27-10. It was Wallace's 26<sup>th</sup> career reception of 40+ yards and the 16<sup>th</sup> that has gone for a touchdown.

The Steelers held the Chargers on their next drive and forced them to punt. But Roethlisberger threw an interception to Chargers' LB Bront Bird on the second play of the drive. Rivers then threw his third touchdown pass of the game, a 15-yarder to Alexander, and San Diego led 34-10.

Roethlisberger threw an 11-yard touchdown pass to Wallace midway through the fourth to cut the lead 34-17, and Roethlisberger threw a one-yard touchdown to Brown with less than a minute remaining.

#### **GAME SUMMARY**

Chargers (5-8) 3 10 1						7	34
STEE	LE	RS (7-	6) 0	3	7	14	24
TEAM	Q	TIME	PLAY			DRIVE	SCORE
SD	1	3:06	Novak 51-yd. FG			12-36; 6:09	0-3
SD	2	3:40	Alexander 39-yd. pass	from Rivers		3-48; 1:38	0-10
SD	2	0:50	Novak 39-yd. FG			8-26; 1:08	0-13
PIT	2	0:00	Suisham 49-yd. FG			7-59; 0:50	3-13
SD	3	5:28	Floyd 3-yd. pass from	Rivers		17-78; 9:32	3-20
SD	3	5:16	Jammer fumble recove	ery in end zone	:	;	3-27
PIT	3	2:33	Wallace 40-yd. pass fro	om Roethlisbe	rger	7-80; 2:43	10-27
SD	4	9:46	Alexander 15-yd. pass	from Rivers		2-17; 0:39	10-34
PIT	4	6:07	Wallace 11-yd. pass fro	om Roethlisbe	rger	10-81; 3:39	17-34
PIT	4	0:58	A. Brown 1-yd. pass fro	om Roethlisbe	rger	6-44; 1:35	24-34

#### **TEAM STATISTICS**

	Chargers	Steelers
1st Downs 1	19 (4-14-1)	18 (3-14-1)
3rd Downs 12	2-22 (55%)	5-13 (38%)
4th Downs	I-1 (100%)	0-1 (0%)
Total Net Yards	s 294	340
Plays-Avg.	79-3.7	61-5.6
Rushing Yards	94	69
Rush AttAvg.	36-2.6	17-4.1
Passing Yards	200	271
AttCompInt.	42-21-0	42-22-1
Sacks By	2-14	1-0
Punts-Avg.	7-37.4	7-47.4
Penalties	6-51	8-52
Fumbles-Lost	0-0	2-1
Time of Poss.	36:46	23:14

#### INDIVIDUAL STATISTICS

RUSHING: SD- Mathews 25-65; Brown 2-17; McClain 3-4; Weddle 1-4; Rivers 3-3; Battle 2-1.Pit. - Dwyer 8-32; Roethlisberger 5-31; Rainey 1-6; Redman 2-0; Wallace 1-0.

PAŚSING: SD – Rivers 21-41-0, 200, 3 TD; Alexander 0-1-0, 0. Pit. – Roethlisberger 22-42-1, 285, 3 TD.

RECEIVING: SD – Alexander 7-88, 2 TD; Spurlock 7-64; Gates 3-31; Floyd 3-10, 1 TD; R. Brown 1-7. Pit. – Wallace 7-112, 2 TD; Miller 5-66; A. Brown 4-35, 1 TD; Dwyer 3-18; Sanders 2-36; Burress 1-18.

#### **Game #14**

Dallas 27, Pittsburgh 24 (OT) Dec. 16, 2012 Cowboys Stadium (95,595)

**ARLINGTON** – CB Brandon Carr's interception of **QB Ben Roethlisberger** set up K Dan Bailey's game-winning 21-yard field goal in overtime, lifting the Cowboys to a 27-24 victory over the Steelers.

The Cowboys scored the first 10 points of the contest. Bailey connected on a 50-yard field goal midway through the first quarter to give Dallas a 3-0 lead. Early in the second quarter, QB Tony Romo found TE Jason Witten for a 17-yard touchdown pass to give the Cowboys a 10-0 lead.

Pittsburgh responded with 10 unanswered points. First, **K Shaun Suisham** nailed a 32-yard field goal midway through the second quarter to cut the lead 10-3. And prior to halftime, Roethlisberger found **TE Heath Miller** for a 30-yard touchdown to tie the game at 10-10.

Romo found WR Dez Bryant for a 24-yard touchdown pass midway through the third quarter to give the Cowboys a 17-10 lead. But on the Steelers' ensuing drive, Roethlisberger found **WR Mike Wallace** for a 60-yard completion, which set up another Steelers touchdown. **RB Jonathan Dwyer** scored from one-yard out to tie the game 17-17.

Early in the fourth quarter, Pittsburgh took a 24-17 lead when Roethlisberger found **WR Antonio Brown** for a seven-yard touchdown. The Steelers defense forced the Cowboys to punt on their next drive. On the punt return, Brown was stripped of the ball and the Cowboys took over in Steelers' territory.

Romo then led the Cowboys on a seven-play drive that was capped off by RB DeMarco Murray's three-yard touchdown run to tie the game 24-24. Both teams possessed the ball late in the game but were unable to capitalize and the game went into overtime.

The Steelers won the toss in overtime and elected to receive. On the second play of overtime, Roethlisberger's pass was picked off by Carr and returned to the Pittsburgh one-yard line. Bailey then made the game-winning kick two plays later.

#### **GAME SUMMARY**

Cowboys (8-6)				3	7	7	7	3	27
TEAM	Q	TIME	PLAY					DRIVE	SCORE
DAL	1	8:36	Bailey 50-yd.	FG				10-56; 4:31	0-3
DAL	2	11:02	Witten 17-yd.	pass	from Romo			5-58; 2:40	0-10
PIT	2	6:03	Suisham 32-y	yd. FG	i			12-66; 4:59	3-10
PIT	2	0:34	Miller 30-yd. p	oass fr	om Roethlis	berger		7-73; 1:37	10-10
DAL	3	6:03	Bryant 24-yd.	pass	from Romo			9-80; 5:32	10-17
PIT	3	4:16	Dwyer 1-yd. r	un				3-60; 1:47	17-17
PIT	4	12:37	A. Brown 7-yo	d. pass	s from Roeth	ılisberger		7-78; 3:16	24-17
DAL	4	6:55	Murray 3-yd. r	un				7-44; 3:08	24-24
DAL	OT	13:36	Bailey 21-yd.	FG				2-(-2); 0:39	24-27

#### **TEAM STATISTICS**

STEEL EDS (7-7)

	Steelers	Cowboys
1st Downs 2	0 (2-17-1)	23 (6-17-0)
3rd Downs 5	-12 (42%)	4-11 (36%)
4th Downs	0-0 (0%)	0-0 (0%)
Total Net Yards	388	415
Plays-Avg.	61-6.4	64-6.5
Rushing Yards	69	87
Rush AttAvg.	17-4.1	21-4.1
Passing Yards	319	328
AttCompInt.	40-24-1	42-30-0
Sacks By	1-13	4-20
Punts-Avg.	6-43.0	6-48.0
Penalties	0-0	8-61
Fumbles-Lost	2-1	1-1
Time of Poss.	27:00	34:24

#### **INDIVIDUAL STATISTICS**

**RUSHING:** Pit. – Redman 3-30; Dwyer 9-22, 1 TD; Rainey 3-15; Roethlisberger 2-2. **Dal.** – Murray 14-81, 1 TD; Jones 3-10; Romo 4-(-4).

PASSING: Pit. – Roethlisberger 24-40-1, 339, 2 TD. Dal. – Romo 30-42-0, 341, 2 TD. RECEIVING: Pit. – A. Brown 8-76, 1 TD; Miller 7-92, 1 TD; Wallace 4-95; W. Johnson 2-34; Cotchery 2-28; Redman 1-14. Dal. – Austin 7-79; Witten 5-43, 1 TD; Bryant 4-59, 1 TD; Harris 4-46; Murray 4-31; Hanna 2-45; Beasley 2-14; Vickers 1-15; Ogletree 1-9.

24

Cincinnati 13, Pittsburgh 10 Dec. 23, 2012 Heinz Field (63,236)

**PITTSBURGH** – K Josh Brown connected on a 43-yard field goal with four seconds left in regulation, lifting the Cincinnati Bengals to a 13-10 victory over the Steelers at Heinz Field.

The Bengals took a 7-0 lead late in the first quarter when CB Leon Hall stepped in front of **QB Ben Roethlisberger's** pass and returned it 17 yards for a touchdown. The Steelers marched right down the field on their ensuing drive but **K Shaun Suisham** missed a 24-yard field goal attempt.

With less than four minutes to go in the half, Cincinnati took over at the Pittsburgh 42-yard line. Brown made a 41-yard field goal to cap off the drive, and the Bengals increased their lead to 10-0. On the second play of the Steelers ensuing drive, **QB Ben Roethlisberger** found **WR Antonio Brown** streaking down the sideline for a 60-yard touchdown, and the Steelers went into halftime trailing 10-7.

The only score in the third quarter came when Suisham connected on a 40-yard field goal to tie the game 10-10. The Steelers defense forced its first of two fourth quarter turnovers when **CB Cortez Allen** forced a fumble on WR A.J. Green. But Pittsburgh was forced to punt on their next possession. On the Bengals next drive, Allen recorded his second interception of the afternoon and second of his career but the Steelers once again were unable to capitalize.

Cincinnati took over on its own 10-yard line midway through the fourth quarter. Dalton led his team to the Pittsburgh 38-yard line where Brown attempted a 56-yard field goal. His attempt came up short. On the Steelers' next drive, Suisham attempted a 53-yard field goal, but his attempt also came up short.

The Steelers defense forced another Cincinnati punt and took over at its own 11-yard line with less than a minute to play. On the third play of the drive, Roethlisberger's pass was picked off by Reggie Nelson, who returned it to the Pittsburgh 46-yard line. Dalton then threw a 21-yard strike to Green, setting up Brown's game-winning kick.

#### **GAME SUMMARY**

Beng STEE		` '		3 7	0 3	3 0	13 10
TEAM	Q	TIME	PLAY			DRIVE	SCORE
CIN	1	2:15	Hall 17-yd. interceptio	n return		;	0-7
CIN	2	1:53	J. Brown 41-yd. FG			6-19; 1:59	0-10
PIT	2	1:09	A. Brown 60-yd. pass	from Roethlish	oerger	2-73; 0:44	7-10
PIT	3	4:01	Suisham 40-yd. FG			10-45; 5:07	10-10
CIN	4	0:04	J. Brown 43-yd. FG			2-21; 0:10	10-13

TEAN	I STATIST	ГICS
	Bengals	Steelers
1st Downs	16 (0-13-3)	15 (6-8-1)
3rd Downs	4-15 (27%)	2-14 (14%)
4th Downs	0-1 (0%)	1-1 (100%)
Total Net Yard	s 267	280
Plays-Avg.	63-4.2	63-4.4
Rushing Yards	14	95
Rush AttAvg.	16-0.9	31-3.1
Passing Yards	253	185
AttCompInt.	41-24-2	28-14-2
Sacks By	4-35	6-25
Punts-Avg.	6-52.7	7-45.3
Penalties	7-55	5-63
Fumbles-Lost	1-1	2-1
Time of Poss.	28:15	31:45

#### INDIVIDUAL STATISTICS

RUSHING: Cin. - Green-Ellis 15-14; Jones 1-0. Pit. - Mendenhall 11-50; Dwyer 14-39; Redman 3-4; Roethlisberger 2-3; Wallace 1-(-1).

**PASSING: Cin.** – Dalton 24-41-2, 278. **Pit.** – Roethlisberger 14-28-2, 220, 1 TD.

RECEIVING: Cin. – Green 10-116; Jones 5-65; Gresham 3-38; Hawkins 3-30; Tate 1-23; Whalen 1-6; Green-Ellis 1-0. Pit. – A. Brown 5-97, 1 TD; Miller 3-45; Redman 2-32; Cotchery 2-20; Wallace 1-13; Sanders 1-13.

#### **Game #16**

Pittsburgh 24, Cleveland 10 Dec. 30, 2012 Heinz Field (51,831)

PITTSBURGH – QB Ben Roethlisberger capped off a three-touchdown performance with a 12-yard strike to WR Plaxico Burress late in the fourth quarter to seal the Steelers 24-10 victory over the visiting Cleveland Browns at Heinz Field. With the win, the Steelers finished 8-8 on the season.

Neither team scored in the first quarter but the Browns were at the Steelers' 25-yard line. **S Troy Polamalu** picked off QB Thad Lewis to end Cleveland's threat of scoring. It was Polamalu's 30<sup>th</sup> career interception.

Midway through the second quarter, **K Shaun Suisham** connected on a 41-yard field goal to give the Steelers a 3-0 lead. K Phil Dawson's 51-yard field goal tied the game at 3-3 late in the second quarter. And after forcing a Steelers' punt, the Browns took over with just less than two minutes remaining in the half.

But on the second play of the drive, **CB Cortez Allen** forced a fumble on WR Josh Gordon that was recovered by **LB Lawrence Timmons**. Roethlisberger then led the team on a three-play, 24-yard drive that was capped off with a one-yard touchdown pass to **TE Leonard Pope**, and the Steelers took a 10-3 lead into halftime.

Cleveland marched 80 yards in six plays on its opening drive of the second half to tie the game 10-10. On that drive, the Browns faked a punt for a 35-yard gain and the Steelers committed a 35-yard pass interference penalty, which help set up Lewis' seven-yard touchdown pass to WR Greg Little.

On Pittsburgh's ensuing drive, Roethlisberger led the team on a 12-play, 80-yard drive that was capped off with a nine-yard touchdown pass to **WR Antonio Brown** to give the Steelers a 17-10 lead late in the third quarter.

In the middle of the fourth quarter, the Steelers' defense forced its third turnover of the game. Lewis completed a pass to WR Travis Benjamin and Allen forced his second fumble of the afternoon and returned it 21 yards to the Cleveland 27-yard line. It marked Allen's fifth forced turnover in the last two games. Six plays later, Roethlisberger found Burress for the game-clinching touchdown.

#### **GAME SUMMARY**

		(5-11)	,	3	7	0	10
STEE	LE	RS (8-	8) 0	10	7	7	24
TEAM	Q	TIME	PLAY			DRIVE	SCORE
PIT	2	7:53	Suisham 41-yd. FG			9-48; 4:52	3-0
CLE	2	3:48	Dawson 51-yd. FG			10-47; 4:05	3-3
PIT	2	0:47	Pope 1-yd. pass from	Roethlisberge	r	3-24; 0:55	10-3
CLE	3	11:03	Little 7-yd. pass from	Lewis		6-80; 3:57	10-10
PIT	3	4:39	A. Brown 9-yd. pass fr	om Roethlisbe	erger	12-80; 6:24	17-10
PIT	4	3:20	Burress 12-yd. pass fr	om Roethlisbe	rger	6-27; 3:07	24-10

IEA	VI STATIS	lics
,	Browns	Steelers
1st Downs	18 (5-12-1)	17 (6-9-2)
3rd Downs	3-10 (30%)	5-13 (38%)
4th Downs	1-2 (50%)	0-0 (0%)
Total Net Yard	ds 320	212
Plays-Avg.	62-5.2	53-4.0
Rushing Yard	s 138	91
Rush AttAvg	. 26-5.3	28-3.3
Passing Yard	s 182	121
AttCompInt	. 32-22-1	23-15-0
Sacks By	4-22	2-13
Punts-Avg.	3-38.3	6-41.8
Penalties	9-79	3-58
Fumbles-Lost		0-0
Time of Poss	29:39	30.21

#### **INDIVIDUAL STATISTICS**

RUSHING: Cle. – Jackson 8-54; Hardesty 14-37; Ventrone 1-35; Ogbonnaya 2-9; Lewis 1-3. Pit. – Dwyer 11-52; Redman 6-26; Mendenhall 6-19; Rainey 1-2; Roethlisberger 2-(-2); A. Brown 2-(-6).

**PASSING: Cle.** – Lewis 22-32-1, 204, 1 TD. Johnson 0-0-0, 0. **Pit.** – Roethlisberger 15-23-0. 134. 3 TD.

RECEIVING: Cle. – Watson 7-64; Benjamin 4-43; Gordon 4-39; Little 3-38, 1 TD; Ogbonnaya 2-3; Cribbs 1-9; Cooper 1-8. Pit. – Sanders 2-28; Burress 2-24, 1 TD; A. Brown 2-22, 1 TD; Cotchery 2-21; W. Johnson 2-17; Mendenhall 2-1; Redman 1-11; Dwyer 1-9; Pope 1-1, 1 TD.



## Steelers 2012 Attendance

#### **Steelers Home Attendance**

The Steelers drew 489,135 fans to their eight home games during the 2012 season, averaging 61,141 per home game. Since Heinz Field opened in 2001, the Steelers have averaged at least 59,000 fans each season.

Pittsburgh had a season-high 64,737 fans in Week 4 versus Philadelphia.

The Steelers have sold out 317 straight regular-season games at home, dating back to Nov. 5, 1972 versus Cincinnati

Below are the Steelers' all-time home attendance figures since 1970:

Year         Games         Total Attendance         Avg.           1970         7         318,698         45,528           1971         7         323,812         46,259           1972         7         340,549         48,650           1973         8         377,351         47,169           1974         7         325,457         46,494           1975         7         341,205         48,744           1976         7         330,620         47,231           1977         7         337,156         48,165           1978         8         380,258         47,532           1979         8         391,931         48,991           1980         8         424,106         53,013           1981         8         420,964         52,621           1982*         4         208,890         52,223           1983         8         462,587         57,823           1984         8         447,288         55,911           1985         8         436,069         54,509           1986         8         414,937         51,867           1987**         7         353,40	Voor	Gamas	Total Attendance	Ava
1971       7       323,812       46,259         1972       7       340,549       48,650         1973       8       377,351       47,169         1974       7       325,457       46,494         1975       7       341,205       48,744         1976       7       330,620       47,231         1977       7       337,156       48,165         1978       8       380,258       47,532         1979       8       391,931       48,991         1980       8       424,106       53,013         1981       8       420,964       52,621         1982*       4       208,890       52,223         1983       8       462,587       57,823         1984       8       447,288       55,911         1985       8       436,069       54,509         1986       8       414,937       51,867         1987**       7       353,402       50,586         1988       8       396,044       49,506         1989       8       383,494       47,937         1990       8       434,769       54,346	1070	Jailles 7	249 600	45 500
1972       7       340,549       48,650         1973       8       377,351       47,169         1974       7       325,457       46,494         1975       7       341,205       48,744         1976       7       330,620       47,231         1977       7       337,156       48,165         1978       8       380,258       47,532         1979       8       391,931       48,991         1980       8       424,106       53,013         1981       8       420,964       52,621         1982*       4       208,890       52,223         1983       8       462,587       57,823         1984       8       447,288       55,911         1985       8       436,069       54,509         1986       8       414,937       51,867         1987**       7       353,402       50,586         1988       8       396,044       49,506         1989       8       383,494       47,937         1990       8       434,769       54,346         1991       8       460,935       50,659				
1973       8       377,351       47,169         1974       7       325,457       46,494         1975       7       341,205       48,744         1976       7       330,620       47,231         1977       7       337,156       48,165         1978       8       380,258       47,532         1979       8       391,931       48,991         1980       8       424,106       53,013         1981       8       420,964       52,621         1982*       4       208,890       52,223         1983       8       462,587       57,823         1984       8       447,288       55,911         1985       8       436,069       54,509         1986       8       414,937       51,867         1987**       7       353,402       50,586         1988       8       396,044       49,506         1989       8       383,494       47,937         1990       8       434,769       54,346         1991       8       460,935       50,867         1992       8       427,782       53,410				
1974       7       325,457       46,494         1975       7       341,205       48,744         1976       7       330,620       47,231         1977       7       337,156       48,165         1978       8       380,258       47,532         1979       8       391,931       48,991         1980       8       424,106       53,013         1981       8       420,964       52,621         1982*       4       208,890       52,223         1983       8       462,587       57,823         1984       8       447,288       55,911         1985       8       436,069       54,509         1986       8       414,937       51,867         1987**       7       353,402       50,586         1988       8       396,044       49,506         1989       8       383,494       47,937         1990       8       434,769       54,346         1991       8       460,935       50,867         1992       8       427,782       53,410         1993       8       460,935       56,989	1972	/		47,400
1975         7         341,205         48,744           1976         7         330,620         47,231           1977         7         337,156         48,165           1978         8         380,258         47,532           1979         8         391,931         48,991           1980         8         424,106         53,013           1981         8         420,964         52,621           1982*         4         208,890         52,223           1983         8         462,587         57,823           1984         8         447,288         55,911           1985         8         436,069         54,509           1986         8         414,937         51,867           1987**         7         353,402         50,586           1988         8         396,044         49,506           1989         8         383,494         47,937           1990         8         434,769         54,346           1991         8         427,782         53,410           1993         8         440,927         55,116           1994         8         460,944	19/3	8		47,169
1976       7       330,620       47,231         1977       7       337,156       48,165         1978       8       380,258       47,532         1979       8       391,931       48,991         1980       8       424,106       53,013         1981       8       420,964       52,621         1982*       4       208,890       52,223         1983       8       462,587       57,823         1984       8       447,288       55,911         1985       8       436,069       54,509         1986       8       414,937       51,867         1987**       7       353,402       50,586         1988       8       396,044       49,506         1989       8       383,494       47,937         1990       8       434,769       54,346         1991       8       406,935       50,867         1992       8       427,782       53,410         1993       8       460,944       58,368         1995       8       466,944       58,368         1997       8       462,532       57,817	1974	/		46,494
1977       7       337,156       48,165         1978       8       380,258       47,532         1979       8       391,931       48,991         1980       8       424,106       53,013         1981       8       420,964       52,621         1982*       4       208,890       52,223         1983       8       462,587       57,823         1984       8       447,288       55,911         1985       8       436,069       54,509         1986       8       414,937       51,867         1987**       7       353,402       50,586         1988       8       396,044       49,506         1989       8       383,494       47,937         1990       8       434,769       54,346         1991       8       406,935       50,867         1992       8       427,782       53,410         1993       8       440,227       55,116         1994       8       460,944       58,368         1997       8       466,944       58,368         1997       8       462,532       57,817	1975	/		48,744
1978       8       380,258       47,532         1979       8       391,931       48,991         1980       8       424,106       53,013         1981       8       420,964       52,621         1982*       4       208,890       52,223         1983       8       462,587       57,823         1984       8       447,288       55,911         1985       8       436,069       54,509         1986       8       414,937       51,867         1987**       7       353,402       50,586         1988       8       396,044       49,506         1989       8       383,494       47,937         1990       8       434,769       54,346         1991       8       406,935       50,867         1992       8       427,782       53,410         1993       8       440,927       55,116         1994       8       461,272       57,659         1995       8       455,913       56,989         1996       8       466,944       58,368         1997       8       462,532       57,817				
1979       8       391,931       48,991         1980       8       424,106       53,013         1981       8       420,964       52,621         1982*       4       208,890       52,223         1983       8       462,587       57,823         1984       8       447,288       55,911         1985       8       436,069       54,509         1986       8       414,937       51,867         1987**       7       353,402       50,586         1988       8       396,044       49,506         1989       8       383,494       47,937         1990       8       434,769       54,346         1991       8       406,935       50,867         1992       8       427,782       53,410         1993       8       440,927       55,116         1994       8       461,272       57,659         1995       8       455,913       56,989         1996       8       466,944       58,368         1997       8       462,532       57,817         1998       8       466,944       58,368	1977	/		48,165
1980       8       424,106       53,013         1981       8       420,964       52,621         1982*       4       208,890       52,223         1983       8       462,587       57,823         1984       8       447,288       55,911         1985       8       436,069       54,509         1986       8       414,937       51,867         1987**       7       353,402       50,586         1988       8       396,044       49,506         1989       8       383,494       47,937         1990       8       434,769       54,346         1991       8       406,935       50,867         1992       8       427,782       53,410         1993       8       440,927       55,116         1994       8       461,272       57,659         1995       8       455,913       56,989         1996       8       466,944       58,368         1997       8       462,532       57,817         1998       8       464,619       58,077         1999       8       416,618       52,077	1978	8		47,532
1981       8       420,964       52,621         1982*       4       208,890       52,223         1983       8       462,587       57,823         1984       8       447,288       55,911         1985       8       436,069       54,509         1986       8       414,937       51,867         1987**       7       353,402       50,586         1988       8       396,044       49,506         1989       8       383,494       47,937         1990       8       434,769       54,346         1991       8       406,935       50,867         1992       8       427,782       53,410         1993       8       440,927       55,116         1994       8       461,272       57,659         1995       8       455,913       56,989         1996       8       466,944       58,368         1997       8       462,532       57,817         1998       8       464,619       58,077         1999       8       416,618       52,077         2000       8       440,428       55,053				
1982*       4       208,890       52,223         1983       8       462,587       57,823         1984       8       447,288       55,911         1985       8       436,069       54,509         1986       8       414,937       51,867         1987**       7       353,402       50,586         1988       8       396,044       49,506         1989       8       383,494       47,937         1990       8       434,769       54,346         1991       8       406,935       50,867         1992       8       427,782       53,410         1993       8       440,927       55,116         1994       8       461,272       57,659         1995       8       455,913       56,989         1996       8       466,944       58,368         1997       8       462,532       57,817         1998       8       464,619       58,077         1999       8       416,618       52,077         2000       8       440,428       55,053         2001***       8       499,191       62,399 <td>1980</td> <td> 8</td> <td>424,106</td> <td>53,013</td>	1980	8	424,106	53,013
1983       8       462,587       57,823         1984       8       447,288       55,911         1985       8       436,069       54,509         1986       8       414,937       51,867         1987**       7       353,402       50,586         1988       8       396,044       49,506         1989       8       383,494       47,937         1990       8       434,769       54,346         1991       8       406,935       50,867         1992       8       427,782       53,410         1993       8       440,927       55,116         1994       8       461,272       57,659         1995       8       455,913       56,989         1996       8       466,944       58,368         1997       8       462,532       57,817         1998       8       464,619       58,077         1999       8       416,618       52,077         2000       8       440,428       55,053         2001***       8       499,191       62,399	1981	8	420,964	52,621
1984       8       447,288       55,911         1985       8       436,069       54,509         1986       8       414,937       51,867         1987**       7       353,402       50,586         1988       8       396,044       49,506         1989       8       383,494       47,937         1990       8       434,769       54,346         1991       8       406,935       50,867         1992       8       427,782       53,410         1993       8       440,927       55,116         1994       8       461,272       57,659         1995       8       455,913       56,989         1996       8       466,944       58,368         1997       8       462,532       57,817         1998       8       464,619       58,077         1999       8       416,618       52,077         2000       8       440,428       55,053         2001****       8       499,191       62,399	1982*	4	208,890	52,223
1985       8       436,069       54,509         1986       8       414,937       51,867         1987**       7       353,402       50,586         1988       8       396,044       49,506         1989       8       383,494       47,937         1990       8       434,769       54,346         1991       8       406,935       50,867         1992       8       427,782       53,410         1993       8       440,927       55,116         1994       8       461,272       57,659         1995       8       455,913       56,989         1996       8       466,944       58,368         1997       8       462,532       57,817         1998       8       464,619       58,077         1999       8       416,618       52,077         2000       8       440,428       55,053         2001****       8       499,191       62,399	1983	8	462,587	57,823
1986       8       414,937       51,867         1987**       7       353,402       50,586         1988       8       396,044       49,506         1989       8       383,494       47,937         1990       8       434,769       54,346         1991       8       406,935       50,867         1992       8       427,782       53,410         1993       8       440,927       55,116         1994       8       461,272       57,659         1995       8       455,913       56,989         1996       8       466,944       58,368         1997       8       462,532       57,817         1998       8       464,619       58,077         1999       8       416,618       52,077         2000       8       440,428       55,053         2001****       8       499,191       62,399	1984	8	447,288	55,911
1987**       7       353,402       50,586         1988       8       396,044       49,506         1989       8       383,494       47,937         1990       8       434,769       54,346         1991       8       406,935       50,867         1992       8       427,782       53,410         1993       8       440,927       55,116         1994       8       461,272       57,659         1995       8       455,913       56,989         1996       8       466,944       58,368         1997       8       462,532       57,817         1998       8       464,619       58,077         1999       8       416,618       52,077         2000       8       440,428       55,053         2001****       8       499,191       62,399	1985	8	436,069	54,509
1988       8       396,044       49,506         1989       8       383,494       47,937         1990       8       434,769       54,346         1991       8       406,935       50,867         1992       8       427,782       53,410         1993       8       440,927       55,116         1994       8       461,272       57,659         1995       8       455,913       56,989         1996       8       466,944       58,368         1997       8       462,532       57,817         1998       8       464,619       58,077         1999       8       416,618       52,077         2000       8       440,428       55,053         2001****       8       499,191       62,399	1986	8	414,937	51,867
1989       8       383,494       47,937         1990       8       434,769       54,346         1991       8       406,935       50,867         1992       8       427,782       53,410         1993       8       440,927       55,116         1994       8       461,272       57,659         1995       8       455,913       56,989         1996       8       466,944       58,368         1997       8       462,532       57,817         1998       8       464,619       58,077         1999       8       416,618       52,077         2000       8       440,428       55,053         2001****       8       499,191       62,399	1987**	7	353,402	50,586
1990       8       434,769       54,346         1991       8       406,935       50,867         1992       8       427,782       53,410         1993       8       440,927       55,116         1994       8       461,272       57,659         1995       8       455,913       56,989         1996       8       466,944       58,368         1997       8       462,532       57,817         1998       8       464,619       58,077         1999       8       416,618       52,077         2000       8       440,428       55,053         2001****       8       499,191       62,399	1988	8	396,044	49,506
1991       8       406,935       50,867         1992       8       427,782       53,410         1993       8       440,927       55,116         1994       8       461,272       57,659         1995       8       455,913       56,989         1996       8       466,944       58,368         1997       8       462,532       57,817         1998       8       464,619       58,077         1999       8       416,618       52,077         2000       8       440,428       55,053         2001****       8       499,191       62,399				
1992       8       427,782       53,410         1993       8       440,927       55,116         1994       8       461,272       57,659         1995       8       455,913       56,989         1996       8       466,944       58,368         1997       8       462,532       57,817         1998       8       464,619       58,077         1999       8       416,618       52,077         2000       8       440,428       55,053         2001****       8       499,191       62,399	1990	8	434,769	54,346
1993       8       440,927       55,116         1994       8       461,272       57,659         1995       8       455,913       56,989         1996       8       466,944       58,368         1997       8       462,532       57,817         1998       8       464,619       58,077         1999       8       416,618       52,077         2000       8       440,428       55,053         2001****       8       499,191       62,399	1991	8	406,935	50,867
1994       8       461,272       57,659         1995       8       455,913       56,989         1996       8       466,944       58,368         1997       8       462,532       57,817         1998       8       464,619       58,077         1999       8       416,618       52,077         2000       8       440,428       55,053         2001****       8       499,191       62,399	1992	8	427,782	53,410
1995       8       455,913       56,989         1996       8       466,944       58,368         1997       8       462,532       57,817         1998       8       464,619       58,077         1999       8       416,618       52,077         2000       8       440,428       55,053         2001****       8       499,191       62,399	1993	8	440,927	55,116
1996       8       466,944       58,368         1997       8       462,532       57,817         1998       8       464,619       58,077         1999       8       416,618       52,077         2000       8       440,428       55,053         2001****       8       499,191       62,399	1994	8	461,272	57,659
1997       8       462,532       57,817         1998       8       464,619       58,077         1999       8       416,618       52,077         2000       8       440,428       55,053         2001***       8       499,191       62,399	1995	8	455,913	56,989
1998       8       464,619       58,077         1999       8       416,618       52,077         2000       8       440,428       55,053         2001***       8       499,191       62,399	1996	8	466,944	58,368
1999       8       416,618       52,077         2000       8       440,428       55,053         2001***       8       499,191       62,399	1997	8	462,532	57,817
2000 8				
2001*** 8				
2001*** 8 499,191 62,399 2002 8 490,274 61,284	2000	8	440,428	55,053
2002 8 490 274 61 284	2001***	' 8	499,191	62,399
	2002	8	490,274	61,284
20038	2003	8	477,584	59,698
20048507,38563,423	2004	8	507,385	63,423
2005 8	2005	8	507,434	63,429
2006 8	2006	8	499,461	62,433
2007 8				
2008 8	2008	8	503,125	62,890
2009 8	2009	8	507,882+	63.458+
2010 8	2010	8	504,669	63,084
2011 8				
2012 8				

- \* Played four home games due to players' strike.
- \*\* Played seven home games due to players' strike.
- \*\*\* Inaugural season at Heinz Field.
- + Team Record

#### **Breakdown Of 2012 Attendance**

The Steelers drew an average of 61,141 fans to each home game in 2012. It marked the 19<sup>th</sup> time in the last 20 seasons that the Steelers have averaged more than 55,000 fans at each home game.

The Steelers continued to be one of the most popular road teams in 2012. Pittsburgh drew 589,439 fans on the road, an average of 73,680 fans per game.

The 2012 road attendance totals are a new team road record. The previous team road record was set in 2003, when the Steelers drew a total of 574,929 fans, an average of 71.866.

#### **Steelers 2012 Regular-Season Attendance Numbers**

	<u>Home</u>	<u>Road</u>
1.	N.Y. Jets (64,511)	Denver (76,823)
2.	Philadelphia (64,737)	Oakland (62,373)
3.	Washington (62,371)	Tennessee (69,143)
4.	Kansas City (57,644)	Cincinnati (63,411)
5.	Baltimore (63,446)	N.Y. Giants (80,991)
6.	San Diego (61,359)	Cleveland (69,661)
7.	Cincinnati (63,236)	Baltimore (71,442)
8.	Cleveland (51,831)	Dallas (95,595)

#### Top 10 Home Crowds In Steelers History

The Steelers set the single-game home attendance record (66,662) in the 2010 AFC Championship Game against the New York Jets.

The Steelers overall attendance record at Three Rivers Stadium was 61,545 during the 1994 AFC Championship Game (Jan. 15, 1995) versus the San Diego Chargers. Pittsburgh's top regular-season attendance figure at Three Rivers was 60,808 on Dec. 18, 1994, versus the Cleveland Browns.

	<u>Date</u>	<b>Opponent</b>	<u>Attendance</u>
1.	Jan. 23, 2011	New York Jets*	66,662
2.	Oct. 25, 2009	Minnesota	65,597
3.	Jan. 18, 2009	Baltimore*	65,350
4.	Nov. 15, 2009	Cincinnati	65,392
5.	Jan. 23, 2005	New England*	65,242
6.	Oct. 17, 2010	Cleveland	65,168
7.	Sept. 10, 2009	Tennessee	65,110
8.	Oct. 26, 2008	N.Y. Giants	64,991
9.	Nov. 21, 2010	Oakland	64,987
10.	Nov. 7, 2004	Philadelphia	64,975

<sup>\*</sup> Playoff Game

# AFC CENTRAL/NORTH DIVISION PLAYOFF RACES WEEK-BY-WEEK (1980-2012)

					*	Divisio	on Char	npion	·				# -	— Wild Card						
	AF	C CENTR	AL DIVI	SION	14	5-2	3-4	1-6	4-3	12	5-7	6-6	5-7	6-6	10	8-2	6-4	7-3	2-8	
					15	6-2	4-4	1-7	5-3	13	6-7	7-6	5-8	6-7	11	8-3	6-5	7-4	2-9	
		19	080		16	7-2	4-5	1-8	6-3	14	7-7	7-7	5-9	6-8	12	9-3	7-5	8-4	2-10	
Wk	CIN	CLE*		PIT						15	7-8	8-7	5-10	7-8	13	10-3	8-5	9-4	3-10	
1	0-1	0-1	0-1	1-0			<u>19</u>	83		16	7-9	8-8	5-11	7-9	14	11-3	9-5	9-5	4-10	
2	0-2	0-2	1-1	2-0	Wk	CIN		HOU	PIT*						15	11-4	9-6	10-5	4-11	
3	1-2	1-2	2-1	2-1	1	0-1	0-1	0-1	0-1			19	9 <u>86</u>		16	12-4	10-6	10-6	5-11	
4	1-3	2-2	3-1	3-1	2	0-2	1-1	0-2	1-1	Wk	CIN	CLE*	HOU	PIT						
5	1-4	2-3	3-2	4-1	3	0-3	2-1	0-3	2-1	1	0-1	0-1	1-0	0-1			<u>19</u>	89		
6	2-4	3-3	3-3	4-2	4	1-3	3-1	0-4	2-2	2	1-1	1-1	1-1	0-2	Wk	CIN	CLE*		PIT#	
7	3-4	4-3	4-3	4-3	5	1-4	3-2	0-5	3-2	3	2-1	1-2	1-2	0-3	1	0-1	1-0	0-1	0-1	
8	3-5	5-3	5-3	4-4	6	1-5	4-2	0-6	4-2	4	2-2	2-2	1-3	1-3	2	1-1	2-0	1-1	0-2	
9	3-6	6-3	6-3	5-4	7	1-6	4-3	0-7	5-2	5	3-2	3-2	1-4	1-4	3	2-1	2-1	1-1	0-2	
10	3-7	7-3	7-3	6-4	8	2-6	4-4	0-8	6-2	6	4-2	4-2	1-5	1-5	4	3-1	3-1	2-2	2-2	
11	3-8	7-4	8-4	7-4	9	3-6	5-4	0-9	7-2	7	5-2	4-3	1-6	1-6	5	4-1	3-2	2-3	2-3	
12	3-9	8-4	8-4	7-5	10	4-6	5-5	0-10	8-2	8	5-3	5-3	1-7	2-6	6	4-2	3-3	3-3	3-3	
13	4-9	9-4	8-5	8-5	11	4-7	6-5	1-10	9-2	9	6-3	6-3	1-8	3-6	7	4-3	4-3	4-3	3-4	
14	5-9	10-4	9-5	8-6	12	5-7	7-5	1-11	9-3	10	6-4	7-3	2-4	3-7	8	5-3	5-3	4-4	4-4	
15	6-9	10-5	10-5	9-6	13	5-8	8-5	1-12	9-4	11	7-4	7-4	2-9	4-7	9	5-4	6-3	5-4	4-5	
16	6-10	11-5	11-5	9-7	14	6-8	8-6	1-13	9-5	12	8-4	8-4	3-9	4-8	10	5-5	7-3	6-4	4-6	
					15	7-8	8-7	2-13	10-5	13	8-5	9-4	3-10	4-9	11	6-5	7-3-1	7-4	5-6	
		19	<u> 181</u>		16	7-9	9-7	2-14	10-6	14	9-5	10-4	3-11	5-9	12	6-6	7-4-1	7-5	6-6	
Wk	CIN*		HOU	PIT						15	9-5	11-4	4-11	6-9	13	7-6	7-5-1	8-5	6-7	
1	1-0	0-1	1-0	0-1			<u>19</u>	84		16	10-6	12-4	5-11	6-10	14	7-7	7-6-1	9-5	7-7	
2	2-0	0-2	2-0	0-2	Wk	CIN	CLE		PIT*						15	8-7	8-6-1	9-6	8-7	
3	2-1	1-2	2-1	1-2	1	0-1	0-1	0-1	0-1			19	9 <u>87</u>		16	8-8	9-6-1	9-7	9-7	
4	3-1	2-2	2-2	2-2	2	0-2	0-2	0-2	1-1	Wk	CIN		HOU#	PIT						
5	3-2	2-3	3-2	3-2	3	0-3	0-3	0-3	2-1	1	1-0	0-1	1-0	1-0			19	90		
6	4-2	2-4	4-2	4-2	4	0-4	1-3	0-4	2-2	2	1-1	1-1	1-1	1-1	Wk	CIN*		HOU#	PIT	
7	5-2	3-4	4-3	4-3	5	0-5	1-4	0-5	3-2					Player Strike)	1	1-0	1-0	0-1	0-1	
8	5-3	4-4	4-4	5-3	6	1-5	1-5	0-6	3-3	4	1-2	2-1	2-1	2-1	2	2-0	1-1	0-2	1-1	
9	6-3	4-5	4-5	5-4	7	1-6	1-6	0-7	4-3	5	2-2	2-2	3-1	2-2	3	3-0	1-2	1-2	1-2	
10	7-3	4-6	5-5	5-5	8	2-6	1-7	0-8	4-4	6	2-3	3-2	3-2	3-2	4	3-1	1-3	2-2	1-3	
11	8-3	5-6	5-6	6-5	9	3-6	1-8	0-9	5-4	7	2-4	4-2	4-2	4-2	5	4-1	2-3	2-3	2-3	
12	9-3	5-7	5-7	7-5	10	3-7	2-8	0-10	6-4	8	2-5	4-3	5-2	4-3	6	4-2	2-4	3-3	3-3	
13	10-3	5-8	5-8	8-5	11	4-7	2-9	1-10	6-5	9	2-6	5-3	5-3	5-3	7	5-2	2-5	4-3	3-4	
14	10-4	5-6	6-8	8-6	12	4-8	3-9	2-10	6-6	10	3-6	6-3	6-3	5-4	8	5-3	2-6	4-4	4-4	
15	11-4	5-10	6-9	8-7	13	5-8	4-9	2-11	7-6	11	3-7	7-3	6-4	6-4	9	5-4	2-7	4-5	5-4	
16	12-4	5-11	7-9	8-8	14	6-8	4-10	3-11	7-7	12	3-8	7-4	6-5	6-5	10	6-4	2-8	5-5	5-5	
10	12 1	0 11	, ,	0 0	15	7-8	4-11	3-12	8-7	13	4-8	7-5	7-5	7-5	11	6-5	2-9	6-5	6-5	
		10	<u> 182</u>		16	8-8	5-11	3-13	9-7	14	4-9	8-5	7-6	8-5	12	7-5	2-10	6-6	6-6	
Wk	CIN+	CLE+		PIT+	10	0 0	5 11	5 15	, ,	15	4-10	9-5	8-6	8-6	13	7-6	2-11	7-6	7-6	
1	1-0	1-0	0-1	1-0			<u>19</u>	25		16	4-11	10-5	9-6	8-7	14	7-7	3-11	8-6	8-6	
2	1-0	1-0	1-1	2-0	Wk	CIN	CLE*	HOU	PIT	10	4-11	10-3	7-0	0-1	15	8-7	3-11	8-7	9-6	
3				Player Strike)	1	0-1	0-1	1-0	1-0			10	988		16	9-7	3-12	9-7	9-7	
4				Player Strike)	2	0-1	1-1	1-1	1-1	Wk	CIN*	CLE#		PIT	10	7-1	J-13	7-1	7-1	
				Player Strike)	3	0-2	1-1	1-1	2-1	1	1-0	1-0	1-0	1-0			<u>19</u>	01		
5				Player Strike)	4	0-3 1-3	1-2 2-2	1-2	2-1 2-2	2	2-0	1-0	2-0	1-0 1-1	Wk	CIN		91 HOU*	PIT	
7		('oncolo	U UNEL	riayei Silike)	4			1-3	2-2 2-3	3	2-0 3-0				VVK 1		0-1	1-0		
6	Games			Dlavor Ctrilia	Е	1 /		1 = /1	2-3	3	<b>3-U</b>	2-1	2-1	1-2		0-1	U- I	1-()	1-0	
7	Games Games	Cancele	d (NFL	Player Strike)	5	1-4	3-2			A	4.0	2.2	2 1	1 2	2				1 1	
7 8	Games Games	Cancele Cancele	d (NFL d (NFL	Player Strike)	6	2-4	4-2	1-5	2-4	4	4-0 5.0	2-2	3-1	1-3	2	0-2	1-1	2-0	1-1	
7 8 9	Games Games Games	Cancele Cancele Cancele	d (NFL d (NFL d (NFL	Player Strike) Player Strike)	6 7	2-4 2-5	4-2 4-3	1-5 2-5	2-4 3-4	5	5-0	3-2	3-2	1-4	3	0-2 0-3	1-1 2-1	2-0 3-0	2-1	
7 8 9 10	Games Games Games 2-1	Cancele Cancele Cancele 2-1	ed (NFL ed (NFL ed (NFL 1-2	Player Strike) Player Strike) 3-0	6 7 8	2-4 2-5 3-5	4-2 4-3 4-4	1-5 2-5 3-5	2-4 3-4 3-5	5 6	5-0 6-0	3-2 3-3	3-2 4-2	1-4 1-5	3 4	0-2 0-3 0-4	1-1 2-1 2-2	2-0 3-0 3-1	2-1 2-2	
7 8 9 10 11	Games Games Games 2-1 3-1	Cancele Cancele Cancele 2-1 2-2	ed (NFL ed (NFL ed (NFL 1-2 1-3	Player Strike) Player Strike) 3-0 3-1	6 7 8 9	2-4 2-5 3-5 4-5	4-2 4-3 4-4 4-5	1-5 2-5 3-5 4-5	2-4 3-4 3-5 4-5	5 6 7	5-0 6-0 6-1	3-2 3-3 4-3	3-2 4-2 5-2	1-4 1-5 1-6	3 4 5	0-2 0-3 0-4 0-5	1-1 2-1 2-2 2-3	2-0 3-0 3-1 4-1	2-1 2-2 3-2	
7 8 9 10	Games Games Games 2-1	Cancele Cancele Cancele 2-1	ed (NFL ed (NFL ed (NFL 1-2	Player Strike) Player Strike) 3-0	6 7 8	2-4 2-5 3-5	4-2 4-3 4-4	1-5 2-5 3-5	2-4 3-4 3-5	5 6	5-0 6-0	3-2 3-3	3-2 4-2	1-4 1-5	3 4	0-2 0-3 0-4	1-1 2-1 2-2	2-0 3-0 3-1	2-1 2-2	

# AFC CENTRAL/NORTH DIVISION PLAYOFF RACES WEEK-BY-WEEK (1980-2012)

	* — Division Champion # — Wild Card																						
8	0-8	4-4	7-1	3-5		6	0-6		1-5		2	3	1-2	2-1	3-0		1-2	1		20	00		
9	1-8	4-5	7-2	3-6		7	0-7	6-1	1-6			4	1-3	3-1	3-1		2-2	Wk	CIN	CLE BAL#		EN*	PIT
10	1-9	4-6	8-2	4-6		8	0-8		1-7			5	1-4	3-2			3-2			0-1 1-0			0-1
11	1-10	4-7	9-2	4-7		9	1-8	7-2	1-8	6-	3	6	1-5	3-3	5-1	2-4	4-2	2	,	1-1 2-0			Вуе
12	1-11	5-7	9-3	5-7		10	2-8	8-2	1-9	7-	3	7	1-6	3-4	5-2	3-4	5-2	3	0-2	2-1 2-1	2-1 E		0-2
13	2-11	6-7	9-4	5-8		11	2-9	8-3	1-10	8-	3	8	1-7	4-4	5-3	4-4	6-2	4	0-3	2-2 3-1	2-2	2-1	0-3
14	2-12	6-8	10-4	5-9		12	2-10	9-3	1-11	9-	3	9	2-7	4-5	6-3	4-5	6-3	5	0-4	2-3 4-1	2-3	3-1	1-3
15	2-13	6-9	11-4	6-9		13	2-11	9-4	1-12			10	3-7	4-6	7-3		7-3	6	0-5	2-4 5-1		4-1	2-3
16	3-13	6-10	11-5	7-9		14	2-12		1-13			11	3-8		8-3		8-3	7	0-6	2-5 5-2		5-1	3-3
						15	2-13		1-14			12			8-4		8-4	8	1-6	2-6 5-3		6-1	4-3
14/1.	OIN		992	DIT*		16	3-13	11-5	2-14	12-	4	13			9-4		9-4	9	2-6	2-7 5-4		7-1	5-3
Wk	CIN	CLE		PIT*					1995			14			9-5		10-4	10	2-7		,	8-1 0.2	5-4
1	1-0 2-0	0-1 0-2	0-1 1-1	1-0 2-0		Wk	CIN	CLE		JAX	PIT*	15		6-8-1 6-9-1	10-5 11-5		11-4 11-5	11 12	2-8 2-9	3-8 7-4 3-9 8-4		8-2 9-2	5-5 5-6
2	2-0 2-1	1-2	2-1	3-0		1	1-0	0-1	1-0	0-1	1-0	10	1-9	0-9-1	11-3	0-0	11-0			3-10 9-4		9-2 9-3	6-6
4	2-1	1-3	3-1	3-1		2	2-0	1-1	1-1	0-2	2-0				1998					3-10 7-4 3-11 Bye			7-6
5	2-3	2-3	4-1	3-2		3	2-1	1-2	1-2	0-3	2-1	Wk	CIN	BAL	JAX*	TEN	PIT			3-12 10-4			7-7
6	2-4	3-3	4-2	4-2		4	2-2	2-2	2-2	0-4	2-2	1	0-1	0-1	1-0		1-0	16	4-11	3-13 11-4	7-8 1	2-3	8-7
7	2-5	4-3	5-2	5-2		5	2-3	2-3	2-3	1-4	3-2	2	1-1	1-1	2-0	1-1	2-0			Bye 12-4		3-3	9-7
8	3-5	4-4	5-3	6-2		6	2-4	2-4	2-4	2-4	3-3	3	1-2	1-2	3-0	1-2	2-1			-			
9	4-5	5-4	5-4	6-3		7	3-4	2-5	2-5	2-5	3-4	4	1-3	2-2	4-0	1-3	3-1			<u>20</u>	<u>01</u>		
10	4-6	5-5	6-4	7-3		8	3-5	3-5	3-5	3-5	4-4	5	2-3	2-3	5-0		3-2	Wk	CIN	CLE BAL#			PIT*
11	4-7	5-6	6-5	8-3		9	3-6	4-5	4-5	3-6	5-4	6	2-4	2-4	5-1		4-2	1			1-0		0-1
12	4-8	6-6	7-5	9-3		10	4-6	4-6	4-6	3-7	6-4	7	2-5	2-5	5-2		5-2	2		1-1 1-1			Bye
13	4-9	7-6	8-5	10-3		11	4-7	4-7	4-7	3-8	7-4	8	2-6	2-6			5-3	3		2-1 2-1		,	1-1
14	4-10	7-7	8-6	10-4		12	5-7	5-7	5-7	3-9	8-4	9	2-7	3-6			6-3	4		3-1 3-1			2-1
15	5-10	7-8	9-6	10-5		13	5-8 6-8	5-8 5-9	5-8 5-9	3-10 3-11	9-4	10	2-8	3-7			6-4	5		3-2 3-2		1-3	3-1
16	5-11	7-9	10-6	11-5		14 15	0-8 6-9	5-9 6-9	5-9 6-9	3-11	11-4	11	2-9 2-10	4-7 5-7			7-4 7-5	6	3-3 4-3	4-2 3-3 Bye 4-3		2-3 2-4	4-1 5-1
		10	993			16	7-9	7-9		4-12			2-10	5-8	10-3		7-5 7-6			4-3 5-3		3-4	5-2
Wk	CIN		773 HOU*	PIT#		10	. ,	, ,	, ,		11.0		2-12	5-9	10-4		7-7	9	4-4	4-4 6-3		3-5	6-2
1	0-1	1-0	0-1	0-1					1996				3-12		10-5		7-8	10	4-5	5-4 6-4		4-5	7-2
2	0-2	2-0	1-1	0-2		Wk	CIN	BAL	HOU	JAX#	PIT*	16	3-13	6-10	11-5	8-8	7-9	11	4-6	6-4 7-4	3-7	4-6	8-2
3	0-3	3-0	1-2	1-2		1	0-1	1-0	0-1	1-0	0-1							12	4-7	6-5 8-4	3-8	5-6	9-2
4	0-4	3-1	1-3	2-2		2	0-2	1-1	1-1	1-1	1-1				<u>1999</u>			13	4-8	6-6 Bye	4-8	5-7	10-2
5	0-5	3-2	1-4	3-2		3	1-2	1-2	2-1			Wk				X* TEN#				6-7 8-5			
6	0-6	4-2	2-4	4-2		4	1-3	2-2	2-2	1-3	3-1	1				-0 1-0				6-8 9-5			
7	0-7	5-2	3-4	4-3		5	1-4	2-3	3-2	2-3	4-1	2			0-2 2					7-8 9-6			
8	0-8	5-3	4-4	5-3		6	1-5	2-4	4-2	2-4	5-1	3				2-1 3-0		1/	6-10	7-9 10-6	6-10	7-9	13-3
9 10	0-9 0-10	5-4 5-5	5-4 6-4	6-3 6-4		8	1-6 2-6	2-5 3-5	5-2 5-3	3-4 3-5	5-2 6-2	5				3-1 3-1 4-1				AFC NORT	ח טוויוכול	M	
11	1-10	5-6	7-4	6-5		9	3-6	3-6	5-4	3-6	7-2	6				5-1 Bye			<u>,</u>	AI CNOKI	TUIVISIC	<u> </u>	
12	1-11	6-6	8-4	7-5		10	4-6	3-7	6-4	4-6	7-3					ye 5-1				<u>20</u>	02		
13	1-12	6-7	9-4	8-5		11	4-7	3-8	6-5	4-7	8-3					)-1 6-1		Wk	BAL			Р	PIT*
14	2-12	6-8	10-4	8-6		12		3-9	6-6	5-7	9-3	9			3-5 7		-	1	0-1		0-1		0-1
15	3-12	7-8	11-4	8-7		13	5-8	4-9	7-6	6-7	9-4	10	1-9	2-8	3-6 8			2	0-2	2 0-2	1-1		0-2
16	3-13	7-9	12-4	9-7		14	6-8	4-10	7-7	7-7	10-4	11	1-10	2-9	4-6 9	)-1 8-2	5-5	3	Вує	e 0-3	2-1	В	yе
							7-8	4-11	7-8	8-7	10-5	12	2-10	2-10	4-7 10	)-1 9-2	5-6	4	1-2		2-2		1-2
		19	994			16	8-8	4-12	8-8	9-7	10-6					-1 9-3		5	2-2	2 0-5	2-3		1-3
Wk		CLE#	HOU	PIT*												2-1 10-3		6	2-3		2-4		2-3
1	0-1	1-0	0-1	0-1			o		1997		D					3-1 11-3		7	3-3	,	3-4		3-3
2	0-2	1-1	0-2	1-1		Wk				TEN						3-2 12-3		8	3-4		4-4		4-3
3	0-3	2-1	0-3	2-1			1-0	0-1	1-0	1-0	0-1	1 1/	4-12	вуe	გ-გ 14	-2 13-3	6-10	9	3-5		4-5		5-3
4	0-4	3-1	1-3	2-2		2	1-1	1-1	2-0	1-1	1-1							10	4-5	5 1-8	Вуе	5-3	5-1
5	0-5	4-1	1-4	3-2	I							I						1					

# AFC CENTRAL/NORTH DIVISION PLAYOFF RACES WEEK-BY-WEEK (1980-2012)

									(1700	-20	12)								
					* —	Divisio	n Chan	npion					# —	Wild Card					
11	4-6	1-9	5-5	5-4-1	6	2-3	5-1	2-3	3-2			20	<u>80</u>		14	9-4	2-11	5-8	10-3
12	5-6	1-10	6-5	6-4-1	7	2-4	5-2	2-4	4-2	Wk	BAL#	CIN	CLE	PIT*	15	10-4	3-11	5-9	10-4
13	6-6	1-11	6-6	7-4-1	8	2-5	6-2	2-5	5-2	1	1-0	0-1	0-1	1-0	16	11-4	4-11	5-10	11-4
14	6-7	1-12	7-6	7-5-1	9	2-6	7-2	3-5	6-2	2	Bye	0-2	0-2	2-0	10	11 7	7 11	3 10	11 4
15	7-7	1-13	7-7	8-5-1	10	2-7	Bye	3-6	7-2	3	2-0	0-3	0-3	2-1			201	11	
16	7-8	2-13	8-7	9-5-1	11	3-7	7-3	4-6	7-3	4	2-1	0-4	1-3	3-1	Wk	BAL*	CIN	CLE	PIT#
17	7-9	2-14	9-7	10-5-1	12	3-8	8-3	4-7	7-4	5	2-2	0-5	Bye	4-1	1	1-0	1-0	0-1	0-1
					13	4-8	9-3	4-8	7-5	6	2-3	0-6	2-3	Bye	-				
		200	)3		14	4-9	10-3	4-9	8-5	7	3-3	0-7	2-4	5-1	2	1-1	1-1	1-1	1-1
Wk	BAL*	CIN	CLE	PIT	15	5-9	11-3	5-9	9-5	8	4-3	0-8	3-4	5-2	3	2-1	1-2	2-1	2-1
1	0-1	0-1	0-1	1-0	16	6-9	11-4	5-10	10-5	9	5-3	1-8	3-5	6-2	4	3-1	2-2	2-2	2-2
2	1-1	0-2	0-2	1-1	17	6-10	11-5	6-10	11-5	10	6-3	Bye	3-6	6-3	5	Bye	3-2	Bye	3-2
3	2-1	0-3	1-2	2-1	''	0 10	11.0	0 10	11 0	11	6-4	1-8-1	4-6	7-3	6	4-1	4-2	2-3	4-2
4	2-2	1-3	1-3	2-2			200	16		12	7-4	1-9-1	4-7	8-3	7	4-2	Bye	3-3	5-2
5	Bye	1-4	2-3	2-3	Wk	BAL*	CIN	CLE	PIT	13	8-4	1-10-1	4-8	9-3	8	5-2	5-2	3-4	6-2
6	3-2	Bye	3-3	2-4	1	1-0	1-0	0-1	1-0	14	9-4	1-11-1	4-9	10-3	9	6-2	6-2	3-5	6-3
7	3-3	2-4	3-4	Bye	2	2-0	2-0	0-1	1-1	15	9-5	2-11-1	4-10	11-3	10	6-3	6-3	3-6	7-3
8	3-3 4-3	3-4	3-4	2-5	3	3-0	3-0	0-2	1-1	16	10-5	3-11-1	4-10 4-11	11-3	11	7-3	6-4	4-6	Вуе
															12	8-3	7-4	4-7	8-3
9	5-3	3-5	Bye	2-6	4	4-0	3-1	1-3	Bye	17	11-5	4-11-1	4-12	12-4	13	9-3	7-5	4-8	9-3
10	5-4	4-5	3-6	3-6	5	4-1	Bye	1-4	1-3			20	00		14	10-3	7-6	4-9	10-3
11	5-5	5-5	4-6	3-7	6	4-2	3-2	Bye	2-3	100	DAL #	20		DIT	15	10-4	8-6	4-10	10-4
12	6-5	6-5	4-7	4-7	7	Bye	4-2	1-5	2-4	Wk	BAL#	CIN*	CLE	PIT	16	11-4	9-6	4-11	11-4
13	7-5	7-5	4-8	4-8	8	5-2	4-3	2-5	2-5	1	1-0	0-1	0-1	1-0	17	12-4	9-7	4-12	12-4
14	8-5	7-6	4-9	5-8	9	6-2	4-4	2-6	2-6	2	2-0	1-1	0-2	1-1					
15	8-6	8-6	4-10	5-9	10	7-2	4-5	3-6	3-6	3	3-0	2-1	0-3	1-2			<u>201</u>	12	
16	9-6	8-7	4-11	6-9	11	8-2	5-5	3-7	4-6	4	3-1	3-1	0-4	2-2	Wk	BAL*	CIN#	CLE	PIT
17	10-6	8-8	5-11	6-10	12	9-2	6-5	3-8	4-7	5	3-2	4-1	1-4	3-2	1	1-0	0-1	0-1	0-1
					13	9-3	7-5	4-8	5-7	6	3-3	4-2	1-5	4-2	2	1-1	1-1	0-2	1-1
		<u>200</u>	<u>)4</u>		14	10-3	8-5	4-9	6-7	7	Bye	5-2	1-6	5-2	3	2-1	2-1	0-3	1-2
Wk	BAL	CIN	CLE	PIT*	15	11-3	8-6	4-10	7-7	8	4-3	Bye	1-7	Bye	4	3-1	3-1	0-4	Bye
1	0-1	0-1	1-0	1-0	16	12-3	8-7	4-11	7-8	9	4-4	6-2	Вуе	6-2	5	4-1	3-2	0-5	2-2
2	1-1	1-1	1-1	1-1	17	13-3	8-8	4-12	8-8	10	5-4	7-2	1-8	6-3	6	5-1	3-3	1-5	2-3
3	2-1	1-2	1-2	2-1						11	5-5	7-3	1-9	6-4	7	5-2	3-4	1-6	3-3
4	2-2	1-3	2-2	3-1			200	<u> </u>		12	6-5	8-3	1-10	6-5	8	Bye	Bye	2-6	4-3
5	3-2	Вуе	2-3	4-1	Wk	BAL	CIN	CLE	PIT*	13	6-6	9-3	1-11	6-6	9	6-2	3-5	2-7	5-3
6	Bye	1-4	3-3	5-1	1	0-1	1-0	0-1	1-0	14	7-6	9-4	2-11	6-7	10	7-2	4-5	Bye	6-3
7	4-2	2-4	3-4	Bye	2	1-1	1-1	1-1	2-0	15	8-6	9-5	3-11	7-7	11	8-2	5-5	2-8	6-4
8	4-3	2-5	Bye	6-1	3	2-1	1-2	1-2	3-0	16	8-7	10-5	4-11	8-7	12	9-2	6-5	3-8	6-5
9	5-3	3-5	3-5	7-1	4	2-2	1-3	2-2	3-1	17	9-7	10-6	5-11	9-7	13	9-3	7-5	4-8	7-5
10	6-3	4-5	3-6	8-1	5	3-2	Bye	2-3	4-1						14	9-4	7-6	5-8	7-6
11	7-3	4-6	3-7	9-1	6	4-2	1-4	3-3	Bye			<u>20</u>	<u>10</u>		15	9-5	8-6	5-9	7-0
12	7-4	5-6	3-8	10-1	7	4-3	2-4	Bye	4-2	Wk	BAL#	CIN	CLE	PIT*	16	10-5	9-6	5-10	
13	7-5	6-6	3-9	11-1	8	Bye	2-5	4-3	5-2	1	1-0	0-1	0-1	1-0	17	10-5			7-8 8-8
14	8-5	6-7	3-10	12-1	9	4-4	2-6	5-3	6-2	2	1-1	1-1	0-2	2-0	17	10-0	10-6	5-11	0-0
15	8-6	6-8	3-11	13-1	10	4-5	3-6	5-4	7-2	3	2-1	2-1	0-3	3-0					
16	8-7	7-8	3-12	14-1	11	4-6	3-7	6-4	7-3	4	3-1	2-2	1-3	3-1					
17	9-7	8-8	4-12	15-1	12	4-7	4-7	7-4	8-3	5	4-1	2-3	1-4	Вуе					
.,	, ,	0 0	1 12	10 1	13	4-8	4-8	7-5	9-3	6	4-2	Bye	1-5	4-1					
		200	)5		14	4-9	5-8	8-5	9-4	7	5-2	2-4	2-5	5-1					
Wk	BAL	CIN*	CLE	PIT#	15	4-10	5-9	9-5	9-5	8	Bye	2-4	Bye	5-2					
1	0-1	1-0	0-1	1-0	16	4-10 4-11	6-9	9-6	9-5 10-5	9	6-2	2-6	3-5	6-2					
2	0-1	2-0	1-1	2-0	17	5-11	7-9	10-6	10-5	10	6-3	2-0 2-7	3-6	6-3					
3	Bye	3-0	1-1	2-0 2-1	17	J-11	1-7	10-0	10-0	11	0-3 7-3	2- <i>1</i> 2-8	3-0 3-7	0-3 7-3					
										12	7-3 8-3	2-8 2-9	3- <i>1</i> 4-7						
4	1-2	4-0 4-1	Bye	Bye						13				8-3					
5	1-3	4-1	2-2	3-1	I					13	8-4	2-10	5-7	9-3	I				

### **STEELERS NFL RANKINGS (1970-2012)**

	Total	<b>OFFENSE</b> Rushing	Passing	Total	<b>DEFENSE</b> Rushing	Passing	TURNOVERS Ratio (ranking)
1970	20	12	18	14	12	17	-10
1971	17	13	14t	18	5	26	+7
1972	13	2	22	8	6	10	+22
1973	11	8	15	4	5	5	+15
1974	8	2	21	1	6	1	+7
1975	7	2	14	4	8	4	+2
1976	9	1	22	1	1	6	+15
1977	4	7	5	7	5	12	-5
1978	8t	14	12	3	2	12	+11
1979	1	2	2	2	4	10	-10
1980	6	15	6	12	7	22	-2
1981	11	5	13	22	8	26	-5
1982	8	8	17	17	1	23	0
1983	22	4	27	3	7	5	+2
1984	8	6t	15	5	4	15	+2 (11)
1985	13	13	13	6	12	2	-1
1986	20	7	24	18	15	18	-3 (16)
1987	25	5	28	13	4	23	+11 (4t)
1988	15	6	21	28	14	27	-6 (22t)
1989	28	18	28	19	19t	16	+11 (3t)
1990	22	13	25	1	11	1	+10 (5)
1991	20	17	18	22	11	26	0 (11t)
1992	9	4	21	13	17t	8	+11 (2)
1993	7	6	13	3	3	15	+11 (3t)
1994	13	1	23	2	7	3	+14 (1)
1995	6	12	8	3	2	6	0 (14t)
1996	15	2	27	2	3	5	+7 (7t)
1997	6	1	23	6	1	18	+1 (14)
1998	25	7	29	12	13	18	-3 (18)
1999	22	10	26	11	26	4	+3 (12t)
2000	18	4	29	7	12	9	+14 (6)
2001	3	1	21	1	1	4	+7 (9t)
2002	4	9	7	3	1	20	0 (15t)
2003	22	31	14	9	12	11	-3 (21)
2004	16	2	28	1	1	4	+11 (5t)
2005	15	5	24	4	3	16	+7 (9t)
2006	7	10	9	9	3	20	-8 (27t)
2007	17	3	22	1	3	3	+3 (12)
2008	22	23	17	1	2	1	+4 (11t)
2009	7	19	9	5	3	16	-3 (20)
2010	14	11	14	2	1	12	+17 (2)
2011	12	14	10	1	8	1	-13 (28t)
2012	21	26	14	1	2	1	-10 (24t)

### **Steelers in Domes Since 1970 Merger (Overall 31-28)**

				Lucas Oil			<u>E</u> (	dward Jone	<u>es</u>	<u>Reliant</u>	Univ. of Phoenix	<u>Cowboys</u>
<u>Year</u>	<u>Astrodome</u>	<u>Kingdome</u>	<u>Silverdome</u>	Stadium*	<u>Superdome</u>	<u>Metrodome</u>	Georgia Dome	Dome**	Ford Field	<u>Stadium</u>	<u>Stadium</u>	<u>Stadium</u>
1970	W (7-3)											
1971	L (29-3)											
1972	W (9-3)											
1973	W (36-7)											
1974	W (13-7)											
1975	W (32-9)											
1976	W (21-0)											
1977	L (27-10)											
1978	W (13-3)											
1979	L (20-17)											
1980	L (6-0)											
1981	L (21-20)	L (24-21)			W (20-6)							
1982	W (24-10)	L (16-0)										
1983	W (40-28)	W (27-21)	L (45-3)									
1984	L (23-20) ot			L (17-16)	L (27-24)							
1985	W (30-7)	1 (00.0)										
		L (30-0)										
1987	L (24-16)											
1988	W (37-34)		W (22.2)									
1989	L (27-0)		W (23-3)									
	W (26-23) ot ^				W (9-6)							
1990 1991	L (34-14) L (31-6)			W (21-3)	VV (9-0)							
1992	W (29-24)			W (Z1-3)								
1993	L (23-3)	L (16-6)				W (45-17)						
1994	W (12-9) ot	L (30-13)				W (4J-17)						
1995	W (34-17)	L (30 13)										
1996	L (23-13)						W (20-17)					
1997	2 (20 .0)						(20)					
1998			L (19-16) ot									
1999			( -, -, -,									
2000												
2001												
2002					L (32-29)							
2003												
2004												
2005				L (26-7)						W (27-7)		
				W (21-18) ^		W (18-3)			W (21-10) +			
2006							L (41-38) ot					
2007								W (41-24)			L (21-14)	
2008												
2009							W (28-20)					
2010					L (20-10)							L (31-25) #
2011				W (23-20)						L (17-10)	W (32-20)	
2012 Totals	14 10	1 5	1 2	2.2	າາ	2.0	2.1	1.0	1.0	11	11	0.1
Totals	5 16-12	1-5	1-2	3-2	2-3	2-0	2-1	1-0	1-0	1-1	1-1	0-1

<sup>\* —</sup> Lucas Oil Stadium is the new home of The Indianapolis Colts. The Indianapolis Colts formerly played at the RCA Dome (1984-2008). The RCA Dome was formerly the Hoosier Dome (switched names in 1994).

<sup>\*\* —</sup> The Edward Jones Dome was formerly the TWA Dome and the Dome at America's Center (switched names in 2002).

<sup>^ —</sup> Playoff Game

<sup>+ —</sup> Super Bowl XL vs. Seattle # — Super Bowl XLV vs. Green Bay

### **STEELERS RUSHING COMBINATIONS 11969-20121**

Subarishman Dayer   166   E63   40   2   34   1999   Meril Hoge   203   772   3.8   7   411	Year	Player	Att.	Yds.	Avg.	TD	Long	Year	Player	Att.	Yds.	Avg.	TD	Long
Sease Redmen   110	2012	Jonathan Dwyer	156	623	4.0	2	34		Merril Hoge	203	772	3.8		41t
Total 266 10.33 3.9 4 3.4 For a second process of the control of t										109	418	3.8	0	38
Part			266		3.9		34						7	
Saace Redman   110	2011	Rashard Mendenhall				9		1989	Tim Worley	195		3.9	5	38
Total 388 1,497 4,29 12 688 Fotal 381 1,391 3,7 13 38 20 1868 Fotal 381 1,391 3,7 13 3 20 1868 Fotal 376 1,273 3,9 13 50 4 3 20 1868 Fotal 376 1,273 3,9 13 50 4 3 20 1868 Fotal 376 1,274 3,9 13 50 4 3 20 1868 Fotal 376 1,274 3,9 13 50 4 3 20 1868 Fotal 376 1,274 3,9 13 50 4 3 20 1868 Fotal 376 1,274 3,9 13 50 4 3 20 1868 Fotal 376 1,274 3,9 13 50 4 3 20 1868 Fotal 376 1,274 3,9 13 50 4 3 20 1868 Fotal 376 1,274 3,9 13 50 4 3 20 1868 Fotal 376 1,274 3,9 13 50 18 50 18 18 18 18 18 18 18 18 18 18 18 18 18										186	621	3.3	8	31
Pasherd Merchament 3024			338			12			-	381	1,391	3.7	13	38
Saace Redman   52   247   4.8   0   23   23   23   23   247   4.8   0   33   34   35   34   34   34   34   34	2010	Rashard Mendenhall						1988	Merril Hoge	170		4.1	3	20
Mille Parker   96   399   40   0   34   34   37   38   39   40   0   34   39   30   30   40   34   39   30   30   30   30   30   30   30										87	409	4.7	0	33
Villic Parker   98   389   4.0   0   34   Frank Pollard   128   536   4.2   3   33   33   32   33   33   34   34		Total	376	1,520	4.0	13	50t		Total	257	1,114	4.3	3	33
Willie Parker   98   339   4.0   0   34   Frank Pollard   128   536   4.2   3   3   3   3   3   3   3   3   3	2009	Rashard Mendenhall	242				60	1987	Earnest Jackson	180	696	3.9	1	39
Willie Parker   210						0	34		Frank Pollard	128	536	4.2	3	33
Mewelde Moore   140   588   42   5   32t   Waller Abercombie   214   677   4.1   38t		Total	340	1,497	4.4	7	60		Total	308	1,232	4.0	4	39
Total 350 1,379 3.9 10 34t	2008	Willie Parker	210			5	34t	1986	Earnest Jackson	216	910	4.2	5	31
		Mewelde Moore	140	588	4.2	5	32t		Walter Abercrombie	214	877	4.1	6	38t
Willie Parker   321   1,316   4,1   2   32   32   585   Frank Pollard   233   991   4,3   3   3   5   5   5   7   5   5   7   5   5   7   5   5		Total	350			10			Total	430	1,787	4.2	11	38t
Najeh Davenport 107	2007	Willie Parker	321		4.1	2	32	1985	Frank Pollard	233	991	4.3	3	56
Total 428 1,815 42 7, 45			107		4.7	5			Walter Abercrombie	227	851	3.8	7	32t
Nejne Parker   337		•		1,815	4.2	7	45		Total	460	1,842	4.0	10	56
Najeh Davenport   60   221   3.7   1   48   Walter Abercomble   145   610   4.2   1   31	2006	Willie Parker				13	76	1984	Frank Pollard	213	851	4.0	6	52
Total   397   1,715   4.3   14   76   Total   358   1,461   4.1   7   52			60		3.7	1	48		Walter Abercrombie	145	610	4.2	1	31
Jerome Bettis   110   388   3.3   9   39   Frank Pollard   135   608   4.5   4   32				1,715		14	76		Total	358	1,461	4.1	7	52
Total   365   1,570   4.3   13   80t   Total   414   1,615   3.9   9   3.2   2.2	2005	Willie Parker	255	1,202	4.7	4	80t	1983	Franco Harris	279	1,007	3.6	5	19
Total 365 1,570 4.3 13 80t		Jerome Bettis	110	368	3.3	9	39		Frank Pollard	135	608	4.5	4	32
Duce Staley   192   830   941   3.8   13   29   1982   Franco Harris   140   604   4.3   2   2   18		Total	365	1,570		13	80t		Total	414	1,615	3.9	9	32
Total	2004	Jerome Bettis	250		3.8	13	29	1982	Franco Harris	140	604	4.3	2	21
December   Section   Petro   Section   Petro   Section   Petro   Section   Petro   P		Duce Staley	192	830	4.3	1	38		Frank Pollard	62	238	3.8	2	18
Amos Zereoue   132		Total	442	1,771	4.0	14	38		Total	202	842	4.2	4	21
Total	2003	Jerome Bettis	246	811	3.3	7	21	1981	Franco Harris	242	987	4.1	8	50
Amos Zereoue		Amos Zereoue	132	433	3.3	2	22		Frank Pollard	123	570	4.6	2	29
Amos Zereoue		Total	378	1,244	3.3	9	22		Total	365	1,557	4.3	10	50
Total	2002	Amos Zereoue	193		3.9	4	42	1980	Franco Harris	208	789	3.8	4	26
December   Perform   Per		Jerome Bettis	187	666	3.6	9	41t		Rocky Bleier	78	340	4.4	1	19
Note   Stewart   96		Total	380	1,428	3.8	13	42		Total	286		3.9	5	26
Total   321   1,609   5.0   9   48t	2001	Jerome Bettis	225	1,072	4.8	4	48	1979	Franco Harris	267	1,186	4.4	11	71t
Decome Bettis   355   1,341   3.8   8   30   1978   Franco Harris   310   1,082   3.5   8   37		Kordell Stewart	96	537	5.6	5	48t		Sidney Thornton	118	585	5.0	6	75
Nordell Stewart   78		Total	321	1,609	5.0	9	48t		Total	385	1,771	4.6	17	
Total	2000	Jerome Bettis	355	1,341	3.8	8	30	1978	Franco Harris	310	1,082	3.5	8	37
Page   Jerome Bettis   Page   1,091   3.6   7   35   1977   Franco Harris   Richard Huntley   93   567   6.1   5   52   Franco Harris   Rocky Bleier   135   465   3.4   4   16   16		Kordell Stewart	78	436	5.6	7	45t		Rocky Bleier	165		3.8	5	24
Richard Huntley   93   567   6.1   5   52   Rocky Bleier   135   465   3.4   4   16   Total   392   1,658   4.2   12   52   Total   435   1,627   3.7   15   6ft   6ft   6ft   6ft   6ft   70   75   75   75   75   75   75   75		Total	433	1,777		15			Total	475		3.6	13	37
Total   392   1,658   4.2   12   52   Total   435   1,627   3.7   15   61t	1999	Jerome Bettis	299	1,091	3.6	7	35	1977	Franco Harris	300	1,162	3.9	11	61t
1998   Jerome Bettis   316   1,185   3.8   3   42   1976   Franco Harris   289   1,128   3.9   14   30		Richard Huntley	93	567	6.1	5	52		Rocky Bleier	135	465	3.4	4	16
Kordell Stewart   81   406   5.0   2   56   Rocky Bleier   220   1,036   4.7   5   28		Total	392	1,658	4.2	12	52							
Total         397         1,591         4.1         5         56         Total         509         2,164         4.3         19         30           1997         Jerome Bettis         375         1,665         4.4         7         34         1975         Franco Harris         262         1,006         3.8         10         36           Kordell Stewart         48         476         5.4         11         74t         Rocky Bleier         140         528         3.8         2         17           Total         463         2,141         4.6         18         74t         Total         402         1,534         3.8         12         36           1996         Jerome Bettis         320         1,431         4.5         11         50t         1974         Franco Harris         208         1,006         4.8         5         54           Erric Pegram         97         509         5.2         1         27         Rocky Bleier         88         373         4.2         2         18           1995         Erric Pegram         213         813         3.8         5         38         1973         Franco Harris         188         698	1998	Jerome Bettis	316	1,185	3.8	3		1976	Franco Harris				14	
1997   Jerome Bettis   375   1,665   4.4   7   34   1975   Franco Harris   262   1,006   3.8   10   36		Kordell Stewart	81	406	5.0	2	56		Rocky Bleier				5	
Kordell Stewart   88   476   5.4   11   74t   Rocky Bleier   140   528   3.8   2   17		Total	397	1,591	4.1	5				509				30
Total         463         2,141         4.6         18         74t         Total         402         1,534         3.8         12         36           1996         Jerome Bettis         320         1,431         4.5         11         50t         1974         Franco Harris         208         1,006         4.8         5         54           Erric Pegram         97         509         5.2         1         27         Rocky Bleier         88         373         4.2         2         18           Total         417         1,940         4.6         12         50t         Total         296         1,379         4.6         7         54           1995         Erric Pegram         213         813         3.8         5         38         1973         Franco Harris         188         698         3.7         3         35           Barm Morris         148         559         3.8         14         38         70tal         320         1,252         3.9         5         47           1994         Barry Foster         216         851         3.9         5         29t         1972         Franco Harris         188         1,055 <t< td=""><td>1997</td><td>Jerome Bettis</td><td>375</td><td>1,665</td><td></td><td>7</td><td></td><td>1975</td><td></td><td></td><td></td><td></td><td>10</td><td></td></t<>	1997	Jerome Bettis	375	1,665		7		1975					10	
1996   Jerome Bettis   320   1,431   4.5   11   50t   1974   Franco Harris   208   1,006   4.8   5   54		Kordell Stewart	88	476	5.4	11	74t		Rocky Bleier	140				17
Erric Pegram   97   509   5.2   1   27   Rocky Bleier   88   373   4.2   2   18		Total	463	2,141	4.6	18	74t		Total	402			12	36
Total         417         1,940         4.6         12         50t         Total         296         1,379         4.6         7         54           1995         Erric Pegram         213         813         3.8         5         38         1973         Franco Harris         188         698         3.7         3         35           Bam Morris         148         559         3.8         9         30t         Preston Pearson         132         554         4.2         2         47           Total         361         1,372         3.8         14         38         Total         320         1,252         3.9         5         47           1994         Barry Foster         216         851         3.9         5         29t         1972         Franco Harris         188         1,055         5.6         10         75t           1994         Barry Foster         216         851         3.9         5         29t         1972         Franco Harris         188         1,055         5.6         10         75t           1994         Barry Foster         216         851         4.1         12         29t         Total         338	1996			1,431		11	50t	1974					5	54
1995         Erric Pegram         213         813         3.8         5         38         1973         Franco Harris         188         698         3.7         3         35           Bam Morris         148         559         3.8         9         30t         Preston Pearson         132         554         4.2         2         47           Total         361         1,372         3.8         14         38         Total         320         1,252         3.9         5         47           1994         Barry Foster         216         851         3.9         5         29t         1972         Franco Harris         188         1,055         5.6         10         75t           Bam Morris         198         836         4.2         7         20         Franco Harris         188         1,055         5.6         10         75t           Total         414         1,687         4.1         12         29t         Total         338         1,720         5.1         14         75t           1993         Leroy Thompson 205         763         3.7         3         36         1971         Frenchy Fuqua         155         625         4.0 <td></td> <td>Erric Pegram</td> <td>97</td> <td>509</td> <td>5.2</td> <td>1</td> <td>27</td> <td></td> <td>Rocky Bleier</td> <td>88</td> <td></td> <td></td> <td>2</td> <td>18</td>		Erric Pegram	97	509	5.2	1	27		Rocky Bleier	88			2	18
Bam Morris         148         559         3.8         9         30t         Preston Pearson         132         554         4.2         2         47           Total         361         1,372         3.8         14         38         Total         320         1,252         3.9         5         47           1994         Barry Foster         216         851         3.9         5         29t         1972         Franco Harris         188         1,055         5.6         10         75t           Bam Morris         198         836         4.2         7         20         Frenchy Fuqua         150         665         4.4         4         47           Total         414         1,687         4.1         12         29t         Total         338         1,720         5.1         14         75t           1993         Leroy Thompson 205         763         3.7         3         36         1971         Frenchy Fuqua         155         625         4.0         4         30           Barry Foster         177         711         4.0         8         38         Preston Pearson         131         605         4.6         2         27			417	1,940	4.6	12			Total	296	1,379			
Total         361         1,372         3.8         14         38         Total         320         1,252         3.9         5         47           1994         Barry Foster         216         851         3.9         5         29t         1972         Franco Harris         188         1,055         5.6         10         75t           Barm Morris         198         836         4.2         7         20         Frenchy Fuqua         150         665         4.4         4         47           Total         414         1,687         4.1         12         29t         Total         338         1,720         5.1         14         75t           1993         Leroy Thompson 205         763         3.7         3         36         1971         Frenchy Fuqua         155         625         4.0         4         30           Barry Foster         177         711         4.0         8         38         Preston Pearson         131         605         4.6         2         27           Total         382         1,474         3.8         11         38         38         1970         Frenchy Fuqua         138         691         5.0	1995	Erric Pegram	213	813	3.8	5	38	1973	Franco Harris	188	698		3	35
1994         Barry Foster         216         851         3.9         5         29t         1972         Franco Harris         188         1,055         5.6         10         75t           Bam Morris         198         836         4.2         7         20         Frenchy Fuqua         150         665         4.4         4         47           Total         414         1,687         4.1         12         29t         Total         338         1,720         5.1         14         75t           1993         Leroy Thompson 205         763         3.7         3         36         1971         Frenchy Fuqua         155         625         4.0         4         30           Barry Foster         177         711         4.0         8         38         Preston Pearson         131         605         4.6         2         27           Total         382         1,474         3.8         11         38         Total         286         1,230         4.3         6         30           1992         Barry Foster         390         1,690         4.3         11         69         1970         Frenchy Fuqua         138         691         5.0 <td></td> <td>Bam Morris</td> <td>148</td> <td>559</td> <td>3.8</td> <td></td> <td></td> <td></td> <td>Preston Pearson</td> <td>132</td> <td></td> <td>4.2</td> <td>2</td> <td>47</td>		Bam Morris	148	559	3.8				Preston Pearson	132		4.2	2	47
Bam Morris         198         836         4.2         7         20         Frenchy Fuqua         150         665         4.4         4         47           Total         414         1,687         4.1         12         29t         Total         338         1,720         5.1         14         75t           1993         Leroy Thompson 205         763         3.7         3         36         1971         Frenchy Fuqua         155         625         4.0         4         30           Barry Foster         177         711         4.0         8         38         Preston Pearson         131         605         4.6         2         27           Total         382         1,474         3.8         11         38         Total         286         1,230         4.3         6         30           1992         Barry Foster         390         1,690         4.3         11         69         1970         Frenchy Fuqua         138         691         5.0         7         85           Leroy Thompson         35         157         4.5         1         25         Preston Pearson         173         503         2.9         2         30		Total	361	1,372	3.8	14	38		Total	320	1,252		5	47
Total         414         1,687         4.1         12         29t         Total         338         1,720         5.1         14         75t           1993         Leroy Thompson 205         763         3.7         3         36         1971         Frenchy Fuqua         155         625         4.0         4         30           Barry Foster         177         711         4.0         8         38         Preston Pearson         131         605         4.6         2         27           Total         382         1,474         3.8         11         38         Total         286         1,230         4.3         6         30           1992         Barry Foster         390         1,690         4.3         11         69         1970         Frenchy Fuqua         138         691         5.0         7         85           Leroy Thompson         35         157         4.5         1         25         Preston Pearson         173         503         2.9         2         30           Total         425         1,847         4.3         12         69         Total         311         1,194         3.8         9         85	1994	Barry Foster	216	851	3.9	5	29t	1972	Franco Harris	188	1,055	5.6	10	75t
1993         Leroy Thompson 205         763         3.7         3         36         1971         Frenchy Fuqua         155         625         4.0         4         30           Barry Foster         177         711         4.0         8         38         Preston Pearson         131         605         4.6         2         27           Total         382         1,474         3.8         11         38         Total         286         1,230         4.3         6         30           1992         Barry Foster         390         1,690         4.3         11         69         1970         Frenchy Fuqua         138         691         5.0         7         85           Leroy Thompson         35         157         4.5         1         25         Preston Pearson         173         503         2.9         2         30           Total         425         1,847         4.3         12         69         Total         311         1,194         3.8         9         85           1991         Merrill Hoge         165         610         3.7         2         24         1969         Dick Hoak         151         531         3.5		Bam Morris	198	836	4.2	7	20		Frenchy Fuqua	150	665	4.4	4	47
Barry Foster         177         711         4.0         8         38         Preston Pearson         131         605         4.6         2         27           Total         382         1,474         3.8         11         38         Total         286         1,230         4.3         6         30           1992         Barry Foster         390         1,690         4.3         11         69         1970         Frenchy Fuqua         138         691         5.0         7         85           Leroy Thompson         35         157         4.5         1         25         Preston Pearson         173         503         2.9         2         30           Total         425         1,847         4.3         12         69         Total         311         1,194         3.8         9         85           1991         Merrill Hoge         165         610         3.7         2         24         1969         Dick Hoak         151         531         3.5         2         13           Barry Foster         96         488         5.1         1         56t         Earl Gros         116         343         3.0         4         16 <td></td> <td>Total</td> <td>414</td> <td>1,687</td> <td>4.1</td> <td>12</td> <td>29t</td> <td></td> <td>Total</td> <td>338</td> <td>1,720</td> <td>5.1</td> <td>14</td> <td>75t</td>		Total	414	1,687	4.1	12	29t		Total	338	1,720	5.1	14	75t
Barry Foster         177         711         4.0         8         38         Preston Pearson         131         605         4.6         2         27           Total         382         1,474         3.8         11         38         Total         286         1,230         4.3         6         30           1992         Barry Foster         390         1,690         4.3         11         69         1970         Frenchy Fuqua         138         691         5.0         7         85           Leroy Thompson         35         157         4.5         1         25         Preston Pearson         173         503         2.9         2         30           Total         425         1,847         4.3         12         69         Total         311         1,194         3.8         9         85           1991         Merril Hoge         165         610         3.7         2         24         1969         Dick Hoak         151         531         3.5         2         13           Barry Foster         96         488         5.1         1         56t         Earl Gros         116         343         3.0         4         16	1993	Leroy Thompson	205	763	3.7	3	36	1971	Frenchy Fuqua	155	625	4.0	4	30
1992         Barry Foster         390         1,690         4.3         11         69         1970         Frenchy Fuqua         138         691         5.0         7         85           Leroy Thompson         35         157         4.5         1         25         Preston Pearson         173         503         2.9         2         30           Total         425         1,847         4.3         12         69         Total         311         1,194         3.8         9         85           1991         Merril Hoge         165         610         3.7         2         24         1969         Dick Hoak         151         531         3.5         2         13           Barry Foster         96         488         5.1         1         56t         Earl Gros         116         343         3.0         4         16				711	4.0	8	38		Preston Pearson	131	605	4.6	2	27
1992         Barry Foster         390         1,690         4.3         11         69         1970         Frenchy Fuqua         138         691         5.0         7         85           Leroy Thompson         35         157         4.5         1         25         Preston Pearson         173         503         2.9         2         30           Total         425         1,847         4.3         12         69         Total         311         1,194         3.8         9         85           1991         Merril Hoge         165         610         3.7         2         24         1969         Dick Hoak         151         531         3.5         2         13           Barry Foster         96         488         5.1         1         56t         Earl Gros         116         343         3.0         4         16						11				286	1,230	4.3		30
Leroy Thompson 35 157 4.5 1 25 Preston Pearson 173 503 2.9 2 30  Total 425 1,847 4.3 12 69 Total 311 1,194 3.8 9 85  1991 Merril Hoge 165 610 3.7 2 24 1969 Dick Hoak 151 531 3.5 2 13  Barry Foster 96 488 5.1 1 56t Earl Gros 116 343 3.0 4 16	1992							1970	Frenchy Fuqua					
Total 425 1,847 4.3 12 69 Total 311 1,194 3.8 9 85  1991 Merril Hoge 165 610 3.7 2 24 1969 Dick Hoak 151 531 3.5 2 13  Barry Foster 96 488 5.1 1 56t Earl Gros 116 343 3.0 4 16		•								173		2.9	2	30
1991         Merril Hoge         165         610         3.7         2         24         1969         Dick Hoak         151         531         3.5         2         13           Barry Foster         96         488         5.1         1         56t         Earl Gros         116         343         3.0         4         16									Total					
Barry Foster 96 488 5.1 1 56t Earl Gros 116 343 3.0 4 16	1991	Merril Hoge	165					1969	Dick Hoak	151			2	
•		•												

### **STEELERS RECEIVING COMBINATIONS 11969-20121**

Year	Player	Rec.	Yds.	Avg.	TD	Long	Year	Player	Rec.	Yds.	Avg.	TD	Long
2012	Heath Miller	71	816	11.5	8	43	1990	Louis Lipps	50	682	13.6	3	37
	Antonio Brown	66	787	11.9	5	60t		Merril Hoge	40	342	8.6	3	27
	Total	137	1,603	11.7	13	60t		Total	90	1,024	11.4	6	37
2011	Mike Wallace	72	1,193	16.6	8	95t	1989	Louis Lipps	50	944	18.9	5	79t
	Antonio Brown	69	1,108	16.1	2	79t		Rodney Carter		267	7.0	3	22t
	Total	141	2,301	16.3	10	95t		Total	88	1,211	13.7	8	79t
2010	Mike Wallace	60	1,257	21.0	10	56t	1988	Louis Lipps	50	973	19.5	5	89t
	Hines Ward	59	755	12.8	5	43		Merril Hoge	50	487	9.7	3	40
	Total	119	2,012	16.9	15	56t		Total	100	1,460	14.6	8	89t
2009	Hines Ward	95	1,167	12.3	6	54	1987	John Stallworth	41	521	12.7	2	45
	Santonio Holmes	79	1,248	15.8	5	57		Walter Abercrombie	24	209	8.7	0	24
	Total	174	2,415	13.9	11	57		Total	65	730	11.2	2	45
2008	Hines Ward	81	1,043	12.9	7	49	1986	Walter Abercrombie	47	395	8.4	2	27
	Santonio Holmes	55	821	14.9	5	48		Louis Lipps	38	590	15.5	2	48
	Total	136	1,864	13.7	12	49		Total		985	11.6	4	48
2007	Hines Ward	71	732	10.3	7	25	1985	John Stallworth	75	937	12.5	5	41
	Santonio Holmes	52	942	18.1	8	83		Louis Lipps	59	1,134	19.2	12	51
	Total	123	1,674	13.6	15	83		Total		2,071	15.5	17	51
2006	Hines Ward		975	13.2	6	70t	1984	John Stallworth		1,395	17.4	11	51
	Santonio Holmes	49	824	16.8	2	67t		Louis Lipps	45	860	19.1	9	80t
	Total	123	1,799	14.6	8	70t		Total	125	2,255	18.0	20	80t
2005	Hines Ward	69	975	14.1	11	85t	1983	Calvin Sweeney		577	14.8	5	42
	Antwaan Randle El	35	558	15.9	1	63t		Bennie Cunningham	35	442	12.6	3	25
	Total		1,533	14.7	12	85t		Total	74	1,019	13.8	8	42
2004	Hines Ward	80	1,004	12.6	4	58	1982	Franco Harris	31	249	8.0	0	20
	Antwaan Randle El	43	601	14.0	3	39		John Stallworth	27	441	16.3	7	74t
	Total	123	1,605	13.0	7	58		Total	58	690	11.9	7	74t
2003	Hines Ward	95	1,163	12.2	10	50	1981	John Stallworth	63	1,098	17.4	5	55
	Plaxico Burress		860	14.3	4	47		Bennie Cunningham	41	574	14.0	3	30
	Total	155	2,023	13.1	14	50		Total	104	1,672	16.1	8	55
2002	Hines Ward	112	1,329	11.9	12	72t	1980	Lynn Swann	44	710	16.1	7	68t
	Plaxico Burress	78	1,325	17.0	7	62t		Jim Smith	37	711	19.2	9	45t
	Total	190	2,654	13.9	19	72t		Total	81	1,421	17.5	16	68t
2001	Hines Ward	94	1,003	10.7	4	34	1979	John Stallworth	70	1,183	16.9	8	65t
	Plaxico Burress	66	1,008	15.3	6	43		Lynn Swann		808	19.7	5	65
	Total	160	2,011	15.3	10	43		Total	111	1,991	17.9	13	65t
2000	Hines Ward	48	672	14.0	4	77t	1978	Lynn Swann	61	880	14.4	11	62
	Bobby Shaw	40	672	16.8	4	45t		John Stallworth	41	798	19.5	9	70
	Total	88	1,344	15.3	8	77t		Total	102	1,678	16.5	20	70
1999	Troy Edwards	61	714	11.7	5	41	1977	Lynn Swann	50	789	15.8	7	47
	Hines Ward	61	638	10.5	7	42		John Stallworth	44	784	17.8	7	49t
	Total	122	1,352	11.1	12	42		Total	94	1,573	16.7	14	49t
1998	Courtney Hawkins	66	751	11.4	1	53	1976	Lynn Swann		516	18.4	3	47
	Charles Johnson	65	815	12.5	7	55t		Rocky Bleier	24	294	12.3	0	32
	Total	131	1,566	11.9	8	55t		Total	52	810	15.6	3	47
1997	Yancey Thigpen	79	1,398	17.7	7	69t	1975	Lynn Swann	49	781	15.9	11	43t
	Charles Johnson	46	568	12.3	2	49		Franco Harris	28	214	7.6	1	44t
	Total	125	1,966	15.7	9	69t		Total	77	995	12.9	12	44t
1996	Andre Hastings	72	739	10.3	6	38	1974	Frank Lewis		365	12.2	4	31t
	Charles Johnson	60	1,008	16.8	3	70t		Franco Harris	23	200	8.7	1	31t
	Total	132	1,747	13.2	9	70t		Total	53	565	10.7	5	31t
1995	Yancey Thigpen	85	1,307	15.4	5	43	1973	Ron Shanklin	30	711	23.7	10	67
	Andre Hastings	48	502	10.5	1	36		Frank Lewis	23	409	17.8	3	53t
	Total	133	1,809	13.6	6	43		Total	53	1,120	21.1	13	67
1994	John L. Williams	51	378	7.4	2	23	1972	Ron Shanklin	38	669	17.6	3	57t
	Eric Green	46	618	13.4	4	46		Frank Lewis	27	391	14.5	5	52
	Total	97	996	10.3	6	46		Total	65	1,060	16.3	8	57t
1993	Eric Green	63	942	15.0	5	71t	1971	Ron Shanklin	49	652	13.3	6	42
	Dwight Stone	41	587	14.3	2	44		Frenchy Fuqua		427	8.7	1	40
	Total		1,529	14.7	7	71t		Total		1,079	11.0	7	42
1992	Jeff Graham		711	14.5	1	51	1970	Ron Shanklin		691	23.0	4	81
	Barry Foster		344	9.6	0	42		Dave Smith		458	15.3	2	87
	Total		1,055	12.4	1	51		Total		1,149	19.2	6	87
1991	Louis Lipps		671	12.2	2	35	1969	Roy Jefferson		1,079	16.1	9	63
	Merril Hoge		379	7.7	1	25		J.R. Wilson		373	18.7	0	52
	Total		1,050	10.1	3	35		Total		1,452	16.7	9	63
			.,		•	-		. v.u		1,732	10.7	J	93

### **STEELERS QUARTERBACKS' STARTING RECORDS (1969-2012)**

Year	Player	Record
1969	.Terry Hanratty	0-5
1970	.Terry Hanratty	2-4
	_ * *	_
1971	Terry Bradshaw Terry Hanratty	1-0
	Terry Bradshaw	5-8
1972	.Terry Bradshaw	11-3
1973	.Terry Hanratty	2-2
	Terry Bradshaw	
	Joe Gilliam	0-1
1974	.Terry Hanratty	1-0
	Terry Bradshaw	5-2
	Joe Gilliam	4-1-1
1975	.Terry Bradshaw	12-2
1976	Terry Bradshaw	
	Mike Kruczek	6-0
1977	Terry Bradshaw	9-5
1978	Terry Bradshaw	14-2
1979	.Terry Bradshaw	12-4
	.Terry Bradshaw	
	Cliff Stoudt	
1981	.Terry Bradshaw	8-6
	Mark Malone	
1982	.Terry Bradshaw	6-3
1983	Terry Bradshaw	1-0
	Cliff Stoudt	9-6
1984	Cliff Stoudt	3-4
	Mark Malone	6-3
1985	David Woodley	4-2
	Mark Malone	3-5
	Scott Campbell	0-2
1986	.Mark Malone	6-8
	Bubby Brister	0-2
1987	.Mark Malone	
	Steve Bono	
1988	Bubby Brister	
	Todd Blackledge	1-2
1989	Bubby Brister	8-6
	Todd Blackledge	1-1
	Bubby Brister	
1991	Bubby Brister	
	Neil O'Donnell	
1992	Neil O'Donnell	
	Bubby Brister	2-2
1993	Neil O'Donnell	
	Mike Tomczak	0-1
1994	Neil O'Donnell	
	Mike Tomczak	2-0
1995	Neil O'Donnell	
	Mike Tomczak	
1996	Mike Tomczak	
	Jim Miller	
	Kordell Stewart	
	Kordell Stewart	
1999	Kordell Stewart	
	Mike Tomczak	1-4

Year	Player	Record
	Kordell Stewart	
2000	Kent Graham	
2001	Kordell Stewart	
	Tommy Maddox	
	Kordell Stewart	
2003	Tommy Maddox	
	Ben Roethlisberger	
	Tommy Maddox	
2005	Ben Roethlisberger	9-3
	Charlie Batch	
	Tommy Maddox	
2006	Ben Roethlisberger	
	Charlie Batch	
2007	Ben Roethlisberger	
	Charlie Batch	
2008	Ben Roethlisberger	12-4
	Ben Roethlisberger	
	Dennis Dixon	0-1
2010	Ben Roethlisberger	9-3
	Dennis Dixon	2-0
	Charlie Batch	1-1
2011	Ben Roethlisberger	
	Charlie Batch	
2012	Ben Roethlisberger	
	Charlie Batch	
	Byron Leftwich	0-1
Terry Bradsh	naw (1970-83)	107-51
	sberger (2004-12)	
	rart (1995-02)	
	ell (1990-95)	
	er (1986-92)	
	e (1981-87)	
	dox (2002-05)	
	ak (1993-99)	
	ley (1984-85)	
	k (1976-79)	
	ch (2002-12)	
	tty (1969-75)	
	1972-75)	
	n (2008-11)	
	(1987-88)	
	n (2000)	
Todd Blackle	edge (1988-89)	2-3
	vich (2008, 2010-12)	
	995-96)	
Cliff Stoudt (	1977-83)	0-1

Scott Campbell (1984-86)......0-2

#### STEELERS CAREER TOTAL YARDS FROM SCRIMMAGE LEADERS

Rank	Player	Tot. Yds.	Rush.	Rec.
1.	Franco Harris (1972-83)			
2.	Hines Ward (1998-11)	12,511	428	12,083
3.	Jerome Bettis (1996-05)	11,377	10,571	806
4.	John Stallworth (1974-87)	8,834	111	8,723
5.	Louis Lipps (1984-91)	6,406	388	6,018
6.	Willie Parker (2004-09)	6,075	5,378	697
7.	Lynn Swann (1974-82)	5,534	72	5,462
8.	Dick Hoak (1961-70)	5,417	3,965	1,452
9.	John Henry Johnson (1960-65)	5,195	4,381	814
10.	Merril Hoge (1987-93)	5,169	3,115	2,054
11.	Rocky Bleier (1968, 1971-80)	5,159	3,865	1,294
12.	Elbie Nickel (1947-57)	5,131	0	5,131
13.	Ray Mathews (1951-59)	4,976	1,057	3,919
14.	Frank Pollard (1980-88)			
15.	Barry Foster (1990-94)	4,747	3,943	804
16.	Buddy Dial (1959-63)			
17.	Walter Abercrombie (1982-87)	4,696	3,343	1,353
18.	Heath Miller (2005-12)	4,686	6	4,680
19.	Fran Rogel (1950-57)	4,358	3,271	1,087
20.	Rashard Mendenhall (2008-12)	4,210	3,549	661

#### ACTIVE CAREER YARDS FROM SCRIMMAGE LEADERS

Rank	Player	Tot. Yds.	Rush.	Rec.
1.	Heath Miller (2005-12)	4,686	6	4,680
2.	Rashard Mendenhall (2008-12)			
3.	Plaxico Burress (2000-2004, 2012)			
4.	Mike Wallace (2009-12)			
5.	Antonio Brown (2010-12)	,		,

#### STEELERS ALL-TIME PASSING LEADERS

<u>Rank</u>	Player	Att.		Yards				Rtg.
1.	Ben Roethlisberger (2004-12)	3,762	2,374	29,844	63.1	191	108	92.7
2.	Terry Bradshaw (1970-83)	3,901	2,025	27,989	51.9	212	210	70.9
3.	Kordell Stewart (1995-02)	2,107	1,190	13,328	56.5	70	72	72.3
4.	Neil O'Donnell (1990-95)	1,871	1,069	12,867	57.1	68	39	81.8
5.	Bubby Brister (1986-92)	1,477	776	10,104	52.5	51	57	69.8
6.	Bobby Layne (1958-62)	1,156	569	9,030	49.2	66	81	65.5
7.	Jim Finks (1949-55)	1,382	661	8,622	47.8	55	88	54.7
8.	Mark Malone (1980-87)	1,374	690	8,582	50.2	54	68	62.4
9.	Tommy Maddox (2001-05)							
10.	Mike Tomczak (1993-99)	973	546	6,649	56.1	37	43	71.6
11.	Ed Brown (1962-65)	736	339	5,821	46.1	38	50	62.3
12.	Bill Nelsen (1963-67)	591	274	4,440	46.4	27	30	66.1
13.	Dick Shiner (1968-69)	513	245	3,278	47.8	25	27	62.8
14.	Cliff Stoudt (1977-83)	479	244	3,217	50.9	14	28	57.9
15.	David Woodley (1984-85)	339	179	2,630	52.8	14	21	66.4
16.	Kent Nix (1967-69)	451	217	2,597	48.1	14	33	46.0
17.	Terry Hanratty (1969-75)	417	159	2,478	38.1	24	34	43.8
18.	Earl Morrall (1957-58)	335	155	2,175	46.3	12	19	56.0
19.	Joe Gilliam (1972-75)							
20.	Charlie Batch (2002-12)	278	165	2,069	59.4	12	12	79.0

#### **ACTIVE PASSING LEADERS**

Rank	Player	Att.	Comp.	Yards	Pct.	TDs	Int.	Rtg.
1.	Ben Roethlisberger (2004-12)	3,762	2,374	29,844	63.1	191	108	92.7
	Charlie Batch (2002-12)							
3.	Byron Leftwich (2008, 2010-12)	96	51	617	53.1	2	1	75.7

#### STEELERS ALL-TIME RUSHING LEADERS

Rank	Player	Att.	Yds.	Avg.	TDs
1.	Franco Harris (1972-83)	2,881	11,950	4.1	91
2.	Jerome Bettis (1996-05)	2,683	10,571	3.9	78
3.	Willie Parker (2004-09)				
4.	John Henry Johnson (1960-65)	1,006	4,381	4.4	26
5.	Frank Pollard (1980-88)	953	3,989	4.2	20
6.	Dick Hoak (1961-70)	1,132	3,965	3.5	25
7.	Barry Foster (1990-94)	915	3,943	4.3	26
8.	Rocky Bleier (1968, 1971-80)	928	3,865	4.2	23
9.	Rashard Mendenhall (2008-12)	864	3,549	4.1	29
10.	Walter Abercrombie (1982-87)	842	3,343	4.0	22
11.	Fran Rogel (1950-57)	900	3,271	3.6	17
12.	Merril Hoge (1987-93)	819	3,115	3.8	21
13.	John Fuqua (1970-76)	699	2,942	4.2	21
14.	Tom Tracy (1958-63)	737	2,717	3.7	15
15.	Kordell Stewart (1995-02)	496	2,561	5.2	35
16.	Terry Bradshaw (1970-83)	444	2,257	5.1	32
17.	Preston Pearson (1970-74)	573	2,243	3.9	8
18.	Lynn Chandnois (1950-56)	593	1,934	3.3	16
19.	Earnest Jackson (1986-88)				
20.	Amos Zereoue (1999-03)				

#### **ACTIVE RUSHING LEADERS**

Rank	Player	Att.	Yds.	Avg.	TDs
1.	Rashard Mendenhall (2008-12)	864	3,549	4.1	29
2.	Isaac Redman (2009-12)				
3.	Ben Roethlisberger (2004-12)				
4.	Jonathan Dwyer (2010-12)				
5.	Mike Wallace (2009-2012)				

#### STEELERS ALL-TIME RECEIVING LEADERS

Rank	Player	No.	Yds.	Avg.	TDs
1.	Hines Ward (1998-11)				
2.	John Stallworth (1974-87)	537	8,723	16.2	63
3.	Heath Miller (2005-12)	408	4,680	11.5	39
4.	Louis Lipps (1984-91)	358	6,018	16.8	39
5.	Lynn Swann (1974-82)	336	5,462	16.3	51
6.	Elbie Nickel (1947-57)				
7.	Franco Harris (1972-83)	306	2,284	7.5	9
8.	Plaxico Burress (2000-04, 2012)				
9.	Charles Johnson (1994-98)				
10.	Merril Hoge (1987-93)	241	2,054	8.5	13
11.	Mike Wallace (2009-12)				
	Santonio Holmes (2006-09)				
13.	Ray Mathews (1951-59)	230	3,919	17.0	34
14.	Yancey Thigpen (1992-97)				
15.	Buddy Dial (1959-63)				
16.	Bennie Cunningham (1976-85)	202	2,879	14.3	20
17.	Roy Jefferson (1965-69)				
18.	Eric Green (1990-94)				
19.	Antwaan Randle El (2002-05, 2010)				
20.	Ron Shanklin (1970-74)		•		

#### **ACTIVE RECEIVING LEADERS**

<u>Rank</u>	Player	No.	Yds.	Avg.	TDs
1.	Heath Miller (2005-12)	408	4,680	11.5	39
2.	Plaxico Burress (2000-04, 2012)				
3.	Mike Wallace (2009-12)				
4.	Antonio Brown (2010-12)				
5.	Emmanuel Sanders (2010-12)				

#### STEELERS ALL-TIME SCORING LEADERS

Rank	Player	TDs	PATs	FGs	Pts
1.	Gary Anderson (1982-94)	0	416	309	1,343
2.	Jeff Reed (2002-10)	0	307	204	919
3.	Roy Gerelà (1971-78)	0	293	146	731
4.	Franco Harris (1972-83)	100	0	0	600
5.	Hines Ward (1998-11)	#86	**5	0	526
6.	Jerome Bettis (1996-05)	80	**1	0	482
7.	Norm Johnson (1995-98)	0	137	105	452
8.	John Stallworth (1974-87)	#64	0	0	384
9.	Kris Brown (1999-01)	0	96	80	336
10.	Lynn Swann (1974-82)	+53	0	0	318
11.	Mike Clark (1964-67)	0	116	57	287
12.	Shaun Suisham (2010-12)	0	89	65	284
13.	Lou Michaels (1961-63)	0	91	62	277
14.	Louis Lipps (1984-91)	*46	0	0	276
15.	Ray Mathews (1951-59)	43	1	0	@261
16.	Buddy Dial (1959-63)	42	0	0	252
17.	Kordell Stewart (1995-02)	++40	0	0	240
18.	Heath Miller (2005-12)				
19.	Elbie Nickel (1947-57)	37	0	0	222
20.	Merril Hoge (1987-93)	34	0	0	204

#### **ACTIVE SCORING LEADERS**

Rank	Player	TDs	PATs	FGs	Pts
1.	Shaun Suisham (2010-12)	0	89	65	284
2.	Heath Miller (2005-12)	39	**1	0	236
	Mike Wallace (2009-12)				
	Rashard Mendenhall (2008-12)				
	Plaxico Burress (2000-2004, 2012)				

#Includes 1 rushing TD @Includes 1 Safety ++Includes 5 receiving TDs ^Includes 5 return TDs

<sup>+</sup>Includes 1 Rush TD and 1 TD on Punt Returns

<sup>\*</sup>Includes 4 rushing TDs and 3 TDs on Punt Returns

<sup>\*\*2-</sup>pt. Conversion

#### STEELERS ALL-TIME INTERCEPTION LEADERS

Rank	Player	Int.	Yds.	Avg.	TDs
1.	Mel Blount (1970-83)	57	736	12.9	2
2.	Jack Butler (1951-59)				
3.	Donnie Shell (1974-87)				
4.	Rod Woodson (1987-96)				
5.	Dwayne Woodruff (1979-90)				
6.	Mike Wagner (1971-80)				
7.	Jack Ham (1971-82)				
	Darren Perry (1992-98)				
9.	Troy Polamalu (2003-12)				
10.	Jack Lambert (1974-84)				

#### **ACTIVE INTERCEPTION LEADERS**

Rank	Player	Int.	Yds.	Avg.	<u>TDs</u>
1.	Troy Polamalu (2003-12)	30	362	12.1	2
2.	Ike Taylor (2003-12)	14	151	10.8	1
3.	Ryan Člark (2006-12)				
4.	Lawrence Timmons (2007-12)				
5.	James Harrison (2002, 2004-12)				
٥.	LaMarr Woodley (2007-12)				

#### STEELERS ALL-TIME SACK LEADERS

Rank	Player	QB Sacks
1.	Jason Gildon (1994-03)	77.0
2.	L.C. Greenwood (1969-81)	
3.	Joe Greene (1969-81)	66.0
4.	James Harrison (2002, 2004-12)	
5.	Joey Porter (1999-06)	
6.	Keith Willis (1982-91)	
7.	Greg Lloyd (1988-97)	
8.	LaMarr Woodley (2007-12)	
9.	Dwight White (1971-80)	
10.	Aaron Smith (1999-11)	
11.	Ernie Holmes (1972-77)	
12.	Kevin Greene (1993-95)	
13.	Gary Dunn (1976-87)	
14.	Clark Haggans (2000-07)	
15.	Steve Furness (1972-80)	
16.	Chad Brown (1993-96, 2006)	
	Mike Merriweather (1982-87)	
18.	James Farrior (2002-11)	
19.	Robin Cole (1977-87)	
20.	Jack Ham (1971-82)	

#### **ACTIVE SACK LEADERS**

Rank	Player	QB Sacks
1.	James Harrison (2002, 2004-12)	64.0
2.	LaMarr Woodley (2007-12)	52.0
3.	Brett Keisel (2002-12)	25.0
4.	Lawrence Timmons (2007-12)	
5.	Larry Foote (2002-08, 2010-12)	21.0

#### STEELERS ALL-TIME FUMBLE RECOVERY LEADERS

Rank	Player	Fum. Rec.	TDs
1.	Ernie Stautner (1950-63)	23	0
2.	Jack Ham (1971-82)		
3.	Donnie Shell (1974-87)		
4.	John Reger (1955-63)		
5.	Jack Lambert (1974-84)		
6.	Carnell Lake (1989-98)		
•	Greg Lloyd (1988-97)	=	
	Joe Greene (1969-81)		
9.	Robin Cole (1977-87)		
٠.	L.C. Greenwood (1969-81)		

#### **ACTIVE FUMBLE RECOVERY LEADERS**


Rank	Player	Fum. Rec.	TDs
1.	LaMarr Woodley (2007-12)	8	2
2.	James Harrison (2002, 2004-12)		
	Brett Keisel (2002-12)		
4.	Larry Foote (2002-08, 2010-12)		
••	Lawrence Timmons (2007-12)		



## **2012 Final Rosters/**

## Depth Chart

- → Depth Chart/Final Rosters
- **♦** Roster Moves
- → How the 2012 Steelers Were Built



#### 2012 PITTSBURGH STEELERS DEPTH CHART

#### **OFFENSE**

WR	88	<b>EMMANUEL SANDERS (5-11, 180, 3)</b>	80	Plaxico Burress (6-5, 232, 11)	18	David Gilreath (5-10, 169, 1)
LT	78	MAX STARKS (6-8, 345, 9)	73	Ramon Foster (6-6, 325, 4)		
LG	73	RAMON FOSTER (6-6, 325, 4)	53	Maurkice Pouncey (6-4, 304, 3)	62	John Malecki (6-2, 298, 1)
С	53	MAURKICE POUNCEY (6-4, 304, 3)	64	Doug Legursky (6-1, 315, 4)		
RG	<u>66</u>	DAVID DeCASTRO (6-5, 316, R)	64	Doug Legursky (6-1, 315, 4)	62	John Malecki (6-2, 298, 1)
RT	<u>68</u>	KELVIN BEACHUM (6-3, 306, R)	73	Ramon Foster (6-6, 325, 4)		
TE	45	LEONARD POPE (6-8, 264, 7)	<u>81</u>	David Paulson (6-4, 241, R)	82	Jamie McCoy (6-3, 240, 1)
RB	27	JONATHAN DWYER (5-11, 229, 3)	33	Isaac Redman (6-0, 230, 3)	34	Rashard Mendenhall (5-10, 225, 5)
					<u>22</u>	Chris Rainey (5-8, 178, R)
FB	46	WILL JOHNSON (6-2, 238, 1)				
QB	7	BEN ROETHLISBERGER (6-5, 241, 9)	4	Byron Leftwich (6-5, 250, 10)	16	Charlie Batch (6-2, 216, 15)
WR	84	ANTONIO BROWN (5-10, 186, 3)	89	Jerricho Cotchery (6-1, 200, 9)	80	Plaxico Burress (6-5, 232, 11)

#### **DEFENSE**

DE	96	ZIGGY HOOD (6-3, 300, 4)	65	Al Woods (6-4, 307, 3)		
NT	98	CASEY HAMPTON (6-1, 325, 12)	90	Steve McLendon (6-4, 280, 3)	<u>95</u>	Alameda Ta'amu (6-2, 348, R)
					<u>69</u>	Hebron Fangupo (6-0, 324, R)
DE	99	BRETT KEISEL (6-5, 285, 11)	97	Cameron Heyward (6-5, 288, 2)		
LOLB	56	LAMARR WOODLEY (6-2, 265, 6)	93	Jason Worilds (6-2, 262, 3)		
LILB	50	LARRY FOOTE (6-1, 239, 11)	55	Stevenson Sylvester (6-2, 231, 3)	40	Marshall McFadden (6-1, 233, 1)
RILB	94	LAWRENCE TIMMONS (6-1, 234, 6)	91	Brandon Johnson (6-5, 245, 7)		
ROLB	92	JAMES HARRISON (6-0, 242, 9)	<u>57</u>	Adrian Robinson (6-1, 250, R)		
LCB	23	KEENAN LEWIS (6-0, 208, 4)	37	Justin King (5-11, 197, 4)		
FS	25	RYAN CLARK (5-11, 205, 11)	29	Ryan Mundy (6-1, 209, 4)	<u>21</u>	Robert Golden (5-11, 202, R)
SS	43	TROY POLAMALU (5-10, 207, 10)	26	Will Allen (6-1, 200, 9)	42	Damon Cromartie-Smith (6-2, 210, 1)
RCB	28	CORTEZ ALLEN (6-1, 196, 2)	35	Josh Victorian (5-10, 190, 1)		

#### **SPECIAL TEAMS**

Р	<u>9</u>	DREW BUTLER (6-1, 204, R)			
PK	6	SHAUN SUISHAM (6-0, 200, 8)			
LS	60	GREG WARREN (6-3, 252, 8)			
Н	<u>9</u>	<b>DREW BUTLER (6-1, 204, R)</b>			
KR	<u>22</u>	<b>CHRIS RAINEY (5-8, 178, R)</b>	88	Emmanuel Sanders (5-11, 180, 3)	
PR	<u>22</u>	<b>CHRIS RAINEY (5-8, 178, R)</b>	84	Antonio Brown (5-10, 186, 3)	

• Rookie

#### PITTSBURGH STEELERS 2012 ALPHABETICAL ROSTER

	PI	1151	BUK	KGH	SIEE	LE	<b>3</b> 2	2012 ALPHAB	ETICAL ROST	EK	
NO	NAME	POS	HT	WT	DOB	AGE	EXP	COLLEGE	BIRTHPLACE	HOW ACQ	2012 GP/GS
28	Allen, Cortez	CB	6-1	196	10/29/88	24	2	The Citadel	Ocala, FL	D4 '11	15/3
26	Allen, Will	S	6-1	200	06/17/82	30	9	Ohio State	Dayton, OH	FA '10	16/7
16	Batch, Charlie	QB	6-2	216	12/05/74	38	15	Eastern Michigan	Homestead, PA	FA '02	2/2
68	Beachum, Kelvin	G	6-3	303	06/08/89	23	R	SMU	Mexia, TX	D7d '12	7/5
84	Brown, Antonio	WR	5-10	186	07/10/88	24	3	Central Michigan	Miami, FL	D6b '10	13/10
80	Burress, Plaxico	WR	6-5	232	08/12/77	35	11	Michigan State	Norfolk, VA	FA '12	4/3
9	Butler, Drew	Р	6-1	204	05/10/89	23	R	Georgia	Duluth, GA	FA '12	16/0
25	Clark, Ryan	S	5-11		10/12/79	33	11	LSU	Marrero, LA	UFA '06 (Was)	15/15
89	Cotchery, Jerricho	WR	6-1	200	06/16/82	30	9	North Carolina State	Birmingham, AL	FA '11	14/2
42	Cromartie-Smith, Damon	S	6-2	203	02/19/87	25	1	UTEP	Riverside, CA	FA '10	2/0
66	DeCastro, David	G	6-5		01/11/90	23	R	Stanford	Bellevue, WA	D1 '12	4/3
27	Dwyer, Jonathan	RB	5-11		07/26/89	23	3	Georgia Tech	Marietta, GA	D6a '10	13/6
69	Fangupo, Hebron	DT	6-0	324	07/19/85	27	R	Brigham Young	Orange County, CA	W '12 (SEA)	0/0
50	Foote, Larry	LB	6-1	239	06/12/80	32	11	Michigan	Detroit, MI	FA '10	16/16
73	Foster, Ramon	G	6-6	325	01/07/86	27	4	Tennessee	Henning, TN	FA '09	16/16
18	Gilreath, David	WR	5-10		12/11/88	24	1	Wisconsin	New Hope, MN	FA '12	3/0
21	Golden, Robert	S			09/13/90	22	R	Arizona	•	FA 12 FA 12	15/0
									Fresno, CA		
98	Hampton, Casey	NT	6-1	325	09/03/77	35	12	Texas	Galveston, TX	D1 '01	16/16
92	Harrison, James	LB	6-0		05/04/78	34	9	Kent State	Akron, OH	FA '04	13/13
97	Heyward, Cameron	DE	6-5	288	05/06/89	23	2	Ohio State	Pittsburgh, PA	D1 '11	16/0
96	Hood, Ziggy	DE	6-3	300	02/16/87	25	4	Missouri	Amarillo, TX	D1 '09	16/16
91	Johnson, Brandon	LB	6-5	245	04/05/83	29	7	Louisville	Birmingham, AL	FA '12	14/0
46	Johnson, Will	FB	6-2	238	11/14/89	23	1	West Virginia	Dayton, OH	FA '12	16/7
99	Keisel, Brett	DE	6-5	285	09/19/78	34	11	Brigham Young	Greybull, WY	D7b '02	16/16
37	King, Justin	CB	5-11	197	05/11/87	25	4	Penn State	Pittsburgh, PA	FA '12	3/0
4	Leftwich, Byron	QB	6-5	250	01/14/80	33	10	Marshall	Washington, D.C.	T '10 (T.B.)	2/1
64	Legursky, Doug	C/G	6-1	315	06/09/86	26	4	Marshall	Frankfurt, Germany	FA '08	16/3
23	Lewis, Keenan	CB	6-0	208	05/17/86	26	4	Oregon State	New Orleans, LA	D3c '09	16/16
62	Malecki, John	G	6-2	298	05/26/88	24	1	Pittsburgh	Murrysville, PA	FA '11	1/0
82	McCoy, Jamie	TE	6-3	240	07/21/87	25	1	Texas A&M	Midland, TX	FA '12	1/0
40	McFadden, Marshall	LB	6-1	233	08/04/86	26	1	South Carolina State	Lamar, SC	FA '12	1/0
90	McLendon, Steve	NT	6-4	280	01/03/86	27	3	Troy	Ozark, AL	FA '09	16/0
34	Mendenhall, Rashard	RB	5-10	225	06/19/87	25	4	Illinois	Skokie, IL	D1 '08	6/4
29	Mundy, Ryan	S	6-1	209	02/11/85	27	4	West Virginia	Pittsburgh, PA	D6b '08	16/3
81	Paulson, David	TE	6-4	246	02/22/89	23	R	Oregon	Auburn, WA	D7b '12	16/5
43	Polamalu, Troy	S		207	04/19/81	31	10	Southern California	Santa Ana, CA	D1 '03	7/7
45	Pope, Leonard	TE	6-8	264	09/10/83	29	7	Georgia	Americus, GA	FA '12	16/2
53	Pouncey, Maurkice	С	6-4	304	07/24/89	23	3	Florida	Lakeland, FL	D1 '10	15/15
22	Rainey, Chris	RB	5-9	180	03/02/88	24	R	Florida	Lakeland, FL	D5 '12	16/0
33	Redman, Isaac	RB	6-0		11/10/84	28	3	Bowie State	Paulsboro, NJ	FA '09	14/5
57	Robinson, Adrian	LB	6-1	250	11/21/89	23	R	Temple	Harrisburg, PA	FA '12	12/0
7	Roethlisberger, Ben	QB	6-5	241	03/02/82	30	9	Miami (OH)	Cory Rawson, OH	D1 '04	13/13
88	Sanders, Emmanuel	WR	5-11		03/02/02	25	3	SMU	Bellville, TX	D3 '10	16/7
78	Starks, Max	OT	6-8		01/10/82	31	9	Florida	Orlando, FL	FA '12	16/16
6		K	6-0		12/29/81	31	8	Bowling Green		FA 12 FA 10	16/0
	Suisham, Shaun	LB	6-2				3		Wallaceburg, Ontario		10/0
55	Sylvester, Stevenson			231	07/18/88	24 22	R	Utah	Las Vegas, NV	D5c '10	
95	Ta'amu, Alameda	NT	6-3	348	08/23/90			Washington	Kent, WA	D4 '12	0/0
94	Timmons, Lawrence	LB	6-1	234	05/14/86	26	6	Florida State	Florence, SC	D1 '07	16/16
35	Victorian, Josh	СВ	5-10		07/10/88	24	1	Louisiana Tech	New Orleans, LA	FA '12	4/1
60	Warren, Greg	LS	6-3		10/18/81	31	8	North Carolina	Goldsboro, NC	FA '05	16/0
56	Woodley, LaMarr	LB	6-2	265	11/03/84	28	6	Michigan	Saginaw, MI	D2 '07	13/13
65	Woods, Al	DE	6-4	307	03/25/87	25	3	LSU	Jennings, LA	FA '11	12/0
93	Worilds, Jason	LB	6-2	262	03/03/88	24	3	Virginia Tech	Carteret, NJ	D2 '10	16/3
PRAC	TICE SQUAD										
72	Cheadle, Justin	G	6-3	305	03/11/89	23	R	California	Bakersfield, CA	FA '12	0/0
39	Green, Isaiah	CB	5-10	180	08/10/89	23	R	Fresno State	Los Angeles, CA	FA '12	0/0
71	Long, Joe	OT	6-5	304	07/27/89	23	R	Wayne State (MI)	Lapeer, MI	FA '12	0/0
41	McFadden, Walter	CB	5-10	180	01/21/87	25	2	Auburn	Pompano Beach, FL	FA'12	0/0
14	Moye, Derek	WR	6-5		08/12/88	24	R	Penn State	Rochester, PA	FA '12	0/0
11	Reed, Bert	WR		180	06/01/88	24	R	Florida State	Panama City, FL	FA '12	0/0
	RVE/INJURED LIST										
76	Adams, Mike	OT	6-7	323	03/10/90	22	R	Ohio State	Farrell, PA	D2 '12	10/6
20	Batch, Baron	RB			12/21/87	25	2	Texas Tech	Midland, TX	D7 '11	12/0
31	Brown, Curtis	СВ	6-0	185		24	2	Texas	Longview, TX	D3 '11	15/0
54	Carter, Chris	LB	6-1		04/06/89	23	2	Fresno State	Fontana, CA	D5 '11	8/3
74	Colon, Willie	G	6-3	315	04/06/89	29	7	Hofstra	Bronx, NY	D4a '06	11/11
77	Gilbert, Marcus	OT	6-6	330	02/15/88	24	2	Florida	Fort Lauderdale, FL	D2 '11	5/5
83	Miller, Heath	TE	6-5		10/22/82	30	8	Virginia	Swords Creek, VA	D1 '05	15/15
51	Spence, Sean	LB	5-11		06/07/90	22	R	Miami	Miami, FL	D3 '12	0/0
24	Taylor, Ike	CB	6-2	195	05/05/80	32	10	LA-Lafayette	Gretna, LA	D4 '03	12/12
30	Van Dyke, DeMarcus	CB	6-1	187	01/17/89	23	2	Miami	Miami, FL	FA '12	9/0
17	Wallace, Mike	WR	6-0	199	08/01/86	26	4	Mississippi	New Orleans, LA	D3b '09	15/14

Experience Includes 2012 Season Number of Players on Active Roster: 53

Head Coach: Mike Tomlin Assistant Coaches:

John Mitchell (asst head coach/defensive line); Dick LeBeau (defensive coordinator); Todd Haley (offensive coordinator); Randy Fichtner (quarterbacks); Keith Butler (linebackers); James Daniel (tight ends); Scottie Montgomery (wide receivers); Carnell Lake (defensive backs); Amos Jones (special teams coach); Sean Kugler (offensive line); Shaun Sarrett (offensive asst); Jerry Olsavsky (defensive asst); Kirby Wilson (running backs); Garrett Giemont (strength and conditioning); Marcel Pastoor (asst strength and conditioning).

#### PITTSBURGH STEELERS 2012 NUMERICAL ROSTER

			SDU						KICAL KUSTE	.r.	
NO	NAME	POS	HT	WT	DOB	AGE	EXP	COLLEGE	BIRTHPLACE	HOW ACQ	2012 GP/GS
4	Byron Leftwich	QB	6-5	250	01/14/80	33	10	Marshall	Washington, D.C.	T '10 (T.B.)	2/1
6	Shaun Suisham	K	6-0	200	12/29/81	31	8	Bowling Green	Wallaceburg, Ontario	FA '10	16/0
7	Ben Roethlisberger	QB	6-5		03/02/82	30	9	Miami (OH)	Cory Rawson, OH	D1 '04	13/13
9	Drew Butler	P	6-1		05/10/89	23	R	Georgia	Duluth, GA	FA '12	16/0
		QB						-			
16	Charlie Batch				12/05/74	38	15	Eastern Michigan	Homestead, PA	FA '02	2/2
18	David Gilreath	WR			12/11/88	24	1	Wisconsin	New Hope, MN	FA '12	3/0
21	Robert Golden	S	5-11	202	09/13/90	22	R	Arizona	Fresno, CA	FA '12	15/0
22	Chris Rainey	RB	5-8	178	03/02/88	24	R	Florida	Lakeland, FL	D5 '12	16/0
23	Keenan Lewis	CB	6-0	208	05/17/86	26	4	Oregon State	New Orleans, LA	D3c '09	16/16
25	Ryan Clark	S		205	10/12/79	33	11	LSU	Marrero, LA	UFA '06 (Was)	15/15
26	•	S	6-1		06/17/82	30	9	Ohio State		, ,	
	Will Allen								Dayton, OH	FA '10	16/7
27	Jonathan Dwyer	RB			07/26/89	23	3	Georgia Tech	Marietta, GA	D6a '10	13/6
28	Cortez Allen	CB	6-1	196	10/29/88	24	2	The Citadel	Ocala, FL	D4 '11	15/3
29	Ryan Mundy	S	6-1	209	02/11/85	27	4	West Virginia	Pittsburgh, PA	D6b '08	16/3
33	Isaac Redman	RB	6-0	230	11/10/84	28	3	Bowie State	Paulsboro, NJ	FA '09	14/5
34	Rashard Mendenhall	RB	5-10	225	06/19/87	25	5	Illinois	Skokie, IL	D1 '08	6/4
35	Josh Victorian	СВ				24	1	Louisiana Tech	New Orleans, LA	FA '12	4/1
									·		
37	Justin King	CB		197		25	4	Penn State	Pittsburgh, PA	FA '12	3/0
40	Marshall McFadden	LB	6-1		08/04/86	26	1	South Carolina State	Lamar, SC	FA '12	1/0
42	Damon Cromartie-Smith	S			02/19/87	25	1	UTEP	Riverside, CA	FA '10	2/0
43	Troy Polamalu	S	5-10	207	04/19/81	31	10	Southern California	Santa Ana, CA	D1 '03	7/7
45	Leonard Pope	TE	6-8	264	09/10/83	29	7	Georgia	Americus, GA	FA '12	16/2
46	Will Johnson	FB	6-2	238	11/14/88	24	1	West Virginia	Dayton, OH	FA '12	16/7
50	Larry Foote	LB	6-1			32	11	Michigan	Detroit, MI	FA '10	16/16
53	Maurkice Pouncey	С	6-4			23	3	Florida	Lakeland, FL	D1 '10	15/15
55	Stevenson Sylvester	LB	6-2			24	3	Utah	Las Vegas, NV	D5c '10	10/0
56	LaMarr Woodley	LB	6-2	265	11/03/84	28	6	Michigan	Saginaw, MI	D2 '07	13/13
57	Adrian Robinson	LB	6-1	250	11/21/89	23	R	Temple	Harrisburg, PA	FA '12	12/0
60	Greg Warren	LS	6-3	252	10/18/81	31	8	North Carolina	Goldsboro, NC	FA '05	16/0
62	John Malecki	G			05/26/88	24	1	Pittsburgh	Murrysville, PA	FA '11	1/0
64	Doug Legursky	C/G	6-1		06/09/86	26	4	Marshall	Frankfurt, Germany	FA '08	16/3
65	Al Woods	DE	6-4		03/25/87	25	3	LSU	Jennings, LA	FA '11	12/0
66	David DeCastro	G	6-5		01/11/90	23	R	Stanford	Bellevue, WA	D1 '12	4/3
68	Kelvin Beachum	G	6-3	306	06/08/89	23	R	SMU	Mexia, TX	D7d '12	7/5
69	Hebron Fangupo	DT	6-0	324	07/19/85	27	R	Brigham Young	Orange County, CA	W '12 (SEA)	1/0
73	Ramon Foster	G	6-6	325	01/07/86	27	4	Tennessee	Henning, TN	FA '09	16/16
78	Max Starks	OT	6-8		01/10/82	31	9	Florida	Orlando, FL	FA '12	16/16
80	Plaxico Burress	WR	6-5		08/12/77	35	11	Michigan State	Norfolk, VA	FA '12	4/3
81	David Paulson	TE	6-4	241		23	R			D7b '12	16/5
								Oregon	Auburn, WA		
82	Jamie McCoy	TE	6-3		07/21/87	25	1	Texas A&M	Midland, TX	FA '12	1/0
84	Antonio Brown	WR			07/10/88	24	3	Central Michigan	Miami, FL	D6b '10	13/10
88	Emmanuel Sanders	WR	5-11	180	03/17/87	25	3	SMU	Bellville, TX	D3 '10	16/7
89	Jerricho Cotchery	WR	6-1	200	06/16/82	30	9	North Carolina State	Birmingham, AL	FA '11	14/2
90	Steve McLendon	NT	6-4	280	01/03/86	27	3	Troy	Ozark, AL	FA '09	16/0
91	Brandon Johnson	LB	6-5	245	04/05/83	29	7	Louisville	Birmingham, AL	FA '12	14/0
92	James Harrison	LB		242		34	9	Kent State	Akron, OH	FA '04	13/13
93	Jason Worilds	LB		262		24	3	Virginia Tech	Carteret, NJ	D2 '10	16/3
94	Lawrence Timmons	LB	6-1	234	05/14/86	26	6	Florida State	Florence, SC	D1 '07	16/16
95	Alameda Ta'amu	NT	6-2	348	08/23/90	22	R	Washington	Kent, WA	D4 '12	0/0
96	Ziggy Hood	DE	6-3	300	02/16/87	25	4	Missouri	Amarillo, TX	D1 '09	16/16
97	Cameron Heyward	DE	6-5	288	05/06/89	23	2	Ohio State	Pittsburgh, PA	D1 '11	16/0
98	Casey Hampton	NT	6-1	325	09/03/77	35	12	Texas	Galveston, TX	D1 '01	16/16
99	Brett Keisel	DE			09/19/78	34	11	Brigham Young	Greybull, WY	D7b '02	16/16
00	Diett Heiser		0 0	200	03/13/10	04		Diignam roung	Cicyball, Wi	D10 02	10/10
-	ACTION COLLAD										
	ACTICE SQUAD						_				
11	Bert Reed	WR			06/01/88	24	R	Florida State	Panama City, FL	FA '12	0/0
14	Derek Moye	WR	6-5	210	08/12/88	24	R	Penn State	Rochester, PA	FA '12	0/0
39	Isaiah Green	CB	5-10	180	08/10/89	23	R	Fresno State	Los Angeles, CA	FA '12	0/0
41	Walter McFadden	CB	5-10	180	01/21/87	25	2	Auburn	Pompano Beach, FL	FA'12	0/0
71	Joe Long	OT	6-5		07/27/89	23	R	Wayne State (MI)	Lapeer, MI	FA '12	0/0
72	Justin Cheadle	G.	6-3		03/11/89	23	R	California	Bakersfield, CA	FA '12	0/0
		O	0-3	303	03/11/03	20	11	California	bakersheid, OA	17.12	0/0
	SERVE/INJURED LIST	WD	0.0	400	00/04/00	00		N Charles about	No. Oderes IA	DOL 100	45/44
17	Mike Wallace	WR	6-0		08/01/86	26	4	Mississippi	New Orleans, LA	D3b '09	15/14
20	Baron Batch	RB	5-10		12/21/87	25	2	Texas Tech	Midland, TX	D7 '11	12/0
24	lke Taylor	CB	6-2	195	05/05/80	32	10	LA-Lafayette	Gretna, LA	D4 '03	12/12
30	DeMarcus Van Dyke	CB	6-1	187	01/17/89	23	2	Miami	Miami, FL	FA '12	9/0
31	Curtis Brown	СВ	6-0		09/24/88	24	2	Texas	Longview, TX	D3 '11	15/0
51	Sean Spence	LB	5-11			22	R	Miami	Miami, FL	D3 '12	0/0
54	Chris Carter	LB	6-1		04/06/89	23	2	Fresno State	Fontana, CA	D5 '11	8/3
74	Willie Colon	G	6-3		04/09/83	29	7	Hofstra	Bronx, NY	D4a '06	11/11
	Mike Adams	OT	6-7		03/10/90	22	R	Ohio State	Farrell, PA	D2 '12	10/6
77	Marcus Gilbert	OT	6-6	330	02/15/88	24	2	Florida	Fort Lauderdale, FL	D2 '11	5/5
83	Heath Miller	TE	6-5	256	10/22/82	30	8	Virginia	Swords Creek, VA	D1 '05	15/15

Experience Includes 2012 Season Number of Players on Active Roster: 53

Head Coach: Assistant Coaches: Mike Tomlin

Mike Tomlin

John Mitchell (asst head coach/defensive line); Dick LeBeau (defensive coordinator); Todd Haley (offensive coordinator); Randy Fichtner (quarterbacks); Keith Butler (linebackers); James Daniel (tight ends); Scottie Montgomery (wide receivers); Carnell Lake (defensive backs); Amos Jones (special teams coach); Sean Kugler (offensive line); Shaun Sarrett (offensive asst); Jerry Olsavsky (defensive asst); Kirby Wilson (running backs); Garrett Giemont (strength and conditioning); Marcel Pastoor (asst strength and conditioning).

#### PITTSBURGH STEELERS 2012 POSITIONAL ROSTER

						OFFE	NSE (	(26)			
NO QUAF	NAME RTERBACKS (3)	POS	нт	WT	DOB			COLLEGE	BIRTHPLACE	HOW ACQ	2012 GP/GS
4	Byron Leftwich	QB	6-5	250	01/14/80	33	10	Marshall	Washington, D.C.	T '10 (T.B.)	2/1
7	Ben Roethlisberger	QB	6-5		03/02/82	30	9	Miami (OH)	Cory Rawson, OH	D1 '04	13/13
16	Charlie Batch	QB	6-2		12/05/74	38	15	Eastern Michigan	Homestead, PA	FA '02	2/2
RUNN	IING BACKS (5)							· ·			
22	Chris Rainey	RB	5-8	178	03/02/88	24	R	Florida	Lakeland, FL	D5 '12	16/0
27	Jonathan Dwyer	RB	5-11	229	07/26/89	23	3	Georgia Tech	Marietta, GA	D6a '10	13/6
33	Isaac Redman	RB	6-0	230	11/10/84	28	3	Bowie State	Paulsboro, NJ	FA '09	14/5
34	Rashard Mendenhall	RB	5-10	225	06/19/87	25	5	Illinois	Skokie, IL	D1 '08	6/4
46	Will Johnson	FB	6-2	238	11/14/88	24	1	West Virginia	Dayton, OH	FA '12	16/7
	RECEIVERS (5)										
18	David Gilreath	WR			12/11/88	24	1	Wisconsin	New Hope, MN	FA '12	3/0
80	Plaxico Burress	WR			08/12/77	35	11	Michigan State	Norfolk, VA	FA '12	4/3
84	Antonio Brown	WR			07/10/88	24	3	Central Michigan	Miami, FL	D6b '10	13/10
88	Emmanuel Sanders	WR			03/17/87	25	3	SMU	Bellville, TX	D3 '10	16/7
89	Jerricho Cotchery	WR	6-1	200	06/16/82	30	9	North Carolina State	Birmingham, AL	FA '11	14/2
	T ENDS (3)						_			=1.110	
45	Leonard Pope	TE	6-8		09/10/83	29	7	Georgia	Americus, GA	FA '12	16/2
81	David Paulson	TE	6-4		02/22/89	23	R	Oregon	Auburn, WA	D7b '12	16/5
82	Jamie McCoy	TE	6-3	240	07/21/87	25	1	Texas A&M	Midland, TX	FA '12	1/0
53	NSIVE LINEMEN (7) Maurkice Pouncey	С	6-4	204	07/24/89	23	3	Florida	Lakeland, FL	D1 '10	15/15
62	John Malecki	G			05/26/88	24	1	Pittsburgh	Murrysville, PA	FA '11	1/0
64	Doug Legursky	C/G	6-1		06/09/86	26	4	Marshall	Frankfurt, Germany	FA '08	16/3
66	David DeCastro	G G	6-5		01/11/90	23	R	Stanford	Bellevue, WA	D1 '12	4/3
68	Kelvin Beachum	G	6-3		06/08/89	23	R	SMU	Mexia, TX	D7d '12	7/5
73	Ramon Foster	G	6-6		01/07/86	27	4	Tennessee	Henning, TN	FA '09	16/16
78	Max Starks	ОТ	6-8		01/10/82	31	9	Florida	Orlando, FL	FA '12	16/16
	IALISTS (3)						-				
9	Drew Butler	Р	6-1	204	05/10/89	23	R	Georgia	Duluth, GA	FA '12	16/0
6	Shaun Suisham	K	6-0		12/29/81	31	8	Bowling Green	Wallaceburg, Ontario	FA '10	16/0
60	Greg Warren	LS	6-3		10/18/81	31	8	North Carolina	Goldsboro, NC	FA '05	16/0
	· ·										
						DEFE	NSE (	(27)			
DEFE	NSIVE LINEMEN (8)										
65	Al Woods	DE	6-4	307	03/25/87	25	3	LSU	Jennings, LA	FA '11	12/0
69	Hebron Fangupo	DT	6-0	324	07/19/85	27	R	Brigham Young	Orange County, CA	W '12 (SEA)	1/0
90	Steve McLendon	NT	6-4	280	01/03/86	27	3	Troy	Ozark, AL	FA '09	16/0
95	Alameda Ta'amu	NT	6-2		08/23/90	22	R	Washington	Kent, WA	D4 '12	0/0
96	Ziggy Hood	DE	6-3		02/16/87	25	4	Missouri	Amarillo, TX	D1 '09	16/16
97	Cameron Heyward	DE			05/06/89	23	2	Ohio State	Pittsburgh, PA	D1 '11	16/0
98	Casey Hampton	NT	6-1	325		35	12	Texas	Galveston, TX	D1 '01	16/16
99	Brett Keisel	DE	6-5	285	09/19/78	34	11	Brigham Young	Greybull, WY	D7b '02	16/16
	BACKERS (9)										
40	Marshall McFadden	LB	6-1		08/04/86	26	1	South Carolina State	Lamar, SC	FA '12	1/0
50	Larry Foote	LB	6-1		06/12/80	32	11	Michigan	Detroit, MI	FA '10	16/16
55	Stevenson Sylvester	LB			07/18/88	24	3	Utah	Las Vegas, NV	D5c '10	10/0
56	LaMarr Woodley	LB			11/03/84	28	6	Michigan	Saginaw, MI	D2 '07	13/13
57	Adrian Robinson	LB	6-1		11/21/89	23	R	Temple	Harrisburg, PA	FA '12	12/0
91 92	Brandon Johnson	LB LB	6-5		04/05/83	29 34	7 9	Louisville	Birmingham, AL	FA '12	14/0
93	James Harrison Jason Worllds	LB			05/04/78 05/04/78	34	3	Kent State Virginia Tech	Akron, OH Carteret, NJ	FA '04 D2 '10	13/13 16/3
94	Lawrence Timmons	LB	6-1		05/04/76	26	6	Florida State	Florence, SC	D1 '07	16/16
	NSIVE BACKS (10)	LD	0-1	234	03/14/00	20	O	Fiolida State	Florence, SC	טו טו	10/10
21	Robert Golden	S	5-11	202	09/13/90	22	R	Arizona	Fresno, CA	FA '12	15/0
23	Keenan Lewis	СВ			05/17/86	26	4	Oregon State	New Orleans, LA	D3c '09	16/16
25	Ryan Clark	S			10/12/79	33	11	LSU	Marrero, LA	UFA '06 (Was)	15/15
26	Will Allen	S	6-1		06/17/82	30	10	Ohio State	Dayton, OH	FA '10	16/7
28	Cortez Allen	СВ	6-1		10/29/88	24	2	The Citadel	Ocala, FL	D4 '11	15/3
29	Ryan Mundy	S	6-1		02/11/85	27	4	West Virginia	Pittsburgh, PA	D6b '08	16/3
35	Josh Victorian	CB	5-10	190	07/10/88	24	1	Louisiana Tech	New Orleans, LA	FA '12	4/1
37	Justin King	CB	5-11	197	05/11/87	25	4	Penn State	Pittsburgh, PA	FA '12	3/0
42	Damon Cromartie-Smith	S	6-2	203	02/19/87	25	1	UTEP	Riverside, CA	FA '10	2/0
43	Troy Polamalu	S	5-10	207	04/19/81	31	10	Southern California	Santa Ana, CA	D1 '03	7/7
	,										
PRAC	TICE SQUAD										
11	Bert Reed	WR	5-10	180	06/01/88	24	R	Florida State	Panama City, FL	FA '12	0/0
14	Derek Moye	WR	6-5	210	08/12/88	24	R	Penn State	Rochester, PA	FA '12	0/0
39	Isaiah Green	CB	5-10		08/10/89	23	R	Fresno State	Los Angeles, CA	FA '12	0/0
41	Walter McFadden	CB			01/21/87	25	2	Auburn	Pompano Beach, FL	FA'12	0/0
71	Joe Long	OT	6-5		07/27/89	23	R	Wayne State (MI)	Lapeer, MI	FA '12	0/0
72	Justin Cheadle	G	6-3	305	03/11/89	23	R	California	Bakersfield, CA	FA '12	0/0
	RVE/INJURED LIST										
17	Mike Wallace	WR			08/01/86	26	4	Mississippi	New Orleans, LA	D3b '09	15/14
20	Baron Batch	RB			12/21/87	25	2	Texas Tech	Midland, TX	D7 '11	12/0
24	Ike Taylor	CB			05/05/80	32	10	LA-Lafayette	Gretna, LA	D4 '03	12/12
30	DeMarcus Van Dyke	CB	6-1		01/17/89	23	2	Miami	Miami, FL	FA '12	9/0
31	Curtis Brown	CB			09/24/88	24	2	Texas	Longview, TX	D3 '11	15/0
51	Sean Spence	LB		231	06/07/90	22	R	Miami Eroopo Stoto	Miami, FL	D3 '12	0/0
54	Chris Carter	LB	6-1	248	04/06/89	23	2	Fresno State	Fontana, CA	D5 '11	8/3
74	Willie Colon Mike Adams	G	6-3		04/09/83	29	7	Hofstra Ohio Stoto	Bronx, NY	D4a '06	11/11
76 77		OT	6-7		03/10/90	22	R	Ohio State	Farrell, PA	D2 '12	10/6
77 83	Marcus Gilbert	OT TE	6-6		02/15/88	24 30	2	Florida	Fort Lauderdale, FL	D2 '11	5/5
03	Heath Miller	10	0-0	∠30	10/22/82	30	8	Virginia	Swords Creek, VA	D1 '05	15/15

Experience Includes 2012 Season Number of Players on Active Roster: 53

Head Coach:

Mike Tomlin

Mike Johnin Mikhell (asst head coach/defensive line); Dick LeBeau (defensive coordinator); Todd Haley (offensive coordinator); Randy Fichtner (quarterbacks); Keith Butler (linebackers); James Daniel (tight ends); Scottle Montgomery (wide receivers); Carnell Lake (defensive backs); Amos Jones (special teams coach); Sean Kugler (offensive line); Shaun Sarrett (offensive asst); Jerry Olsavsky (defensive asst); Kirby Wilson (running backs); Garrett Giemont (strength and conditioning); Marcel Pastoor (asst strength and conditioning).

#### PITTSBURGH STEELERS 2012 ROSTER BY EXPERIENCE

									RA EXPERIE		
NO	NAME	POS	HT	WT	DOB	AGE	EXP	COLLEGE	BIRTHPLACE	HOW ACQ	2012 GP/GS
	/EAR (1)										
16	Charlie Batch	QB	6-2	216	12/05/74	38	15	Eastern Michigan	Homestead, PA	FA '02	2/2
	/EAR (1)							_			
98	Casey Hampton	NT	6-1	325	09/03/77	35	12	Texas	Galveston, TX	D1 '01	16/16
	(EAR (4)		- 44	005	40/40/70	00		1.011	M 1 A	LIEA 100 (M/)	45/45
25	Ryan Clark	S			10/12/79	33	11	LSU	Marrero, LA	UFA '06 (Was)	15/15
50	Larry Foote	LB	6-1		06/12/80	32	11	Michigan	Detroit, MI	FA '10	16/16
80	Plaxico Burress	WR	6-5		08/12/77	35	11	Michigan State	Norfolk, VA	FA '12	4/3
99	Brett Keisel	DE	6-5	285	09/19/78	34	11	Brigham Young	Greybull, WY	D7b '02	16/16
4	(EAR (2)	QB	6-5	250	01/14/80	33	10	Masakall	Washington D.C	T (40 (T D )	2/1
43	Byron Leftwich Troy Polamalu	S	5-10		04/19/81	33 31	10	Marshall Southern California	Washington, D.C. Santa Ana, CA	T '10 (T.B.) D1 '03	2/1 7/7
	EAR (5)	3	3-10	201	04/19/01	31	10	Southern California	Santa Ana, CA	D1 03	1/1
7	Ben Roethlisberger	QB	6 5	241	03/02/82	30	9	Miami (OH)	Cory Rawson, OH	D1 '04	13/13
26	Will Allen	S	6-1		06/17/82	30	9	Ohio State	Dayton, OH	FA '10	16/7
78	Max Starks	OT	6-8		01/10/82	31	9	Florida	Orlando, FL	FA '12	16/16
89	Jerricho Cotchery	WR	6-1		06/16/82	30	9	North Carolina State	Birmingham, AL	FA 12 FA '11	14/2
92	James Harrison	LB	6-0		05/04/78	34	9	Kent State	Akron, OH	FA '04	13/13
	EAR (2)	LD	0-0	242	03/04/10	34	3	Rent State	AKIOII, OIT	17 04	13/13
6	Shaun Suisham	K	6-0	200	12/29/81	31	8	Bowling Green	Wallaceburg, Ontario	FA '10	16/0
60	Greg Warren	LS	6-3		10/18/81	31	8	North Carolina	Goldsboro, NC	FA '05	16/0
	EAR (2)	LO	0.0	202	10/10/01	٥.	Ü	1401tii Odioliild	G01G3D010, 140	177 00	10/0
45	Leonard Pope	TE	6-8	264	09/10/83	29	7	Georgia	Americus, GA	FA '12	16/2
91	Brandon Johnson	LB	6-5		04/05/83	29	7	Louisville	Birmingham, AL	FA '12	14/0
	EAR (2)		0.0	0	0 1/00/00		•	200.07.110	Dirriingriam, 712		, 0
56	LaMarr Woodley	LB	6-2	265	11/03/84	28	6	Michigan	Saginaw, MI	D2 '07	13/13
94	Lawrence Timmons	LB	6-1		05/14/86	26	6	Florida State	Florence, SC	D1 '07	16/16
	EAR (1)										
34	Rashard Mendenhall	RB	5-10	225	06/19/87	25	5	Illinois	Skokie, IL	D1 '08	6/4
	EAR (6)						-				
23	Keenan Lewis	СВ	6-0	208	05/17/86	26	4	Oregon State	New Orleans, LA	D3c '09	16/16
29	Ryan Mundy	S	6-1		02/11/85	27	4	West Virginia	Pittsburgh, PA	D6b '08	16/3
37	Justin King	СВ			05/11/87	25	4	Penn State	Pittsburgh, PA	FA '12	3/0
64	Doug Legursky	C/G	6-1		06/09/86	26	4	Marshall	Frankfurt, Germany	FA '08	16/3
73	Ramon Foster	G	6-6	325	01/07/86	27	4	Tennessee	Henning, TN	FA '09	16/16
96	Ziggy Hood	DE			02/16/87	25	4	Missouri	Amarillo, TX	D1 '09	16/16
	EAR (9)	-		000	02/10/07		•	moodan	rundimo, rrt	5.00	10,10
27	Jonathan Dwyer	RB	5-11	229	07/26/89	23	3	Georgia Tech	Marietta, GA	D6a '10	13/6
33	Isaac Redman	RB	6-0		11/10/84	28	3	Bowie State	Paulsboro, NJ	FA '09	14/5
53	Maurkice Pouncey	C	6-4		07/24/89	23	3	Florida	Lakeland, FL	D1 '10	15/15
55	Stevenson Sylvester	LB	6-2		07/18/88	24	3	Utah	Las Vegas, NV	D5c '10	10/0
65	Al Woods	DE	6-4	307	03/25/87	25	3	LSU	Jennings, LA	FA '11	12/0
84	Antonio Brown	WR	5-10		07/10/88	24	3	Central Michigan	Miami, FL	D6b '10	13/10
88	Emmanuel Sanders	WR	5-11	180	03/17/87	25	3	SMU	Bellville, TX	D3 '10	16/7
90	Steve McLendon	NT	6-4	280	01/03/86	27	3	Troy	Ozark, AL	FA '09	16/0
93	Jason Worilds	LB	6-2	262	03/03/88	24	3	Virginia Tech	Carteret, NJ	D2 '10	16/3
2nd Y	EAR (2)							· ·			
28	Cortez Allen	CB	6-1	196	10/29/88	24	2	The Citadel	Ocala, FL	D4 '11	15/3
97	Cameron Heyward	DE	6-5	288	05/06/89	23	2	Ohio State	Pittsburgh, PA	D1 '11	16/0
1st Y	EAR (7)										
18	David Gilreath	WR	5-10	169	12/11/88	24	1	Wisconsin	New Hope, MN	FA '12	3/0
35	Josh Victorian	CB	5-10	190	07/10/88	24	1	Louisiana Tech	New Orleans, LA	FA '12	4/1
40	Marshall McFadden	LB	6-1	233	08/04/86	26	1	South Carolina State	Lamar, SC	FA '12	1/0
42	Damon Cromartie-Smith	S			02/19/87	25	1	UTEP	Riverside, CA	FA '10	2/0
46	Will Johnson	FB	6-2	238	11/14/89	23	1	West Virginia	Dayton, OH	FA '12	16/7
62	John Malecki	G	6-2		05/26/88	24	1	Pittsburgh	Murrysville, PA	FA '11	1/0
82	Jamie McCoy	TE	6-3	240	07/21/87	25	1	Texas A&M	Midland, TX	FA '12	1/0
Rooki	ies (9)										
9	Drew Butler	Р	6-1		05/10/89	23	R	Georgia	Duluth, GA	FA '12	16/0
21	Robert Golden	S			09/13/90	22	R	Arizona	Fresno, CA	FA '12	15/0
22	Chris Rainey	RB			03/02/88	24	R	Florida	Lakeland, FL	D5 '12	16/0
57	Adrian Robinson	LB	6-1		11/21/89	23	R	Temple	Harrisburg, PA	FA '12	12/0
66	David DeCastro	G	6-5		01/11/90	23	R	Stanford	Bellevue, WA	D1 '12	4/3
68	Kelvin Beachum	G	6-3		06/08/89	23	R	SMU	Mexia, TX	D7d '12	7/5
69	Hebron Fangupo	DT			07/19/85	27	R	Brigham Young	Orange County, CA	W '12 (SEA)	1/0
81	David Paulson	TE	6-4		02/22/89	23	R	Oregon	Auburn, WA	D7b '12	16/5
95	Alameda Ta'amu	NT	6-2	348	08/23/90	22	R	Washington	Kent, WA	D4 '12	0/0
DD 4.0	TIOT 00114D										
11	TICE SQUAD  Bert Reed	WR	E 40	400	06/01/88	24	R	Florida State	Panama City, FL	FA '12	0/0
14		WR	6-5			24	R	Penn State	Rochester, PA	FA 12 FA 12	0/0
39	Derek Moye Isaiah Green	CB			08/12/88 08/10/89	23	R	Fresno State	Los Angeles, CA	FA 12 FA 12	0/0
41	Walter McFadden	CB		180	01/21/87	25	2	Auburn	Pompano Beach, FL	FA'12	0/0
71	Joe Long	OT	6-5	304		23	R	Wayne State (MI)	Lapeer, MI	FA 12 FA 12	0/0
71 72	Justin Cheadle	G	6-3		07/27/89	23	R	Vayne State (MI) California	Bakersfield, CA	FA 12 FA 12	0/0
	RVE/INJURED LIST	J	J-J	505	33/11/03	20	11	Jamorria	Sakoronoid, OA	. / \ 12	0/0
17	Mike Wallace	WR	6-0	100	08/01/86	26	4	Mississippi	New Orleans, LA	D3b '09	15/14
20	Baron Batch	RB			12/21/87	25	2	Texas Tech	Midland, TX	D30 09 D7 '11	12/0
24	Ike Taylor	CB			05/05/80	32	10	LA-Lafayette	Gretna, LA	D4 '03	12/12
30	DeMarcus Van Dyke	CB	6-1	187		23	2	Miami	Miami, FL	FA '12	9/0
31	Curtis Brown	CB	6-0		09/24/88	24	2	Texas	Longview, TX	D3 '11	15/0
51	Sean Spence	LB		231	06/07/90	22	R	Miami	Miami, FL	D3 '12	0/0
54	Chris Carter	LB	6-1	248	04/06/89	23	2	Fresno State	Fontana, CA	D5 '11	8/3
74	Willie Colon	G	6-3		04/09/83	29	7	Hofstra	Bronx, NY	D4a '06	11/11
76	Mike Adams	ОТ	6-7		03/10/90	22	Ŕ	Ohio State	Farrell, PA	D2 '12	10/6
77	Marcus Gilbert	OT	6-6		02/15/88	24	2	Florida	Fort Lauderdale, FL	D2 '11	5/5
83	Heath Miller	TE	6-5		10/22/82	30	8	Virginia	Swords Creek, VA	D1 '05	15/15
								-			

Experience Includes 2012 Season Jumber of Players on Active Roster: 5

Number of Players on Active Roster: 53

Head Coach: Assistant Coaches: Number of Players on Active Roster: 53

Mike Tomlin

John Mitchell (asst head coach/defensive line); Dick LeBeau (defensive coordinator); Todd Haley
(offensive coordinator); Randy Fichtner (quarterbacks); Keith Butler (linebackers); James Daniel (tight
ends); Scottie Montgomery (wide receivers); Carnell Lake (defensive backs); Amos Jones (special teams
coach); Sean Kugler (offensive line); Shaun Sarrett (offensive asst); Jerry Olsavsky (defensive asst); Kirby
Wilson (running backs); Garrett Giemont (strength and conditioning); Marcel Pastoor (asst strength and
conditioning).

### **2012 ROSTER MOVES**

1978	Date	Pos.	Name	Transaction	Date	Pos.	Name	Transaction
118	1/18	OG	John Malecki	Re-signed	6/13	LS	Matt Katula	Signed Contract
118	1/18	TE	Jamie McCoy	Re-signed	6/13	WR	Connor Dixon	Waived/Injured List
118			Chris Scott	Re-signed	6/13	TE	Wes Lyons	Released
118				•				Signed Contract
118			,				,	
115								•
1916   LB   Marshall McFadden   Signed Contract   7/24   G   David DeCastro   Signed Contract   1/20   CB   Antonio Smith   Signed Contract   7/27   WR   Antonio Brown   Signed Contract   7/21   G   Bridger Buche   Released   1/20   CB   Wilson   March March 2011   CB   March March 2011   CB   March March 2011   CB   March 2011   CB								
1916   CB				3			•	
1/20								•
1/20								•
			•	3			•	
1/20				3				
1/20								
							•	•
1/26			•					•
277         Coach         Told Haley         Signed Contract         8/14         RB         Jason Ford         Activated from PUP List           28         WR         Amaz Battle         Released         8/14         RB         Jason Ford         Signed Contract           28         B         Bryant McFadden         Released         8/17         RB         Reshard Manchon         Signed Contract         8/17         RB         Reshard Manchon         Activated from PUP List         Released         8/27         LB         Reshard Manchon         Activated from PUP List         Released         8/27         LB         Rephan Baker         Released         Released         8/27         LB         Namornis Stawart         Signed Contract         8/27         LB         Milke Blanc         Released           3/2         LB         James Farrior         Released         8/27         CB         Andre Freeman         Released           3/2         DE         Amorn Smith         Released         8/27         LB         Morty Iy         Walveldylinged           3/21         TE         West Lyons         Signed Contract         8/27         LB         Morty Iy         Walveldylinged           4/17         OS         Chink Kemoeau         8/27 </td <td></td> <td></td> <td>, ,</td> <td></td> <td></td> <td></td> <td></td> <td></td>			, ,					
2/8         WR         Amaz Battle         Released         8/14         RB         Jason Ford         Gigned Contract           2/8         S         Myron Rolle         Signed Contract         8/17         RB         Rashard Mendeningh         Activated from PUP List           2/8         LB         B         Brandon Hicks         Signed Contract         8/27         LB         Released         Re/27         LB         Released         Re/27         DT         Mike Blanc         Released           2/29         WR         Juanomis Stawart         Signed Contract         8/27         DT         Mike Blanc         Released           3/2         DE         Aaron Smith         Released         8/27         CB         Andre Freeman         Released           3/3         OG         Chris Kemoeatu         Released         8/27         LB         Motty ly         Walvedhjured           3/21         TE         Wes Lyons         Signed Contract         8/27         LB         Motty ly         Walvedhjured           3/21         TE         Wes Lyons         Signed Contract         8/27         LS         Matt Atabla         Released           4/17         OG         Ramon Foster         Signed Treder		Coach	Todd Haley	Signed Contract	8/14		Max Starks	•
28	2/7	TE	Weslye Saunders	Suspended NFL (First four games)	8/14	RB	John Clay	Waived/Injured
2/8         S         Myron Rolle         Signed Contract         8/7         NT         Casy Hampton         Activated from PUP List           2/8         WR         Juanomis Stewart         Signed Contract         8/27         DT         Mike Blanc         Released           2/2         WR         Hinse Ward         Released         8/27         CR         Andre Freeman         Released           3/2         DE         Aaron Smith         Released         8/27         LB         Andre Freeman         Released           3/3         OG         Chrik Kemoeatu         Released         8/27         LB         Month Internan         Released           3/21         TE         Wes Lyons         Signed Contract         8/27         LB         Morthy Inv         Waivedflijtured           3/21         TE         Wes Lyons         Signed Tonter         8/27         LS         Mett Katula         Released           3/21         FB         Will Johnson         Signed Tonter         8/27         TE         Juanom Foster         Signed Tonter         8/27         LB         Mett Katula         Released           4/17         TE         Leonard Pope         Signed Tonter         8/27         TE         Juanom Foster<			Arnaz Battle	Released			Jason Ford	Signed Contract
2/8         LB         Brandon Hicks         Signed Contract         8/27         LD         Mike Blaker         Released           2/29         WR         Hines Ward         Released         8/27         WR         Paul Cox         Released           3/2         LB         James Farrior         Released         8/27         K         Andre Freeman         Released           3/2         DE         James Farrior         Released         8/27         K         Andre Freeman         Released           3/2         DE         Agron Smith         Released         8/27         LB         Monthly by         Walverdinjured           3/2         DE         Agron Smith         Released         8/27         LB         Monthly by         Walverdinjured           3/21         FB         Will Johnson         Signed Contract         8/27         LB         Monthly by         Walverdinjured           4/17         OG         Ramon Foster         Signed Contract         8/27         LB         Jamin McCoy         Released           4/11         WR         Jerich Cotchery         Re-signed         8/27         CB         Justin Fedelle         Released           4/12         C         Doug Legursky		CB	Bryant McFadden	Released			Rashard Mendenhall	Activated from PUP List
2/29         WR         Juannoris Stewart         Signed Contract         8/27         DT         Mike Blanc         Released           3/2         LB         James Farrior         Released         8/27         CR         Andre Freeman         Released           3/2         DE         Aaron Smith         Released         8/27         LB         Andre Freeman         Released           3/3         OG         Chric Kemceatu         Released         8/27         LB         Monthy ly         Walvedflijured           3/21         TE         Wes Lyons         Signed Contract         8/27         LB         Morthy ly         Walvedflijured           3/21         TE         Wes Lyons         Signed Contract         8/27         LS         Mark Katula         Released           3/21         FB         Will Johnson         Signed Tender         8/27         TE         Jamie McCoy         Released           4/10         TE         Leonard Pope         Signed Contract         8/27         TE         Justin Foele         Released           4/11         WR         Jamie McCoy         Released         8/27         TE         Justin Foele         Released           4/12         C         Doul Squist </td <td></td> <td></td> <td>•</td> <td></td> <td></td> <td></td> <td>• •</td> <td></td>			•				• •	
2/29							,	
1922   LB				•				
13/2   DE								
3/31         OG         Chris Kemoeatu         Released         8/27         LB         Mortty lvy         WaivedInjured           3/21         FB         Will Johnson         Signed Contract         8/27         LS         Matt Katula         Released           4/17         OG         Ramon Foster         Signed Contract         8/27         TE         Jamie McCoy         Released           4/10         TE         Leonard Pope         Signed Contract         8/27         CB         Walter McFadden         Released           4/11         WR         Jerichio Cotchery         Re-signed         8/27         TE         Justin Peelle         Released           4/12         C         Doug Legursky         Signed Tender         8/27         WR         Juamorris Stewart         Released           4/16         S         Ryan Mundy         Signed Tender         8/27         WR         Juamorris Stewart         Released           4/16         G         Recalled Each         8/27         WR         Juinmy Young         Released           4/16         G         Be Keenal Lewis         Signed Tender         8/27         WR         Juinmy Young         Released           4/16         G         Be Jann Lewis </td <td></td> <td></td> <td></td> <td></td> <td></td> <td></td> <td></td> <td></td>								
Signed Contract   Signed Con							·	
							, ,	•
4/7         OG         Ramon Foster         Signed Tender         8/27         CB         Jamie McCoy         Released           4/10         TE         Leonard Pope         Signed Contract         8/27         CB         Marker McFadden         Released           4/11         WR         Jerricho Cotchery         Re-signed         8/27         TE         Justin Peelle         Released           4/12         C         Doug Legursky         Signed Tender         8/27         WR         Justin Peelle         Released           4/16         S         Ryan Mundy         Signed Tender         8/27         DT         Kade Weston         Released           4/16         CB         Ryan Mundy         Signed Tender         8/27         WR         Jummy Young         Released           4/16         CB         Charlie Batch         Re-signed         8/28         WR         Milw Wallace         Signed Tender           4/26         QB         Byron Leftwich         Re-signed         8/28         RB         Jason Ford         Walved/Injured           4/26         QB         Byron Leftwich         Re-signed         8/28         LB         Jason Ford         Walved/Injured           4/27         T         <			•					
Alti							•	
4/12         OG         Trail Essex         Re-signed         8/27         S         Myron Rolle         Released           4/12         C         Doug Legursky         Signed Tender         8/27         DT         Kade Weston         Released           4/16         S         Ryan Mundy         Signed Tender         8/27         WR         Jimmy Young         Released           4/16         CB         Keenan Lewis         Signed Tender         8/27         RB         Julian Harris         Signed Contract           4/16         QB         Keenan Lewis         Signed Tender         8/27         RB         Julian Harris         Signed Contract           4/16         QB         Byron Leftwich         Re-signed         8/28         WR         Mike Wallace         Signed Tender           4/26         QB         Byron Leftwich         Re-signed         8/28         LB         Jason Ford         Waived/Injured           4/26         QB         Byron Leftwich         Re-signed         8/28         LB         Jason Ford         Waived/Injured           4/27         DT         Mike Adams         Drafted         8/31         LB         Jason Worlds         Activated from PUP List         Activated from PUP List         Act				3				
4/12         C         Doug Legursky         Signed Tender         8/27         WR         Juamorins Stewart         Released           4/16         S         Ryan Mundy         Signed Tender         8/27         DT         Kade Weston         Released           4/16         CB         Keenan Lewis         Signed Tender         8/27         RB         DuJuan Harris         Signed Contract           4/16         CB         Keenan Lewis         Signed Tender         8/27         RB         DuJuan Harris         Signed Tender           4/16         CB         Keenan Lewis         Signed Tender         8/28         RB         Mike Wallace         Signed Tender           4/26         OB         Byron Leftwich         Re-signed         8/28         RB         Jason Worlds         Activated from PUP List           4/27         OT         Mike Adams         Drafted         8/28         LB         Jason Worlds         Activated from PUP List           4/27         LB         Sean Spence         Drafted         8/31         LB         Jeermy Kapinos         WaivedInjured           4/28         RB         Chris Rainey         Drafted         8/31         LB         Jeermy Kapinos         WaivedInjured           4/								
4/12         TE         David Johnson         Signed Tender         8/27         DT         Kade Weston         Released           4/16         S         Ryan Mundy         Signed Tender         8/27         WR         Jimmy Young         Released           4/16         CB         Keenan Lewis         Signed Tender         8/27         WR         Mike Wallace         Signed Tender           4/16         OB         Charlie Batch         Re-signed         8/28         WR         Mike Wallace         Signed Tender           4/26         OB         Byton Leftwich         Re-signed         8/28         LB         Jason Ford         Waived/Injured           4/26         OG         David Decastro         Drafted         8/28         LB         Jason Ford         Waived/Injured           4/27         OT         Mike Adams         Drafted         8/28         LB         Jason Worlids         Activated from PUP List           4/27         OT         Mike Adams         Drafted         8/31         LB         Jason Worlids         Activated from PUP List           4/28         DT         Alameda Ta'amu         Drafted         8/31         LB         Jason Worlids         Activated from PUP List           4/28							•	
4/16       CB       Keenan Lewis       Signed Tender       8/27       RB       DuJuan Harris       Signed Contract         4/16       QB       Charlie Batch       Re-signed       8/28       WR       Mike Wallace       Signed Tender         4/26       QB       Byron Leftwich       Re-signed       8/28       LB       Jason Ford       Waived/Injured         4/26       OG       David DeCastro       Drafted       8/28       LB       James Harrison       Activated from PUP List         4/27       CI       Mike Adams       Drafted       8/31       LB       Jason Worlds       Activated from PUP List         4/27       LB       Sean Spence       Drafted       8/31       LB       Jason Spence       Reserve/Injured List         4/28       DT       Alameda Ta'amu       Drafted       8/31       LB       Sean Spence       Released         4/28       DT       Alameda Ta'amu       Drafted       8/31       LB       Jeermy Kapinos       Waived/Injured         4/28       DT       Alameda Ta'amu       Drafted       8/31       LB       Jeermy Kapinos       Waived/Injured         4/28       DT       Drafted       8/31       CB       Terrence Frederick       Releas		TE			8/27	DT	Kade Weston	Released
4/16       QB       Charlie Batch       Re-signed       8/28       WR       Mike Wallace       Signed Tender         4/26       QB       Byron Leftwich       Re-signed       8/28       RB       Jason Ford       Waived/Injured         4/27       QF       David DeCastro       Drafted       8/28       LB       James Harrison       Activated from PUP List         4/27       LB       Sean Spence       Drafted       8/31       LB       Sean Spence       Reservel/Injured List         4/28       DT       Alameda Ta'amu       Drafted       8/31       LB       Sean Spence       Reservel/Injured List         4/28       RB       Chris Rainey       Drafted       8/31       LB       Sean Spence       Reservel/Injured List         4/28       RB       Chris Rainey       Drafted       8/31       CB       Tarria Tarria Tarria       Released         4/28       RB       Toney Clemons       Drafted       8/31       CB       Terrence Frederick       Released         4/28       TE       David Paulson       Drafted       8/31       CB       Terrence Frederick       Released         4/28       CB       Terrence Frederick       Drafted       8/31       LB       Marsha	4/16	S	Ryan Mundy	Signed Tender	8/27	WR	Jimmy Young	Released
4/26QBByron LeftwichRe-signed8/28LBJason FordWaived/Injured4/26OGDavid DeCastroDrafted8/28LBJames HarrisonActivated from PUP List4/27OTMike AdamsDrafted8/28LBJason WorldsActivated from PUP List4/27LBSean SpenceDrafted8/31LBSean SpenceReserve/Injured List4/28DTAlameda Ta'amuDrafted8/31PJeremy KapinosWaived/Injured4/28RBChirs RaineyDrafted8/31OLTrai EssexReleased4/28WRToney ClemonsDrafted8/31SDamon Cromartie-SmithReleased4/28WRToney ClemonsDrafted8/31CBTerrence FrederickReleased4/28WRToney ClemonsDrafted8/31CBJesh VictorianReleased4/28TEDavid PaulsonDrafted8/31CBJesh VictorianReleased4/28OGKelvin BeachumDrafted8/31LBBrandon HicksReleased4/28PDrew ButlerSigned Contract8/31LBMarshall McFaddenReleased4/28WRConnor DixonSigned Contract8/31DEJake StollerReleased4/28WRRobert GoldenSigned Contract8/31DEJake StollerReleased4/28CFRyan LeeSigned Contract8/31 <td></td> <td></td> <td>Keenan Lewis</td> <td>Signed Tender</td> <td></td> <td></td> <td>DuJuan Harris</td> <td>Signed Contract</td>			Keenan Lewis	Signed Tender			DuJuan Harris	Signed Contract
4/26     OG     David DeCastro     Drafted     8/28     LB     James Harrison     Activated from PUP List       4/27     OT     Mike Adams     Drafted     8/28     LB     Jason Worlids     Activated from PUP List       4/27     LB     Sean Spence     Drafted     8/31     LB     Sean Spence     Reserve/Injured List       4/28     DT     Alameda Ta'amu     Drafted     8/31     LB     Jearemy Kapinos     Waived/Injured       4/28     RB     Chris Rainey     Drafted     8/31     S     Damon Cromartie-Smith     Released       4/28     WR     Toney Clemons     Drafted     8/31     S     Damon Cromartie-Smith     Released       4/28     TE     David Paulson     Drafted     8/31     CB     Terrence Frederick     Released       4/28     CB     Terrence Frederick     Drafted     8/31     LB     Brandon Hicks     Released       4/28     CB     Terrence Frederick     Drafted     8/31     LB     Brandon Hicks     Released       4/28     CB     Terrence Frederick     Brandon Hicks     Released     Released       4/28     P     Drew Butler     Signed Contract     8/31     LB     Marshall McFadden     Released			Charlie Batch	Re-signed			Mike Wallace	Signed Tender
4/27         OT         Mike Adams         Drafted         8/28         LB         Jason Worlds         Activated from PUP List           4/27         LB         Sean Spence         Drafted         8/31         LB         Sean Spence         Reserve/Injured List           4/28         DT         Alameda Ta'amu         Drafted         8/31         P         Jeremy Kapinos         Waived/Injured           4/28         RB         Chris Rainey         Drafted         8/31         OL         Trai Essex         Released           4/28         WR         Toney Clemons         Drafted         8/31         CB         Terrence Frederick         Released           4/28         CB         Terrence Frederick         Drafted         8/31         CB         Jerrence Frederick         Released           4/28         CB         Terrence Frederick         Drafted         8/31         LB         Brandon Hicks         Released           4/28         CB         Terrence Frederick         Drafted         8/31         LB         Brandon Hicks         Released           4/28         CB         Terry Carter         Signed Contract         8/31         LB         Brandon Hicks         Released           4/28         WR<			•					•
4/27LBSean SpenceDrafted8/31LBSean SpenceReserve/Injured List4/28DTAlameda Ta'amuDrafted8/31OLTrai EssexReleased4/28WRToney ClemonsDrafted8/31SDamon Cromartie-SmithReleased4/28WRToney ClemonsDrafted8/31SDamon Cromartie-SmithReleased4/28TEDavid PaulsonDrafted8/31CBTerrence FrederickReleased4/28CBTerrence FrederickDrafted8/31LBBrandon HicksReleased4/28CBTerrence FrederickPrafted8/31LBBrandon HicksReleased4/28CBTerrey CarterSigned Contract8/31LBBrandon HicksReleased4/28CBTerry CarterSigned Contract8/31DECorbin BryantReleased4/28WRConnor DixonSigned Contract8/31DELikponmwosa IgbinosunReleased4/28SRobert GoldenSigned Contract8/31DEJake StollerReleased4/28LBBrandon LindseySigned Contract8/31WBJerrod JohnsonReleased4/28LBBrandon LindseySigned Contract8/31WRTyler BeilerReleased4/28WRMarquis MazeSigned Contract8/31WRTyler BeilerReleased4/28WRAdrian RobinsonSigned Co								
4/28DTAlameda Ta'amuDrafted8/31PJeremy KapinosWaived/Injured4/28RBChris RaineyDrafted8/31SDamon Cromartie-SmithReleased4/28WRToney ClemonsDrafted8/31SDamon Cromartie-SmithReleased4/28TEDavid PaulsonDrafted8/31CBTerrence FrederickReleased4/28CBTerrence FrederickDrafted8/31LBBrandon HicksReleased4/28CBTerrence FrederickProtes BachumDrafted8/31LBBrandon HicksReleased4/28CBTerry CarterSigned Contract8/31LBMarshall McFaddenReleased4/28CBTerry CarterSigned Contract8/31DEIkponmwosa IgbinosunReleased4/28WRConnor DixonSigned Contract8/31DEJake StollerReleased4/28DEIkponmwosa IgbinosunSigned Contract8/31DBJake StollerReleased4/28CJGRyan LeeSigned Contract8/31DBDuJuan HarrisReleased4/28WRMarquis MazeSigned Contract8/31WRTyler BeilerReleased4/28WRMarquis MazeSigned Contract8/31WRTyny ClemonsReleased4/28KGrant ResselSigned Contract8/31WRDavid GilreathReleased4/28DEJake								
4/28 RB Chris Rainey Drafted 8/31 OL Trai Essex Released 4/28 WR Toney Clemons Drafted 8/31 S Damon Cromartie-Smith Released 4/28 TE David Paulson Drafted 8/31 CB Terrence Frederick Released 4/28 CB Terrence Frederick Drafted 8/31 CB Josh Victorian Released 4/28 OG Kelvin Beachum Drafted 8/31 LB Brandon Hicks Released 4/28 P Drew Butler Signed Contract 8/31 LB Brandon Hicks Released 4/28 CB Terry Carter Signed Contract 8/31 LB Marshall McFadden Released 4/28 WR Connor Dixon Signed Contract 8/31 DE Corbin Bryant Released 4/28 WR Connor Dixon Signed Contract 8/31 DE Jake Stoller Released 4/28 DE Ikponmwosa Igbinosun Signed Contract 8/31 DE Jake Stoller Released 4/28 DE Ikponmwosa Igbinosun Signed Contract 8/31 DE Jerrod Johnson Released 4/28 DE Ikponmwosa Igbinosun Signed Contract 8/31 RB DuJuan Harris Released 4/28 LB Brandon Lindsey Signed Contract 8/31 WR Tyler Beiler Released 4/28 WR Marquis Maze Signed Contract 8/31 WR Tyler Beiler Released 4/28 WR Marquis Maze Signed Contract 8/31 WR Tony Clemons Released 4/28 K Grant Ressel Signed Contract 8/31 WR David Silreath Released 4/28 LB Adrian Robinson Signed Contract 8/31 WR David Silreath Released 4/28 DE Jake Stoller Signed Contract 8/31 WR David Silreath Released 4/28 DE Jake Stoller Signed Contract 8/31 WR David Silreath Released 4/28 DE Jake Stoller Signed Contract 8/31 WR David Silreath Released 4/28 DE Jake Stoller Signed Contract 8/31 UR David Silreath Released 5/2 RB Chad Spann Released 8/31 OL John Malecki Released 5/2 RB Chad Spann Released 9/1 OL Ryan Lee Released 5/17 K Grant Ressel Released 9/1 OL Ryan Lee Signed to Practice Squad 5/17 K Daniel Hrapmann Signed Contract 9/1 WR David Gilreath Signed to Practice Squad 5/18 OT Trevis Turner Released 9/1 UR Toney Clemons Signed to Practice Squad 5/18 CB Andre Freeman Signed Contract 9/1 LB Marshall McFadden Signed to Practice Squad 5/29 LB Sean Spence Signed Contract			•					•
4/28WRToney ClemonsDrafted8/31SDamon Cromartie-SmithReleased4/28TEDavid PaulsonDrafted8/31CBTerrence FrederickReleased4/28CBTerrence FrederickDrafted8/31CBJosh VictorianReleased4/28CBTerrence FrederickDrafted8/31LBBrandon HicksReleased4/28PDrew ButlerSigned Contract8/31LBMarshall McFaddenReleased4/28CBTerry CarterSigned Contract8/31DECorbin BryantReleased4/28WRConnor DixonSigned Contract8/31DEIkponmwosa IgbinosunReleased4/28SRobert GoldenSigned Contract8/31DEJake StollerReleased4/28DEIkponmwosa IgbinosunSigned Contract8/31QBJerrod JohnsonReleased4/28DEIkponmwosa IgbinosunSigned Contract8/31RBDuJuan HarrisReleased4/28LBBrandon LindseySigned Contract8/31WRTyler BeilerReleased4/28LBBrandon LindseySigned Contract8/31WRTyler BeilerReleased4/28LBAdrian RobinsonSigned Contract8/31WRDavid GilreathReleased4/28LBAdrian RobinsonSigned Contract8/31WRDerrick WilliamsReleased5/2RB <td< td=""><td></td><td></td><td></td><td></td><td></td><td></td><td></td><td></td></td<>								
4/28TEDavid PaulsonDrafted8/31CBTerrence FrederickReleased4/28CBTerrence FrederickDrafted8/31CBJosh VictorianReleased4/28OGKelvin BeachumDrafted8/31LBBrandon HicksReleased4/28PDrew ButlerSigned Contract8/31LBMarshall McFaddenReleased4/28CBTerry CarterSigned Contract8/31DECorbin BryantReleased4/28WRConnor DixonSigned Contract8/31DEIkponmwosa IgbinosunReleased4/28SRobert GoldenSigned Contract8/31DEJake StollerReleased4/28DEIkponmwosa IgbinosunReleasedReleased4/28C/GRyan LeeSigned Contract8/31RBDuJuan HarrisReleased4/28LBBrandon LindseySigned Contract8/31WRTyler BeilerReleased4/28LBBrandon LindseySigned Contract8/31WRTyler BeilerReleased4/28KGrant ResselSigned Contract8/31WRDavid GilreathReleased4/28LBAdrian RobinsonSigned Contract8/31WRMarquis MazeReleased4/28DEJake StollerSigned Contract8/31WRDerrick WilliamsReleased4/28DEJake StollerSigned Contract8/31OLChr								
4/28CBTerrence FrederickDrafted8/31CBJosh VictorianReleased4/28OGKelvin BeachumDrafted8/31LBBrandon HicksReleased4/28PDrew ButlerSigned Contract8/31LBMarshall McFaddenReleased4/28CBTerry CarterSigned Contract8/31DECorbin BryantReleased4/28WRConnor DixonSigned Contract8/31DEIkponmwosa IgbinosunReleased4/28SRobert GoldenSigned Contract8/31DEJake StollerReleased4/28DEIkponmwosa IgbinosunSigned Contract8/31QBJerrod JohnsonReleased4/28DEIkponmwosa IgbinosunSigned Contract8/31QBJerrod JohnsonReleased4/28LBBrandon LindseySigned Contract8/31QBJerrod JohnsonReleased4/28LBBrandon LindseySigned Contract8/31WRTyler BeilerReleased4/28WRMarquis MazeSigned Contract8/31WRTony ClemonsReleased4/28WRMarquis MazeSigned Contract8/31WRDavid GilreathReleased4/28LBAdrian RobinsonSigned Contract8/31WRDerrick WilliamsReleased4/28DEJake StollerSigned Contract8/31OLRyan LeeReleased5/2RBChad Sp								
4/28OGKelvin BeachumDrafted8/31LBBrandon HicksReleased4/28PDrew ButlerSigned Contract8/31LBMarshall McFaddenReleased4/28CBTerry CarterSigned Contract8/31DECorbin BryantReleased4/28WRConnor DixonSigned Contract8/31DEIkponmwosa IgbinosunReleased4/28SRobert GoldenSigned Contract8/31DEJake StollerReleased4/28DEIkponmwosa IgbinosunSigned Contract8/31QBJerrod JohnsonReleased4/28C/GRyan LeeSigned Contract8/31RBDuJuan HarrisReleased4/28LBBrandon LindseySigned Contract8/31WRTyler BeilerReleased4/28WRMarquis MazeSigned Contract8/31WRTony ClemonsReleased4/28KGrant ResselSigned Contract8/31WRDavid GilreathReleased4/28LBAdrian RobinsonSigned Contract8/31WRMarquis MazeReleased4/28OTDesmond StapletonSigned Contract8/31WRDerrick WilliamsReleased5/2RBChad SpannReleased8/31OLRyan LeeReleased5/2CBAntonio SmithReleased8/31OLChris ScottReleased5/17KGrant ResselReleased								
4/28PDrew ButlerSigned Contract8/31LBMarshall McFaddenReleased4/28CBTerry CarterSigned Contract8/31DECorbin BryantReleased4/28WRConnor DixonSigned Contract8/31DEIkponmwosa IgbinosunReleased4/28SRobert GoldenSigned Contract8/31DEJake StollerReleased4/28DEIkponmwosa IgbinosunSigned Contract8/31QBJerrod JohnsonReleased4/28C/GRyan LeeSigned Contract8/31RBDuJuan HarrisReleased4/28LBBrandon LindseySigned Contract8/31WRTyler BeilerReleased4/28WRMarquis MazeSigned Contract8/31WRTony ClemonsReleased4/28WRAdrian RobinsonSigned Contract8/31WRDavid GilreathReleased4/28LBAdrian RobinsonSigned Contract8/31WRMarquis MazeReleased4/28OTDesmond StapletonSigned Contract8/31WRDerrick WilliamsReleased4/28DEJake StollerSigned Contract8/31OLRyan LeeReleased5/2RBChad SpannReleased8/31OLAyan LeeReleased5/7KGrant ResselReleased8/31OLChris ScottReleased5/17OTKyle JollySigned Contract								
4/28 CB Terry Carter Signed Contract 8/31 DE Corbin Bryant Released 4/28 WR Connor Dixon Signed Contract 8/31 DE Ikponmwosa Igbinosun Released 4/28 S Robert Golden Signed Contract 8/31 DE Jake Stoller Released 4/28 DE Ikponmwosa Igbinosun Signed Contract 8/31 QB Jerrod Johnson Released 4/28 C/G Ryan Lee Signed Contract 8/31 RB DuJuan Harris Released 4/28 LB Brandon Lindsey Signed Contract 8/31 WR Tyler Beiler Released 4/28 WR Marquis Maze Signed Contract 8/31 WR Tony Clemons Released 4/28 K Grant Ressel Signed Contract 8/31 WR David Gilreath Released 4/28 LB Adrian Robinson Signed Contract 8/31 WR David Gilreath Released 4/28 LB Adrian Robinson Signed Contract 8/31 WR Derrick Williams Released 4/28 DE Jake Stoller Signed Contract 8/31 WR Derrick Williams Released 4/28 DE Jake Stoller Signed Contract 8/31 OL Ryan Lee Released 5/2 RB Chad Spann Released 8/31 OL John Malecki Released 5/2 CB Antonio Smith Released 8/31 OL John Malecki Released 5/7 K Grant Ressel Released 9/1 OL John Malecki Signed to Practice Squad 5/17 OT Kyle Jolly Signed Contract 9/1 WR David Gilreath Signed to Practice Squad 5/17 K Daniel Hrapmann Signed Contract 9/1 WR David Gilreath Signed to Practice Squad 5/18 OT Trevis Turner Released 9/1 WR David Gilreath Signed to Practice Squad 5/18 CB Andre Freeman Signed Contract 9/1 TE Jamie McCoy Signed to Practice Squad 5/29 LB Sean Spence Signed Contract 9/1 LB Marshall McFadden Signed to Practice Squad								
4/28WRConnor DixonSigned Contract8/31DEIkponmwosa IgbinosunReleased4/28DEIkponmwosa IgbinosunSigned Contract8/31DEJake StollerReleased4/28DEIkponmwosa IgbinosunSigned Contract8/31QBJerrod JohnsonReleased4/28C/GRyan LeeSigned Contract8/31RBDuJuan HarrisReleased4/28LBBrandon LindseySigned Contract8/31WRTyler BeilerReleased4/28WRMarquis MazeSigned Contract8/31WRTony ClemonsReleased4/28KGrant ResselSigned Contract8/31WRDavid GilreathReleased4/28LBAdrian RobinsonSigned Contract8/31WRMarquis MazeReleased4/28OTDesmond StapletonSigned Contract8/31WRDerrick WilliamsReleased4/28DEJake StollerSigned Contract8/31OLRyan LeeReleased5/2RBChad SpannReleased8/31OLChris ScottReleased5/7KGrant ResselReleased9/1OLJohn MaleckiSigned to Practice Squad5/17KDaniel HrapmannSigned Contract9/1WRDavid GilreathSigned to Practice Squad5/18CBAndre FreemanSigned Contract9/1WRToney ClemonsSigned to Practice Squad5/1		CB						
4/28DEIkponmwosa IgbinosunSigned Contract8/31QBJerrod JohnsonReleased4/28C/GRyan LeeSigned Contract8/31RBDuJuan HarrisReleased4/28LBBrandon LindseySigned Contract8/31WRTyler BeilerReleased4/28WRMarquis MazeSigned Contract8/31WRTony ClemonsReleased4/28KGrant ResselSigned Contract8/31WRDavid GilreathReleased4/28LBAdrian RobinsonSigned Contract8/31WRDerrick WilliamsReleased4/28OTDesmond StapletonSigned Contract8/31OLRyan LeeReleased4/28DEJake StollerSigned Contract8/31OLRyan LeeReleased5/2RBChad SpannReleased8/31OLJohn MaleckiReleased5/2CBAntonio SmithReleased8/31OLChris ScottReleased5/17KGrant ResselReleased9/1OLJohn MaleckiSigned to Practice Squad5/17KDaniel HrapmannSigned Contract9/1WRDavid GilreathSigned to Practice Squad5/18OTTrevis TurnerReleased9/1WRToney ClemonsSigned to Practice Squad5/18CBAndre FreemanSigned Contract9/1LBMarshall McCoySigned to Practice Squad5/29LB <td>4/28</td> <td>WR</td> <td>Connor Dixon</td> <td>Signed Contract</td> <td>8/31</td> <td>DE</td> <td></td> <td>Released</td>	4/28	WR	Connor Dixon	Signed Contract	8/31	DE		Released
4/28C/GRyan LeeSigned Contract8/31RBDuJuan HarrisReleased4/28LBBrandon LindseySigned Contract8/31WRTyler BeilerReleased4/28WRMarquis MazeSigned Contract8/31WRTony ClemonsReleased4/28KGrant ResselSigned Contract8/31WRDavid GilreathReleased4/28LBAdrian RobinsonSigned Contract8/31WRMarquis MazeReleased4/28OTDesmond StapletonSigned Contract8/31WRDerrick WilliamsReleased4/28DEJake StollerSigned Contract8/31OLRyan LeeReleased5/2RBChad SpannReleased8/31OLJohn MaleckiReleased5/2CBAntonio SmithReleased8/31OLChris ScottReleased5/7KGrant ResselReleased9/1OLJohn MaleckiSigned to Practice Squad5/17OTKyle JollySigned Contract9/1OLRyan LeeSigned to Practice Squad5/18OTTrevis TurnerReleased9/1WRDavid GilreathSigned to Practice Squad5/18CBAndre FreemanSigned Contract9/1WRToney ClemonsSigned to Practice Squad5/18CBAndre FreemanSigned Contract9/1LBMarshall McCoySigned to Practice Squad5/29LB </td <td>4/28</td> <td>S</td> <td>Robert Golden</td> <td>Signed Contract</td> <td>8/31</td> <td>DE</td> <td>Jake Stoller</td> <td>Released</td>	4/28	S	Robert Golden	Signed Contract	8/31	DE	Jake Stoller	Released
4/28LBBrandon LindseySigned Contract8/31WRTyler BeilerReleased4/28WRMarquis MazeSigned Contract8/31WRTony ClemonsReleased4/28KGrant ResselSigned Contract8/31WRDavid GilreathReleased4/28LBAdrian RobinsonSigned Contract8/31WRMarquis MazeReleased4/28OTDesmond StapletonSigned Contract8/31WRDerrick WilliamsReleased4/28DEJake StollerSigned Contract8/31OLRyan LeeReleased5/2RBChad SpannReleased8/31OLJohn MaleckiReleased5/2CBAntonio SmithReleased8/31OLChris ScottReleased5/7KGrant ResselReleased9/1OLJohn MaleckiSigned to Practice Squad5/17OTKyle JollySigned Contract9/1OLRyan LeeSigned to Practice Squad5/17KDaniel HrapmannSigned Contract9/1WRDavid GilreathSigned to Practice Squad5/18OTTrevis TurnerReleased9/1WRToney ClemonsSigned to Practice Squad5/18CBAndre FreemanSigned Contract9/1LBMarshall McFaddenSigned to Practice Squad5/29LBSean SpenceSigned Contract9/1LBMarshall McFaddenSigned to Practice Squad						QB	Jerrod Johnson	
4/28WRMarquis MazeSigned Contract8/31WRTony ClemonsReleased4/28KGrant ResselSigned Contract8/31WRDavid GilreathReleased4/28LBAdrian RobinsonSigned Contract8/31WRMarquis MazeReleased4/28OTDesmond StapletonSigned Contract8/31WRDerrick WilliamsReleased4/28DEJake StollerSigned Contract8/31OLRyan LeeReleased5/2RBChad SpannReleased8/31OLJohn MaleckiReleased5/2CBAntonio SmithReleased8/31OLChris ScottReleased5/7KGrant ResselReleased9/1OLJohn MaleckiSigned to Practice Squad5/17OTKyle JollySigned Contract9/1OLRyan LeeSigned to Practice Squad5/17KDaniel HrapmannSigned Contract9/1WRDavid GilreathSigned to Practice Squad5/18OTTrevis TurnerReleased9/1WRToney ClemonsSigned to Practice Squad5/18CBAndre FreemanSigned Contract9/1LBMarshall McFaddenSigned to Practice Squad5/29LBSean SpenceSigned Contract9/1LBMarshall McFaddenSigned to Practice Squad								Released
4/28KGrant ResselSigned Contract8/31WRDavid GilreathReleased4/28LBAdrian RobinsonSigned Contract8/31WRMarquis MazeReleased4/28OTDesmond StapletonSigned Contract8/31WRDerrick WilliamsReleased4/28DEJake StollerSigned Contract8/31OLRyan LeeReleased5/2RBChad SpannReleased8/31OLJohn MaleckiReleased5/2CBAntonio SmithReleased8/31OLChris ScottReleased5/7KGrant ResselReleased9/1OLJohn MaleckiSigned to Practice Squad5/17OTKyle JollySigned Contract9/1OLRyan LeeSigned to Practice Squad5/17KDaniel HrapmannSigned Contract9/1WRDavid GilreathSigned to Practice Squad5/18OTTrevis TurnerReleased9/1WRToney ClemonsSigned to Practice Squad5/18CBAndre FreemanSigned Contract9/1TEJamie McCoySigned to Practice Squad5/29LBSean SpenceSigned Contract9/1LBMarshall McFaddenSigned to Practice Squad								
4/28LBAdrian RobinsonSigned Contract8/31WRMarquis MazeReleased4/28OTDesmond StapletonSigned Contract8/31WRDerrick WilliamsReleased4/28DEJake StollerSigned Contract8/31OLRyan LeeReleased5/2RBChad SpannReleased8/31OLJohn MaleckiReleased5/2CBAntonio SmithReleased8/31OLChris ScottReleased5/7KGrant ResselReleased9/1OLJohn MaleckiSigned to Practice Squad5/17OTKyle JollySigned Contract9/1OLRyan LeeSigned to Practice Squad5/17KDaniel HrapmannSigned Contract9/1WRDavid GilreathSigned to Practice Squad5/18OTTrevis TurnerReleased9/1WRToney ClemonsSigned to Practice Squad5/18CBAndre FreemanSigned Contract9/1TEJamie McCoySigned to Practice Squad5/29LBSean SpenceSigned Contract9/1LBMarshall McFaddenSigned to Practice Squad				3			-	
4/28OTDesmond StapletonSigned Contract8/31WRDerrick WilliamsReleased4/28DEJake StollerSigned Contract8/31OLRyan LeeReleased5/2RBChad SpannReleased8/31OLJohn MaleckiReleased5/2CBAntonio SmithReleased8/31OLChris ScottReleased5/7KGrant ResselReleased9/1OLJohn MaleckiSigned to Practice Squad5/17OTKyle JollySigned Contract9/1OLRyan LeeSigned to Practice Squad5/17KDaniel HrapmannSigned Contract9/1WRDavid GilreathSigned to Practice Squad5/18OTTrevis TurnerReleased9/1WRToney ClemonsSigned to Practice Squad5/18CBAndre FreemanSigned Contract9/1TEJamie McCoySigned to Practice Squad5/29LBSean SpenceSigned Contract9/1LBMarshall McFaddenSigned to Practice Squad								
4/28DEJake StollerSigned Contract8/31OLRyan LeeReleased5/2RBChad SpannReleased8/31OLJohn MaleckiReleased5/2CBAntonio SmithReleased8/31OLChris ScottReleased5/7KGrant ResselReleased9/1OLJohn MaleckiSigned to Practice Squad5/17OTKyle JollySigned Contract9/1OLRyan LeeSigned to Practice Squad5/17KDaniel HrapmannSigned Contract9/1WRDavid GilreathSigned to Practice Squad5/18OTTrevis TurnerReleased9/1WRToney ClemonsSigned to Practice Squad5/18CBAndre FreemanSigned Contract9/1TEJamie McCoySigned to Practice Squad5/29LBSean SpenceSigned Contract9/1LBMarshall McFaddenSigned to Practice Squad								
5/2RBChad SpannReleased8/31OLJohn MaleckiReleased5/2CBAntonio SmithReleased8/31OLChris ScottReleased5/7KGrant ResselReleased9/1OLJohn MaleckiSigned to Practice Squad5/17OTKyle JollySigned Contract9/1OLRyan LeeSigned to Practice Squad5/17KDaniel HrapmannSigned Contract9/1WRDavid GilreathSigned to Practice Squad5/18OTTrevis TurnerReleased9/1WRToney ClemonsSigned to Practice Squad5/18CBAndre FreemanSigned Contract9/1TEJamie McCoySigned to Practice Squad5/29LBSean SpenceSigned Contract9/1LBMarshall McFaddenSigned to Practice Squad				3				
5/2 CB Antonio Smith Released 8/31 OL Chris Scott Released 5/7 K Grant Ressel Released 9/1 OL John Malecki Signed to Practice Squad 5/17 OT Kyle Jolly Signed Contract 9/1 OL Ryan Lee Signed to Practice Squad 5/17 K Daniel Hrapmann Signed Contract 9/1 WR David Gilreath Signed to Practice Squad 5/18 OT Trevis Turner Released 9/1 WR Toney Clemons Signed to Practice Squad 5/18 CB Andre Freeman Signed Contract 9/1 TE Jamie McCoy Signed to Practice Squad 5/29 LB Sean Spence Signed Contract 9/1 LB Marshall McFadden Signed to Practice Squad				•			•	
5/7 K Grant Ressel Released 9/1 OL John Malecki Signed to Practice Squad 5/17 OT Kyle Jolly Signed Contract 9/1 OL Ryan Lee Signed to Practice Squad 5/17 K Daniel Hrapmann Signed Contract 9/1 WR David Gilreath Signed to Practice Squad 5/18 OT Trevis Turner Released 9/1 WR Toney Clemons Signed to Practice Squad 5/18 CB Andre Freeman Signed Contract 9/1 TE Jamie McCoy Signed to Practice Squad 5/29 LB Sean Spence Signed Contract 9/1 LB Marshall McFadden Signed to Practice Squad			•					
5/17OTKyle JollySigned Contract9/1OLRyan LeeSigned to Practice Squad5/17KDaniel HrapmannSigned Contract9/1WRDavid GilreathSigned to Practice Squad5/18OTTrevis TurnerReleased9/1WRToney ClemonsSigned to Practice Squad5/18CBAndre FreemanSigned Contract9/1TEJamie McCoySigned to Practice Squad5/29LBSean SpenceSigned Contract9/1LBMarshall McFaddenSigned to Practice Squad								
5/17KDániel HrapmannSigned Contract9/1WRDávid GilreathSigned to Practice Squad5/18OTTrevis TurnerReleased9/1WRToney ClemonsSigned to Practice Squad5/18CBAndre FreemanSigned Contract9/1TEJamie McCoySigned to Practice Squad5/29LBSean SpenceSigned Contract9/1LBMarshall McFaddenSigned to Practice Squad								
5/18 OT Trevis Turner Released 9/1 WR Toney Clemons Signed to Practice Squad 5/18 CB Andre Freeman Signed Contract 9/1 TE Jamie McCoy Signed to Practice Squad 5/29 LB Sean Spence Signed Contract 9/1 LB Marshall McFadden Signed to Practice Squad				3			•	
5/18 CB Andre Freeman Signed Contract 9/1 TE Jamie McCoy Signed to Practice Squad 5/29 LB Sean Spence Signed Contract 9/1 LB Marshall McFadden Signed to Practice Squad				•				•
5/29 LB Sean Spence Signed Contract 9/1 LB Marshall McFadden Signed to Practice Squad								
				3				
		LB	Brandon Johnson	Signed Contract		S	Damon Cromartie-Smith	

### **2012 ROSTER MOVES**

ОТ

WR

CB

NT

WR

DT

Mike Adams

Mike Wallace

Curtis Brown

David Gilreath

Alameda Ta'amu

Hebron Fangupo

9/1	CB	Josh Victorian	Signed to Practice Squad	12/29
9/7	G	David DeCastro	Reserve/Injured; Designated for Return List	12/29
9/7	CB	DeMarcus Van Dyke	Signed Contract	12/29
10/11	TE	Weslye Saunders	Released	12/29
10/16	NT	Alameda Ta'amu	Reserve/Suspended	12/29
10/16	DE	Corbin Bryant	Signed Contract	12/29
10/16	TE	Jamie McCoy	Released from Practice Squad	12/25
10/16	OL	,		
		Jacques McClendon	Signed to Practice Squad	
10/20	DE	Corbin Bryant	Released	
10/20	G	John Malecki	Signed to Active Roster from Practice Squad	
10/23	DE	Corbin Bryant	Signed to Practice Squad	
10/27	G	John Malecki	Released	
10/27	S	Damon Cromartie-Smith		
10/29	NT	Alameda Ta'amu	Reinstated from Reserve/Suspended List	
10/30	DE	Corbin Bryant	Released from Practice Squad	
10/30	G	John Malecki	Signed to Practice Squad	
10/30	TE	Jamie McCoy	Signed to Practice Squad	
10/31	S	Damon Cromartie-Smith		
11/2	OL	Jacques McClendon	Released from Practice Squad	
11/2	S	Damon Cromartie-Smith	Signed to Practice Squad	
11/7	TE	Jamie McCoy	Released from Practice Squad	
11/7	WR	Derek Moye	•	
		•	Signed to Practice Squad	
11/12	NT	Alameda Ta'amu	Released	
11/12	WR	David Gilreath	Signed to Active Roster from Practice Squad	
11/14	NT	Alameda Ta'amu	Signed to Practice Squad	
11/15	LB	Chris Carter	Reserve/Injured List	
11/15	LB	Marshall McFadden	Signed to Active Roster from Practice Squad	
11/15	TE	Jamie McCoy	Signed to Practice Squad	
11/20	RB	Baron Batch	Released	
11/20	LB	Marshall McFadden	Released	
11/20	WR	Plaxico Burress	Signed Contract	
11/20	QB	Brian Hoyer	Signed Contract	
11/22	Ğ	Ryan Lee	Released from Practice Squad	
11/22	TE	Jamie McCoy	Released from Practice Squad	
11/22	RB	Baron Batch	Signed to Practice Squad	
11/22	LB	Marshall McFadden		
			Signed to Practice Squad	
11/26	OT	Marcus Gilbert	Reserve/Injured List	
11/26	WR	David Gilreath	Released	
11/26	G	John Malecki	Signed to Active Roster from Practice Squad	
11/26	G	David DeCastro	Activated from Reserve/Injured; Designated	
			for Return List	
11/26	WR	Toney Clemons	Signed by Jacksonville Jaguars from	
			Practice Squad	
11/27	WR	David Gilreath	Signed by Tampa Bay Buccaneers from	
			Practice Squad	
11/28	G	Justin Cheadle	Signed to Practice Squad	
11/28	ОТ	Joe Long	Signed to Practice Squad	
11/28	CB	Josh Victorian	Released from Practice Squad	
11/28	WR	Bert Reed		
			Signed to Practice Squad	
12/4	WR	Derek Moye	Released from Practice Squad	
12/4	CB	Josh Victorian	Signed to Practice Squad	
12/8	QB	Brian Hoyer	Released	
12/8	CB	Josh Victorian	Signed to Active Roster from Practice Squad	
12/11	RB	Rashard Mendenhall	Suspended (Team)	
12/11	RB	Baron Batch	Signed to Active Roster from Practice Squad	
12/12	WR	Bert Reed	Released from Practice Squad	
12/12	WR	Derek Moye	Signed to Practice Squad	
12/12	WR	David Gilreath	Signed to Practice Squad	
12/12	CB	Isaiah Green	Signed to Practice Squad	
12/17	RB	Rashard Mendenhall	Activated from Reserved/Suspended List	
12/18	CB	DeMarcus Van Dyke	Reserve/Injured List	
12/18	CB	Justin King	Signed to Active Roster	
12/18	G	Willie Colon	Reserve/Injured List	
12/16	TE		,	
		Heath Miller	Reserve/Injured List	
12/26	RB	Baron Batch	Reserve/Injured List	
12/26	CB	Ike Taylor	Reserve/Injured List	
12/26	TE	Jamie McCoy	Signed to Active Roster	
12/26	LB	Marshall McFadden	Signed to Active Roster from Practice Squad	
12/26	S	Damon Cromartie-Smith	Signed to Active Roster from Practice Squad	
12/26	CB	Walter McFadden	Signed to Practice Squad	
12/26	WR	Bert Reed	Signed to Practice Squad	


Reserve/Injured List Reserve/Injured List Reserve/Injured List Signed to Active Roster from Practice Squad Signed to Active Roster from Practice Squad Acquired off Waivers (Seattle)

		HOW THE 2012 S	TEELERS V	WERE E	BUILT	
Year-Record (Finish)		Draft Choices (23)		Unre Trad	Agents (27) estricted Free Agents (1 e (1) vers (1)	)
2001: 13-3 (1 <sup>st</sup> AFC Central)	DT	Casey Hampton	(#1)			
2002: 11-5-1 (1 <sup>st</sup> AFC North)	DE	Brett Keisel	(#7b)	QB	Charlie Batch	FA
2003: 6-10 (3 <sup>rd</sup> AFC North)	S	Troy Polamalu	(#1)			
2004: 15-1 (1 <sup>st</sup> AFC North)	QB	Ben Roethlisberger	(#1)	LB	James Harrison	FA
2005: 11-5 (2 <sup>nd</sup> AFC North)				LS	Greg Warren	FA
2006: 8-8 (T-2 <sup>nd</sup> AFC North)				S	Ryan Clark	UFA (Was
2007: 10-6 (1 <sup>st</sup> AFC North)	LB LB	Lawrence Timmons LaMarr Woodley	(#1) (#2)			
2008: 12-4 (1 <sup>st</sup> AFC North)	RB S	Rashard Mendenhall Ryan Mundy	(#1) (#6b)	C/G	Doug Legursky	FA
2009: 9-7 (3 <sup>rd</sup> AFC North)	DE CB	Ziggy Hood Keenan Lewis	(#1) (#3c)	RB OT DT	Isaac Redman Ramon Foster Steve McLendon	FA FA FA
2010: 12-4 (T-1 <sup>st</sup> AFC North)	C LB WR LB RB WR	Maurkice Pouncey Jason Worilds Emmanuel Sanders Stevenson Sylvester Jonathan Dwyer Antonio Brown	(#1) (#2) (#3) (#5c) (#6a) (#6b)	QB S K LB	Byron Leftwich Will Allen Shaun Suisham Larry Foote	T (T.B.) FA FA FA
2011: 12-4 (T-1 <sup>st</sup> AFC North)	DE CB	Cameron Heyward Cortez Allen	(#1) (#4)	DE WR	Al Woods Jerricho Cotchery	FA FA
2012: 8-8 (3 <sup>rd</sup> AFC North)	G NT RB TE G	David DeCastro Alameda Ta'amu Chris Rainey David Paulson Kelvin Beachum	(#1) (#4) (#5) (#7b) (#7d)	FB TE OT LB S P LB WR G CB TE S LB WR DT	Will Johnson Leonard Pope Max Starks Adrian Robinson Robert Golden Drew Butler Brandon Johnson Plaxico Burress John Malecki Josh Victorian Justin King Jamie McCoy Damon Cromartie-Smith Marshall McFadden David Gilreath Hebron Fangupo	FA FA FA FA FA FA FA FA FA FA FA FA FA F



## 2012 Steelers

- **♦ Updated Bios**
- **♦ Supplemental Bios**







#### **76 MIKE ADAMS**

OT 6-7 323 R OHIO STATE

Placed on the Reserve/Injured List on December 29, 2012...9/9 at Denver: Played in his first career game...saw significant action at RT in place of injured RT Marcus Gilbert...9/16 vs. N.Y. Jets: Saw action on special teams...9/23 at Oakland: Inactive due to a back injury...10/7 vs. Philadelphia: Saw action on special teams and on the offensive line...10/11 at Tennessee: Saw significant action at RT in place of the injured Gilbert...was part of an offensive line that allowed only one sack in 40 pass attempts...10/21 at Cincinnati: Made his first career start at RT in place of the injured Gilbert...helped block for a Steelers' rushing attack that gained 140 yards on the ground...11/4 at N.Y. Giants: Made his third straight start at RT in place of the injured Gilbert...helped pave the way for RB Isaac Redman to record his first career 100-yard rushing performance (147 yards) in the regular season...11/12 vs. Kansas City: Started his fourth consecutive contest at RT in place of the injured Gilbert...11/18 vs. Baltimore: Made his fifth straight start at RT in place of the injured Gilbert...was part of an offensive line that helped control the ball for 32:51...11/25 at Cleveland: Started his sixth straight contest at RT in place of the injured Gilbert...left the game in the third quarter with a left ankle injury and did not return. Was inactive for the next four games due to a left ankle injury (at Baltimore, vs. San Diego, at Dallas and vs. Cincinnati).

#### ADAMS' CAREER TOTALS

Year	Team	GP	GS
2012	Pittsburgh	10	6
CAREE	R TOTALS	10	6

#### **28 CORTEZ ALLEN**

CB 6-1 196 2 THE CITADEL

Saw action on defense and on special teams in 15 of 16 games (Inactive at Dallas)...10/7 vs. Philadelphia: Had one special teams stop...10/11 at Tennessee: Tallied five tackles...10/21 at Cincinnati: Had one special teams stop...10/28 vs. Washington: Had one special teams tackle...11/4 at N.Y. Giants: Recorded one special teams stop...11/12 vs. Kansas City: Had a team-high two special teams stops...11/18 vs. Baltimore: Named a special teams captain for the game...11/25 at Cleveland: Had two special teams tackles...12/2 at Baltimore: Saw significant action at CB in place of injured CB lke Taylor...led the defensive backs in tackles (6) and pass breakups (4)...the four pass breakups was a career high...was part of a secondary that held the Ravens to 177 net passing yards...12/9 vs. San Diego: Made his first career start at CB in place of the injured Taylor...recorded seven tackles...12/16 at Dallas: Inactive due to a groin injury, snapping a streak of 28 consecutive regular-season games played...12/23 vs. Cincinnati: Returned to the starting lineup after missing the previous game due to a groin injury...registered the first two interceptions of his career and his first career forced fumble...intercepted QB Andy Dalton at the Bengals' 38-yard line and returned it six yards on their first offensive play of the second half...his second interception came after CB Josh Victorian deflected a pass at the Pittsburgh 23-yard line...dating back to 2000, marked the 12th time a Steelers' player recorded two interceptions in a single game, and the first since S Troy Polamalu had two vs. Cincinnati on 12/12/10...added a team-high three pass breakups...forced a fumble on WR A.J. Green early in the fourth quarter that was recovered by S Ryan Clark...12/30 vs. Cleveland: Registered two forced fumbles...the first was recovered by LB Lawrence Timmons at the Browns' 24-yard line, and the ensuing drive resulted in a Steelers' touchdown...the second was forced on WR Travis Benjamin, and he returned it 21 yards to the Cleveland 27-yard

					ALL	.en's (	SAME-BY	-GAME	STATISTI	CS		
Date	Opponent	GP	GS	T	ΑT	TOT	Sacks	Yds	Int/Yds	PD	FF	FR
9/9	at Denver	1	0	2	0	2	0.0	0.0	0/0	0	0	0
9/16	N.Y. JETS	1	0	1	0	1	0.0	0.0	0/0	1	0	0
9/23	at Oakland	1	0	1	0	1	0.0	0.0	0/0	1	0	0
10/7	PHILADELPHIA	1	0	1	0	1	0.0	0.0	0/0	0	0	0
10/11	at Tennessee	1	0	3	2	5	0.0	0.0	0/0	1	0	0
10/21	at Cincinnati	1	0	1	0	1	0.0	0.0	0/0	0	0	0
10/28	WASHINGTON	1	0	1	0	1	0.0	0.0	0/0	0	0	0
11/4	at N.Y. Giants	1	0	0	0	0	0.0	0.0	0/0	1	0	0
11/12	KANSAS CITY	1	0	0	0	0	0.0	0.0	0/0	0	0	0
11/18	BALTIMORE	1	0	1	0	1	0.0	0.0	0/0	0	0	0
11/25	at Cleveland	1	0	3	0	3	0.0	0.0	0/0	0	0	0
12/2	at Baltimore	1	0	3	3	6	0.0	0.0	0/0	4	0	0
12/9	SAN DIEGO	1	1	7	0	7	0.0	0.0	0/0	0	0	0
12/16	at Dallas					II	NACTIVE					
12/23	CINCINNATI	1	1	6	1	7	0.0	0.0	2/6	3	1	0
12/30	CLEVELAND	1	1	7	1	8	0.0	0.0	0/0	0	2	1
SEASON	TOTALS	15	3	37	7	44	0.0	0.0	2/6	11	3	1
CAREER	TOTALS	30	3	46	8	54	0.0	0.0	2/6	11	3	1

Career Special Teams Tackles (16): 8 in '11 and 8 in '12.





#### 26 WILL ALLEN

#### S 6-1 200 9 OHIO STATE

Saw action in the secondary and on special teams in all 16 games....9/23 at Oakland: Left the game in the third quarter with a stinger and did not return...10/11 at Tennessee: Made his first career start as a Steeler in place of injured S Troy Polamalu...tied for second on the team with eight tackles...marked the most tackles in a regular-season game since he totaled 10 on 9/27/09 vs. the N.Y. Giants...10/21 at Cincinnati: Tied S Ryan Clark (5) for the most tackles in the secondary...left the game in the third quarter with a right ankle injury and did not return...10/28 vs. Washington: Started at safety in place of the injured Polamalu...had a team-high four pass breakups...added two special teams tackles...11/4 at N.Y. Giants: Started his fourth straight contest in place of the injured Polamalu...was part of a secondary that held QB Matt Cassel to a passer rating of 46.0...11/18 vs. Baltimore: Started his sixth straight game in place of the injured Polamalu...was part of a secondary that held QB Joe Flacco to 164 passing yards...11/25 at Cleveland: Started his seventh straight game in place of the injured Polamalu...was part of a secondary that held the opponent to less than 170 net passing yards for the sixth straight game...12/2 at Baltimore: Saw action at safety and on special teams...tallied three tackles...12/9 vs. San Diego: Saw action on special teams, recording one tackle....12/16 at Dallas: Had one special teams tackle...12/23 vs. Cincinnati: Served as the special teams captain...also saw action at CB for the first time in his Steelers' career...12/30 vs. Cleveland: Served as the special teams captain.

ALLENIO CAME DV CAME CTATICTICS

					ALL	EN'S (	SAME-BY	-GAME	STATISTI	CS		
Date	Opponent	GP	GS	T	ΑT	TOT	Sacks	Yds	Int/Yds	PD	FF	FR
9/9	at Denver	1	0	0	0	0	0.0	0.0	0/0	0	0	0
9/16	N.Y. JETS	1	0	0	0	0	0.0	0.0	0/0	0	0	0
9/23	at Oakland	1	0	1	0	1	0.0	0.0	0/0	0	0	0
10/7	PHILADELPHIA	1	0	0	0	0	0.0	0.0	0/0	0	0	0
10/11	at Tennessee	1	1	4	4	8	0.0	0.0	0/0	0	1	0
10/21	at Cincinnati	1	1	2	3	5	0.0	0.0	0/0	0	0	0
10/28	WASHINGTON	1	1	2	1	3	0.0	0.0	0/0	4	0	0
11/4	at N.Y. Giants	1	1	4	1	5	0.0	0.0	0/0	1	0	0
11/12	KANSAS CITY	1	1	3	0	3	0.0	0.0	0/0	0	0	0
11/18	BALTIMORE	1	1	2	0	2	0.0	0.0	0/0	0	0	0
11/25	at Cleveland	1	1	2	2	4	0.0	0.0	0/0	0	0	0
12/2	at Baltimore	1	0	2	1	3	0.0	0.0	0/0	0	0	0
12/9	SAN DIEGO	1	0	0	0	0	0.0	0.0	0/0	0	0	0
12/16	at Dallas	1	0	0	0	0	0.0	0.0	0/0	0	0	0
12/23	CINCINNATI	1	0	0	0	0	0.0	0.0	0/0	0	0	0
12/30	CLEVELAND	1	0	0	0	0	0.0	0.0	0/0	0	0	0
SEASON	TOTALS	16	7	22	12	34	0.0	0.0	0/0	5	1	0
STEELER	RS TOTALS	46	7	27	15	42	0.0	0.0	0/0	5	1	0
CAREER	TOTALS	130	33	176	63	239	0.0	0.0	4/26	13	1	2

Career Special Teams Tackles (87): 8 in '04, 14 in '05, 4 in '06, 15 in '07, 21 in '08, 0 in '09, 12 in '10, 9 in '11 and 4 in '12.

Career Special Teams Forced Fumbles (2): 1 in '04 and 1 in '08.

Career Special Teams Fumble Recoveries (3): 2 in '07 and 1 in '10.

#### 20 BARON BATCH

#### RB 5-10 210 2 TEXAS TECH

Placed on the Reserve/Injured List with a right arm injury on December 26, 2012...added to the active roster from the practice squad on December 11, 2012...signed to the practice squad on November 22, 2012...released on November 20, 2012...9/9 at Denver: Saw action at running back and on special teams in his first career game...9/16 vs. N.Y. Jets: Saw action at RB and on special teams...9/23 at Oakland: Recorded his first two career receptions for 20 yards...recorded a career-long 15-yard reception in the second quarter on a drive that resulted in a field goal...added his first career special teams tackle...10/7 vs. Philadelphia: Saw action on special teams...10/11 at Tennessee: Served as the special teams captain...had team highs and set career highs in carries (10) and rushing yards (22)...added a career long 10-yard run...scored his first career touchdown early in the fourth quarter on a one-yard run to give the Steelers a 20-16 lead...added one special teams stop...10/21 at Cincinnati: Saw action at RB and on special teams...11/4 at N.Y. Giants: Saw action at RB and on special teams...11/12 vs. Kansas City: Saw action on special teams, recording one tackle...11/18 vs. Baltimore: Left the game in the third quarter with a foot injury and did not return. Was on the team's practice squad for the next three games (at Cleveland, at Baltimore and vs. San Diego)...12/16 at Dallas: Saw action on special teams...12/23 vs. Cincinnati: Saw action on special teams...left the game in the second quarter with a right arm injury and did not return.

					BA'	TCH'S G	AME-BY	-GAME STA	ATISTICS				
				RI	JSHING	;				RI	ECEIVIN	G	
Date	Opponent	GP	GS	Att	Yds	Avg	Lg	TD	No	Yds	Avg	Lg	TD
9/9	at Denver	1	0	1	(-1)	(-1.0)	(-1)	0	0	0	0.0	0	0
9/16	N.Y. JETS	1	0	1	1	1.0	1	0	0	0	0.0	0	0
9/23	at Oakland	1	0	4	12	3.0	5	0	2	20	10.0	15	0
10/7	PHILADELPHIA	1	0	0	0	0.0	0	0	0	0	0.0	0	0
10/11	at Tennessee	1	0	10	22	2.2	10	1	1	3	3.0	3	0
10/21	at Cincinnati	1	0	2	4	2.0	2	0	0	0	0.0	0	0
10/28	WASHINGTON	1	0	4	1	0.3	3	0	1	8	8.0	8	0





11/4	at N.Y. Giants	1	0	2	7	3.5	4	0	0	0	0.0	0	0
11/12	KANSAS CITY	1	0	0	0	0.0	0	0	0	0	0.0	0	0
11/18	BALTIMORE	1	0	1	3	3.0	3	0	0	0	0.0	0	0
11/25	at Cleveland					PRACT	ICE SQUA	۸D					
12/2	at Baltimore					PRACT	ICE SQUA	۸D					
12/9	SAN DIEGO					PRACT	ICE SQUA	AD.					
12/16	at Dallas	1	0	0	0	0.0	0	0	0	0	0.0	0	0
12/23	CINCINNATI	1	0	0	0	0.0	0	0	0	0	0.0	0	0
12/30	CLEVELAND					RESER'	VE/INJUR	ED					
SEASON	TOTALS	12	0	25	49	2.0	10	1	4	31	7.8	15	0
CAREER	TOTALS	12	0	25	49	2.0	10	1	4	31	7.8	15	0

Career Special Teams Tackles (4): 4 in '12.

#### 16 CHARLIE BATCH

#### QB 6-2 216 15 EASTERN MICHIGAN

Inactive for the first nine contests...11/18 vs. Baltimore: Served as the backup quarterback...11/25 at Cleveland: Made his first start since leading the Steelers to a 27-0 victory on 12/24/11 vs. the St. Louis Rams...12/2 at Baltimore: Improved to 6-3 as the starting quarterback for the Steelers...started back-to-back games for only the second time since 2006 (9/19/10 at Tampa Bay and 10/3/10 vs. Baltimore)...recorded the most passing yards since 11/18/01 at Arizona when he threw for 436 yards when he started for the Detroit Lions...led the Steelers to a field goal on their opening drive by completing 3-of-3 passes for 23 yards on third-down...had a key block on RB Jonathan Dwyer's game-tying 16-yard rushing touchdown to tie the game 13-13 in the third quarter...was 5-of-5 on the final drive for 45 yards that set up K Shaun Suisham's game-winning 42-yard field goal. Served as the backup quarterback but did not see action in the final four games (vs. San Diego, at Dallas, vs. Cincinnati and vs. Cleveland).

#### **BATCH'S GAME-BY-GAME STATISTICS**

								Yds/					Yds.	
Date	Opponent	GP	GS	Att	Cmp	Pct	Yds	Att	TD	Int	Lg	Sk	Lst	Rtg
9/9	at Denver						IN.	ACTIVE			_			_
9/16	N.Y. JETS						IN.	ACTIVE						
9/23	at Oakland						IN.	ACTIVE						
10/7	PHILADELPHIA						IN.	ACTIVE						
10/11	at Tennessee						IN.	ACTIVE						
10/21	at Cincinnati						IN.	ACTIVE						
10/28	WASHINGTON						IN.	ACTIVE						
11/4	at N.Y. Giants						IN.	ACTIVE						
11/12	KANSAS CITY						IN.	ACTIVE						
11/18	BALTIMORE						DID N	IOT PLAY						
11/25	at Cleveland	1	1	34	20	58.8	199	5.9	0	3	27	1	6	38.7
12/2	at Baltimore	1	1	36	25	69.4	276	7.7	1	1	43	2	6	89.6
12/9	SAN DIEGO						DID N	OT PLAY						
12/16	at Dallas						DID N	OT PLAY						
12/23	CINCINNATI						DID N	OT PLAY						
12/30	CLEVELAND						DID N	<b>IOT PLAY</b>						
SEASON	TOTALS	2	2	70	45	64.3	475	6.8	1	4	43	3	12	64.9
STEELER	RS TOTALS	33	9	278	165	59.3	2,069	7.4	12	12	87t	14	64	79.0
CAREER	TOTALS	81	55	1,604	908	56.6	11,085	6.9	61	52	98t	161	890	77.2

#### BATCH'S CAREER RUSHING TOTALS

rear	ream	Απ	Yas	Avg	Lg	טו
2012	Pittsburgh	0	0	0.0	Ö	0
STEELE	RS TOTALS	47	77	1.6	24	1
CAREE	CAREER TOTALS		637	3.7	24	6

Career Record as a Starter 24-29 (.452): 5-7 (.417) in 1998, 6-4 (.600) in '99, 8-7(.533) in 00, 0-9 (.000) in '01, 0-0 (.000) in '02, 0-0 (.000) in '03, 0-0 (.000) in '06, 2-0 (1.000) in '05, 1-0 (1.000) in '06, 0-1 (.000) in '07, 0-0 (.000) in '08, 0-0 (.000) in '09, 1-1 (.500) in '10 and 1-0 (1.00) in '11, 0-1 (.000) in '12.

#### **68 KELVIN BEACHUM**

#### G 6-3 306 R SMU

9/9 at Denver: Inactive...9/16 vs. N.Y. Jets: Inactive...9/23 at Oakland: Saw action on special teams and on the offensive line for the first time in his career, filling in at RT for injured RT Marcus Gilbert...10/7 vs. Philadelphia: Inactive...10/11 at Tennessee: Inactive...10/21 at Cincinnati: Dressed but did not play...10/28 vs. Washington: Dressed but did not see action...11/4 at N.Y. Giants: Dressed but did not see action...11/12 vs. Kansas City: Dressed but did not play...11/18 vs. Baltimore: Dressed but did not play...11/25 at Cleveland: Saw increased action at RT filling in for injured RT Mike Adams...12/2 at Baltimore: Made his first career start at RT for the injured Adams...12/9 vs. San Diego: Started his second straight contest at RT in place of the injured Adams...12/16 at Dallas: Made his third straight start at RT in place of the injured Adams...helped block for QB Ben Roethlisberger to throw for 339 yards and two touchdowns...12/23 vs. Cincinnati: Made his fourth straight start at RT in place of the injured Adams...12/30 vs. Cleveland: Started his fifth straight game at RT...left the game in the third quarter with a concussion and did not return.





**BEACHUM'S CAREER TOTALS** 

 Year
 Team
 GP
 GS

 2012
 Pittsburgh
 7
 5

 CAREER TOTALS
 7
 5

#### **84 ANTONIO BROWN**

WR 5-10 186 3 CENTRAL MICHIGAN

9/9 at Denver: Had a team-high 74 yards receiving on four receptions...hauled in a 23-yard reception that converted a third-and-11 late in the second quarter...hauled in a 27-yard reception on that same drive, which ended in a Steelers touchdown...added a 23-yard punt return that set up a Steelers field goal in the second quarter...9/16 vs. N.Y. Jets: Finished with game highs in receptions (7) and receiving yards (79)...converted a third-andeight with an 18-yard reception with two minutes left in the first quarter...9/23 at Oakland: Finished with seven receptions for 87 yards and one touchdown...registered at least seven receptions in consecutive weeks for the second time in his career...put the Steelers up 31-21 with his receiving touchdown, a play in which he recovered his own fumble in the endzone ... 10/7 vs. Philadelphia: Finished with game highs in receptions (7) and receiving yards (86)...marked the fifth straight regular-season contest that he has recorded at least 70 yards receiving...registered at least seven receptions in three consecutive games for the first time in career...10/21 at Cincinnati: Finished second on the team with seven receptions for a game-high 96 yards...has now registered at least 70 receiving yards in six of the past seven regular-season contests...has now registered at least seven receptions in four of the last five games...11/4 at N.Y. Giants: Left the game in the second quarter with a left ankle injury and did not return...11/12 vs. Kansas City: Inactive due to an ankle injury, snapping a streak of 29 consecutive regular-season games played. Was inactive for the next two games due to an ankle injury (vs. Baltimore and at Cleveland)...12/2 at Baltimore: Returned to the starting lineup after missing the previous three games due to an ankle injury...tied for the team high with five receptions for 58 yards...12/9 vs. San Diego: Caught a one-yard touchdown with less than a minute left in the game...12/16 at Dallas: Led the team with eight receptions...registered a seven-yard touchdown reception to give the Steelers a 24-17 lead early in the fourth quarter...recorded a 29-yard punt return, the longest since he returned a punt 60 yards for a touchdown vs. Cincinnati on 12/4/11...12/23 vs. Cincinnati: Finished with team highs in receptions (5) and receiving yards (97)...registered a 60-yard touchdown reception...marked his longest reception of the season and the second-longest of his career (79-yard touchdown vs. Cleveland on 12/8/11)...marked the second-longest pass play of the season by the Steelers...recorded a receiving touchdown for the third straight contest, marking the first time he has recorded at least one touchdown reception for three consecutive games in the regular season...now has 64 receptions on the season, marking his second consecutive season with at least 60 receptions...12/30 vs. Cleveland: Recorded a nine-yard touchdown in the third quarter, giving him a career-high five on the season...recorded a receiving touchdown in four straight games for the first time in his career.

**BROWN'S GAME-BY-GAME STATISTICS** 

			REC	EIVING						RUS	SHING		
Date	Opponent	GP	GS	Rec	Yds	Avg	Lg	TD	No	Yds	Avg	Lg	TD
9/9	at Denver	1	1	4	74	18.5	27	0	1	4	4.0	4	0
9/16	N.Y. JETS	1	1	7	79	11.3	25	0	1	9	9.0	9	0
9/23	at Oakland	1	0	7	87	12.4	20	1	0	0	0.0	0	0
10/7	PHILADELPHIA	1	1	7	86	12.3	20	0	0	0	0.0	0	0
10/11	at Tennessee	1	1	4	20	5.0	7	0	0	0	0.0	0	0
10/21	at Cincinnati	1	1	7	96	13.7	23	0	2	13	6.5	13	0
10/28	WASHINGTON	1	1	4	38	9.5	14	0	0	0	0.0	0	0
11/4	at N.Y. Giants	1	0	2	19	9.5	12	0	0	0	0.0	0	0
11/12	KANSAS CITY							ACTIVE					
11/18	BALTIMORE							ACTIVE					
11/25	at Cleveland							ACTIVE					
12/2	at Baltimore	1	1	5	58	11.6	34	0	1	4	4.0	4	0
12/9	SAN DIEGO	1	1	4	35	8.8	14	1	0	0	0.0	0	0
12/16	at Dallas	1	1	8	76	9.5	18	1	0	0	0.0	0	0
12/23	CINCINNATI	1	1	5	97	19.4	60t	1	0	0	0.0	0	0
12/30	CLEVELAND	1	1	2	22	11.0	13	1	2	(-6)	(-3.0)	7	0
SEASON		13	10	66	787	11.9	60t	5	7	24	3.4	13	0
CAREER	TOTALS	38	13	151	2,062	13.7	79t	7	14	65	4.6	13	0
CAREER	TOTALS	38		151 T RETU	•	13.7	79t	7	14 KICKO			13	0
CAREER Date	TOTALS Opponent	38 No			•		79t TD	7					0 TD
			PUN <sup>-</sup>	T RETU	RNS	13.7 Lg 23		7	KICKO	FF RET	URNS	13 Lg 0	·
Date	Opponent	No	PUN'	T RETU Yds	RNS Avg	Lg	TD	7	KICKO No	FF RET Yds	URNS Avg	Lg	TD
<b>Date</b> 9/9	<b>Opponent</b> at Denver	<b>No</b> 2	PUN <sup>T</sup> FC 0	T RETU Yds 23	RNS Avg 11.5	<b>Lg</b> 23	<b>TD</b> 0	7	KICKO No 0	FF RET Yds	URNS Avg 0.0	<b>Lg</b> 0	<b>TD</b> 0
<b>Date</b> 9/9 9/16	Opponent at Denver N.Y. JETS	<b>No</b> 2 1	PUN <sup>T</sup> FC 0	T RETU Yds 23 10	RNS Avg 11.5 10.0	<b>Lg</b> 23 10	<b>TD</b> 0 0	7	KICKO No 0 0	FF RET Yds 0 0	URNS Avg 0.0 0.0	<b>Lg</b> 0 0	<b>TD</b> 0 0
<b>Date</b> 9/9 9/16 9/23	Opponent at Denver N.Y. JETS at Oakland	No 2 1 2	PUN <sup>T</sup> FC 0	T RETU Yds 23 10 22	RNS Avg 11.5 10.0 11.0	<b>Lg</b> 23 10 22	<b>TD</b> 0 0 0	7	KICKO No 0 0	FF RET Yds 0 0 0	O.0 0.0 0.0 0.0	<b>Lg</b> 0 0 0	<b>TD</b> 0 0 0
<b>Date</b> 9/9 9/16 9/23 10/7	Opponent at Denver N.Y. JETS at Oakland PHILADELPHIA	No 2 1 2 1	PUN' FC 0 0 1	T RETU Yds 23 10 22 7	RNS Avg 11.5 10.0 11.0 7.0	<b>Lg</b> 23 10 22 7	<b>TD</b> 0 0 0 0	7	KICKO No 0 0 0	FF RET Yds 0 0 0	Avg 0.0 0.0 0.0 0.0	<b>Lg</b> 0 0 0 0	<b>TD</b> 0 0 0 0
<b>Date</b> 9/9 9/16 9/23 10/7 10/11	Opponent at Denver N.Y. JETS at Oakland PHILADELPHIA at Tennessee	No 2 1 2 1 3	PUN FC 0 0 1 1 0	7 RETU Yds 23 10 22 7 10	RNS Avg 11.5 10.0 11.0 7.0 3.3	<b>Lg</b> 23 10 22 7 4	<b>TD</b> 0 0 0 0 0	7	KICKO No 0 0 0 0	FF RET Yds 0 0 0 0 0	O.0 0.0 0.0 0.0 0.0 0.0	<b>Lg</b> 0 0 0 0 0	TD 0 0 0 0 0 0 0 0
Date 9/9 9/16 9/23 10/7 10/11 10/21	Opponent at Denver N.Y. JETS at Oakland PHILADELPHIA at Tennessee at Cincinnati	No 2 1 2 1 3 3 3	PUN' FC 0 0 1 1 0 0 0	7 RETU Yds 23 10 22 7 10 10	RNS Avg 11.5 10.0 11.0 7.0 3.3 3.3	<b>Lg</b> 23 10 22 7 4	<b>TD</b> 0 0 0 0 0 0 0	7	KICKO No 0 0 0 0 0	FF RET Yds 0 0 0 0 0 0	O.0 0.0 0.0 0.0 0.0 0.0 0.0	<b>Lg</b> 0 0 0 0 0 0	TD 0 0 0 0 0 0 0 0 0 0 0
Date 9/9 9/16 9/23 10/7 10/11 10/21 10/28	Opponent at Denver N.Y. JETS at Oakland PHILADELPHIA at Tennessee at Cincinnati WASHINGTON	No 2 1 2 1 3 3 3 3	PUN' FC 0 0 1 1 0 0 0 0 0	7 RETU Yds 23 10 22 7 10 10 25	RNS Avg 11.5 10.0 11.0 7.0 3.3 3.3 8.3	<b>Lg</b> 23 10 22 7 4 9 18	TD 0 0 0 0 0 0 0 0 0 0 0 0 0 0 0 0 0 0 0	7 ACTIVE	KICKO No 0 0 0 0 0	FF RET Yds 0 0 0 0 0 0 0 0 0	Avg 0.0 0.0 0.0 0.0 0.0 0.0 0.0	<b>Lg</b> 0 0 0 0 0 0 0	TD 0 0 0 0 0 0 0 0 0 0 0 0 0 0 0 0 0 0 0
Date 9/9 9/16 9/23 10/7 10/11 10/21 10/28 11/4	Opponent at Denver N.Y. JETS at Oakland PHILADELPHIA at Tennessee at Cincinnati WASHINGTON at N.Y. Giants	No 2 1 2 1 3 3 3 3	PUN' FC 0 0 1 1 0 0 0 0 0	7 RETU Yds 23 10 22 7 10 10 25	RNS Avg 11.5 10.0 11.0 7.0 3.3 3.3 8.3	<b>Lg</b> 23 10 22 7 4 9 18	TD 0 0 0 0 0 0 0 0 0 0 0 0 0 0 0 0 0 0 0		KICKO No 0 0 0 0 0	FF RET Yds 0 0 0 0 0 0 0 0 0	Avg 0.0 0.0 0.0 0.0 0.0 0.0 0.0	<b>Lg</b> 0 0 0 0 0 0 0	TD 0 0 0 0 0 0 0 0 0 0 0 0 0 0 0 0 0 0 0
Date 9/9 9/16 9/23 10/7 10/11 10/21 10/28 11/4 11/12	Opponent at Denver N.Y. JETS at Oakland PHILADELPHIA at Tennessee at Cincinnati WASHINGTON at N.Y. Giants KANSAS CITY	No 2 1 2 1 3 3 3 3	PUN' FC 0 0 1 1 0 0 0 0 0	7 RETU Yds 23 10 22 7 10 10 25	RNS Avg 11.5 10.0 11.0 7.0 3.3 3.3 8.3	<b>Lg</b> 23 10 22 7 4 9 18	TD 0 0 0 0 0 0 0 0 0 0 0 0 0 0 0 0 0 0 0	ACTIVE	KICKO No 0 0 0 0 0	FF RET Yds 0 0 0 0 0 0 0 0 0	Avg 0.0 0.0 0.0 0.0 0.0 0.0 0.0	<b>Lg</b> 0 0 0 0 0 0 0	TD 0 0 0 0 0 0 0 0 0 0 0 0 0 0 0 0 0 0 0
Date 9/9 9/16 9/23 10/7 10/11 10/21 10/28 11/4 11/12 11/18 11/25 12/2	Opponent at Denver N.Y. JETS at Oakland PHILADELPHIA at Tennessee at Cincinnati WASHINGTON at N.Y. Giants KANSAS CITY BALTIMORE	No 2 1 2 1 3 3 3 3	PUN' FC 0 0 1 1 1 0 0 0 0 0 0 0	7 RETU Yds 23 10 22 7 10 10 25	RNS Avg 11.5 10.0 11.0 7.0 3.3 3.3 8.3 0.0	<b>Lg</b> 23 10 22 7 4 9 18	TD 0 0 0 0 0 0 0 0 0 0 0 0 0 0 0 0 0 0 0	ACTIVE ACTIVE	KICKO No 0 0 0 0 0	FF RET Yds 0 0 0 0 0 0 0 0 0	Avg 0.0 0.0 0.0 0.0 0.0 0.0 0.0	<b>Lg</b> 0 0 0 0 0 0 0	TD 0 0 0 0 0 0 0 0 0 0 0 0 0 0 0 0 0 0 0
Date 9/9 9/16 9/23 10/7 10/11 10/21 10/28 11/4 11/12 11/18 11/25 12/2 12/9	Opponent at Denver N.Y. JETS at Oakland PHILADELPHIA at Tennessee at Cincinnati WASHINGTON at N.Y. Giants KANSAS CITY BALTIMORE at Cleveland	No 2 1 2 1 3 3 3 0 0	PUN' FC 0 0 1 1 0 0 0 0 0 0	T RETU Yds 23 10 22 7 10 10 25 0	RNS Avg 11.5 10.0 11.0 7.0 3.3 3.3 8.3 0.0	<b>Lg</b> 23 10 22 7 4 9 18	TD 0 0 0 0 0 0 0 0 0 0 0 0 0 0 0 0 0 0 0	ACTIVE ACTIVE	KICKO No 0 0 0 0 0 0 0 0 0 0	FF RET Yds 0 0 0 0 0 0 0 0 0 0 0 0 0 0 0 0 0 0 0	Avg 0.0 0.0 0.0 0.0 0.0 0.0 0.0 0.0 0.0 0.	<b>Lg</b> 0 0 0 0 0 0 0 0	TD 0 0 0 0 0 0 0 0 0 0 0 0 0 0
Date 9/9 9/16 9/23 10/7 10/11 10/21 10/28 11/4 11/12 11/18 11/25 12/2	Opponent at Denver N.Y. JETS at Oakland PHILADELPHIA at Tennessee at Cincinnati WASHINGTON at N.Y. Giants KANSAS CITY BALTIMORE at Cleveland at Baltimore	No 2 1 2 1 3 3 3 0 0	PUN' FC 0 0 1 1 1 0 0 0 0 0 0 0	T RETU Yds 23 10 22 7 10 10 25 0	RNS Avg 11.5 10.0 11.0 7.0 3.3 3.3 8.3 0.0	<b>Lg</b> 23 10 22 7 4 9 18 0	TD 0 0 0 0 0 0 0 0 0 0 0 0 0 0 0 0 0 0 0	ACTIVE ACTIVE	KICKO No 0 0 0 0 0 0 0 0 0 0 0 0 0 0	FF RET Yds 0 0 0 0 0 0 0 0 0 0 0 0 0 0 0 0 0 0 0	Avg 0.0 0.0 0.0 0.0 0.0 0.0 0.0 0.0 0.0 0.	<b>Lg</b> 0 0 0 0 0 0 0 0	TD 0 0 0 0 0 0 0 0 0 0 0 0 0 0 0 0 0 0 0





12/30	CLEVELAND	1	1	10	10.0	10	0	0	0	0.0	0	0
SEASON	TOTALS	27	8	183	6.8	29	0	0	0	0.0	0	0
CAREER	TOTALS	76	35	618	8.1	60t	1	44	1.134	25.8	89t	1

Career Special Teams Tackles (2): 2 in '10.

Additional Statistics: Attempted his first career pass, an incompletion, at Cincinnati on 10/21/12...attempted a pass at Baltimore on 12/2/12 that was intercepted.

#### 31 CURTIS BROWN

CB 6-0 185 2 TEXAS

Placed on the Reserve/Injured List on December 29, 2012 due to an ankle injury...saw action on special teams for the first 15 contests...9/9 at Denver: Tallied one special teams tackle...9/23 at Oakland: Had one special teams tackle...10/7 vs. Philadelphia: Had a team-high two special teams tackles...10/11 at Tennessee: Had one special teams tackle...10/21 at Cincinnati: Saw action in the secondary and on special teams...recorded his first two career tackles...added two special teams tackles...10/28 vs. Washington: Saw action in the secondary and on special teams...added two special teams stops...downed a Drew Butler punt at the Redskins' one-yard line late in the second quarter...11/4 at N.Y. Giants: Named a special teams captain for the game...added a special teams stop...also saw action in the secondary...11/12 vs. Kansas City: Tallied one special teams tackle...11/18 vs. Baltimore: Tallied a career-high three special teams tackles...11/25 at Cleveland: Had one special teams tackle...also saw action in the secondary...12/2 at Baltimore: Saw increased action in the secondary due to an injury to CB lke Taylor...added one special teams tackle...12/9 vs. San Diego: Saw increased action in the secondary due to the injured Taylor...added one special teams tackle...12/16 at Dallas: Saw action in the secondary recording one tackle...12/23 vs. Cincinnati: Saw action in the secondary, recording his first career pass breakup...added one special teams tackle...

					BRO	WN'S	GAME-B	Y-GAME	STATIST	ICS		
Date	Opponent	GP	GS	T	ΑT	TOT	Sacks	Yds	Int/Yds	PD	FF	FR
9/9	at Denver	1	0	0	0	0	0.0	0.0	0/0	0	0	0
9/16	N.Y. JETS	1	0	0	0	0	0.0	0.0	0/0	0	0	0
9/23	at Oakland	1	0	0	0	0	0.0	0.0	0/0	0	0	0
10/7	PHILADELPHIA	1	0	0	0	0	0.0	0.0	0/0	0	0	0
10/11	at Tennessee	1	0	0	0	0	0.0	0.0	0/0	0	0	0
10/21	at Cincinnati	1	0	2	0	2	0.0	0.0	0/0	0	0	0
10/28	WASHINGTON	1	0	0	1	1	0.0	0.0	0/0	0	0	0
11/4	at N.Y. Giants	1	0	0	0	0	0.0	0.0	0/0	0	0	0
11/12	KANSAS CITY	1	0	0	0	0	0.0	0.0	0/0	0	0	0
11/18	BALTIMORE	1	0	0	0	0	0.0	0.0	0/0	0	0	0
11/25	at Cleveland	1	0	0	0	0	0.0	0.0	0/0	0	0	0
12/2	at Baltimore	1	0	1	0	1	0.0	0.0	0/0	0	0	0
12/9	SAN DIEGO	1	0	2	0	2	0.0	0.0	0/0	0	0	0
12/16	at Dallas	1	0	1	0	1	0.0	0.0	0/0	0	0	0
12/23	CINCINNATI	1	0	1	0	1	0.0	0.0	0/0	1	0	0
12/30	CLEVELAND					F	RESERVE/	NJURED				
SEASON	TOTALS	15	0	7	1	8	0.0	0.0	0/0	1	0	0
CAREER	TOTALS	23	0	7	1	8	0.0	0.0	0/0	1	0	0

Career Special Teams Tackles (32): 15 in '11 and 17 in '12.

Additional Statistics: Forced his first career fumble on special teams at Houston on 10/2/11.

#### **80 PLAXICO BURRESS**

WR 6-5 232 11 MICHIGAN STATE

Signed with the Steelers on November 20, 2012...11/25 at Cleveland: Made his first start for the Steelers since 12/24/04 vs. Baltimore...drew a 25-yard pass interference penalty to the Cleveland one-yard line with seven seconds left in the first half...on the next play, RB Chris Rainey scored to give the Steelers a 14-13 lead...12/2 at Baltimore: Saw action at WR...12/9 vs. San Diego: Started at WR...converted a third-and-11 with an 18-yard reception in the first quarter. Inactive for the next two games (at Dallas and vs. Cincinnati)...12/30 vs. Cleveland: Recorded a 12-yard touchdown reception to give the Steelers a 24-10 lead late in the fourth quarter...marked his first touchdown since 12/18/11 (at Philadelphia), when he played for the N.Y. Jets.

#### **BURRESS' GAME-BY-GAME STATISTICS**

				R	ECEIVIN	IG	Lg 0 0 18	
Date	Opponent	GP	GS	Rec	Yds	Avg	Lg	TD
11/25	at Cleveland	1	1	0	0	0.0	Ö	0
12/2	at Baltimore	1	0	0	0	0.0	0	0
12/9	SAN DIEGO	1	1	1	18	18.0	18	0
12/16	at Dallas			IN	VACTIVE			
12/23	CINCINNATI			IN	VACTIVE			
12/30	CLEVELAND	1	1	2	24	12.0	12t	1
SEASO	N TOTALS	4	3	3	42	14.0	18	1
STEELE	RS TOTALS	75	70	265	4,206	15.9	62t	23
CAREE	RTOTALS	148	138	553	8.499	15.4	78t	64





#### 9 DREW BUTLER

#### P 6-1 204 R GEORGIA

9/9 at Denver: Punted in his first career game...first career punt traveled 52 yards and second punt was downed at the Broncos' one-yard line...9/16 vs. N.Y. Jets: Landed three-of-five punts inside the Jets' 20-yard line...9/23 at Oakland: Had a long punt of 44 yards and had one punt downed inside the Raiders' 20-yard line...10/7 vs. Philadelphia: Recorded a long punt of 57 yards in the third quarter...10/11 at Tennessee: Landed two punts inside the Titans' 20-yard line...10/21 at Cincinnati: Both punts came in the second half...final punt was downed at the Bengals' 14-yard line midway through the fourth quarter...10/28 vs. Washington: Had a season-high 50.7 punting average...hung a punt that was downed by CB Curtis Brown at the Redskins' one-yard line late in the second quarter...11/4 at N.Y. Giants: Landed two punts inside the Giants' 20-yard line, including one that was downed at the seven-yard line...11/12 vs. Kansas City: Had a 58-yard punt on his final one of the contest...11/18 vs. Baltimore: Set career highs in punts (8), punting yards (357) and number of punts downed inside the opponent's 20-yard line (4)...11/25 at Cleveland: Registered a long punt of 55 yards...12/2 at Baltimore: Landed a punt at the Ravens' 19-yard line...12/9 vs. San Diego: Registered a 79-yard punt to the San Diego one-yard line...it was a career long and the second-longest punt in team history (82 yards, Joe Geri, 11/20/49 at Green Bay)...landed two punts inside the Chargers' 20-yard line...12/16 at Dallas: Had a long punt of 54 yards...12/23 vs. Cincinnati: Recorded a 58-yard punt...12/30 vs. Cleveland: Recorded a 60-yard punt that was downed at the Cleveland six-yard line in the first quarter...recorded a punt of at least 50 yards in 12 games this season.

#### **BUTLER'S GAME-BY-GAME STATISTICS**

						Opp						
Date	Opponent	GP	No	Yds	Avg	Ret	Yds	Net	TB	In 20	Lg	Blk
9/9	at Denver	1	3	142	47.2	2	22	40.0	0	1	52	0
9/16	N.Y. JETS	1	5	205	41.0	3	6	39.8	0	3	49	0
9/23	at Oakland	1	3	108	36.0	1	5	34.3	0	1	44	0
10/7	PHILADELPHIA	1	4	185	46.3	1	13	43.0	0	1	57	0
10/11	at Tennessee	1	3	123	41.0	1	9	28.5	0	2	46	1
10/21	at Cincinnati	1	2	94	47.0	1	5	44.5	0	1	55	0
10/28	WASHINGTON	1	3	152	50.7	2	34	39.3	0	2	58	0
11/4	at N.Y. Giants	1	4	165	41.3	0	0	36.3	1	2	53	0
11/12	KANSAS CITY	1	6	256	42.7	3	17	36.5	1	0	58	0
11/18	BALTIMORE	1	8	357	44.6	3	74	35.4	0	4	51	0
11/25	at Cleveland	1	6	275	45.8	4	43	38.7	0	1	55	0
12/2	at Baltimore	1	4	154	38.5	0	0	38.5	0	1	46	0
12/9	SAN DIEGO	1	7	332	47.4	3	35	42.4	0	2	79	0
12/16	at Dallas	1	6	258	43.0	2	38	30.0	2	2	54	0
12/23	CINCINNATI	1	7	317	45.3	3	(-2)	(-0.7)	2	2	58	0
12/30	CLEVELAND	1	6	251	41.8	1	7	40.7	0	1	60	0
SEASON	TOTALS	16	77	3,374	43.8	30	306	37.8	6	26	79	1

#### **54 CHRIS CARTER**

#### LB 6-1 248 2 FRESNO STATE

Placed on the Reserve/Injured List with an abdominal injury on November 15, 2012...started at ROLB in place of injured LB James Harrison and saw action on special teams for the first three games...9/16 vs. N.Y. Jets: Tallied one special teams stop...9/23 at Oakland: Recorded a career-high four tackles...10/7 vs. Philadelphia: Saw increased action at LB in place of injured LB LaMarr Woodley...10/11 at Tennessee: Had one special teams stop...left the game in the second quarter with a left hamstring injury and did not return...10/21 at Cincinnati: Inactive due to a hamstring injury...10/28 vs. Washington: Saw action at linebacker and on special teams after missing the previous contest due to a hamstring injury...11/4 at N.Y. Giants: Saw action on special teams...11/12 vs. Kansas City: Tallied one special teams tackle.

					CAR	TER'S	GAME-B'	Y-GAME	STATIST	TICS		
Date	Opponent	GP	GS	T	ΑT	TOT	Sacks	Yds	Int/Yds	PD	FF	FR
9/9	at Denver	1	1	1	0	1	0.0	0.0	0/0	0	0	0
9/16	N.Y. JETS	1	1	0	1	1	0.0	0.0	0/0	0	0	0
9/23	at Oakland	1	1	1	3	4	0.0	0.0	0/0	0	0	0
10/7	PHILADELPHIA	1	0	0	0	0	0.0	0.0	0/0	0	0	0
10/11	at Tennessee	1	0	0	0	0	0.0	0.0	0/0	0	0	0
10/21	at Cincinnati					ll ll	NACTIVE					
10/28	WASHINGTON	1	0	0	0	0	0.0	0.0	0/0	0	0	0
11/4	at N.Y. Giants	1	0	0	0	0	0.0	0.0	0/0	0	0	0
11/12	KANSAS CITY	1	0	0	0	0	0.0	0.0	0/0	0	0	0
11/18	BALTIMORE					RESER	RVE/INJUR	ED LIST				
11/25	at Cleveland					RESER	RVE/INJUR	ED LIST				
12/2	at Baltimore					RESER	RVE/INJUR	ED LIST				
12/9	SAN DIEGO					RESER	RVE/INJUR	ED LIST				
12/16	at Dallas					RESER	RVE/INJUR	ED LIST				
12/23	CINCINNATI					RESER	RVE/INJUR	ED LIST				
12/30	CLEVELAND					RESER	RVE/INJUR	ED LIST				
SEASON	TOTALS	8	3	2	4	6	0.0	0.0	0/0	0	0	0
CAREER	TOTALS	16	3	3	4	7	0.0	0.0	0/0	0	0	0

Career Special Teams Tackles (4): 1 in '11 and 3 in '12.





#### 25 RYAN CLARK

S 5-11 205 11 LSU

9/9 at Denver: Inactive...9/16 vs. N.Y. Jets: Started at free safety for the sixth-consecutive home opener...tied for the team lead with eight tackles...was part of a secondary that held QB Mark Sanchez to 138 passing yards...9/23 at Oakland: Started at free safety...picked off QB Carson Palmer on the Raiders' first offensive play and returned it a career-long 26 yards to the Oakland 36-yard line...marked Clark's ninth interception as a Steeler and 12th in his career...the Steelers scored a touchdown on their ensuing drive...10/7 vs. Philadelphia: Forced a fumble on QB Michael Vick on the Steelers' one-yard line that was recovered in the endzone by LB Larry Foote for a touchback...10/11 at Tennessee: Led the team with nine tackles...10/21 at Cincinnati: Tied S Will Allen (5) for the most tackles in the secondary...10/28 vs. Washington: Led the team with six tackles...left the game in the second guarter with a concussion and did not return...11/4 at N.Y. Giants: Led the defensive backs with seven tackles...was part of a secondary that held QB Eli Manning to 125 passing yards...11/12 vs. Kansas City: Led the team with 10 tackles...left the game late in the fourth quarter with a possible concussion and did not return...11/18 vs. Baltimore: Registered his second forced fumble of the season to tie his single-season career high set in 13 games in 2005 when he played for the Washington Redskins...was part of a secondary that held the Ravens to 153 net passing yards...11/25 at Cleveland: Had a season-high 13 tackles...was part of a secondary that held QB Brandon Weeden to 158 passing yards...12/2 at Baltimore: Intercepted QB Joe Flacco at the Pittsburgh 49-yard line with 6:03 left in the second quarter...marked his second interception of the season, the 13th of his career and 10th as a Steeler...was part of a secondary that held the Ravens to 177 net passing yards...12/9 vs. San Diego: Tied for the high in tackles (7) for defensive backs...12/16 at Dallas: Had a team-high 11 tackles...12/23 vs. Cincinnati: Recovered an A.J. Green fumble that was forced by CB Cortez Allen...marked his first fumble recovery since 9/26/10 at Tampa Bay...12/30 vs. Cleveland: Tied for third on the team with eight tackles...surpassed 100 tackles (106) for the fifth consecutive season.

		CLARK'S GAME-BY-GAME STATISTICS										
Date	Opponent	GP	GS	T	ΑT	TOT	Sacks	Yds	Int/Yds	PD	FF	FR
9/9	at Denver					IN	IACTIVE					
9/16	N.Y. JETS	1	1	7	1	8	0.0	0.0	0/0	1	0	0
9/23	at Oakland	1	1	6	1	7	0.0	0.0	1/26	0	0	0
10/7	PHILADELPHIA	1	1	4	0	4	0.0	0.0	0/0	0	1	0
10/11	at Tennessee	1	1	8	1	9	0.0	0.0	0/0	1	0	0
10/21	at Cincinnati	1	1	5	0	5	0.0	0.0	0/0	1	0	0
10/28	WASHINGTON	1	1	5	1	6	0.0	0.0	0/0	0	0	0
11/4	at N.Y. Giants	1	1	4	3	7	0.0	0.0	0/0	0	0	0
11/12	KANSAS CITY	1	1	8	2	10	0.0	0.0	0/0	2	0	0
11/18	BALTIMORE	1	1	3	2	5	0.0	0.0	0/0	0	1	0
11/25	at Cleveland	1	1	10	3	13	0.0	0.0	0/0	0	0	0
12/2	at Baltimore	1	1	3	1	4	0.0	0.0	1/0	0	0	0
12/9	SAN DIEGO	1	1	4	3	7	0.0	0.0	0/0	0	0	0
12/16	at Dallas	1	1	9	2	11	0.0	0.0	0/0	0	0	0
12/23	CINCINNATI	1	1	1	1	2	0.0	0.0	0/0	0	0	1
12/30	CLEVELAND	1	1	6	2	8	0.0	0.0	0/0	0	0	0
SEASON		15	15	83	23	106	0.0	0.0	2/26	5	2	1
	S TOTALS	95 145	94	468	180	648	2.0	19.0	10/69	34	3	5
CAREER	CAREER TOTALS		121	598	239	837	3.5	30.5	13/79	44	5	5

Career Special Teams Tackles (33): 5 in '03, 10 in '04, 7 in '05, 4 in '06, 2 in '07 and 5 in '08.

#### **74 WILLIE COLON**

G 6-3 315 7 HOFSTRA

Placed on the Reserve/Injured List with a left knee injury on December 18, 2012...9/9 at Denver: Made first career start at LG...9/16 vs. N.Y. Jets: Started at LG...helped block for QB Ben Roethlisberger to throw for 275 yards and two touchdowns...9/23 at Oakland: Started at LG...helped block for a Steelers offense that scored two touchdown drives of 80+ yards (81 and 85)...10/7 vs. Philadelphia: Started at LG...was part of an offensive line that did not allow a sack...10/11 at Tennessee: Started at LG...helped block for a Steelers' offense that gained 412 total net yards...10/21 at Cincinnati: Started at LG...helped block for Steelers' rushers to gain a season-high 167 yards on the ground...10/28 vs. Washington: Started at LG...helped block for a Steelers offense that gained 330 total net yards for the sixth straight contest...11/4 at N.Y. Giants: Started at LG...was part of an offensive line that helped control the football for 35:15...helped block for the Steelers' rushing attack to gain 158 yards on the ground...11/12 vs. Kansas City: Made his 60<sup>th</sup> career NFL start and ninth start of the season at LG...11/18 vs. Baltimore: Started his 10<sup>th</sup> straight contest at LG...helped block for a Steelers rushing attack that has gained 130+ yards in four of the last five games...11/25 at Cleveland: Dressed but did not play, snapping a streak of 10 consecutive starts at LG...was hampered by a knee injury late in the week in practice...12/2 at Baltimore: Dressed but did not play...12/9 vs. San Diego: Returned to the starting lineup after missing two games with a knee injury...left the game in the second quarter with a left knee injury and did not return...12/16 at Dallas: Inactive due to a left knee injury.

#### **COLON'S CAREER TOTALS**

Year	Team	GP	GS
2012	Pittsburgh	11	11
CARFFI	R TOTALS	62	62





#### 89 JERRICHO COTCHERY

WR 6-1 200 9 NORTH CAROLINA STATE

9/9 at Denver: Saw action at WR...9/16 vs. N.Y. Jets: In his first game against his former team, converted a third-and three to the Jets' one-yard line...the Steelers would score on the drive to take a 13-10 lead into halftime...9/23 at Oakland: Hauled in a nine-yard reception on the Steelers first drive of the game, which resulted in a Steelers touchdown...10/7 vs. Philadelphia: Tallied one reception for seven yards to the Eagles' two-yard line on a drive that resulted in a Steelers' field goal prior to halftime...10/11 at Tennessee: Saw action at WR...10/21 at Cincinnati: Converted a third-and-three with a 20-yard reception in the first quarter...10/28 vs. Washington: Dressed but did not play...11/4 at N.Y. Giants: Saw increased action at WR in place of injured WR Antonio Brown...hauled in a season-high four receptions for a season-high 50 yards...converted a third-and-six with an eight-yard reception on the Steelers first touchdown drive of the game...11/12 vs. Kansas City: Converted a third-and-seven with a 22-yard reception on the Steelers final drive of regulation...11/18 vs. Baltimore: Hauled in two receptions for 22 yards. Inactive due to a rib injury for the next two games (at Cleveland and at Baltimore)...12/9 vs. San Diego: Saw action at WR after missing the previous two games with a rib injury...12/16 at Dallas: Converted a third-and-six with a seven-yard reception on a drive that resulted in a Shaun Suisham field goal in the second quarter...recorded a 21-yard reception in the fourth quarter on a drive that resulted in a Steelers' touchdown...12/23 vs. Cincinnati: Made his first career start at WR as a Steeler...hauled in two receptions for 20 yards...12/30 vs. Cleveland: Played in his 130th career game.

					COTC	HERY'S	GAME-I	BY-GAME	STATISTICS				
		I	RECEIVI	NG						F	RUSHING	3	
Date	Opponent	GP	GS	Rec	Yds	Avg	Lg	TD	No	Yds	Avg	Lg	TD
9/9	at Denver	1	0	0	0	0.0	Ō	0	0	0	0.0	Ō	0
9/16	N.Y. JETS	1	0	1	6	6.0	6	0	0	0	0.0	0	0
9/23	at Oakland	1	0	1	9	9.0	9	0	0	0	0.0	0	0
10/7	PHILADELPHIA	1	0	1	7	7.0	7	0	0	0	0.0	0	0
10/11	at Tennessee	1	0	0	0	0.0	0	0	0	0	0.0	0	0
10/21	at Cincinnati	1	0	1	20	20.0	20	0	0	0	0.0	0	0
10/28	WASHINGTON	1	0	0	0	0.0	0	0	0	0	0.0	0	0
11/4	at N.Y. Giants	1	0	4	50	12.5	24	0	0	0	0.0	0	0
11/12	KANSAS CITY	1	0	1	22	22.0	22	0	0	0	0.0	0	0
11/18	BALTIMORE	1	0	2	22	11.0	11	0	0	0	0.0	0	0
11/25	at Cleveland						INA	ACTIVE					
12/2	at Baltimore						INA	ACTIVE					
12/9	SAN DIEGO	1	0	0	0	0.0	0	0	0	0	0.0	0	0
12/16	at Dallas	1	0	2	28	14.0	21	0	0	0	0.0	0	0
12/23	CINCINNATI	1	1	2	20	10.0	14	0	0	0	0.0	0	0
12/30	CLEVELAND	1	1	2	21	10.5	13	0	0	0	0.0	0	0
SEASON	TOTALS	14	2	17	205	12.1	24	0	0	0	0.0	0	0
	S TOTALS	27	2	33	442	13.4	36	2	1	3	3.0	3	0
CAREER	TOTALS	130	67	391	4,956	12.7	71t	20	20	82	4.1	16	1

#### **42 DAMON CROMARTIE-SMITH**

S 6-2 203 1 UTEP

Signed to the active roster on December 26, 2012...signed to the practice squad on November 2, 2012...released on October 31, 2012...added to the active roster from the practice squad on October 27, 2012...signed to the practice squad on September 1, 2012...released on August 31, 2012...10/28 vs. Washington: Saw action on special teams...12/30 vs. Cleveland: Saw action on special teams.

				CR	OMARTI	E-SMIT	H'S GAI	ME-BY-	GAME ST	ATISTI	ICS	
Date	Opponent	GP	GS	T	ΑT	TOT	Sacks	Yds	Int/Yds	PD	FF	FR
9/9	at Denver				PR/	ACTICE	SQUAD					
9/16	N.Y. JETS				PR/	ACTICE	SQUAD					
9/23	at Oakland				PR/	ACTICE	SQUAD					
10/7	PHILADELPHIA				PR/	ACTICE	SQUAD					
10/11	at Tennessee				PR/	ACTICE	SQUAD					
10/21	at Cincinnati				PR/	ACTICE	SQUAD					
10/28	WASHINGTON	1	0	0	0	0	0.0	0.0	0/0	0	0	0
11/4	at N.Y. Giants				PR/	ACTICE	SQUAD					
11/12	KANSAS CITY				PR/	ACTICE	SQUAD					
11/18	BALTIMORE				PR/	ACTICE	SQUAD					
11/25	at Cleveland				PR/	ACTICE	SQUAD					
12/2	at Baltimore				PR/	ACTICE	SQUAD					
12/9	SAN DIEGO				PR/	ACTICE	SQUAD					
12/16	at Dallas				PR/	ACTICE	SQUAD					
12/23	CINCINNATI				PR/	ACTICE	SQUAD					
12/30	CLEVELAND	1	0	0	0	0	0.0	0.0	0/0	0	0	0
SEASON	TOTALS	2	0	0	0	0	0.0	0.0	0/0	0	0	0
CAREER	TOTALS	6	0	0	0	0	0.0	0.0	0/0	0	0	0

Career Special Teams Tackles (3): 3 in '11.





#### **66 DAVID DECASTRO**

G 6-5 316 R STANFORD

Activated from the Reserve/Injured; Designated for Return List on November 26, 2012...placed on the Reserve/Injured; Designated for Return List on September 7, 2012 due to a knee injury...12/2 at Baltimore: Dressed but did not play...12/9 vs. San Diego: Saw action on special teams in his first career game...12/16 at Dallas: Started at RG for the first time in his career...helped block for a Steelers' offense to gain 388 net yards...12/23 vs. Cincinnati: Started at RG for the second consecutive contest...12/30 vs. Cleveland: Made his third straight start at RG but left the game in the second quarter with a stinger and did not return.

#### **DECASTRO'S CAREER TOTALS**

Year	Team	GP	GS
2012	Pittsburgh	4	3
CAREE	R TOTALS	4	3

#### **27 JONATHAN DWYER**

#### RB 5-11 229 3 GEORGIA TECH

9/9 at Denver: Led the team with 43 yards rushing on nine carries...added a team-long 11-yard rush...9/16 vs. N.Y. Jets: Led the team in rushing for the second consecutive week...added a 12-yard reception...9/23 at Oakland: Saw action at RB and on special teams. Inactive for the next two games (vs. Philadelphia and at Tennessee)...10/21 at Cincinnati: Made his first career start at RB...recorded a career-high 122 rushing yards on 17 carries (7.2 avg.)...marked his second 100-yard rushing performance of his career (11 carries, 107 yards vs. Tennessee, 10/9/11)...10/28 vs. Washington: Finished with a game-high 107 yards rushing on 16 carries...marked his third career 100-yard rushing game...registered back-to-back 100-yard rushing games, becoming the first Steelers' running back to do so since Willie Parker in 2008 (Weeks 1-2)...11/4 at N.Y. Giants: Inactive due to a quad injury...11/12 vs. Kansas City: Led the team in carries (19) and yards (56)...11/18 vs. Baltimore: Finished with a game-high 55 rushing yards on 12 carries, and tied for second on the team with three receptions...11/25 at Cleveland: Finished with a team-high 19 rushing yards...12/2 at Baltimore: Recorded his first career rushing touchdown, a 16-yarder to tie the game 13-13 early in the third quarter...12/9 vs. San Diego: Had a team-high 32 yards rushing...12/16 at Dallas: Scored on a one-yard run in the third quarter to tie the game 17-17...marked his second rushing touchdown in the last three weeks...12/30 vs. Cleveland: Led the team in carries (11) and rushing yards (52).

#### DWYER'S GAME-BY-GAME STATISTICS

				RI	JSHING	}		RECEIVING						
Date	Opponent	GP	GS	Att	Yds	Avg	Lg	TD	No	Yds	Avg	Lg	TD	
9/9	at Denver	1	0	9	43	4.8	11	0	2	11	5.5	11	0	
9/16	N.Y. JETS	1	0	12	28	2.3	7	0	1	12	12.0	12	0	
9/23	at Oakland	1	0	3	(-1)	(-0.3)	3	0	1	1	1.0	1	0	
10/7	PHILADELPHIA					Ì ÍN	ACTIVE							
10/11	at Tennessee					INA	ACTIVE							
10/21	at Cincinnati	1	1	17	122	7.2	32	0	0	0	0.0	0	0	
10/28	WASHINGTON	1	1	17	107	6.3	34	0	1	8	8.0	8	0	
11/4	at N.Y. Giants					INA	ACTIVE							
11/12	KANSAS CITY	1	0	19	56	2.9	17	0	1	4	4.0	4	0	
11/18	BALTIMORE	1	0	12	55	4.6	11	0	3	26	8.7	15	0	
11/25	at Cleveland	1	0	9	19	2.1	8	0	2	9	4.5	7	0	
12/2	at Baltimore	1	1	16	49	3.1	16t	1	3	8	2.7	10	0	
12/9	SAN DIEGO	1	0	8	32	4.0	14	0	3	18	6.0	9	0	
12/16	at Dallas	1	1	9	22	2.4	6	1	0	0	0.0	0	0	
12/23	CINCINNATI	1	1	14	39	2.8	13	0	0	0	0.0	0	0	
12/30	CLEVELAND	1	1	11	52	4.7	12	0	1	9	9.0	9	0	
SEASON	TOTALS	13	6	156	623	4.0	34	2	18	106	5.9	15	0	
CAREER	TOTALS	21	6	181	774	4.3	76	2	19	112	5.9	15	0	

Career Special Teams Tackles (2): 2 in '11.

#### **69 HEBRON FANGUPO**

#### DT 6-0 324 R BRIGHAM YOUNG

Signed to the Steelers' active roster on December 29, 2012...released by the Seattle Seahawks on December 28, 2012...added to the Seahawks' active roster on December 20, 2012...added to the Seahawks' practice squad on September 11, 2012...released by the Houston Texans on August 31, 2012...originally signed with the Texans as an undrafted rookie free agent on May 14, 2012...12/30 vs. Cleveland: Inactive.

#### FANGUPO'S 2012 GAME-BY-GAME STATISTICS (With Seattle from 9/9-12/23 and with Pittsburgh 12/30)

Date	Opponent	GP	GS	T	ΑT	TOT	Sacks	Yds	Int/Yds	PD	FF	- 1
9/9	at Arizona				PI	RACTICE	SQUAD					
9/16	DALLAS				PI	RACTICE	SQUAD					
9/24	GREEN BAY				PI	RACTICE	SQUAD					
9/30	at St. Louis				PI	RACTICE	SQUAD					
10/7	at Carolina				PI	RACTICE	SQUAD					
10/14	<b>NEW ENGLAND</b>				PI	RACTICE	SQUAD					
10/18	at San Francisco				PI	RACTICE	SQUAD					





SEASON	SON TOTALS 1 0 0 0 0 0.0 0.0 0/0 0 0										0	0	
12/30	CLEVELAND	INACTIVE											
12/23	SAN FRANCISCO	1	0	0	0	0	0.0	0.0	0/0	0	0	0	
12/16	at Buffalo				PR	ACTICE	SQUAD						
12/9	ARIZONA				PR	ACTICE	SQUAD						
12/2	at Chicago				PR	ACTICE	SQUAD						
11/25	at Miami				PR	ACTICE	SQUAD						
11/11	N.Y. JETS				PR	ACTICE	SQUAD						
11/4	MINNESOTA				PR	ACTICE	SQUAD						
10/28	at Detroit				PR	ACTICE	SQUAD						

#### **50 LARRY FOOTE**

LB 6-1 239 11 MICHIGAN

9/9 at Denver: Registered his 20th career sack, taking down QB Peyton Manning for a loss of five yards on a third-and-10 play...9/16 vs. N.Y. Jets: Started at ILB for the sixth home opener in his Steelers' career...tied for the team lead with eight tackles...9/23 at Oakland: Finished second on the team with eight tackles...10/7 vs. Philadelphia: Recovered a career-best two fumbles in the first quarter, giving him five career fumble recoveries...first fumble recovery came in the Steelers' endzone after S Ryan Clark forced QB Michael Vick to fumble...the second came at the Eagles' 34-yard line after LB Lawrence Timmons forced Vick to fumble...10/11 at Tennessee: Registered an 11-yard sack on QB Matt Hasselbeck...marked his second sack of the season and 21st of his career...10/21 at Cincinnati: Was part of a defense that held the Bengals to 185 total net yards...10/28 vs. Washington: Led the linebackers with five tackles...on the Pittsburgh 19-yard line, sacked QB Robert Griffin III on third down for an eight-yard loss, forcing the Redskins to kick a field goal...11/4 at N.Y. Giants: Tied LB Lawrence Timmons for the most tackles at linebacker (7)...was part of a defense that held the Giants to 68 rushing yards...11/12 vs. Kansas City: Was part of a defense that held the Chiefs to 2-of-13 (15%) on third downs...11/18 vs. Baltimore: Finished second on the team with eight tackles...was part of a defense that held the Ravens to 47 rushing yards...11/25 at Cleveland: For the fourth straight game, registered at least seven tackles...marked the first time he recorded seven or more tackles in four straight games since the 2007 season (Weeks 10-13)...12/2 at Baltimore: Recorded his fourth sack of the season, taking down QB Joe Flacco for a five-yard loss...the four sacks ties a career high he set in 2006...12/9 vs. San Diego: Finished second in the linebacking core with nine tackles...added two QB pressures...12/16 at Dallas: Had two QB pressures...12/23 vs. Cincinnati: Totaled seven tackles, including one for a loss...was part of a defense that held the Bengals to 14 rushing yards...12/30 vs. Cleveland: Finished second on the team with 10 tackles...marked the first time since the 2009 season that he recorded 10 or more tackles in two games in one season.

		FOOTE'S GAME-BY-GAME STATISTICS										
Date	Opponent	GP	GS	Т	ΑT	TOT	Sacks	Yds	Int/Yds	PD	FF	FR
9/9	at Denver	1	1	10	2	12	1.0	5.0	0/0	1	1	0
9/16	N.Y. JETS	1	1	6	2	8	0.0	0.0	0/0	0	0	0
9/23	at Oakland	1	1	7	1	8	0.0	0.0	0/0	0	0	0
10/7	PHILADELPHIA	1	1	5	0	5	0.0	0.0	0/0	0	0	2
10/11	at Tennessee	1	1	7	1	8	1.0	11.0	0/0	0	1	0
10/21	at Cincinnati	1	1	2	1	3	0.0	0.0	0/0	0	0	0
10/28	WASHINGTON	1	1	3	2	5	1.0	8.0	0/0	0	0	0
11/4	at N.Y. Giants	1	1	5	2	7	0.0	0.0	0/0	0	0	0
11/12	KANSAS CITY	1	1	3	4	7	0.0	0.0	0/0	0	0	0
11/18	BALTIMORE	1	1	6	2	8	0.0	0.0	0/0	1	0	0
11/25	at Cleveland	1	1	5	3	8	0.0	0.0	0/0	0	0	0
12/2	at Baltimore	1	1	4	0	4	1.0	5.0	0/0	1	0	0
12/9	SAN DIEGO	1	1	7	2	9	0.0	0.0	0/0	0	0	0
12/16	at Dallas	1	1	4	1	5	0.0	0.0	0/0	0	0	0
12/23	CINCINNATI	1	1	6	1	7	0.0	0.0	0/0	0	0	0
12/30	CLEVELAND	1	1	6	4	10	0.0	0.0	0/0	1	0	0
SEASON	TOTALS	16	16	86	28	114	4.0	29.0	0/0	3	2	2
STEELER	RS TOTALS	157	103	488	214	702	21.0	147.5	3/26	21	9	4
CAREER TOTALS		171	118	558	243	801	23.0	158.5	3/26	25	10	5

**Special Teams Tackles (25):** 3 in '02, 12 in '03, 3 in '04, 2 in '05, 2 in '06, 1 in '07, 1 in '10 and 1 in '11. **Career Special Teams Fumble Recoveries (3):** 1 in '03, 1 in '04 and 1 in '05.

#### **73 RAMON FOSTER**

OG 6-6 325 4 TENNESSEE

9/9 at Denver: Left the game in the second quarter with an eye injury and did not return...9/16 vs. N.Y. Jets: Helped block for a Pittsburgh offense that controlled the ball for 36:36...9/23 at Oakland: Started at RG for the third straight game...helped block for QB Ben Roethlisberger to throw for a season-high 384 yards and four touchdowns...was part of an offensive line that only allowed one sack in 49 passing attempts...10/7 vs. Philadelphia: Started at RG...helped block for a Steelers' offense that controlled the football for 33:31...10/11 at Tennessee: Started at RG...helped block for a Steelers offense that scored touchdowns on drives of 80 and 82 yards...10/21 at Cincinnati: Started at RG...helped block for a Steelers' offense that doubled the Bengals in total first downs (22-to-11)...10/28 vs. Washington: Started at RG...was part of an offensive line that did not allow a quarterback sack...11/4 at N.Y. Giants: Started at RG...helped block for a Steelers offense that gained 330+ net yards for the seventh-consecutive game...helped block for the Steelers' rushing attack to gain 158 yards on the ground...11/12 vs. Kansas City: Played in his 50th career game, starting at RG...11/18 vs.





**Baltimore:** Made his 10<sup>th</sup> straight start at RG...helped block for a Steelers' offense that outgained the Ravens 311-to-200...11/25 at Cleveland: Started at RG...was part of an offensive line that allowed only one sack in 34 pass attempts...12/2 at Baltimore: Started at RG...helped block for a Steelers' offense that controlled the football for 34:21...12/9 vs. San Diego: Started at RG...12/16 at Dallas: Started at LG...helped block for a Steelers' offense that scored touchdowns on three drives of 60+ yards...12/23 vs. Cincinnati: Started his 40<sup>th</sup> career game at LG...12/30 vs. Cleveland: Started at LG...moved to RT in the second half due to injuries to G David DeCastro and RT Kelvin Beachum...started all 16 games for the first time in his career.

#### **FOSTER'S CAREER TOTALS**

Year	Team	GP	GS
2012	Pittsburgh	16	16
CARFFI	R TOTALS	57	42

#### 77 MARCUS GILBERT

OT 6-6 330 2 FLORIDA

9/9 at Denver: Started at RT...left the game in the second quarter with a knee injury and did not return...9/16 vs. N.Y. Jets: Started at RT...helped block for a Steelers offense that produced scoring drives of 10, 11 and 14 plays...9/23 at Oakland: Started at RT...helped block for a Steelers offense that controlled the ball for 36:15...10/7 vs. Philadelphia: Started at RT...helped block for RB Rashard Mendenhall to rush for a season-high 68 yards...10/11 at Tennessee: Started at RT...left the game in the second quarter with a right ankle injury and did not return...10/21 at Cincinnati: Inactive due to a right ankle injury...11/14 at N.Y. Giants: Inactive due to a right ankle injury...11/12 vs. Kansas City: Inactive due to a right ankle injury...11/18 vs. Baltimore: Inactive due to a right ankle injury...11/25 at Cleveland: Inactive due to a right ankle injury...11/25 at Cleveland:

#### **GILBERT'S CAREER TOTALS**

Year	Team	GP	GS
2012	Pittsburgh	5	5
CAREE	R TOTALS	19	18

#### 18 DAVID GILREATH

WR 5-10 169 1 WISCONSIN

Added to the Steelers' active roster on December 29, 2012...signed to the Steelers' practice squad on December 12, 2012...released by the Tampa Bay Buccaneers on December 10, 2012...signed to the Buccaneers' active roster from the Steelers' practice squad on November 27, 2012...released by the Steelers on November 26, 2012...signed to the Steelers' active roster from the practice squad on November 12, 2012...signed to the practice squad on September 1, 2012...released on August 31, 2012...11/12 vs. Kansas City: Saw action on special teams in his first career NFL game, recording a career-high eight punt return yards...added one special teams tackle...11/18 vs. Baltimore: Recorded his first career rushing attempt on an end-around that went for seven yards...11/25 at Cleveland: Saw action on special teams and at WR in his second career contest...12/30 vs. Cleveland: Inactive.

#### **GILREATH'S GAME-BY-GAME STATISTICS**

RECEIVING									RUSHING				
Date	Opponent	GP	GS	Rec	Yds	Avg	Lg	TD	No	Yds	Avg	Lg	TD
9/9	at Denver					PR	ACTICE	SQUAD					
9/16	N.Y. JETS					PR	ACTICE	SQUAD					
9/23	at Oakland					PR	ACTICE	SQUAD					
10/7	PHILADELPHIA					PR	ACTICE	SQUAD					
10/11	at Tennessee					PR	ACTICE	SQUAD					
10/21	at Cincinnati					PR	ACTICE	SQUAD					
10/28	WASHINGTON					PR	ACTICE	SQUAD					
11/4	at N.Y. Giants					PR	ACTICE	SQUAD					
11/12	KANSAS CITY	1	0	0	0	0.0	0	0	0	0	0.0	0	0
11/18	BALTIMORE	1	0	0	0	0.0	0	0	1	7	7.0	7	0
11/25	at Cleveland	1	0	0	0	0.0	0	0	0	0	0.0	0	0
12/2	at Baltimore					N	HTIW TO	TEAM					
12/9	SAN DIEGO					NC	HTIW TO	TEAM					
12/16	at Dallas					PR	ACTICE	SQUAD					
12/23	CINCINNATI					PR	ACTICE	SQUAD					
12/30	CLEVELAND						INACTI	IVE					
SEASON	TOTALS	3	0	0	0	0.0	0	0	1	7	7.0	7	0
CAREER	TOTALS	3	0	0	0	0.0	0	0	1	7	7.0	7	0

Career Special Teams Tackles (1): 1 in '12.

Additional Statistics: Has two career punt returns for eight yards (4.0 avg.), with a long of five yards. Also has two fair catches.

## 21 ROBERT GOLDEN

S 5-11 202 R ARIZONA

Saw action on special teams in 15 of 16 contests (Inactive vs. Philadelphia)...10/11 at Tennessee: Recorded his first career special teams tackle...11/12 vs. Kansas City: Tallied one special teams stop...12/16 at Dallas: Saw action in the secondary for the first time in his career...recorded





the first two tackles and first pass breakup of his career...12/30 vs. Cleveland: Saw action in the secondary, recording two tackles and one special teams tackle.

		GOLDEN'S GAME-BY-GAME STATISTICS										
Date	Opponent	GP	GS	Т	ΑT	TOT	Sacks	Yds	Int/Yds	PD	FF	FR
9/9	at Denver	1	0	0	0	0	0.0	0.0	0/0	0	0	0
9/16	N.Y. JETS	1	0	0	0	0	0.0	0.0	0/0	0	0	0
9/23	at Oakland	1	0	0	0	0	0.0	0.0	0/0	0	0	0
10/7	PHILADELPHIA					II	NACTIVE					
10/11	at Tennessee	1	0	0	0	0	0.0	0.0	0/0	0	0	0
10/21	at Cincinnati	1	0	0	0	0	0.0	0.0	0/0	0	0	0
10/28	WASHINGTON	1	0	0	0	0	0.0	0.0	0/0	0	0	0
11/4	at N.Y. Giants	1	0	0	0	0	0.0	0.0	0/0	0	0	0
11/12	KANSAS CITY	1	0	0	0	0	0.0	0.0	0/0	0	0	0
11/18	BALTIMORE	1	0	0	0	0	0.0	0.0	0/0	0	0	0
11/25	at Cleveland	1	0	0	0	0	0.0	0.0	0/0	0	0	0
12/2	at Baltimore	1	0	0	0	0	0.0	0.0	0/0	0	0	0
12/9	SAN DIEGO	1	0	0	0	0	0.0	0.0	0/0	0	0	0
12/16	at Dallas	1	0	2	0	2	0.0	0.0	0/0	1	0	0
12/23	CINCINNATI	1	0	0	0	0	0.0	0.0	0/0	0	0	0
12/30	CLEVELAND	1	0	1	1	2	0.0	0.0	0/0	0	0	0
SEASON	TOTALS	15	0	3	1	4	0.0	0.0	0/0	1	0	0

Special Teams Tackles (3): 3 in '12.

### 98 CASEY HAMPTON

NT 6-1 325 12 TEXAS

Started at NT for all 16 contests...10/21 at Cincinnati: Had his first QB pressure of the season...stopped RB BenJarvus Green Ellis for a two-yard loss late in the fourth quarter...11/4 at N.Y. Giants: Had a season-high two QB pressures...11/18 vs. Baltimore: Was part of a defense that held the Ravens to 47 rushing yards...added one QB pressure...11/25 at Cleveland: Was part of a defense that held the Browns to 3-of-16 (19%) on third downs...12/2 at Baltimore: Tallied two QB pressures...was part of a defense that held the Ravens to 3-11 (27%) on third downs...12/16 at Dallas: Had one QB pressure...12/23 vs. Cincinnati: Recorded a season-high four tackles...was part of a defense that had a season-high six sacks...12/30 vs. Cleveland: Had one QB pressure...started all 16 games for the third time in his career and the first time since 2009.

		HAMPTON'S GAME-BY-GAME STATISTICS											
Date	Opponent	GP	GS	T	ΑT	TOT	Sacks	Yds	Int/Yds	PD	FF	FR	
9/9	at Denver	1	1	1	1	2	0.0	0.0	0/0	0	0	0	
9/16	N.Y. JETS	1	1	0	1	1	0.0	0.0	0/0	0	0	0	
9/23	at Oakland	1	1	0	1	1	0.0	0.0	0/0	0	0	0	
10/7	PHILADELPHIA	1	1	0	1	1	0.0	0.0	0/0	0	0	0	
10/11	at Tennessee	1	1	0	0	0	0.0	0.0	0/0	0	0	0	
10/21	at Cincinnati	1	1	1	0	1	0.0	0.0	0/0	0	0	0	
10/28	WASHINGTON	1	1	1	0	1	0.0	0.0	0/0	0	0	0	
11/4	at N.Y. Giants	1	1	2	0	2	0.0	0.0	0/0	0	0	0	
11/12	KANSAS CITY	1	1	2	1	3	0.0	0.0	0/0	0	0	0	
11/18	BALTIMORE	1	1	3	0	3	0.0	0.0	0/0	0	0	0	
11/25	at Cleveland	1	1	2	0	2	0.0	0.0	0/0	0	0	0	
12/2	at Baltimore	1	1	1	1	2	0.0	0.0	0/0	0	0	0	
12/9	SAN DIEGO	1	1	2	0	2	0.0	0.0	0/0	0	0	0	
12/16	at Dallas	1	1	0	1	1	0.0	0.0	0/0	0	0	0	
12/23	CINCINNATI	1	1	2	2	4	0.0	0.0	0/0	0	0	0	
12/30	CLEVELAND	1	1	0	2	2	0.0	0.0	0/0	0	0	0	
SEASON	ITOTALS	16	16	17	11	28	0.0	0.0	0/0	0	0	0	
CAREER	RTOTALS	173	164	272	131	403	9.5	63.5	0/0	4	4	2	

#### 92 JAMES HARRISON

LB 6-0 242 9 KENT STATE

Inactive due to a knee injury for the first three games...10/7 vs. Philadelphia: Made his season debut, starting at ROLB...finished with a game-high four quarterback pressures...was part of a defense that held the Eagles to 78 rushing yards...10/11 at Tennessee: Sacked QB Matt Hasselbeck for an eight-yard loss to hold the Titans to a field goal on their first drive of the game...tied DE Keith Willis for the third-most sacks (59.0) by a Steeler since sacks became an official statistic in 1982...10/21 at Cincinnati: Was part of a defense that held the Bengals to 80 yards rushing...10/28 vs. Washington: Was part of a defense that held the number-one rusher in the NFC, RB Alfred Morris, to 59 rushing yards...11/4 at N.Y. Giants: Recorded six tackles...was part of a defense that held the Giants to 2-of-10 (20%) on third-down conversions...11/18 vs. Baltimore: Sacked QB Joe Flacco for a three-yard loss on third-and-two with less than two minutes remaining in the fourth quarter...now has 60.0 career sacks, tying Joey Porter for the second-most sacks by a Steeler since sacks became an official statistic in 1982...11/25 at Cleveland: Sacked QB Brandon Weeden for an eight-yard loss on the Browns' first play of their second drive of the game...now has 61.0 career sacks, passing Porter for the second-most sacks by a Steeler since sacks became an official statistic in 1982...registered a season-high 11 tackles...marked the first time he recorded 10 or more tackles since 10/17/10 vs.





Cleveland (14 tackles)...12/2 at Baltimore: Registered a sack and a forced fumble of QB Joe Flacco at the Baltimore 27-yard line early in the fourth quarter...the Steelers converted the turnover into a touchdown on their ensuing drive (Batch to Miller, seven-yard pass)...marked Harrison's 27th career forced fumble and first since 11/6/11 vs. Baltimore...has registered at least one sack in a career-best third straight game for the fourth time in his career (Games 3-5 in 2009, games 8-10 in 2008 and games 4-6 in 2008)...12/9 vs. San Diego: Registered six tackles and two QB pressures...has recorded 29 tackles in the past four games, which is the most in a four-game span since Weeks 12-15 in 2010 when he recorded 34 tackles...12/16 at Dallas: Forced a fumble of RB DeMarco Murray that was recovered by DE Brett Keisel when the Cowboys were at the Steelers' seven-yard line...marked his 28th career forced fumble in the regular season...on third-and-one at the 50-yard line, tackle QB Tony Romo for a five-yard loss, forcing a punt...added three QB pressures...12/23 vs. Cincinnati: Recorded a sack for a zero-yard loss, marking his ninth sack in his last 10 games vs. Cincinnati...12/30 vs. Cleveland: Tied a season-high with 11 tackles...recorded a two-yard sack on QB Thad Lewis on a third-and-six...the Browns missed a FG on the next play...tied for the team high with six sacks on the season.

		HARRISON'S GAME-BY-GAME STATISTICS											
Date	Opponent	GP	GS	T	ΑT	TOT	Sacks	Yds	Int/Yds	PD	FF	FR	
9/9	at Denver					IN	ACTIVE						
9/16	N.Y. JETS						ACTIVE						
9/23	at Oakland					IN	ACTIVE						
10/7	PHILADELPHIA	1	1	3	2	5	0.0	0.0	0/0	0	0	0	
10/11	at Tennessee	1	1	3	2	5	1.0	8.0	0/0	0	0	0	
10/21	at Cincinnati	1	1	0	0	0	0.0	0.0	0/0	0	0	0	
10/28	WASHINGTON	1	1	4	0	4	0.0	0.0	0/0	0	0	0	
11/4	at N.Y. Giants	1	1	6	0	6	0.0	0.0	0/0	0	0	0	
11/12	KANSAS CITY	1	1	1	6	7	0.0	0.0	0/0	0	0	0	
11/18	BALTIMORE	1	1	4	1	5	1.0	3.0	0/0	0	0	0	
11/25	at Cleveland	1	1	10	1	11	1.0	8.0	0/0	0	0	0	
12/2	at Baltimore	1	1	6	0	6	1.0	5.0	0/0	0	1	0	
12/9	SAN DIEGO	1	1	3	3	6	0.0	0.0	0/0	0	0	0	
12/16	at Dallas	1	1	3	0	3	0.0	0.0	0/0	0	1	0	
12/23	CINCINNATI	1	1	2	0	2	1.0	0.0	0/0	0	0	0	
12/30	CLEVELAND	1	1	7	4	11	1.0	2.0	0/0	0	0	0	
SEASON	TOTALS	13	13	52	19	71	6.0	26.0	0/0	0	2	0	
CAREER	TOTALS	131	95	398	143	541	64.0	412.5	5/80	16	28	7	

Special Teams Tackles (82): 25 in '04, 18 in '05, 15 in '06, 12 in '07 and 12 in '08.

Additional Statistics: Scored a touchdown on an 18-yard fumble recovery at Buffalo in the 2004 season (1/2/05), and forced a fumble on special teams vs. Baltimore (11/5/07).

## 97 CAMERON HEYWARD

DE 6-5 288 2 OHIO STATE

Saw action at DE and on special teams in all 16 contests...9/16 vs. N.Y. Jets: Recorded his second career sack, taking down QB Mark Sanchez...11/18 vs. Baltimore: Saw increased action at DE in place of injured DE Ziggy Hood...led the defensive line with a career-high five tackles...12/9 vs. San Diego: Tallied one QB pressure and two tackles...12/30 vs. Cleveland: Recorded a half-sack on QB Thad Lewis to give him a career-high 1.5 on the season...added two QB pressures.

HEVINADDIO OAME DV OAME CTATICTICS

		HEYWARD'S GAME-BY-GAME STATISTICS										
Date	Opponent	GP	GS	Т	ΑT	TOT	Sacks	Yds	Int/Yds	PD	FF	FR
9/9	at Denver	1	0	1	1	2	0.0	0.0	0/0	0	0	0
9/16	N.Y. JETS	1	0	1	0	1	1.0	3.0	0/0	0	0	0
9/23	at Oakland	1	0	0	0	0	0.0	0.0	0/0	0	0	0
10/7	PHILADELPHIA	1	0	0	0	0	0.0	0.0	0/0	0	0	0
10/11	at Tennessee	1	0	0	0	0	0.0	0.0	0/0	0	0	0
10/21	at Cincinnati	1	0	1	1	2	0.0	0.0	0/0	0	0	0
10/28	WASHINGTON	1	0	2	0	2	0.0	0.0	0/0	0	0	0
11/4	at N.Y. Giants	1	0	0	0	0	0.0	0.0	0/0	0	0	0
11/12	KANSAS CITY	1	0	0	0	0	0.0	0.0	0/0	0	0	0
11/18	BALTIMORE	1	0	5	0	5	0.0	0.0	0/0	0	0	0
11/25	at Cleveland	1	0	0	1	1	0.0	0.0	0/0	0	0	0
12/2	at Baltimore	1	0	1	0	1	0.0	0.0	0/0	0	0	0
12/9	SAN DIEGO	1	0	2	0	2	0.0	0.0	0/0	0	0	0
12/16	at Dallas	1	0	1	0	1	0.0	0.0	0/0	0	0	0
12/23	CINCINNATI	1	0	1	1	2	0.0	0.0	0/0	0	0	0
12/30	CLEVELAND	1	0	2	1	3	0.5	2.0	0/0	0	0	0
SEASON	TOTALS	16	0	17	5	22	1.5	5.0	0/0	0	0	0
CAREER	TOTALS	32	0	24	7	31	2.5	13.0	0/0	2	1	0

Additional Statistics: Blocked his first career field goal vs. Cincinnati (12/4/11).





#### 96 ZIGGY HOOD

DE 6-3 300 4 MISSOURI

Started at DE for all 16 contests...10/7 at Philadelphia: Led all defensive linemen with four tackles...10/21 at Cincinnati: Had a career-high two passes defensed...10/28 vs. Washington: Blocked the Redskins' first PAT of the game, becoming the first Steeler to block a PAT since NT Casey Hampton blocked Phil Dawson's attempt on 10/5/03 vs. Cleveland...11/12 vs. Kansas City: Stopped RB Jamaal Charles for a one-yard loss on the Chiefs' first drive of the fourth quarter...11/18 vs. Baltimore: Left the game in the first quarter with a back injury and did not return...11/25 at Cleveland: Had two QB pressures...was part of a defense that held the Browns to only 238 total net yards...12/2 at Baltimore: Sacked QB Joe Flacco to give him two sacks on the season and 7.5 for his career...recovered QB Joe Flacco's fumble after LB James Harrison stripped him...the Steelers tied the game 20-20 on their ensuing drive (Batch to Miller, seven-yard pass)...12/9 vs. San Diego: Sacked QB Philip Rivers for a zero-yard loss, giving him three sacks on the season...the three sacks ties a career-high he set in 2010...had a career-high nine tackles and added two QB pressures...12/16 at Dallas: Led the defensive line with five tackles...12/23 vs. Cincinnati: Was part of a defense that held the Bengals to 14 rushing yards...12/30 vs. Cleveland: Led the defensive line with four tackles and added two QB pressures.

		HOOD'S GAME-BY-GAME STATISTICS											
Date	Opponent	GP	GS	T	ΑT	TOT	Sacks	Yds	Int/Yds	PD	FF	FR	
9/9	at Denver	1	1	0	1	1	0.0	0.0	0/0	0	0	0	
9/16	N.Y. JETS	1	1	0	1	1	0.0	0.0	0/0	0	0	0	
9/23	at Oakland	1	1	0	1	1	0.0	0.0	0/0	0	0	0	
10/7	PHILADELPHIA	1	1	2	2	4	1.0	0.0	0/0	0	0	0	
10/11	at Tennessee	1	1	1	1	2	0.0	0.0	0/0	0	0	0	
10/21	at Cincinnati	1	1	2	0	2	0.0	0.0	0.0	2	0	0	
10/28	WASHINGTON	1	1	1	0	1	0.0	0.0	0/0	0	0	0	
11/4	at N.Y. Giants	1	1	1	0	1	0.0	0.0	0/0	0	0	0	
11/12	KANSAS CITY	1	1	2	0	2	0.0	0.0	0/0	0	0	0	
11/18	BALTIMORE	1	1	0	0	0	0.0	0.0	0/0	0	0	0	
11/25	at Cleveland	1	1	0	1	1	0.0	0.0	0/0	0	0	0	
12/2	at Baltimore	1	1	2	1	3	1.0	1.0	0/0	0	0	1	
12/9	SAN DIEGO	1	1	6	3	9	1.0	0.0	0/0	1	0	0	
12/16	at Dallas	1	1	5	0	5	0.0	0.0	0/0	0	0	0	
12/23	CINCINNATI	1	1	1	2	3	0.0	0.0	0/0	0	0	0	
12/30	CLEVELAND	1	1	3	1	4	0.0	0.0	0/0	0	0	1	
SEASON '	TOTALS	16	16	26	14	40	3.0	1.0	0/0	3	0	2	
CAREER	TOTALS	64	39	73	30	103	8.5	34.5	0/0	7	0	3	

### 91 BRANDON JOHNSON

LB 6-5 245 7 LOUISVILLE

Saw action on special teams in 14 of 16 contests (Inactive vs. Philadelphia and vs. Washington)...9/16 vs. N.Y. Jets: Led the team with two special teams tackles...added one stop on defense...10/11 at Tennessee: Had one special teams tackle...10/21 at Cincinnati: Served as the special teams captain...added one special teams stop...10/28 vs. Washington: Inactive due to a hamstring injury...11/4 at N.Y. Giants: Had one special teams tackle...11/12 vs. Kansas City: Had one special teams tackle...12/2 at Baltimore: Had one special teams tackle...12/30 vs. Cleveland: Had one special teams tackle...

		JOHNSON'S GAME-BY-GAME STATISTICS										
Date	Opponent	GP	GS	T	ΑT	TOT	Sacks	Yds	Int/Yds	PD	FF	FR
9/9	at Denver	1	0	0	0	0	0.0	0.0	0/0	0	0	0
9/16	N.Y. JETS	1	0	1	0	1	0.0	0.0	0/0	0	0	0
9/23	at Oakland	1	0	0	0	0	0.0	0.0	0/0	0	0	0
10/7	PHILADELPHIA					II	NACTIVE					
10/11	at Tennessee	1	0	0	0	0	0.0	0.0	0/0	0	0	0
10/21	at Cincinnati	1	0	0	0	0	0.0	0.0	0/0	0	0	0
10/28	WASHINGTON					II.	NACTIVE					
11/4	at N.Y. Giants	1	0	0	0	0	0.0	0.0	0/0	0	0	0
11/12	KANSAS CITY	1	0	0	0	0	0.0	0.0	0/0	0	0	0
11/18	BALTIMORE	1	0	0	0	0	0.0	0.0	0/0	0	0	0
11/25	at Cleveland	1	0	0	0	0	0.0	0.0	0/0	0	0	0
12/2	at Baltimore	1	0	0	0	0	0.0	0.0	0/0	0	0	0
12/9	SAN DIEGO	1	0	0	0	0	0.0	0.0	0/0	0	0	0
12/16	at Dallas	1	0	0	0	0	0.0	0.0	0/0	0	0	0
12/23	CINCINNATI	1	0	0	0	0	0.0	0.0	0/0	0	0	0
12/30	CLEVELAND	1	0	0	0	0	0.0	0.0	0/0	0	0	0
SEASON	TOTALS	_S								0		
STEELER	S TOTALS	14	0	1	0	1	0.0	0.0	0/0	0	0	0
CAREER	TOTALS	88	16	155	113	268	3.5	16.5	3/47	16	0	1

Special Teams Tackles (49): 2 in '06, 6 in '07, 6 in '08, 12 in '09, 9 in '10, 5 in '11 and 9 in '12. Additional Statistics: Forced a fumble on special teams against Houston in 2011.





#### **46 WILL JOHNSON**

#### FB 6-2 238 1 WEST VIRGINIA

9/9 at Denver: Started at FB in his first career contest...hauled in his first career reception (12 yards)...9/16 vs. N.Y. Jets: Registered a career-long 26-yard reception on the Steelers' first drive of the game, which resulted in a field goal...9/23 at Oakland: Saw action at FB...hauled in a four-yard reception in the second quarter...10/7 vs. Philadelphia: Saw action at FB and on special teams...helped block for RB Rashard Mendenhall to rush for a season-high 68 yards...10/11 at Tennessee: Saw action at FB and on special teams...10/21 at Cincinnati: Recorded his first career rush for five yards...helped block for Steelers' rushers to gain a season-high 167 yards on the ground...10/28 vs. Washington: Registered his first career touchdown, catching a one-yard pass from QB Ben Roethlisberger in the third quarter...11/4 at N.Y. Giants: Helped pave the way for RB Isaac Redman to record his first career 100-yard rushing game (147 yards) in the regular season...11/12 vs. Kansas City: Hauled in a seven-yard reception on the Steelers final drive of regulation...11/18 vs. Baltimore: Started at FB for the fifth time in his career...helped block for a Steelers' rushing attack that gained 134 yards on the ground...12/2 at Baltimore: Tied a career high with two receptions...12/9 vs. San Diego: Saw action at FB and on special teams...12/16 at Dallas: Tied a career high with two receptions and recorded a career-high yards...12/23 vs. Cincinnati: Started at FB for the first time since 11/18 vs. Baltimore...12/30 vs. Cleveland: Tied his career high with two receptions.

#### JOHNSON'S GAME-BY-GAME STATISTICS

				RI	JSHING				RECEIVING					
Date	Opponent	GP	GS	Att	Yds	Avg	Lg	TD	No	Yds	Avg	Lg	TD	
9/9	at Denver	1	1	0	0	0.0	Ō	0	1	12	12.0	12	0	
9/16	N.Y. JETS	1	0	0	0	0.0	0	0	1	26	26.0	26	0	
9/23	at Oakland	1	0	0	0	0.0	0	0	1	4	4.0	4	0	
10/7	PHILADELPHIA	1	0	0	0	0.0	0	0	0	0	0.0	0	0	
10/11	at Tennessee	1	1	0	0	0.0	0	0	0	0	0.0	0	0	
10/21	at Cincinnati	1	0	1	5	5.0	5	0	1	2	2.0	2	0	
10/28	WASHINGTON	1	0	0	0	0.0	0	0	2	8	4.0	7	1	
11/4	at N.Y. Giants	1	1	1	2	2.0	2	0	1	5	5.0	5	0	
11/12	KANSAS CITY	1	1	0	0	0.0	0	0	1	7	7.0	7	0	
11/18	BALTIMORE	1	1	0	0	0.0	0	0	0	0	0.0	0	0	
11/25	at Cleveland	1	0	0	0	0.0	0	0	1	13	13.0	13	0	
12/2	at Baltimore	1	0	0	0	0.0	0	0	2	9	4.5	6	0	
12/9	SAN DIEGO	1	0	0	0	0.0	0	0	0	0	0.0	0	0	
12/16	at Dallas	1	0	0	0	0.0	0	0	2	34	17.0	21	0	
12/23	CINCINNATI	1	1	0	0	0.0	0	0	0	0	0.0	0	0	
12/30	CLEVELAND	1	1	0	0	0.0	0	0	2	17	8.5	9	0	
SEASON	TOTALS	16	7	2	7	3.5	5	0	15	137	9.1	26	1	
CAREER	TOTALS	16	7	2	7	3.5	5	0	15	137	9.1	26	1	

Additional Statistic: Returned a kickoff eight yards vs. Washington on 10/28/12.

### 99 BRETT KEISEL

#### DE 6-5 285 11 BRIGHAM YOUNG

Started all 16 contests at DE...10/7 vs. Philadelphia: Had three QB pressures...10/11 at Tennessee: Led all defensive linemen with four tackles...10/21 at Cincinnati: Had a season-high five QB pressures...10/28 vs. Washington: Led the defensive line with four tackles...added one QB pressure and one pass breakup...11/4 at N.Y. Giants: Led the defensive line with four tackles...added two QB pressures...11/12 vs. Kansas City: Recorded a season-high eight tackles...registered two sacks for a loss of six yards...marked the fourth time during the regular season that he registered two sacks in a game...sacked QB Matt Cassel at the Kansas City 43-yard line for a loss of six yards on a third-and-four on the Chiefs' first drive of the game...11/18 vs. Baltimore: Was part of a defense that held RB Ray Rice to just 40 yards rushing...11/25 at Cleveland: Recorded a nine-yard sack in the fourth quarter to force a third-and-21 on a drive that resulted in a punt...now has three sacks in his last three games...deflected QB Brandon Weeden's that LB Lawrence Timmons picked off for a touchdown on the Browns' first drive of the game...12/2 at Baltimore: Led the defensive line with five tackles...had a team-high four QB pressures...12/9 vs. San Diego: Led the team with five QB pressures and added six tackles...12/16 at Dallas: Led the team with five QB pressures...recovered a fumble in the first quarter to halt a Cowboys' drive in the red zone...12/23 vs. Cincinnati: Registered 1.5 sacks, marking the sixth time in his career and second time this season that he recorded at least 1.5 sacks in a game...now has 4.5 sacks on the season, which are the most sacks in a season since he recorded a career-best 5.5 in 2006...all 4.5 sacks have come in the last seven games...12/30 vs. Cleveland: Left the game in the second quarter with a right knee injury and did not return.

		KEISEL'S GAME-BY-GAME STATISTICS										
Date	Opponent	GP	GS	T	ΑT	TOT	Sacks	Yds	Int/Yds	PD	FF	FR
9/9	at Denver	1	1	1	0	1	0.0	0.0	0/0	0	0	0
9/16	N.Y. JETS	1	1	1	2	3	0.0	0.0	0/0	0	0	0
9/23	at Oakland	1	1	3	1	4	0.0	0.0	0/0	0	0	0
10/7	PHILADELPHIA	1	1	0	2	2	0.0	0.0	0/0	0	0	0
10/11	at Tennessee	1	1	3	1	4	0.0	0.0	0/0	0	0	0
10/21	at Cincinnati	1	1	1	0	1	0.0	0.0	0/0	0	0	0
10/28	WASHINGTON	1	1	2	2	4	0.0	0.0	0/0	1	0	0
11/4	at N.Y. Giants	1	1	2	2	4	0.0	0.0	0/0	0	0	0
11/12	KANSAS CITY	1	1	6	2	8	2.0	6.0	0/0	0	0	0
11/18	BALTIMORE	1	1	3	0	3	0.0	0.0	0/0	0	0	0





CAREER	TOTALS	132	98	252	109	361	25.0	139.0	1/79	31	6	5
SEASON	TOTALS	16	16	36	22	58	4.5	19.5	0/0	3	0	1
12/30	CLEVELAND	1	1	1	1	2	0.0	0.0	0/0	0	0	0
12/23	CINCINNATI	1	1	2	3	5	1.5	4.5	0/0	0	0	0
12/16	at Dallas	1	1	0	2	2	0.0	0.0	0/0	0	0	1
12/9	SAN DIEGO	1	1	5	1	6	0.0	0.0	0/0	1	0	0
12/2	at Baltimore	1	1	3	2	5	0.0	0.0	0/0	0	0	0
11/25	at Cleveland	1	1	3	1	4	1.0	9.0	0/0	1	0	0

Career Special Teams Fumble Recoveries (2): 1 in '03, 1 in '05.

Additional Statistic: Returned his only career interception 79 yards for a touchdown on 9/26/10 at Tampa Bay.

#### **37 JUSTIN KING**

#### CB 5-11 197 4 PENN STATE

Signed with the Steelers on December 18, 2012...released by the Indianapolis Colts on October 9, 2012...12/23 vs. Cincinnati: Inactive...12/30 vs. Cleveland: Inactive.

	KING'S 2012 GAME-BY-GAME STATISTICS (With Indianapolis through 10/9/12 and with Pittsburgh 12/23-12/30)													
Date	Opponent	GP	GS	T	ΑT	TOT	Sacks	Yds	Int/Yds	PD	FF	FR	,	
9/9	at Chicago	1	0	1	1	2	0.0	0.0	0/0	2	0	0		
9/16	MINNESOTA	1	0	0	0	0	0.0	0.0	0/0	0	0	0		
9/23	JACKSONVILLE	1	0	0	1	1	0.0	0.0	0/0	0	0	0		
10/7	GREEN BAY					II	NACTIVE							
10/11	at Tennessee					NOT \	NITH TEAN	1						
10/21														
10/28														
11/4	at N.Y. Giants					NOT \	NITH TEAN	1						
11/12	KANSAS CITY					NOT \	NITH TEAN	1						
11/18	BALTIMORE					NOT \	NITH TEAN	1						
11/25	at Cleveland					NOT \	NITH TEAN	1						
12/2	at Baltimore					NOT \	NITH TEAN	1						
12/9	SAN DIEGO					NOT \	NITH TEAN	1						
12/16	at Dallas					NOT \	NITH TEAN	1						
12/23 CINCINNATI INACTIVE														
12/30	CLEVELAND					II	NACTIVE							
SEASON 1	OTALS	3	0	1	2	3	0.0	0.0	0/0	2	0	0		
CAREER 1	OTALS	38	19	97	17	114	1.0	6.0	1/51	11	1	1		

Career Special Teams Tackles (2): 1 in '09 and 1 in '10.

### **4 BYRON LEFTWICH**

### QB 6-5 250 10 MARSHALL

Served as the backup QB for the first eight games...11/12 vs. Kansas City: Saw action in place of injured QB Ben Roethlisberger after Roethlisberger left the game early in the third quarter with a shoulder injury...saw his first action in a regular-season game since 1/2/11 at Cleveland...11/18 vs. Baltimore: Started in place of injured QB Ben Roethlisberger...marked his first career start as a Steeler and first NFL start since 2009 when he was with the Tampa Bay Buccaneers...registered a career-long 31-yard touchdown run on the first drive of the game (previous long was 18 yards as a rookie with the Jacksonville Jaguars in 2003)...marked his 10<sup>th</sup> career rushing touchdown in the regular season...was the longest run by a Steelers quarterback since Roethlisberger had a 31-yarder against the Oakland Raiders on 11/21/10. Inactive for the final six contests (at Cleveland, at Baltimore and vs. San Diego, due to a rib injury, and at Dallas, vs. Cincinnati and vs. Cleveland as a healthy scratch).

#### **LEFTWICH'S GAME-BY-GAME STATISTICS**

								Yds/					Yds	
Date	Opponent	GP	GS	Att	Cmp	Pct	Yds	Att	TD	Int	Lg	Sk	Lst	Rtg
9/9	at Denver					DI	D NOT PL	_AY						
9/16	N.Y. JETS					DI	D NOT PL	_AY						
9/23	at Oakland					DI	D NOT PL	_AY						
10/7	PHILADELPHIA					DI	D NOT PL	_AY						
10/11	at Tennessee					DI	D NOT PL	_AY						
10/21	at Cincinnati					DI	D NOT PL	_AY						
10/28	WASHINGTON					DI	D NOT PL	_AY						
11/4	at N.Y. Giants					DI	D NOT PL	_AY						
11/12	KANSAS CITY	1	0	14	7	50.0	73	5.2	0	0	31	0	0	65.5
11/18	BALTIMORE	1	1	39	18	46.2	199	5.1	0	1	37	3	24	51.3
11/25	at Cleveland						INACTIV	E						
12/2	at Baltimore						INACTIV	E						
12/9	SAN DIEGO						INACTIV	Έ						
12/16	at Dallas						INACTIV	Έ						
12/23	CINCINNATI						INACTIV	E						





**INACTIVE** 12/30 **CLEVELAND** SEASON TOTALS 47.2 2 53 25 272 5.1 0 37 3 24 55.1 STEELERS TOTALS 8 53 8 96 51 53.1 619 6.5 0 50 68.9 CAREER TOTALS 1.605 930 92 78.9 57.9 10,534 6.6 58 449

Career Record as a Starter: 24-26 (.480): 5-8 (.384) in 2003, 8-6 (.571) in '04, 8-3 (.727) in '05, 3-3 (.500) in '06, 0-2 (.000) in '07, 0-3 (.000) in '09, 0-1 in '12 (.000).

#### LEFTWICH'S CAREER RUSHING TOTALS

Year	Team	Att	Yds	Avg	Lg	TD
2012	Pittsburgh	1	31	31.0	31t	1
CAREE	R TOTALS	137	415	3.0	31t	10
STEELE	RS TOTALS	5	38	7.6	31t	1

#### 64 DOUG LEGURSKY

C 6-1 315 4 MARSHALL

9/9 at Denver: Saw significant action at RG in place of injured RG Ramon Foster...9/16 vs. N.Y. Jets: Saw action on the offensive line and on special teams...9/23 at Oakland: Saw action on the offensive line and on special teams...10/11 at Tennessee: Saw significant action at C in place of injured C Maurkice Pouncey...helped block for QB Ben Roethlisberger to throw for 363 yards and break the Steelers' all-time record for most passing yards in franchise history...10/21 at Cincinnati: Made his first start of the season at C in place of the injured Pouncey...helped block for a Steelers' offense that controlled the football for 37:30...10/28 vs. Washington: Saw action on special teams...11/4 at N.Y. Giants: Saw action on special teams...11/12 vs. Kansas City: Saw action on special teams...11/18 vs. Baltimore: Saw action on special teams...11/25 at Cleveland: Started at LG in place of Willie Colon, his first start since 10/21 at Cincinnati, where he filled in for Pouncey...12/2 at Baltimore: Started at C...helped block for a Steelers' offense that gained 366 total net yards...12/9 vs. San Diego: Saw action at C, when Pouncey moved to LG due to the injured Colon...12/16 at Dallas: Saw action on special teams...12/23 vs. Cincinnati: Saw action on special teams...12/30 vs. Cleveland: Saw action at C due to injuries to G David DeCastro and RT Kelvin Beachum.

#### LEGURSKY'S CAREER TOTALS

Year	Team	GP	GS
2012	Pittsburgh	16	3
CARFFI	R TOTALS	51	17

#### 23 KEENAN LEWIS

CB 6-0 208 4 OREGON STATE

Started all 16 games at LCB...9/9 at Denver: Started at LCB for the first time in a season opener...9/16 vs. N.Y. Jets: Made his first career start at CB in a home opener...added one special teams tackle...10/7 vs. Philadelphia: Forced his first career fumble in the second quarter when he tackled WR DeSean Jackson...the Eagles' were forced to punt on the drive...10/11 at Tennessee: Recorded a career-high four passes defensed...10/21 at Cincinnati: Tied for the team high with two pass breakups...was part of a secondary that gave up a season-low 105 net passing yards...10/28 vs. Washington: Finished second on the team with three pass breakups...was part of a secondary that held QB Robert Griffin III to a passer rating of 72.8, his second-lowest rating of the entire season...11/4 at N.Y. Giants: Led the team with three pass breakups...was part of a secondary that held QB Eli Manning to 125 passing yards...11/12 vs. Kansas City: Was part of a secondary that held QB Matt Cassel to 154 passing yards...added one special teams tackle...11/18 vs. Baltimore: Led the team in tackles (10) and pass breakups (3)...was part of a secondary that held QB Joe Flacco to 164 passing yards...11/25 at Cleveland: Tied a career high with 10 tackles...marked the first time in his career that he had 10 or more tackles two consecutive games...was part of a secondary that held the Browns to 130 net passing yards...12/12 at Baltimore: Tallied four tackles and two pass breakups...was part of a secondary that held the Ravens to 177 net passing yards...12/16 at Dallas: Tallied seven tackles and led the team with three pass breakups...12/23 vs. Cincinnati: Tied for second on the team with two pass breakups...extended his personal-best streak of recording at least one pass breakup to 12 straight games...12/30 vs. Cleveland: Left the game with a right knee injury in the first quarter and did not return, ending his streak of 12 straight games with a pass defensed.

		LEWIS' GAME-BY-GAME STATISTICS													
Date	Opponent	GP	GS	Т	ΑT	TOT	Sacks	Yds	Int/Yds	PD	FF	FR			
9/9	at Denver	1	1	3	4	7	0.0	0.0	0/0	2	0	0			
9/16	N.Y. JETS	1	1	2	0	2	0.0	0.0	0/0	0	0	0			
9/23	at Oakland	1	1	5	0	5	0.0	0.0	0/0	0	0	0			
10/7	PHILADELPHIA	1	1	3	1	4	0.0	0.0	0/0	1	0	0			
10/11	at Tennessee	1	1	5	0	5	0.0	0.0	0/0	4	0	0			
10/21	at Cincinnati	1	1	4	0	4	0.0	0.0	0/0	2	0	0			
10/28	WASHINGTON	1	1	2	0	2	0.0	0.0	0/0	3	0	0			
11/4	at N.Y. Giants	1	1	1	1	2	0.0	0.0	0/0	3	0	0			
11/12	KANSAS CITY	1	1	4	1	5	0.0	0.0	0/0	1	0	0			
11/18	BALTIMORE	1	1	8	2	10	0.0	0.0	0/0	3	0	0			
11/25	at Cleveland	1	1	9	1	10	0.0	0.0	0/0	1	0	0			
12/2	at Baltimore	1	1	4	0	4	0.0	0.0	0/0	2	0	0			
12/9	SAN DIEGO	1	1	2	1	3	0.0	0.0	0/0	1	0	0			
12/16	at Dallas	1	1	5	2	7	0.0	0.0	0/0	3	0	0			
12/23	CINCINNATI	1	1	4	2	6	0.0	0.0	0/0	2	0	0			
12/30	CLEVELAND	1	1	2	0	2	0.0	0.0	0/0	0	0	0			





**SEASON TOTALS** 16 16 63 15 78 0.0 0.0 **CAREER TOTALS** 95 0 45 17 17 112 0.0 0.0 1/9 34

Career Special Teams Tackles (12): 1 in '09, 5 in '10, 4 in '11 and 2 in '12.

Additional Statistic: Forced his first career fumble on special teams at Buffalo 11/28/10.

#### **62 JOHN MALECKI**

### G 6-2 298 1 PITTSBURGH

Signed to the active roster from the practice squad on November 26, 2012...signed to the practice squad on October 30, 2012...released on October 27, 2012...signed to the active roster from the practice squad on October 20, 2012...signed to the practice squad on September 1, 2012...released on August 31, 2012...10/21 at Cincinnati: Dressed but did not play...12/2 at Baltimore: Dressed but did not play...12/9 vs. San Diego: Inactive...12/16 at Dallas: Dressed but did not play...12/23 vs. Cincinnati: Dressed but did not play...12/30 vs. Cleveland: Saw action on the offensive line in his first career game...subbed in at RG due to injuries to G David DeCastro and RT Kelvin Beachum.

#### **MALECKI'S CAREER TOTALS**

Year	Team	GP	GS
2012	Pittsburgh	1	0
CARFFI	R TOTALS	1	

## **82 JAMIE MCCOY**

### TE 6-3 240 1 TEXAS A&M

Signed to the Steelers' active roster on December 26, 2012...added to the San Diego Chargers' practice squad on December 19, 2012...released from the Steelers' practice squad on November 22, 2012...signed to the Steelers' practice squad on November 15, 2012...released from the Steelers' practice squad on October 30, 2012...released from the Steelers' practice squad on October 30, 2012...released from the Steelers' practice squad on October 16, 2012...signed to the Steelers' practice squad on September 1, 2012...released by the Steelers on August 27, 2012...12/30 vs. Cleveland: Saw action on special teams in his first career game.

## MCCOY'S GAME-BY-GAME STATISTICS

		RECEIVING											
Date	Opponent	GP	GS	Rec	Yds	Avg	Lg	TD					
9/9	Denver		PF	RACTICE	SQUAD								
9/16	N.Y. JETS		PF	RACTICE	SQUAD								
9/23	at Oakland		PF	RACTICE	SQUAD								
10/7	PHILADELPHIA		PF	RACTICE	SQUAD								
10/11	at Tennessee		PF	RACTICE	SQUAD								
10/21	at Cincinnati	NOT WITH TEAM											
10/28	WASHINGTON	NOT WITH TEAM											
11/4	at N.Y. Giants	PRACTICE SQUAD											
11/12	KANSAS CITY		N	OT WITH	TEAM								
11/18	BALTIMORE		PF	RACTICE	SQUAD								
11/25	at Cleveland		N	OT WITH	TEAM								
12/2	at Baltimore		N	OT WITH	TEAM								
12/9	SAN DIEGO		N	OT WITH	TEAM								
12/16	at Dallas		N	OT WITH	TEAM								
12/23	CINCINNATI	NOT WITH TEAM											
12/30	CLEVELAND	1	0	0	0	0.0	0	0					
SEASON	TOTALS	1 0 0 0 0.0 0											
CAREER	TOTALS	1 0 0 0 0.0 0 1 0 0 0 0.0 0											

#### **40 MARSHALL MCFADDEN**

### LB 6-1 233 1 SOUTH CAROLINA STATE

Promoted to the active roster on December 26, 2012...signed to the practice squad on November 22, 2012...released on November 20, 2012...promoted to the active roster from the practice squad on November 15, 2012 when LB Chris Carter was placed on the Reserve/Injured List...signed to the practice squad on September 1, 2012...released on August 31, 2012...11/18 vs. Baltimore: Saw action on special teams in his first career game and recorded his first career tackle...12/30 vs. Cleveland: Inactive.

#### MCFADDEN'S GAME-BY-GAME STATISTICS

		MICH ADDEN & CAME-DI-GAME CIATIONICS												
Date	Opponent	GP	GS	T	ΑT	TOT	Sacks	Yds	Int/Yds	PD	FF	FR		
9/9	at Denver				PR	RACTICE	SQUAD							
9/16	N.Y. JETS				PR	RACTICE	SQUAD							
9/23	at Oakland				PR	RACTICE	SQUAD							
10/7	PHILADELPHIA				PR	RACTICE	SQUAD							
10/11	at Tennessee				PR	RACTICE	SQUAD							
10/21	at Cincinnati				PR	RACTICE	SQUAD							
10/28	WASHINGTON				PR	RACTICE	SQUAD							
11/4	at N.Y. Giants				PR	RACTICE	SQUAD							





11/12	KANSAS CITY				PR/	ACTICE	SQUAD					
11/18	BALTIMORE	1	0	0	0	0	0.0	0.0	0/0	0	0	0
11/25	at Cleveland				PR/	ACTICE	SQUAD					
12/2	at Baltimore				PR/	ACTICE	SQUAD					
12/9	SAN DIEGO				PR/	ACTICE	SQUAD					
12/16	at Dallas				PR/	ACTICE	SQUAD					
12/23	CINCINNATI				PR/	ACTICE	SQUAD					
12/30	CLEVELAND					INACT	IVE					
SEASON	TOTALS	1	0	0	0	0	0.0	0.0	0/0	0	0	0
CAREER	TOTALS	1	0	0	0	0	0.0	0.0	0/0	0	0	0

Career Special Teams Tackles (1): 1 in '12.

### 90 STEVE MCLENDON

NT 6-4 280 3 TROY

Saw action at NT and on special teams in all 16 games...10/7 vs. Philadelphia: Recorded his first sack of the season on QB Michael Vick and it marked the second of his career...forced his first career fumble on the sack...11/4 at N.Y. Giants: Had one QB pressure...11/12 vs. Kansas City: Played in his 30<sup>th</sup> career game...11/25 at Cleveland: Stopped RB Trent Richardson for a three-yard loss midway through the second quarter for his only tackle of the contest...12/23 vs. Cincinnati: Recorded a half-sack of QB Andy Dalton to give him a career-high 1.5 sacks on the season...12/30 vs. Cleveland: Registered a half-sack on QB Thad Lewis, giving him a career-high two sacks on the season.

		MCLENDON'S GAME-BY-GAME STATISTICS												
Date	Opponent	GP	GS	T	ΑT	TOT	Sacks	Yds	Int/Yds	PD	FF	FR		
9/9	at Denver	1	0	0	1	1	0.0	0.0	0/0	0	0	0		
9/16	N.Y. JETS	1	0	2	0	2	0.0	0.0	0/0	0	0	0		
9/23	at Oakland	1	0	0	0	0	0.0	0.0	0/0	0	0	0		
10/7	PHILADELPHIA	1	0	0	0	0	1.0	2.0	0/0	0	1	0		
10/11	at Tennessee	1	0	0	0	0	0.0	0.0	0/0	0	0	0		
10/21	at Cincinnati	1	0	0	0	0	0.0	0.0	0/0	0	0	0		
10/28	WASHINGTON	1	0	0	0	0	0.0	0.0	0/0	0	0	0		
11/4	at N.Y. Giants	1	0	0	0	0	0.0	0.0	0/0	0	0	0		
11/12	KANSAS CITY	1	0	0	0	0	0.0	0.0	0/0	0	0	0		
11/18	BALTIMORE	1	0	0	0	0	0.0	0.0	0/0	0	0	0		
11/25	at Cleveland	1	0	1	0	1	0.0	0.0	0/0	0	0	0		
12/2	at Baltimore	1	0	0	0	0	0.0	0.0	0/0	0	0	0		
12/9	SAN DIEGO	1	0	0	1	1	0.0	0.0	0/0	0	0	0		
12/16	at Dallas	1	0	0	0	0	0.0	0.0	0/0	0	0	0		
12/23	CINCINNATI	1	0	0	1	1	0.5	3.5	0/0	0	0	0		
12/30	CLEVELAND	1	0	1	1	2	0.5	2.0	0/0	0	0	0		
SEASON	TOTALS	16	0	4	4	8	2.0	7.5	0/0	0	1	0		
CAREER	TOTALS	37	1	15	6	21	3.0	13.0	0/0	0	1	1		

### 34 RASHARD MENDENHALL

RB 5-10 225 5 ILLINOIS

Activated on December 17, 2012 after serving his one-game suspension...suspended by the team for one game for conduct detrimental to the team on December 11, 2012...inactive due to a knee injury for the first three games (at Denver, vs. N.Y. Jets and at Oakland)...10/7 vs. Philadelphia: Made his 45th career start and his first since suffering a season-ending knee injury at Cleveland on 1/1/12...had a game-high 68 yards on 13 carries...caught a 13-yard touchdown pass from QB Ben Roethlisberger to give the Steelers a 7-0 lead...10/11 at Tennessee: Left the game in the third quarter with a sore left Achilles and did not return. Was inactive for the next four contests due to a left Achilles injury...11/18 vs. Baltimore: Returned to the starting lineup after missing the past four games due to an Achilles injury...recorded 33 rushing yards and 17 receiving yards...11/25 at Cleveland: Started at RB. Inactive for the next two games (at Baltimore and vs. San Diego)...12/16 at Dallas: Served his one-game team suspension for conduct detrimental to the team...12/23 vs. Cincinnati: Led the team with 50 rushing yards, including a season-long 20-yard run.

#### MENDENHALL'S GAME-BY-GAME STATISTICS

									•	-			
				R	USHING					RI	ECEIVIN	G	
Date	Opponent	GP	GS	Att	Yds	Avg	Lg	TD	No	Yds	Avg	Lg	TD
9/9	at Denver					INA	ACTIVE					-	
9/16	N.Y. JETS					INA	ACTIVE						
9/23	at Oakland					INA	ACTIVE						
10/7	PHILADELPHIA	1	1	13	68	5.2	17	0	3	33	11.0	15	1
10/11	at Tennessee	1	1	6	6	1.0	5	0	1	11	11.0	11	0
10/21	at Cincinnati					INA	ACTIVE						
10/28	WASHINGTON					INA	ACTIVE						
11/4	at N.Y. Giants					INA	ACTIVE						
11/12	KANSAS CITY					INA	ACTIVE						
11/18	BALTIMORE	1	1	11	33	3.0	5	0	3	17	5.7	12	0
11/25	at Cleveland	1	1	4	6	1.5	3	0	0	0	0.0	0	0
12/2	at Baltimore					INA	ACTIVE						





12/9	SAN DIEGO	INACTIVE												
12/16	at Dallas		RESERVE/SUSPENDED BY CLUB											
12/23	CINCINNATI	1	0	11	50	4.5	20	0	0	0	0.0	0	0	
12/30	CLEVELAND	1	0	6	19	3.2	11	0	2	1	0.5	1	0	
SEASON	TOTALS	6	4	51	182	3.6	20	0	9	62	6.9	15	1	
CAREER	TOTALS	57	48	864	3,549	4.1	68	29	77	661	8.6	35	2	

#### 83 HEATH MILLER

TE 6-5 256 8 VIRGINIA

Placed on the Reserve/Injured List on December 26, 2012 with a right knee injury...9/9 at Denver: Recorded a four-yard touchdown reception late in the second quarter that gave the Steelers a 10-7 lead...has now recorded a touchdown four times in season-opening games (2005-07, 2012)...converted a third-and-18 with a 23-yard reception late in the third quarter on a drive that ended in a Steelers touchdown...9/16 vs. N.Y. Jets: Started at TE for the eighth consecutive home opener...recorded a one-yard touchdown reception late in the second guarter to give the Steelers a 13-10 lead...recorded a touchdown in consecutive regular-season contests for the fifth time in his career (Games 4-6 in 2009, games 8-9 and games 5-6 in 2007 and games 4-7 in 2005)...moved into eighth place (3,933) on the Steelers' all-time receiving yards list, passing Ray Mathews (3,919)...9/23 at Oakland: Tied career highs in receptions (8) and receiving touchdowns (2)...recorded a receiving touchdown for the third consecutive game, tying for the secondlongest streak of his career (Games 4-6 in 2009 and Games 4-7 in 2005)...marked the first time he recorded a receiving touchdown in each of the first three games of a season...now has 35 career receiving touchdowns, passing Ray Mathews (34) for the seventh-most receiving touchdowns in team history...became the first Steeler since WR Plaxico Burress (10/31/04) to record two receiving touchdowns in the first guarter...10/7 vs. Philadelphia: Totaled 41 receiving yards on four receptions...became the eighth player in team history to reach 4,000 career receiving yards (4,034)...10/11 at Tennessee: Recorded a team-high six receptions for 67 yards, passing WR Louis Lipps (358) for the third-most receptions in franchise history (362)...10/21 at Cincinnati: Hauled in a nine-yard touchdown grab and the two point conversion that followed to tie the game 14-14 in the second quarter...with five touchdowns on the season, he has recorded the most touchdowns in the first six games of any season in his career...is two touchdowns away from tying his single-season career high of seven (16 games in 2007)...10/28 vs. Washington: Registered a seven-yard touchdown reception in the second quarter...tied Elbie Nickel (37) for the most receiving touchdowns by a tight end in team history...moved into seventh place (4,200) on the team's all-time receiving yards list, passing Plaxico Burress (4,164; 2000-2004)...11/4 at N.Y. Giants: Tied for the team high with four receptions for 48 yards...11/12 vs. Kansas City: Led the team in receptions (4) and receiving yards (47)...11/18 vs. Baltimore: Recorded two receptions for 22 yards...11/25 at Cleveland: Recorded a team-high six receptions...marked the third time this season that he recorded six receptions in a game (10/11 at Tennessee and 10/21 at Cincinnati)...12/2 at Baltimore: Tied for the team high with five receptions, and had a game-high and season-high 97 receiving yards...recorded his 38th career touchdown reception, a seven-yarder from QB Charlie Batch to tie the game 20-20...passed Elbie Nickel (37) for the most receiving touchdowns by a Steelers' tight end in team history...now has seven touchdown receptions on the season, tying his single-season career high he set in 2007...registered a season-long 43-yard reception to the Baltimore 19-yard line on a drive that ended with RB Jonathan Dwyer's 16-yard touchdown run...the 43-yard reception was the second-longest of his career (87-yard TD from Batch vs. Miami on 9/7/06)...12/9 vs. San Diego: Finished second on the team in receptions (5) and receiving yards (66)...12/16 at Dallas: Recorded seven receptions for 92 yards and one touchdown...with eight touchdowns on the season, he passed his single-season career high of seven that he set in 2007...tied WR Louis Lipps (39) for the fifth-most receiving touchdowns in team history...joined Hines Ward (1,000) and John Stallworth (537) as the only Steelers' players to record 400 career receptions (405)...registered his second 90+yard receiving game of the season for the second time in his career (2009)...has recorded 5+ receptions in four straight games for the second time in his career (Weeks 4-7 in 2009)...has registered at least six receptions in five games this season, marking the second time in his career that he recorded at least six receptions in five regular-season games...12/23 vs. Cincinnati: Finished second on the team with 45 receiving yards on three receptions...with 816 receiving yards on the season, Miller surpassed his previous single-season career-high of 789 that he set in 2009...marked only the second time in his career that he recorded 650 or more receiving yards in a single season...left the game late in the fourth quarter with a right knee injury and did not return.

#### MILLER'S GAME-BY-GAME STATISTICS

		RECEIVING										
Date	Opponent	GP	GS	Rec	Yds	Avg	Lg	TD				
9/9	Denver	1	1	4	50	12.5	23	1				
9/16	N.Y. JETS	1	1	3	19	6.3	10	1				
9/23	at Oakland	1	1	8	60	7.5	16	2				
10/7	PHILADELPHIA	1	1	4	41	10.3	18	0				
10/11	at Tennessee	1	1	6	67	11.2	17	0				
10/21	at Cincinnati	1	1	6	53	8.8	30	1				
10/28	WASHINGTON	1	1	4	46	11.5	25	1				
11/4	at N.Y. Giants	1	1	4	48	12.0	23	0				
11/12	KANSAS CITY	1	1	4	47	11.8	20	0				
11/18	BALTIMORE	1	1	2	22	11.0	11	0				
11/25	at Cleveland	1	1	6	63	10.5	19	0				
12/2	at Baltimore	1	1	5	97	19.4	43	1				
12/9	SAN DIEGO	1	1	5	66	13.2	26	0				
12/16	at Dallas	1	1	7	92	13.1	30t	1				
12/23	CINCINNATI	1	1	3	45	15.0	22	0				
12/30	CLEVELAND			R	ESERVE/	NJURED						
SEASON T	OTALS	15	15	71	816	11.5	43	8				
CAREER T	CAREER TOTALS		122	408	4,680	11.5	87t	39				

Career Special Teams Tackles (1): 1 in '08.

Additional Statistic: Has one career rush for six yards, 10/23/11 at Arizona.





#### 29 RYAN MUNDY

#### S 6-1 209 4 WEST VIRGINIA

9/9 at Denver: Started at FS in place of Ryan Clark...9/16 vs. N.Y. Jets: Started back-to-back games for the first time since the 2010 season (Weeks 15-16) when he started in place of injured S Troy Polamalu...recovered a muffed punt at the Jets' 42-yard line in the third quarter...marked his first career fumble recovery on either special teams or on defense...9/23 at Oakland: Made his second straight start in place of the injured Polamalu...added one special teams stop...10/7 vs. Philadelphia: Saw increased time at S in place of the injured Polamalu...added one special teams tackle...10/11 at Tennessee: Saw action at safety and on special teams...had one special teams stop...10/21 at Cincinnati: Saw significant action at SS in place of injured SS Will Allen...also saw action on special teams...10/28 vs. Washington: Saw increased action at safety in place of injured S Ryan Clark...added one special teams tackle...11/4 at N.Y. Giants: Had one special teams tackle...11/12 vs. Kansas City: Saw action in the secondary and on special teams...11/18 vs. Baltimore: Saw action at safety and on special teams...recorded one special teams tackle...11/25 at Cleveland: Had two special teams tackles...12/2 at Baltimore: Had one special teams tackle...12/9 vs. San Diego: Saw action on special teams...12/16 at Dallas: Saw action on special teams, recording two tackles...12/23 vs. Cincinnati: Saw action on special teams...12/30 vs. Cleveland: Finished with a career-high three special teams tackles.

		MUNDY'S GAME-BY-GAME STATISTICS										
Date	Opponent	GP	GS	T	ΑT	TOT	Sacks	Yds	Int/Yds	PD	FF	FR
9/9	at Denver	1	1	2	3	5	0.0	0.0	0/0	0	0	0
9/16	N.Y. JETS	1	1	5	0	5	0.0	0.0	0/0	0	0	0
9/23	at Oakland	1	1	4	1	5	0.0	0.0	0/0	0	0	0
10/7	PHILADELPHIA	1	0	5	0	5	0.0	0.0	0/0	0	0	0
10/11	at Tennessee	1	0	0	0	0	0.0	0.0	0/0	0	0	0
10/21	at Cincinnati	1	0	0	0	0	0.0	0.0	0/0	0	0	0
10/28	WASHINGTON	1	0	4	0	4	0.0	0.0	0/0	0	0	0
11/4	at N.Y. Giants	1	0	2	0	2	0.0	0.0	0/0	0	0	0
11/12	KANSAS CITY	1	0	1	0	1	0.0	0.0	0/0	0	0	0
11/18	BALTIMORE	1	0	0	0	0	0.0	0.0	0/0	1	0	0
11/25	at Cleveland	1	0	0	0	0	0.0	0.0	0/0	0	0	0
12/2	at Baltimore	1	0	0	0	0	0.0	0.0	0/0	0	0	0
12/9	SAN DIEGO	1	0	0	0	0	0.0	0.0	0/0	0	0	0
12/16	at Dallas	1	0	0	0	0	0.0	0.0	0/0	0	0	0
12/23	CINCINNATI	1	0	0	0	0	0.0	0.0	0/0	0	0	0
12/30	CLEVELAND	1	0	0	0	0	0.0	0.0	0/0	0	0	0
SEASON	TOTALS	16	3	23	4	27	0.0	0.0	0/0	1	0	0
CAREER	TOTALS	64	5	64	15	79	0.0	0.0	1/5	8	0	0

Career Special Teams Tackles (61): 19 in '09, 15 in '10, 13 in '11 and 14 in '12.

Additional Statistics: Has one reception, a 33-yarder from P Daniel Sepulveda vs. Tennessee on 10/9/11...recovered a fumble on special teams vs. N.Y. Jets on 9/16/12.

#### **81 DAVID PAULSON**

#### TE 6-4 241 R OREGON

9/9 at Denver: Saw action at TE and on special teams in his first career game...9/16 vs. N.Y. Jets: Saw action at TE and on special teams...recorded his first career special teams tackle...9/23 at Oakland: Made his first career start at TE as part of a three TE formation...10/7 vs. Philadelphia: Started at TE...recorded his first career reception, an eight-yarder on the Steelers' game-winning drive...10/11 at Tennessee: Hauled in an eight-yard reception on the Steelers first drive of the third quarter...10/21 at Cincinnati: Had one special teams stop...10/28 vs. Washington: Saw action at TE and on special teams...11/4 at N.Y. Giants: Hauled in a seven-yard reception...11/12 vs. Kansas City: Set career highs in receptions (2) and receiving yards (15)...added one special teams tackle...11/18 vs. Baltimore: Had one special teams tackle. Saw action at TE and on special teams in the next three games (at Cleveland, at Baltimore and vs. San Diego)...12/16 at Dallas: Started at TE as part of a two tight end formation...12/23 vs. Cincinnati: Saw action at TE and on special teams...12/30 vs. Cleveland: Started in place of injured TE Heath Miller.





### PAULSON'S GAME-BY-GAME STATISTICS

		RECEIVING								
Date	Opponent	GP	GS	Rec	Yds	Avg	Lg	TD		
9/9	Denver	1	0	0	0	0.0	Ō	0		
9/16	N.Y. JETS	1	0	0	0	0.0	0	0		
9/23	at Oakland	1	1	0	0	0.0	0	0		
10/7	PHILADELPHIA	1	1	1	8	8.0	8	0		
10/11	at Tennessee	1	0	1	8	8.0	8	0		
10/21	at Cincinnati	1	0	1	7	7.0	7	0		
10/28	WASHINGTON	1	0	0	0	0.0	0	0		
11/4	at N.Y. Giants	1	1	1	7	7.0	7	0		
11/12	KANSAS CITY	1	0	2	15	7.5	9	0		
11/18	BALTIMORE	1	0	1	6	6.0	6	0		
11/25	at Cleveland	1	0	0	0	0.0	0	0		
12/2	at Baltimore	1	0	0	0	0.0	0	0		
12/9	SAN DIEGO	1	0	0	0	0.0	0	0		
12/16	at Dallas	1	1	0	0	0.0	0	0		
12/23	CINCINNATI	1	0	0	0	0.0	0	0		
12/30	CLEVELAND	1	1	0	0	0.0	0	0		
SEASON	N TOTALS	16	5	7	51	7.3	9	0		

Career Special Teams Tackles (4): 4 in '12.

Additional Statistic: Returned one kickoff for 16 yards at Dallas on 12/16/12.

#### 43 TROY POLAMALU

### S 5-10 207 10 SOUTHERN CALIFORNIA

9/9 at Denver: Started at SS and posted nine tackles...inactive due to a calf injury for the next two contests (vs. N.Y. Jets and at Oakland)...10/7 vs. Philadelphia: Made his return to the starting lineup...reinjured his calf late in the first quarter and did not return. Was inactive for the next seven games due to a calf injury (10/11 at Tennessee – 11/25 at Cleveland)...12/2 at Baltimore: Returned to the starting lineup after missing the previous seven games due to a calf injury...was part of a secondary that held the Ravens to 177 net passing yards...12/9 vs. San Diego: Tied for the most tackles (7) for the defensive backs...recorded his first pass breakup of the season...12/16 at Dallas: Recorded six tackles...12/23 vs. Cincinnati: Led the defensive backs with eight tackles...recorded a six-yard sack of QB Andy Dalton, giving him 10.0 career sacks...became the fifth defensive back to record 10.0 career sacks, since sacks became an official statistic in 1982...12/30 vs. Cleveland: Recorded an interception at the Pittsburgh 16-yard line in the first quarter...marked his 30<sup>th</sup> career interception...became just the ninth player in team history to record 30 career interceptions...the Steelers improved to 25-3 in the regular season when he records an interception.

		POLAMALU'S GAME-BY-GAME STATIS						STICS				
Date	Opponent	GP	GS	T	ΑT	TOT	Sacks	Yds	Int/Yds	PD	FF	FR
9/9	at Denver	1	1	5	4	9	0.0	0.0	0/0	0	0	0
9/16	N.Y. JETS					IN.	ACTIVE					
9/23	at Oakland					IN.	ACTIVE					
10/7	PHILADELPHIA	1	1	2	0	2	0.0	0.0	0/0	0	0	0
10/11	at Tennessee					IN.	ACTIVE					
10/21	at Cincinnati					IN.	ACTIVE					
10/28	WASHINGTON					IN.	ACTIVE					
11/4	at N.Y. Giants					IN.	ACTIVE					
11/12	KANSAS CITY					IN.	ACTIVE					
11/18	BALTIMORE					IN.	ACTIVE					
11/25	at Cleveland					IN.	ACTIVE					
12/2	at Baltimore	1	1	2	0	2	0.0	0.0	0/0	0	0	0
12/9	SAN DIEGO	1	1	5	2	7	0.0	0.0	0/0	1	0	0
12/16	at Dallas	1	1	6	0	6	0.0	0.0	0/0	0	0	0
12/23	CINCINNATI	1	1	7	1	8	1.0	6.0	0/0	1	0	0
12/30	CLEVELAND	1	1	7	1	8	0.0	0.0	1/1	2	0	0
SEASON	TOTALS	7	7	34	8	42	1.0	6.0	1/1	4	0	0
CAREER	TOTALS	130	114	549	149	698	10.0	71.0	30/362	83	7	5

Career Special Teams Tackles (29): 25 in '03 and 4 in '04.

Additional Statistics: Has returned two fumbles for touchdowns, one at Green Bay on 11/6/05 and one at Indianapolis on 9/25/11. Has two interception returns for touchdowns, one vs. Cincinnati on 10/3/04 and one vs. Cincinnati on 12/12/10.

Has one career forced fumble on special teams, which took place on 10/31/04 vs. New England.

#### **45 LEONARD POPE**

### TE 6-8 264 7 GEORGIA

9/9 at Denver: Saw action at TE and on special teams in his first career game as a Steeler...9/16 vs. N.Y. Jets: Made his first career start at TE as a Steeler and recorded his first reception as a Steeler...9/23 at Oakland: Made his second straight start at TE. Saw action at TE and on special teams in the next three contests (vs. Philadelphia, at Tennessee and at Cincinnati)...10/28 vs. Washington: Hauled in a one-yard touchdown reception on the Steelers first drive of the game...marked his first career touchdown as a Steeler...11/4 at N.Y. Giants: Saw action at TE and on special teams.





Saw action on special teams for the next five contests (vs. Kansas City, vs. Baltimore, at Cleveland, at Baltimore and vs. San Diego). Saw action at TE and on special teams for the next two games (at Dallas and vs. Cincinnati)...12/30 vs. Cleveland: Hauled in a one-yard reception in the second quarter to give the Steelers a 10-3 lead...two of his three receptions on the season went for touchdowns.

### POPE'S GAME-BY-GAME STATISTICS

				RI	ECEIVIN	G		
Date	Opponent	GP	GS	Rec	Yds	Avg	Lg	TD
9/9	Denver	1	0	0	0	0.0	0	0
9/16	N.Y. JETS	1	1	1	7	7.0	7	0
9/23	at Oakland	1	1	0	0	0.0	0	0
10/7	PHILADELPHIA	1	0	0	0	0.0	0	0
10/11	at Tennessee	1	0	0	0	0.0	0	0
10/21	at Cincinnati	1	0	0	0	0.0	0	0
10/28	WASHINGTON	1	0	1	1	1.0	1	1
11/4	at N.Y. Giants	1	0	0	0	0.0	0	0
11/12	KANSAS CITY	1	0	0	0	0.0	0	0
11/18	BALTIMORE	1	0	0	0	0.0	0	0
11/25	at Cleveland	1	0	0	0	0.0	0	0
12/2	at Baltimore	1	0	0	0	0.0	0	0
12/9	SAN DIEGO	1	0	0	0	0.0	0	0
12/16	at Dallas	1	0	0	0	0.0	0	0
12/23	CINCINNATI	1	0	0	0	0.0	0	0
12/30	CLEVELAND	1	0	1	1	1.0	1t	1
SEASON 1	OTALS	16	2	3	9	3.0	7	2
STEELERS TOTALS		16	2	3	9	3.0	7	2
CAREER 1	TOTALS	103	51	105	982	9.4	39	11

#### 53 MAURKICE POUNCEY

### C 6-4 304 3 FLORIDA

9/9 at Denver: Started at C for the third consecutive season opener...9/16 vs. N.Y. Jets: Started at C for the third consecutive home opener...helped block for QB Ben Roethlisberger to throw for 275 yards and two touchdowns...9/23 at Oakland: Started at C...helped block for a Steelers offense that scored on two touchdown drives of 80+ yards (81 and 85)...10/7 vs. Philadelphia: Started at C...helped block for a Steelers' offense that controlled the football for 33:31...10/11 at Tennessee: Started at C...left the game in the first quarter with a right leg injury and did not return...10/21 at Cincinnati: Inactive due to a right knee injury...10/28 vs. Washington: Returned to the starting lineup at C after missing one a game due to a right knee injury...was part of an offensive line that did not allow a quarterback sack...11/4 at N.Y. Giants: Helped block for the Steelers' rushing attack to gain 158 yards on the ground...11/12 vs. Kansas City: Started at C...11/18 vs. Baltimore: Served as a team captain, filling in for injured QB Ben Roethlisberger...started at C...helped block for a Steelers' offense that controlled the ball for 32:51...11/25 at Cleveland: Served as a team captain, filling in for the injured Roethlisberger...vas part of an offensive line that helped the Steelers' gain 366 total net yards...12/9 vs. San Diego: Started at C but moved to LG due to an injury to Colon...12/16 at Dallas: Started at C...helped block for Roethlisberger to throw for 339 yards and two touchdowns...12/23 vs. Cincinnati: Started at C...12/30 vs. Cleveland: Made his 45th career start on the offensive line...started at C but moved to LG due to injuries to G David DeCastro and RT Kelvin Beachum.

#### **POUNCEY'S CAREER TOTALS**

Year	Team	GP	GS
2012	Pittsburgh	15	15
CAREE	R TOTALS	45	45

### 22 CHRIS RAINEY

#### RB 5-8 178 R FLORIDA

Saw action on special teams and at running back in all 16 games...9/23 at Oakland: Had a career-best 23 receiving yards, including a career-long 14-yarder...10/7 vs. Philadelphia: Had 57 kickoff return yards, including a 44-yard return in the third quarter...10/11 at Tennessee: Had 97 kickoff return yards...recorded a then career best 49-yard kickoff return to set up a drive that ended with a field goal...recorded his first career special teams tackle...10/21 at Cincinnati: Recorded his first career touchdown (11-yard run) to put the Steelers up 24-17 in the fourth quarter...10/28 vs. Washington: Registered a career-high 26 rushing yards...converted a third-and-three with a career-long 19-yard run in the third quarter on a drive that resulted in a Steelers' touchdown...11/4 at N.Y. Giants: Registered a career-high 173 yards on five kickoff returns, marking the fifth-most kickoff return yards by a Steeler in a single game since 1941...recorded a 50-yard kickoff return to the Giants' 48-yard line in the middle of the second quarter and a career-long 68-yard kickoff return to the Giants' 35-yard line to start the second half...marked his fourth and fifth kickoff returns of at least 40 yards in his career...11/25 at Cleveland: Scored on a one-yard run just before halftime to give the Steelers a 14-13 lead...marked his second career rushing touchdown...12/2 at Baltimore: Recorded a 42-yard kickoff return to the Pittsburgh 40-yard line late in the second quarter...marked his sixth return of 40+ yards this season...12/9 vs. San Diego: Had three kickoff returns of 29+ yards, including a long of 34 yards...12/16 at Dallas: Recorded his 10th career kickoff return of 30+ yards...12/13 vs. Cincinnati: Registered two kickoff returns for 67 yards...with 989 kickoff return yards this season, he passed Rod Woodson (982 in 1989) for the third-most kickoff return yards in a single season in team history...added one special teams tackle...12/30 vs. Cleveland: Became the third Steelers' player to register at least 1,000 kickoff re





0

0

49

41

22

DECEIVING

#### **RAINEY'S GAME-BY-GAME STATISTICS**

				R	JSHING			RECEIVING					
Date	Opponent	GP	GS	Att	Yds	Avg	Lg	TD	No	Yds	Avg	Lg	TD
9/9	at Denver	1	0	2	5	2.5	7	0	1	(-1)	(-1.0)	(-1)	0
9/16	N.Y. JETS	1	0	2	3	1.5	4	0	1	5	5.0	5	0
9/23	at Oakland	1	0	2	7	3.5	5	0	2	23	11.5	14	0
10/7	PHILADELPHIA	1	0	1	0	0.0	0	0	1	6	6.0	6	0
10/11	at Tennessee	1	0	0	0	0.0	0	0	1	12	12.0	12	0
10/21	at Cincinnati	1	0	4	17	4.3	11t	1	1	8	8.0	8	0
10/28	WASHINGTON	1	0	4	26	6.5	19	0	1	(-5)	(-5.0)	(-5)	0
11/4	at N.Y. Giants	1	0	1	4	4.0	4	0	2	(-3)	(-1.5)	Ź	0
11/12	KANSAS CITY	1	0	0	0	0.0	0	0	0	0	0.0	0	0
11/18	BALTIMORE	1	0	0	0	0.0	0	0	0	0	0.0	0	0
11/25	at Cleveland	1	0	5	17	3.4	0	1	4	15	3.8	11	0
12/2	at Baltimore	1	0	0	0	0.0	0	0	0	0	0.0	0	0
12/9	SAN DIEGO	1	0	1	6	6.0	6	0	0	0	0.0	0	0
12/16	at Dallas	1	0	3	15	5.0	6	0	0	0	0.0	0	0
12/23	CINCINNATI	1	0	0	0	0.0	0	0	0	0	0.0	0	0
12/30	CLEVELAND	1	0	1	2	2.0	2	0	0	0	0.0	0	0
SEASON	N TOTALS	16	0	26	102	3.9	19	2	14	60	4.3	14	0
				PUNT F	RETURN	S			K	ICKOFI	F RETUR	NS	
Date	Opponent	No	FC	Yds	Avg	Lg	TD		No	Yds	Avg	Lg	TD
9/9	at Denver	0	0	0	0.0	Ö	0		0	0	0.0	Ö	0
9/16	N.Y. JETS	1	0	13	13.0	13	0		2	45	22.5	23	0
9/23	at Oakland	0	0	0	0.0	0	0		2	44	22.0	24	0
10/7	PHILADELPHIA	0	0	0	0.0	0	0		2	57	28.5	44	0

DITCHING

7

0

0

7.0

0.0

0.0

11/4 at N.Y. Giants 0 0 n 0.0 n 0 173 34.6 68 0 (-4) (-4.0)23 0 11/12 KANSAS CITY 1 0 0 23 23.0 11/18 BALTIMORE 0 0 0 0.0 Ó 0 36 18.0 19 0 11/25 at Cleveland 0 0 0.0 0 75 18.8 25 2 42 12/2 at Baltimore 0 0 0 0.0 0 0 61 30.5 0 0 0 0 5 22.6 34 0 12/9 SAN DIEGO 0 0.0 113 12/16 0 0 0 0.0 0 0 1 33 33.0 33 0 at Dallas CINCINNATI 67 33.5 34 12/23 0 0.0 0 2 0 n 0 27 0 12/30 **CLEVELAND** 0 0.0 0 46 23.0 **SEASON TOTALS** 1,035

0

0

0

0

3

97

122

43

32.3

30.5

21.5

Career Special Teams Tackles (2): 2 in '12.

at Tennessee

at Cincinnati

WASHINGTON

#### 33 ISAAC REDMAN

10/11

10/21

10/28

## RB 6-0 230 3 BOWIE STATE

1

0

0

0

0

0

Saw action at RB in 14 of 16 games (Inactive for two games due to a right ankle injury, at Cincinnati and vs. Washington)...9/9 at Denver: Started at RB for the first time in a season opener...9/16 vs. N.Y. Jets: Started at RB for the first time in a home opener...scored on a two-yard run late in the fourth quarter to give the Steelers a 27-10 lead...9/23 at Oakland: Led the team with 27 rushing yards...10/11 at Tennessee: Finished with a career-high four receptions for 104 yards...marked the first time a Steelers' running back recorded 100+ receiving yards in a single game since Frenchy Fuqua on 11/29/70 vs. Cleveland...11/4 at N.Y. Giants: Recorded his first career 100-yard rushing game in the regular season, tallying 147 yards on 26 carries with one touchdown...recorded 87 rushing yards in the first half, which tied him (Jerome Bettis vs. Philadelphia, 11/7/04) for the fifth-most rushing yards by a Steelers player in the first half of a regular-season contest since 2000...11/12 vs. Kansas City: Played in his 40<sup>th</sup> career contest...11/18 vs. Baltimore: Left the game in the first quarter with a concussion and did not return...12/2 at Baltimore: Recorded 43 rushing yards with a long of 24...marked the third-most rushing yards in a single game this season...12/16 at Dallas: Totaled 30 rushing yards with a long run of 22 yards...12/30 vs. Cleveland: Totaled 26 rushing yards on six carries (4.3 avg.).

REDMAN'S GAME-BY-G	SAME STATISTICS

				RI	<b>JSHING</b>			RECEIVING					
Date	Opponent	GP	GS	Att	Yds	Avg	Lg	TD	No	Yds	Avg	Lg	TD
9/9	at Denver	1	1	11	20	1.8	6	0	2	7	3.5	5	0
9/16	N.Y. JETS	1	1	12	25	2.1	13	1	1	14	14.0	14	0
9/23	at Oakland	1	1	9	27	3.0	7	0	3	24	8.0	11	0
10/7	PHILADELPHIA	1	0	13	41	3.2	13	0	0	0	0.0	0	0
10/11	at Tennessee	1	0	5	14	2.8	5	0	4	105	26.3	55	0
10/21	at Cincinnati					INA	ACTIVE						
10/28	WASHINGTON					IN/	ACTIVE						
11/4	at N.Y. Giants	1	1	26	147	5.7	28	1	2	4	2.0	4	0
11/12	KANSAS CITY	1	1	8	21	2.6	6	0	2	18	9.0	10	0
11/18	BALTIMORE	1	0	1	5	5.0	5	0	0	0	0.0	0	0





11/25	at Cleveland	1	0	2	7	3.5	5	0	1	15	15.0	15	0
12/2	at Baltimore	1	0	9	43	4.8	24	0	0	0	0.0	0	0
12/9	SAN DIEGO	1	0	2	0	0.0	0	0	0	0	0.0	0	0
12/16	at Dallas	1	0	3	30	10.0	22	0	1	14	14.0	14	0
12/23	CINCINNATI	1	0	3	4	1.3	2	0	2	32	16.0	19	0
12/30	CLEVELAND	1	0	6	26	4.3	11	0	1	11	11.0	11	0
SEASON	I TOTALS	14	5	110	410	3.7	28	2	19	244	12.8	55	0
CAREER	RTOTALS	47	6	272	1,136	4.2	28	5	46	394	8.6	55	2

Career Special Teams Tackles (3): 1 in '10 and 2 in '11.

Additional Statistics: Has five kickoff returns for 99 yards (19.8 avg.), with a long of 21 yards in the regular season.

#### **57 ADRIAN ROBINSON**

#### LB 6-1 250 R TEMPLE

Saw action on special teams for 12 games (Inactive vs. Philadelphia, at Tennessee, vs. Baltimore and vs. Cincinnati)...10/21 at Cincinnati: Left the game late in the fourth quarter with a concussion and did not return.

		ROBINSON'S GAME-BY-GAME STATISTICS										
Date	Opponent	GP	GS	T	ΑT	TOT	Sacks	Yds	Int/Yds	PD	FF	FR
9/9	at Denver	1	0	0	0	0	0.0	0.0	0/0	0	0	0
9/16	N.Y. JETS	1	0	0	0	0	0.0	0.0	0/0	0	0	0
9/23	at Oakland	1	0	0	0	0	0.0	0.0	0/0	0	0	0
10/7	PHILADELPHIA			INACTIVE								
10/11	at Tennessee						IN.	ACTIVE				
10/21	at Cincinnati	1	0	0	0	0	0.0	0.0	0/0	0	0	0
10/28	WASHINGTON	1	0	0	0	0	0.0	0.0	0/0	0	0	0
11/4	at N.Y. Giants	1	0	0	0	0	0.0	0.0	0/0	0	0	0
11/12	KANSAS CITY	1	0	0	0	0	0.0	0.0	0/0	0	0	0
11/18	BALTIMORE						IN.	ACTIVE				
11/25	at Cleveland	1	0	0	0	0	0.0	0.0	0/0	0	0	0
12/2	at Baltimore	1	0	0	0	0	0.0	0.0	0/0	0	0	0
12/9	SAN DIEGO	1	0	0	0	0	0.0	0.0	0/0	0	0	0
12/16	at Dallas	1	0	0	0	0	0.0	0.0	0/0	0	0	0
12/23	CINCINNATI						IN.	ACTIVE				
12/30	CLEVELAND	1	0	0	0	0	0.0	0.0	0/0	0	0	0
SEASON	I TOTALS	12	0	0	0	0	0.0	0.0	0/0	0	0	0

### **7 BEN ROETHLISBERGER**

QB 6-5 241 9 MIAMI (OH)

9/9 at Denver: With two passing touchdowns, he has thrown for at least one touchdown in every season opener he has started...has a total of 12 passing touchdowns in six career season openers...9/16 vs. N.Y. Jets: Improved to 6-0 in home openers as a starting QB...finished 24-of-31 for 275 yards with two touchdowns for a passer rating of 125.1...marked the 47th time in his career that he posted a 100.0+ passer rating in the regular season and recorded the highest passer rating for a Jets' opponent since Patriots' QB Tom Brady recorded a rating of 148.9 on 12/6/10...eclipsed 27,000 career passing yards to join Hall of Famer Terry Bradshaw (27,989) as the only Steelers to reach 27,000 passing yards...became just the 52<sup>nd</sup> player in NFL history to reach the 27,000-yard passing mark...completed passes to 10-of-12 eligible receivers (RB, FB, TE, WR)...9/23 at Oakland: Completed 36-of-49 passes for a season-high 384 yards and four touchdowns...the 384 yards are the seventh-most of his career and ninth-most in team history in a single game...the 49 attempts are tied for the third-most of his career in a single game...recorded his 21st 300-yard passing game in the regular season...registered four touchdown passes for the fifth time in his career, and marked the 20th time he threw for at least three touchdowns in a single game in the regular season...with 173 touchdowns, joined Terry Bradshaw (212) as the only QBs in team history to throw for at least 170 touchdowns...for the second straight week, completed passes to 10-of-12 eligible receivers (RB, FB, TE, WR)...10/7 vs. Philadelphia: Registered his 25th career fourth quarter/overtime game-winning drive in the regular season and first since 9/25/11 at Indianapolis...was 4-of-5 for 50 yards on the game-winning drive...10/11 at Tennessee: With 363 passing yards, passed Terry Bradshaw (27,989) for the most passing yards in franchise history (28,066)...connected on an 82-yard touchdown with WR Mike Wallace to put the Steelers up 10-3...marked the fourth-longest passing play of his career...marked the 12th time Roethlisberger and Wallace hooked up for a touchdown of at least 40 yards, which is a franchise record...marked the 22nd 300-yard passing game of his career in the regular season...10/21 at Cincinnati: Improved to 13-4 against the Bengals, tying Terry Bradshaw (13-9) and Warren Moon (13-7) for the most wins by a quarterback against Cincinnati since 1968...with 278 passing yards, now has 1,765 passing yards on the season, the second-most he has thrown in the first six games of a season in his career (1,887 in '09)...registered his 26th career fourth quarter/OT gamewinning drive in the regular season...finished 5-of-5 for 54 yards on the drive...10/28 vs. Washington: Registered a passer rating of 121.0, marking the 49th time he registered a passer rating of 100.0+ in a single game in the regular season...registered a quarterback rating of 120.4 in the first half, marking the fourth time this season he recorded a rating of 100.0+ in the first half...threw three touchdowns, marking the 22nd time in his career that he threw for three or more touchdowns in one game, including the postseason...recorded his 25th win in the month of October, which are the fourth-most wins among active quarterbacks (Peyton Manning 35, Tom Brady 34, Eli Manning 28)...threw for at least 150 yards in the first half for the fourth time in the last five games...now has 1,987 passing yards on the season, which is the second-most passing yards he has thrown in the first seven games he has played during any season...his three interceptions on the season are the fewest he has thrown in the first seven games in any season...11/4 at N.Y. Giants: Recorded his 27th career fourth quarter/OT game-winning drive in the regular season...registered one touchdown pass in the first half, and has thrown at least one touchdown pass in the first half in each game this season...recorded a 98.4 QB rating in the first half, and has recorded a QB rating of at least





V4-

90.0 in seven-of-eight first halves this season...connected with Wallace on a 51-yard touchdown pass early in the fourth quarter, marking the franchisebest 13th time the two have recorded a touchdown pass of at least 40 yards...including the postseason, now has 201 career passing touchdowns, becoming just the second QB (Bradshaw) in franchise history to record 200 total passing touchdowns...now has 16 touchdown passes on the season, which are the second-most he has thrown in the first eight games of any season in his career...has also thrown the fewest interceptions (4) in the first eight games of any season in his career...11/12 vs. Kansas City: Improved to 9-3 on Monday Night Football...the nine wins are the fourth-most on Monday Night Football by active guarterbacks (Tom Brady 13, Peyton Manning 12 and Drew Brees 10)...completed 9-of-18 passes for 84 yards and one touchdown before leaving the game early in the third quarter due to a shoulder injury...has thrown at least one touchdown pass in all nine games this season, marking the third time in his career that he has recorded at least one passing touchdown in the first nine games of any season (2005, 2007-2010)...with 14 rushing yards (1,002), became the third Steelers' quarterback to reach 1,000 career rushing yards (Kordell Stewart, 2,561 and Terry Bradshaw, 2,257). Was inactive due to a right shoulder injury for the next three games (vs. Baltimore, at Cleveland and at Baltimore)...12/9 vs. San Diego: Returned to the starting lineup after missing the previous three games with a right shoulder injury...threw for 285 yards and three touchdowns...became the 25th quarterback in NFL history to throw for at least 29,000 yards (29,151) and rush for at least 1,000 yards (1,033) during the regular season...reached 20 touchdown passes on the season, marking the fourth time in his career that he threw for at least 20 touchdowns during the regular season...marked the first time he has thrown 20 or more touchdowns in back-to-back seasons...tied Bradshaw (1978-1981) for the most seasons with 20 or more touchdowns (4)...marked the 23rd time he threw for three or more touchdowns in single game in the regular season...connected with Wallace on a 40-yard touchdown late in the third quarter...marked the 14th time he and Wallace connected for a touchdown of at least 40 yards, extending their franchise record...has thrown at least one touchdown pass in all 10 games he has played this season, marking the second time in his career that he has recorded at least one passing touchdown in the first 10 games he has played during the regular season (2007, 10 games)...recorded a season-high 31 rushing yards...12/16 at Dallas: Threw for 339 yards, marking the 23rd time he has thrown for 300+ yards in a regular-season game...reached 22 touchdown passes on the season, marking the third-most he has thrown in a single season in his career...12/23 vs. Cincinnati: Finished 14-of-28 for 220 yards with one touchdown and two interceptions...with 3,131 passing yards in 12 games this season, he surpassed 3,000 passing yards for the seventh straight season...12/30 vs. Cleveland: Finished 12-of-23 for 134 yards with three touchdowns for a passer rating of 120.3...registered at least three touchdown passes for the fourth time on the season, marking the second-most times he has thrown at least three touchdown passes in a single game in one season (5 in 2009 and 2007)...registered a passer rating of 120.0+ for the fourth time this season, tying for the second-most times he has recorded a rating of 120.0+ in the same regular season (5 in 2009 and 4 in 2004)...registered his 26th passing touchdown of the season, tying for the second-highest single-season total in his career and the third-most in franchise history...threw at least one touchdown pass in all 13 games played, marking the first time in his career that he recorded at least one passing touchdown in every game he played during the regular season...finished the season with the secondfewest interceptions in his career (8)...his 284 completions were the fourth-most in franchise history in a single season...recorded a first-half quarterback rating of at least 100.0 (104.9) for the fifth time this season.

L/C	DETRIBLISHERGER S GAME-DT-GAME STATISTICS
	Yds/

								Yds/					Yds	
Date	Opponent	GP	GS	Att	Cmp	Pct	Yds	Att	TD	Int	Lg	Sk	Lst	Rtg
9/9	at Denver	1	1	40	22	63.0	245	6.1	2	1	27	5	36	79.7
9/16	N.Y. JETS	1	1	31	24	77.4	275	8.9	2	0	37t	3	10	125.1
9/23	at Oakland	1	1	49	36	73.5	384	7.8	4	0	22t	1	5	123.2
10/7	PHILADELPHIA	1	1	38	22	57.9	220	5.8	1	0	20	0	0	83.2
10/11	at Tennessee	1	1	40	24	60.0	363	9.1	1	1	82t	1	7	87.8
10/21	at Cincinnati	1	1	37	27	73.0	278	7.5	1	1	31	3	14	91.9
10/28	WASHINGTON	1	1	33	24	72.7	222	6.7	3	0	27	0	0	121.0
11/4	at N.Y. Giants	1	1	30	21	70.0	216	7.2	2	1	51t	4	25	98.8
11/12	KANSAS CITY	1	1	18	9	50.0	84	4.7	1	0	20	1	3	81.7
11/18	BALTIMORE					II	NACTIVE							
11/25	at Cleveland					ll ll	NACTIVE							
12/2	at Baltimore					II	NACTIVE							
12/9	SAN DIEGO	1	1	42	22	52.4	285	6.8	3	1	40t	2	14	87.9
12/16	at Dallas	1	1	40	24	60.0	339	8.5	2	1	60	4	20	93.6
12/23	CINCINNATI	1	1	28	14	50.0	220	7.9	1	2	60t	4	35	58.6
12/30	CLEVELAND	1	1	23	15	65.2	134	5.8	3	0	16	2	13	120.3
SEASON	TOTALS	13	13	449	284	63.3	3,265	7.3	26	8	82t	30	182	97.0
CAREER	TOTALS	127	126	3,762	2,374	63.1	29,844	7.9	191	108	95t	344	2,272	92.7

Career Record as a Starter: 87-39 (.690): 13-0 (1.000) in 2004, 9-3 (.750) in '05, 7-8 (.467) in '06, 10-5 (.667) in '07, 12-4 (.750) in '08, 9-6 (.600) in '09, 9-3 (.750) in '10, 11-4 (.733) in '11, 7-6 (.538) in '12.

#### **ROETHLISBERGER'S CAREER RUSHING TOTALS**

Year	Team	Att	Yds	Avg	Lg	TD
2012	Pittsburgh	26	92	3.5	14	0
CADEE	D TOTAL C	310	1 036	2.2	21	11

Additional Statistics: Had one punt that traveled 26 yards at Cincinnati on 10/21/12 and was downed at the 11-yard line; now has four career punts, two have gone for touchbacks and two have been downed inside the opponent's 20-yard line.

#### 88 EMMANUEL SANDERS

WR 5-11 180 3 SMU

9/9 at Denver: On his first three receptions, converted third downs with catches of 13, 17 and 15 yards...9/16 vs. N.Y. Jets: Recorded receptions of 10 and 19 yards on the drive that gave the Steelers a 13-10 lead going into halftime...9/23 at Oakland: Registered three receptions for 33





yards for the second straight contest...recorded a seven-yard reception on a third-and-two in the first quarter on a drive that ended with a Pittsburgh touchdown...10/7 vs. Philadelphia: Converted a third-and-four with a seven-yard reception on the Steelers' game-winning drive...10/11 at Tennessee: Converted a third-and-eight with a 10-yard reception at the end of the third quarter...10/21 at Cincinnati: Converted a third-and-six with a 31-yard reception to the Cincinnati 45-yard line on a drive that ended in a Steelers' touchdown...10/28 vs. Washington: Finished second in the game with 56 receiving yards...converted a third-and-seven with a 15-yard reception on the Steelers' first drive of the game, a drive that resulted in a touchdown...11/4 at N.Y. Giants: Hauled in his first touchdown (four yards) of the season to put the Steelers up 7-0...registered a career-long 63-yard punt return to the Giants' 12-yard line with 12:36 left in the game...11/12 vs. Kansas City: On third-and-11 at the Steelers' 15-yard line, recorded a 31-yard reception...on the same drive, drew a 22-yard pass interference penalty on a third-and-three...the drive resulted in a field goal that put the Steelers up 13-10 early in the fourth quarter...added his first career rush for four yards...11/18 vs. Baltimore: Recorded a game high and career-high 82 yards receiving on three receptions...hauled in a career-long 37-yard reception on a third-and-two on the first possession of the third quarter...marked his third reception of the season of 30+ yards (31 at Cincinnati on 10/21 and 31 vs. Kansas City on 11/12)...11/25 at Cleveland: Made his third straight start at WR...recorded a game-high 75 receiving yards...led the team in receiving yards for two straight games for the first time in his career...12/2 at Baltimore: Tied for the team lead with five receptions for 60 yards...12/9 vs. San Diego: With two receptions for 36 yards, he has recorded at least one reception in a career-best 19 consecutive games played, including the 2011 regular and postseason...12/16 at Dallas: Left the game with a rib injury in the second quarter and did not return...did not record a reception for the first time in 19 games (regular season and postseason)...12/23 vs. Cincinnati: Converted a third-and-five with a 13-yard reception on a drive that ended in a field goal...12/30 vs. Cleveland: Led the team with 28 receiving yards...registered at least one reception in 15-of-16 games played on the season.

					SAN	DERS' G	AME-B	Y-GAME ST	ATISTICS				
				R	ECEIVIN	IG				R	USHING		
Date	Opponent	GP	GS	Rec	Yds	Avg	Lg	TD	No	Yds	Avg	Lg	TD
9/9	at Denver	1	0	4	55	13.8	17	0	0	0	0.0	0	0
9/16	N.Y. JETS	1	0	3	33	11.0	19	0	0	0	0.0	0	0
9/23	at Oakland	1	0	3	33	11.0	21	0	0	0	0.0	0	0
10/7	PHILADELPHIA	1	0	3	22	7.3	12	0	0	0	0.0	0	0
10/11	at Tennessee	1	0	4	43	10.8	22	0	0	0	0.0	0	0
10/21	at Cincinnati	1	1	2	40	20.0	31	0	0	0	0.0	0	0
10/28	WASHINGTON	1	1	3	56	18.7	27	0	0	0	0.0	0	0
11/4	at N.Y. Giants	1	0	2	20	10.0	16	1	0	0	0.0	0	0
11/12	KANSAS CITY	1	1	2	30	15.0	31	0	1	4	4.0	4	0
11/18	BALTIMORE	1	1	3	82	27.3	37	0	0	0	0.0	0	0
11/25	at Cleveland	1	1	5	75	15.0	27	0	0	0	0.0	0	0
12/2	at Baltimore	1	1	5	60	12.0	21	0	0	0	0.0	0	0
12/9	SAN DIEGO	1	1	2	36	18.0	31	0	0	0	0.0	0	0
12/16	at Dallas	1	0	0	0	0.0	0	0	0	0	0.0	0	0
12/23	CINCINNATI	1	0	1	13	13.0	13	0	0	0	0.0	0	0
12/30	CLEVELAND	1	0	2	28	14.0	16	0	0	0	0.0	0	0
SEASON		16	7	44	626	14.2	37	1	1	4	4.0	4	0
CAREER	TOTALS	40	8	94	1,290	13.7	37	5	1	4	4.0	4	0
			DIIN.	T DETII	DNG				KICKO	EE DET	IIDNIC		
Date	Opponent	No	_	T RETU Yds	_	lα	TD		KICKO			lα	TD
Date 9/9	<b>Opponent</b> at Denver	<b>No</b> 0	FC	Yds	Avg	<b>Lg</b> 0	<b>TD</b> 0		No	Yds	Avg	<b>Lg</b> 27	<b>TD</b>
9/9	at Denver	0	<b>FC</b> 0	<b>Yds</b> 0	<b>Avg</b> 0.0	0	0		<b>No</b> 1	<b>Yds</b> 27	<b>Avg</b> 27.0	27	0
9/9 9/16	at Denver N.Y. JETS		FC	Yds	<b>Avg</b> 0.0 0.0				No	Yds	<b>Avg</b> 27.0 0.0		
9/9 9/16 9/23	at Denver N.Y. JETS at Oakland	0	<b>FC</b> 0 0	<b>Yds</b> 0 0	<b>Avg</b> 0.0 0.0 0.0	0 0 0	0		<b>No</b> 1 0	<b>Yds</b> 27 0	Avg 27.0 0.0 0.0	27 0 0	0 0 0
9/9 9/16	at Denver N.Y. JETS	0 0 0 0	<b>FC</b> 0 0 0	<b>Yds</b> 0 0 0	<b>Avg</b> 0.0 0.0	0 0	0 0 0		<b>No</b> 1 0 0	Yds 27 0 0	<b>Avg</b> 27.0 0.0	27 0	0
9/9 9/16 9/23 10/11	at Denver N.Y. JETS at Oakland at Tennessee	0 0 0	<b>FC</b> 0 0 0 0 0	Yds 0 0 0 0	Avg 0.0 0.0 0.0 0.0	0 0 0	0 0 0		No 1 0 0	Yds 27 0 0	Avg 27.0 0.0 0.0 0.0	27 0 0 0	0 0 0
9/9 9/16 9/23 10/11 10/21	at Denver N.Y. JETS at Oakland at Tennessee at Cincinnati	0 0 0 0	FC 0 0 0 0 0 0 0 0	Yds 0 0 0 0	Avg 0.0 0.0 0.0 0.0 0.0	0 0 0 0	0 0 0 0		No 1 0 0 0	Yds 27 0 0 0	Avg 27.0 0.0 0.0 0.0 0.0	27 0 0 0 0	0 0 0 0
9/9 9/16 9/23 10/11 10/21 10/28	at Denver N.Y. JETS at Oakland at Tennessee at Cincinnati WASHINGTON	0 0 0 0 0	FC 0 0 0 0 0 0 0 0 0 0 0 0 0 0 0 0 0 0 0	Yds 0 0 0 0 0	Avg 0.0 0.0 0.0 0.0 0.0 0.0	0 0 0 0 0	0 0 0 0 0		No 1 0 0 0 0	Yds 27 0 0 0 0	Avg 27.0 0.0 0.0 0.0 0.0 0.0	27 0 0 0 0 0	0 0 0 0 0
9/9 9/16 9/23 10/11 10/21 10/28 11/4	at Denver N.Y. JETS at Oakland at Tennessee at Cincinnati WASHINGTON at N.Y. Giants	0 0 0 0 0 0 0 3	FC 0 0 0 0 0 0 0 0 0 0 0 0 0 0 0 0 0 0 0	Yds 0 0 0 0 0 0 0	Avg 0.0 0.0 0.0 0.0 0.0 0.0 0.0 25.3	0 0 0 0 0 0	0 0 0 0 0 0		No 1 0 0 0 0 0	Yds 27 0 0 0 0 0	Avg 27.0 0.0 0.0 0.0 0.0 0.0 0.0	27 0 0 0 0 0 0	0 0 0 0 0 0
9/9 9/16 9/23 10/11 10/21 10/28 11/4 11/12	at Denver N.Y. JETS at Oakland at Tennessee at Cincinnati WASHINGTON at N.Y. Giants KANSAS CITY	0 0 0 0 0 0 0 3	FC 0 0 0 0 0 0 0 0 0 0 0 0 0 0 0 0 0 0 0	Yds 0 0 0 0 0 0 76 0	Avg 0.0 0.0 0.0 0.0 0.0 0.0 25.3 0.0	0 0 0 0 0 0 63	0 0 0 0 0 0		No 1 0 0 0 0 0 0	Yds 27 0 0 0 0 0 0 20	Avg 27.0 0.0 0.0 0.0 0.0 0.0 0.0 0.0	27 0 0 0 0 0 0 0	0 0 0 0 0 0
9/9 9/16 9/23 10/11 10/21 10/28 11/4 11/12 11/18	at Denver N.Y. JETS at Oakland at Tennessee at Cincinnati WASHINGTON at N.Y. Giants KANSAS CITY BALTIMORE	0 0 0 0 0 0 0 3	FC 0 0 0 0 0 0 0 0 0 0 3	Yds 0 0 0 0 0 0 76 0 12	Avg 0.0 0.0 0.0 0.0 0.0 0.0 25.3 0.0 4.0	0 0 0 0 0 0 63 0 7	0 0 0 0 0 0 0		No 1 0 0 0 0 0 0 0	Yds 27 0 0 0 0 0 0 20 0	Avg 27.0 0.0 0.0 0.0 0.0 0.0 0.0 0.0 0.0	27 0 0 0 0 0 0 0 0	0 0 0 0 0 0 0
9/9 9/16 9/23 10/11 10/21 10/28 11/4 11/12 11/18 11/25	at Denver N.Y. JETS at Oakland at Tennessee at Cincinnati WASHINGTON at N.Y. Giants KANSAS CITY BALTIMORE at Cleveland	0 0 0 0 0 0 0 3 0 3 3	FC 0 0 0 0 0 0 0 0 0 3 6	Yds 0 0 0 0 0 76 0 12 5	Avg 0.0 0.0 0.0 0.0 0.0 0.0 25.3 0.0 4.0 1.7	0 0 0 0 0 0 63 0 7 8	0 0 0 0 0 0 0 0		No 1 0 0 0 0 0 0 0	Yds 27 0 0 0 0 0 0 20 0 0 0 0 0 0 0 0 0 0 0	Avg 27.0 0.0 0.0 0.0 0.0 0.0 0.0 0.0 0.0 0.0	27 0 0 0 0 0 0 0 0 0	0 0 0 0 0 0 0 0
9/9 9/16 9/23 10/11 10/21 10/28 11/4 11/12 11/18 11/25 12/2	at Denver N.Y. JETS at Oakland at Tennessee at Cincinnati WASHINGTON at N.Y. Giants KANSAS CITY BALTIMORE at Cleveland at Baltimore	0 0 0 0 0 0 3 0 3 3	FC 0 0 0 0 0 0 0 0 0 0 3 6 0	Yds 0 0 0 0 0 76 0 12 5	Avg 0.0 0.0 0.0 0.0 0.0 0.0 25.3 0.0 4.0 1.7	0 0 0 0 0 0 63 0 7 8	0 0 0 0 0 0 0 0		No 1 0 0 0 0 0 0 0 0	Yds 27 0 0 0 0 0 0 0 0 0 0 0 0 0 0 0 0 0 0	Avg 27.0 0.0 0.0 0.0 0.0 0.0 0.0 0.0 0.0 0.0	27 0 0 0 0 0 0 0 0 0	0 0 0 0 0 0 0 0
9/9 9/16 9/23 10/11 10/21 10/28 11/4 11/12 11/18 11/25 12/2 12/9	at Denver N.Y. JETS at Oakland at Tennessee at Cincinnati WASHINGTON at N.Y. Giants KANSAS CITY BALTIMORE at Cleveland at Baltimore SAN DIEGO	0 0 0 0 0 0 0 3 0 3 3 0	FC 0 0 0 0 0 0 0 0 0 0 0 0 0 0 0 0 0 0 0	Yds 0 0 0 0 0 76 0 12 5 0 0	Avg 0.0 0.0 0.0 0.0 0.0 0.0 25.3 0.0 4.0 1.7 0.0 0.0	0 0 0 0 0 63 0 7 8 0	0 0 0 0 0 0 0 0		No 1 0 0 0 0 0 0 0 0 0	Yds 27 0 0 0 0 0 0 0 0 0 0 0 0 0 0 0 0 0 0	Avg 27.0 0.0 0.0 0.0 0.0 0.0 0.0 0.0 0.0 0.0	27 0 0 0 0 0 0 0 0 0 0 0	0 0 0 0 0 0 0 0
9/9 9/16 9/23 10/11 10/21 10/28 11/4 11/12 11/18 11/25 12/2 12/9 12/16	at Denver N.Y. JETS at Oakland at Tennessee at Cincinnati WASHINGTON at N.Y. Giants KANSAS CITY BALTIMORE at Cleveland at Baltimore SAN DIEGO at Dallas	0 0 0 0 0 0 3 0 3 3 0	FC 0 0 0 0 0 0 0 0 0 0 0 0 0 0 0 0 0 0 0	Yds 0 0 0 0 0 0 0 76 0 12 5 0 0 0 0 0	Avg 0.0 0.0 0.0 0.0 0.0 0.0 25.3 0.0 4.0 1.7 0.0 0.0	0 0 0 0 0 0 63 0 7 8 0	0 0 0 0 0 0 0 0 0		No 1 0 0 0 0 0 0 0 0 0	Yds 27 0 0 0 0 0 0 0 0 0 0 0 0 0 0 0 0 0 0	Avg 27.0 0.0 0.0 0.0 0.0 0.0 0.0 0.0 0.0 0.0	27 0 0 0 0 0 0 0 0 0 0	0 0 0 0 0 0 0 0 0
9/9 9/16 9/23 10/11 10/21 10/28 11/4 11/12 11/18 11/25 12/2 12/9 12/16 12/23	at Denver N.Y. JETS at Oakland at Tennessee at Cincinnati WASHINGTON at N.Y. Giants KANSAS CITY BALTIMORE at Cleveland at Baltimore SAN DIEGO at Dallas CINCINNATI CLEVELAND	0 0 0 0 0 0 3 0 3 3 0 0	FC 0 0 0 0 0 0 0 0 0 0 0 0 0 0 0 0 0 0 0	Yds 0 0 0 0 0 0 0 76 0 12 5 0 0 0 0 0 0 0 0	Avg 0.0 0.0 0.0 0.0 0.0 0.0 0.0 25.3 0.0 4.0 1.7 0.0 0.0 0.0 0.0	0 0 0 0 0 0 63 0 7 8 0 0	0 0 0 0 0 0 0 0 0		No 1 0 0 0 0 0 0 0 0 0 0	Yds 27 0 0 0 0 0 0 0 0 0 0 0 0 0 0 0 0 0 0	Avg 27.0 0.0 0.0 0.0 0.0 0.0 0.0 0.0 0.0 0.0	27 0 0 0 0 0 0 0 0 0 0 0	0 0 0 0 0 0 0 0 0

Career Special Teams Tackles (14): 12 in '10 and 2 in '11.

Additional Statistics: Completed his first career pass against the Seahawks on 9/18/11, a 15-yarder to WR Hines Ward...recorded his first career fumble recovery on special teams vs. Cincinnati (12/4/11)...was sacked on a pass attempt for a loss of seven yards versus Washington on 10/28/12.





#### 51 SEAN SPENCE

LB 5-11 231 R MIAMI

Placed on Reserve/Injured List on August 31, 2012 with a knee injury.

#### SPENCE'S GAME-BY-GAME STATISTICS

Date	Opponent	GP	GS	T	ΑT	TOT	Sacks	Yds	Int/Yds	PD	FF	FR
2012	SEASON					RI	ESERVE/I	NJURED	LIST			
SEASO	N TOTALS	0	0	0	0	0	0.0	0.0	0/0	0	0	0
CARFFI	R TOTALS	0	0	0	0	0	0.0	0.0	0/0	0	0	0

#### 78 MAX STARKS

OT 6-8 345 9 FLORIDA

9/9 at Denver: Started at LT....9/16 vs. N.Y. Jets: Started on the offensive line for the fifth time in a home opener...helped block for a Steelers offense that controlled the ball for 36:36....9/23 at Oakland: Started at LT...helped block for QB Ben Roethlisberger to throw for a season-high 384 yards and four touchdowns...10/7 vs. Philadelphia: Started at LT...was part of an offensive line that blocked for Steelers' scoring drives of 75, 77 and 79 yards...10/11 at Tennessee: Started at LT...was part of an offensive line that allowed only one sack in 40 pass attempts...10/21 at Cincinnati: Started at LT...was part of an offensive line that helped block for a Steelers rushing attack that gained 140 yards on the ground...11/4 at N.Y. Giants: Started at LT...helped pave the way for RB Isaac Redman to record his first ever 100-yard rushing performance (147 yards) in the regular season...helped block for the Steelers' rushing attack to gain 158 yards on the ground...11/12 vs. Kansas City: Started at LT...11/18 vs. Baltimore: Made his 10<sup>th</sup> straight start at LT...helped block for a Steelers' rushing attack that gained 134 yards on the ground...11/25 at Cleveland: Started at LT...was part of an offensive line that allowed only one sack in 34 pass attempts...12/2 at Baltimore: Started at LT...helped block for a Steelers' offense that controlled the ball for 34:21...12/9 vs. San Diego: Started at LT...12/16 at Dallas: Started at LT...helped block fort a Steelers' offense that scored on three touchdown drives of 60+ yards...12/23 vs. Cincinnati: Made his 95<sup>th</sup> career start on the offensive line, starting at LT...12/30 vs. Cleveland: Started at LT...helped block for Roethlisberger to throw for three touchdowns.

#### STARKS' CAREER TOTALS

Year	Team	GP	GS
2012	Pittsburgh	16	16
CAREE	R TOTALS	123	96

### **6 SHAUN SUISHAM**

K 6-0 200 7 BOWLING GREEN

9/9 at Denver: Converted field goals of 21 and 35 yards...9/16 vs. N.Y. Jets: Connected on both attempts from 45 yards...made two field goals of 40+ yards for the first time since 10/23/11 at Arizona...9/23 at Oakland: Made his only attempt from 33 yards out...added one special teams stop...10/7 vs. Philadelphia: Named AFC Special Teams Player of the Week for his Week 5 performance and for the first time since Week 9 of the 2007 season while playing for the Washington Redskins...made all three attempts (20, 34, 34)...nailed a 34-yarder as time expired to give the Steelers a 16-14 victory...marked his fifth game-winning field goal and third as a Steeler...last came on 9/25/11 at Indianapolis (38 yards)...10/11 at Tennessee: Was three-of-four on field goal attempts, suffering his first miss of the season...made a 52-yarder in the fourth guarter to tie his career long (at St. Louis 12/24/06)...10/21 at Cincinnati: Made all three attempts (42, 47, 42), marking the first time that he made at least three field goals of 40+ yards in the same game since 11/28/10 at Buffalo (4-4)...10/28 vs. Washington: Converted on both field goal attempts (48, 27)...11/4 at N.Y. Giants: Connected on his only attempt (30) yards as the halftime whistle sounded to cut the Giants' lead 14-10...11/12 vs. Kansas City: Connected on a 23-yard field goal with 14:05 remaining in overtime to give the Steelers a 16-13 victory...marked the sixth game-winning field goal of his career, second of this season and fourth as a member of the Steelers...connected on all three attempts (35, 31, 23)...surpassed 600 total career points...added a special teams stop...11/18 vs. Baltimore: Connected on his only attempt of 22 yards...11/25 at Cleveland: Was a perfect two-for-two on PATs...12/2 at Baltimore: Named AFC Special Teams Player of the Week for his Week 13 performance...marked the second time this season that he won the award, a career first...connected on a 42-yard field goal as time expired to give the Steelers a 23-20 win...marked the seventh game-winning field goal of his career, third this season and fifth as a Steeler...connected on all three attempts, extending his streak to 13 straight field goals made...12/9 vs. San Diego: Connected on a 49-yard field goal on his first and only attempt of the game...has now made 14-straight field goals, the second-longest streak of his career...12/16 at Dallas: Connected on his only attempt of the game (32 yards), which gives him 15 consecutive field goals made...ties the longest streak of his career (15, 12/28/08 thru 11/22/09 with Washington)...12/23 vs. Cincinnati: Connected on a 40-yard field goal in the third quarter to tie the game 10-10...12/30 vs. Cleveland: Connected on his only attempt of the game (41 yards)...finished the season a perfect 19-for-19 on FGs between 30-49 yards.

#### SUISHAM'S GAME-BY-GAME STATISTICS

SCORING	}											
Date	Opponent	G	FG	FGA	Pct	Lg	Blk	ΧP	XPA	Pct	Blk	Pts
9/9	at Denver	1	2	2	1.00	35	0	1	1	1.00	0	7
9/16	N.Y. JETS	1	2	2	1.00	45	0	3	3	1.00	0	9
9/23	at Oakland	1	1	1	1.00	33	0	4	4	1.00	0	7
10/7	PHILADELPHIA	1	3	3	1.00	34	0	1	1	1.00	0	10
10/11	at Tennessee	1	3	4	0.75	52	0	2	2	1.00	0	11
10/21	at Cincinnati	1	3	3	1.00	47	0	1	1	1.00	0	10
10/28	WASHINGTON	1	2	2	1.00	48	0	3	3	1.00	0	9
11/4	at N.Y. Giants	1	1	1	1.00	30	0	3	3	1.00	0	6
11/12	KANSAS CITY	1	3	3	1.00	35	0	1	1	1.00	0	10





44/40	DALTIMODE		4	4	4.00	00	^	4	4	4.00	0	
11/18	BALTIMORE	1 1	1	1	1.00 .000	22	0	1 2	1 2	1.00 1.00	0	4
11/25	at Cleveland	1	0	0		0	-				0	2
12/2	at Baltimore	1	3	3	1.00	46	0	2	2	1.00	0	11
12/9	SAN DIEGO	1	1	1	1.00	49	0	3	3	1.00	0	6
12/16	at Dallas	1	1	1	1.00	32	0	3	3	1.00	0	6
12/23	CINCINNATI	1	1	3	.333	40	0	1	1	1.00	0	4
12/30	CLEVELAND	1	1	1	1.00	41	0	3	3	1.00	0	6
SEASON		16	28	31	.903	52	0	34	34	1.00	0	118
	RS TOTALS	39	65	77	.844	52	1	89	89	1.00	0	284
CAREER	TOTALS	96	152	187	.813	52	2	190	192	.990	0	646
FIELD GO	DALS											
Date	Opponent	1-19	Pct	20-29	Pct	30-39	Pct	40-49	Pct	50+	Pct	
9/9	at Denver	0-0	.000	1-1	1.00	1-1	1.00	0-0	.000	0-0	.000	
9/16	N.Y. JETS	0-0	.000	0-0	.000	0-0	.000	2-2	1.00	0-0	.000	
9/23	at Oakland	0-0	.000	0-0	.000	1-1	1.00	0-0	.000	0-0	.000	
10/7	PHILADELPHIA	0-0	.000	1-1	1.00	2-2	1.00	0-0	.000	0-0	.000	
10/11	at Tennessee	0-0	.000	2-2	1.00	0-0	.000	0-0	.000	1-2	.500	
10/21	at Cincinnati	0-0	.000	0-0	.000	0-0	.000	3-3	.000	0-0	.000	
10/28	WASHINGTON	0-0	.000	1-1	1.00	0-0	.000	1-1	1.00	0-0	.000	
11/4	at N.Y. Giants	0-0	.000	0-0	.000	1-1	.000	0-0	.000	0-0	.000	
11/12	KANSAS CITY	0-0	.000	1-1	1.00	2-2	1.00	0-0	.000	0-0	.000	
11/18	BALTIMORE	0-0	.000	1-1	1.00	0-0	.000	0-0	.000	0-0	.000	
11/25	at Cleveland	0-0	.000	0-0	.000	0-0	.000	0-0	.000	0-0	.000	
12/2	at Baltimore	0-0	.000	0-0	.000	0-0	.000	3-3	1.00	0-0	.000	
12/9	SAN DIEGO	0-0	.000	0-0	.000	0-0	.000	1-1	1.00	0-0	.000	
12/16	at Dallas	0-0	.000	0-0	.000	1-1	.000	0-0	.000	0-0	.000	
12/23	CINCINNATI	0-0	.000	0-1	.000	0-0	.000	1-1	1.00	0-1	.000	
12/30	CLEVELAND	0-0	.000	0-0	.000	0-0	.000	1-1	1.00	0-0	.000	
SEASON	TOTALS	0-0	.000	7-8	1.00	8-8	1.00	11-11	1.00	1-3	.333	
	RS TOTALS	3-3	1.00	19-20	.950	15-17	.882	26-32	.813	2-5	.400	
CAREER	TOTALS	3-3	1.00	49-51	.961	41-50	.820	54-69	.783	5-14	.357	

**Special Teams Tackles (19):** 1 in '06, 5 in '07, 4 in '08, 1 in '09, 2 in '10, 5 in '11 and 1 in '12.

Additional Statistics: Has four career game-winning field goals, two of them coming as a member of the Steelers: a 41-yarder at Buffalo in OT on 11/28/10 and a 38-yarder at Indianapolis on 9/25/11...had one rushing attempt on a fake field goal at New York against the Giants on 11/4/12 and was stopped for a one-yard loss.

### **55 STEVENSON SYLVESTER**

### LB 6-2 231 3 UTAH

Saw action on special teams in 10 games...inactive the first three games due to a knee injury (at Denver, vs. N.Y. Jets and at Oakland)...inactive for three games due to a hamstring injury (Weeks 9-11, at N.Y. Giants, vs. Kansas City and vs. Baltimore)...12/9 vs. San Diego: Tallied one special teams tackle.

					SYLVE	STER'S	GAME-	BY-GAI	ME STATIS	STICS		
Date	Opponent	GP	GS	Т	ΑT		Sacks	Yds	Int/Yds	PD	FF	FR
9/9	at Denver					IN/	ACTIVE					
9/16	N.Y. JETS					IN/	ACTIVE					
9/23	at Oakland					IN/	ACTIVE					
10/7	PHILADELPHIA	1	0	0	0	0	0.0	0.0	0/0	0	0	0
10/11	at Tennessee	1	0	0	0	0	0.0	0.0	0/0	0	0	0
10/21	at Cincinnati	1	0	0	0	0	0.0	0.0	0/0	0	0	0
10/28	WASHINGTON	1	0	0	0	0	0.0	0.0	0/0	0	0	0
11/4	at N.Y. Giants					INA	ACTIVE					
11/12	KANSAS CITY					IN/	ACTIVE					
11/18	BALTIMORE					INA	ACTIVE					
11/25	at Cleveland	1	0	0	0	0	0.0	0.0	0/0	0	0	0
12/2	at Baltimore	1	0	0	0	0	0.0	0.0	0/0	0	0	0
12/9	SAN DIEGO	1	0	0	0	0	0.0	0.0	0/0	0	0	0
12/16	at Dallas	1	0	0	0	0	0.0	0.0	0/0	0	0	0
12/23	CINCINNATI	1	0	0	0	0	0.0	0.0	0/0	0	0	0
12/30	CLEVELAND	1	0	0	0	0	0.0	0.0	0/0	0	0	0
SEASON 1	TOTALS	10	0	0	0	0	0.0	0.0	0/0	0	0	0
CAREER 1	TOTALS	41	1	3	2	5	0.0	0.0	0/0	0	0	0

Career Special Teams Tackles (23): 14 in '10, 8 in '11 and 1 in '12.

Career Special Teams Forced Fumbles (2): 1 at Tennessee on 9/19/10 and 1 vs. Cincinnati on 12/4/11.





#### 95 ALAMEDA TA'AMU

NT 6-2 348 R WASHINGTON

Signed to the active roster from the practice squad on December 29, 2012...signed to the practice squad on November 14, 2012...released on November 12, 2012...reinstated from the team's Reserve/Suspended List on October 29, 2012...placed on the team's Reserve/Suspended List on October 16, 2012...inactive for the first five contests (at Denver, vs. N.Y. Jets, at Oakland, vs. Philadelphia and at Tennessee)...served his two-game team suspension (at Cincinnati and vs. Washington)...inactive for the next contest (at N.Y. Giants)...inactive for the regular-season finale vs. Cleveland.

		TA'AMU'S GAME-BY-GAME STATISTICS										
Date	Opponent	GP	GS	T	ΑT	TOT S	Sacks	Yds	Int/Yds	PD	FF	FR
9/9	at Denver					INA	ACTIVE					
9/16	N.Y. JETS					INA	CTIVE					
9/23	at Oakland					INA	ACTIVE					
10/7	PHILADELPHIA					INA	CTIVE					
10/11	at Tennessee					INA	CTIVE					
10/21	at Cincinnati				RI	ESERVED.	/SUSPEN	NDED LIS	ST			
10/28	WASHINGTON				RI	ESERVED.	/SUSPEN	NDED LIS	ST			
11/4	at N.Y. Giants					INA	ACTIVE					
11/12	KANSAS CITY					NOT W	ITH TEA	M				
11/18	BALTIMORE					PRACT	ICE SQU	IAD				
11/25	at Cleveland					PRACT	ICE SQU	IAD				
12/2	at Baltimore					PRACT	ICE SQU	IAD				
12/9	SAN DIEGO					PRACT	ICE SQU	IAD				
12/16	at Dallas					PRACT	ICE SQU	IAD				
12/23	CINCINNATI					PRACT	ICE SQU	IAD				
12/30	CLEVELAND					INA	CTIVE					
SEASON	TOTALS	0	0	0	0	0	0.0	0.0	0/0	0	0	0

#### 24 IKE TAYLOR

#### CB 6-2 195 10 LA-LAFAYETTE

Placed on the Reserve/Injured list on December 26, 2012 due to a right ankle injury...started the first 12 contests at RCB...9/16 vs. N.Y. Jets: Had a team high two pass breakups...10/7 vs. Philadelphia: Was part of a secondary that held QB Michael Vick to 175 passing yards...tied for the team-high with five tackles...10/11 at Tennessee: Finished second on the team with two pass breakups...10/21 at Cincinnati: Was part of a secondary that held A.J. Green to a season-low one reception for eight yards...10/28 vs. Washington: Played in his 130th consecutive game...1/4 at N.Y. Giants: Named AFC Defensive Player of the Week for his Week 9 performance...recorded an interception off of QB Eli Manning in the first quarter...marked his 14th career interception during the regular season and first since 12/4/11 vs. Cincinnati...11/12 vs. Kansas City: Started his 115th career contest...was part of a secondary that allowed only 11 completions by QB Matt Cassel...11/18 vs. Baltimore: Led a secondary that held WR Torrey Smith to just one reception for seven yards...tied a season-high with five tackles...11/25 at Cleveland: Was part of a secondary that held the Browns to 130 net passing yards...12/2 at Baltimore: Extended his NFL-best streak for consecutive games played at cornerback (135)...left the game in the first quarter with a right ankle injury and did not return...12/9 vs. San Diego: Inactive due to a right ankle injury, snapping an NFL-best streak of 135 consecutive games played. Inactive for the next two games due to a right ankle injury (at Dallas and vs. Cincinnati).

		TAYLOR'S GAME-BY-GAME STATISTICS										
Date	Opponent	GP	GS	T	ΑT	TOT	Sacks	Yds	Int/Yds	PD	FF	FR
9/9	at Denver	1	1	1	1	2	0.0	0.0	0/0	1	0	0
9/16	N.Y. JETS	1	1	0	0	0	0.0	0.0	0/0	2	0	0
9/23	at Oakland	1	1	4	1	5	0.0	0.0	0/0	0	0	0
10/7	PHILADELPHIA	1	1	4	1	5	0.0	0.0	0/0	0	0	0
10/11	at Tennessee	1	1	5	0	5	0.0	0.0	0/0	2	0	0
10/21	at Cincinnati	1	1	1	2	3	0.0	0.0	0/0	1	0	0
10/28	WASHINGTON	1	1	1	1	2	0.0	0.0	0/0	1	0	0
11/4	at N.Y. Giants	1	1	4	1	5	0.0	0.0	1/3	1	0	0
11/12	KANSAS CITY	1	1	1	0	1	0.0	0.0	0/0	1	0	0
11/18	BALTIMORE	1	1	4	1	5	0.0	0.0	0/0	2	0	0
11/25	at Cleveland	1	1	2	0	2	0.0	0.0	0/0	2	0	0
12/2	at Baltimore	1	1	0	0	0	0.0	0.0	0/0	1	0	0
12/9	SAN DIEGO					II.	NACTIVE					
12/16	at Dallas					II.	NACTIVE					
12/23	CINCINNATI					II.	NACTIVE					
12/30	CLEVELAND					RESER	VE/INJUR	ED				
SEASON	TOTALS	12	12	27	8	35	0.0	0.0	1/3	14	0	0
CAREER	TOTALS	153	119	473	93	566	3.0	29.0	14/151	140	2	4

Career Special Teams Tackles (63): 18 in 2003, 8 in '04, 8 in '05, 10 in '06, 1 in '07, 5 in '08, 2 in '09, 9 in '10 and 2 in '11. Additional Statistics: Recovered a fumble on special teams in 2006.





### 94 LAWRENCE TIMMONS

LB 6-1 234 6 FLORIDA STATE

Started all 16 contests at RILB...9/16 vs. N.Y. Jets: Finished second on the team with six tackles...9/23 at Oakland: Led the team with nine tackles...10/7 vs. Philadelphia: Tied the team and game high with two tackles for a loss...forced a fumble on QB Michael Vick that was recovered by LB Larry Foote at the Eagles' 34-yard line...marked his first forced fumble of the season, the eighth of his career and first since 1/2/11 at Cleveland...10/11 at Tennessee: Intercepted QB Matt Hasselbeck in the fourth quarter and returned it four yards to the Tennessee 48-yard line, which set up a Steelers field goal...marked his fifth career interception and first of the season...10/21 at Cincinnati: Had a team-high 10 tackles...10/28 vs. Washington: Led the linebackers with three QB pressures...11/4 at N.Y. Giants: Tied LB Larry Foote (7) for the team lead in tackles for linebackers...registered an 11-yard sack on QB Eli Manning on third down to force a punt early in the fourth quarter...marked his 18th career sack in the regular season...11/12 vs. Kansas City: Intercepted QB Matt Cassel on a second-and-six and returned it 23 yards to the Chiefs' five-yard line on the Chiefs' second play in overtime to set up K Shaun Suisham's game-winning kick...marked his sixth career interception in the regular season and second of the season...11/18 vs. Baltimore: Tied for the team-high with 10 tackles...was part of a defense that held the Ravens to 3-of-14 on third downs...11/25 at Cleveland: On the first drive of the game, intercepted QB Brandon Weeden's pass off DE Brett Keisel's deflection and returned it 53 yards for a touchdown...now has a career-high three interceptions on the season...tied for the team high with 13 tackles with S Ryan Clark...marked the first time he recorded 10+ tackles in back-to-back weeks since 2010 (Weeks 1-4, 6)...12/2 at Baltimore: Led the linebackers with eight tackles and two QB pressures...was part of a defense that held the Ravens to 3-of-11 (27%) on third downs...12/9 vs. San Diego: Recorded a career-high 17 tackles...marked the most tackles by a Steelers player since LB James Farrior had 17 on December 3, 2006 vs. Tampa Bay... 12/16 at Dallas: Registered a sack on QB Tony Romo for a 13-yard loss in the third quarter, giving him two sacks on the season and 19.0 for his career...led the linebackers with seven tackles...12/23 vs. Cincinnati: Led the team with 10 tackles...registered two sacks on QB Andy Dalton, marking his fifth career game with at least two sacks, and first since 10/17/10 vs. Cleveland...marked his second career two-sack game against the Bengals (10/19/08 at Cincinnati)...marked the fourth time he registered at least one sack in back-to-back weeks, and the first time since Weeks 16-17 of the 2011 season...12/30 vs. Cleveland: Recorded two sacks on consecutive plays with less than two minutes remaining in the game...the first was an eight-yard loss on a third-and-one...the second was a sack and forced fumble...marked his second forced fumble of the season and ninth of his career...tied for the team lead with six sacks on the season, which are the second-most sacks he recorded in any regular season...registered two or more sacks in back-to-back games for the first time in his career.

		TIMMONS' GAME-BY-GAME STATISTICS										
Date	Opponent	GP	GS	T	ΑT	TOT	Sacks	Yds	Int/Yds	PD	FF	FR
9/9	at Denver	1	1	3	2	5	0.0	0.0	0/0	0	0	0
9/16	N.Y. JETS	1	1	5	1	6	0.0	0.0	0/0	1	0	0
9/23	at Oakland	1	1	5	4	9	0.0	0.0	0/0	0	0	0
10/7	PHILADELPHIA	1	1	5	0	5	0.0	0.0	0/0	0	1	0
10/11	at Tennessee	1	1	5	3	8	0.0	0.0	1/4	0	0	0
10/21	at Cincinnati	1	1	6	4	10	0.0	0.0	0/0	0	0	0
10/28	WASHINGTON	1	1	3	1	4	0.0	0.0	0/0	0	0	0
11/4	at N.Y. Giants	1	1	4	3	7	1.0	11.0	0/0	0	0	0
11/12	KANSAS CITY	1	1	4	3	7	0.0	0.0	1/23	2	0	0
11/18	BALTIMORE	1	1	5	5	10	0.0	0.0	0/0	0	0	0
11/25	at Cleveland	1	1	9	4	13	0.0	0.0	1/53t	0	0	0
12/2	at Baltimore	1	1	4	4	8	0.0	0.0	0/0	0	0	0
12/9	SAN DIEGO	1	1	14	3	17	0.0	0.0	0/0	0	0	0
12/16	at Dallas	1	1	6	1	7	1.0	13.0	0/0	0	0	0
12/23	CINCINNATI	1	1	8	2	10	2.0	11.0	0/0	0	0	0
12/30	CLEVELAND	1	1	7	1	8	2.0	16.0	0/0	0	1	1
SEASON	TOTALS	16	16	93	41	134	6.0	51.0	3/80	3	2	1
CAREER	TOTALS	94	62	379	154	533	23.0	184.0	7/174	23	9	5

Career Special Teams Tackles (33): 12 in '07, 7 in '08, 5 in '09, 4 in '10 and 5 in '11.

Additional Statistics: Recovered a fumble on special teams in 2007 and forced a fumble on special teams in 2011.

#### 30 DEMARCUS VAN DYKE

CB 6-1 178 2 MIAMI

Placed on the team's Reserve/Injured List on December 18, 2012 with a shoulder injury...saw action on special teams in nine games (Inactive vs. Washington, vs. Kansas City, vs. Baltimore, at Cleveland and at Baltimore)...9/9 at Denver: On his first snap as a Steeler, downed a punt on the Broncos' one-yard line...10/21 at Cincinnati: Recorded a career-high two special teams tackles...12/9 vs. San Diego: Recorded one tackle on special teams...12/16 at Dallas: Saw action on special teams...left the game in the first quarter with a right shoulder injury and did not return.

					VANI	DYKE'S	GAME-	BY-GAN	IE STATIS	STICS									
Date	Opponent	GP	GS	T	ΑT	TOT	Sacks	Yds	Int/Yds	PD	FF	FR							
9/9	at Denver	1	0	0	0	0	0.0	0.0	0/0	0	0	0							
9/16	N.Y. JETS	1	0	0	0	0	0.0	0.0	0/0	0	0	0							
9/23	at Oakland	1	0	0	0	0	0.0	0.0	0/0	0	0	0							
10/7	PHILADELPHIA	1	0	0	0	0	0.0	0.0	0/0	0	0	0							
10/11	at Tennessee	1	0	0	0	0	0.0	0.0	0/0	0	0	0							
10/21	at Cincinnati	1	0	0	0	0	0.0	0.0	0/0	0	0	0							
10/28	WASHINGTON					ll ll	NACTIVE												
11/4	at N.Y. Giants	1	0	0	0	0	0.0	0.0	0/0	0	0	0							





11/12	KANSAS CITY		INACTIVE											
11/18	BALTIMORE		INACTIVE											
11/25	at Cleveland		INACTIVE											
12/2	at Baltimore		INACTIVE											
12/9	SAN DIEGO	1	0	0	0	0	0.0	0.0	0/0	0	0	0		
12/16	at Dallas	1	1 0 0 0 0 0.0 0.0 0/0 0											
12/23	CINCINNATI					RESERV	E/INJUR	ED						
12/30	CLEVELAND					RESERV	E/INJUR	ED						
SEASON	TOTALS	9	0	0	0	0	0.0	0.0	0/0	0	0	0		
STEELER	S TOTALS	9	0	0	0	0	0.0	0.0	0/0	0	0	0		
CAREER	TOTALS	23	4	10	1	11	0.0	0.0	1/2	4	0	0		

Career Special Teams Tackles (5): 2 in '11 and 3 in '12.

Additional Statistic: Recovered his first career fumble on special teams on 11/20/11 at Minnesota.

#### 35 JOSH VICTORIAN

### CB 5-10 190 1 LOUISIANA TECH

Added to the active roster on December 8, 2012...signed to the practice squad on December 4, 2012...released on November 28, 2012...signed to the practice squad on September 1, 2012...released on August 31, 2012...12/9 vs. San Diego: Saw action in the secondary and on special teams in his first career contest...added one special teams tackle...12/16 at Dallas: Started at RCB, marking his first career start in only his second career game...recorded the first five tackles and pass breakup of his career...12/23 vs. Cincinnati: Saw action at CB and on special teams in his third career game...had a career-high two pass breakups...12/30 vs. Cleveland: Tied his career high with five tackles.

		VICTORIAN'S GAME-BY-GAME STATISTICS												
Date	Opponent	GP	GS	T	ΑT	TOT	Sacks	Yds	Int/Yds	PD	FF	FR		
9/9	at Denver				PR	ACTICE	SQUAD							
9/16	N.Y. JETS				PR	ACTICE	SQUAD							
9/23	at Oakland				PR	ACTICE	SQUAD							
10/7	PHILADELPHIA				PR	ACTICE	SQUAD							
10/11	at Tennessee				PR	ACTICE	SQUAD							
10/21	at Cincinnati				PR	ACTICE	SQUAD							
10/28	WASHINGTON				PR	ACTICE	SQUAD							
11/4	at N.Y. Giants				PR	ACTICE	SQUAD							
11/12	KANSAS CITY				PR	ACTICE	SQUAD							
11/18	BALTIMORE						SQUAD							
11/25	at Cleveland				NC	T WITH	1 TEAM							
12/2	at Baltimore				PR	ACTICE	SQUAD							
12/9	SAN DIEGO	1	0	0	0	0	0.0	0.0	0/0	1	0	0		
12/16	at Dallas	1	1	5	0	5	0.0	0.0	0/0	1	0	0		
12/23	CINCINNATI	1	0	0	0	0	0.0	0.0	0/0	2	0	0		
12/30	CLEVELAND	1	0	5	0	5	0.0	0.0	0/0	0	0	0		
SEASON 1	TOTALS	4	1	10	0	10	0.0	0.0	0/0	4	0	0		
STEELERS	S TOTALS	4	1	10	0	10	0.0	0.0	0/0	4	0	0		
CAREER 1	TOTALS	4	1	10	0	10	0.0	0.0	0/0	4	0	0		

Career Special Teams Tackles (1): 1 in '12.

#### 17 MIKE WALLACE

WR 6-0 199 3 MISSISSIPPI

Placed on the Reserve/Injured List on December 29, 2012 with a hip injury...9/9 at Denver: Registered a three-yard touchdown reception early in the fourth quarter to give the Steelers a 19-14 lead...marked the first time he recorded a receiving touchdown in a season opener...9/16 vs. N.Y. Jets: Started at WR for the third consecutive home opener...hauled in a 37-yard touchdown to give the Steelers a 20-10 lead...marked the second consecutive year that he recorded a receiving touchdown in the home opener...recorded touchdown receptions in each of the first two regular-season contests for the first time in his career...finished second in the game in receptions (5) and receiving yards (74)...9/23 at Oakland: Recorded the 13th 100-yard receiving game of his career and sixth since the start of the 2011 season...has registered at least one receiving touchdown in each of the first three games for the first time in his career...marks the second time in his career that he recorded a receiving touchdown in three straight contests (Games 5-7 in 2011)...tied his career-best with eight receptions for the fourth time...his 123 receiving yards were the fourth-most of his career in a single game...10/11 at Tennessee: Recorded an 82-yard touchdown, the second-longest reception of his career (95-yard touchdown at Arizona 10/23/11)...now has 24 receptions of at least 40 yards for his career...marked his 42nd reception of 25+ yards, passing WR Plaxico Burress (41) for the second-most (Hines Ward, 81) 25+ yard receptions by a Steelers' player, dating back to 1991...10/21 at Cincinnati: Tied his career high of eight receptions for the fifth time in his career and second time this season...10/28 vs. Washington: Recorded game highs in receptions (7) and receiving yards (62)...his 36 receptions on the season is tied for the most through seven games played in any season (36 in 2011)...11/4 at N.Y. Giants: Hauled in a 51-yard touchdown from Roethlisberger early in the fourth quarter...marked his 25th career reception of at least 40 yards and the 15th that went for a touchdown...11/12 vs. Kansas City: Hauled in a seven-yard touchdown to tie the game 10-10 in the second quarter...now has 30 career receiving touchdowns, passing Roy Jefferson (29, 1965-1969) for the ninth-most receiving touchdowns in franchise history...11/18 vs. Baltimore: On the first play of the game, earned a 42yard pass interference penalty to put the Steelers at the Ravens' 38-yard line...the drive resulted in a touchdown...registered a team-high four receptions for 26 yards...11/25 at Cleveland: Made his 45th career start at WR...12/2 at Baltimore: Tied for the team high with five receptions, which were the most





receptions since recording seven vs. Washington on 10/28...12/9 vs. San Diego: Finished with team highs in receptions (7) and receiving yards (112)...marked the fourth time this season he recorded 7+ receptions in a game, which is a career-high for a single season...registered the 14<sup>th</sup> 100-yard receiving game of his career and the second this season (9/23 at Oakland)...has registered at least one 100-yard receiving game in every season he has played...with 3,934 career receiving yards, he passed Santonio Holmes (3,835) and Ray Mathews (3,919) for the ninth-most in franchise history...recorded two receiving touchdowns for his fifth multi-touchdown game of his career...12/16 at Dallas: Recorded a team-high 95 receiving yards on four receptions...with 63 receptions on the season, he has recorded 60+ receptions for the third straight year...registered a 60-yard reception to the Dallas two-yard line that set up RB Jonathan Dwyer's game-tying touchdown...now has 27 career receptions of 40+ yards, including four this season...12/23 vs. Cincinnati: Hauled in one reception for 13 yards.

	WALLACE'S GAME-BY-GAME STATISTICS												
				R	<b>ECEIVIN</b>		R	USHING					
Date	Opponent	GP	GS	Rec	Yds	Avg	Lg	TD	No	Yds	Avg	Lg	TD
9/9	at Denver	1	1	4	37	9.3	14	1	0	0	0.0	Ö	0
9/16	N.Y. JETS	1	1	5	74	14.8	37t	1	0	0	0.0	0	0
9/23	at Oakland	1	1	8	123	15.4	22t	1	1	1	1.0	1	0
10/7	PHILADELPHIA	1	1	2	17	8.5	9	0	0	0	0.0	0	0
10/11	at Tennessee	1	1	2	94	47.0	82t	1	0	0	0.0	0	0
10/21	at Cincinnati	1	1	8	52	6.5	12	0	2	7	3.5	13	0
10/28	WASHINGTON	1	1	7	62	8.9	14	0	0	0	0.0	0	0
11/4	at N.Y. Giants	1	1	3	66	22.0	51t	1	0	0	0.0	0	0
11/12	KANSAS CITY	1	1	3	14	4.7	7t	1	0	0	0.0	0	0
11/18	BALTIMORE	1	1	4	24	6.0	13	0	0	0	0.0	0	0
11/25	at Cleveland	1	1	1	9	9.0	9	0	0	0	0.0	0	0
12/2	at Baltimore	1	1	5	44	8.8	15	0	0	0	0.0	0	0
12/9	SAN DIEGO	1	1	7	112	16.0	40t	2	1	0	0.0	0	0
12/16	at Dallas	1	1	4	95	23.8	60	0	0	0	0.0	0	0
12/23	CINCINNATI	1	0	1	13	13.0	13	0	1	(-1)	(-1.0)	(-1)	0
12/30	CLEVELAND					RE	SERVE/I	NJURED					
SEASON '		15	14	64	836	13.1	82t	8	5	7	1.4	13	0
CAREER	TOTALS	63	48	235	4,042	17.2	95t	32	20	151	7.6	21	0

#### **60 GREG WARREN**

### LS 6-3 252 7 NORTH CAROLINA

Served as the long-snapper for the first 16 contests...9/16 vs. N.Y. Jets: Recorded a special teams stop...11/12 vs. Kansas City: Played in his 110<sup>th</sup> career game...12/23 vs. Cincinnati: Recorded his second special teams tackle of the season and 20<sup>th</sup> of his career.

Career Special Teams Tackles (20): 4 in '05, 4 in '06, 4 in '07, 2 in '08, 3 in '10, 1 in '11 and 2 in '12.

#### WARREN'S CAREER TOTALS

Year	Team	GP
2012	Pittsburgh	16
CAREE	R TOTALS	117

#### **56 LAMARR WOODLEY**

#### LB 6-2 265 6 MICHIGAN

Started 13 games at LOLB...missed one game (at Tennessee) due to a hamstring injury and two games due to an ankle injury (at Baltimore and vs. San Diego)...9/9 at Denver: Recovered a Willis McGahee fumble on a Broncos' third-and-one attempt in the first quarter...marked his first fumble recovery in the regular season since 12/5/10 at Baltimore...9/16 vs. N.Y. Jets: Started at LOLB for the fifth consecutive home opener...sacked QB Mark Sanchez early in the third quarter for a six-yard loss, forcing a Jets' punt...dating back to the regular season, marked the seventh time in the last 12 games he has played that he recorded at least a half-sack...led the team with six QB pressures...9/23 at Oakland: Recorded a seven-yard sack of QB Carson Palmer in the first quarter...became the sixth Steeler to record 50.0 sacks since sacks became an official statistic in 1982...became the fastest Steeler to record 50.0 sacks (73 games) since 1982, a record that was previously held by LB Jason Gildon (95 games)...10/7 vs. Philadelphia: Left the game in the second guarter with a hamstring injury and did not return...10/21 at Cincinnati: Returned to the starting lineup after missing one game due to a hamstring injury...recorded an interception late in the second quarter on a deflected Andy Dalton pass and returned it 16 yards to the Cincinnati 29-yard line...the Steelers tied the game 14-14 on their ensuing drive...marked his fifth career interception and first since 10/9/11 vs. Tennessee...marked the third straight season Woodley has recorded at least one interception...10/28 vs. Washington: Was part of a defense that held the number-one rushing team in the NFL to 86 rushing yards...11/4 at N.Y. Giants: Recorded a sack and a forced fumble of QB Eli Manning on third down with just over three minutes left in the game, forcing a Giants punt...now has 51.0 career sacks...11/12 vs. Kansas City: Recorded a season-high eight stops...on third-andgoal from the three-yard line, tackled RB Jamaal Charles for a one-yard loss to force a field goal early in the second quarter...recorded his 300th career tackle...11/18 vs. Baltimore: Registered an eight yard sack of QB Joe Flacco on third-and-eight on the first play of the fourth quarter, forcing a punt...including the postseason, has 10.5 sacks against the Ravens, marking the most sacks he has against any opponent...now has 52.0 sacks for his career...added two QB pressures...11/25 at Cleveland: Left the game in the second guarter with a left ankle injury and did not return...12/16 at Dallas: Started at LOLB after missing the previous two games due to a left ankle injury...12/23 vs. Cincinnati: Was part of a defense that had a season-high six sacks and held the Bengals to 14 rushing yards...12/30 vs. Cleveland: Led the team with three QB pressures.



WOODI EY'S GAME-RY-GAME STATISTICS



		WOODLET'S GAME-BT-GAME STATISTICS										
Date	Opponent	GP	GS	T	ΑT	TOT	Sacks	Yds	Int/Yds	PD	FF	FR
9/9	at Denver	1	1	4	1	5	0.0	0.0	0/0	0	0	1
9/16	N.Y. JETS	1	1	2	1	3	1.0	6.0	0/0	0	0	0
9/23	at Oakland	1	1	4	0	4	1.0	7.0	0/0	0	0	0
10/7	PHILADELPHIA	1	1	0	0	0	0.0	0.0	0/0	0	0	0
10/11	at Tennessee					IN	VACTIVE					
10/21	at Cincinnati	1	1	3	0	3	0.0	0.0	1/11	0	0	0
10/28	WASHINGTON	1	1	2	0	2	0.0	0.0	0/0	0	0	0
11/4	at N.Y. Giants	1	1	2	0	2	1.0	0.0	0/0	1	1	0
11/12	KANSAS CITY	1	1	4	4	8	0.0	0.0	0/0	0	0	0
11/18	BALTIMORE	1	1	5	1	6	1.0	8.0	0/0	0	0	0
11/25	at Cleveland	1	1	0	0	0	0.0	0.0	0/0	0	0	0
12/2	at Baltimore					IN	NACTIVE					
12/9	SAN DIEGO					IN	NACTIVE					
12/16	at Dallas	1	1	3	0	3	0.0	0.0	0/0	0	0	0
12/23	CINCINNATI	1	1	1	1	2	0.0	0.0	0/0	0	0	0
12/30	CLEVELAND	1	1	3	1	4	0.0	0.0	0/0	0	0	0
SEASON		13	13	33	9	42	4.0	21.0	1/11	1	1	1
CAREER	TOTALS	83	70	230	85	315	52.0	362.0	5/40	13	8	8

#### 65 AL WOODS

DE 6-4 307 3 LSU

Saw action on the defensive line and on special teams in each of the first 12 games (Inactive vs. San Diego, at Dallas, vs. Cincinnati and vs. Cleveland)...10/7 vs. Philadelphia: Recorded his first tackle of the season and first as a Steeler.

		WOODS' GAME-BY-GAME STATISTICS										
Date	Opponent	GP	GS	Т	ΑT	TOT	Sacks	Yds	Int/Yds	PD	FF	FR
9/9	at Denver	1	0	0	0	0	0.0	0.0	0/0	0	0	0
9/16	N.Y. JETS	1	0	0	0	0	0.0	0.0	0/0	0	0	0
9/23	at Oakland	1	0	0	0	0	0.0	0.0	0/0	0	0	0
10/7	PHILADELPHIA	1	0	0	0	0	0.0	0.0	0/0	0	0	0
10/11	at Tennessee	1	0	0	1	1	0.0	0.0	0/0	0	0	0
10/21	at Cincinnati	1	0	1	0	1	0.0	0.0	0/0	0	0	0
10/28	WASHINGTON	1	0									
11/4	at N.Y. Giants	1	0	0	0	0	0.0	0.0	0/0	0	0	0
11/12	KANSAS CITY	1	0	0	0	0	0.0	0.0	0/0	0	0	0
11/18	BALTIMORE	1	0	0	0	0	0.0	0.0	0/0	0	0	0
11/25	at Cleveland	1	0	0	0	0	0.0	0.0	0/0	0	0	0
12/2	at Baltimore	1	0	0	0	0	0.0	0.0	0/0	0	0	0
12/9	SAN DIEGO					IN	IACTIVE					
12/16	at Dallas					II.	NACTIVE					
12/23	CINCINNATI					IN	IACTIVE					
12/30 CLEVELAND INACTIVE												
SEASON	TOTALS	0	1	1	2	0.0	0.0	0/0	0	0	0	
STEELER	RS TOTALS	12	0	1	1	2	0.0	0.0	0/0	0	0	0
CAREER	TOTALS	23	0	14	7	21	0.5	2.5	0/0	0	0	0

## 93 JASON WORILDS

LB 6-2 262 3 VIRGINIA TECH

Saw action at LB and on special teams for the first 16 contests, making three starts (at Tennessee, at Baltimore and vs. San Diego)...9/9 at Denver: Sacked Peyton Manning for an eight-yard loss...added one special teams tackle...9/16 vs. N.Y. Jets: Recorded one special teams tackle...10/7 vs. Philadelphia: Saw increased action at OLB in place of injured LB LaMarr Woodley...on a third-and-12, sacked QB Michael Vick for a five-yard loss...marked his second sack of the season and seventh of his career...tied for the team and game high with two tackles for a loss...added one special teams stop...10/11 at Tennessee: Sacked QB Matt Hasselbeck on a third-and-11 for a six-yard loss, which forced a Tennessee punt...with three sacks on the year, tied his career high that was set in 12 games in 2011...tied for the team high with two QB pressures...added one special teams tackle...11/25 at Cleveland: Saw increased action at OLB in place of the injured Woodley...recorded two sacks in a single game for the second time in his career (12/8/11 vs. Cleveland)...now has a career-high five sacks this season...tied a season high with five tackles...12/2 at Baltimore: Started his second game of the season in place of the injured Woodley...tallied three tackles and one QB pressure...was part of a defense that held the Ravens to 3-of-11 (27%) on third downs...12/9 vs. San Diego: Started at LOLB for the injured Woodley, marking his 10th career start.

		WORILDS' GAME-BY-GAME STATISTICS										
Date	Opponent	GP	GS	Т	ΑT	TOT	Sacks	Yds	Int/Yds	PD	FF	FR
9/9	at Denver	1	0	2	0	2	1.0	8.0	0/0	0	0	0
9/16	N.Y. JETS	1	0	0	0	0	0.0	0.0	0/0	0	0	0
9/23	at Oakland	1	0	4	0	4	0.0	0.0	0/0	0	0	0
10/7	PHILADELPHIA	1	0	2	0	2	1.0	5.0	0/0	1	0	0
10/11	at Tennessee	1	1	4	1	5	1.0	6.0	0/0	0	0	0





10/21	at Cincinnati	1	0	0	0	0	0.0	0.0	0/0	0	0	0
10/28	WASHINGTON	1	0	1	0	1	0.0	0.0	0/0	0	0	0
11/4	at N.Y. Giants	1	0	0	0	0	0.0	0.0	0/0	0	0	0
11/12	KANSAS CITY	1	0	0	0	0	0.0	0.0	0/0	0	0	0
11/18	BALTIMORE	1	0	0	0	0	0.0	0.0	0/0	0	0	0
11/25	at Cleveland	1	0	4	1	5	2.0	11.0	0/0	1	0	0
12/2	at Baltimore	1	1	3	0	3	0.0	0.0	0/0	0	0	0
12/9	SAN DIEGO	1	1	0	3	3	0.0	0.0	0/0	0	0	0
12/16	at Dallas	1	0	1	0	1	0.0	0.0	0/0	0	0	0
12/23	CINCINNATI	1	0	0	0	0	0.0	0.0	0/0	0	0	0
12/30	CLEVELAND	1	0	0	0	0	0.0	0.0	0/0	0	0	0
SEASON	TOTALS	16	3	21	5	26	5.0	30.0	0/0	2	0	0
CAREER	TOTALS	42	10	47	18	65	8.0	45.0	0/0	2	1	0

Career Special Teams Tackles (23): 16 in '10, 3 in '11 and 4 in '12. Special Teams Fumble Recoveries (1): 1 in '10.

#### 80 Plaxico Burress - WR

HEIGHT – 6-5
WEIGHT – 232
COLLEGE – Michigan State
BORN – Aug. 12, 1977
BIRTHPLACE – Norfolk, Va.
HOW ACQUIRED – FA-12
NFL EXPERIENCE – 11th Year

PRO (144-135/12-12): Signed a one-year contract with the Steelers on November 20, 2012...declared a free agent by the N.Y. Jets on March 13, 2012...signed a one-year deal with the Jets on July 31, 2011...suspended by the NFL on August 20, 2009, until being reinstated by the NFL on June 6, 2011...released by the N.Y. Giants on April 3, 2009...reinstated by the Giants on February 11, 2009...suspended four games by the Giants for conduct detrimental to the team on December 2, 2008...reinstated by the Giants on October 7, 2008...suspended by the Giants for one game for violation of team rules on September 24, 2008...signed a two-year extension with the Giants on September 4, 2008...signed a six-year contract with the Giants on March 18, 2005...declared a free agent by the Pittsburgh Steelers on February 23, 2005...originally drafted by the Steelers in the first round (8th overall) of the 2000 NFL Draft...has 550 career receptions for 8,457 yards and 63 receiving touchdowns in the regular season...has 22 career 100-yard receiving games in the regular season (12 with Pittsburgh, 10 with N.Y. Giants)...his postseason numbers include 48 receptions for 688 yards and six touchdowns in 12 career postseason games played...has two career 100-yard receiving games in the postseason.

2011 (16-13): Returned to football after missing the 2010 and 2009 seasons...saw action in all 16 games, making 13 starts for the Jets...hauled in 45 receptions for 612 yards and eight touchdowns...9/11 vs. Dallas: Had four receptions for 72 yards...hauled in a 26-yard touchdown grab in a win versus the Cowboys...9/25 at Oakland: Hauled in his second touchdown of the season...finished with 55 receiving yards on three receptions...10/23 vs. San Diego: Tied a career high with three touchdowns on four receptions...11/6 at Buffalo: Recorded season-highs with four receptions and 79 receiving yards...11/13 vs. New England: Hauled in three receptions for 39 yards and one touchdown...11/27 vs. Buffalo: Recorded 54 receiving yards and one touchdown...12/18 at Philadelphia: Tallied a nine-yard touchdown grab.

**2010 (0-0):** Was not on an NFL roster. **2009 (0-0):** Was not on an NFL roster.

**2008** (10-9/0-0): Saw action in 10 games with nine starts...had 35 receptions for 454 yards and three touchdowns...9/4 vs. Washington: Tied a career high with 10 receptions for 133 yards...marked his 22<sup>nd</sup> career 100-yard receiving game in the regular season...9/14 at St. Louis: Had five receptions for 81 yards, including a 33-yard touchdown reception...suspended by the Giants for one game for violating team rules on September 24...10/13 at Cleveland: Returned to the starting lineup after serving a one-game suspension...hauled in four receptions for 58 yards and one touchdown...11/9 at Philadelphia: His only reception went 17 yards for a touchdown...suspended four games by the Giants for conduct detrimental to the team on December 2 and missed the remainder of the season and the lone postseason contest.

2007 (16-16/4-4): Started all 16 games and started all four postseason contests...hauled in 70 receptions for 1,025 yards, the fourth 1,000-yard receiving season of his career...had at least one receiving touchdown in the first six games, which was a personal best streak for the most consecutive games to start a season with at least one receiving touchdown...added a career-high 12 receiving touchdowns and 11 receptions of 25+ yards...tallied 18 receptions for 221 yards in the postseason to go along with a game-winning touchdown grab in Super Bowl XLII...9/9 at Dallas: Hauled in a season-high eight receptions for a season-high 144 yards and set a then career-high with three receiving touchdowns...added a season-long 60-yard touchdown reception...marked his 19th career 100-yard receiving game in the regular season...10/7 vs. N.Y. Jets: Hauled in five receptions for 124 yards, including a 53-yard touchdown reception...marked his 20th career 100-yard receiving game in the regular season...10/15 at Atlanta: Recorded 97 receiving yards, including a 43-yard touchdown reception...12/9 at Philadelphia: Had seven receptions for 136 yards and one touchdown...marked his 21st career 100-yard receiving game in the regular season...12/29 vs. New England: Had four receptions for 84 yards and two touchdowns...NFC Championship Game 1/20 at Green Bay: Recorded a career-high (regular and postseason) 11 receptions for a postseason career-high 151 yards...the receptions and receiving yards were a franchise playoff high...Super Bowl XLII 2/3 vs. New England: Had two receptions for 27 yards...hauled in a game-winning 13-yard touchdown reception from QB Eli Manning.

2006 (15-15/1-1): Started 15 contests...had 63 receptions for 988 yards and 10 touchdowns...started the lone postseason contest...recorded five receptions for 89 yards and a career postseason-high two touchdowns...9/17 at Philadelphia: Recorded 114 receiving yards, including a 31-yard touchdown...marked his 17th career 100-yard receiving game in the regular season...10/8 vs. Washington: Tied a season high with seven receptions for 69 yards and one touchdown. 10/23 at Dallas: Hauled in two receptions for 94 yards, one of those being a 50-yard touchdown reception...10/29 vs. Tampa Bay: Tied a season high with seven receptions for 86 yards and one touchdown...12/17 vs. Philadelphia: Recorded a season-high 120 receiving yards...marked his 18th career 100-yard receiving game in the regular season...12/24 vs. New Orleans: His only reception went 55 yards for a touchdown...NFC Wild Card Game 1/7 at Philadelphia: Hauled in five receptions for 89 yards and a career postseason-high two scores.

**2005** (16-15/1-1): Recorded the second-most receptions in a single season in his career (76) for 1,214 yards and seven touchdowns...9/11 vs. Arizona: Had five receptions for 76 yards and one score...10/2 vs. St. Louis: Set a then career high with 10 receptions for 204 yards and two touchdowns...marked his 13<sup>th</sup> career 100-yard receiving game in the regular season...11/20 vs. Philadelphia: Hauled in six receptions for 13 yards, including a 61-yard touchdown...marked his 14<sup>th</sup> career 100-yard receiving game in the regular season...11/27 at Seattle: Recorded six receptions for 109 yards...marked his 15<sup>th</sup> career 100-yard receiving game in the regular season...12/31 at Oakland: Had five receptions for 128 yards, including a career-long 78-yard touchdown grab...marked his 16<sup>th</sup> career 100-yard receiving game in the regular season...NFC Wild Card Game 1/8 vs. Carolina: Did not record a reception.

2004 (11-11/2-2) Finished third on the team with 35 receptions for 698 yards...was hampered the latter part of the season with a hamstring injury...at the time, moved into seventh place on the Steelers' all-time receptions list (244) and eighth place for receiving yardage (3,824)...9/26 at Miami: At the time, moved into ninth place on the Steelers' all-time receptions list (231), passing Ray Matthews (230)...10/3 vs. Cincinnati: Led the team with 69 yards receiving on four receptions...drew a key interference call on Tory James in the end zone that helped lead to the Steelers' go-ahead touchdown in the fourth quarter...10/10 vs. Cleveland: Led the team in receiving yards for the second straight week (136 yards on six receptions)...scored his first touchdown of the season on a 37-yard reception...also had a 48-yard reception...marked his 12<sup>th</sup> 100-yard receiving game in the regular season...10/17 at Dallas: Finished with three receptions for 48 yards and a touchdown, including a long of 32 yards...10/31 vs. New England: Scored two touchdowns including a long 47-yard bomb from QB Ben Roethlisberger...finished with three receptions for 63 yards and two scores...11/7 vs. Philadelphia: Led the team with three receptions for 70 yards with a long of 47 yards...11/14 at Cleveland: Led the team for the second straight week with five receptions for 66 yards...11/21 at Cincinnati: Suffered a hamstring injury in the second quarter and did not return to action...finished with three catches for 46 yards. Missed the next four games due to a hamstring injury...12/26 vs. Baltimore: Returned to the starting lineup after missing four games due to a hamstring injury...scored a touchdown on his first reception, a 36-yarder from Roethlisberger on the team's initial offensive series...finished with three receptions for a team-high 97 yards and one touchdown...1/2 at Buffalo: Inactive. AFC Divisional Game 1/15 vs. N.Y. Jets: Had two catches for 28 yards...AFC Championship Game 1/23 vs. New England: Finished with three catches for 37

2003 (16-16): Finished with 60 receptions for 860 yards and four touchdowns...marked the first year he didn't record 1,000 receiving yards since 2000...9/7 vs. Baltimore: Caught six passes for 116 yards...marked his ninth career 100-yard receiving game in the regular season...9/14 at Kansas City: Surpassed the 100-yard receiving mark for the second straight game and for the 10th time in his career...finished with seven receptions for 115 yards, including a 33-yard reception which he caught between two defenders...9/21 at Tennessee: Led the team with five receptions for 56 yards, including a long of 23 yards...11/2 at Seattle: Became only the 13<sup>th</sup> player in Steelers history at the time to record 200 career receptions...11/23 at Cleveland: Led the team with six receptions for 92 yards, including a long of 24...11/30 vs. Cincinnati: Recorded his third 100-yard receiving performance of the season and 11<sup>th</sup> of his career in the regular season...finished with a season-high eight catches for 112 yards, including a long of 22 yards...12/7 vs. Oakland: Caught his second touchdown reception of the season...finished with three receptions for 38 yards...12/21 vs. San Diego: Produced his first multiple touchdown game in more than a year...finished with three receptions for 50 yards and two touchdowns, including a long of 25 yards.

2002 (16-15/2-2): Topped the 1,000-receiving yard mark for the second straight year, finishing with a career-high 1,325 yards on 78 receptions, which were also a career high...led the team with a 17.0-vards per reception average... led the team in the postseason with a 20.3 yard-per-catch average...9/29 vs. Cleveland: Finished with seven catches for 84 yards (12.0 average) and one touchdown...10/13 at Cincinnati: Tied a then career high in receptions with eight for 149 yards...marked his fifth career 100-yard receiving game in the regular season...10/27 at Baltimore: Had two receiving touchdowns in the first half, marking only the second time in his career he had multiple touchdowns...was ejected for his involvement in a scuffle with Ravens cornerback James Trapp...finished with five receptions for 55 yards and two touchdowns...11/10 vs. Atlanta: Finished with nine receptions for a team-record 253 yards and two touchdowns...had four receptions of more than 30 yards, including a 62-yard touchdown and a 50-yard catch off a Hail Mary pass that fell one-yard short of the game-winning touchdown in overtime...marked his sixth career 100-yard receiving game in the regular season...12/1 at Jacksonville: Finished with five receptions for 95 yards...12/8 vs. Houston: Caught six passes for 83 yards, including a long of 19 yards...surpassed 1,000 yards receiving for the second straight year and eclipsed his career-high for receiving yards in the season...12/15 vs. Carolina: Had six receptions for a team-high 120 yards and one touchdown...also made a touchdown-saving tackle 64 yards down the field on an interception that resulted after he slipped...marked his seventh career 100-yard receiving game in the regular season...12/23 at Tampa Bay: Finished with five receptions for 127 yards, his second straight 100-yard receiving performance of the season and eighth of his career...AFC Wild Card Game 1/5 vs. Cleveland: Joined Hines Ward to become the Steelers first receiving tandem to compile 100 or more receiving yards in a postseason game and first since Jan. 21, 1979 when John Stallworth and Lynn Swann achieved that in Super Bowl XIII...finished with 100 yards receiving on six catches with one touchdown...AFC Divisional Game 1/11 at Tennessee: Had two receptions for 62 yards, including a long of 40.

2001 (16-16/2-2): Had an outstanding season, topping the 1,000-yard receiving mark for the first time in his career...finished with a teamhigh 1,008 receiving yards (66 receptions)...led the team during the postseason with 10 receptions for 151 yards and one touchdown...10/29 vs. Tennessee: Finished with six receptions for 151 yards for a 25.2-yard average...had two receptions for more than 30 yards...recorded his first career 100-yard receiving game in the regular season...11/4 vs. Baltimore: Finished with four catches for 56 yards, including a 21-yard touchdown reception from Kordell Stewart...marked his first career receiving touchdown of his career...11/25 at Tennessee: Produced his second 100-yard receiving performance of the season and of his career...finished with eight receptions for 114 yards and one touchdown...12/2 vs. Minnesota: Led the team with six receptions for 86 yards...12/16 at Baltimore: Recorded 164 yards and eight receptions...also scored his third touchdown of the season...marked his third career 100-yard receiving game in the regular season...12/23 vs. Detroit: Caught four passes for 56 yards and one touchdown...scored a touchdown in consecutive games for the first time in his career...12/30 at Cincinnati: Scored the Steelers first two touchdowns of the game...caught six passes for 102 yards...marked his fourth career 100-yard receiving game in the regular season...1/6 vs. Cleveland: Eclipsed the 1,000-receiving yard mark, joining Hines Ward as the Steelers first 1,000-yard receiver tandem...finished with three receptions for 48 yards, including a 10ng of 24 yards...AFC Divisional Playoff 1/20 vs. Baltimore: Led the team with five receptions for 84 yards, including a 32-yard touchdown...AFC Championship Game 1/27 vs. New England: Finished with five receptions for a team-high 67 yards.

2000 (12-9): Started strongly but had his season end prematurely because of a right wrist injury that required season-ending surgery...was placed on the Reserve/Injured List on November 30...began the season as a starting wide receiver...caught 22 passes for 273...averaged 12.4 yards a catch with a long of 33 yards...9/3 vs. Baltimore: Made his Steelers debut catching four passes for 77 receiving yards...10/1 at Jacksonville: Led the team with three receptions for 40 yards...10/15 vs. Cincinnati: Led the team with four receptions for 33 yards...11/5 at Tennessee: Extended his string of consecutive games with a reception to nine...caught one pass for 25 yards, his second-longest reception of

the season...had a key block on Mark Bruener's touchdown reception. Placed on the Reserve/Injured List on November 30 with a right wrist injury and missed the remainder of the season.

COLLEGE: Finished career ranked second in career touchdown catches (20), third in receptions (131) and fourth in receiving yards (2,155) in just two seasons at Michigan State...exceled on the special teams coverage units, using his outstanding leaping ability as a kick blocker...majored in communications. 1999: Was an All-American second-team selection by SportsPage.com and an All-Big Ten Conference first-team pick in 1999...broke his own school season-record that he set in 1998 (65 catches) with 66 receptions for 1,142 yards (17.3 avg.) and 12 touchdowns...established Spartans single-season record 12 touchdown receptions, eclipsing the previous record of eight that Burress shared (1998) with Andre Rison (1988) and Bob Carey (1949)...forced two fumbles, recovered one fumble and registered 7 tackles (5 solos) on special teams...set a school record with 255 yards receiving on 10 receptions versus Michigan...closed out career with a school-record 13 receptions for 185 yards and three touchdowns versus Florida in the Citrus Bowl...broke the single-game record of 12 receptions set by tight end Mitch Lyons in 1992. 1998: Was an All-Big Ten Conference first-team selection in 1998 by The Sports Network and earned second-team accolades from the league's media...shared Spartan Outstanding Underclass Back Award honors with tailback Sedrick Irvin and wide receiver Gari Scott...started all year at split end and established a school season-record with 65 receptions, topping the previous mark of 60 catches by Courtney Hawkins in 1989...gained more than 100 yards receiving in four contests...ranked third in the conference with an average of 84.4 yards and fifth with an average of 5.4 catches-per-game...did not play in 1997...attended Fork Union Military Academy in 1996 and caught 33 passes for 807 yards (24.5 avg.) and 12 touchdowns.

**PERSONAL:** Was a *Parade*, *Prep Football Report* and *National Recruiting Advisor* All-American first-team choice at Green Run High School (Virginia Beach, Va.)...rated the best receiver in the nation by *Scholastic Sports.*...was an all-state first team pick as a receiver and free safety as a senior...led the team to three straight Class AAA state titles...holds school career-records with 86 receptions and 38 touchdown catches...caught 22 passes for 590 yards (26.8 avg.) with 16 touchdowns as a senior...was an all-state, all-district & all-Tidewater Area selection as a junior, catching 20 passes for 496 yards (24.8 avg.) and 14 touchdowns...was an all-state second-team selection in basketball as a senior when he averaged 19.6 points, 13.2 rebounds, 4.1 steals and 3.1 blocks...was a national semifinalist in the 400 intermediate hurdles (52.6)...won the state 300 intermediate hurdles title (37.6) as a senior...is the son of the late Vicki Burress...has two brothers, Rick and Carlos...Full name: Plaxico Burress.

# BURRESS' 2011 GAME-BY-GAME STATISTICS (N.Y. Jets) RECEIVING

Date	Opponent	GP	GS	Rec	Yds	Avg	Lg	TD
9/11	DALLAS	1	1	4	72	18.0	26t	1
9/18	JACKSONVILLE	1	1	0	0	0.0	0	0
9/25	at Oakland	1	1	3	55	18.3	24	1
10/2	at Baltimore	1	1	3	33	11.0	14	0
10/9	at New England	1	0	3	42	14.0	19	0
10/17	MIAMI	1	1	1	16	16.0	16	0
10/23	SAN DIEGO	1	1	4	25	6.3	15	3
11/6	at Buffalo	1	1	5	79	15.8	19	0
11/13	NEW ENGLAND	1	1	3	39	13.0	21	1
11/17	at Denver	1	1	4	64	16.0	30	0
11/27	BUFFALO	1	0	4	54	16.5	18	1
12/4	at Washington	1	1	3	33	11.0	18	0
12/11	KANSAS ČITY	1	1	0	0	0.0	0	0
12/18	at Philadelphia	1	0	1	9	9.0	9t	1
12/24	N.Y. Giants	1	1	3	34	11.3	15	0
1/1	at Miami	1	1	4	57	14.3	29	0
SEASO	N TOTALS	16	13	45	612	13.6	30	8

## BURRESS' 2008 GAME-BY-GAME STATISTICS (N.Y. Giants) RECEIVING

Date	Opponent	GP	GS	Rec	Yds	Avg	Lg	TD
9/4	WASHINGTON	1	1	10	133	13.3	30	0
9/14	at St. Louis	1	1	5	81	16.2	33t	1
9/21	CINCINNATI	1	1	3	45	15.0	28	0
10/5	SEATTLE		SL	<b>JSPENDE</b>	D TEAM			
10/13	at Cleveland	1	1	4	58	14.5	25	1
10/19	SAN FRANCISCO	1	1	3	24	8.0	14	1
10/26	at Pittsburgh	1	0	3	15	5.0	18	0
11/2	DALLAS	1	1	3	34	11.3	22	0
11/9	at Philadelphia	1	1	1	17	17.0	17t	1
11/16	BALTIMORE	1	1	3	47	15.7	21	0
11/23	at Arizona	1	1	0	0	0.0	0	0
11/30	at Washington			INACT	IVE			
12/7	PHILADELPHIA		SL	<b>JSPENDE</b>	D TEAM			
12/14	at Dallas		SL	<b>JSPENDE</b>	D TEAM			
12/21	CAROLINA		SL	JSPENDE	D TEAM			

12/28 at Minnesota	SUSPENDED TEAM							
SEASON TOTALS	10	9	35	454	13.0	33t	4	
POSTSEASON	GP	GS	Rec	Yds	Avg	Lg	TD	
1/11 PHILADELPHIA		Sl	JSPEND	ED TEAM	_	-		
POSTSEASON TOTALS	0	0	0	0	0.0	0	0	

# BURRESS' 2007 GAME-BY-GAME STATISTICS (N.Y. Giants) RECEIVING

Date	Opponent	GP	GS	Rec	Yds	Avg	Lg	TD
9/9	at Dallas	1	1	8	144	18.0	60t	3
9/16	GREEN BAY	1	1	2	32	16.0	26t	1
9/23	at Washington	1	1	5	86	17.2	33t	1
9/30	PHILADELPHIA	1	1	4	24	6.0	10	1
10/7	N.Y. JETS	1	1	5	124	24.8	53t	1
10/15	at Atlanta	1	1	6	97	16.2	43t	1
10/21	SAN FRANCISCO	1	1	5	43	8.6	18	0
10/28	at Miami	1	1	2	14	7.0	9	0
11/11	DALLAS	1	1	4	24	6.0	11	0
11/18	at Detroit	1	1	4	47	11.8	18	0
11/25	MINNESOTA	1	1	7	93	13.3	32	1
12/2	at Chicago	1	1	3	36	12.0	15	0
12/9	at Philadelphia	1	1	7	136	19.4	41	1
12/16	WASHINGTON	1	1	3	35	11.7	18	0
12/23	at Buffalo	1	1	1	6	6.0	6	0
12/29	NEW ENGLAND	1	1	4	84	21.0	52	2
SEASO	N TOTALS	16	16	70	1,025	14.6	60t	12
POSTSE	ASON	GP	GS	Rec	Yds	Avg	Lg	TD
1/6	at Tampa Bay	1	1	4	38	9.5	14	0
1/13	at Dallas	1	1	1	5	5.0	5	0
1/20	at Green Bay	1	1	11	151	13.7	32	0
2/3	vs. New England	1	1	2	27	13.5	14	1
POSTSE	ASON TOTALS	4	4	18	221	12.3	32	1

# BURRESS' 2006 GAME-BY-GAME STATISTICS (N.Y. Giants) RECEIVING

Date	Opponent	GP	GS	Rec	Yds	Avg	Lg	TD
9/10	INDIANAPOLIS	1	1	4	80	20.0	37	1
9/17	at Philadelphia	1	1	6	114	19.0	31t	1
9/24	at Seattle	1	1	1	23	23.0	23	0
10/8	WASHINGTON	1	1	7	69	9.9	46	1
10/15	at Atlanta	1	1	4	44	11.0	16	0
10/23	at Dallas	1	1	2	94	47.0	50t	1
10/29	TAMPA BAY	1	1	7	86	12.3	25	1
11/5	HOUSTON							
11/12	CHICAGO	1	1	12.0	16	0		
11/20	at Jacksonville	1	1	5	65	13.0	25t	1
11/26	at Tennessee	1	1	4	44	11.0	20	1
12/3	DALLAS	1	1	6	43	7.2	11	1
12/10	at Carolina	1	1	4	77	19.3	45	1
12/17	PHILADELPHIA	1	1	6	120	20.0	52	0
12/24	NEW ORLEANS	1	1	1	55	55.0	55t	1
12/30	at Washington	1	1	2	26	13.0	14	0
SEASO	N TOTALS	15	15	63	988	15.7	55t	10
POSTSI	EASON	GP	GS	Boo	Vda	Ava	l a	TD
		<u> </u>		Rec	Yds	Avg	<u>Lg</u>	<u>TD</u>
1/7	at Philadelphia	1	1	5	89	17.8	29	2
PU5151	EASON TOTALS	1	1	5	89	17.8	29	2

# BURRESS' 2005 GAME-BY-GAME STATISTICS (N.Y. Giants) RECEIVING

Date	Opponent	GP	GS	Rec	Yds	Avg	Lg	TD
9/11	ARIZONA	1	1	5	76	15.2	44	1
9/19	at New Orleans	1	1	5	64	12.8	17	0
9/25	at San Diego	1	0	5	52	10.4	17	1

10/2 10/16 10/23 10/30 11/6 11/13 11/20 11/27 12/4	ST. LOUIS at Dallas DENVER WASHINGTON at San Francisco MINNESOTA PHILADELPHIA at Seattle DALLAS	1 1 1 1 1 1 1	1 1 1 1 1 1 1	10 5 6 4 5 3 6 6 4	204 55 84 42 79 50 113 109 47	20.4 11.0 14.0 10.5 15.8 16.7 18.8 18.2 11.8	46 28 23 20 50 21 61t 24 18	2 0 1 0 0 0 1 0
12/17 12/24 12/31 SEASON	KANSAS CITY at Washington at Oakland TOTALS	1 1 1	1 1 1 <b>15</b>	2 3 5 <b>76</b>	34 40 128 <b>1.214</b>	17.0 13.3 25.6 <b>16.0</b>	19 27 78t <b>78t</b>	0 0 1 <b>7</b>
<b>POSTSE</b> 1/8		GP 1 1	GS 1 1	Rec 0 0	Yds 0 0	Avg 0.0 0.0	Lg 0 0	TD 0 0

# BURRESS' 2004 GAME-BY-GAME STATISTICS (Pittsburgh) RECEIVING

Date	Opponent	GP	GS	Rec	Yds	Avg	Lg	TD
9/12	OAKLAND	1	1	1	13	13.0	13	0
9/19	at Baltimore	1	1	2	30	15.0	21	0
9/26	at Miami	1	1	2	60	30.0	42	0
10/3	CINCINNATI	1	1	4	69	17.3	30	0
10/10	CLEVELAND	1	1	6	136	22.7	48	1
10/17	at Dallas	1	1	3	48	16.0	32	1
10/31	NEW ENGLAND	1	1	3	63	21.0	47t	2
11/7	PHILADELPHIA	1	1	3	70	23.3	47	0
11/14	at Cleveland	1	1	5	13.2	22	0	
11/21	at Cincinnati	1	1	3	15.3	21	0	
11/28	WASHINGTON			INACT	IVE			
12/5	at Jacksonville			INACT	IVE			
12/12	N.Y. JETS			INACT	IVE			
12/18	at N.Y. Giants			INACT	IVE			
12/26	BALTIMORE	1	1	3	97	32.3	36t	1
1/2	at Buffalo			INACT	IVE			
SEASON	N TOTALS	11	11	35	698	19.9	48	5
POSTSE	ASON	GP	GS	Rec	Yds	Avg	Lg	TD
1/15	N.Y. JETS	1 1 2 28				14.0	17	0
1/23	NEW ENGLAND	1	1	3	12.3	16	1	
POSTSE	ASON TOTALS	2	2	5	65	13.0	17	1

# BURRESS' 2003 GAME-BY-GAME STATISTICS (Pittsburgh) RECEIVING

Date	Opponent	GP	GS	Rec	Yds	Avg	Lg	TD
9/7	BALTIMORE	1	1	6	116	19.3	47	0
9/14	at Kansas City	1	1	7	115	16.4	33t	1
9/21	at Cincinnati	1	1	5	56	11.2	23	0
9/28	TENNESSEE	1	1	4	64	16.0	38	0
10/5	CLEVELAND	1	1	1	19	19.0	19	0
10/12	at Denver	1	1	5	60	12.0	23	0
10/26	ST. LOUIS	1	1	1	6	6.0	6	0
11/2	at Seattle	1	1	5	75	15.0	37	0
11/9	ARIZONA	1	1	1	6	6.0	6	0
11/17	at San Francisco	1	1	6	92	15.3	24	0
11/23	at Cleveland	1	1	2	16	8.0	10	0
11/30	CINCINNATI	1	1	8	112	14.0	22	0
12/7	OAKLAND	1	1	3	38	12.7	14t	1
12/14	at N.Y. Jets	1	1	2	22	11.0	17	0
12/21	SAN DIEGO	1	1	3	15	5.0	25t	2
12/28	at Baltimore	1	1	1	13	13.0	13	0
SEASO	N TOTALS	16	16	60	860	14.3		

# BURRESS' 2002 GAME-BY-GAME STATISTICS (Pittsburgh) RECEIVING

Date	Opponent	GP	GS	Rec	Yds	Avg	Lg	TD
9/9	at New England	1	0	1	11	11.0	11	0
9/15	OAKLAND	1	1	1	10	10.0	10	0
9/29	CLEVELAND	1	1	7	84	12.0	21	1
10/6	at New Orleans	1	1	4	59	14.8	22	1
10/13	at Cincinnati	1	1	8	149	18.6	36	0
10/21	INDIANAPOLIS	1	1	6	79	13.2	18	0
10/27	at Baltimore	1	1	5	55	11.0	20t	2
11/3	at Cleveland	1	1	4	69	17.3	31	0
11/10	ATLANTA	1	1	9	253	28.1	62t	2
11/17	at Tennessee	1	1	4	41	10.3	15	0
11/24	CINCINNATI	1	1	4	38	9.5	15	0
12/1	at Jacksonville	1	1	5	95	19.0	54	0
12/8	HOUSTON	1	1	6	83	13.8	19	0
12/15	CAROLINA	1	1	6	120	20.0	47	1
12/23	at Tampa Bay	1	1	5	127	25.4	41	0
12/29	BALTIMORE	1	1	3	52	17.3	21	0
SEASON	I TOTALS	16	15	78	1,325	17.0	62t	7
POSTSE	ASON	GP	GS	Rec	Yds	Avg	Lg	TD
1/5	CLEVELAND	1	1	6	100	16.7	24	1
1/11	at Tennessee	1	1	2	62	31.0	40	0
POSTSEASON TOTALS		2	2	8	162	20.3	40	1

# BURRESS' 2001 GAME-BY-GAME STATISTICS (Pittsburgh) RECEIVING

Date	Opponent	GP	GS	Rec	Yds	Avg	Lg	TD
9/9	at Jacksonville	1	1	2	24	12.0	19	0
9/30	at Buffalo	1	1	2	19	9.5	14	0
10/7	CINCINNATI	1	1	3	37	12.3	17	0
10/14	at Kansas City	1	1	3	39	13.0	16	0
10/21	at Tampa Bay	1	1	3	26	8.7	13	0
10/29	TENNESSEE	1	1	6	151	25.2	43	0
11/4	BALTIMORE	1	1	4	56	14.0	21t	1
11/11	at Cleveland	1	1	4	44	11.0	18	0
11/18	JACKSONVILLE	1	1	1	13	13.0	13	0
11/25	at Tennessee	1	1	8	114	14.3	35	1
12/2	MINNESOTA	1	1	6	86	14.3	24	0
12/9	N.Y. JETS	1	1	3	29	9.7	13	0
12/16	at Baltimore	1	1	8	164	20.5	38	1
12/23	DETROIT	1	1	4	46	14.0	20	1
12/30	at Cincinnati	1	1	6	102	17.0	42t	2
1/6	CLEVELAND	1	1	3	48	16.0	24	0
SEASON	N TOTALS	16	16	66	1,008	15.3	43	6
POSTSE	ASON	GP	GS	Rec	Yds	Avg	Lg	TD
1/20	BALTIMORE	1	1	5	84	16.8	32t	1
1/27	NEW ENGLAND	1	1	5	67	13.4	16	0
POSTSEASON TOTALS		2	2	10	151	15.1	32t	1

# BURRESS' 2000 GAME-BY-GAME STATISTICS (Pittsburgh) RECEIVING

Date	Opponent	GP	GS	Rec	Yds	Avg	Lg	TD
9/3	BALTIMORE	1	1	4	77	19.3	39	0
9/17	at CLEVELAND	1	1	1	10	10.0	10	0
9/24	TENNESSEE	1	0	1	17	17.0	17	0
10/1	at Jacksonville	1	1	3	40	13.3	19	0
10/8	at N.Y. Jets	1	1	3	26	8.7	12	0
10/15	CINCINNATI	1	0	4	33	8.3	12	0
10/22	CLEVELAND	1	1	2	25	12.5	14	0
10/29	at Baltimore	1	1	2	16	8.0	9	0
11/5	at Tennessee	1	1	1	25	25.0	25	0
11/12	PHILADELPHIA	1	1	1	4	4.0	4	0
11/19	JACKSONVILLE	1	1	0	0	0.0	0	0

11/26	at Cincinnati	1	0	0	0	0.0	0	0					
12/3	OAKLAND		RE	SERVE/I	NJURED	LIST							
12/10	at N.Y. Giants	RESERVE/INJURED LIST											
12/16	WASHINGTON	RESERVE/INJURED LIST											
12/24	at San Diego	RESERVE/INJURED LIST											
SEASO	SEASON TOTALS		9	22	273	12.4	39	0					

### **BURRESS' CAREER TOTALS**

			RECEIVING									
Year	Team	GP	GS	Rec	Yds	Avg	Lg	TD				
2000	Pittsburgh	12	9	22	273	12.4	39	0				
2001	Pittsburgh	16	16	66	1,008	15.3	43	6				
2002	Pittsburgh	16	15	78	1,325	17.0	62t	7				
2003	Pittsburgh	16	16	60 860 1		14.3	47	4				
2004	Pittsburgh	11	11	35	698	19.9	48	5				
2005	N.Y. Giants	16	15	76	1,214	16.0	78t	7				
2006	N.Y. Giants	15	15	63	988	15.7	55t	10				
2007	N.Y. Giants	16	16	70	1,025	14.6	60t	12				
2008	N.Y. Giants	10	9	35	454	13.0	33t	4				
2011	N.Y. Jets	16	13	45	612	13.6	30	8				
Steeler	Steelers Totals 71 67 261 4,164 16.0 62t					22						
NFL To	tals	144	135	550	8,457	15.4	78t	63				

Additional Statistics: Has one rushing attempt for minus-7 yards at Cincinnati on 9/21/03.

Regular-Season Single-Game Highs:
Receptions: 10, twice, last vs. Washington, 9/4/08; Receiving Yards: 253, vs. Atlanta, 11/10/02; Receiving Avg. (Min. 5 Rec.): 28.1, vs. Atlanta, 11/10/02; Receiving Long: 78t, at Oakland, 12/31/05; Receiving Touchdowns: 3, twice, last vs. San Diego, 10/23/11; 25+ Yard Receptions: 4, three times, last vs. Atlanta, 11/10/02.

## **BURRESS' CAREER TOTALS** POSTSEASON

		RECEIVING							
Year	Team	GP	GS	Rec	Yds	Avg	Lg	TD	
2001	Pittsburgh	2	2	10	151	15.1	32t	1	
2002	Pittsburgh	2	2	8	162	20.3	40	1	
2004	Pittsburgh	2	2	5	65	13.0	17	1	
2005	N.Y. Giants	1	1	0	0	0.0	0	0	
2006	N.Y. Giants	1	1	5	89	17.8	29	2	
2007	N.Y. Giants	4	4	18	221	12.3	32	1	
Steelers Totals		6	6	23	378	16.4	40	3	
NFL Totals		12	12	46	688	15.0	40	6	

### 69 Hebron Fangupo – DT

HEIGHT – 6-0
WEIGHT – 324
COLLEGE – BYU
BORN – July 19, 1985
BIRTHPLACE – Orange County, Calif.
HOW ACQUIRED – FA-'12
NFL EXPERIENCE – Rookie

**PRO (1-0/0-0):** Signed to the Steelers' active roster on December 29, 2012...released by the Seattle Seahawks on December 28, 2012...added to the Seahawks' active roster on December 20, 2012...added to the Seahawks' practice squad on September 11, 2012...released by the Houston Texans on August 31, 2012...originally signed with the Texans as an undrafted rookie free agent on May 14, 2012.

**2012 (1-0):** Released by the Seahawks on December 28, 2012...spent the first 15 weeks on the Seahawks' practice squad before being promoted to the active roster on December 20, 2012...**12/23 vs. San Francisco:** Played in his first career game.

COLLEGE: Attended BYU (2011), USC (2009-2010) and Mt. San Antonio Junior College (2007-2008)...majored in sociology. 2011 (BYU): Earned letterman honors...named second-team All-Independent by Phil Steele and earned FBS All-Independent honorable mention honors...played in all 13 games, making 10 starts...recorded 26 tackles, six TFLs and two pass breakups...was part of a defense that finished 14th in the FBS in fewest yards allowed per game. 2010 (USC): Saw action in seven games, recording four tackles. 2009 (USC): Transferred to USC after playing two years for Mt. San Antonio Junior College...served as a backup defensive tackle...broke his left ankle vs. Washington State and missed the final nine games of the season...granted a redshirt. 2008 (MSATC): Named All-Central Conference second-team...had 47 tackles, 15 TFLs and sic sacks...helped school play in its second consecutive championship game. 2007 (MSATC): Made All-Mission Conference first team while making 24 tackles and two sacks.

**PERSONAL:** Prepped at Santa Ana High School (Santa Ana, Calif.)...named 2003 All-CIF Division IX first team as a senior...after high school, served in the Philippines Manila Mission for the LDS Church...son of Layinia and Taulanga Fangupo...married to Rebekah...Full name: Hebron "Loni" Fangupo...pronounced (HEE-bron, lawn-ie, fang-ooh-po).

FANGL	JPO'S 20'	12 GAN	NE-BY	-GAME	ST	ATISTIC	S (V	Vitl	h S	Seattle	from 9	/9-12/23	3)
		_			_								_

Date	Opponent	GP	GS	T	ΑT	TOT S	Sacks	Yds	Int/Yds	PD	FF	FR		
9/9	at Arizona		PRACTICE SQUAD											
9/16	DALLAS		PRACTICE SQUAD											
9/24	GREEN BAY		PRACTICE SQUAD											
9/30	at St. Louis		PRACTICE SQUAD											
10/7	at Carolina		PRACTICE SQUAD											
10/14	NEW ENGLAND	PRACTICE SQUAD												
10/18	at San Francisco	PRACTICE SQUAD												
10/28	at Detroit	PRACTICE SQUAD												
11/4	MINNESOTA		PRACTICE SQUAD											
11/11	N.Y. JETS		PRACTICE SQUAD											
11/25	at Miami	PRACTICE SQUAD												
12/2	at Chicago	PRACTICE SQUAD												
12/9	ARIZONA	PRACTICE SQUAD												
12/16	at Buffalo		PRACTICE SQUAD											
12/23	SAN FRANCISCO	1	0	0	0	0	0.0	0.0	0/0	0	0	0		
SEASON TOTALS		1	0	0	0	0	0.0	0.0	0/0	0	0	0		

### 37 Justin King - CB

HEIGHT – 5-11
WEIGHT – 197
COLLEGE – Penn State
BORN – May 11, 1987
BIRTHPLACE – Pittsburgh, Pa.
HOW ACQUIRED – FA-'12
NFL EXPERIENCE – 4th Year

**PRO (38-19/0-0):** Signed a one-year contract with the Steelers on December 18, 2012...released by the Indianapolis Colts on October 9, 2012...signed with the Colts as an unrestricted free agent on June 8, 2012...declared a free agent by the St. Louis Rams on March 13, 2012...re-signed with the Rams on March 3, 2011...signed a three-year contract with the Rams on July 23, 2008...originally drafted by the Rams in the fourth round (101st overall) of the 2008 NFL Draft.

2012 (3-0): Appeared in three games with the Colts before being waived on October 9...had three tackles and two pass breakups...signed with Pittsburgh on December 18.

2011 (12-12): Started all 12 games he played...was inactive for four games (Week 8 and Weeks 15-17)...set career-highs in tackles (63) and passes defensed (5)...also recorded his first career interception, sack and forced fumble...9/11 vs. Eagles: Started as the nickel back...registered his first career sack when he took down QB Michael Vick for a six-yard loss in the fourth quarter...9/19 at N.Y. Giants: Tallied eight solo tackles...9/25 vs. Baltimore: Finished with seven tackles and forced his first career fumble...10/2 vs. Washington: Intercepted his first career pass and returned it 51 yards to set up a Rams field goal...11/13 at Cleveland: Tied for the team lead with nine solo tackles...also broke up a pair of passes...11/27 at vs. Arizona: Tallied eight solo tackles...12/12 at Seattle: Finished with four tackles and one pass defensed.

2010 (8-0): Appeared in eight contests...finished the season with 19 tackles and two passes defensed...10/3 at Seattle: Finished with a season-high seven tackles...11/21 vs. Atlanta: Tallied three tackles and one pass defensed.

2009 (15-7): Made seven starts in his first season after missing entire rookie season due to a toe injury...finished fifth on the team among defensive backs with 49 tackles...10/4 at San Francisco: Made first career start at cornerback...finished with four tackles...12/20 vs. Houston: Posted a then career-high eight tackles.

2008 (0-0): Placed on the Rams' Reserve/Injured List with a toe injury on August 26, 2008, and missed the entire season.

**COLLEGE:** Played in 38 games, making 31 starts, including 26 at right cornerback...also saw time as a wide receiver, and returned kickoffs and punts on the special teams units...a first-team All-Big Ten selection following junior season...finished his college career with 90 tackles, 23 passes defensed and three interceptions...also rushed 18 times for 227 yards, and had 10 receptions for 126 yards with two touchdowns...a freshman All-America selection by *The Sporting News* in 2005.

**PERSONAL:** Graduate of Gateway High School (Monroeville, Pa.)...rated as the second-best cornerback in the country following his prep career and a five-star recruit by Scout.com...participant in the U.S. Army All-American Bowl and named the 2004 Gatorade Pennsylvania Player of the Year...finished high school career with 4,519 rushing yards, the third-highest total in WPAIL (District 7) Class AAAA history, to go along with 59 touchdowns...ran for 1,795 yards and 30 touchdowns during senior campaign...also registered 30 tackles, three fumble recoveries and three interceptions that year...son of Alison King and Terry Smith...Smith, his stepfather, is the head football coach and athletic director at Gateway High School where King played...Full name: Justin Thomas King.

	KING'S 2012 GAME-BY-GAME STATISTICS (Indianapolis through 10/9/12)											)
Date	Opponent	GP	GS	T	ΑT	TOT	Sacks	Yds	Int/Yds	PD	FF	FR
9/9	at Chicago	1	0	1	1	2	0.0	0.0	0/0	2	0	0
9/16	MINNESOTA	1	0	0	0	0	0.0	0.0	0/0	0	0	0
9/23	JACKSONVILLE	1	0	0	1	1	0.0	0.0	0/0	0	0	0
10/7	GREEN BAY	INACTIVE										
SEASON TOTALS		3	0	1	2	3	0.0	0.0	0/0	2	0	0
VINOID COAL CAME DV CAME OTATICTICS												
	_	KING'S 2011 GAME-BY-GAME STATISTICS										
Date	Opponent	GP	GS	T	ΑT	TOT		Yds	Int/Yds	PD	FF	FR
9/11	PHILADELPHIA	1	1	7	0	7	1.0	6.0	0/0	0	0	0
9/19	at N.Y. Giants	1	1	8	1	9	0.0	0.0	0/0	0	0	0
9/25	BALTIMORE	1	1	6	0	6	0.0	0.0	0/0	2	1	0
10/2	WASHINGTON	1	1	2	0	2	0.0	0.0	1/51	1	0	0
10/16	at Green Bay	1	1	2	2	4	0.0	0.0	0/0	1	0	0
10/23	at Dallas	1	1	2	0	2	0.0	0.0	0/0	0	0	0
10/30	<b>NEW ORLEANS</b>	INACTIVE										
11/6	at Arizona	1	1	3	2	5	0.0	0.0	0/0	0	0	0
11/13	at Cleveland	1	1	6	3	9	0.0	0.0	0/0	1	0	0
11/20	SEATTLE	1	1	1	0	1	0.0	0.0	0/0	0	0	0
11/27	ARIZONA	1	1	4	3	7	0.0	0.0	0/0	0	0	0
12/4	at San Francisco	1	1	4	0	4	0.0	0.0	0/0	0	0	0
12/12	at Seattle	1	1	2	0	2	0.0	0.0	0/0	0	0	0

12/18 12/24 1/1	CINCINNATI at Pittsburgh SAN FRANCISCO					IN IN	ACTIVE ACTIVE ACTIVE						
SEASC	ON TOTALS	12	12	47	11	58	1.0	6.0	1/51	5	1	0	
									ATISTICS				
Date	Opponent	GP	GS	T	ΑT		Sacks	Yds	Int/Yds	PD	FF	FR	
9/12 9/19	ARIZONA at Oakland	1	0	1	0	1 INI	0.0 <b>ACTIVE</b>	0.0	0/0	0	0	0	
9/19	WASHINGTON	1	0	3	0	3	0.0	0.0	0/0	0	0	0	
10/3	SEATTLE	1	Ö	6	Ö	6	0.0	0.0	0/0	0	Õ	0	
10/10	at Detroit	1	0	0	0	0	0.0	0.0	0/0	0	0	0	
10/17	SAN DIEGO	1	0	0	0	0	0.0	0.0	0/0	1	0	0	
10/24	at Tampa Bay						ACTIVE						
10/31	CAROLINA						ACTIVE						
11/14 11/21	at San Francisco ATLANTA	1	0	3	1	1N 4	ACTIVE 0.0	0.0	0/0	1	0	0	
11/28	at Denver	1	0	4	Ó	4	0.0	0.0	0/0	0	0	0	
12/5	at Arizona	1	0	Ö	Ö	0	0.0	0.0	0/0	0	0	0	
12/12	at New Orleans					IN	ACTIVE						
12/19	KANSAS CITY					IN	ACTIVE						
12/26	SAN FRANCISCO						ACTIVE						
1/2	at Seattle		•	47			ACTIVE	0.0	0/0	•	^	•	
SEASC	ON TOTALS	8	0	17	1	18	0.0	0.0	0/0	2	0	0	
		KING'S 2009 GAME-BY-GAME STATISTICS											
Date	Opponent	GP	GS	T	ΑT	TOT S	Sacks	Yds	Int/Yds	PD	FF	FR	
9/13	at Seattle	1	0	2	0	2	0.0	0.0	0/0	0	0	0	
9/20	at Washington	1	0	3	0	3	0.0	0.0	0/0	0	0	0	
9/27 10/4	GREEN BAY	1 1	0 1	0 1	0 1	0 2	0.0 0.0	0.0	0/0 0/0	0 0	0 0	0	
10/4	at San Francisco MINNESOTA	1	1	0	0	0	0.0	0.0 0.0	0/0	0	0	0	
10/11	at Jacksonville	1	1	0	0	0	0.0	0.0	0/0	0	0	0	
10/25	INDIANAPOLIS		•	·	·		ACTIVE		0,0	·	ŭ	·	
11/1	at Detroit	1	0	0	0	0	0.0	0.0	0/0	0	0	0	
11/15	NEW ORLEANS	1	0	3	0	3	0.0	0.0	0/0	0	0	0	
11/22	ARIZONA	1	0	2	1	3	0.0	0.0	0/0	0	0	0	
11/29	SEATTLE	1	0	1	0	1	0.0	0.0	0/0	0	0	1	
12/6 12/13	at Chicago	1 1	0 1	1 3	0 0	1 3	0.0	0.0	0/0	0 1	0 0	0	
12/13	at Tennessee HOUSTON	1	1	5 6	0	ა 6	0.0 0.0	0.0	0/0 0/0	0	0	0	
12/27	at Arizona	1	1	6	1	7	0.0	0.0	0/0	0	0	0	
1/3	SAN FRANCISCO	1	1	4	0	4	0.0	0.0	0/0	1	0	0	
SEASC	N TOTALS	15	7	32	3	35	0.0	0.0	0/0	2	0	1	
				1711	1010 00		- DV 04	07					
Date	Opponent	GP	GS	KIN T	IG/S 200 AT	US GAMI TOT S			ATISTICS	PD	FF	FR	
2008	SEASON	GF	GS	'		ESERVE				Pυ	ГГ	ГК	
	ON TOTALS	0	0	0	0	0	0.0	0.0	0/0	0	0	0	
									_				
Data	Toom	CD	GS	т		NG'S C				PD	CC	ED	
<b>Date</b> 2008	Team St. Louis	GP	GS	1	AT	TOT S ESERVE			Int/Yds r	עץ	FF	FR	
2009	St. Louis	15	7	32	3	35	0.0	0.0	0/0	2	0	1	
2010	St. Louis	8	0	17	1	18	0.0	0.0	0/0	2	0	Ö	
2011	St. Louis	12	12	47	11	58	1.0	6.0	1/51	5	1	0	
2012	Indianapolis	3	0	1	2	3	0.0	0.0	0/0	2	0	0	
NFL TOTALS		38	19	97	17	114	1.0	6.0	1/51	11	1	1	

Career Special Teams Tackles (2) 1 in '09 and 1 in '10.

### Regular-Season Single-Game Highs:

Total Tackles: 9, twice, last at Cleveland on 11/13/11; Solo Tackles: 8, at N.Y. Giants on 9/19/11; Interceptions: 1, vs. Washington on 10/2/11; Interception Yards: 51, vs. Washington on 10/2/11; Interception Yards: 51, vs. Washington on 10/2/11; Passes Defensed: 2, twice, last at Chicago on 9/9/12; Forced Fumbles: 1, vs. Baltimore on 9/25/11; Fumble Recoveries: 1, vs. Seattle on 11/29/09.

#### 78 Max Starks - OT

HEIGHT – 6-8
WEIGHT – 345
COLLEGE – Florida
BORN – January 10, 1982
BIRTHPLACE – Orlando, Fla.
HOW ACQUIRED – FA-'12
NFL EXPERIENCE – 9<sup>th</sup> year

PRO (95-68/9-7): Re-signed a one-year contract with the Steelers on July 17, 2012...re-signed a one-year contract with the Steelers October 5, 2011...released by the Steelers on July 28, 2011...signed the franchise tender the Steelers offered him during the 2009 offseason prior to signing a four-year contract extension to keep him with the team through 2012...signed a one-year tender during the 2008 offseason after the Steelers designated him as a transition player...originally drafted by the Steelers in the third round (75th overall) of the 2004 NFL Draft. 2011 (12-12/1-1): 10/5: Signed with the Steelers on October 5, 2011 to provide depth on the offensive line...10/9 vs. Tennessee: Started at LT...helped block for Steelers' rushers to gain 174 yards on the ground and for QB Ben Roethlisberger to throw for five touchdowns...10/16 vs. Jacksonville: Made his second consecutive start at LT, and his 70th career start on the offensive line...helped block for Steelers' rushers to gain 185 yards on the ground, including RB Rashard Mendenhall's 146 yards and one touchdown, and for Roethlisberger to throw for 200 yards and one touchdown...10/23 at Arizona: Made his third straight start at LT...helped block for the Steelers' offense to gain 445 total yards and for Roethlisberger to throw for 361 yards and three touchdowns...10/30 vs. New England: Started at LT...helped block for the Steelers' offense to gain 427 total yards and for Roethlisberger to throw for a season-high 365 yards and two touchdowns...11/6 vs. Baltimore: Played in his 100th career game, and made his fifth consecutive start at LT...helped block for the Steelers' offense to gain 392 total yards and for Roethlisberger to throw for 330 yards and one touchdown...11/13 at Cincinnati: Started at LT...helped block for the Steelers' offense to gain 328 total yards and for Roethlisberger to throw for 245 yards and one touchdown...11/27 at Kansas City: Made his 75th career start at LT...helped block for Steelers' rushers to gain 108 yards on the ground...12/4 vs. Cincinnati: Started at LT...helped Pittsburgh gain 136 yards on 33 carries (4.1 avg.)...12/8 vs. Cleveland: Started at LT...helped block for the Steelers' offense to gain 416 total yards...12/19 at San Francisco: Started at LT for the 10th time this season...12/24 vs. St. Louis: Started at LT...helped block for the Steelers rushing attack to gain 169 yards...was part of an offensive line that did not allow a sack...1/1 at Cleveland: Made his 80th career start at LT...helped block for the Steelers' offense to gain 360 total yards...AFC Wild Card 1/8 at Denver: Started at LT...left the game in the second quarter with a knee injury and did not return.

2010: (7-7/0-0): Started seven games at left tackle before being placed on the Reserve/Injured List on November 10 with a neck injury...helped pave the way for RB Rashard Mendenhall to rush for a career-high 1,273 yards and for QB Ben Roethlisberger to throw for 3,200 yards and 17 touchdowns...9/12 vs. Atlanta: Helped block for QB Dennis Dixon to throw for a career-high 236 yards...helped Mendenhall rush for 120 yards including the game winning 50-yard touchdown run in overtime...helped block for a Steelers' rushing attack that had 143 yards on the ground... helped the Steelers offense gain 354 total yards...left the game with an ankle sprain in the third quarter and did not return...9/19 at Tennessee: Was inactive due to an ankle injury...9/26 at Tampa Bay: Started his 63rd career game on the offensive line... helped block for a Steelers' rushing attack that gained 201 yards on the ground and 387 total yards...helped block for Mendenhall to have 143 yards rushing, and for QB Charlie Batch to throw for 186 yards and three first-half touchdowns...was part of an offensive line that did not commit any penalties or allow a sack...10/3 vs. Baltimore: Started at left tackle...helped block for Mendenhall to have 79 yards rushing and two touchdowns and for Batch to throw for 141 yards... 10/17 vs. Cleveland: Started at left tackle...helped block for Steelers' rushers to gain 121 yards on the ground...helped block for Mendenhall to rush for 84 yards and one touchdown and for QB Ben Roethlisberger to thrown for 257 yards and three touchdowns...was part of an offensive line that did not allow a sack for the second time this season...10/24 at Miami: Started at left tackle...helped block for Roethlisberger to throw for 302 yards and two touchdowns...10/31 at New Orleans: Started at LT...helped block for Steelers' rushers to gain 108 yards on the ground and for Roethlisberger to throw for 195 yards...11/8 at Cincinnati: Started at LT...left the game in the second quarter with a neck injury and did not return...helped block for Steelers' rushers to gain 121 yards on the ground and for Roethlisberger to throw for 163 yards...11/14 vs. New England: Was placed on the Reserve/Injured List on November 10, 2010 with a neck injury.

2009: (16-16): Started all 16 games at LT...provided protection for QB Ben Roethlisberger to throw for more than 4,300 yards, 26 touchdowns, and complete 66 pct. of his passes during his record-setting season... 9/10 vs. Tennessee: Made his 12th consecutive start at LT...provided protection for Ben Roethlisberger to complete 33-of-43 passes (76.7 pct.) for 363 yards with one touchdown...9/20 at Chicago: Made his 13th consecutive start at LT... provided protection for Roethlisberger to complete 23-of-35 passes (65.7 pct.) for 221 yards with one touchdown...9/27 at Cincinnati: Made his 14th consecutive start at LT...paved way for Willie Parker to rush 25 times for 93 yards (3.7 avg.) with a long of 24...held Bengals' DE Antwan Odom, the NFL sack leader entering the game, to no sacks...10/4 vs. San Diego: Made his 15th consecutive start at LT...paved the way for Rashard Mendenhall to rush 165 yards in 29 attempts (5.7 avg.) with two touchdowns...10/11 at Detroit: Made his 16th consecutive start at LT...provided protection for Ben Roethlisberger to complete 23-of-30 passes (76.7 pct.) for 277 yards with three touchdowns...10/18 vs. Cleveland: Made his 17th consecutive start at LT...provided protection for Ben Roethlisberger to complete 23-of-35 passes (65.6 pct.) for 417 yards with two touchdowns...10/25 vs. Minnesota: Made his 18th consecutive start at LT... provided protection for Ben Roethlisberger to complete 14-of-26 passes (53.8 pct.) for 175 yards with one touchdown...11/9 at Denver: Made his 19th consecutive start at LT...provided protection for Ben Roethlisberger to complete 21-of-29 passes (72.4 pct.) for 233 yards with one touchdown...paved the way for Rashard Mendenhall to rush 22 times for 155 yards (7.0 avg.) with a long of 36...11/15 vs. Cincin-nati: Made his 20th consecutive start at LT...provided protection for Ben Roethlisberger to complete 20-of- 40 passes (50.0 pct.) for 174 yards...11/22 at Kansas City: Made his 25th consecutive start at LT...provided protection for Ben Roethlisberger to complete 32-of-42 passes (76.2 pct.) for 398 yards with three touchdowns...11/29 at Baltimore: Made his 26th consecutive start at LT...paved the way for Rashard Mendenhall to rush

95 yards in 24 attempts (4.0 avg.) with a long of 15...marked the first time of the season the offensive line did not allow a sack...12/6 vs. Oakland: Made his 27th consecutive start at LT...paved the way for Rashard Mendenhall to rush 103 yards in 20 attempts (5.2 avg.) with one touchdown...provided protection for Ben Roethlisberger to complete 18-of-24 passes (75.0 pct.) for 278 yards with two touchdowns...12/10 at Cleveland: Made his 28th consecutive start at LT...provided protection for Ben Roethlisberger to complete 18-of-32 passes (56.2 pct.) for 201 yards with a long of 24...12/20 vs. Green Bay: Made his 29th consecutive start at LT...provided protection for Ben Roethlisberger to complete 29-of-46 passes (63.0 pct.) for 503 yards and three touchdowns...12/27 vs. Baltimore: Made his 30th consecutive start at LT...provided protection for Ben Roethlisberger to complete 17-of-33 passes (51.5 pct.) for 259 yards with one touchdown...1/3 at Miami: Made his 31st consecutive start at LT...provided protection for Ben Roethlisberger to complete 18-of-27 passes (66.7 pct.) for 220 yards and three touchdowns...paved the way for Rashard Mendenhall to rush 94 yards in 20 attempts (4.7 avg.) with a long of 36 and Willie Parker to rush. 2008:(16-11/3-3): Played in all 16 regular-season games for the third time in his career, starting the final 11 at LT after an injury to Marvel Smith... also contributed on special teams...started all three postseason games at LT...paved way for Willie Parker to rush 27 times for 146 yards (5.4 avg.) with two touchdowns, the third-highest total in team postseason history during the AFC Divisional Game...9/7 vs. Houston: Played in his 17th straight game as a reserve along the offensive line and also as a contributor on special teams...9/14 at Cleveland: Played in his 18th consecutive game as a contributor on special teams...9/21 at Philadelphia: Played in his 19th consecutive game...contributed on special teams...9/29 vs. Baltimore: Played in his 20th consecutive game...contributed on special teams...10/5 at Jacksonville: Played in his 21st consecutive game as an extra tight end in goal-line formations...also contributed on special teams...10/19 at Cincinnati: Made his first start of the season and the 35th of his career at LT...provided the protection for Ben Roethlisberger to complete 17-of-28 passes for 216 yards with two touchdowns...part of an offensive line which held the Bengals without a sack...10/26 vs. New York Giants: Made his second consecutive start at LT...paved the way for Mewelde Moore to rush for 84 yards on 19 attempts (4.4 avg.) with a long of 32 yards and one touchdown...11/3 at Washington: Made his third consecutive start at LT...provided protection for Byron Leftwich to complete 7-of-10 passes for 129 yards with one touchdown and a passer rating of 145.8... 11/9 vs. Indianapolis: Made his fourth consecutive start at LT...paved the way for Moore to rush for two touchdowns, the third time this season that a Steelers' running back has rushed for multiple touchdowns in one game...11/16 vs. San Diego: Made his fifth consecutive start at LT...provided protection for Roethlisberger to finish 31-for-41 for 308 yards and a passer rating of 96.4...11/20 vs. Cincinnati: Made his sixth consecutive start at LT...paved way for the Steelers to rush for 121 yards on 37 attempts (3.3 avg.) with a long of 15 yards and one touch-down...11/30 at New England: Made his seventh consecutive start at LT...provided protection for Roethlisberger to complete 17-of-33 passes for 179 yards with two touchdowns and one interception...12/7 vs. Dallas: Made his eighth consecutive start at LT... provided protection for Roethlisberger to complete 17- of-33 passes for 204 yards with one touchdown for a passer rating of 80.9...12/14 at Baltimore: Played in his 70th career game and made his ninth consecutive start at LT...provided protection for Roethlisberger to complete 22-of-40 for 246 yards with one touchdown for a passer rating 81.9...12/21 at Tennessee: Made his 10th consecutive start at LT...provided protection for Roethlisberger to pass for a season-high 329 yards on 25-of-39 attempts with two touchdowns and two interceptions...12/28 vs. Cleveland: Made his 45th career start at LT...paved way for Parker to rush for 116 yards on 23 attempts (5.0 avg.) with one touchdown...AFC Divisional Game 1/11 vs. San Diego: Made his fifth career postseason start...paved way for Parker to rush for 146 yards on 27 attempts (5.4 avg.) with two touchdowns...AFC Championship Game 1/18 vs. Baltimore: Made his second consecutive postseason start at LT...provided protection for Roethlisberger to complete 16-of-33 passes for 255 yards with one touchdown for a passer rating of 84.8...Super Bowl XLIII 2/1 vs. Arizona: Made his third consecutive postseason start at LT...provided protection for Roethlisberger to complete 21-of-30 passes for 256 yards with one touchdown and one interception for a passer rating of 93.2.

2007: (16-4/0-0): Played in all 16 regular-season games, making four starts at LT in place of injured Maryel Smith...also filled in on special teams and as a blocking TE...placed on the Reserve/Injured List on Jan. 2...9/9 at Cleveland: Relieved Smith at LT for the last two Steelers possessions...9/16 vs. Buffalo: Saw action for the second consecutive game at LT...helped Willie Parker have his 15th 100-yard rushing game of his career...part of a line that allowed the offense to pick up 420 total yards, with 184 coming on the ground and 236 in the air... 9/23 vs. San Francisco: Saw limited action on the offensive line, mostly in goal-line situations...9/30 at Arizona: Saw limited action on the offensive line, but helped allow Ben Roethlisberger to pass for 242 yards...10/7 vs. Seattle: Saw action after Smith was bothered with a knee injury and helped the offense pick up 342 total yards, with 163 rushing and 179 passing...allowed Parker to have his 17th career and fourth 100-yard rushing game of the season (102 yards)...also made way for Najeh Davenport to rush for 58 yards and two rushing TDs...10/21 at Denver: Saw extensive play as a blocking TE...part of a line that allowed the offense to gain 379 total yards and allowed Roethlisberger to pass for 290 yards, four TDs...10/28 at Cincinnati: Saw limited action on offense and also played on special teams...11/5 vs. Baltimore: Played in his 48th career game and saw extensive action as a blocking TE...was a key factor in Roethlisberger going 13-of- 16 passing for 209 yards with a career-high five TDs, while registering a perfect passer rating of 158.3...also a major part in Roethlisberger being able to pass for a TD in 13 consecutive games, which broke Terry Bradshaw's previous record of 12...11/11 vs. Cleveland: Saw extensive playing time as a blocking tight end, while playing in his ninth consecutive game...helped the offense pick up 401 total yards, while helping Parker to rush for 105 yards on 25 attempts (4.2 avg.), giving him his sixth 100-yard rushing game of the season...also made it possible for Roethlisberger to complete 23-of-35 passes for 278 yards and two TDs while finishing with a passer rating of 99.9...11/18 at New York Jets: Played in his 10th consecutive and 50th career game...saw extensive action as a blocking TE...part of an offensive line that allowed the Steelers to gain 263 total yards, 112 rushing and 151 passing...11/26 vs. Miami: Made his first start of the season in place of the injured Smith...12/2 vs. Cincinnati: Made his second consecutive and career start at LT in place of the injured Smith...part of an offensive line that allowed Roethlisberger to pass for two TDs, while also helping Parker gain 87 rushing yards, passing Barry Foster and Dick Hoak on the all-time rushing list for fifth place with 3,975 rushing yards...12/9 at New England: Saw action on special teams...12/16 vs. Jacksonville: Replaced Smith in the fourth quar-ter...part of an offensive line that helped Parker rush for 100 yards on 14 carries (7.1 avg.), which gave him his eighth 100-yard rushing game of the season...12/20 at St. Louis: Played in his 15th consecutive game, while starting in place of an injured Smith at LT... helped Davenport run for 123 yards on 24 carries (5.1 avg.) and one TD, while also allowing Roethlisberger to finish 16-of-20 passing for 261 yards and three TDs, which gave him his third perfect (158.3) passer rating of his career...12/30 at Baltimore: Started at LT for the second consecutive game...1/2: Placed on Reserve/Injured List.

2006: (14-14): Started the first 14 games of the year before sitting out the last two with a knee injury...9/7 vs. Miami: Started at RT for the 27th consecutive game and helped team gain 143 rushing yards...9/18 at Jacksonville: Started at RT...9/24 vs. Cincin-nati: Started at RT and helped Willie Parker gain 133 yards, his second 100-yard game this season...10/8 at San Diego: Started at RT for the 20th consecutive game...10/15 vs. Kansas City: Started at RT...helped offense gain 457 yards, including 219 rushing yards on 42 rushes (5.2 avg.) and three TDs...10/22 at Atlanta: Started at RT and helped team gain 473 yards and five touchdowns...10/29 at Oakland: Started at RT...11/5 vs. Denver: Started at RT and helped the offense gain 499 total yards...11/12 vs. New Orleans: Started at RT and helped the offense gain 467 yards of offense and five touchdowns, including 217 rushing yards...helped Parker rush for 213 yards (third-highest total in team history)...11/19 at Cleveland: Started at RT...11/26 at Baltimore: Started at RT...12/3 vs. Tampa Bay: Started at RT...12/7 vs. Cleveland: Helped the offense possess the ball for 38:47 and gain 528 total yards, including 303 rushing yards on 52 carries (5.8 avg.) and two touchdowns...helped Parker set a new franchise single-game rushing record with 223 yards...12/17 at Carolina: Started at RT and helped the offense possess the ball for 37:13...12/24 vs. Baltimore: Missed his first career game because of a knee injury...12/31 at Cincinnati: Was inactive with a knee injury.

2005: (16-16/4-4): Entered season as starter for the first time...started every game at right tackle... helped the Steelers rank third in the AFC and fifth in the NFL in rushing yards per game (138.9 avg.)...quided the way for first-year starter Willie Parker to eclipse the 1,000-yard rushing mark for the first time in his career...9/11 vs. Tennessee: Started at right tackle...helped Parker set a team record with 161 rushing vards in a season-opener...9/18 at Houston: Started at right tackle...helped team rush for 135 yards, including 111 by Parker...9/25 vs. New England: Started his third straight game at right tackle...10/10 at San Diego: Started at right tackle...helped team control possession for 33:23...10/16 vs. Jacksonville: Started his fifth straight game at right tack-le...10/23 at Cincinnati: Started at right tackle and helped the offense compile 221 rushing yards and possess the ball for 35:29...10/31 vs. Baltimore: Started at right tackle...11/6 at Green Bay: Started at right tackle and helped team compile 154 rushing yards...11/13 vs. Cleveland: Started at RT...helped the team rush for 159 yards on 41 carries (3.9 avg.) and three touchdowns...also helped the offense possess the ball for 36:23...11/20 at Baltimore: Started at right tackle for the 10th time this season...11/28 at Indianapolis: Started at right tackle...12/11 vs. Cincinnati: Started for the 12th straight game at right tackle...12/11 vs. Chicago: Started at RT and helped team gain 190 yards rushing on 46 carries (4.1 avg.) and score two touchdowns...12/18 at Minnesota: Started at RT and helped the team compile 142 rushing yards and possess the ball for 36:48...12/24 at Cleveland: Started at RT and helped the team rush for 209 yards on 35 carries (6.0 avg.)...1/1 vs. Detroit: Started at RT and helped team rush for four TDs and 199 yards on 44 attempts (4.5 avg.)...AFC Wild Card Game 1/8 at Cincinnati: Started at RT and helped team gain 346 total yards on offense...AFC Divisional Game 1/15 at Indianapolis: Started at RT and helped team gain 112 rushing yards and 295 total...AFC Championship Game 1/22 at Denver: Started at RT and helped team gain 358 total yards on offense...Super Bowl XL 2/5 vs. Seattle: Started at RT and helped team rush 33 times for 181 yards (5.5 avg.) and two touchdowns...threw a key block on the longest run from scrimmage in Super Bowl history (75-yard TD

**2004:** (10-0/2-0): Was inactive for first six games... saw action as a reserve in final 10 regular-season games and both postseason contests...10/31 vs. New England: Made his first appearance as a pro.

**COLLEGE:** Competed as a left offensive tackle and right guard as a senior after playing left tackle as a junior and right tackle during his sophomore campaign...was elected a University of Florida Student Senator during his freshman year... majored in sociology. **2003:** All-American third-team and All-Southeastern Conference first-team selection by The NFL Draft Report...added All-SEC first-team honors from the league's coaches...shared the team's Offensive Captain Award with tight end Ben Troupe... received the Bob Bryan Student-Athlete Award. **2002:** All-SEC honorable mention...started every game at left tackle. **2001:** Named the team's Most Improved Offensive Lineman...started every game at right offensive tackle. **2000:** Saw action on the offensive line for seven games as a true freshman.

**PERSONAL:** Attended Lake Highland Prep (Orlando, Fla.)...was one of the state's top offensive linemen in 1999...named to Super Prep's, National Bluechips and Prep Star's All- American teams...was a *USA Today* honorable mention All-American...Super Prep ranked him among the state of Florida's top 20 players and top three offensive linemen...was a two-time All-Conference selection in basketball...was heavily involved in the community in college, including serving as a tutor and working with Kids Against Drugs, Alcohol and Tobacco...six relatives played in the National Football League, including his father, Ross Browner, who was a first-round selection in the 1978 NFL Draft by Cincinnati...Browner was a two-time (1976, 1977) All-American defensive lineman at Notre Dame and won the Lombardi and Maxwell Awards...son of Ross Browner and Max and Elleanor Starks...has five brothers and one sister...Full name: Max Weisner Starks IV.

#### STARKS' CAREER TOTALS

Year	Team	GP	GS
2004	Pittsburgh	10	0
2005	Pittsburgh	16	16
2006	Pittsburgh	14	14
2007	Pittsburgh	16	4
2008	Pittsburgh	16	11
2009	Pittsburgh	16	16
2010	Pittsburgh	7	7
2011	Pittsburgh	12	12
NFL To	otals	107	80

#### STARKS' CAREER POSTSESON TOTALS

Year	Team	GP	GS
2004	Pittsburgh	2	0
2006	Pittsburgh	4	4
2008	Pittsburgh	3	3
2011	Pittsburgh	1	1
NFL To	otals	10	8

#### 30 DeMarcus Van Dyke - CB

HEIGHT – 6-1 WEIGHT – 187 COLLEGE – Miami, Fla. BORN – Jan. 17, 1989 BIRTHPLACE – Miami, Fla. HOW ACQUIRED – FA-'12 NFL EXPERIENCE – 2<sup>nd</sup> year

**PRO (14-4/0-0):** Signed by the Steelers on September 7, 2012...released by the Oakland Raiders on September 3, 2012...originally drafted by the Raiders in the third round (81st overall) of the 2011 NFL Draft.

2011 (14-4/0-0): Saw action in 14 games, making four starts in his rookie season with the Raiders...had 11 tackles, four passes defensed and one interception...added two tackles and one fumble recovery on special teams...10/9 at Houston: Started his first career game at cornerback...had three tackles and added one tackle on special teams...10/16 vs. Cleveland: Started at cornerback...had two tackles and two passes defensed...10/23 vs. Kansas City: Started at cornerback...had a career-high four tackles and had his first career interception, picking off Chiefs' QB Matt Cassell...added two pass breakups...11/20 at Minnesota: Had one special teams tackle and recovered his first career fumble on a kickoff return.

**COLLEGE:** A two-sport (football and track) athlete at Miami...played in 50 games, making 21 starts for the Hurricanes...had 80 tackles, three TFLs, three interceptions and 10 pass breakups. **2010:** Played in all 13 games, making three starts...set career highs in interceptions (2) and pass breakups (5)...added 20 tackles and one forced fumble. **2009:** Played in 12 games with eight starts...had a career-high 30 tackles...added two TFLs, three pass breakups and one interception. **2008:** Played in 13 games, making two starts...had 16 tackles and one pass breakup. **2007:** Saw action in 12 games, making eight starts...had 14 tackles and one pass breakup.

**PERSONAL:** Attended Monsignor Pace High School (Miami Gardens, Fla.)...finished his senior season with 56 tackles and seven interceptions...added 21 receptions for 417 yards...returned two kickoffs and four punts for touchdowns in his junior year...a member of the *Atlanta Journal-Consitution* Super Southern 100.

		VAN DYKE'S 2011 GAME-BY-GAME STATISTICS												
Date	Opponent	GP	GS	T	ΑT	TOT	Sacks	Yds	Int/Yds	PD	FF	FR		
9/12	at Denver	1	0	1	0	1	0.0	0.0	0/0	0	0	0		
9/18	at Buffalo	1	0	0	0	0	0.0	0.0	0/0	0	0	0		
9/25	N.Y. JETS					I	NACTIVE							
10/2	<b>NEW ENGLAND</b>	1	0	0	0	0	0.0	0.0	0/0	0	0	0		
10/9	at Houston	1	1	3	0	3	0.0	0.0	0/0	0	0	0		
10/16	CLEVELAND	1	1	2	0	2	0.0	0.0	0/0	2	0	0		
10/23	KANSAS CITY	1	1	4	0	4	0.0	0.0	1/2	2	0	0		
11/6	DENVER	1	1	0	0	0	0.0	0.0	0/0	0	0	0		
11/10	at San Diego					I	NACTIVE							
11/20	at Minnesota	1	0	0	0	0	0.0	0.0	0/0	0	0	0		
11/27	CHICAGO	1	0	0	0	0	0.0	0.0	0/0	0	0	0		
12/4	at Miami	1	0	0	0	0	0.0	0.0	0/0	0	0	0		
12/11	at Green Bay	1	0	0	0	0	0.0	0.0	0/0	0	0	0		
12/18	DETROIT	1	0	0	1	1	0.0	0.0	0/0	0	0	0		
12/24	at Kansas City	1	0	0	0	0	0.0	0.0	0/0	0	0	0		
1/1	SAN DIEGO	1	0	0	0	0	0.0	0.0	0/0	0	0	0		
SEASO	N TOTALS	14	4	10	1	11	0.0	0.0	1/2	4	0	0		

Career Special Teams Tackles (2) 2 in '11.

Additional Statistic: Recovered his first career fumble on special teams on 11/20/11 at Minnesota.

#### Regular-Season Single-Game Highs:

Total Tackles: 4, vs. Kansas City, 10/23/11; Solo Tackles: 4, vs. Kansas City, 10/23/11; Interceptions: 1, vs. Kansas City, 10/23/11; Interception Yards: 2, vs. Kansas City, 10/23/11; Passes Defensed: 2, twice, last vs. Kansas City, 10/23/11.

#### 35 Josh Victorian - CB

HEIGHT – 5-10
WEIGHT – 190
COLLEGE – Louisiana Tech
BORN – July 10, 1988
BIRTHPLACE – New Orleans, La.
HOW ACQUIRED – FA-'12
NFL EXPERIENCE – 1st Year

**PRO (0-0/0-0):** Added to the Steelers' active roster on December 8, 2012...signed to the Steelers' practice squad on December 4, 2012...released by the Steelers on November 28, 2012...signed to the Steelers' practice squad on September 1, 2012...released by the Steelers on August 31, 2012...signed a one-year contract with the Steelers on August 3, 2012...released by the New Orleans Saints May 15, 2012...signed by the Saints on January 18, 2012...released from the New England Patriots practice squad on November 24, 2011...signed to the Patriots practice squad on November 23, 2011...released from the Patriots practice squad on November 17, 2011...added to the Patriots practice squad on October 28, 2011...released from the Patriots practice squad on October 28, 2011...released from the Patriots practice squad on October 7, 2011...released from the Patriots practice squad on October 5, 2011...added to the Patriots practice squad on September 22, 2011...released by the Baltimore Ravens on September 3, 2011...originally signed with the Ravens as an undrafted rookie free agent on July 28, 2011.

**COLLEGE:** Saw action in 33 games, recording 87 tackles, 4.5 TFLs, five interceptions and 27 pass breakups...**2010:** Started in all 12 games...recorded 36 total tackles 25 solo and 11 assisted...intercepted two passes, returning them 10 yards, while recording a team-best 14 pass break-ups...recorded three tackles against Grambling (9/4) while intercepting one pass and returning it nine yards...credited with one solo tackle against Southern Miss (9/25) while intercepting one pass as well...made five tackles at Hawaii (10/2)...recorded four pass break-ups and registered four tackles - two solo and two assisted - in Tech's 48-35 win over Idaho (10/16)... recorded five total tackles against Fresno State (11/6) with four solo tackles, one assisted tackle and one pass break-up...registered four total tackles at New Mexico State (11/13) while breaking up one pass...recorded a career-high five pass break-ups at San Jose State (11/27) while also making two solo tackles...registered five total tackles against No. 14 Nevada (12/4). **2009:** Saw action in nine games, starting in five and making a big impact late in the season...recorded 31 tackles with 3.5 coming for a total loss of 15 yards...registered three interceptions...recorded six solo tackles at Idaho (10/31) while grabbing his first career interception...registered a career day against No. 5 Boise State (11/6) with nine total tackles - seven solo, two assisted - and returned an interception 75 yards for a touchdown...credited five total tackles at No. 9 LSU (11/14) with 1.5 tackles coming for a loss of eight yards and breaking up a pass...credited with four solo tackles against San Jose State (12/5), including one for a loss of one yard, and grabbed his third interception of the season. **2008:** Saw action in nine games for the Bulldogs...totaled 11 tackles on the season...had five tackles on the season going into the Independence Bowl vs. Northern Illinois, then recorded six tackles in the Bowl game. **2007:** Played in three games with one start...recorded eight ta

**PERSONAL:** Attended Destrehan High School (Destrehan, La.)...played cornerback and safety and helped lead Destrehan to the state Class 5A playoffs all three years...advanced to the quarterfinals as a junior...named first team All-District 5-5A three straight years...played in the Bayou Region All-Star game...nominated to play in the Louisiana/Texas All-Star game...recorded 14 interceptions over his final two years...also returned three punts for scores as a senior...son of Edward Victorian Jr. and Angela Allen...has one older brother, Edward III, and two younger sisters, Jamie Allen and Johneshia Allen...Full name: Josh Jermaine Victorian.



# **Final Preseason**

# Statistics

- → Preseason Statistics (Off./Def./Spec. Teams)
- → Preseason Starting Lineups



```
PITTSBURGH STEELERS / PRESEASON / WEEK 5 / THROUGH THURSDAY, AUGUST 30,
                                                                           2012
                                               * RUSHING
WON 3, LOST 1
                                                                          No. Yds
                                                                                    Avg Long TD
                                       69,144 Dwyer
08/09 L 23-24
                 at Philadelphia
                                                                          28
                                                                              147
                                                                                    5.3
                                                                                          33
                                                                                               0
                 Indianapolis
08/19 W 26-24
                                       54,559 B. Batch
                                                                          41
                                                                              123
                                                                                    3.0
                                                                                          16
                                                                                               0
08/25 W 38- 7
                 at Buffalo
                                       67,383 Rainey
                                                                          16
                                                                               61
                                                                                    3.8
                                                                                          41t
                                                                                               1
08/30 W 17-16
                                                                               58
                 Carolina
                                       50,122 Harris
                                                                          15
                                                                                    3.9
                                                                                          13
                                                         TM
                                                                          12
                                                                               45
                                                                                    3.8
                      Pitt.
                                  Opp.
                                              Harris
                                                                                          13
                                                                                               0
TOTAL FIRST DOWNS
                            65
                                               Ford
                                                                           8
                                                                               42
                                                                                    5.3
                                                                                          2.2
                                                                                               0
 Rushing
                            28
                                       25
                                               Redman
                                                                          17
                                                                               38
                                                                                    2.2
                                               J. Johnson
                            34
                                       49
                                                                           7
                                                                               36
                                                                                    5.1
                                                                                               0
  Passing
                                                                                          16
  Penalty
                             3
                                        3
                                               C. Batch
                                                                           1
                                                                                9
                                                                                    9.0
                                                                                          9
                                                                                               0
                                    17/55
                                                                                    1.6
  3rd Down: Made/Att
                         23/64
                                               Clay
                                                                           5
                                                                                8
                                                                                               0
                            35.9
                                       30.9
                                               Roethlisberger
                                                                           2
                                                                                           5
  3rd Down Pct.
                                                                                7
                                                                                    3.5
                                                                                               \cap
  4th Down: Made/Att
                           2/2
                                      3/5
                                                                           4
                                                                                           2
                                                                                               0
                                               W. Johnson
                                                                                3
                                                                                    0.8
  4th Down Pct.
                          100.0
                                       60.0
                                               Leftwich
                                                                           2
                                                                                2
                                                                                    1.0
                                                                                           2
                                                                                               0
                         32:21
                                    27:39
POSSESSION AVG.
                                               Gilreath
                                                                           1
                                                                                1
                                                                                    1.0
                                                                                           1
                                                                                               0
TOTAL NET YARDS
                         1283
                                    1388
                                               Maze
                                                                           1
                                                                                1
                                                                                    1.0
                                                                                          1
                                                                                               0
                          320.8
                                      347.0
                                               TEAM
  Avg. Per Game
                                                                         145
                                                                              523
                                                                                          41t
                                                                                               2.
                                                                                    3.6
 Total Plays
                          258
                                      260
                                               OPPONENTS
                                                                         85
                                                                              370
                                                                                    4.4
                                                                                          33
                                                                                               3
 Avg. Per Play
                            5.0
                                       5.3
                                               * RECEIVING
                                                                          No.
                                                                              Yds
                                                                                    Avg Long
                                                                                              TD
NET YARDS RUSHING
                                      370
                                               A. Brown
                                                                              204
                                                                                          57t
                          523
                                                                          11
                                                                                   18.5
                                                                                               3
                          130.8
                                      92.5
                                                                           7
                                                                               66
                                                                                    9.4
                                                                                          57t
  Avg. Per Game
                                               Rainey
                          145
                                       85
                                               Cotchery
                                                                               53
                                                                                    8.8
                                                                                               0
  Total Rushes
                                                                           6
                                                                                         16
                         760
                                                                               78
NET YARDS PASSING
                                     1018
                                               Gilreath
                                                                           5
                                                                                   15.6
                                                                                          41
                                                                                               0
                          190.0
                                                                           5
                                                                               74
  Avg. Per Game
                                      254.5
                                               Sanders
                                                                                   14.8
                                                                                          37t
                         14/80
                                                                           5
                                                                                          7
                                                                                               0
  Sacked/Yards Lost
                                     4/14
                                               Pope
                                                                               16
                                                                                    3.2
                                               Williams
  Gross Yards
                         840
                                     1032
                                                                           4
                                                                               49
                                                                                   12.3
                                                                                          26
                                                                                               1
                         99/69
  Att./Completions
                                   171/85
                                               Dwyer
                                                                           4
                                                                               46
                                                                                   11.5
                                                                                          33
                        69.7
                                       49.7
                                                                                    5.0
  Completion Pct.
                                               Paulson
                                                                           4
                                                                               2.0
                                                                                          10
                                                                                               0
  Had Intercepted
                            1
                                        6
                                               Saunders
                                                                           3
                                                                               45
                                                                                   15.0
                                                                                          29
                                                                                               1
                         28/45.9
                                    27/41.3
PUNTS/AVERAGE
                                              Maze
                                                                           2
                                                                               32
                                                                                   16.0
                                                                                          31
                                                                                               0
NET PUNTING AVG.
                        28/38.4
                                    27/37.8
                                               B. Batch
                                                                           2
                                                                               20
                                                                                   10.0
                                                                                          11
                                                                                               0
                        26/209
                                   21/190
                                                                           2
PENALTIES/YARDS
                                               Miller
                                                                               15
                                                                                    7.5
                                                                                          9
                                                                                               0
                                      4/2
                                                                                          7
FUMBLES/BALL LOST
                           3/0
                                               D. Johnson
                                                                           2
                                                                               13
                                                                                    6.5
                                                                                               0
TOUCHDOWNS
                            11
                                        9
                                               Redman
                                                                           2
                                                                               13
                                                                                    6.5
                                                                                          8
                                                                                               0
  Rushing
                             2.
                                        3
                                               Harris
                                                           LG
                                                                           2
                                                                                8
                                                                                    4.0
                                                                                               0
                                                           ΤМ
                                                                           1
                                                                                    4.0
                                                                                           4
  Passing
                             8
                                        6
                                               Harris
                                                                                4
                                                                                               0
                                        0
                                               Beiler
                                                                           1
                                                                               30
                                                                                   30.0
                                                                                          30
                                                                                               0
  Returns
                             1
* SCORE BY PERIODS
                       Q1
                           Q2
                               Q3
                                   Q4
                                       OT PTS W. Johnson
                                                                           1
                                                                               2.7
                                                                                   27.0
                                                                                          2.7
                                                                                               0
TEAM
                       2.7
                           2.4
                               2.0
                                   33
                                        0 104 Peelle
                                                                           1
                                                                               2.1
                                                                                   21.0
                                                                                          2.1
                                                                                               0
                        7
                                                                                          14
OPPONENTS
                           20
                               28
                                   16
                                        0
                                           71 Clemons
                                                                           1
                                                                               14
                                                                                   14.0
* SCORING
               TD-Ru-Pa-Rt K-PAT
                                     FG S PTS TEAM
                                                                         69
                                                                              840
                                                                                   12.2
                                                                                          57t
                                                                                               8
Hrapmann
                0 0 0
                         0
                             3/3
                                   6/6
                                        0
                                           21 OPPONENTS
                                                                         85 1032
                                                                                   12.1
                                                                                          79t
                                                                                               6
                3 0
                                        0
                                           18 * INTERCEPTIONS
                                                                        No. Yds
                                                                                   Avg Long
A. Brown
                                                                                              TD
                0
                   0
                       0
                          0
                             8/8
                                   3/30
                                                                         1
                                                                              53
                                                                                  53.0
                                                                                          53
                                                                                               0
Suisham
                                           17 Woods
                                                                                  49.0
                2
                   1
                      1
                          0
                                        0
                                           12 Taylor
                                                                          1
                                                                              49
                                                                                          49t
                                                                                               1
Rainey
                2 0
                      2.
                                           12 Golden
                                                                              47
                                                                                  47.0
                                                                                          47
                                                                                               0
Sanders
                          0
                                        0
                                                                          1
                1 1 0
                                            6 C. Allen
                                                                                  10.0
                      Ω
                                                                              10
                                                                                          10
                                                                                               0
Redman
                          0
                                        0
                                                                          1
                      1
                          0
                                             6 Victorian
                                                                          1
                                                                               9
                                                                                   9.0
                                                                                          9
                                                                                               0
Saunders
                                        0
                1 0
                                             6 Polamalu
                                                                               0
                                                                                   0.0
                                                                                           0
Tavlor
                       0
                                        0
                                                                          1
                                                                                               0
                          1
Williams
                1 0 1
                          0
                                        0
                                             6 TEAM
                                                                          6
                                                                             168
                                                                                  28.0
                                                                                          53
                                                                                               1
                                   9/ 9 0 104 OPPONENTS
TEAM
               11
                   2
                       8
                          1 11/11
                                                                          1
                                                                              6
                                                                                   6.0
                                                                                          6
                                                                                               0
                  3 6 0
                                           71 * PUNTING
                9
                            8/8 3/50
                                                                  No. Yds Avg Net TB In Lg
OPPONENTS
                                                                                              В
2-Pt Conv: TM 0-0, OPP 0-1
                                               Butler
                                                                   28 1284 45.9 38.4 3 6 61 0
SACKS: Bryant 1, C. Carter 1, McLendon 1,
                                               TEAM
                                                                   28 1284 45.9 38.4
                                                                                      3
                                                                                         6 61
                                                                   27 1114 41.3 37.8 1 10 60 1
Woodley 1, TM 4, OPP 14
                                               OPPONENTS
FUM/LOST: Leftwich 2/0, Rainey 1/0
                                               * PUNT RETURNS
                                                                       Ret FC Yds Avg Long TD
                                                                         7
                                                                           0
                                                                                61
                                                                                     8.7 24
                                                                                               0
                                               Rainev
                                               Maze
                                                                         4
                                                                            1
                                                                                8
                                                                                     2.0
                                                                                           5
                                                                                               0
                                               Gilreath
                                                                            0
                                                                                 4
                                                                                     2.0
                                                                                73
                                                                        13
                                                                                     5.6
                                                                                               0
                                               TEAM
                                                                            1
                                                                                           24
                                                                            5 149
                                               OPPONENTS
                                                                        16
                                                                                     9.3
                                                                                           20
                                                                                               Ω
                                               * KICKOFF RETURNS
                                                                         No. Yds
                                                                                   Avg Long
                                                                                              TD
                                                                              66
                                                                                  22.0
                                               Rainey
                                                                          3
                                                                                          24
                                                                                               0
                                               Gilreath
                                                                          1
                                                                              22
                                                                                  22.0
                                                                                          22
                                                                                               0
                                                                                  28.0
                                               Maze
                                                                              28
                                                                                          28
                                                                                               0
                                                                          1
                                                                                   0.0
                                               Paulson
                                                                          1
                                                                               0
                                                                                          0
                                                                                               0
                                               TEAM
                                                                          6
                                                                             116
                                                                                  19.3
                                                                                          28
                                                                                               0
                                                                             328
                                                                                  27.3
                                                                                          46
                                               OPPONENTS
                                                                         12
                                                                                               0
                                               * FIELD GOALS
                                                                     1-19 20-29 30-39 40-49 50+
                                               Hrapmann
                                                                     0/0
                                                                           2/ 2
                                                                                 1/ 1
                                                                                       3/ 3 0/0
                                                                     0/0
                                                                           0/0
                                                                                 1/1
                                                                                        2/20/0
                                               Suisham
                                                                          2/ 2 2/ 2 5/ 5 0/0
0/ 0 1/ 1 0/ 0 2/4
                                                                     0/0
                                                                          2/ 2
                                               TEAM
                                               OPPONENTS
                                                                     0/0
                                               Hrapmann: (43G)(25G,39G,43G,22G)(40G)()
                                               Suisham: (46G,31G)()()(49G)
                                               TM: (46G,31G,43G)(25G,39G,43G,22G)(40G)(49G)
                                               OPP: (51G)(53G)()(31G,56N,50N)
* PASSING
                           Att Cmp
                                    Yds
                                         Cmp% Yds/Att TD
                                                          TD% Int Int% Long Sack/Lost Rating
                                          70.7 7.29
75.0 7.75
                                                            4.9 1
                                                                          57t
Roethlisberger
                            41
                                 29
                                     299
                                                        2
                                                                      2.4
                                                                                 4 /
                                                                                     16
                                                                                         97.5
C. Batch
                            24
                                 18
                                     186
                                                        1
                                                            4.2
                                                                 0
                                                                      0.0
                                                                           41
                                                                                 3/
                                                                                     11
                                                                                          110.8
J. Johnson
                            21
                                     236
                                           66.7 11.24
                                                        2
                                                            9.5
                                                                0
                                                                      0.0
                                                                           57t
                                                                                 5/
                                                                                     33
                                                                                          136.2
                            13
                                  8
                                     119
                                           61.5 9.15
                                                        3
                                                           23.1 0
                                                                           39+
                                                                                 2/
                                                                                     2.0
Leftwich
                                                                      0.0
                                                                                          131.1
TEAM
                            99
                                 69
                                     840
                                           69.7
                                                 8.48
                                                        8
                                                            8.1
                                                                 1
                                                                      1.0
                                                                           57t
                                                                                14/
                                                                                     80
                                                                                          118.2
                                                                6
OPPONENTS
                           171
                                 85 1032
                                          49.7 6.04
                                                        6
                                                            3.5
                                                                      3.5
                                                                           79t
                                                                                 4 /
                                                                                     14
                                                                                          65.7
```

# 2012 PITTSBURGH STEELERS PRESEASON DEFENSIVE/SPECIAL TEAMS STATISTICS

				Sacks/		Int./				SPECIAL TEAMS STATISTICS					cs
Player	U	Α	Tot	Yds.	QP	Yards	PD	FF	FR	U	Α	Tot	FF	FR	BL
Spence	9	5	14	0/0	0	0/0	0	0	0	1	1	2	0	0	0
M. McFadden	12	1	13	0/0	0	0/0	0	0	0	1	1	2	0	0	0
Mundy	10	3	13	0/0	0	0/0	0	0	0	0	1	1	0	0	0
B. Johnson	8	3	11	0/0	1	0/0	1	0	0	l 1	0	1	0	0	0
Lewis	8	1	9	0/0	0	0/0	2	0	0	0	0	0	Ō	0	Ō
C. Allen	7	1	8	0/0	0	1/10	4	0	0	0	0	0	0	0	0
W. Allen	7	1	8	0/0	0	0/0	0	0	0	l ŏ	2	2	0	0	Ö
C. Brown	7	1	8	0/0	Ő	0/0	2	0	Õ	Ιĭ	0	1	0	1	Õ
Clark	7	0	7	0/0	0	0/0	0	0	0	l ö	Ö	Ö	0	Ö	Ö
Cromartie-Smith	4	3	7	0/0	0	0/0	1	0	0	2	0	2	0	0	0
Timmons	4	3	7	0/0	1	0/0	Ó	1	0	0	0	0	0	0	0
Carter	3	4	7	1/1	3	0/0	0	0	0		2	2	0	0	0
Polamalu	5 5	1	6	0/0	0	1/0	1	0	0		0	0	0	0	0
Golden	4	2	6	0/0	0	1/47	2	0	0	0	2	2	0	0	0
	•	2							1			0	-		
Hood	4		6	0/0	1	0/0	1	0		1 -	0	-	0	0	0
McLendon	3	3	6	1/7	1	0/0	0	0	0	0	0	0	0	0	0
Victorian	5	0	5	0/0	0	1/9	3	0	0	1	0	1	0	0	0
Baker	4	1	5	0/0	0	0/0	0	0	0	0	0	0	0	0	0
Bryant	3	2	5	1/1	2	0/0	0	0	0	0	0	0	0	0	0
Foote	3	2	5	0/0	1	0/0	1	0	0	0	0	0	0	0	0
lvy	2	3	5	0/0	0	0/0	0	0	0	1	1	2	0	0	1
Frederick	4	0	4	0/0	0	0/0	1	0	0	2	0	2	0	0	0
W. McFadden	4	0	4	0/0	0	0/0	0	0	0	0	0	0	0	0	0
Heyward	0	4	4	0/0	1	0/0	0	0	0	0	0	0	0	0	0
Sylvester	3	0	3	0/0	0	0/0	0	0	0	0	0	0	0	0	0
Taylor	3	0	3	0/0	0	1/49	2	0	0	0	0	0	0	0	0
Keisel	2	1	3	0/0	0	0/0	0	0	0	0	0	0	0	0	0
Hicks	2	0	2	0/0	1	0/0	1	0	0	3	0	3	0	0	0
Robinson	2	0	2	0/0	1	0/0	1	0	0	0	1	1	0	0	0
Rolle	2	0	2	0/0	0	0/0	0	0	0	2	0	2	0	0	0
Ta'amu	1	1	2	0/0	0	0/0	0	0	0	0	0	0	0	0	0
Hampton	1	1	2	0/0	Ō	0/0	0	0	0	0	0	0	Ō	Ö	0
Woodley	1	1	2	1/5	2	0/0	1	0	0	0	0	0	0	0	0
Blanc	1	0	1	0/0	0	0/0	0	Ö	Ö	١ŏ	Õ	Ö	Õ	Ö	Õ
Freeman	1	Ö	1	0/0	0	0/0	1	0	0	Ιŏ	Ö	Ö	0	0	0
Igbinosun	1	0	1	0/0	0	0/0	Ö	0	0	Ιŏ	Ö	0	Õ	0	0
Woods	1	0	1	0/0	1	1/53	1	0	0		0	0	0	0	0
Maze	Ó	0	Ó	0/0	0	0/0	Ó	0	0	2	1	3	0	0	0
McCoy	0	0	0	0/0	0	0/0	0	0	0	2	0	2	0	0	0
Paulson	0	0	0	0/0	0	0/0	0	0	0	1	0	1	0	0	0
B. Batch	0	0	0	0/0	0	0/0	0	0	0		0	1	0	0	0
	-				-		-	-	-	1 .	-	-	-	-	
Gilreath	0	0	0	0/0	0	0/0	0	0	0	1	0	1	0	0	0
Suisham	0	0	0	0/0	0	0/0	0	0	0	0	1	1	0	0	0
TOTALS OPPONENTS	148 186	50 75	198 261	4/14 17/80	16 16	6/168 1/6	26 5	1 2	1 0	22 18	13 0	35 18	0 0	1 0	1 0

## **2012 STARTING LINEUPS**

#### **OFFENSE**

#### **Opponent**

	<u>WR</u>	<u>LT</u>	<u>LG</u>	<u>C</u>	<u>RG</u>	<u>RT</u>	<u>TE</u>	<u>WR</u>	<u>QB</u>	<u>RB</u>	<u>FB</u>
Preseason											
at Philadelphia (8/9)	Brown	Adams	Foster	Pouncey	DeCastro	Gilbert	Miller	Sanders	Roethlisberger	Redman	W. Johnson
INDIANAPOLIS (8/19)	Brown	Gilbert	Colon	Pouncey	DeCastro	Foster	Miller	Sanders	Roethlisberger	Dwyer	W. Johnson
at Buffalo (8/25)	Brown	Starks	Colon	Pouncey	DeCastro	Gilbert	Miller	Sanders	Roethlisberger	Redman	W. Johnson
CAROLINA (8/30)	Sanders	Starks	Colon	Legursky	Foster	Gilbert	Pope	Cotchery	C. Batch	Dwyer	Rainey

## **2012 STARTING LINEUPS**

#### **DEFENSE**

#### **Opponent**


	<u>LE</u>	<u>NT</u>	<u>RE</u>	<u>LOLB</u>	LILB	RILB	ROLB	<u>LCB</u>	<u>RCB</u>	<u>SS</u>	<u>FS</u>
<u>Preseason</u>											
at Philadelphia (8/9)	Hood	McLendon	C. Allen (CB)	Woodley	Foote	Timmons	Carter	Lewis	Taylor	Polamalu	Clark
INDIANAPOLIS (8/19)	Hood	McLendon	Keisel	Woodley	Foote	Timmons	Carter	Lewis	Taylor	Polamalu	Clark
at Buffalo (8/25)	Hood	McLendon	Keisel	Woodley	Foote	Timmons	Carter	Lewis	Taylor	Polamalu	Clark
CAROLINA (8/30)	Bryant	Hampton	Heyward	Robinson	Foote	Timmons	Carter	Lewis	C. Allen	Mundy	W. Allen



# 2012 Regular Season

Statistics

- **♦** Statistics (Offense/Def./Spec. Teams)
- **♦ Starting Lineups, Player Participation**
- Individual Highs
- Drive Engineering, Scoring Drives
- → Third/Fourth Down Conversions



	ERS / WEEK 17 /	THROUGH SUNDA	AY, DECEMBER 30, 20	
WON 8, LOST 8	- t D	76 000	* RUSHING	No. Yds Avg Long TD
09/09 L 19-31 09/16 W 27-10	at Denver New York Jets	76,823	Dwyer Redman	156 623 4.0 34 2 110 410 3.7 28 2
09/16 W 2/-10 09/23 L 31-34	at Oakland		Mendenhall	51 182 3.6 20 0
10/07 W 16-14	Philadelphia		Rainey	26 102 3.9 19 2
10/11 L 23-26	at Tennessee		Roethlisberger	26 92 3.5 14 0
10/21 W 24-17	at Cincinnati		B. Batch	25 49 2.0 10 1
10/28 W 27-12	Washington		Leftwich	1 31 31.0 31t 1
11/04 W 24-20	at New York Gia	•	A. Brown	7 24 3.4 13 0
11/12 W 16-13 OT	Kansas City	57,644	Gilreath LG	1 7 7.0 7 0
11/18 L 10-13	Baltimore		Gilreath TM	1 7 7.0 7 0
11/25 L 14-20	at Cleveland	69,661	W. Johnson	2 7 3.5 5 0
12/02 W 23-20	at Baltimore	71,442	Wallace	5 7 1.4 13 0
12/09 L 24-34	San Diego		Sanders	1 4 4.0 4 0
12/16 L 24-27 OT			Suisham	1 -1 -1.0 -1 0
12/23 L 10-13	Cincinnati	63,236		412 1537 3.7 34 8
12/30 W 24-10	Cleveland	•	OPPONENTS	391 1450 3.7 64t 9
MOMAL BIDGE DOLLA	Pitt.	Opp.	* RECEIVING	No. Yds Avg Long TD
TOTAL FIRST DOWN Rushing	S 307 80	273 78	Miller	71 816 11.5 43 8 66 787 11.9 60t 5
Rushing Passing	202	78 169	A. Brown Wallace	64 836 13.1 82t 8
Penalty	25	26	Sanders	44 626 14.2 37 1
3rd Down: Made		73/206	Redman	19 244 12.8 55 0
3rd Down Pct.	42.0	35.4	Dwyer	18 106 5.9 15 0
4th Down: Made		8/11	Cotchery	17 205 12.1 24 0
4th Down Pct.	46.2	72.7	W. Johnson	15 137 9.1 26 1
POSSESSION AVG.	32:07	27:53	Rainey	14 60 4.3 14 0
TOTAL NET YARDS	5324	4413	Mendenhall	9 62 6.9 15 1
Avg. Per Game	332.8	275.8	Paulson	7 51 7.3 9 0
Total Plays	1023	951	B. Batch	4 31 7.8 15 0
Avg. Per Play	5.2	4.6	Burress	3 42 14.0 18 1
NET YARDS RUSHIN		1450	Pope	3 9 3.0 7 2
Avg. Per Game	96.1	90.6	TEAM	354 4012 11.3 82t 27
Total Rushes	412	391	OPPONENTS	299 3159 10.6 71t 19
NET YARDS PASSIN		2963	* INTERCEPTIONS Timmons	No. Yds Avg Long TD
Avg. Per Game Sacked/Yards L	236.7 ost 37/225	185.2 37/196	Clark	3 80 26.7 53t 1 2 26 13.0 26 0
Gross Yards	4012	3159	C. Allen	2 6 3.0 6 0
Att./Completio		523/299	Woodley	1 11 11.0 11 0
Completion Pct		57.2	Taylor	1 3 3.0 3 0
Had Intercepte		10	Polamalu	1 1 1.0 1 0
PUNTS/AVERAGE	79/43.0	88/45.2	TEAM	10 127 12.7 53t 1
NET PUNTING AVG.	79/37.6	88/40.0	OPPONENTS	14 168 12.0 43t 2
PENALTIES/YARDS	92/938	100/882	* PUNTING	No. Yds Avg Net TB In Lg B
FUMBLES/BALL LOS	T 33/16	19/10	Butler	77 3374 43.8 37.8 6 26 79 1
TOUCHDOWNS	36	33	Roethlisberger	1 26 26.0 26.0 0 1 26 0
Rushing	8	9	TEAM	79 3400 43.0 37.6 6 27 79 1
Passing	27	19	OPPONENTS	88 3979 45.2 40.0 8 35 64 0
Returns	1	5	* PUNT RETURNS	Ret FC Yds Avg Long TD
* SCORE BY PERIO	DS Q1 Q2 Q3 57 114 71		A. Brown Sanders	27 8 183 6.8 29 0 9 9 93 10.3 63 0
OPPONENTS	60 103 78		Rainey	3 0 16 5.3 13 0
	D-Ru-Pa-Rt K-PAT		Gilreath LG	2 2 8 4.0 5 0
		28/31 0 118		2 2 8 4.0 5 0
	8 0 8 0	•	TEAM	41 19 300 7.3 63 0
Wallace	8 0 8 0		OPPONENTS	30 20 306 10.2 63t 1
A. Brown	5 0 5 0		* KICKOFF RETURNS	No. Yds Avg Long TD
Dwyer	2 2 0 0		Rainey	39 1035 26.5 68 0
Pope	2 0 2 0		W. Johnson	1 8 8.0 8 0
Rainey	2 2 0 0		Paulson	1 16 16.0 16 0
Redman	2 2 0 0		Pope	1 0 0.0 0 0
	1 1 0 0 1 0		Sanders	1 27 27.0 27 0
			TEAM	43 1086 25.3 68 0
	1 0 1 0 1 1 0 1 1 0 0		OPPONENTS * FIELD GOALS	46 1103 24.0 51 0 1-19 20-29 30-39 40-49 50+
	1 0 1 0		Suisham	0/ 0 7/ 8 8/ 8 12/12 1/3
	1 0 1 0	0 6	TEAM	0/ 0
	1 0 0 1		OPPONENTS	0/ 0 8/ 8 6/ 8 10/11 4/6
				(45G, 45G) (33G) (20G, 34G, 34G)
				42G, 47G, 42G) (48G, 27G) (30G)
2-Pt Conv: Mille	r, TM 1-2, OPP 1			()(46G,41G,42G)(49G)(32G)(24N,
SACKS: Harrison			40G,53N)(41G)	
Keisel 4.5, Foot				G, 43G)()(22G, 38G, 47G, 40G)(48G)
	ard 1.5, Polamal	u 1, TM 37,		23G)(22G,33N,46G)(26G,41N,39G)
OPP 37		B 475		(51G,39G)(50G,21G)(41G,56N,
FUM/LOST: Roethl				Doubgor 2/0 Mallaga 2/1
Rainey 4/1, Mend C. Batch 1/0, Le			<del>-</del>	Pouncey 2/0, Wallace 2/1,
C. Daccii 1/0, 11e		~ J. 1 / 0 / DCa.	~ ±/±	

* PASSING	Att	Cmp	Yds	Cmp% Y	ds/Att	TD	TD%	Int	Int%	Long	Sack/Lost	Rating
Roethlisberger	449	284	3265	63.3	7.27	26	5.8	8	1.8	82t	30/ 182	97.0
C. Batch	70	45	475	64.3	6.79	1	1.4	4	5.7	43	3/ 12	64.9
Leftwich	53	25	272	47.2	5.13	0	0.0	1	1.9	37	3/ 24	54.9
A. Brown	2	0	0	0.0	0.00	0	0.0	1	50.0		0/ 0	0.0
Sanders	0	0	0			0		0			1/ 7	
TEAM	574	354	4012	61.7	6.99	27	4.7	14	2.4	82t	37/ 225	88.1
OPPONENTS	523	299	3159	57.2	6.04	19	3.6	10	1.9	71t	37/ 196	79.0

# 2012 PITTSBURGH STEELERS REGULAR-SEASON DEFENSIVE/SPECIAL TEAMS STATISTICS

				Sacks/		Int./				SPECIAL TEAMS STATISTICS					
Player	U	Α	Tot	Yds.	QP	Yards	PD	FF	FR	U	Α	Tot	FF	FR	BL
Timmons	93	41	134	6/51	19	3/80	3	2	1	0	0	0	0	0	0
Foote	86	28	114	4/29	11	0/0	4	2	2	0	0	0	0	0	0
Clark	83	23	106	0/0	0	2/26	5	2	1	0	0	0	0	0	0
Lewis	63	15	78	0/0	0	0/0	28	1	0	1	0	1	0	0	0
Harrison	52	19	71	6/26	15	0/0	0	2	0	0	0	0	0	0	0
Keisel	36	22	58	4.5/19.5	40	0/0	3	0	1	0	0	0	0	0	0
C. Allen	37	7	44	0/0	0	2/6	11	3	1	5	3	8	0	0	0
Polamalu	34	8	42	1/6	1	1/1	4	0	0	0	0	0	0	0	0
Woodley	33	9	42	4/21	15	1/11	1	1	1	0	0	0	0	0	0
Hood	26	14	40	3/1	17	0/0	3	0	2	0	0	0	0	0	1
Taylor	27	8	35	0/0	0	1/3	14	0	0	0	0	0	0	0	0
W. Allen	22	12	34	0/0	0	0/0	5	1	0	4	0	4	0	0	0
Hampton	17	11	28	0/0	9	0/0	0	0	0	0	0	0	0	0	0
Mundy	23	4	27	0/0	0	0/0	1	0	0	11	3	14	0	1	0
Worilds	21	5	26	5/30	8	0/0	1	0	0	4	0	4	0	0	0
Heyward	17	5	22	1.5/5	4	0/0	0	0	0	0	0	0	0	0	0
Victorian	10	0	10	0/0	0	0/0	4	0	0	1	0	1	0	0	0
C. Brown	7	1	8	0/0	0	0/0	1	0	0	15	3	18	0	0	0
McLendon	4	4	8	2/7.5	6	0/0	0	1	0	0	0	0	0	0	0
Carter	2	4	6	0/0	2	0/0	0	0	0	1	2	3	0	0	0
Golden	3	1	4	0/0	0	0/0	1	0	0	1	2	3	0	0	0
Woods	1	1	2	0/0	1	0/0	0	0	0	0	0	0	0	0	0
B. Johnson	1	0	1	0/0	0	0/0	0	0	0	4	5	9	0	0	0
B. Batch	0	0	0	0/0	0	0/0	0	0	0	4	0	4	0	0	0
Paulson	0	0	0	0/0	0	0/0	0	0	0	3	1	4	0	0	0
Van Dyke	0	0	0	0/0	0	0/0	0	0	0	1	2	3	0	0	0
Rainey	0	0	0	0/0	0	0/0	0	0	0	1	1	2	0	0	0
Suisham	0	0	0	0/0	0	0/0	0	0	0	1	1	2	0	0	0
Warren	0	0	0	0/0	0	0/0	0	0	0	1	1	2	0	0	0
Sylvester	0	0	0	0/0	0	0/0	Ō	0	0	1	0	1	0	0	Ō
Gilreath	0	Ō	0	0/0	0	0/0	Ō	Ō	Ö	0	1	1	0	0	Ō
McFadden	0	0	0	0/0	0	0/0	0	0	0	0	1	1	0	0	0
TOTALS OPPONENTS	698 642	242 316	940 958	37/196 37/225	148 66	10/127 12/176	89 82	15 19	9 15	59 75	26 16	85 91	0 1	1 2	1 1

# **2012 STARTING LINEUPS**

#### **OFFENSE**

#### **Opponent**

	<u>WR</u>	<u>LT</u>	<u>LG</u>	<u>C</u>	<u>RG</u>	<u>RT</u>	<u>TE</u>	<u>WR</u>	<u>QB</u>		<u>RB</u>	<u>FB</u>
Regular Season												
at Denver (9/9)	Brown	Starks	Colon	Pouncey	Foster	Gilbert	Miller	Wallace	Roethlisberger	Redman	W. Johns	ion
N.Y. JETS (9/16)	Brown	Starks	Colon	Pouncey	Foster	Gilbert	Miller	Wallace	Roethlisberger	Redman	Pope (T	E)
at Oakland (9/23)	Paulson(TE	E) Starks	Colon	Pouncey	Foster	Gilbert	Miller	Wallace	Roethlisberger	Redman	Pope (T	E)
PHILADELPHIA (10/7)	Brown	Starks	Colon	Pouncey	Foster	Gilbert	Miller	Wallace	Roethlisberger	Mendenhall	Paulson	ı (TE)
at Tennessee (10/11)	Brown	Starks	Colon	Pouncey	Foster	Gilbert	Miller	Wallace	Roethlisberger	Mendenhall	W. Johns	ion
at Cincinnati (10/21)	Brown	Starks	Colon	Legursky	Foster	Adams	Miller	Wallace	Roethlisberger	Dwyer	Sanders	(WR)
WASHINGTON (10/28)	Brown	Starks	Colon	Pouncey	Foster	Adams	Miller	Wallace	Roethlisberger	Dwyer	Sanders	s (WR)
at N.Y. Giants (11/4)	Paulson(TE	Starks	Colon	Pouncey	Foster	Adams	Miller	Wallace	Roethlisberger	Redman	W. Johr	nson
KANSAS CITY (11/12)	Sanders	Starks	Colon	Pouncey	Foster	Adams	Miller	Wallace	Roethlisberger	Redman	W. Johr	nson
BALTIMORE (11/18)	Sanders	Starks	Colon	Pouncey	Foster	Adams	Miller	Wallace	Leftwich	Mendenhall	W. Johr	nson
at Cleveland (11/25)	Sanders	Starks	Legursky	Pouncey	Foster	Adams	Miller	Wallace	C. Batch	Mendenhall	Burress	(WR)
at Baltimore (12/2)	Brown	Starks	Pouncey	Legursky	Foster	Beachum	Miller	Wallace	C. Batch	Dwyer	Sanders	s (WR)
SAN DIEGO (12/9)	Brown	Starks	Colon	Pouncey	Foster	Beachum	Miller	Wallace	Roethlisberger	Sanders (WR	) Burress	(WR)
at Dallas (12/16)	Brown	Starks	Foster	Pouncey	DeCastro	Beachum	Miller	Wallace	Roethlisberger	Dwyer	Paulson	ı (TE)
CINCINNATI (12/23)	Brown	Starks	Foster	Pouncey	DeCastro	Beachum	Miller	Cotchery	Roethlisberger	Dwyer	W. Johr	nson
CLEVELAND (12/30)	Burress	Starks	Foster	Pouncey	DeCastro	Beachum	Paulso	n Cotchery	Roethlisberger	Dwyer	W. Johr	nson

# **2012 STARTING LINEUPS**

#### **DEFENSE**

#### **Opponent**

	<u>LE</u>	<u>NT</u>	<u>RE</u>	LOLB	<u>LILB</u>	<u>RILB</u>	<u>ROLB</u>	<u>LCB</u>	<u>RCB</u>	<u>ss</u>	<u>FS</u>
Regular Season											
at Denver (9/9)	Hood	Hampton	Keisel	Woodley	Foote	Timmons	Carter	Lewis	Taylor	Polamalu	Mundy
N.Y. JETS (9/16)	Hood	Hampton	Keisel	Woodley	Foote	Timmons	Carter	Lewis	Taylor	Mundy	Clark
at Oakland (9/23)	Hood	Hampton	Keisel	Woodley	Foote	Timmons	Carter	Lewis	Taylor	Mundy	Clark
PHILADELPHIA (10/7)	Hood	Hampton	Keisel	Woodley	Foote	Timmons	Harrison	Lewis	Taylor	Polamalu	Clark
at Tennessee (10/11)	Hood	Hampton	Keisel	Worilds	Foote	Timmons	Harrison	Lewis	Taylor	W. Allen	Clark
at Cincinnati (10/21)	Hood	Hampton	Keisel	Woodley	Foote	Timmons	Harrison	Lewis	Taylor	W. Allen	Clark
WASHINGTON (10/28)	Hood	Hampton	Keisel	Woodley	Foote	Timmons	Harrison	Lewis	Taylor	W. Allen	Clark
at N.Y. Giants (11/4)	Hood	Hampton	Keisel	Woodley	Foote	Timmons	Harrison	Lewis	Taylor	W. Allen	Clark
KANSAS CITY (11/12)	Hood	Hampton	Keisel	Woodley	Foote	Timmons	Harrison	Lewis	Taylor	W. Allen	Clark
BALTIMORE (11/18)	Hood	Hampton	Keisel	Woodley	Foote	Timmons	Harrison	Lewis	Taylor	W. Allen	Clark
at Cleveland (11/25)	Hood	Hampton	Keisel	Woodley	Foote	Timmons	Harrison	Lewis	Taylor	W. Allen	Clark
at Baltimore (12/2)	Hood	Hampton	Keisel	Worilds	Foote	Timmons	Harrison	Lewis	Taylor	Polamalu	Clark
SAN DIEGO (12/9)	Hood	Hampton	Keisel	Worilds	Foote	Timmons	Harrison	Lewis	C. Allen	Polamalu	Clark
at Dallas (12/16)	Hood	Hampton	Keisel	Woodley	Foote	Timmons	Harrison	Lewis	Victorian	Polamalu	Clark
CINCINNATI (12/23)	Hood	Hampton	Keisel	Woodley	Foote	Timmons	Harrison	Lewis	C. Allen	Polamalu	Clark
CLEVELAND (12/30)	Hood	Hampton	Keisel	Woodley	Foote	Timmons	Harrison	Lewis	C. Allen	Polamalu	Clark

## **2012 PLAYER PARTICIPATION**

Games	1	2	3	4	5	6	7	8	9	10	11	12	13	14	15	16				
	Sep	Sep	Sep	Oct	Oct	Oct	Oct	Nov	Nov	Nov	Nov	Dec	Dec	Dec	Dec	Dec				
	9	16	23	7	11	21	28	4	12	18	25	2	9	16	23	30				
	@		@		@	@		@			@	@		@				2	2012 Injury	2012
	DEN	NYJ	OAK	PHI	TEN	CIN	WAS	NYG	KC	BAL	CLE	BAL	SD	DAL	CIN	CLE	Career	Consec.	Games	Games/
																	G/S	G/S	Missed	Starts
Namaa																				
<b>Names</b> Adams, Mike	Р	Р	SI	Р	Р	RT	RT	RT	RT	RT	RT	SI	SI	SI	SI	IR	10/6	0/0	6	10/6
Allen, Cortez	P	P	P	P	Р	Р	P	P	P	P	Р	P	RCI			BRCB	30/3	2/2	1	15/3
Allen, Will	Р	Р	P	P	SS	SS	SS	SS	SS	SS	SS	P	P	P	P	Р	130/33	38/0	0	16/7
Batch, Baron	Р	Р	Р	P	P	P	P	P	P	P	PS	PS	PS	P	Р	r IR	12/0	0/0	1	12/0
	SI	SI	SI	SI	SI	SI	SI	SI	SI	DNF		QB		-	-	PDNP	81/55	0/0	0	2/2
Batch, Charlie	SI	SI	P	SI	SI					DNF		RT		RT			7/5	6/5	0	7/5
Beachum, Kelvin	WR		-	WR		WR								WR	RT				3	
Brown, Antonio				WK P			WK P		SI	SI P	SI						38/13	5/0	3	13/10
Brown, Curtis	Р	Р	Р	•	Р	Р	•	Р	Р	•	Р	Р	Р	Р	Р	IR WD	27/0	0/0	1	15/0
Burress, Plaxico	 D		 D	 D						 D	WR		WR		SI	WR	148/138	1/1	0	4/3
Butler, Drew	Р	Р	Р	Р	Р	P	Р	Р	Р	Р	Р	Ь	Ь	Р	Р	Р	16/0	16/0	0	16/0
Carter, Chris	OLE	OLE	OLB	5 P	Р	SI	Р	Р	Р	IR	IR	IR	IR	IR	IR	IR DO	16/3	0/0	8	8/3
Cheadle, Justin												PS	PS	PS	PS	PS	0/0	0/0	0	0/0
Clark, Ryan	SI	FS	FS	FS	FS	FS	FS	FS	FS	FS	FS	FS	FS	FS	FS	FS	145/121	15/15	0	15/15
Colon, Willie	LG	LG		LG	LG		LG		LG	LG		PDNF		SI	IR	IR	62/62	0/0	5	11/11
Cotchery, Jerricho	Р	P	P	P	P	Р	P	P	P	P	SI	SI	P	P		WR	129/69	4/2	2	14/2
Cromartie-Smith, Damon	PS	PS	PS	PS	PS	PS	Р	PS	PS	PS	PS		PS	PS	PS	P	6/0	1/0	0	2/0
DeCastro, David	IR	IR	IR	IR	IR	IR	IR	IR	IR	IR	IR	DNF		RG	RG		4/3	4/3	11	4/3
Dwyer, Jonathan	Р	Р	Р	SI	SI	RB	RB	SI	Р	Р	Р	RB	Р	RB	RB	RB	21/6	8/3	1	13/6
Fangupo, Hebron																SI	1/0	0/0	0	1/0+
Foote, Larry	ILB					ILB											171/118	20/16	0	16/16
Foster, Ramon	RG		RG			RG			RG		RG		RG	LG	LG		57/42	31/29	0	16/16
Gilbert, Marcus	RT	RT	RT	RT	RT	SI	SI	SI	SI	SI	SI	IR	IR	IR	IR	IR	19/18	0/0	11	5/5
Gilreath, David	PS	PS	PS	PS	PS	PS	PS	PS	Р	Р	Р			PS	PS	SI	3/0	0/0	0	3/0
Golden, Robert	Р	Р	Р	SI	Р	Р	Р	Р	Р	Р	Р	Р	Р	Р	Р	Р	15/0	12/0	0	15/0
Green, Isaiah														PS	PS	PS	0/0	0/0	0	0/0
Hampton, Casey	NT	NT	NT	NT	NT	NT	NT	NT	NT	NT	NT	NT	NT	NT	NT	NT	173/162	25/25	0	16/16
Harrison, James	SI	SI	SI		BOLE			OLE			BOLE			BOLE	3OL	BOLB	131/95	13/13	3	13/13
Heyward, Cameron	Ρ	Р	Р	Р	Р	Р	Р	Р	Р	Р	Р	Р	Р	Р	Р	Р	32/0	32/0	0	16/0
Hood, Ziggy	DE	DE	DE	DE	DE	DE	DE	DE	DE	DE	DE	DE	DE	DE	DE	DE	64/39	64/30	0	16/16
Johnson, Brandon	Ρ	Р	Р	SI	Р	Р	SI	Р	Ρ	Ρ	Ρ	Р	Р	Р	Р	Р	86/16	8/0	1	14/0
Johnson, Will	FΒ	Р	Р	Р		Ρ	Р		FΒ		Р	Р	Р	Ρ	FΒ	FB	16/7	16/2	0	16/7
Keisel, Brett	DE	DE	DE	DE	DE	DE	DE	DE	DE	DE	DE	DE	DE	DE	DE	DE	132/98	28/28	0	16/16
King, Justin															SI	SI	38/19	0/0	0	3/0#
Leftwich, Byron	DNF	DNF	DNP	DNP	DNF	DNF	PDNF	DNF	Р	QΒ	SI	SI	SI	SI	SI	SI	60/50	0/0	2	2/1
Legursky, Doug	Р	Р	Р	Р	Ρ		Р		Ρ	Р	LG		Ρ	Р	Р	Р	51/17	16/0	0	16/3
Lewis, Keenan	LCE	LCB	LCB	LCB	LCB	LCE	<b>LCE</b>	LCE	LCE	<b>LCE</b>	LCE	<b>LCE</b>	<b>LCE</b>	3 LCE	3 LCI	BLCB	45/17	34/16	0	16/16
Long, Joe												PS	PS	PS	PS	PS	0/0	0/0	0	0/0
-																				

#### Bold denotes starter and position

Ρ Played Prayed
Did Not Play
Reserve/Injured
Sunday Inactive
Physically Unable to Perform
Practice Squad DNP IR SI

PUP

PS SUS — Suspended/Team # denotes GP/GS with Indianapolis + denotes GP/GS with Seattle

## **2012 PLAYER PARTICIPATION**

Games	1	2	3	4	5	6	7	8	9	10	11	12	13	14	15	16				
	•		•	Oct																
	9	16	23	7	11	21 @	28	4	12	18	25	2	9	16	23	30		2	012 Injury	2012
	@ Den	NYJ	@ OAK	PHI	@ TEN	CIN	WAS	@ NYG	KC	BAL	@ CLE	@ BAL	SD	@ DAL	CIN	CLE	Career G/S	Consec. G/S	Games Missed	Games/ Starts
Names																				
Malecki, John	PS	PS	PS	PS	PS	DNF		PS	PS	PS	PS	DNF	SI	DNF	DNF	РΡ	1/0	1/0	0	1/0
McCoy, Jamie	PS	PS	PS	PS	PS			PS		PS					PS	Р	1/0	1/0	0	1/0
McFadden, Marshall	PS	PS	PS	PS	PS	PS	PS	PS	PS	Ρ	PS	PS	PS	PS	PS	SI	1/0	0/0	1	1/0
McFadden, Walter																PS	4/0	0/0	0	0/0
McLendon, Steve	Ρ	Ρ	Ρ	Ρ	Ρ	Ρ	Ρ	Ρ	Ρ	Ρ	Ρ	Ρ	Ρ	Ρ	Ρ	Ρ	37/1	30/0	0	16/0
Mendenhall, Rashard	SI	SI	SI	RB	RB	SI	SI	SI	SI	RB	RB	SI	SI	SUS	SΡ	Ρ	57/48	2/0	7	6/4
Miller, Heath	ΤE	ΤE	ΤE	ΤE	ΤE	ΤE	ΤE	TE	ΤE	ΤE	ΤE	ΤE	ΤE	ΤE	ΤE	IR	123/122	0/0	1	15/15
Moye, Derek									PS	PS	PS	PS		PS	PS	PS	0/0	0/0	0	0/0
Mundy, Ryan	FS	SS	SS	Ρ	Р	Р	Р	Ρ	Р	Р	Р	Р	Ρ	Р	Ρ	Ρ	64/5	64/0	0	16/3
Paulson, David	Р	Р	ΤE	ΤE	Р	Р	Р	TE	Ρ	Р	Р	Р	Ρ	TE	Р	TE	16/5	16/1	0	16/5
Polamalu, Troy	SS	SI	SI	SS	SI	SI	SI	SI	SI	SI	SI	SS	SS	SS	SS	SS	130/114	5/5	9	7/7
Pope, Leonard	Ρ	ΤE	ΤE	Ρ	Р	Р	Р	Ρ	Р	Р	Р	Р	Ρ	Ρ	Ρ	Ρ	103/51	69/0	0	16/2
Pouncey, Maurkice	С	С	С	С	С	SI	С	С	С	С	С	LG	С	С	С	С	45/45	10/10	1	15/15
Rainey, Chris	Р	Ρ	Ρ	Ρ	Р	Ρ	Р	Ρ	Р	Ρ	Р	Р	Ρ	Ρ	Р	Р	16/0	16/0	0	16/0
Redman, Isaac	RB	RB	RB	Р	Ρ	SI	SI	RB	RB	Ρ	Ρ	Р	Р	Р	Р	Р	47/6	9/0	2	14/5
Reed, Bert											PS	PS	PS			PS	0/0	0/0	0	0/0
Robinson, Adrian	Р	Ρ	Ρ	SI	SI	Ρ	Р	Р	Р	SI	Ρ	Р	Ρ	Р	SI	Ρ	12/0	1/0	0	12/0
Roethlisberger, Ben	QΒ	QΒ	QΒ	QΒ	QΒ				QΒ	SI	SI	SI	QΒ	QΒ	QΒ	QΒ	127/126	4/4	3	13/13
Sanders, Emmanuel	Р	Р	Р	Р	Р	WR	WR		WR	WR	WR	WR	WR		Р	Р	40/8	17/0	0	16/7
Spence, Sean	IR	IR	IR	IR	IR	IR	IR	IR	IR	IR	IR	IR	IR	IR	IR	IR	0/0	0/0	16	0/0
Starks, Max	LT	LT	LT	LT	LT	LT	LT	LT	LT	LT	LT	LT	LT	LT	LT	LT	123/96	28/28	0	16/16
Suisham, Shaun	Р	Р	Ρ	Р	Р	Р	Р	Р	Р	Р	Ρ	Ρ	Р	Ρ	Р	Р	96/0	41/0	0	16/0
Sylvester, Stevenson	SI	SI	SI	Р	Р	Р	Р	SI	SI	SI	Ρ	Р	Р	Р	Р	Р	41/1	6/0	6	10/0
Ta'amu, Alameda	SI	SI	SI	SI	SI		SUS			PS	_		PS	PS	PS	SI	0/0	0/0	0	0/0
Taylor, Ike				RCB									-	SI	SI	IR	153/119	0/0	4	12/12
Timmons, Lawrence	ILB					ILB				ILB		ILB		ILB			94/62	55/37	0	16/16
Van Dyke, DeMarcus	Р	P	P	P	P	Р	SI	P	SI	SI	SI	SI	P	P	IR	IR	23/4	0/0	2	9/0
Victorian, Josh	PS	PS	PS	PS	PS	PS	PS	PS	PS	PS	PS		Р	RCE		P	4/1	4/0	0	4/1
Wallace, Mike	WR								WR							IR	63/48	0/0	1	15/14
Warren, Greg	Р	Р	Р	Р	Р	Р	Р	Р	Р	Р	Р	Р	Р	Р	Р	Р	117/0	48/0	0	16/0
Woodley, LaMarr				OLB				OLB					SI			OLB	83/70	3/3	3	13/13
Woods, Al	P	P	P	P	P	Р	Р	Р	P	Р	P	P	SI	SI	SI	SI	23/0	0/0	0	12/0
Worilds, Jason	Р	Р	Р	Р	OLE	3 P	Р	Р	Р	Р	Р	OLE	OLE	3P	Р	Р	42/10	24/0	0	16/3

#### Bold denotes starter and position

Played
Did Not Play
Reserve/Injured
Sunday Inactive
Physically Unable to Perform
Practice Squad
Supported Tram Ρ DNP IR SI

PUP

PS SUS Suspended/Team

#### **2012 INDIVIDUAL HIGHS**

OPP	ONENTS				STEELERS	
			RUSHING			
vs. SD (12/9)	Ryan Mathews	25	Rushes	26	Isaac Redman	at NYG (11/4)
at Oak (9/23)	Darren McFadden	113	Yards	147	Isaac Redman	at NYG (11/4)
at Oak (9/23)	Darren McFadden	64t	Long	32	Jonathan Dwyer	at Cin (10/21)
at Den (9/9)	Knowshon Moreno	1	TDs	1	Isaac Redman	vs. NYJ (9/16)
at Oak (9/23)	Darren McFadden	1		1	Rashard Mendenhall	
at Ten (10/11)	Jamie Harper	1		1	Baron Batch	at Ten (10/11)
at Cin (10/21)	Cedric Peerman	1		1	Chris Rainey	at Cin (10/21)
at NYG (11/4)	Andre Brown	1		1	Isaac Redman	at NYG (11/4)
vs. KC (11/12)	Jamaal Charles	1		1	Byron Leftwich	vs. Bal (11/18)
at Cle (11/25)	Trent Richardson	1		1	Chris Rainey	at Cle (11/25)
at Bal (12/2)	Ray Rice	1		1	Jonathan Dwyer	at Bal (12/2)
at Dal (12/16)	DeMarco Murray	1		1	Jonathan Dwyer	at Dal (12/16)
at Dai (12/10)	Delviarco ividitay	'		1	Jonathan Dwyei	at Dai (12/10)
			RECEIVING			
vs. Cin (12/23)	A.J. Green	10	Receptions	8	Heath Miller	at Oak (9/23)
				8	Mike Wallace	at Oak (9/23)
				8	Mike Wallace	at Cin (10/21)
				8	Antonio Brown	at Dal (12/16)
vs. Cin (12/23)	A.J. Green	116	Yards	123	Mike Wallace	at Oak (9/23)
at Den (9/9)	Demaryius Thomas	71t	Long	82t	Mike Wallace	at Ten (10/11)
vs. SD (12/9)	Danario Alexander	2	TDs	2	Heath Miller	at Oak (9/23)
` ,				2	Mike Wallace	vs. SD (12/9)
			DACCINO			
at Ten (10/11)	Matt Hasselbeck	44	PASSING Attempts	49	Ben Roethlisberger	at Oak (9/23)
at Tell (10/11) at Dal (12/16)		30			Ben Roethlisberger	at Oak (9/23)
	Tony Romo		Completions	36		` ,
at Dal (12/16)	Tony Romo	341	Yards	384	Ben Roethlisberger	at Oak (9/23)
at Den (9/9)	Peyton Manning	71t	Long	82t	Ben Roethlisberger	at Ten (10/11)
at Oak (9/23)	Carson Palmer	3	TDs	4	Ben Roethlisberger	at Oak (9/23)
vs. SD (12/9)	Philip Rivers	3	IN 17	•	01 " 0 . 1	. 01 (44/05)
vs. Cin (12/23)	Andy Dalton	2	INTs	3	Charlie Batch	at Cle (11/25)
			<b>PUNT RETURNS</b>			
vs. NYJ (9/16)	Jeremy Kerley	3	Returns	5	Antonio Brown	at Bal (12/2)
vs. KC (11/12)	Javier Arenas	3				, ,
at Cle (11/25)	Josh Cribbs	3				
vs. SD (12/9)	Micheal Spurlock	3				
vs. Cin (12/23)	Adam Jones	3				
vs. Bal (11/18)	Jacoby Jones	66	Yards	76	<b>Emmanuel Sanders</b>	at NYG (11/4)
vs. Bal (11/18)	Jacoby Jones	63	Long	63	Emmanuel Sanders	at NYG (11/4)
vs. Bal (11/18)	Jacoby Jones	1	TDs	00	NONE	a o (, .)
, ,	•					
			KICKOFF RETURNS			
at Ten (10/11)	Darius Reynaud	5	Returns	5	Chris Rainey	at NYG (11/4)
				5	Chris Rainey	vs. SD (12/9)
at Ten (10/11)	Darius Reynaud	131	Yards	173	Chris Rainey	at NYG (11/4)
at Oak (9/23)	Mike Goodson	51	Long	68	Chris Rainey	at NYG (11/4)
	NONE		TDs		NONE	
			<u>PUNTS</u>			
at Cle (11/25)	Reggie Hodges	10	Punts	8	Drew Butler	vs. Bal (11/18)
' '						
at Cle (11/25)	Reggie Hodges	383	Yards	357	Drew Butler	vs. Bal (11/18)
vs. Cin (12/23)	Kevin Huber	52.7	Avg.	50.7		vs. Was (10/28)
vs. Cin (12/23)	Kevin Huber	48.3	Net	42.4	Drew Butler	vs. SD (12/9)
at Ten (10/11)	Brett Kern	61	Long	79	Drew Butler	vs. SD (12/9)
at Cin (10/21)	Kevin Huber	61				
at Cle (11/25)	Reggie Hodges	5	In 20	4	Drew Butler	vs. Bal (11/18)
vs. SD (12/9)	Mike Scifres	5				
vs. NYJ (9/16)	Robert Malone	1	Touchbacks	2	Drew Butler	at Dal (12/16)
vs. Phi (10/7)	Mat McBriar	1		2	Drew Butler	vs. Cin (12/23)
at Ten (10/11)	Brett Kern	1				
at Cin (10/21)	Kevin Huber	1				
vs. Bal (11/18)	Sam Koch	1				
vs. Cin (12/23)	Kevin Huber	1				
			INTEDCEDTIONS			
- (D (O/O)	T D		INTERCEPTIONS	•	0 All	0'- (40/00)
at Den (9/9)	Tracy Porter	1	Interceptions	2	Cortez Allen	vs. Cin (12/23)
at Ten (10/11)	Jason McCourty	1				
at Cin (10/21)	Chris Crocker	1				
at NYG (11/4)	Corey Webster	1				
vs. Bal (11/18)	Corey Graham	1				
at Cle (11/25)	Sheldon Brown	1				
at Cle (11/25)	Joe Haden	1				
at Cle (11/25)	Billy Winn	1				

at Bal (12/2) at Bal (12/2) vs. SD (12/9) at Dal (12/16) vs. Cin (12/23) vs. Cin (12/23)	Corey Graham Ed Reed Bront Bird Brandon Carr Leon Hall Reggie Nelson	1 1 1 1 1				
at Den (9/9)	Tracy Porter	43t	Long Return	53t	Lawrence Timmons	at Cle (11/25)
at Den (9/9)	Tracy Porter	1	TDs	1	Lawrence Timmons	at Cle (11/25)
vs. Cin (12/23)	Leon Hall	1				
			TACKLES			
at Cin (10/21)	Vontaze Burfict	15	Total	17	Lawrence Timmons	vs. SD (12/9)
at Cin (10/21)	Vontaze Burfict	13	Solo	14	Lawrence Timmons	vs. SD (12/9)
vs. NYJ (9/16)	David Harris	6	Assisted	6	James Harrison	vs. KC (11/12)
at Oak (9/23)	Rolando McClain	6				
vs. Phi (10/7)	DeMeco Ryans	6				
vs. Was (10/28)	Cedric Griffin	6				
at Cle (11/25)	D'Qwell Jackson	6				
at Den (9/9)	Von Miller	2	Sacks	2	Brett Keisel	vs. KC (11/12)
vs. NYJ (9/16)	Garrett McIntyre	2		2	Jason Worilds	at Cle (11/25)
at NYG (11/4)	Justin Tuck	2		2	Lawrence Timmons	vs. Cin (12/23)
vs. Cin (12/23)	Geno Atkins	2		2	Lawrence Timmons	vs. Cle (12/30)
vs. Cle (12/30)	Jabaal Sheard	2				

## **2012 DRIVE ENGINEERING**

#### <u>Steelers</u>

#### **REGULAR SEASON**

	No.		M	lissed	Blkd		Blkd						5	Scoring	1st
<b>STEELERS</b>	<b>Drives</b>	<u>TD</u>	FG	<u>FG</u>	FG	<u>Punt</u>	<u>Punt</u>	<b>Downs</b>	Fum.	<u>Int.</u>	<b>Safety</b>	<u>Time</u>	<u>Pts</u>	Effic.	<u>Drive</u>
Sept. 9 at Den	9	2	2	0	0	3	0	1	0	1	0	0	19	44%	Punt
Sept. 16 vs. NYJ	10	3	2	0	0	5	0	0	0	0	0	0	27	50%	FG
Sept. 23 at Oak	10	4	1	0	0	3	0	0	2	0	0	0	31	50%	TD
Oct. 7 vs. Phi	9	1	3	0	0	4	0	1	0	0	0	0	16	44%	Punt
Oct. 11 at Ten	11	2	3	1	0	3	1	0	0	1	0	0	23	45%	FG
Oct. 21 at Cin	11	2	3	0	0	3	0	0	1	1	0	1	24	45%	FG
Oct. 28 vs. WAS	9	3	2	0	0	3	0	1	0	0	0	0	27	56%	TD
Nov. 4 at NYG	12	3	1	0	0	4	0	1	1	1	0	1	24	33%	Punt
Nov. 12 vs. KC	13	1	3	0	0	6	0	1	1	0	0	0	16	31%	Punt
Nov. 18 vs. Bal	13	1	1	0	0	8	0	0	1	1	0	0	10	15%	TD
Nov. 25 at Cle	15	1	0	0	0	6	0	0	5	3	0	0	7	7%	Fumble
Dec. 2 at Bal	12	2	3	0	0	4	0	0	1	2	0	0	23	42%	FG
Dec. 9 vs. SD	14	3	1	0	0	7	0	1	1	1	0	0	24	29%	Punt
Dec. 16 at Dal	12	3	1	0	0	6	0	0	0	1	0	1	24	33%	Punt
Dec. 23 vs. Cin	15	1	1	2	0	7	0	0	1	2	0	1	10	13%	Punt
Dec. 30 vs. Cle	11	3	1	0	0	6	0	0	0	0	0	1	24	37%	Punt
TOTAL	186	35	28	3	0	78	1	6	14	14	0	5	329	34%	

#### **Opponents**

	No.		M	issed	Blkd		Blkd						5	Scoring	1st
<b>OPPONENTS</b>	<b>Drives</b>	<u>TD</u>	<u>FG</u>	<u>FG</u>	<u>FG</u>	<u>Punt</u>	<u>Punt</u>	<b>Downs</b>	Fum.	<u>Int.</u>	<b>Safety</b>	<u>Time</u>	<u>Pts</u>	Effic.	<b>Drive</b>
Sept. 9 at Den	9	3	1	0	0	2	0	0	1	0	0	2	24	42%	Punt
Sept. 16 vs. NYJ	10	1	1	0	0	6	0	0	0	0	0	2	10	20%	TD
Sept. 23 at Oak	10	4	2	0	0	3	0	0	0	1	0	0	34	60%	INT
Oct. 7 vs. Phi	9	2	0	0	0	4	0	0	2	0	0	0	14	22%	Punt
Oct. 11 at Ten	12	2	4	0	0	5	0	0	0	1	0	0	26	50%	FG
Oct. 21 at Cin	11	2	1	0	0	6	0	0	0	1	0	1	17	27%	TD
Oct. 28 vs. WAS	10	1	2	0	0	4	0	1	0	0	0	2	12	30%	Punt
Nov. 4 at NYG	10	1	2	1	0	5	0	0	0	1	0	0	20	30%	Punt
Nov. 12 vs. KC	13	1	2	1	0	8	0	0	0	1	0	0	13	23%	Punt
Nov. 18 vs. Bal	12	0	2	1	0	8	0	0	0	0	0	0	13	17%	Punt
Nov. 25 at Cle	16	2	2	0	0	10	0	0	0	1	0	1	20	25%	INT
Dec. 2 at Bal	12	2	2	0	0	5	0	0	1	1	0	1	20	33%	Punt
Dec. 9 vs. SD	13	3	2	0	0	7	0	0	0	0	0	1	27	38%	Punt
Dec. 16 at Dal	13	3	2	0	0	6	0	0	1	0	0	1	27	39%	FG
Dec. 23 vs. Cin	13	0	2	1	0	6	0	1	1	2	0	0	6	15%	Punt
Dec. 30 vs. Cle	11	1	1	1	0	3	0	0	2	1	0	1	10	18%	Punt
TOTAL	184	28	28	5	0	88	0	2	8	10	0	12	293	30%	

#### **2012 STEELERS SCORING DRIVES**

					Drive	Score		Time
Opponent	Obtained	Scoring Play	Plays	Yards	Time	Pit-Opp	Qtr	Remain
Denver	Punt	Suisham 21-yd. FG	10	35	4:50	3-0	2	10:10
Denver	Kickoff	Miller 4-yd. pass from Roethlisberger	14	79	4:48	10-7	2	0:28
Denver	Kickoff	Suisham 35-yd. FG	16	64	8:55	13-7	3	6:05
Denver	Kickoff	Wallace 3-yd. pass from Roethlisberger (pass fai		80	6:18	19-14	4	14:11
N.Y. Jets	Kickoff	Suisham 45-yd. FG	10	53	5:53	3-0	1	9:07
N.Y. Jets	Kickoff	Suisham 45-yd. FG	9	48	4:23	6-7	2	14:56
N.Y. Jets	Punt	Miller 1-yd. pass from Roethlisberger	11	80	5:40	13-10	2	1:03
N.Y. Jets	Punt	Wallace 37-yd. pass from Roethlisberger		59	2:12	20-10	3	8:44
N.Y. Jets	Punt	Redman 2-yd. run	14 7	<u>75</u>	10:13 3:06	27-10	<u>4</u> 1	3:34 11:33
Oakland Oakland	Interception Kickoff	Miller 4-yd. pass from Roethlisberger Miller 4-yd. pass from Roethlisberger	12	36 81	5.06 6:44	7-0 14-7	1	3:49
Oakland	Kickoff	Suisham 33-yd. FG	9	64	1:54	17-14	2	0:00
Oakland	Kickoff	Wallace 22-yd. pass from Roethlisberger		80	3:20	24-14	3	11:40
Oakland	Kickoff	A. Brown 11-yd. pass from Roethlisberge		48	5:04	31-21	3	1:31
Philadelphia	Punt	Mendenhall 13-yd. pass from Roethlisbe		75	7:21	7-0	2	5:01
Philadelphia	Punt	Suisham 20-yd FG	12	77	2:28	10-0	2	0:06
Philadelphia	Punt	Suisham 34-yd. FG	9	51	4:25	13-7	4	14:51
Philadelphia	Kickoff	Suisham 34-yd. FG	14	64	6:33	16-14	4	0:00
Tennessee	Kickoff	Suisham 29-yd. FG	7	44	3:29	3-3	1	7:24
Tennessee	Punt	Wallace 82-yd. pass from Roethlisberger	1	82	0:12	10-3	1	5:25
Tennessee	Kickoff	Suisham 28-yd. FG	11	65	5:57	13-16	3	9:03
Tennessee	Punt	B. Batch 1-yd. run	15	80	6:42	20-16	4	13:34
Tennessee	Interception	Suisham 52-yd. FG	5	14	1:38	23-16	4	8:18
Cincinnati	Kickoff	Suisham 42-yd. FG	9	36	4:34	3-0	1	10:26
Cincinnati	Kickoff	Suisham 47-yd. FG	10	60	5:22	6-14	2	3:07
Cincinnati	Interception	Miller 9-yd. pass from Roethlisberger (Roethlisberger-Mille		29	0:59	14-14	2	0:24
Cincinnati	Kickoff	Suisham 42-yd. FG	6	37	2:52	17-17	3	8:17
Cincinnati	Punt	Rainey 11-yd. run	8	67	4:42	24-17	4	<u> 14:16</u>
Washington	Kickoff	Pope 1-yd. pass from Roethlisberger	12	76	7:05	7-0	1	7:55
Washington	Punt	Suisham 48-yd. FG	5	42	2:59	10-0	1	2:49
Washington	Kickoff	Miller 7-yd. pass from Roethlisberger	10 6	74	5:16 2:13	17-6	2	6:17
Washington Washington	Punt Kickoff	Suisham 27-yd. FG		46 80	6:39	20-6 27-9	2	1:56 <u>5:13</u>
N.Y. Giants	Interception	W. Johnson 1-yd. pass from Roethlisberger Sanders 4-yd. pass from Roethlisberger	<u>ger 11</u> 11	58	5:54	7-0	<u>3</u>	12:09
N.Y. Giants	Missed FG	Suisham 30-yd. FG	4	47	0:31	10-14	2	0:00
N.Y. Giants	Kickoff	Wallace 51-yd. pass from Roethlisberger		75	2:27	17-20	4	14:05
N.Y. Giants	Punt	Redman 1-yd. run	9	51	4:53	24-20	4	4:02
Kansas City	Kickoff	Suisham 35-yd. FG	11	43	5:18	3-10	2	9:02
Kansas City	Punt	Wallace 7-yd. pass	7	50	3:46	10-10	2	3:16
Kansas City	Punt	Suisham 31-yd. FG	11	73	6:06	13-10	4	12:37
Kansas City	Interception	-	1	0	0:04	16-13	OT	14:05
Baltimore	Kickoff	Leftwich 31-yd. run	2	80	0:43	7-0	1	14:17
Baltimore	Kickoff	Suisham 22-yd. FG	12	80	6:15	10-13	3	0:34
Cleveland	Interception	Timmons 53-yd. interception return	_	_	-; -	7-0	1	13:49
Cleveland	Punt	Rainey 1-yd. run	9	84	1:50	14-13	2	0:01
Baltimore	Punt	Suisham 46-yd. FG	11	48	5:30	3-0	1	7:12
Baltimore	Kickoff	Suisham 41-yd. FG	9	37	2:44	6-13	2	0:32
Baltimore	Kickoff	Dwyer 16-yd. run	7	78	3:55	13-13	3	11:05
Baltimore	Fumble	Miller 7-yd. pass from Batch	4	27	2:17	20-20	4	7:24
Baltimore	Punt	Suisham 42-yd. FG	12	61	6:14	23-20	4	0:00
San Diego	Kickoff	Suisham 49-yd. FG	7	59	0:50	3-13	2	0:00
San Diego	Kickoff	Wallace 40-yd. pass from Roethlisberger		80	2:43	10-27	3	2:33
San Diego	Kickoff	Wallace 11-yd. pass from Roethlisberger		81	3:39	17-34	4	9:46
San Diego	Punt	A. Brown 1-yd. pass from Roethlisberger		44	1:35	24-34	4	0:58
Dallas	Kickoff	Suisham 32-yd. FG	12	66	4:59	3-10	2	6:03
Dallas Dallas	Punt Kickoff	Miller 30-yd. pass from Roethlisberger Dwyer 1-yd. run	7 3	73 60	1:37 1:47	10-10 17-17	2 3	0:34 4:16
Dallas Cincinnati	Punt Kickoff	<ul> <li>A. Brown 7-yd. pass from Roethlisberger</li> <li>A. Brown 60-yd. pass from Roethlisberger</li> </ul>		78 73	3:16 0:44	24-17 7-10	<u>4</u> 2	12:37 1:09
Cincinnati	Downs	Suisham 40-yd. FG	10	73 45	5:07	10-10	3	4:01
Cleveland	Missed FG	Suisham 41-yd. FG	9	48	4:52	3-0	2	7:53
Cleveland	Fumble	Pope 1-yd. pass from Roethlisberger	3	24	0:55	10-3	2	0:47
Cleveland	Kickoff	A. Brown 9-yd. pass from Roethlisberger		80	6:24	17-10	3	4:39
Cleveland	Fumble	Burress 12-yd. pass from Roethlisberger		27	3:07	24-10	4	3:20
		, , , ,	-					

#### **2012 OPPONENTS SCORING DRIVES**

Opponent	Obtained	Scoring Play	Plays	Yards	Drive Time	Score Pit-Opp	Qtr	Time Remain
Denver	Kickoff	Moreno 7-yd. run	12	80	4:54	3-7	2	5:16
Denver	Kickoff	Thomas 71-yd. pass from Manning	2	80	0:36	14-13	2	5:29
Denver	Kickoff	Tamme 1-yd. pass from Manning (Manning-McGahee	pass) 10	80	4:48	19-22	4	9:23
Denver	Punt	Prater 26-yd. FG	12	55	5:18	19-25	4	3:00
Denver	Interception	Porter 43-yd. interception return (run faile	ed) –	_	<u>-; -</u>	19-31	4	1:58
N.Y. Jets	Kickoff	Holmes 14-yd. pass from Sanchez	8	90	4:48	3-7	1	4:19
N.Y. Jets	Kickoff	Folk 38-yd. FG	12	61	5:21	6-10	2	9:35
Oakland	Kickoff	McFadden 64-yd. run	3	80	1:00	7-7	1	10:33
Oakland	Fumble	Heyward-Bey 3-yd. pass from Palmer	6	30	2:26	14-14	2	1:54
Oakland	Kickoff	Gordon 1-yd. pass from Palmer	10	48	5:05	24-21	3	6:35
Oakland	Kickoff	Moore 6-yd. pass from Palmer	11	80	4:18	31-28	4	12:13
Oakland	Fumble	Janikowski 32-yd. FG	9	50	4:15	31-31	4	6:30
Oakland	Punt	Janikowski 43-yd. FG	8	49	1:42	31-34	4	0:00
Philadelphia	Punt	15-yd. pass from Vick	8	80	3:50	10-7	3	6:32
Philadelphia	Kickoff	Celek 2-yd. pass from Vick	17	79	8:18	13-14	4	6:33
Tennessee	Kickoff	Bironas 22-yd. FG	9	69	4:07	0-3	1	10:57
Tennessee	Kickoff	Bironas 38-yd. FG	8	52	4:13	10-6	1	1:12
Tennessee	Blocked Punt	Harper 1-yd. run	2	1	0:46	10-13	2	14:14
Tennessee	Interception	Bironas 47-yd. FG	10	59	1:31	10-16	2	0:00
Tennessee	Kickoff <sup>*</sup>	Britt 5-yd. pass from Hasselbeck	11	80	3:59	23-23	4	4:19
Tennessee	Missed FG	Bironas 40-yd. FG	5	33	0:49	23-26	4	0:00
Cincinnati	Kickoff	Peerman 5-yd. run	15	80	8:09	3-7	1	2:17
Cincinnati	Fumble	Green 8-yd. pass from Dalton	1	8	0:05	3-14	2	8:29
Cincinnati	Kickoff	Nugent 48-yd. FG	7	32	3:51	14-17	3	11:09
Washington	Kickoff	Moss 2-yd. pass from Griffin (kick blocked		80	6:16	10-6	2	11:33
Washington	Kickoff	Forbath 48-yd. FG	7	49	3:08	20-9	3	11:52
Washington	Punt	Forbath 45-yd. FG	9	15	4:02	27-12	4	12:06
N.Y. Giants	Kickoff	A. Brown 1-yd. run	8	72	5:08	7-7	2	7:01
N.Y. Giants	Fumble	Boley 70-yard fumble return	_	_	-; -	7-14	2	5:11
N.Y. Giants	Punt	Tynes 50-yd. FG	9	61	4:37	10-17	3	8:25
N.Y. Giants		Tynes 23-yd. FG	9	28	5:37	10-20	3	1:32
Kansas City	Punt	Charles 12-yd. run	4	70	1:46	0-7	1	8:37
Kansas City	Fumble	Succop 22-yd. FG	4	6	1:47	0-10	2	14:20
Kansas City	Punt	Succop 46-yd. FG	9	52	1:51	13-13	4	0:00
Baltimore	Fumble	Tucker 26-yd. FG	4	4	2:09	7-3	1	8:22
Baltimore	Punt	J. Jones 63-yd. punt return	_	_	-; -	7-10	1	3:15
Baltimore		Tucker 39-yd. FG	8	41	2:38	7-13	3	6:49
Cleveland	Fumble	Dawson 28-yd. FG	7	33	3:13	7-13	1	8:25
Cleveland	Fumble	Cameron 5-yd. pass from Weeden	3	10	1:21	7-10	2	12:20
Cleveland	Punt	Dawson 32-yd. FG	10	44	5:34	7-13	2	3:26
Cleveland	Interception		3	31	1:46	14-20	3	5:19
Baltimore	Punt	Tucker 45-yd. FG	10	40	4:30	3-3	2	13:52
Baltimore	Punt	Tucker 23-yd. FG	8	54	2:29	3-6	2	9:34
Baltimore	Interception	Boldin 28-yd. pass from Flacco	4	69	2:00	3-13	2	3:16
Baltimore	Fumble	Rice 34-yd. run	6	63	2:10	13-20	3	4:50
	Punt	Novak 51-yd. FG	12	36	6:09	0-3	1	3:06
San Diego San Diego	Punt	Alexander 39-yd. pass from Rivers	3	48	1:38	0-3 0-10	2	3:40
San Diego	Downs	Novak 39-yd. FG	8	26	1:08	0-10	2	0:50
•	Kickoff	Floyd 3-yd. pass from Rivers	17	78		3-20	3	5:28
San Diego		, , ,			9:32	3-20 3-27	3	5.26 5:16
San Diego	Fumble	Jammer fumble recovery in end zone	_	_ 17	-; -			
San Diego	Interception	Alexander 15-yd. pass from Rivers	2	<u>17</u>	0:39	10-34	4	9:46
Dallas	Punt	Bailey 50-yd. FG	10	56	4:31	0-3	1	8:36
Dallas	Punt	Witten 17-yd. pass from Romo	5	58	2:40	0-10	2	11:02
Dallas	Punt	Bryant 24-yd. pass from Romo	9	80	5:32	10-17	3	6:03
Dallas	Fumble	Murray 3-yd. run	7	44	3:08	24-24	4 OT	6:55
<u>Dallas</u>	Interception	Bailey 21-yd. FG	2	(-2)	0:39	24-27	OT_	13:36
Cincinnati	Interception	Hall 17-yd. interception return	_	- 10	-; -	0-7	1	2:15
Cincinnati	Punt	Brown 41-yd. FG	6	19	1:59	0-10	2	1:53
Cincinnati	Interception	Brown 43-yd. FG	2	21	0:10	10-13	4	0:04
Cleveland	Kickoff	Dawson 51-yd. FG	10	47	4:05	3-3	2	3:48
Cleveland	Kickoff	Little 7-yd. pass from Lewis	6	80	3:57	10-10	3	11:03

## THIRD/FOURTH DOWN CONVERSIONS

		THIR	D DOWN		FOURT	H DOWN	
<u>Date</u>	<u>Opponent</u>	<u>Made</u>	Att.	Pct.	<u>Made</u>	Att.	Pct.
9/9/11	STEELERS	11	19	58%	1	2	50%
	at Denver	5	9	56%	0	0	0%
9/16/11	STEELERS	8	15	53%	0	0	0%
	vs. N.Y. Jets	4	12	33%	0	0	0%
9/23/11	STEELERS	8	14	57%	2	2	100%
	at Oakland	7	12	58%	0	0	0%
10/7/11	STEELERS	6	14	43%	0	1	0%
	vs. Philadelphia	4	10	40%	2	2	100%
10/11/11	STEELERS	7	15	47%	0	0	0%
	at Tennessee	9	16	56%	0	0	0%
10/21/11	STEELERS	10	16	63%	0	0	0%
	at Cincinnati	5	13	38%	1	1	100%
10/28/11	STEELERS	4	11	36%	1	2	50%
	vs. Washington	3	12	25%	2	3	67%
11/4/11	STEELERS	6	13	46%	1	2	50%
	at N.Y. Giants	2	10	20%	0	0	0%
11/12/11	STEELERS	6	16	38%	0	1	0%
	vs. Kansas City	2	13	15%	1	1	1%
11/18/11	STEELERS	5	17	29%	0	1	0%
	vs. Baltimore	3	14	21%	0	0	0%
11/25/11	STEELERS	1	9	11%	0	0	0%
	at Cleveland	3	16	19%	0	0	0%
12/2/11	STEELERS	5	13	38%	0	0	0%
	at Baltimore	3	11	27%	0	0	0%
12/9/11	STEELERS	5	13	38%	0	1	0%
	vs. San Diego	12	22	55%	1	1	100%
12/16/11	STEELERS	5	12	42%	0	0	0%
	at Dallas	4	11	36%	0	0	0%
12/23/11	STEELERS	2	14	14%	1	1	100%
	vs. Cincinnati	4	15	27%	0	1	0%
12/30/12	STEELERS	5	13	38%	0	0	0%
	vs. Cleveland	3	10	30%	1	2	50%
	STEELERS	94	224	42%	6	13	46%
	OPPONENTS	73	206	35%	8	11	73%



# Final Regular-Season

# Miscellaneous Statistics

- **♦ Steelers/Opponents Long Plays**
- **♦** Game-By-Game Off./Def./Spec. Teams
- → Top Individual Performances
- **♦ Steelers/Opening Drives By-the-Half**
- → Individual Statistics By-The-Half
- ♦ Steelers Stats Breakdown
- Quarterback Sacks/Hurries/Pressures
- Passes Defensed
- → Blocked Kicks/Forced Turnovers-Results
- → Game-By-Game Turnovers/Ratio
- Week-By-Week Rankings
- ♦ Opposing Quarterbacks vs. Steelers





# **STEELERS LONG PLAYS**

Min. passing/kickoff returns 25 yards; runs/punt returns 15 yards

#### STEELERS (61)

STEELERS (6	61)	
Runs (14)		
34 yards	Jonathan Dwyer	vs. Washington (10/28)
32 yards	Jonathan Dwyer	at Cincinnati (10/21)
31 yards*	Byron Leftwich	vs. Baltimore (11/18)
28 yards	Isaac Redman	at N.Y. Giants (11/4)
24 yards	Isaac Redman	at Baltimore (12/2)
22 yards	Isaac Redman	at Dallas (12/16)
21 yards	Jonathan Dwyer	at Cincinnati (10/21)
20 yards	Rashard Mendenhall	vs. Cincinnati (12/23)
19 yards	Chris Rainey	vs. Washington (10/28)
17 yards	Jonathan Dwyer	vs. Kansas City (11/12)
17 yards	Rashard Mendenhall	vs. Philadelphia (10/7)
17 yards	Isaac Redman	at N.Y. Giants (11/4)
16 yards*	Jonathan Dwyer	at Baltimore (12/2)
15 yards	Jonathan Dwyer	at Cincinnati (10/21)
Passes (24)		
82 yards*	Ben Roethlisberger to Mike Wallace	at Tennessee (10/11)
60 yards*	Ben Roethlisberger to Antonio Brown	vs. Cincinnati (12/23)
60 yards	Ben Roethlisberger to Mike Wallace	at Dallas (12/16)
55 yards	Ben Roethlisberger to Isaac Redman	at Tennessee (10/11)
51 yards*	Ben Roethlisberger to Mike Wallace	at N.Y. Giants (11/4)
43 yards	Charlie Batch to Heath Miller	at Baltimore (12/2)
40 yards*	Ben Roethlisberger to Mike Wallace	vs. San Diego (12/2)
37 yards* 37 yards	Ben Roethlisberger to Mike Wallace Byron Leftwich to Emmanuel Sanders	vs. N.Y. Jets (9/16) vs. Baltimore (11/18)
34 yards	Charlie Batch to Antonio Brown	at Baltimore (12/2)
33 yards	Ben Roethlisberger to Isaac Redman	at Tennessee (10/11)
31 yards	Ben Roethlisberger to Emmanuel Sanders	vs. San Diego (12/2)
31 yards	Byron Leftwich to Emmanuel Sanders	vs. Baltimore (11/18)
31 yards	Ben Roethlisberger to Emmanuel Sanders	at Cincinnati (10/21)
30 yards	Ben Roethlisberger to Heath Miller	at Cincinnati (10/21)
30 yards*	Ben Roethlisberger to Heath Miller	at Dallas (12/16)
27 yards	Ben Roethlisberger to Antonio Brown	at Denver (9/9)
27 yards	Ben Roethlisberger to Emmanuel Sanders	vs. Washington (10/28)
27 yards	Charlie Batch to Emmanuel Sanders	at Cleveland (11/25)
26 yards	Ben Roethlisberger to Heath Miller	vs. San Diego (12/9)
26 yards	Ben Roethlisberger to Will Johnson	vs. N.Y. Jets (9/16)
25 yards	Ben Roethlisberger to Antonio Brown	vs. N.Y. Jets (9/16)
25 yards	Ben Roethlisberger to Heath Miller	vs. Washington (10/28)
25 yards	Byron Leftwich to Emmanuel Sanders	vs. Baltimore (11/18)
Punt Returns	(5)	
63 yards	Emmanuel Sanders	at N.Y. Giants (11/4)
29 yards	Antonio Brown	at Dallas (12/16)
23 yards	Antonio Brown	at Denver (9/9)
22 yards	Antonio Brown	at Oakland (9/23)
22 yards	Antonio Brown	at Dallas (12/16)
Kickoff Retur	ns (18)	
68 yards	Chris Rainey	at N.Y. Giants (11/4)
50 yards	Chris Rainey	at N.Y. Giants (11/4)
49 yards	Chris Rainey	at Tennessee (10/11)
44 yards	Chris Rainey	vs. Philadelphia (10/7)
42 yards	Chris Rainey	at Baltimore (12/2)
41 yards	Chris Rainey	at Cincinnati (10/21)
36 yards	Chris Rainey	at Cincinnati (10/21)
34 yards	Chris Rainey	vs. Cincinnati (12/23)
34 yards	Chris Rainey	vs. San Diego (12/9)
33 yards	Chris Rainey	vs. Cincinnati (12/23)
33 yards	Chris Rainey	at Dallas (12/16)
31 yards	Chris Rainey	at N.Y. Giants (11/4)
29 yards	Chris Rainey	vs. San Diego (12/9)
27 yards	Chris Rainey	vs. Cleveland (12/30)
27 yards	Chris Rainey	at Tennessee (10/11)
27 yards	Emmanuel Sanders	at Denver (9/9)
25 yards 25 yards	Chris Rainey Chris Rainey	at Cincinnati (10/21) at Cleveland (11/25)
20 yaius	onno ramoy	at Oleveland (11/23)

<sup>\*</sup>Touchdown



# STEELERS OPPONENTS LONG PLAYS

Min. passing/kickoff returns 25 yards: runs/punt returns 15 yards

#### **OPPONENTS (56)**

	Runs	(1	0)
--	------	----	----

64 yards\* Darren McFadden 35 yards Ray Ventrone 34 yards\* Ray Rice 28 yards DeMarco Murray 25 yards Brandon Jackson 22 yards Tim Tebow 17 yards Ronnie Brown 16 yards Darren McFadden 16 yards Montario Hardesty 15 yards\* Trent Richardson

#### Passes (19)

71 yards\* Peyton Manning to Demaryius Thomas 45 yards Mark Sanchez to Jeremy Kerley 39 yards\* Philip Rivers to Danario Alexander 38 yards Matt Cassel to Tony Moeaki 37 yards Robert Griffin III to Niles Paul 37 yards Matt Hasselbeck to Kenny Britt 35 yards Matt Hasselbeck to Kendall Wright 33 yards Eli Manning to Martellus Bennett Robert Griffin III to Logan Paulsen 31 yards 31 yards Joe Flacco to Ray Rice Joe Flacco to Anguan Boldin 31 yards 29 yards Tony Romo to James Hanna 28 yards\* Joe Flacco to Anguan Boldin Matt Cassel to Dwayne Bowe 27 yards Eli Manning to Victor Cruz 26 yards 26 yards Brandon Weeden to Josh Gordon 25 yards Andy Dalton to Jermaine Grisham 25 yards Matt Hasselbeck to Jared Cook 25 yards Matt Hasselbeck to Nate Washington

#### Punt Returns (5)

63 yards\* Jacoby Jones
39 yards Dwayne Harris
27 yards Brandon Banks
21 yards Micheal Spurlock
16 yards Travis Benjamin

#### **Kickoff Returns (22)**

51 yards Mike Goodson 45 yards **Brandon Tate** 39 yards **Brandon Tate** 36 yards Marcel Reece 33 yards Joe McKnight 33 yards Jacoby Jones 32 yards Joe McKnight Darius Reynaud 32 yards Darius Reynaud 32 yards 32 yards David Wilson Brandon Banks 30 yards 30 yards David Wilson 30 yards Jacoby Jones 29 yards Travis Benjamin 28 yards Brandon Banks Joe McKnight 26 yards 25 yards Brandon Boykin 25 yards Brandon Tate 25 yards Devon Wylie 25 yards Jacoby Jones 25 yards Micheal Spurlock 25 yards Dwayne Harris

at Denver (9/9) vs. N.Y. Jets (9/16) vs. San Diego (12/9) vs. Kansas City (11/12) vs. Washington (10/28) at Tennessee (10/11) at Tennessee (10/11) at N.Y. Giants (11/4) vs. Washington (10/28) vs. Baltimore (11/18) at Baltimore (12/2) at Dallas (12/16) at Baltimore (12/2) vs. Kansas City (11/12) at. N.Y. Giants (11/4) at Cleveland (11/25) vs. Cincinnati (12/23) at Tennessee (10/11) at Tennessee (10/11)

vs. Baltimore (11/18) at Dallas (12/16) vs. Washington (10/28) vs. San Diego (12/9) at Cleveland (11/25)

at Oakland (9/23) at Cincinnati (10/21) at Cincinnati (10/21) at Oakland (9/23) vs. N.Y. Jets (9/16) vs. Baltimore (11/18) vs. N.Y. Jets (9/16) at Tennessee (10/11) at Tennessee (10/11) at. N.Y. Giants (11/4) vs. Washington (10/28) at N.Y. Giants (11/4) at Baltimore (12/2) vs. Cleveland (12/30) vs. Washington (10/28) vs. N.Y. Jets (9/16) vs. Philadelphia (10/7) at Cincinnati (10/21) vs. Kansas City (11/12) vs. Baltimore (11/18) vs. San Diego (12/9)

at Dallas (12/16)

\*Touchdown

at Oakland (9/23)
vs. Cleveland (12/30)
at Baltimore (12/2)
at Dallas (12/16)
vs. Cleveland (12/30)
vs. N.Y. Jets (9/16)
vs. San Diego (12/9)
at Oakland (9/23)
vs. Cleveland (12/30)
at Cleveland (11/25)

# **2012 GAME-BY-GAME OFFENSE**

Games	1	2	3	4	5	6	7	8	9	10	11	12	13	14	15	16
	Sept	Sept	Sept	Oct	Oct	Oct	Oct	Nov		Nov	Nov	Dec	Dec	Dec	Dec	Dec
	9	16	23	7	11	21	28	4		18	25	2	9	16	23	30
	@ DEN	NV I	@	PHI	@ TEN	@ CIN	MAG	@ NYG		DAI	@	@	e D	@	CIN	CI E
	DEN	NYJ	OAK	РПІ	IEN	CIN	WAS	NIG	KC	BAL	CLE	BAL	SD	DAL	CIN	CLE
POINTS	19	27	31	16	23	24	27	24	16	10	14	23	24	24	10	24
1st Quarter	0	3	14	0	10	3	10	0	0	7	7	3	0	0	0	0
2nd Quarter	10	10	3	10	0	11	10	10	10	0	7	3	3	10	7	10
3rd Quarter	3	7	14	0	3	3	7	0	0	3	0	7	7	7	3	7
4th Quarter	6	7	0	6	10	7	0	14	3	0	0	10	14	7	0	7
Overtime	0	0	0	0	0	0	0	0	3	0	0	0	0	0	0	0
First Downs	19	21	24	22	19	22	25	22	14	17	13	19	18	20	15	17
Rushing	2	5	6	6	3	10	7	9	3	5	1	6	3	2	6	6
Passing	15	13	18	14	14	12	16	12	8	10	10	12	14	17	8	9
Penalty	2	3	0	2	2	0	2	1	3	2	2	1	1	1	1	2
3rd Down Eff.	11-19	8-15	8-14	6-14	7-15	10-16	4-11	6-13	6-16	5-17	1-9	5-13	5-13	5-12	2-14	5-13
Percentage	58%	53%	57%	43%	47%	63%	36%	46%	38%	29%	11%	38%	38%	42%	14%	38%
4th Down Eff.	1-2	0-0	2-2	0-1	0-0	0-0	1-2	1-2	0-1	0-1	0-0	0-0	0-1	0-0	1-1	0-0
Percentage	50%	0%	100%	0%	0%	0%	50%	50%	0%	0%	0%	0%	0%	0%	100%	0%
<b>Total Net Yards</b>	284	331	433	343	412	431	355	349	249	311	242	366	340	388	280	212
Plays	71	62	70	68	63	70	61	69	62	69	55	65	61	61	63	53
Avg./Play	4.0	5.3	6.2	5.0	6.5	6.2	5.8	5.1	4.0	4.5	4.4	5.6	5.6	6.4	4.4	4.0
<b>Net Yards Rush</b>	75	66	54	123	56	167	140	158	95	134	49	96	69	69	95	91
Plays	26	28	20	30	22	29	27	35	29	27	20	26	17	17	31	28
Avg./Play	2.9	2.4	2.7	4.1	2.5	5.8	5.2	4.5	3.3	5.0	2.5	3.7	4.1	4.1	3.1	3.3
Net Yards Pass.	209	265	379	220	356	264	215	191	154	177	199	270	271	319	185	121
Sack/loss	5/36	3/10	1/5	0/0	1/7	3/14	1/7	4/25	1/3	3/24	1/6	2/6	2/14	4/20	4/35	2/13
Gross Yards	245	275	384	220	363	278	222	191	157	201	193	276	285	339	220	134
Att./Comp.	40/22	31/24	49/36	38/22	40/24	38/27	33/24	30/21	32/16	29/18	34/20	37/25	42/22	40/24	28/14	23/15
Int.	1	0	0	0	1	1	0	1	0	1	3	2	1	1	2	0
Avg./Play	4.6	7.8	7.6	5.8	8.7	6.4	6.3	5.6	4.7	4.2	5.5	6.9	6.2	7.3	5.8	4.8
Punts/Avg.	3/47.3	5/41.0	3/36.0	4/46.3	4/30.8	3/40.0	3/50.7	4/41.3	6/42.7	8/44.6	6/45.8	4/38.5	7/47.4	6/43.0	7/45.3	6/41.8
Blocked	0	0	0	0	1	0	0	0	0	0	0	0	0	0	0	0
Punt Ret./Yds.	2/23	2/23	2/22	1/7	4/17	3/10	3/25	3/76	3/4	3/12	3/5	5/9	1/0	3/51	2/6	1/10
Kickoff Ret./Yds.	1/27	2/45	2/44	2/57	3/97	4/122		5/173	1/23	2/36	4/75		5/113	2/49	3/67	2/46
Int. Ret./Yds.	1/43	0/0	0/0	0/0	1/0	1/11	0/0	1/3	0/0	1/20	3/1	2/34	0/0	0/0	2/6	0/0
Penalties/Yds.		10/107			4/50	5/50		6/119	2/19	6/43	9/68	4/50	8/52	0/0	5/63	3/58
Fumbles/Lost	1/0	0/0	4/1	3/0	0/0	1/1	0/0	2/1	3/1	3/2	8/5	2/1	2/1	2/1	2/1	0/0
Touchdowns	2	3	4	1	2	2	3	3	1	1	2	2	3	3	1	3
Rushing	0	1	0	0	1	1	0	1	0	1	1	1	0	1	0	0
Passing	2	2	4	1	1	1	3	2	1	0	0	1	3	2		3
Returns	0	0	0	0	0	0	0	0	0	0	0	0	0	0	0	0
Defense	0	0	0	0	0	0	0	0	0	0	1	0	0	0	0	0
Safeties Allowed	0	0	0	0	0	0	0	0	0	0	0	0	0	0	0	0
PAT/Att.	1/1	3/3	4/4	1/1	2/2	1/1	3/3	3/3	1/1	1/1	2/2	2/2	3/3	3/3	1/1	3/3
FG/Att.	2/2	2/2	1/1	3/3	3/4	3/3	2/2	1/1	3/6	1/1	0/0	3/3	1/1	1/1	1/3	1/1
2PT/Att.	0/1	0/0	0/0	0/0	0/0	1/1	0/0	0/0	0/0	0/0	0/0	0/0	0/0	0/0	0/0	0/0
Time of Poss.	35:05	36:36	36:15		29:57					32:51						
Give/Take Rat.	1/1	0/1	2/1	0/2	1/1	2/1	0/0	2/1	1/1	3/0	8/1	3/2	2/0	2/1	3/3	0/4
Avg. Drive Start	PIT27	PIT30	PIT 30	PIT28	PIT 26	PIT29	PIT 29	PIT38	PIT 28	PIT 19	PIT 22	PIT 29	PIT 19	PIT 24	PIT 27	PIT 31

# **2012 GAME-BY-GAME DEFENSE**

Games	1	2	3	4	5	6	7	8	9	10	11	12	13	14	15	16
	Sept	Sept	Sept	Oct	Oct	Oct	Oct	Nov		Nov	Nov	Dec	Dec	Dec	Dec	Dec
	9	16	23	7	11	21	28	4		18	25	2	9	16	23	30
	@ Den	NYJ	@ OAK	PHI	@ TEN	@ CIN	WAS	@ NYG		BAL	@ CLE	@ BAL	SD	@ DAL	CIN	CLE
	DEN	NIJ	UAK	РПІ	IEN	CIN	WAS	NIG	, KC	DAL	CLE	DAL	טט	DAL	CIN	CLE
Points Allowed	31	10	34	14	26	17	12	20	13	13	20	20	34	27	13	10
1st Quarter	0	7	7	0	6	7	0	0	7	10	3	0	3	3	7	0
2nd Quarter	7	3	7	0	10	7	6	14	3	0	10	13	10	7	3	3
3rd Quarter	7	0	7	7	0	3	3	6	0	3	7	7	14	7	0	7
4th Quarter	17	0	13	7	10	0	3	0	3	0	0	0	7	7	3	0
Overtime	0	0	0	0	0	0	0	0	0	0	0	0	0	3	0	0
First Downs	20	16	21	19	21	11	17	13	14	12	14	19	19	23	16	18
Rushing	8	5	4	7	3	6	6	4	7	4	3	6	4	6	0	5
Passing	11	6	15	9	16	5	10	6	7	7	10	11	14	17	13	12
Penalty	1	5	2	3	2	0	1	3	0	1	1	2	1	0	3	1
3rd Down Eff.	5-9	4-12	7-12	4-10	9-16	5-13	3-12	2-10	2-13	3-14	3-16	3-11	12-22	4-11	4-15	3-10
Percentage	56%	33%	58%	40%	56%	38%	25%	20%	15%	21%	19%	27%	55%	36%	27%	30%
4th Down Eff.	0-0	0-0	0-0	2-2	0-0	1-1	2-3	0-0	1-1	0-0	0-0	0-0	0-1	0-0	0-1	1-2
Percentage	0%	0%	0%	100%	0%	100%	67%	0%	100%	0%	0%	0%	0%	0%	0%	50%
Total Net Yards	334	219	321	246	359	185	255	182	290	200	238	288	294	415	267	320
Plays	55	51	56	56	69	49	57	48	63	57	64	58	79	64	63	62
Avg./Play	6.1	4.3	5.7	4.4	5.2	3.8	4.5	3.8	4.6	3.5	3.7	5.0	3.7	6.5	4.2	5.2
Net Yards Rush	94	90	119	78	94	80	86	68	142	47	108	111	94	87	14	138
Plays	27	22	21	23	22	21	21	22	35	23	34	21	36	21	16	26
Avg./Play	3.5	4.1	5.7	3.4	4.3	3.8	4.1	3.1	4.1	2.0	3.2	5.3	2.6	4.1	0.9	5.3
Net Yards Pass.	240	129	202	168	265	105	169	114	148	153	130	177	294	328	253	182
Sack/loss	2/13	2/9	1/7	3/7	3/25	0/0	1/8	2/11	2/6	2/11	4/28	3/11	1/0	1/13	6/25	4/22
Gross Yards	253	138	209	175	290	105	177	125	154	164	158	188	200	341	278	204
Att./Comp.	26/19	27/10	34/24	30/20	44/25	28/14	35/16	24/10	26/11	32/20	26/17	34/16	42/21	42/30		32/22
Int.	0	0	1	0	1	1	0	1	1	0	1	2	0	0	2	1
Avg./Play	8.6	4.4	5.8	5.1	5.6	3.8	4.7	4.4	5.3	4.5	4.3	4.8	4.7	7.6	5.4	5.1
Punts/Avg.	2/45.0	6/45.3	3/51.7	4/44.0	5/52.2	6/51.8	4/37.8	5/47.4	8/42.1	8/46.5	10/38.3	5/50.6	7/37.4	6/48.0	6/52.7	3/38.3
Blocked	0	0	0	0	0	0	0	0	0	0	0	0	0	0	0	0
Punt Ret./Yds.	2/22	3/6	1/5	1/13	1/9	1/5		0/0	3/17	3/74		0/0	3/35		3/(-2)	1/7
Kickoff Ret./Yds.	0/0	4/112	2/87	3/65	5/131			4/100		3/76	1/5	3/74			0/0	3/71
Int. Ret./Yds.	0/0	0/0	1/26	0/0	1/4	1/0	0/0	1/7	1/23	0/0	1/53	1/0	1/0	1/36	2/27	1/1
Penalties/Yds.	6/49	7/63	3/25	5/35	5/45	2/20	7/55		6/76		10/90		6/51	8/61	7/55	9/79
FF/FR	0/0	0/0	0/0	4/2	2/0	0/0	0/0	1/0	1/0	1/0	0/0	1/1	0/0	1/1	1/1	3/3
TD's Allowed	4	1	4	2	2	2	1	2	1	1	2	2	4	3	1	1
Rushing	1	0	1	0	1	1	0	1	1	0	1	1	0	1	0	0
Passing	2	1	3	2	1	1	1	0	0	0	1	1	3	2	0	1
Returns	0	0	0	0	0	0	0	0	0	1	0	0	0	0	0	0
Defense	1	0	0	0	0	0	0	1	0	0	0	0	1	0	0	0
Safeties	0	0	0	0	0	0	0	0	0	0	0	0	0	0	0	0
PAT/Att.	2/2	1/1	4/4	2/2	2/2	2/2	0/1	2/2	1/1	1/1	2/2	2/2	4/4	3/3	1/1	1/1
FG/Att.	1/1	1/1	2/2	0/0	4/4	1/1	2/2	2/3	2/3	2/3	2/2	2/2	2/2	2/2	2/3	1/2
2PT/Att.	1/2	0/0	0/0	0/0	0/0	0/0	0/0	0/0	0/0	0/0	0/0	0/0	0/0	0/0	0/0	0/0
Time of Poss.	24:55		23:45		30:03			24:45								
Take/Give Rat.	1/1	1/0	1/2	2/0	1/1	1/2	0/0	1/2	1/1	0/3	1/8	2/3	0/2	1/2	3/3	4/0
Avg. Drive Start	DEN 30	NYJ21	OAK34	PHI 24	TEN30	CIN 28	WAS22	NYG26	KC34	BAL30	CLE41	BAL <sub>26</sub>	SD37	DAL32	CIN26	CLE28

# 2012 GAME-BY-GAME SPECIAL TEAMS

Games	1	2	3	4	5	6	7	8	9	10	11	12	13	14	15	16
	Sept	Sept	Sept	Oct	Oct	Oct	Oct	Nov	Nov	Nov	Nov	Dec	Dec	Dec	Dec	Dec
	9	16	23	7	11	21	28	4	12	18	25	2	9	16	23	30
	@		@		@	@		@			@	@		@		
	DEN	NYJ	OAK	PHI	TEN	CIN	WAS	NYG	KC	BAL	CLE	BAL	SD		CIN	CLE
PUNTS																
Punts/Ava.	3/47.3	5/41.0	3/36.0	4/46.3	3/41.0	3/40.0	3/50.7	4/41.3	6/12 7	8/44.6	6/15 9	1/30 E	7/47.4	6/43.0	7/45.3	6//1 0
Yards	142	205	108	185	123	120	152	165	256	357	275	154	332	258	317	251
Long	52	49	44	57	46	55	58	53	58 58	51	273 55	46	79	54	58	60
Blocked	0	0	0	0	1	0	0	0	0	0	0	0	0	0	0	0
Touchback	0	0	0	0	0	0	0	1	1	0	0	0	0	2	2	0
Fair Catch	0	1	1	1	2	1	0	2	1	4	0	1	2	0	1	1
50+	1	'n	Ó	1	0	1	2	1	1	2	2	'n	2	1	1	1
120	1	3	1	1	2	2	2	2	0	4	1	1	2	2	2	1
KICKS	'	J		ı	_		_	_	U	7	'			_	_	'
PAT/Att.	1/1	3/3	4/4	1/1	2/2	1/1	3/3	3/3	1/1	1/1	2/2	2/2	3/3	3/3	1/1	3/3
2-PT/Att.	0/1	0/0	0/0	0/0	0/0	1/1	0/0	0/0	0/0	0/0	0/0	0/0	0/0	0/0	0/0	0/0
Safeties	0	0	0	0	0	0	0	0	0	0	0	0	0	0	0	0
Points	1	3	4	1	2	3	3	3	1	1	2	2	3	3	1	3
FIELD GOALS																
Made/Att.	2/2	2/2	1/1	3/3	3/4	3/3	2/2	1/1	3/3	1/1	0/0	3/3	1/1	1/1	1/3	1/1
Long	35	45	33	34	52	47	48	30	35	22		46	49	32	40	41
Blocked	0	0	0	0	0	0	0	0	0	0	0	0	0	0	0	0
Points	6	6	3	9	9	9	6	3	9	3	0	9	3	3	3	3
RETURNS																
Punt Ret./Yds.	2/23	2/23	2/22	1/7	4/17	3/10	3/25	3/76	3/4	3/12	3/5	5/9	1/0	3/51	2/6	1/10
Long	23	13	22	7	7	9	18	68	5	7	8	6	0	29	11	10
Kickoff Ret./Yds.	1/27	2/45	2/44	2/57	3/97	4/122	3/51	5/173	1/23	2/36	4/75	2/61	5/113	2/49	2/67	2/46
Long	27	23	24	44	49	41	22	63	23	19	25	42	34	33	34	27



# **TOP INDIVIDUAL PERFORMANCES**

#### **TOP STEELERS PERFORMANCES IN 2012**

Rushing Yards (100 o	r More)							
Player	Opponent	Date	No.	Yds.	Avg.	LG	TD	
Isaac Redman	N.Y. Giants	11/4	26	147	5.7	28	1	
Jonathan Dwyer	Cincinnati	10/21	17	122	7.2	32	0	
Jonathan Dwyer	Washington	10/28	17	107	6.3	34	0	
Receiving Yards (100	or More)							
Player	Opponent	Date	No.	Yds.	Avg.	LG	TD	
Mike Wallace	Oakland	9/23	8	123	15.4	22	1	
Mike Wallace	San Diego	12/9	7	112	16.0	40	2	
Isaac Redman	Tennessee	10/11	4	105	26.3	55	0	
Passing Yards (300 o	r More)							
Player	Opponent	Date	Att.	Comp.	Yds.	TD	Int.	Rtg.
Ben Roethlisberger	Oakland	9/23	49	36	384	4	0	123.2
Ben Roethlisberger	Tennessee	10/11	40	24	363	1	1	87.8
Ben Roethlisberger	Dallas	12/16	40	24	339	2	1	93.6
TOP OPPONENT I	NDIVIDUAL P	ERFORMA	NCES IN	2012				
Rushing Yards (100 o	r More)							
Player	Opponent	Date	No.	Yds.	Avg.	LG	TD	
Darren McFadden	Oakland	9/23	18	113	6.3	64	1	
Jamaal Charles	Kansas City	11/12	23	100	4.3	12	1	
Receiving Yards (100	or More)							
Player	Opponent	Date	No.	Yds.	Avg.	LG	TD	
A.J. Green	Cincinnati	12/23	10	116	11.6	21	0	
Demaryius Thomas	Denver	9/9	5	110	22.0	71	1	
Passing Yards (300 o	r More)							
Player	Opponent	Date	Att.	Comp.	Yds.	TD	Int.	Rtg.
Tony Romo	Dallas	12/16	42	30	341	2	0	111.3

## 2012 OPENING DRIVES (STEELERS)

1<sup>st</sup> HALF 2<sup>nd</sup> HALF

STEELERS	<u>POINTS</u>	1 <sup>ST</sup> DOWNS	<u>YDS</u>	<u>POINTS</u>	1 <sup>ST</sup> DOWNS	<u>YDS</u>
Sept. 9 at Den	0	0	9	3	4	64
Sept. 16 vs. NYJ	3	3	53	7	3	59
Sept. 23 at Oak	7	2	36	7	4	80
Oct. 7 vs. Phi	0	0	(-5)	0	2	28
Oct. 11 at Ten	3	1	44	3	4	65
Oct. 21 at Cin	3	2	36	3	2	37
Oct. 28 vs. Was	7	5	76	7	6	80
Nov. 4 at NYG	0	2	21	0	0	(-1)
Nov. 12 vs. KC	0	1	23	0	0	3
Nov. 18 vs. Bal	7	2	80	0	1	47
Nov. 25 at Cle	0	0	5	0	0	0
Dec. 2 at Bal	3	3	48	7	3	78
Dec. 9 vs. SD	0	1	10	0	0	(-8)
Dec. 16 at Dal	0	1	13	0	0	5
Dec. 23 vs. Cin	0	1	9	0	0	(-5)
Dec. 30 vs. Cle	0	0	9	7	6	80
TOTAL	33	24	467	44	35	612

## 2012 OPENING DRIVES (Opponents)

1<sup>st</sup> HALF 2<sup>nd</sup> HALF

<u>OPPONENTS</u>	<u>POINTS</u>	1 <sup>ST</sup> DOWNS	<u>YDS</u>	<u>POINTS</u>	1 <sup>ST</sup> DOWNS	<u>YDS</u>
Sept. 9 at Den	0	2	25	7	1	80
Sept. 16 vs. NYJ	7	4	90	0	1	-1
Sept. 23 at Oak	0	0	0	7	4	48
Oct. 7 vs. Phi	0	3	41	7	5	80
Oct. 11 at Ten	3	3	69	0	2	32
Oct. 21 at Cin	7	6	80	3	1	32
Oct. 28 vs. Was	0	0	6	3	2	49
Nov. 4 at NYG	0	1	26	3	3	61
Nov. 12 vs. KC	0	1	11	0	3	45
Nov. 18 vs. Bal	0	0	8	0	0	9
Nov. 25 at Cle	0	1	29	0	1	17
Dec. 2 at Bal	0	2	15	0	1	(-3)
Dec. 9 vs. SD	0	1	12	7	6	78
Dec. 16 at Dal	3	3	56	0	0	9
Dec. 23 vs. Cin	0	3	36	0	0	0
Dec. 30 vs. Cle	0	1	20	7	3	80
TOTAL	20	31	524	44	33	616

#### RASHARD MENDENHALL...BY THE HALF

	FIRST HALF SECOND HALF											
Date	Opponent	Att	Yds	Avg	Lg	TD		Att	Yds	Avg	Lg	TD
9/9	at Denver						INACTIVE					
9/16	N. Y. JETS						INACTIVE					
9/23	at Oakland						INACTIVE					
10/7	PHILADELPHIA	3	7	2.3	4	0		10	61	6.1	17	0
10/11	at Tennessee	5	8	1.6	5	0		1	(-2)	(-2.0)	(-2)	0
10/21	at Cincinnati						INACTIVE					
10/28	WASHINGTON						INACTIVE					
11/4	at N. Y. Giants						INACTIVE					
11/12	KANSAS CITY						INACTIVE					
11/18	BALTIMORE	3	8	2.7	3	0		8	25	3.1	5	0
11/25	at Cleveland	2	5	2.5	3	0		2	1	0.5	1	0
12/2	at Baltimore						INACTIVE					
12/9	SAN DIEGO						INACTIVE					
12/16	at Dallas						SERVED/SUSPE					
12/23	CINCINNATI	5	34	6.8	20	0		6	16	2.7	12	0
12/30	CLEVELAND	3	16	5.3	11	0		3	3	1.0	2	0
SEASO	N TOTALS	21	78	3.7	20	0		30	104	3.5	17	0
						DECEIVI	ING					

#### RECEIVING

	FIRST HALF SECOND HALF											
Date	Opponent	Rec	Yds	Avg	Lg	TD		Rec	Yds	Avg	Lg	TD
9/9	at Denver						INACTIVE					
9/16	N. Y. JETS						INACTIVE					
9/23	at Oakland						INACTIVE					
10/7	PHILADELPHIA	2	18	9.0	13t	1		1	15	15.0	15	0
10/11	at Tennessee	1	11	11.0	11	0		0	0	0.0	0	0
10/21	at Cincinnati						INACTIVE					
10/28	WASHINGTON						INACTIVE					
11/4	at N. Y. Giants						INACTIVE					
11/12	KANSAS CITY						INACTIVE					
11/18	BALTIMORE	0	0	0.0	0	0		3	17	5.7	12	0
11/25	at Cleveland	0	0	0.0	0	0		0	0	0.0	0	0
12/2	at Baltimore						INACTIVE					
12/9	SAN DIEGO						INACTIVE					
12/16	at Dallas					RE	SERVED/SUSPE	NDED				
12/23	CINCINNATI	0	0	0.0	0	0		0	0	0.0	0	0
12/30	CLEVELAND	2	1	0.5	1	0		0	0	0.0	0	0
SEASO	N TOTALS	5	30	6.0	13t	1		4	32	8.0	15	0

#### ISAAC REDMAN...BY THE HALF

		FII	RST HA	LF		SECOND HALF						
Date	Opponent	Att	Yds	Avg	Lg	TD		Att	Yds	Avg	Lg	TD
9/9	at Denver	8	15	1.9	6	0		3	5	1.7	3	0
9/16	N. Y. JETS	6	5	8.0	13	0		6	20	3.3	10	1
9/23	at Oakland	4	13	3.3	4	0		5	14	2.8	7	0
10/7	PHILADELPHIA	3	6	2.0	4	0		10	35	3.5	13	0
10/11	at Tennessee	1	3	3.0	3	0		4	11	2.8	5	0
10/21	at Cincinnati						INACTIVE					
10/28	WASHINGTON						INACTIVE					
11/4	at N. Y. Giants	14	87	6.2	17	0		12	60	5.0	28	1
11/12	KANSAS CITY	3	6	2.0	3	0		5	15	3.0	6	0
11/18	BALTIMORE	1	5	5.0	5	0		0	0	0.0	0	0
11/25	at Cleveland	2	7	3.5	5	0		0	0	0.0	0	0
12/2	at Baltimore	2	6	3.0	5	0		7	37	5.3	24	0
12/9	SAN DIEGO	2	0	0.0	0	0		0	0	0.0	0	0
12/16	at Dallas	1	4	4.0	4	0		2	26	13.0	22	0
12/23	CINCINNATI	3	4	1.3	2	0		0	0	0.0	0	0
12/30	CLEVELAND	4	18	4.5	11	0		2	8	4.0	6	0
SEASO	N TOTALS	54	179	3.3	17	0		56	231	4.1	28	2

**RECEIVING** 

			FI	RST HAL	_F		SECOND HALF					
Date	Opponent	Rec	Yds	Avg	Lg	TD		Rec	Yds	Avg	Lg	TD
9/9	at Denver	1	5	5.0	5	0		1	2	2.0	2	0
9/16	N. Y. JETS	0	0	0.0	0	0		1	14	14.0	14	0
9/23	at Oakland	3	24	8.0	11	0		0	0	0.0	0	0
10/7	PHILADELPHIA	0	0	0.0	0	0		0	0	0.0	0	0
10/11	at Tennessee	3	92	30.7	55	0		1	13	13.0	13	0
10/21	at Cincinnati						INACTIVE					
10/28	WASHINGTON						INACTIVE					
11/4	at N.Y. Giants	1	4	4.0	4	0		1	0	0.0	0	0
11/12	KANSAS CITY	1	8	8.0	8	0		1	10	10.0	10	0
11/18	BALTIMORE	0	0	0.0	0	0		0	0	0.0	0	0
11/25	at Cleveland	0	0	0.0	0	0		1	15	15.0	15	0
12/2	at Baltimore	0	0	0.0	0	0		0	0	0.0	15	0
12/9	SAN DIEGO	0	0	0.0	0	0		0	0	0.0	0	0
12/16	at Dallas	1	14	14.0	14	0		0	0	0.0	0	0
12/23	CINCINNATI	0	0	0.0	0	0		2	32	16.0	19	0
12/30	CLEVELAND	0	0	0.0	0	0		1	11	11.0	11	0
SEASO	N TOTALS	10	147	14.7	55	0		9	97	10.8	19	0

#### JONATHAN DWYER...BY THE HALF

			FI	FIRST HALF SECOND HALF								
Date	Opponent	Att	Yds	Avg	Lg	TD		Att	Yds	Avg	Lg	TD
9/9	at Denver	4	16	4.0	11	0		5	27	5.4	9	0
9/16	N. Y. JETS	5	14	2.8	6	0		7	14	2.0	7	0
9/23	at Oakland	3	(-1)	(-0.3)	3	0		0	0	0.0	0	0
10/7	PHILADELPHIA						INACTIVE					
10/11	at Tennessee						INACTIVE					
10/21	at Cincinnati	8	52	6.5	21	0		9	70	7.8	32	0
10/28	WASHINGTON	7	61	8.7	34	0		10	46	4.6	13	0
11/4	at N. Y. Giants						INACTIVE					
11/12	KANSAS CITY	8	38	4.8	17	0		11	18	1.6	4	0
11/18	BALTIMORE	5	15	3.0	6	0		7	40	5.7	11	0
11/25	at Cleveland	8	21	2.6	8	0		1	(-2)	(-2.0)	(-2)	0
12/2	at Baltimore	8	29	3.6	14	0		8	20	2.5	16t	1
12/9	SAN DIEGO	6	12	2.0	5	0		2	20	10.0	14	0
12/16	at Dallas	4	12	3.0	6	0		5	10	2.0	4	1
12/23	CINCINNATI	8	36	4.5	13	0		6	3	0.5	4	0
12/30	CLEVELAND	4	22	5.5	12	0		7	30	4.3	12	0
SEASO	N TOTALS	78	327	4.2	34	0		78	296	3.8	32	2

#### RECEIVING

			FI	RST HAL	_F		SECOND HALF					
Date	Opponent	Rec	Yds	Avg	Lg	TD		Rec	Yds	Avg	Lg	TD
9/9	at Denver	0	0	0.0	0	0		2	11	5.5	11	0
9/16	N. Y. JETS	1	12	12.0	12	0		0	0	0.0	0	0
9/23	at Oakland	1	1	1.0	1	0		0	0	0.0	0	0
10/7	PHILADELPHIA						INACTIVE					
10/11	at Tennessee						INACTIVE					
10/21	at Cincinnati	0	0	0.0	0	0		0	0	0.0	0	0
10/28	WASHINGTON	0	0	0.0	0	0		1	8	8.0	8	0
11/4	at N. Y. Giants						INACTIVE					
11/12	KANSAS CITY	0	0	0.0	0	0		1	4	4.0	4	0
11/18	BALTIMORE	1	3	3.0	3	0		2	23	11.5	15	0
11/25	at Cleveland	2	9	4.5	7	0		0	0	0.0	0	0
12/2	at Baltimore	2	(-2)	(-1.0)	1	0		1	10	0.0	0	0
12/9	SAN DIEGO	2	9	4.5	5	0		1	9	9.0	9	0
12/16	at Dallas	0	0	0.0	0	0		0	0	0.0	0	0
12/23	CINCINNATI	0	0	0.0	0	0		0	0	0.0	0	0
12/30	CLEVELAND	0	0	0.0	0	0		1	9	9.0	9	0
SEASON	N TOTALS	9	32	3.6	12	0		9	74	8.2	15	0

#### **BARON BATCH...BY THE HALF**

			FI	RST HAL	.F			SE	COND	HALF		
Date	Opponent	Att	Yds	Avg	Lg	TD		Att	Yds	Avg	Lg	TD
9/9	at Denver	1	(-1)	(-1.0)	(-1)	0		0	0	0.0	0	0
9/16	N. Y. JETS	0	0	0.0	0	0		1	1	1.0	1	0
9/23	at Oakland	3	7	2.3	3	0		1	5	5.0	5	0
10/7	PHILADELPHIA	0	0	0.0	0	0		0	0	0.0	0	0
10/11	at Tennessee	0	0	0.0	0	0		10	22	2.2	10	1
10/21	at Cincinnati	2	4	2.0	2	0		0	0	0.0	0	0
10/28	WASHINGTON	0	0	0.0	0	0		4	1_	0.3	3	0
11/4	at N. Y. Giants	0	0	0.0	0	0		2	7	3.5	4	0
11/12	KANSAS CITY	0	0	0.0	0	0		0	0	0.0	0	0
11/18	BALTIMORE	0	0	0.0	0	0	DDA OTIOE COLLAD	1	3	3.0	3	0
11/25 12/2	at Cleveland at Baltimore						PRACTICE SQUAD PRACTICE SQUAD					
12/2	SAN DIEGO						PRACTICE SQUAD					
12/16	at Dallas	0	0	0.0	0	0	TITATIOL OGGAD	0	0	0.0	0	0
12/23	CINCINNATI	Õ	0	0.0	0	ő		0	0	0.0	0	Õ
12/30	CLEVELAND	·	·	0.0	·	·	RESERVE/INJURED	-	·	0.0	·	·
	N TOTALS	6	10	1.7	3	0		19	39	2.1	10	1
					1	RECEI	/ING					
			FI	RST HAI		RECEI	VING	SE	COND	HALF		
Date	Opponent	Rec		RST HAL	.F				ECOND   Yds		La	TD
<b>Date</b> 9/9	Opponent at Denver	Rec 0	FI Yds 0	RST HAL Avg 0.0		TD 0		SE Rec	ECOND   Yds 0	HALF Avg 0.0	<b>Lg</b> 0	<b>TD</b> 0
			Yds	Avg	.F Lg	TD		Rec	Yds	Avg		
9/9	at Denver	0	<b>Yds</b> 0	<b>Avg</b> 0.0	<b>.F Lg</b> 0	<b>TD</b> 0		Rec 0	<b>Yds</b> 0	<b>Avg</b> 0.0	Ö	0
9/9 9/16	at Denver N. Y. JETS	0	<b>Yds</b> 0 0	<b>Avg</b> 0.0 0.0	<b>.F Lg</b> 0 0	<b>TD</b> 0 0		<b>Rec</b> 0 0	<b>Yds</b> 0 0	<b>Avg</b> 0.0 0.0	0 0	0
9/9 9/16 9/23	at Denver N. Y. JETS at Oakland	0 0 2	Yds 0 0 20	<b>Avg</b> 0.0 0.0 10.0	<b>Lg</b> 0 0 15	<b>TD</b> 0 0 0		<b>Rec</b> 0 0 0	<b>Yds</b> 0 0 0	<b>Avg</b> 0.0 0.0 0.0	0 0 0	0 0 0
9/9 9/16 9/23 10/7 10/11 10/21	at Denver N. Y. JETS at Oakland PHILADELPHIA at Tennessee at Cincinnati	0 0 2 0 0	Yds 0 0 20 0	<b>Avg</b> 0.0 0.0 10.0 0.0	L <b>F</b>	<b>TD</b> 0 0 0 0 0 0 0		<b>Rec</b> 0 0 0 0	Yds 0 0 0 0	Avg 0.0 0.0 0.0 0.0 0.0 3.0 0.0	0 0 0 0 3	0 0 0 0 0
9/9 9/16 9/23 10/7 10/11 10/21 10/28	at Denver N. Y. JETS at Oakland PHILADELPHIA at Tennessee	0 0 2 0 0	Yds 0 0 20 0	0.0 0.0 10.0 0.0 0.0	Lg 0 0 15 0 0	TD 0 0 0 0 0 0 0 0 0 0 0 0 0 0 0 0 0 0 0		0 0 0 0 0	Yds 0 0 0 0 3	0.0 0.0 0.0 0.0 0.0 3.0	0 0 0 0 3	0 0 0 0 0
9/9 9/16 9/23 10/7 10/11 10/21 10/28 11/4	at Denver N. Y. JETS at Oakland PHILADELPHIA at Tennessee at Cincinnati WASHINGTON at N. Y. Giants	0 0 2 0 0 0 0	Yds 0 0 20 0 0	Avg 0.0 0.0 10.0 0.0 0.0 0.0 0.0	Lg 0 0 15 0 0 0	TD 0 0 0 0 0 0 0 0 0 0 0 0 0 0 0 0 0 0 0		Rec 0 0 0 0 1 0 1 0 1 0	Yds 0 0 0 0 0 3 0	Avg 0.0 0.0 0.0 0.0 3.0 0.0 8.0 0.0	0 0 0 0 3	0 0 0 0 0 0
9/9 9/16 9/23 10/7 10/11 10/21 10/28 11/4 11/12	at Denver N. Y. JETS at Oakland PHILADELPHIA at Tennessee at Cincinnati WASHINGTON at N. Y. Giants KANSAS CITY	0 0 2 0 0 0 0	Yds 0 0 20 0 0 0 0	Avg 0.0 0.0 10.0 0.0 0.0 0.0 0.0 0.0	Lg 0 0 15 0 0 0 0 0 0 0 0	TD 0 0 0 0 0 0 0 0 0 0 0 0 0 0 0 0 0 0 0		Rec 0 0 0 0 0 1 0 1 0 0 0 0 0 0 0 0 0 0 0	Yds 0 0 0 0 3 0 8 0	Avg 0.0 0.0 0.0 0.0 3.0 0.0 8.0 0.0	0 0 0 0 3 0 8 0	0 0 0 0 0 0 0
9/9 9/16 9/23 10/7 10/11 10/21 10/28 11/4 11/12 11/18	at Denver N. Y. JETS at Oakland PHILADELPHIA at Tennessee at Cincinnati WASHINGTON at N. Y. Giants KANSAS CITY BALTIMORE	0 0 2 0 0 0 0	Yds 0 0 20 0 0 0 0	Avg 0.0 0.0 10.0 0.0 0.0 0.0 0.0	F Lg 0 0 15 0 0 0 0 0 0	TD 0 0 0 0 0 0 0 0 0 0 0 0 0 0 0 0 0 0 0	I	Rec 0 0 0 0 1 0 1 0 1 0	Yds 0 0 0 0 3 0 8 0	Avg 0.0 0.0 0.0 0.0 3.0 0.0 8.0 0.0	0 0 0 0 3 0 8	0 0 0 0 0 0
9/9 9/16 9/23 10/7 10/11 10/21 10/28 11/4 11/12 11/18 11/25	at Denver N. Y. JETS at Oakland PHILADELPHIA at Tennessee at Cincinnati WASHINGTON at N. Y. Giants KANSAS CITY BALTIMORE at Cleveland	0 0 2 0 0 0 0	Yds 0 0 20 0 0 0 0	Avg 0.0 0.0 10.0 0.0 0.0 0.0 0.0 0.0	Lg 0 0 15 0 0 0 0 0 0 0 0	TD 0 0 0 0 0 0 0 0 0 0 0 0 0 0 0 0 0 0 0	PRACTICE SQUAD	Rec 0 0 0 0 0 1 0 1 0 0 0 0 0 0 0 0 0 0 0	Yds 0 0 0 0 3 0 8 0	Avg 0.0 0.0 0.0 0.0 3.0 0.0 8.0 0.0	0 0 0 0 3 0 8 0	0 0 0 0 0 0 0
9/9 9/16 9/23 10/7 10/11 10/21 10/28 11/4 11/12 11/18 11/25 12/2	at Denver N. Y. JETS at Oakland PHILADELPHIA at Tennessee at Cincinnati WASHINGTON at N. Y. Giants KANSAS CITY BALTIMORE at Cleveland at Baltimore	0 0 2 0 0 0 0	Yds 0 0 20 0 0 0 0	Avg 0.0 0.0 10.0 0.0 0.0 0.0 0.0 0.0	Lg 0 0 15 0 0 0 0 0 0 0 0	TD 0 0 0 0 0 0 0 0 0 0 0 0 0 0 0 0 0 0 0	PRACTICE SQUAD PRACTICE SQUAD	Rec 0 0 0 0 0 1 0 1 0 0 0 0 0 0 0 0 0 0 0	Yds 0 0 0 0 3 0 8 0	Avg 0.0 0.0 0.0 0.0 3.0 0.0 8.0 0.0	0 0 0 0 3 0 8 0	0 0 0 0 0 0 0
9/9 9/16 9/23 10/7 10/11 10/21 10/28 11/4 11/12 11/18 11/25 12/2 12/9	at Denver N. Y. JETS at Oakland PHILADELPHIA at Tennessee at Cincinnati WASHINGTON at N. Y. Giants KANSAS CITY BALTIMORE at Cleveland at Baltimore SAN DIEGO	0 0 2 0 0 0 0 0	Yds 0 0 20 0 0 0 0 0	Avg 0.0 0.0 10.0 0.0 0.0 0.0 0.0 0.0	Lg 0 0 15 0 0 0 0 0 0 0 0 0 0 0	TD 0 0 0 0 0 0 0 0 0 0 0 0 0 0 0 0 0 0 0	PRACTICE SQUAD	Rec 0 0 0 0 1 0 1 0 0	Yds 0 0 0 0 3 0 8 0 0	Avg 0.0 0.0 0.0 0.0 3.0 0.0 8.0 0.0 0.0	0 0 0 3 0 8 0 0	0 0 0 0 0 0 0 0
9/9 9/16 9/23 10/7 10/11 10/21 10/28 11/4 11/12 11/18 11/25 12/2 12/9 12/16	at Denver N. Y. JETS at Oakland PHILADELPHIA at Tennessee at Cincinnati WASHINGTON at N. Y. Giants KANSAS CITY BALTIMORE at Cleveland at Baltimore SAN DIEGO at Dallas	0 0 2 0 0 0 0 0	Yds 0 0 0 0 0 0 0 0 0 0 0 0 0 0 0 0 0 0 0	Avg 0.0 0.0 10.0 0.0 0.0 0.0 0.0 0.0 0.0	Lg 0 0 15 0 0 0 0 0 0 0 0 0 0 0 0 0 0 0 0	TD 0 0 0 0 0 0 0 0 0 0 0 0 0 0 0 0 0 0 0	PRACTICE SQUAD PRACTICE SQUAD	Rec 0 0 0 0 1 0 1 0 0 0 0 0 0 0 0 0 0 0 0	Yds 0 0 0 0 3 0 8 0 0 0 0 0 0 0 0 0 0 0 0 0	Avg 0.0 0.0 0.0 0.0 3.0 0.0 8.0 0.0 0.0	0 0 0 0 3 0 8 0 0	0 0 0 0 0 0 0 0 0 0 0 0 0
9/9 9/16 9/23 10/7 10/11 10/21 10/28 11/4 11/12 11/18 11/25 12/2 12/9 12/16 12/23	at Denver N. Y. JETS at Oakland PHILADELPHIA at Tennessee at Cincinnati WASHINGTON at N. Y. Giants KANSAS CITY BALTIMORE at Cleveland at Baltimore SAN DIEGO at Dallas CINCINNATI	0 0 2 0 0 0 0 0	Yds 0 0 20 0 0 0 0 0	Avg 0.0 0.0 10.0 0.0 0.0 0.0 0.0 0.0	Lg 0 0 15 0 0 0 0 0 0 0 0 0 0 0	TD 0 0 0 0 0 0 0 0 0 0 0 0 0 0 0 0 0 0 0	PRACTICE SQUAD PRACTICE SQUAD PRACTICE SQUAD	Rec 0 0 0 0 1 0 1 0 0	Yds 0 0 0 0 3 0 8 0 0	Avg 0.0 0.0 0.0 0.0 3.0 0.0 8.0 0.0 0.0	0 0 0 3 0 8 0 0	0 0 0 0 0 0 0 0
9/9 9/16 9/23 10/7 10/11 10/21 10/28 11/4 11/12 11/18 11/25 12/2 12/9 12/16 12/23 12/30	at Denver N. Y. JETS at Oakland PHILADELPHIA at Tennessee at Cincinnati WASHINGTON at N. Y. Giants KANSAS CITY BALTIMORE at Cleveland at Baltimore SAN DIEGO at Dallas	0 0 2 0 0 0 0 0	Yds 0 0 0 0 0 0 0 0 0 0 0 0 0 0 0 0 0 0 0	Avg 0.0 0.0 10.0 0.0 0.0 0.0 0.0 0.0 0.0	Lg 0 0 15 0 0 0 0 0 0 0 0 0 0 0 0 0 0 0 0	TD 0 0 0 0 0 0 0 0 0 0 0 0 0 0 0 0 0 0 0	PRACTICE SQUAD PRACTICE SQUAD	Rec 0 0 0 0 1 0 1 0 0 0 0 0 0 0 0 0 0 0 0	Yds 0 0 0 0 3 0 8 0 0 0 0 0 0 0 0 0 0 0 0 0	Avg 0.0 0.0 0.0 0.0 3.0 0.0 8.0 0.0 0.0	0 0 0 0 3 0 8 0 0	0 0 0 0 0 0 0 0 0 0 0 0 0

#### CHRIS RAINEY...BY THE HALF

			FI	RST HAL	.F		SECOND HALF					
Date	Opponent	Att	Yds	Avg	Lg	TD	Att	Yds	Avg	Lg	TD	
9/9	at Denver	1	(-2)	(-2.0)	(-2)	0	1	7	7.0	7	0	
9/16	N. Y. JETS	1	(-1)	(-1.0)	(-1)	0	1	4	4.0	4	0	
9/23	at Oakland	0	0	0.0	0	0	2	7	3.5	5	0	
10/7	PHILADELPHIA	1	0	0.0	0	0	0	0	0.0	0	0	
10/11	at Tennessee	0	0	0.0	0	0	0	0	0.0	0	0	
10/21	at Cincinnati	1	4	4.0	4	0	3	13	4.3	11t	1	
10/28	WASHINGTON	3	7	2.3	3	0	1	19	19.0	19	0	
11/4	at N. Y. Giants	1	4	4.0	4	0	0	0	0.0	0	0	
11/12	KANSAS CITY	0	0	0.0	4	0	0	0	0.0	0	0	
11/18	BALTIMORE	0	0	0.0	0	0	0	0	0.0	0	0	
11/25	at Cleveland	2	7	3.5	6	1	3	10	3.3	7	0	
12/2	at Baltimore	0	0	0.0	0	0	0	0	0.0	0	0	
12/9	SAN DIEGO	0	0	0.0	0	0	1	6	6.0	6	0	
12/16	at Dallas	3	15	5.0	6	0	0	0	0.0	0	0	
12/23	CINCINNATI	0	0	0.0	0	0	0	0	0.0	0	0	
12/30	CLEVELAND	0	0	0.0	0	0	1	2	2.0	2	0	
SEASO	N TOTALS	13	34	2.6	6	1	13	68	5.2	19	1	

RECEIVING

			FI	<b>RST HAL</b>	.F		S	ECOND	HALF		
Date	Opponent	Rec	Yds	Avg	Lg	TD	Rec	Yds	Avg	Lg	TD
9/9	at Denver	0	0	0.0	Ō	0	1	(-1)	(-1.0)	(-1)	0
9/16	N. Y. JETS	0	0	0.0	0	0	1	5	5.0	5	0
9/23	at Oakland	2	23	11.5	14	0	0	0	0.0	0	0
10/7	PHILADELPHIA	1	6	6.0	6	0	0	0	0.0	0	0
10/11	at Tennessee	0	0	0.0	0	0	1	12	12.0	12	0
10/21	at Cincinnati	1	8	8.0	0	0	0	0	0.0	0	0
10/28	WASHINGTON	0	0	0.0	0	0	1	(-5)	(-5.0)	(-5)	0
11/4	at N. Y. Giants	2	(-3)	(-1.5)	2	0	0	0	0.0	0	0
11/12	KANSAS CITY	0	0	0.0	0	0	0	0	0.0	0	0
11/18	BALTIMORE	0	0	0.0	0	0	0	0	0.0	0	0
11/25	at Cleveland	1	4	4.0	4	0	3	11	3.7	11	0
12/2	at Baltimore	0	0	0.0	0	0	0	0	0.0	0	0
12/9	SAN DIEGO	0	0	0.0	0	0	0	0	0.0	0	0
12/16	at Dallas	0	0	0.0	0	0	0	0	0.0	0	0
12/23	CINCINNATI	0	0	0.0	0	0	0	0	0.0	0	0
12/30	CLEVELAND	0	0	0.0	0	0	0	0	0.0	0	0
SEASO	N TOTALS	7	38	5.4	14	0	7	22	3.1	12	0

## WILL JOHNSON...BY THE HALF

		FII	RST HA	LF		SI	ECOND	HALF			
Date	Opponent	Att	Yds	Avg	Lg	TD	Att	Yds	Avg	Lg	TD
9/9	at Denver	0	0	0.0	Ō	0	0	0	0.0	Ö	0
9/16	N. Y. JETS	0	0	0.0	0	0	0	0	0.0	0	0
9/23	at Oakland	0	0	0.0	0	0	0	0	0.0	0	0
10/7	PHILADELPHIA	0	0	0.0	0	0	0	0	0.0	0	0
10/11	at Tennessee	0	0	0.0	0	0	0	0	0.0	0	0
10/21	at Cincinnati	0	0	0.0	0	0	1	5	5.0	5	5
10/28	WASHINGTON	0	0	0.0	0	0	0	0	0.0	0	0
11/4	at N. Y. Giants	1	2	2.0	2	0	0	0	0.0	0	0
11/12	KANSAS CITY	0	0	0.0	0	0	0	0	0.0	0	0
11/18	BALTIMORE	0	0	0.0	0	0	0	0	0.0	0	0
11/25	at Cleveland	0	0	0.0	0	0	0	0	0.0	0	0
12/2	at Baltimore	0	0	0.0	0	0	0	0	0.0	0	0
12/9	SAN DIEGO	0	0	0.0	0	0	0	0	0.0	0	0
12/16	at Dallas	0	0	0.0	0	0	0	0	0.0	0	0
12/23	CINCINNATI	0	0	0.0	0	0	0	0	0.0	0	0
12/30	CLEVELAND	0	0	0.0	0	0	0	0	0.0	0	0
SEASO	N TOTALS	1	2	2.0	2	0	1	5	5.0	5	0

#### RECEIVING

			FIRST HALF				SI	ECOND	HALF		
Date	Opponent	Rec	Yds	Avg	Lg	TD	Rec	Yds	Avg	Lg	TD
9/9	at Denver	1	12	12.0	12	0	0	0	0.0	0	0
9/16	N. Y. JETS	1	26	26.0	26	0	0	0	0.0	0	0
9/23	at Oakland	1	4	4.0	11	0	0	0	0.0	0	0
10/7	PHILADELPHIA	0	0	0.0	0	0	0	0	0.0	0	0
10/11	at Tennessee	0	0	0.0	0	0	0	0	0.0	0	0
10/21	at Cincinnati	0	0	0.0	0	0	1	2	2.0	2	0
10/28	WASHINGTON	0	0	0.0	0	0	2	8	4.0	7	1
11/4	at N. Y. Giants	1	5	5.0	5	0	0	0	0.0	0	0
11/12	KANSAS CITY	0	0	0.0	0	0	1	7	7.0	7	0
11/18	BALTIMORE	0	0	0.0	0	0	0	0	0.0	0	0
11/25	at Cleveland	0	0	0.0	0	0	1	13	13.0	13	0
12/2	at Baltimore	2	9	4.5	6	0	0	0	0.0	0	0
12/9	SAN DIEGO	0	0	0.0	0	0	0	0	0.0	0	0
12/16	at Dallas	1	13	13.0	13	0	1	21	21.0	21	0
12/23	CINCINNATI	0	0	0.0	0	0	0	0	0.0	0	0
12/30	CLEVELAND	1	8	8.0	8	0	1	9	9.0	9	0
SEASON	N TOTALS	8	77	9.6	26	0	7	60	8.6	21	1

## MIKE WALLACE...BY THE HALF

			FI	<b>RST HAI</b>	_F		SE	COND H	ALF		
Date	Opponent	Rec	Yds	Avg	Lg	TD	Rec	Yds	Avg	Lg	TD
9/9	at Denver	1	14	14.0	14	0	3	23	7.7	13	1
9/16	N. Y. JETS	3	31	10.3	18	0	2	43	21.5	37t	1
9/23	at Oakland	4	57	14.3	20	0	4	66	16.5	22t	1
10/7	PHILADELPHIA	2	17	8.5	9	0	0	0	0.0	0	0
10/11	at Tennessee	1	82	82.0	82t	1	1	12	12.0	12	0
10/21	at Cincinnati	3	16	5.3	9	0	5	36	7.2	12	0
10/28	WASHINGTON	6	48	8.0	13	0	1	14	14.0	14	0
11/4	at N. Y. Giants	0	0	0.0	0	0	3	66	22.0	51t	1
11/12	KANSAS CITY	2	14	7.0	7t	1	1	0	0.0	0	0
11/18	BALTIMORE	2	24	12.0	15	0	2	2	1.0	2	0
11/25	at Cleveland	0	0	0.0	0	0	1	9	9.0	9	0
12/2	at Baltimore	1	6	6.0	6	0	4	38	9.5	15	0
12/9	SAN DIEGO	2	27	13.5	17	0	5	85	17.0	40t	2
12/16	at Dallas	0	0	0.0	0	0	4	95	23.8	60	0
12/23	CINCINNATI	0	0	0.0	0	0	1	13	13.0	13	0
12/30	CLEVELAND						RESERVE/INJURED				
SEASON TOTALS		27	334	12.4	82t	2	37	502	13.6	60	6

#### **RUSHING**

			F	IRST HAI	_F			SE	COND	HALF		
Date	Opponent	Att	Yds	Avg	Lg	TD		Att	Yds	Avg	Lg	TD
9/9	at Denver	0	0	0.0	0	0		0	0	0.0	0	0
9/16	N. Y. JETS	0	0	0.0	0	0		0	0	0.0	0	0
9/23	at Oakland	1	1	1.0	1	0		0	0	0.0	0	0
10/7	PHILADELPHIA	0	0	0.0	0	0		0	0	0.0	0	0
10/11	at Tennessee	0	0	0.0	0	0		0	0	0.0	0	0
10/21	at Cincinnati	1	(-6)	(-6.0)	(-6)	0		1	13	13.0	13	0
10/28	WASHINGTON	0	0	0.0	0	0		0	0	0.0	0	0
11/4	at N.Y. Giants	0	0	0.0	0	0		0	0	0.0	0	0
11/12	KANSAS CITY	0	0	0.0	0	0		0	0	0.0	0	0
11/18	BALTIMORE	0	0	0.0	0	0		0	0	0.0	0	0
11/25	at Cleveland	0	0	0.0	0	0		0	0	0.0	0	0
12/2	at Baltimore	0	0	0.0	0	0		0	0	0.0	0	0
12/9	SAN DIEGO	1	0	0.0	0	0		0	0	0.0	0	0
12/16	at Dallas	0	0	0.0	0	0		0	0	0.0	0	0
12/23	CINCINNATI	0	0	0.0	0	0		1	(-1)	(-1.0)	(-1)	0
12/30	CLEVELAND						RESERVE/INJURED					
SEASO	N TOTALS	3	(-5)	(-1.7)	1	0		2	12	6.0	13	0

## JERRICHO COTCHERY...BY THE HALF

			FI	<b>RST HAL</b>	_F			SI	COND	HALF		
Date	Opponent	Rec	Yds	Avg	Lg	TD		Rec	Yds	Avg	Lg	TD
9/9	at Denver	0	0	0.0	Ō	0		0	0	0.0	Ō	0
9/16	N. Y. JETS	1	6	6.0	6	0		0	0	0.0	0	0
9/23	at Oakland	1	9	9.0	9	0		0	0	0.0	0	0
10/7	PHILADELPHIA	1	7	7.0	7	0		0	0	0.0	0	0
10/11	at Tennessee	0	0	0.0	0	0		0	0	0.0	0	0
10/21	at Cincinnati	1	20	20.0	20	0		0	0	0.0	0	0
10/28	WASHINGTON	0	0	0.0	0	0		0	0	0.0	0	0
11/4	at N. Y. Giants	2	32	16.0	24	0		2	18	9.0	12	0
11/12	KANSAS CITY	0	0	0.0	0	0		1	22	22.0	22	0
11/18	BALTIMORE	1	11	11.0	11	0		1	11	11.0	11	0
11/25	at Cleveland						INACTIVE					
12/2	at Baltimore						INACTIVE					
12/9	SAN DIEGO	0	0	0.0	0	0		0	0	0.0	0	0
12/16	at Dallas	1	7	7.0	7	0		1	21	21.0	21	0
12/23	CINCINNATI	1	14	14.0	14	0		1	6	6.0	6	0
12/30	CLEVELAND	2	21	10.5	13	0		0	0	0.0	0	0
SEASO	N TOTALS	11	127	11.5	24	0		6	78	13.0	22	0

## ANTONIO BROWN...BY THE HALF

			FI	RST HAI	LF			SI	ECOND I	HALF		
Date	Opponent	Rec	Yds	Avg	Lg	TD		Rec	Yds	Avg	Lg	TD
9/9	at Denver	3	55	18.3	27	0		1	19	19.0	19	0
9/16	N. Y. JETS	3	36	12.0	18	0		4	43	10.8	25	0
9/23	at Oakland	2	19	9.5	14	0		5	68	13.6	20	1
10/7	PHILADELPHIA	4	46	11.5	18	0		3	40	13.3	20	0
10/11	at Tennessee	3	13	4.3	7	0		1	7	7.0	7	0
10/21	at Cincinnati	5	60	12.0	23	0		2	36	18.0	18	0
10/28	WASHINGTON	3	34	11.3	18	0		1	4	4.0	4	0
11/4	at N. Y. Giants	2	19	9.5	12	0		0	0	0.0	0	0
11/12	KANSAS CITY						INACTIVE					
11/18	BALTIMORE						INACTIVE					
11/25	at Cleveland						INACTIVE					
12/2	at Baltimore	1	8	8.0	8	0		4	50	12.7	34	0
12/9	SAN DIEGO	1	11	11.0	11	0		3	24	8.0	14	1
12/16	at Dallas	4	44	11.0	18	0		4	32	8.0	11	1
12/23	CINCINNATI	4	83	20.8	60t	1		1	14	14.0	14	0
12/30	CLEVELAND	1	13	13.0	13	0		1	9	9.0	9	1
SEASON	N TOTALS	36	441	12.3	60t	0		30	346	11.5	34	4

#### RUSHING

			F	IRST HAI	LF			SE	COND	HALF		
Date	Opponent	Att	Yds	Avg	Lg	TD		Att	Yds	Avg	Lg	TD
9/9	at Denver	1	4	4.0	4	0		0	0	0.0	Ö	0
9/16	N. Y. JETS	1	9	9.0	9	0		0	0	0.0	0	0
9/23	at Oakland	0	0	0.0	0	0		0	0	0.0	0	0
10/7	PHILADELPHIA	0	0	0.0	0	0		0	0	0.0	0	0
10/11	at Tennessee	0	0	0.0	0	0		0	0	0.0	0	0
10/21	at Cincinnati	1	13	13.0	13	0		1	0	0.0	0	0
10/28	WASHINGTON	0	0	0.0	0	0						
11/4	at N. Y. Giants	0	0	0.0	0	0		0	0	0.0	0	0
11/12	KANSAS CITY						INACTIVE					
11/18	BALTIMORE						INACTIVE					
11/25	at Cleveland						INACTIVE					
12/2	at Baltimore	1	4	4.0	4	0		0	0	0.0	0	0
12/9	SAN DIEGO	0	0	0.0	0	0		0	0	0.0	0	0
12/16	at Dallas	0	0	0.0	0	0		0	0	0.0	0	0
12/23	CINCINNATI	0	0	0.0	0	0		0	0	0.0	0	0
12/30	CLEVELAND	1	(-13)	(-13.0)	(-13)	0		1	7	7.0	7	0
SEASO	N TOTALS	5	17	3.4	13	0		2	7	3.5	7	0

## **EMMANUEL SANDERS...BY THE HALF**

			FI	RST HAI	LF		SI	ECOND	HALF		
Date	Opponent	Rec	Yds	Avg	Lg	TD	Rec	Yds	Avg	Lg	TD
9/9	at Denver	2	30	15.0	17	0	2	25	12.5	15	0
9/16	N. Y. JETS	2	29	14.5	19	0	1	4	4.0	4	0
9/23	at Oakland	2	28	14.0	21	0	1	5	5.0	5	0
10/7	PHILADELPHIA	2	15	7.5	12	0	1	7	7.0	7	0
10/11	at Tennessee	1	2	2.0	2	0	3	41	13.7	22	0
10/21	at Cincinnati	1	9	9.0	9	0	1	31	31.0	31	0
10/28	WASHINGTON	3	56	13.0	27	0	0	0	0.0	0	0
11/4	at N.Y. Giants	1	4	4.0	4	1	1	16	16.0	16	0
11/12	KANSAS CITY	0	0	0.0	0	0	2	30	15.0	31	0
11/18	BALTIMORE	1	25	25.0	25	0	2	57	28.5	37	0
11/25	at Cleveland	4	58	14.5	27	0	1	17	17.0	17	0
12/2	at Baltimore	1	12	12.0	12	0	4	48	12.0	21	0
12/9	SAN DIEGO	2	36	18.0	31	0	0	0	0.0	0	0
12/16	at Dallas	0	0	0.0	0	0	0	0	0.0	0	0
12/23	CINCINNATI	0	0	0.0	0	0	1	13	13.0	13	0
12/30	CLEVELAND	0	0	0.0	0	0	2	28	14.0	16	0
SEASO	N TOTALS	22	304	13.8	31	1	22	322	14.6	37	0

			FI	RST HAL	_F		S	ECOND	HALF		
Date	Opponent	Att	Yds	Avg	Lg	TD	Att	Yds	Avg	Lg	TD
9/9	at Denver	0	0	0.0	Ō	0	0	0	0.0	Ō	0
9/16	N. Y. JETS	0	0	0.0	0	0	0	0	0.0	0	0
9/23	at Oakland	0	0	0.0	0	0	0	0	0.0	0	0
10/7	PHILADELPHIA	0	0	0.0	0	0	0	0	0.0	0	0
10/11	at Tennessee	0	0	0.0	0	0	0	0	0.0	0	0
10/21	at Cincinnati	0	0	0.0	0	0	0	0	0.0	0	0
10/28	WASHINGTON	0	0	0.0	0	0	0	0	0.0	0	0
11/4	at N.Y. Giants	0	0	0.0	0	0	0	0	0.0	0	0
11/12	KANSAS CITY	0	0	0.0	0	0	1	4	4.0	4	0
11/18	BALTIMORE	0	0	0.0	0	0	0	0	0.0	0	0
11/25	at Cleveland	0	0	0.0	0	0	0	0	0.0	0	0
12/2	at Baltimore	0	0	0.0	0	0	0	0	0.0	0	0
12/9	SAN DIEGO	0	0	0.0	0	0	0	0	0.0	0	0
12/16	at Dallas	0	0	0.0	0	0	0	0	0.0	0	0
12/23	CINCINNATI	0	0	0.0	0	0	0	0	0.0	0	0
12/30	CLEVELAND	0	0	0.0	0	0	0	0	0.0	0	0
SEASO	N TOTALS	0	0	0.0	0	0	1	4	4.0	4	0

## DAVID GILREATH...BY THE HALF

			FI	RST HAL	_F			SE	COND	HALF		
9/9 9/16 9/23 10/7 10/11 10/21 10/28 11/4	opponent at Denver N. Y. JETS at Oakland PHILADELPHIA at Tennessee at Cincinnati WASHINGTON at N. Y. Giants	Rec	Yds	Avg	Lg	TD	PRACTICE SQUAD PRACTICE SQUAD PRACTICE SQUAD PRACTICE SQUAD PRACTICE SQUAD PRACTICE SQUAD PRACTICE SQUAD	Rec	Yds	Avg	Lg	TD
11/12	KANSAS CITY	0	0	0.0	0	0		0	0	0.0	0	0
11/18	BALTIMORE	0	0	0.0	0	0		0	0	0.0	0	0
11/25 12/2 12/9 12/16 12/23 12/30	at Cleveland at Baltimore SAN DIEGO at Dallas CINCINNATI CLEVELAND	0	0	0.0	0	0	NOT WITH TEAM NOT WITH TEAM PRACTICE SQUAD PRACTICE SQUAD INACTIVE	0	0	0.0	0	0
SEASO	N TOTALS	0	0	0.0	0	0		0	0	0.0	0	0
			-	DOT IIAI	_	R	USHING	0.	-00ND			
Data	0	A44		RST HAL			USHING		COND		1	TD
Date 9/9 9/16 9/23 10/7 10/11 10/21 10/28 11/4	Opponent at Denver N. Y. JETS at Oakland PHILADELPHIA at Tennessee at Cincinnati WASHINGTON at N. Y. Giants	Att	FI Yds	RST HAI Avg	_F Lg	R TD	PRACTICE SQUAD	SE Att	ECOND Yds	HALF Avg	Lg	TD
9/9 9/16 9/23 10/7 10/11 10/21 10/28 11/4 11/12	at Denver N. Y. JETS at Oakland PHILADELPHIA at Tennessee at Cincinnati WASHINGTON at N. Y. Giants KANSAS CITY	0	Yds 0	<b>Avg</b> 0.0	<b>Lg</b>	<b>TD</b>	PRACTICE SQUAD PRACTICE SQUAD PRACTICE SQUAD PRACTICE SQUAD PRACTICE SQUAD PRACTICE SQUAD PRACTICE SQUAD	Att 0	Yds 0	<b>Avg</b> 0.0	0	0
9/9 9/16 9/23 10/7 10/11 10/21 10/28 11/4 11/12 11/18	at Denver N. Y. JETS at Oakland PHILADELPHIA at Tennessee at Cincinnati WASHINGTON at N. Y. Giants		Yds	0.0 7.0	Lg	TD	PRACTICE SQUAD PRACTICE SQUAD PRACTICE SQUAD PRACTICE SQUAD PRACTICE SQUAD PRACTICE SQUAD PRACTICE SQUAD	Att 0 0 0	Yds	Avg		
9/9 9/16 9/23 10/7 10/11 10/21 10/28 11/4 11/12	at Denver N. Y. JETS at Oakland PHILADELPHIA at Tennessee at Cincinnati WASHINGTON at N. Y. Giants KANSAS CITY	0	Yds 0	<b>Avg</b> 0.0	<b>Lg</b>	<b>TD</b>	PRACTICE SQUAD PRACTICE SQUAD PRACTICE SQUAD PRACTICE SQUAD PRACTICE SQUAD PRACTICE SQUAD PRACTICE SQUAD	Att 0	Yds 0	<b>Avg</b> 0.0	0	0

## PLAXICO BURRESS...BY THE HALF

			FI	<b>RST HAL</b>	_F			SE	COND	HALF		
Date	Opponent	Rec	Yds	Avg	Lg	TD		Rec	Yds	Avg	Lg	TD
9/9	at Denver			•	•		NOT WITH TEAM			•	•	
9/16	N. Y. JETS						NOT WITH TEAM					
9/23	at Oakland						NOT WITH TEAM					
10/7	PHILADELPHIA						NOT WITH TEAM					
10/11	at Tennessee						NOT WITH TEAM					
10/21	at Cincinnati						NOT WITH TEAM					
10/28	WASHINGTON						NOT WITH TEAM					
11/4	at N. Y. Giants						NOT WITH TEAM					
11/12	KANSAS CITY						NOT WITH TEAM					
11/18	BALTIMORE						NOT WITH TEAM					
11/25	at Cleveland	0	0	0.0	0	0		0	0	0.0	0	0
12/2	at Baltimore	0	0	0.0	0	0		0	0	0.0	0	0
12/9	SAN DIEGO	1	18	18.0	18	0		0	0	0.0	0	0
12/16	at Dallas						INACTIVE					
12/23	CINCINNATI						INACTIVE					
12/30	CLEVELAND	1	12	12.0	12	0		1	12	12.0	12t	1
SEASO	N TOTALS	2	30	15.0	18	0		1	12	12.0	12t	1

## **HEATH MILLER...BY THE HALF**

			FI	RST HAI	LF			SECOND	HALF		
Date	Opponent	Rec	Yds	Avg	Lg	TD	Red	Yds	Avg	Lg	TD
9/9	at Denver	1	4	4.0	4t	1	3	46	15.3	23	0
9/16	N. Y. JETS	1	1	1.0	1t	1	2	18	9.0	10	0
9/23	at Oakland	4	22	5.5	7	2	4	. 38	9.5	16	0
10/7	PHILADELPHIA	4	41	10.3	18	0	C	0	0.0	0	0
10/11	at Tennessee	2	21	10.5	17	0	4	46	11.5	17	0
10/21	at Cincinnati	3	18	6.0	9	1	3	35	11.7	30	0
10/28	WASHINGTON	3	34	11.3	25	1	1	12	12.0	12	0
11/4	at N. Y. Giants	2	28	14.0	23	0	2	20	10.0	14	0
11/12	KANSAS CITY	4	47	11.8	20	0	C	0	0.0	0	0
11/18	BALTIMORE	1	16	16.0	16	0	1	6	6.0	6	0
11/25	at Cleveland	1	11	11.0	11	0	5	52	10.4	19	0
12/2	at Baltimore	2	24	12.0	17	0	3	73	24.3	43	1
12/9	SAN DIEGO	1	4	4.0	4	0	4	62	15.5	26	0
12/16	at Dallas	6	85	14.2	30t	1	1	7	7.0	7	0
12/23	CINCINNATI	1	16	16.0	16	0	2	29	14.5	22	0
12/30	CLEVELAND						RESERVE/INJURED				
SEASO	N TOTALS	36	372	10.3	30t	7	35	5 444	12.7	43	1

## LEONARD POPE...BY THE HALF

			FI	RST HAL	_F		S	<b>ECOND</b>	HALF		
Date	Opponent	Rec	Yds	Avg	Lg	TD	Rec	Yds	Avg	Lg	TD
9/9	at Denver	0	0	0.0	0	0	0	0	0.0	0	0
9/16	N. Y. JETS	1	7	7.0	7	0	0	0	0.0	0	0
9/23	at Oakland	0	0	0.0	0	0	0	0	0.0	0	0
10/7	PHILADELPHIA	0	0	0.0	0	0	0	0	0.0	0	0
10/11	at Tennessee	0	0	0.0	0	0	0	0	0.0	0	0
10/21	at Cincinnati	0	0	0.0	0	0	0	0	0.0	0	0
10/28	WASHINGTON	1	1	1.0	1	1	0	0	0.0	0	0
11/4	at N. Y. Giants	0	0	0.0	0	0	0	0	0.0	0	0
11/12	KANSAS CITY	0	0	0.0	0	0	0	0	0.0	0	0
11/18	BALTIMORE	0	0	0.0	0	0	0	0	0.0	0	0
11/25	at Cleveland	0	0	0.0	0	0	0	0	0.0	0	0
12/2	at Baltimore	0	0	0.0	0	0	0	0	0.0	0	0
12/9	SAN DIEGO	0	0	0.0	0	0	0	0	0.0	0	0
12/16	at Dallas	0	0	0.0	0	0	0	0	0.0	0	0
12/23	CINCINNATI	0	0	0.0	0	0	0	0	0.0	0	0
12/30	CLEVELAND	1	1	1.0	1t	1	0	0	0.0	0	0
SEASON	N TOTALS	3	9	3.0	7	2	0	0	0.0	0	0

## DAVID PAULSON...BY THE HALF

			FI	rst hal	_F		S	ECOND	HALF		
Date	Opponent	Rec	Yds	Avg	Lg	TD	Rec	Yds	Avg	Lg	TD
9/9	at Denver	0	0	0.0	0	0	0	0	0.0	0	0
9/16	N. Y. JETS	0	0	0.0	0	0	0	0	0.0	0	0
9/23	at Oakland	0	0	0.0	0	0	0	0	0.0	0	0
10/7	PHILADELPHIA	0	0	0.0	0	0	1	8	8.0	8	0
10/11	at Tennessee	0	0	0.0	0	0	1	8	8.0	8	0
10/21	at Cincinnati	1	7	7.0	7	0	0	0	0.0	0	0
10/28	WASHINGTON	0	0	0.0	0	0	0	0	0.0	0	0
11/4	at N. Y. Giants	1	7	7.0	7	0	0	0	0.0	0	0
11/12	KANSAS CITY	2	15	7.5	9	0	0	0	0.0	0	0
11/18	BALTIMORE	1	6	6.0	6	0	0	0	0.0	0	0
11/25	at Cleveland	0	0	0.0	0	0	0	0	0.0	0	0
12/2	at Baltimore	0	0	0.0	0	0	0	0	0.0	0	0
12/9	SAN DIEGO	0	0	0.0	0	0	0	0	0.0	0	0
12/16	at Dallas	0	0	0.0	0	0	0	0	0.0	0	0
12/23	CINCINNATI	0	0	0.0	0	0	0	0	0.0	0	0
12/30	CLEVELAND	0	0	0.0	0	0	0	0	0.0	0	0
SEASO	N TOTALS	5	35	7.5	9	0	2	16	8.0	8	0

## BEN ROETHLISBERGER...BY THE HALF

FIRST	HALF								
Date	Opponent	Att	Cmp	Pct	Yds	TD	Int	Lg	Rtg
9/9	at Denver	16	9	56.3	120	1	0	27	101.0
9/16	N. Y. JETS	16	13	81.3	148	1	0	26	126.0
9/23	at Oakland	31	22	71.0	207	2	0	27	110.6
10/7	PHILADELPHIA	26	16	61.5	150	1	0	18	90.2
10/11	at Tennessee	19	11	57.9	221	1	1	82t	94.4
10/21	at Cincinnati	21	15	71.4	138	1	1	23	85.0
10/28	WASHINGTON	23	16	69.5	173	2	0	27	120.4
11/4	at N. Y. Giants	18	12	66.7	96	1	0	24	98.4
11/12	KANSAS CITY	17	9	52.9	84	1	0	20	86.4
11/18	BALTIMORE				INACT	IVE			
11/25	at Cleveland				INACT				
12/2	at Baltimore				INACT	IVE			
12/9	SAN DIEGO	20	9	45.0	105	0	0	31	61.5
12/16	at Dallas	25	13	52.0	163	1	0	30t	85.9
12/23	CINCINNATI	12	6	50.0	113	1	1	60t	76.0
12/30	CLEVELAND	12	8	66.7	56	1	0	13	104.9
SEASO	N TOTALS	256	159	62.1	1,774	14	3	82t	96.1
	ND HALF								
Date	Opponent	Att	Cmp	Pct	Yds	TD	Int	Lg	Rtg
<b>Date</b> 9/9	Opponent at Denver	24	13	57.1	125	1	1	23	65.5
<b>Date</b> 9/9 9/16	Opponent at Denver N. Y. JETS	24 15	13 11	57.1 73.3	125 127	1 1	1 0	23 37t	65.5 120.7
<b>Date</b> 9/9 9/16 9/23	Opponent at Denver N. Y. JETS at Oakland	24 15 18	13 11 14	57.1 73.3 77.8	125 127 177	1 1 2	1 0 0	23 37t 22t	65.5 120.7 144.7
Date 9/9 9/16 9/23 10/7	Opponent at Denver N. Y. JETS at Oakland PHILADELPHIA	24 15 18 12	13 11 14 6	57.1 73.3 77.8 50.0	125 127 177 70	1 1 2 0	1 0 0 0	23 37t 22t 20	65.5 120.7 144.7 68.1
Date 9/9 9/16 9/23 10/7 10/11	Opponent at Denver N. Y. JETS at Oakland PHILADELPHIA at Tennessee	24 15 18 12 21	13 11 14 6 13	57.1 73.3 77.8 50.0 61.9	125 127 177 70 142	1 1 2 0 0	1 0 0 0	23 37t 22t 20 22	65.5 120.7 144.7 68.1 81.8
Date 9/9 9/16 9/23 10/7 10/11 10/21	Opponent at Denver N. Y. JETS at Oakland PHILADELPHIA at Tennessee at Cincinnati	24 15 18 12 21 16	13 11 14 6 13 12	57.1 73.3 77.8 50.0 61.9 75.0	125 127 177 70 142 140	1 1 2 0 0	1 0 0 0 0	23 37t 22t 20 22 31	65.5 120.7 144.7 68.1 81.8 101.0
Date 9/9 9/16 9/23 10/7 10/11 10/21 10/28	Opponent at Denver N. Y. JETS at Oakland PHILADELPHIA at Tennessee at Cincinnati WASHINGTON	24 15 18 12 21 16 10	13 11 14 6 13 12 8	57.1 73.3 77.8 50.0 61.9 75.0 80.0	125 127 177 70 142 140 49	1 1 2 0 0 0 1	1 0 0 0 0 0	23 37t 22t 20 22 31 14	65.5 120.7 144.7 68.1 81.8 101.0 120.4
Date 9/9 9/16 9/23 10/7 10/11 10/21 10/28 11/4	Opponent at Denver N. Y. JETS at Oakland PHILADELPHIA at Tennessee at Cincinnati WASHINGTON at N. Y. Giants	24 15 18 12 21 16 10	13 11 14 6 13 12 8	57.1 73.3 77.8 50.0 61.9 75.0 80.0 75.0	125 127 177 70 142 140 49 120	1 1 2 0 0 0 1 1	1 0 0 0 0 0 0	23 37t 22t 20 22 31 14 51t	65.5 120.7 144.7 68.1 81.8 101.0 120.4 99.3
Date 9/9 9/16 9/23 10/7 10/11 10/21 10/28 11/4 11/12	Opponent at Denver N. Y. JETS at Oakland PHILADELPHIA at Tennessee at Cincinnati WASHINGTON at N. Y. Giants KANSAS CITY	24 15 18 12 21 16 10	13 11 14 6 13 12 8	57.1 73.3 77.8 50.0 61.9 75.0 80.0	125 127 177 70 142 140 49 120	1 1 2 0 0 0 1 1 1	1 0 0 0 0 0	23 37t 22t 20 22 31 14	65.5 120.7 144.7 68.1 81.8 101.0 120.4
Date 9/9 9/16 9/23 10/7 10/11 10/21 10/28 11/4 11/12 11/18	Opponent at Denver N. Y. JETS at Oakland PHILADELPHIA at Tennessee at Cincinnati WASHINGTON at N. Y. Giants KANSAS CITY BALTIMORE	24 15 18 12 21 16 10	13 11 14 6 13 12 8	57.1 73.3 77.8 50.0 61.9 75.0 80.0 75.0	125 127 177 70 142 140 49 120 0	1 1 2 0 0 0 1 1 1 0	1 0 0 0 0 0 0	23 37t 22t 20 22 31 14 51t	65.5 120.7 144.7 68.1 81.8 101.0 120.4 99.3
Date 9/9 9/16 9/23 10/7 10/11 10/21 10/28 11/4 11/12 11/18 11/25	Opponent at Denver N. Y. JETS at Oakland PHILADELPHIA at Tennessee at Cincinnati WASHINGTON at N. Y. Giants KANSAS CITY BALTIMORE at Cleveland	24 15 18 12 21 16 10	13 11 14 6 13 12 8	57.1 73.3 77.8 50.0 61.9 75.0 80.0 75.0	125 127 177 70 142 140 49 120 0 INACT	1 1 2 0 0 0 1 1 0	1 0 0 0 0 0 0	23 37t 22t 20 22 31 14 51t	65.5 120.7 144.7 68.1 81.8 101.0 120.4 99.3
Date 9/9 9/16 9/23 10/7 10/11 10/21 10/28 11/4 11/12 11/18 11/25 12/2	Opponent at Denver N. Y. JETS at Oakland PHILADELPHIA at Tennessee at Cincinnati WASHINGTON at N. Y. Giants KANSAS CITY BALTIMORE at Cleveland at Baltimore	24 15 18 12 21 16 10 12 1	13 11 14 6 13 12 8 9	57.1 73.3 77.8 50.0 61.9 75.0 80.0 75.0 0.0	125 127 177 70 142 140 49 120 0 INACT INACT	1 1 2 0 0 0 1 1 0 (iVE	1 0 0 0 0 0 0	23 37t 22t 20 22 31 14 51t 0	65.5 120.7 144.7 68.1 81.8 101.0 120.4 99.3 39.6
Date 9/9 9/16 9/23 10/7 10/11 10/21 10/28 11/4 11/12 11/18 11/25 12/2 12/9	Opponent at Denver N. Y. JETS at Oakland PHILADELPHIA at Tennessee at Cincinnati WASHINGTON at N. Y. Giants KANSAS CITY BALTIMORE at Cleveland at Baltimore SAN DIEGO	24 15 18 12 21 16 10 12 1	13 11 14 6 13 12 8 9 0	57.1 73.3 77.8 50.0 61.9 75.0 80.0 75.0 0.0	125 127 177 70 142 140 49 120 0 INACT INACT 180	1 1 2 0 0 0 1 1 1 0	1 0 0 0 0 0 0 1 0	23 37t 22t 20 22 31 14 51t 0	65.5 120.7 144.7 68.1 81.8 101.0 120.4 99.3 39.6
Date 9/9 9/16 9/23 10/7 10/11 10/21 10/28 11/4 11/12 11/18 11/25 12/2 12/9 12/16	Opponent at Denver N. Y. JETS at Oakland PHILADELPHIA at Tennessee at Cincinnati WASHINGTON at N. Y. Giants KANSAS CITY BALTIMORE at Cleveland at Baltimore SAN DIEGO at Dallas	24 15 18 12 21 16 10 12 1	13 11 14 6 13 12 8 9 0	57.1 73.3 77.8 50.0 61.9 75.0 80.0 75.0 0.0	125 127 177 70 142 140 49 120 0 INACT INACT 180 176	1 1 2 0 0 0 1 1 0 IVE	1 0 0 0 0 0 0 1 0	23 37t 22t 20 22 31 14 51t 0	65.5 120.7 144.7 68.1 81.8 101.0 120.4 99.3 39.6
Date 9/9 9/16 9/23 10/7 10/11 10/21 10/28 11/4 11/12 11/18 11/25 12/2 12/9 12/16 12/23	Opponent at Denver N. Y. JETS at Oakland PHILADELPHIA at Tennessee at Cincinnati WASHINGTON at N. Y. Giants KANSAS CITY BALTIMORE at Cleveland at Baltimore SAN DIEGO at Dallas CINCINNATI	24 15 18 12 21 16 10 12 1	13 11 14 6 13 12 8 9 0	57.1 73.3 77.8 50.0 61.9 75.0 80.0 75.0 0.0	125 127 177 70 142 140 49 120 0 INACT INACT INACT 180 176 107	1 1 2 0 0 0 1 1 1 0 IVE	1 0 0 0 0 0 0 1 0	23 37t 22t 20 22 31 14 51t 0	65.5 120.7 144.7 68.1 81.8 101.0 120.4 99.3 39.6
Date 9/9 9/16 9/23 10/7 10/11 10/21 10/28 11/4 11/12 11/18 11/25 12/2 12/9 12/16 12/23 12/30	Opponent at Denver N. Y. JETS at Oakland PHILADELPHIA at Tennessee at Cincinnati WASHINGTON at N. Y. Giants KANSAS CITY BALTIMORE at Cleveland at Baltimore SAN DIEGO at Dallas	24 15 18 12 21 16 10 12 1	13 11 14 6 13 12 8 9 0	57.1 73.3 77.8 50.0 61.9 75.0 80.0 75.0 0.0	125 127 177 70 142 140 49 120 0 INACT INACT 180 176	1 1 2 0 0 0 1 1 0 IVE	1 0 0 0 0 0 0 1 0	23 37t 22t 20 22 31 14 51t 0	65.5 120.7 144.7 68.1 81.8 101.0 120.4 99.3 39.6

			FI	<b>IRST HA</b>	LF			S	ECOND	HALF		
Date	Opponent	Att	Yds	Avg	Lg	TD		Att	Yds	Avg	Lg	TD
9/9	at Denver	0	0	0.0	Ō	0		2	4	2.0	2	0
9/16	N. Y. JETS	0	0	0.0	0	0		0	0	0.0	0	0
9/23	at Oakland	1	8	8.0	8	0		0	0	0.0	0	0
10/7	PHILADELPHIA	3	14	4.7	9	0		0	0	0.0	0	0
10/11	at Tennessee	0	0	0.0	0	0		1	14	14.0	14	0
10/21	at Cincinnati	0	0	0.0	0	0		1	(-1.0)	(-1.0)	(-1)	0
10/28	WASHINGTON	0	0	0.0	0	0		2	6	3.0	3	0
11/4	at N. Y. Giants	1	5	5.0	5	0		3	(-6)	(-2.0)	(-1)	0
11/12	KANSAS CITY	1	14	14.0	14	0		0	0	0.0	0	0
11/18	BALTIMORE						INACTIVE					
11/25	at Cleveland						INACTIVE					
12/2	at Baltimore						INACTIVE					
12/9	SAN DIEGO	2	13	6.5	8	0		3	18	6.0	10	0
12/16	at Dallas	1	3	3.0	3	0		1	(-1)	(-1.0)	(-1)	0
12/23	CINCINNATI	1	(-1)	(-1.0)	(-1)	0		1	4	4.0	4	0
12/30	CLEVELAND	0	0	0.0	0	0		2	(-2.0)	(-1.0)	(-1)	0
SEASO	N TOTALS	10	56	5.6	14	0		16	36	2.3	14	0

## **BYRON LEFTWICH...BY THE HALF**

FIRST HALF Date Opponent 9/9 at Denver 9/16 N. Y. JETS 9/23 at Oakland 10/7 PHILADELPHIA 10/11 at Tennessee 10/21 at Cincinnati 10/28 WASHINGTON 11/4 at N. Y. Giants	Att	Стр	Pct	DID N DID N DID N DID N DID N	TD IOT PLAY IOT PLAY IOT PLAY IOT PLAY IOT PLAY IOT PLAY		Lg	Rtg
11/12 KANSAS CITY 11/18 BALTIMORE 11/25 at Cleveland 12/2 at Baltimore 12/9 SAN DIEGO 12/16 at Dallas 12/23 CINCINNATI 12/30 CLEVELAND	0 17	0 7	0.0 41.2	INA INA INA INA	0 0 CTIVE CTIVE CTIVE CTIVE CTIVE	0	0 25	0.0 56.7
SEASON TOTALS	17	7	41.2	83	0	0	25	56.7
SECOND HALF Date Opponent 9/9 at Denver 9/16 N. Y. JETS 9/23 at Oakland 10/7 PHILADELPHIA 10/11 at Tennessee 10/21 at Cincinnati 10/28 WASHINGTON 11/4 at N. Y. Giants	Att	Стр	Pct	DID N DID N DID N DID N DID N DID N	TD OT PLAY	· · · · ·	Lg	Rtg
11/12 KANSAS CITY 11/18 BALTIMORE 11/25 at Cleveland 12/2 at Baltimore	14 22	7 11	50.0 50.0		0 0 CTIVE	0 1	31 37	65.5 46.8
12/9 SAN DIEGO 12/16 at Dallas 12/23 CINCINNATI 12/30 CLEVELAND				INA INA	CTIVE CTIVE CTIVE			

			FI	<b>RST HAI</b>	_F			SECOND HALF				
Date	Opponent	Att	Yds	Avg	Lg	TD		Att	Yds	Avg	Lg	TD
9/9	at Denver						DID NOT PLAY					
9/16	N. Y. JETS						DID NOT PLAY					
9/23	at Oakland						DID NOT PLAY					
10/7	PHILADELPHIA						DID NOT PLAY					
10/11	at Tennessee						DID NOT PLAY					
10/21	at Cincinnati						DID NOT PLAY					
10/28	WASHINGTON						DID NOT PLAY					
11/4	at N. Y. Giants						DID NOT PLAY					
11/12	KANSAS CITY	0	0	0.0	0	0		0	0	0.0	0	0
11/18	BALTIMORE	1	31	31.0	31t	0		0	0	0.0	0	0
11/25	at Cleveland						INACTIVE					
12/2	at Baltimore						INACTIVE					
12/9	SAN DIEGO						INACTIVE					
12/16	at Dallas						INACTIVE					
12/23	CINCINNATI						INACTIVE					
12/30	CLEVELAND						INACTIVE					
SEASON	N TOTALS	1	31	31.0	31t	0		0	0	0.0	0	0

## CHARLIE BATCH...BY THE HALF

FIRST	HALF							
9/9 9/16 9/23 10/7 10/11 10/21 10/28 11/4 11/12 11/18	Opponent at Denver N. Y. JETS at Oakland PHILADELPHIA at Tennessee at Cincinnati WASHINGTON at N. Y. Giants KANSAS CITY BALTIMORE	Att	Cmp	Pct	Yds TD INACTIVE	Int	Lg	Rtg
11/16	at Cleveland	15	8	53.3	82 0	0	27	69.3
12/2 12/9 12/16 12/23 12/30	at Baltimore SAN DIEGO at Dallas CINCINNATI CLEVELAND	16	9	56.3	57 0 DID NOT PLAY DID NOT PLAY DID NOT PLAY DID NOT PLAY	0	17	63.8
SEASO	N TOTALS	31	17	54.8	82 0	0	27	66.5
Date 9/9 9/16 9/23 10/7 10/11 10/21 10/28 11/4 11/12 11/18	ID HALF Opponent at Denver N. Y. JETS at Oakland PHILADELPHIA at Tennessee at Cincinnati WASHINGTON at N. Y. Giants KANSAS CITY BALTIMORE	Att	Стр	Pct	Yds TD INACTIVE	Int	Lg	Rtg
Date 9/9 9/16 9/23 10/7 10/11 10/21 10/28 11/4 11/12	Opponent at Denver N. Y. JETS at Oakland PHILADELPHIA at Tennessee at Cincinnati WASHINGTON at N. Y. Giants KANSAS CITY	Att 19 20	Cmp 12 16	Pct 63.2 80.0	INACTIVE	<b>Int</b> 3	<b>Lg</b> 19 43	<b>Rtg</b> 40.8 108.1

			FI	RST HAL	_F			SE	COND	HALF		
Date	Opponent	Att	Yds	Avg	Lg	TD		Att	Yds	Avg	Lg	TD
9/9	at Denver						INACTIVE					
9/16	N. Y. JETS						INACTIVE					
9/23	at Oakland						INACTIVE					
10/7	PHILADELPHIA						INACTIVE					
10/11	at Tennessee						INACTIVE					
10/21	at Cincinnati						INACTIVE					
10/28	WASHINGTON						INACTIVE					
11/4	at N. Y. Giants						INACTIVE					
11/12	KANSAS CITY						INACTIVE					
11/18	BALTIMORE						DID NOT PLAY					
11/25	at Cleveland	0	0	0.0	0	0		0	0	0.0	0	0
12/2	at Baltimore	0	0	0.0	0	0		0	0	0.0	0	0
12/9	SAN DIEGO						DID NOT PLAY					
12/16	at Dallas						DID NOT PLAY					
12/23	CINCINNATI						DID NOT PLAY					
12/30	CLEVELAND						DID NOT PLAY					
SEASO	N TOTALS	0	0	0.0	0	0		0	0	0.0	0	0

# **QB BEN ROETHLISBERGER**

#### ROETHLISBERGER'S CAREER 300-YARD PASSING GAMES (24)

REGIII A	R SEASON – 23		KOE	HLISDER	NOEK 3 CA	NEEK 300-	IANDPA	SING GF	NIVIES (24)	
Date	Opponent	Att	Стр	Yds	Pct	TD	Int	Lg	Rtg	Result
12/18/04	at N.Y. Giants	28	18	316	64.3	1	2	<b>4</b> 0	84.8	W, 33-30
12/4/05	CINCINNATI	41	29	386	70.7	3	3	41	94.2	L, 31-38
10/29/06	at Oakland	37	25	301	67.6	1	4	49	61.7	L, 13-20
11/5/06	DENVER	38	54	433	70.4	1	3	63	77.2	L, 20-31
10/5/08	at Jacksonville	41	26	309	63.4	3	1	48	100.6	W, 26-21
11/16/08	SAN DIEGO	41	31	308	75.6	0	0	30	96.4	W, 11-10
12/21/08	at Tennessee	39	25	329	64.1	2	2	31	86.4	L, 31-14
9/10/09	TENNESSEE	43	33	363	76.7	1	2	34t	89.6	W, 13-10
10/4/09	SAN DIEGO	33	26	333	79.0	2	0	35	128.9	W, 38-28
10/18/09	CLEVELAND	23	35	417	65.7	2	1	52t	113.6	W, 28-14
11/22/09	at Kansas City	42	32	398	76.2	3	2	41	109.0	L, 27-24 (OT)
12/20/09	GREEN BAY	46	29	503	63.0	3	0	60t	121.9	W, 37-36
10/24/10	at Miami	27	19	302	70.4	2	0	53t	132.0	W, 23-22
11/14/10	NEW ENGLAND	49	30	387	61.2	3	1	33t	97.9	L, 39-26
12/23/10	CAROLINA	32	22	320	68.8	1	0	43t	111.5	W, 27-3
9/25/11	at Indianapolis	37	25	364	67.6	1	1	81t	97.1	W, 23-20
10/23/11	at Arizona	39	26	361	66.7	3	0	95t	121.8	W, 32-20
10/3011	NEW ENGLAND	50	36	365	72.0	2	1	26	97.5	W, 25-17
11/6/11	BALTIMORE	37	20	330	54.1	1	1	32	82.0	L, 23-20
12/19/11	at San Francisco	44	25	330	56.8	0	3	39	52.3	L, 20-3
9/23/12	at Oakland	49	36	384	73.5	4	0	22	123.2	L, 34-31
10/11/12	at Tennessee	40	24	363	60.0	1	1	82t	87.8	L, 26-23
12/16/12	at Dallas	40	24	339	60.0	2	1	60	93.6	L, 26-24 (OT)
DOSTSE	ASON – 1									
1/5/08	at Jacksonville	42	29	337	69.0	2	3	37	79.5	L, 29-31
110100	at backsonville	74	20	001	00.0	_	J	01	10.0	L, 20-01

#### ROETHLISBERGER'S FOURTH QUARTER & GAME-WINNING DRIVES (30)

(Victories in which Roethlisberger has rallied the Steelers from a fourth-quarter deficit to tie or to win.)

Date	AR SEASON – 27 Opponent	Down	Won	Go-Ahead Score	Drive	Clock at end	Passing
10/3/04	CINCINNATI	14-17	28-17	Bettis 1-yd. run	13-89; 6:41	9:03	2-3, 17 yds.
10/17/04	at Dallas	10-20	24-20	Bettis 2-yd. run	5-24; 1:50	0:30	2-2, 17 yds.
12/5/04	at Jacksonville	14-16	17-16	Reed 37-yd. FG	6-56; 1:37	0:18	3-3, 39 yds.
12/12/04	N.Y. JETS	3-3 (tied)	17-6	Tuman 10-yd. pass from Bettis	8-80; 2:09	12:51	2-2, 47 yds.
12/18/04	at N.Y. Giants	26-30	33-30	Bettis 1-yd. run	7-67; 3:20	4:57	4-4, 69 yds.
10/10/05	at San Diego	21-22	24-22	Reed 40-yd. FG	11-40; 4:36	0:06	3-3, 19 yds.
10/31/05	BALTIMORE	17-19	20-19	Reed 37-yd. FG	8-60; 1:45	1:36	2-2, 37 yds.
11/12/06	NEW ORLEANS	24-24 (tied)	38-31	Parker 3-yd. run	6-78; 3:34	14:55	0-0, 0 yds.
11/19/06	at Cleveland	10-20	24-20	Parker 4-yd. pass from Roethlisberger	11-77; 2:34	0:32	6-9, 72 yds.
12/31/06	at Cincinnati *	14-17	23-17	Holmes 67-yd. pass from Roethlisberger	3-78; 1:33	13:27	1-1, 67 yds.
11/11/07	CLEVELAND	21-16	31-28	Roethlisberger 30-yd. run	7-66; 3:15	11:32	2-4, 34 yds.
11/26/07		0-0 (tied)	3-0	Reed 24-yd. FG	9-36; 3:56	0:17	4-5, 44 yds.
9/29/08	BALTIMORE *	20-20 (tied)	23-20	Reed 46-yd. FG	7-29; 3:56	8:55	2-3, 31 yds.
10/5/08	at Jacksonville	20-21	26-21	Ward 8-yd. pass from Roethlisberger	11-80; 4:40	1:53	6-8, 61 yds.
11/16/08	SAN DIEGO	8-10	11-10	Reed 32-yd. FG	13-73; 6:30	0:11	6-6, 61 yds.
12/7/08	DALLAS	3-13	20-13	Townsend 25-yd. INT	—; —	1:40	
12/14/08		6-9	13-9	Holmes 4-yd. pass from Roethlisberger	12-92; 2:53	0:43	7-11, 89 yds.
9/10/09	TENNESSEE	10-10(tied)	` ,	Reed 33-yd. FG	10-63;4:32	0:00	5-7, 60 yds
12/20/09	GREEN BAY	30-36		Wallace 19-yd. pass from Roethlisberger	11-86;2:06	0:00	6-11, 90 yds
12/27/09		20-20(tied)	23-20	Reed 38-yd. FG	8-44;3:38	5:25	5-7, 44 yds
10/24/10		20-22	23-22	Reed 18-yd. FG	8-47; 2:51	2:26	2-2, 31 yds.
11/28/10		16-16 (tied)	19-16 (OT)	Suisham 41-yd. FG	13-58; 7:06	0:00	1-3, 17 yds.
12/5/10	at Baltimore	6-10		Redman 9-yd. pass from Roethlisberger	3-9; 0:22	2:51	1-3, 9 yds.
9/25/11	at Indianapolis	20-20 (tied)	23-20	Suisham 38-yd. FG	10-60; 2:05	0:04	3-4, 39 yds.
10/7/12	PHILADELPHIA	13-14	16-14	Suisham 34-yd. FG	14-64; 6:33	0:00	4-5, 50 yds.
10/21/12		17-17 (tied)	24-17	Rainey 11-yd. run	8-67; 4:42	14:16	5-5, 54 yds.
11/4/12	at N.Y. Giants	20-17	24-20	Redman 1-yd. run	9-51; 4:53	4:02	2-4, 26 yds.
POSTSE	ASON - 3						
1/15/05	N.Y. JETS (OT)	10-17	20-17	Reed 33-yd. FG	14-72; 8:19	3:56	3-4, 32 yds.
2/1/09	vs. Arizona	20-23	27-23	Holmes 6-yd. pass from Roethlisberger	8-78; 2:02	0:35	5-7, 84 yds.
1/15/11	vs. Baltimore	24-24 (tied)	31-24	Mendenhall 1-yd. run	11-65; 2:21	1:31	2-6, 70 yds.
* Overtim	ne						

# ROETHLISBERGER'S 3+ TOUCHDOWN GAMES (24) g 3+ Touchdowns.)

(Roethlist	berger has a 16-8 re	cord whe		3+ Touchdo	owns.)					
Date	Opponent	Att	Comp	Yds	Pct	TD	Int	LG	Rating	Result
12/4/05	CINCINNATI	41	29	386	70.7	3	3	41	94.2	L, 31-38
1/8/06	at Cincinnati *	19	14	208	73.7	3	0	54	148.7	W, 31-17
10/22/06	at Atlanta	22	16	238	72.7	3	0	36	147.3	L, 38-41 (OT)
11/12/06	NEW ORLEANS	28	17	264	60.7	3	0	46	127.7	W, 38-31
9/9/07	at Cleveland	23	12	161	52.2	4	0	40	114.3	W, 34-7
10/21/07	at Denver	35	24	290	68.6	4	2	40	108.0	L, 28-31
11/5/07	BALTIMORE	16	13	209	81.3	5	0	45	158.3	W, 38-7
12/16/07	JACKSONVILLE	32	15	142	46.9	3	0	30	90.9	L, 22-29
12/20/07	at St. Louis	20	16	261	80.0	3	0	83	158.3	W, 41-24
10/5/08	at Jacksonville	41	26	309	63.4	3	1	48	100.6	W, 26-21
10/11/09	at Detroit	30	23	277	76.6	3	1	47t	123.9	W, 28-20
11/9/09	at Denver	29	21	233	72.4	3	1	35	116.0	W, 28-10
11/22/09	at Kansas City	42	32	398	76.2	3	2	41	109.0	L, 27-24
12/20/09	GREEN BAY	46	29	503	63.0	3	0	60t	121.9	W, 37-36
1/3/10	at Miami	27	18	220	66.6	3	0	54t	128.6	W, 30-24
10/17/10	CLEVELAND	27	16	257	59.3	3	1	50	112.7	W, 28-10
11/14/10	NEW ENGLAND	49	30	387	61.2	3	1	33t	97.9	L, 39-26
11/21/10	OAKLAND	29	18	275	62.1	3	0	52t	127.8	W, 35-3
10/9/11	TENNESSEE	34	24	228	70.6	5	1	40t	116.2	W, 38-17
10/23/11	at Arizona	39	26	361	66.7	3	0	95t	121.8	W, 32-20
9/23/12	at Oakland	49	36	384	73.5	4	0	22	123.2	L, 34-31
10/28/12	WASHINGTON	33	24	222	72.7	3	0	27	121.0	W, 27-12
12/9/12	SAN DIEGO	42	22	285	52.4	3	1	40t	87.9	L, 34-24
12/30/12	CLEVELAND	23	15	134	65.2	3	0	16	120.3	W, 24-10
* AFC Wi	ld Card Game									

#### **ROETHLISBERGER'S 100+ PASSER RATING GAMES (53)**

REGULAR SEASON - 50 (46-4)   Date   Opponent   Att   Comp   Vds   Pct   TD   Int   LG   Rating   Result   12/20/07   at St. Louis   20   16   261   80.0   3   0   83   158.3   W, 41-24   11/5/07   BALTIMORE   16   13   209   81.3   5   0   45   158.3   W, 38-7   9/11/05   TENNESSEE   11   9   218   818   8   2   0   631   158.3   W, 38-7   12/5/04   at Jacksonville   17   14   221   82.5   2   0   371   158.0   W, 17-16   10/15/06   KANSAS CITY   19   16   238   84.2   2   0   50   153.8   W, 45-7   9/7/08   HOUSTON   14   13   137   92.9   2   0   29   147.0   W, 38-17   1/2/11   at Cleveland   22   15   280   68.2   2   0   56t   141.3   W, 41-9   9/18/05   at Houston   21   14   254   66.7   2   0   54   139.8   W, 27-7   1/2/11   at Cleveland   27   19   302   70.4   2   0   53   132.0   W, 23-22   12/8/11   CLEVELAND   21   16   280   76.2   2   1   79t   129.6   W, 14-3   10/4/09   SAN DIEGO   33   26   333   79.0   2   0   35   128.9   W, 38-28   11/3/10   at Miami   27   18   220   66.6   3   0   54t   128.6   W, 30-24   11/2/10   OAKLAND   29   18   275   62.1   3   0   52t   127.8   W, 35-3   11/12/06   NEW ORLEANS   28   17   264   60.7   3   0   46   127.7   W, 38-31   10/3/104   NEW ENGLAND   24   18   196   75.0   2   0   47t   126.4   W, 34-20   10/17/04   at Dallas   25   21   193   84.0   2   0   32   125.5   W, 24-20   9/16/12   N.Y. JETS   31   24   275   77.4   2   0   37t   125.1   W, 27-10   11/2/26/04   BALTIMORE   19   14   221   73.7   2   1   36t   125.1   W, 27-10   11/10/9   at Dalma   25   21   193   84.0   2   0   32   125.5   W, 24-20   9/16/12   N.Y. JETS   31   24   275   77.4   2   0   37t   125.1   W, 27-10   11/10/9   at Dalma   25   21   193   84.0   2   0   32   125.5   W, 24-20   9/16/12   N.Y. JETS   31   24   275   77.4   2   0   37t   125.1   W, 27-10   11/10/9   at Dalma   25   21   193   84.0   2   0   32   125.5   W, 24-20   9/16/12   N.Y. JETS   31   24   275   77.4   2   0   37t   125.1   W, 27-10   11/2/6/04   BALTIMORE   19   14   221   73.7   2   1   36t   125	DECIII A	D SEASON _ 50 (4)	6_4\	ROI	ETHLISBE	RGER'S 1	00+ PAS	SER RATIN	IG GAMES	5 (53)	
12/20/07 at St. Louis 20 16 261 80.0 3 0 83 158.3 W, 41-24 11/5/07 BALTIMORE 16 13 209 81.3 5 0 45 158.3 W, 34-7 12/5/04 at Jacksonville 17 14 221 82.5 2 0 37t 158.0 W, 17-16 10/15/06 KANSAS CITY 19 16 238 84.2 2 0 50 153.8 W, 45-7 9/7/08 HOUSTON 14 13 137 92.9 2 0 29 147.0 W, 38-17 12/11 at Cleveland 22 15 280 68.2 2 0 56t 141.3 W, 41-9 9/18/05 at Houston 21 14 254 66.7 2 0 54 139.8 W, 27-7 10/24/10 at Miami 27 19 302 70.4 2 0 53t 132.0 W, 23-22 12/8/11 CLEVELAND 21 16 280 76.2 2 1 79t 129.6 W, 14-3 10/4/09 SAN DIEGO 33 26 333 79.0 2 0 35 128.9 W, 38-28 11/21/10 AKILAND 29 18 275 62.1 3 0 54t 128.6 W, 30-24 11/21/10 OAKILAND 29 18 275 62.1 3 0 54t 128.6 W, 30-24 11/21/10 OAKILAND 24 18 196 75.0 2 0 47t 126.4 W, 34-20 10/17/04 at Dallas 25 21 193 84.0 2 0 32 125.5 W, 24-20 10/17/04 at Dallas 25 21 193 84.0 2 0 32 125.5 W, 24-20 10/17/04 at Dallas 25 21 193 84.0 2 0 32 125.5 W, 24-20 10/17/09 at Detroit 30 23 277 76.6 3 1 47t 123.9 W, 28-22 12/6/09 OAKILAND 24 18 275 77.4 2 0 37t 125.1 W, 27-10 12/26/04 BALTIMORE 19 14 221 73.7 2 1 36t 125.1 W, 20-7 10/17/109 at Detroit 30 23 277 76.6 3 1 47t 123.9 W, 28-20 10/23/12 at Oakland 49 36 384 73.5 4 0 22 123.2 L, 34-31 12/20/09 GREEN BAY 46 29 503 63.0 3 0 60t 121.9 W, 28-20 10/23/12 at Oakland 49 36 384 73.5 4 0 22 123.2 L, 34-31 12/20/09 GREEN BAY 46 29 503 63.0 3 0 60t 121.9 W, 27-10 12/26/04 WASHINGTON 33 24 222 72.7 3 0 27 121.0 W, 27-10 12/26/04 WASHINGTON 33 24 222 72.7 3 0 27 121.0 W, 27-10 12/26/11 CLEVELAND 23 15 134 65.2 2 0 45 117.3 W, 35-7 10/31/11 CLEVELAND 23 15 134 65.2 2 0 45 117.3 W, 35-7 10/31/11 CLEVELAND 23 15 134 65.2 2 0 45 117.3 W, 35-7 10/31/11 CLEVELAND 23 15 134 65.2 2 0 45 117.3 W, 35-7 10/31/11 SEATTLE 20 13 22 22 28 73.3 1 0 53 115.7 W, 24-0 9/9/07 at Cleveland 23 12 161 522 4 0 0 40 114.3 W, 34-7 10/18/09 CLEVELAND 25 16 65.7 59.3 3 1 50 112.7 W, 28-10 10/18/09 CLEVELAND 25 16 65.7 59.3 3 1 50 112.7 W, 28-10 10/18/109 CLEVELAND 27 16 65.7 59.3 3 1 50 112.7 W, 28-10 10/18/109 CLEVELAND 25 16 65.7 59.3 3 1 50 112.7 W, 28-10 10/18/109 CLEVE			•	Comp	Yds	Pct	TD	Int	I G	Rating	Result
11/5/07 BALTIMORE 16 13 209 81.3 5 0 45 158.3 W, 38-7 9/11/05 TENRESSEE 11 9 218 81.8 2 0 63t 158.3 W, 34-7 12/5/04 at Jacksonville 17 14 221 82.5 2 0 37t 158.0 W, 17-16 10/15/06 KANSAS CITY 19 16 238 84.2 2 0 50 50 153.8 W, 45-7 9/7/08 HOUSTON 14 13 137 92.9 2 0 29 147.0 W, 38-17 12/11 at Cleveland 22 15 280 68.2 2 0 56t 141.3 W, 41-9 9/18/05 at Houston 21 14 254 66.7 2 0 56t 141.3 W, 41-9 9/18/05 at Maimi 27 19 302 70.4 2 0 53t 132.0 W, 23-22 12/8/11 CLEVELAND 21 16 280 76.2 2 1 79t 129.6 W, 14-3 10/4/09 SAN DIEGO 33 26 333 79.0 2 0 35 128.9 W, 38-28 1/3/10 at Miami 27 18 220 66.6 3 0 54t 128.6 W, 30-24 11/21/10 OKLAND 29 18 275 62.1 3 0 52t 127.8 W, 35-3 11/12/06 NEW ORLEANS 28 17 264 60.7 3 0 46 127.7 W, 38-31 10/31/04 NEW ENGLAND 24 18 196 75.0 2 0 47t 126.4 W, 34-20 10/17/04 at Dallas 25 21 193 84.0 2 0 32 125.5 W, 24-20 10/17/04 at Dallas 25 21 193 84.0 2 0 32 125.5 W, 24-20 10/17/04 at Dallas 25 21 193 84.0 2 0 32 125.5 W, 24-20 10/17/04 at Dallas 25 21 193 84.0 2 0 32 125.5 W, 24-20 10/17/04 at Dallas 25 21 193 84.0 2 0 32 125.5 W, 24-20 10/17/04 at Dallas 25 21 193 84.0 2 0 32 125.5 W, 24-20 10/17/09 at Detroit 30 23 277 76.6 3 1 47t 126.4 W, 30-24 10/21/10 at Alband 49 36 384 73.5 4 0 22 123.2 L, 34-31 12/20/09 GREEN BAY 46 29 503 63.0 3 0 60t 121.9 W, 27-24 12/26/04 BALTIMORE 19 14 221 73.7 2 1 36t 125.1 W, 20-7 10/11/09 at Detroit 30 23 277 76.6 3 1 47t 123.9 W, 28-20 10/23/11 at Arizona 39 26 361 66.7 3 0 95t 121.8 W, 32-20 10/23/11 at Arizona 39 26 361 66.7 3 0 95t 121.8 W, 32-20 10/23/11 at Arizona 39 26 361 66.7 3 0 95t 121.8 W, 32-20 10/23/11 at Arizona 39 26 36 66.0 1 0 46 120.0 W, 27-12 10/707 SEATTLE 22 18 206 81.8 1 0 25 120.0 W, 27-12 10/707 SEATTLE 22 18 206 81.8 1 0 25 120.0 W, 27-12 10/707 SEATTLE 22 18 206 81.8 1 0 25 120.0 W, 27-12 10/707 SEATTLE 22 18 206 81.8 1 0 25 120.0 W, 27-12 10/707 SEATTLE 22 18 206 81.8 1 0 25 120.0 W, 27-12 10/707 SEATTLE 22 18 206 81.8 1 0 25 120.0 W, 27-12 10/707 SEATTLE 22 18 206 81.8 1 0 25 120.0 W, 27-12 10/707 SEATTLE 22 18 206 81.8 1 0 25 120.0 W, 28									-		
9/11/05 TENNESSEE 11 9 218 81.8 2 0 63t 158.3 W, 34-7 12/5/04 at Jacksonville 17 14 221 82.5 2 0 37t 158.0 W, 17-16 10/15/06 KANSAS CITY 19 16 238 84.2 2 0 50 50 153.8 W, 45-7 9/7/08 HOUSTON 14 13 137 92.9 2 0 29 147.0 W, 38-17 1/2/11 at Cleveland 22 15 280 68.2 2 0 56t 141.3 W, 41-9 9/18/05 at Houston 21 14 254 66.7 2 0 54 139.8 W, 27-7 10/24/10 at Miami 27 19 302 70.4 2 0 53t 132.0 W, 23-22 12/8/11 CLEVELAND 21 16 280 76.2 2 1 70.4 2 0 53t 132.0 W, 23-22 12/8/11 CLEVELAND 21 16 280 76.2 2 1 70.4 2 0 53t 132.0 W, 23-22 12/8/11 CLEVELAND 21 16 280 76.2 2 1 70.4 129.6 W, 14-3 10/4/09 SAN DIEGO 33 26 333 79.0 2 0 35 128.9 W, 38-28 11/2/10 OAKLAND 29 18 275 62.1 3 0 54t 128.6 W, 30-24 11/2/110 OAKLAND 29 18 275 62.1 3 0 54t 128.6 W, 30-24 11/2/10 NEW ORLEANS 28 17 264 60.7 3 0 46 127.7 W, 38-31 10/3/104 NEW ENGLAND 24 18 196 75.0 2 0 47t 126.4 W, 34-20 10/17/04 at Dallas 25 21 193 84.0 2 0 32 125.5 W, 24-20 9/16/12 N,Y, JETS 31 24 275 77.4 2 0 37t 125.1 W, 27-10 12/26/04 BALTIMORE 19 14 221 73.7 2 1 36t 125.1 W, 27-10 12/26/09 OAKLAND 24 18 278 75.0 2 1 57 123.3 L, 27-24 9/23/12 at Dakland 49 36 384 73.5 4 0 22 123.2 L, 34-31 12/2009 GREEN BAY 46 29 503 63.0 3 0 60t 121.9 W, 28-20 12/30/12 CLEVELAND 24 18 278 75.0 2 1 57 123.3 L, 27-24 9/23/12 at Dakland 49 36 384 73.5 4 0 22 123.2 L, 34-31 12/2009 GREEN BAY 46 29 503 63.0 3 0 60t 121.9 W, 37-36 12/20/09 GREEN BAY 46 29 503 63.0 3 0 60t 121.9 W, 37-36 12/20/109 GREEN BAY 46 29 503 63.0 3 0 60t 121.9 W, 37-36 12/20/09 GREEN BAY 46 29 503 63.0 3 0 60t 121.9 W, 37-36 12/20/09 GREEN BAY 46 29 503 63.0 3 0 60t 121.9 W, 37-36 12/20/109 GREEN BAY 46 29 503 63.0 3 0 60t 121.9 W, 37-36 12/20/09 GREEN BAY 46 29 503 63.0 3 0 60t 121.9 W, 37-36 12/20/09 GREEN BAY 46 29 503 63.0 3 0 60t 121.9 W, 37-36 12/20/09 GREEN BAY 46 29 503 63.0 3 0 60t 121.9 W, 37-36 12/20/09 GREEN BAY 46 29 503 63.0 3 0 60t 121.9 W, 37-36 12/20/09 GREEN BAY 46 29 503 63.0 3 0 60t 121.9 W, 37-36 12/20/09 GREEN BAY 46 29 503 63.0 3 0 60t 121.9 W, 38-37 12/20/09 GREEN BAY 46 29 503 63.0 3 0 60t 121.9 W, 3											
12/5/04         at Jacksonville         17         14         221         82.5         2         0         37t         158.0         W, 17-16           10/15/06         KANSAS CITY         19         16         238         84.2         2         0         50         153.8         W, 45-7           9/7/08         HOUSTON         14         13         137         92.9         2         0         29         147.0         W, 38-17           1/2/11         at Cleveland         22         15         280         68.2         2         0         56t         141.3         W, 41-9           9/18/05         at Houston         21         14         254         66.7         2         0         54         139.8         W, 27-7           10/24/10         at Miami         27         19         302         70.4         2         0         53t         132.0         W, 23-22           12/8/11         CLEVELAND         21         16         280         76.2         2         1         79t         129.6         W, 14-31           1/4/10         OAKLAND         29         18         275         62.1         3         0         52t											
10/15/06   KANSAS CITY   19											
977/08 HOUSTON 14 13 137 92.9 2 0 29 147.0 W, 38-17 1/2/11 at Cleveland 22 15 280 68.2 2 0 56t 141.3 W, 41-9 9/18/05 at Houston 21 14 254 66.7 2 0 54 139.8 W, 27-7 10/24/10 at Miami 27 19 302 70.4 2 0 53t 132.0 W, 23-22 12/8/11 CLEVELAND 21 16 280 76.2 2 1 79t 129.6 W, 14-3 10/4/09 SAN DIEGO 33 26 333 79.0 2 0 35 128.9 W, 38-28 1/3/10 at Miami 27 18 220 66.6 3 0 54t 128.6 W, 30-24 11/21/10 OAKLAND 29 18 275 62.1 3 0 52t 127.8 W, 35-3 11/12/10 NEW ORLEANS 28 17 264 60.7 3 0 46 127.7 W, 38-31 10/31/04 NEW ENGLAND 24 18 196 75.0 2 0 47t 126.4 W, 34-20 10/17/04 at Dallas 25 21 193 84.0 2 0 32 125.5 W, 24-20 10/17/04 at Dallas 25 21 193 84.0 2 0 37t 125.1 W, 27-10 12/26/04 BALTIMORE 19 14 221 73.7 2 1 36t 125.1 W, 20-7 10/11/109 at Detroit 30 23 277 76.6 3 1 47t 123.9 W, 28-20 12/6/09 OAKLAND 24 18 73.5 4 0 22 123.2 L, 34-31 12/20/09 GREEN BAY 46 29 503 63.0 3 0 60t 121.9 W, 37-36 10/23/11 at Arizona 39 26 361 66.7 3 0 95t 121.8 W, 32-20 10/28/12 WASHINGTON 33 24 222 72.7 3 0 27 121.0 W, 27-10 12/26/05 at Cleveland 20 13 226 65.0 1 0 46 120.3 W, 24-10 12/24/05 at Cleveland 20 13 226 65.0 1 0 46 120.3 W, 24-10 12/24/15 at Cleveland 20 13 226 65.0 1 0 46 120.0 W, 41-0 12/24/11 CINCINNATI 23 15 176 65.2 2 0 45 117.3 W, 38-11 11/9/09 at Detroit 23 12 22 288 73.3 1 0 53 115.7 W, 24-0 9/8/11 SEATTLE 20 13 22 288 73.3 1 0 53 115.7 W, 24-0 9/8/11 SEATTLE 30 22 288 73.3 1 0 53 115.7 W, 24-0 9/8/11 SEATTLE 30 22 288 73.3 1 0 53 115.7 W, 24-0 9/8/11 SEATTLE 30 22 288 73.3 1 0 53 115.7 W, 24-0 9/8/11 SEATTLE 30 22 288 73.3 1 0 53 115.7 W, 24-0 9/8/11 SEATTLE 30 22 288 73.3 1 0 55 112.7 W, 28-10 9/8/11 SEATTLE 30 22 288 73.3 1 0 50 51 12.7 W, 28-10 9/8/11 SEATTLE 30 22 288 73.3 1 0 55 112.7 W, 28-10 9/8/11 SEATTLE 30 22 288 73.3 1 0 50 51 12.7 W, 28-10 9/8/11 SEATTLE 30 22 288 73.3 1 0 55 112.7 W, 28-10 9/8/11 SEATTLE 30 22 288 73.3 1 5 50 112.7 W, 28-10 9/8/11 SEATTLE 30 22 288 73.3 1 5 50 112.7 W, 28-10 9/8/11 SEATTLE 30 22 288 73.3 1 5 50 112.7 W, 28-10 9/8/11 SEATTLE 30 22 288 73.3 1 5 50 112.7 W, 28-10 9/8/11 OK 120.0 W, 28							2				
1/2/11         at Cleveland         22         15         280         68.2         2         0         56t         141.3         W, 41-9         9/18/05         at Houston         21         14         254         66.7         2         0         54         139.8         W, 27-7         10/24/10         at Miami         27         19         302         70.4         2         0         53t         132.0         W, 23-22         12/8/11         CLEVELAND         21         16         280         76.2         2         1         79t         129.6         W, 14-3         10/4/09         SAN DIEGO         33         26         333         79.0         2         0         35         128.9         W, 38-28         1/3/10         at Miami         27         18         220         66.6         3         0         54t         128.6         W, 30-24         11/21/10         OAKLAND         29         18         275         62.1         3         0         46         127.7         W, 38-31         10/31/04         NEW ENGLAND         24         18         196         75.0         2         0         47t         126.4         W, 34-20         10/17/104         at Dallas         25         21											
9/18/05 at Houston 21 14 254 66.7 2 0 54 139.8 W, 27-7 10/24/10 at Miami 27 19 302 70.4 2 0 53t 132.0 W, 23-22 12/8/11 CLEVELAND 21 16 280 76.2 2 1 79t 129.6 W, 14-3 10/4/09 SAN DIEGO 33 26 333 79.0 2 0 35 128.9 W, 38-28 1/3/10 at Miami 27 18 220 66.6 3 0 54t 128.6 W, 30-24 11/21/10 OAKLAND 29 18 275 62.1 3 0 52t 127.8 W, 35-3 11/12/06 NEW ORLEANS 28 17 264 60.7 3 0 46 127.7 W, 38-31 11/12/06 NEW ORLEANS 28 17 264 60.7 3 0 47t 126.4 W, 34-20 10/17/04 at Dallas 25 21 193 84.0 2 0 32 125.5 W, 24-20 9/16/12 N.Y. JETS 31 24 275 77.4 2 0 37t 125.1 W. 27-10 12/26/04 BALTIMORE 19 14 221 73.7 2 1 36t 125.1 W, 20-7 10/11/09 at Detroit 30 23 277 76.6 3 1 47t 123.9 W, 28-20 12/6/09 OAKLAND 24 18 278 75.0 2 1 57 123.3 L, 27-24 9/23/12 at Oakland 49 36 384 73.5 4 0 22 123.2 L, 34-31 12/20/09 GREEN BAY 46 29 503 63.0 3 0 60t 121.9 W, 37-36 10/23/11 at Arizona 39 26 361 66.7 3 0 95t 121.8 W, 32-20 10/28/12 WASHINGTON 33 24 222 72.7 3 0 27 121.0 W, 27-12 10/7/07 SEATTLE 22 18 206 81.8 1 0 25 120.8 W, 21-10 12/4/11 CINCINNATI 23 15 134 65.2 3 0 16 120.3 W, 24-10 12/4/11 CINCINNATI 23 15 134 65.2 3 0 16 120.3 W, 24-10 12/4/11 CINCINNATI 23 15 176 65.2 2 0 45 117.3 W, 35-7 10/9/11 TENNESSEE 34 24 228 70.6 5 1 40t 116.2 W, 38-17 11/9/09 at Derore 29 21 233 72.4 3 1 35 116.0 W, 28-10 9/9/07 at Cleveland 23 12 161 52.2 4 0 40 114.3 W, 34-7 10/18/09 CLEVELAND 27 16 257 59.3 3 1 50 112.7 W, 28-10							2				
10/24/10         at Miami         27         19         302         70.4         2         0         53t         132.0         W, 23-22           12/8/11         CLEVELAND         21         16         280         76.2         2         1         79t         129.6         W, 14-3           10/4/09         SAN DIEGO         33         26         333         79.0         2         0         35         128.9         W, 38-28           1/3/10         at Miami         27         18         220         66.6         3         0         54t         128.6         W, 38-28           11/21/10         OAKLAND         29         18         275         62.1         3         0         52t         127.8         W, 35-3           11/12/06         NEW ORLEANS         28         17         264         60.7         3         0         46         127.7         W, 38-31           10/31/04         NEW ENGLAND         24         18         196         75.0         2         0         47t         126.4         W, 34-20           10/17/04         at Dallas         25         21         193         84.0         2         0         37t											
12/8/11         CLEVELAND         21         16         280         76.2         2         1         79t         129.6         W, 14-3           10/4/09         SAN DIEGO         33         26         333         79.0         2         0         35         128.9         W, 38-28           1/3/10         at Miami         27         18         220         66.6         3         0         54t         128.6         W, 30-24           11/21/10         OAKLAND         29         18         275         62.1         3         0         52t         127.8         W, 35-24           11/12/10         NEW ORLEANS         28         17         264         60.7         3         0         46         127.7         W, 38-31           10/31/04         NEW ENGLAND         24         18         196         75.0         2         0         47t         126.4         W, 34-20           10/11/04         at Dallas         25         21         193         84.0         2         0         32         125.5         W, 24-20           9/16/12         N.Y. JETS         31         24         275         77.4         2         0         37t											
10/4/09         SAN DIEGO         33         26         333         79.0         2         0         35         128.9         W, 38-28           1/3/10         at Miami         27         18         220         66.6         3         0         54t         128.6         W, 30-24           11/12/106         OAKLAND         29         18         275         62.1         3         0         52t         127.8         W, 35-3           11/12/06         NEW ORLEANS         28         17         264         60.7         3         0         46         127.7         W, 38-31           10/31/04         NEW GRLAND         24         18         196         75.0         2         0         47t         126.4         W, 34-20           10/17/04         at Dallas         25         21         193         84.0         2         0         32         125.5         W, 24-20           9/16/12         N.Y. JETS         31         24         275         77.4         2         0         37t         125.1         W, 27-10           12/26/04         BALTIMORE         19         14         221         73.7         2         1         36t											
1/3/10         at Miami         27         18         220         66.6         3         0         54t         128.6         W, 30-24           11/21/10         OAKLAND         29         18         275         62.1         3         0         52t         127.8         W, 35-3           11/12/06         NEW ORLEANS         28         17         264         60.7         3         0         46         127.7         W, 38-31           10/31/04         NEW ENGLAND         24         18         196         75.0         2         0         47t         126.4         W, 34-20           10/17/04         at Dallas         25         21         193         84.0         2         0         32         125.5         W, 24-20           9/16/12         N.Y. JETS         31         24         275         77.4         2         0         37t         125.1         W, 27-10           12/26/04         BALTIMORE         19         14         221         73.7         2         1         36t         125.1         W, 27-10           12/26/09         OAKLAND         24         18         278         75.0         2         1         57							2				
11/21/10         OAKLAND         29         18         275         62.1         3         0         52t         127.8         W, 35-3           11/12/06         NEW ORLEANS         28         17         264         60.7         3         0         46         127.7         W, 38-31           10/31/04         NEW ENGLAND         24         18         196         75.0         2         0         47t         126.4         W, 34-20           10/17/04         at Dallas         25         21         193         84.0         2         0         32         125.5         W, 24-20           9/16/12         N.Y. JETS         31         24         275         77.4         2         0         37t         125.1         W.27-10           12/26/04         BALTIMORE         19         14         221         73.7         2         1         36t         125.1         W, 27-10           12/26/09         OAKLAND         24         18         278         75.0         2         1         57         123.3         L, 27-24           9/23/12         at Oakland         49         36         384         73.5         4         0         22											
11/12/06         NEW ORLEANS         28         17         264         60.7         3         0         46         127.7         W, 38-31           10/31/04         NEW ENGLAND         24         18         196         75.0         2         0         47t         126.4         W, 34-20           10/17/04         at Dallas         25         21         193         84.0         2         0         32         125.5         W, 24-20           9/16/12         N.Y. JETS         31         24         275         77.4         2         0         37t         125.1         W, 27-10           12/26/04         BALTIMORE         19         14         221         73.7         2         1         36t         125.1         W, 27-10           12/26/09         OAKLAND         24         18         278         75.0         2         1         57         123.3         L, 27-24           9/23/12         at Oakland         49         36         384         73.5         4         0         22         123.2         L, 34-31           12/20/09         GREEN BAY         46         29         503         63.0         3         0         60t							3				
10/31/04         NEW ENGLAND         24         18         196         75.0         2         0         47t         126.4         W, 34-20           10/17/04         at Dallas         25         21         193         84.0         2         0         32         125.5         W, 24-20           9/16/12         N.Y. JETS         31         24         275         77.4         2         0         37t         125.1         W. 27-10           12/26/04         BALTIMORE         19         14         221         73.7         2         1         36t         125.1         W, 20-7           10/11/09         at Detroit         30         23         277         76.6         3         1         47t         123.9         W, 28-20           12/6/09         OAKLAND         24         18         278         75.0         2         1         57         123.3         L, 27-24           9/23/12         at Oakland         49         36         384         73.5         4         0         22         123.2         L, 34-31           1/2/20/09         GREEN BAY         46         29         503         63.0         3         0         60t								0			
10/17/04         at Dallas         25         21         193         84.0         2         0         32         125.5         W, 24-20           9/16/12         N.Y. JETS         31         24         275         77.4         2         0         37t         125.1         W. 27-10           12/26/04         BALTIMORE         19         14         221         73.7         2         1         36t         125.1         W, 20-7           10/11/09         at Detroit         30         23         277         76.6         3         1         47t         123.9         W, 28-20           12/6/09         OAKLAND         24         18         278         75.0         2         1         57         123.3         L, 27-24           9/23/12         at Oakland         49         36         384         73.5         4         0         22         123.2         L, 34-31           12/20/09         GREEN BAY         46         29         503         63.0         3         0         60t         121.9         W, 37-36           10/28/12         WASHINGTON         33         24         222         72.7         3         0         27	10/31/04	NEW ENGLAND			196	75.0		0		126.4	
9/16/12 N.Y. JETS 31 24 275 77.4 2 0 37t 125.1 W. 27-10 12/26/04 BALTIMORE 19 14 221 73.7 2 1 36t 125.1 W, 20-7 10/11/09 at Detroit 30 23 277 76.6 3 1 47t 123.9 W, 28-20 12/6/09 OAKLAND 24 18 278 75.0 2 1 57 123.3 L, 27-24 9/23/12 at Oakland 49 36 384 73.5 4 0 22 123.2 L, 34-31 12/20/09 GREEN BAY 46 29 503 63.0 3 0 60t 121.9 W, 37-36 10/23/11 at Arizona 39 26 361 66.7 3 0 95t 121.8 W, 32-20 10/28/12 WASHINGTON 33 24 222 72.7 3 0 27 121.0 W, 27-12 10/7/07 SEATTLE 22 18 206 81.8 1 0 25 120.8 W, 21-0 12/24/05 at Cleveland 20 13 226 65.0 1 0 46 120.0 W, 41-0 12/4/11 CINCINNNATI 23 15 176 65.2 2 0 45 117.3 W, 35-7 10/9/11 TENNESSEE 34 24 228 70.6 5 1 40t 116.2 W, 38-17 11/9/09 at Denver 29 21 233 72.4 3 1 35 116.0 W, 28-10 19/10/9 CLEVELAND 35 23 417 65.7 2 1 52t 113.6 W, 28-14 10/17/10 CLEVELAND 35 23 417 65.7 2 1 52t 113.6 W, 28-14 10/17/10 CLEVELAND 27 16 257 59.3 3 1 50 112.7 W, 28-10	10/17/04	at Dallas	25	21	193	84.0	2	0	32	125.5	
12/26/04       BALTIMORE       19       14       221       73.7       2       1       36t       125.1       W, 20-7         10/11/09       at Detroit       30       23       277       76.6       3       1       47t       123.9       W, 28-20         12/6/09       OAKLAND       24       18       278       75.0       2       1       57       123.3       L, 27-24         9/23/12       at Oakland       49       36       384       73.5       4       0       22       123.2       L, 34-31         12/20/09       GREEN BAY       46       29       503       63.0       3       0       60t       121.9       W, 37-36         10/23/11       at Arizona       39       26       361       66.7       3       0       95t       121.8       W, 32-20         10/28/12       WASHINGTON       33       24       222       72.7       3       0       27       121.0       W, 27-12         10/7/07       SEATTLE       22       18       206       81.8       1       0       25       120.8       W, 21-0         12/24/05       at Cleveland       20       13       226							2				W. 27-10
10/11/09         at Detroit         30         23         277         76.6         3         1         47t         123.9         W, 28-20           12/6/09         OAKLAND         24         18         278         75.0         2         1         57         123.3         L, 27-24           9/23/12         at Oakland         49         36         384         73.5         4         0         22         123.2         L, 34-31           12/20/09         GREEN BAY         46         29         503         63.0         3         0         60t         121.9         W, 37-36           10/23/11         at Arizona         39         26         361         66.7         3         0         95t         121.8         W, 32-20           10/28/12         WASHINGTON         33         24         222         72.7         3         0         27         121.0         W, 27-12           10/7/07         SEATTLE         22         18         206         81.8         1         0         25         120.8         W, 21-0           12/30/12         CLEVELAND         23         15         134         65.2         3         0         16	12/26/04	BALTIMORE	19	14	221	73.7	2	1	36t	125.1	W, 20-7
9/23/12 at Oakland 49 36 384 73.5 4 0 22 123.2 L, 34-31 12/20/09 GREEN BAY 46 29 503 63.0 3 0 60t 121.9 W, 37-36 10/23/11 at Arizona 39 26 361 66.7 3 0 95t 121.8 W, 32-20 10/28/12 WASHINGTON 33 24 222 72.7 3 0 27 121.0 W, 27-12 10/7/07 SEATTLE 22 18 206 81.8 1 0 25 120.8 W, 21-0 12/30/12 CLEVELAND 23 15 134 65.2 3 0 16 120.3 W, 24-10 12/24/05 at Cleveland 20 13 226 65.0 1 0 46 120.0 W, 41-0 12/4/11 CINCINNATI 23 15 176 65.2 2 0 45 117.3 W, 35-7 10/9/11 TENNESSEE 34 24 228 70.6 5 1 40t 116.2 W, 38-17 11/9/09 at Denver 29 21 233 72.4 3 1 35 116.0 W, 28-10 9/18/11 SEATTLE 30 22 298 73.3 1 0 53 115.7 W, 24-0 9/9/07 at Cleveland 23 12 161 52.2 4 0 40 114.3 W, 34-7 10/18/09 CLEVELAND 35 23 417 65.7 2 1 52t 113.6 W, 28-14 10/17/10 CLEVELAND 27 16 257 59.3 3 1 50 112.7 W, 28-10	10/11/09	at Detroit			277	76.6	3	1	47t	123.9	
12/20/09         GREEN BAY         46         29         503         63.0         3         0         60t         121.9         W, 37-36           10/23/11         at Arizona         39         26         361         66.7         3         0         95t         121.8         W, 32-20           10/28/12         WASHINGTON         33         24         222         72.7         3         0         27         121.0         W, 27-12           10/7/07         SEATTLE         22         18         206         81.8         1         0         25         120.8         W, 21-0           12/30/12         CLEVELAND         23         15         134         65.2         3         0         16         120.3         W, 24-10           12/24/05         at Cleveland         20         13         226         65.0         1         0         46         120.0         W, 41-0           12/4/11         CINCINNATI         23         15         176         65.2         2         0         45         117.3         W, 35-7           10/9/11         TENNESSEE         34         24         228         70.6         5         1         40t	12/6/09	OAKLAND	24	18	278	75.0	2	1	57	123.3	L, 27-24
10/23/11         at Arizona         39         26         361         66.7         3         0         95t         121.8         W, 32-20           10/28/12         WASHINGTON         33         24         222         72.7         3         0         27         121.0         W, 27-12           10/7/07         SEATTLE         22         18         206         81.8         1         0         25         120.8         W, 21-0           12/30/12         CLEVELAND         23         15         134         65.2         3         0         16         120.3         W, 24-10           12/24/05         at Cleveland         20         13         226         65.0         1         0         46         120.0         W, 41-0           12/4/11         CINCINNATI         23         15         176         65.2         2         0         45         117.3         W, 35-7           10/9/11         TENNESSEE         34         24         228         70.6         5         1         40t         116.2         W, 38-17           11/9/09         at Denver         29         21         233         72.4         3         1         35	9/23/12	at Oakland	49	36	384	73.5		0	22	123.2	L, 34-31
10/28/12       WASHINGTON       33       24       222       72.7       3       0       27       121.0       W, 27-12         10/7/07       SEATTLE       22       18       206       81.8       1       0       25       120.8       W, 21-0         12/30/12       CLEVELAND       23       15       134       65.2       3       0       16       120.3       W, 24-10         12/24/05       at Cleveland       20       13       226       65.0       1       0       46       120.0       W, 41-0         12/4/11       CINCINNATI       23       15       176       65.2       2       0       45       117.3       W, 35-7         10/9/11       TENNESSEE       34       24       228       70.6       5       1       40t       116.2       W, 38-17         11/9/09       at Denver       29       21       233       72.4       3       1       35       116.0       W, 28-10         9/9/07       at Cleveland       23       12       161       52.2       4       0       40       114.3       W, 34-7         10/18/09       CLEVELAND       35       23       417	12/20/09	<b>GREEN BAY</b>	46	29	503	63.0	3	0	60t	121.9	W, 37-36
10/7/07         SEATTLE         22         18         206         81.8         1         0         25         120.8         W, 21-0           12/30/12         CLEVELAND         23         15         134         65.2         3         0         16         120.3         W, 24-10           12/24/05         at Cleveland         20         13         226         65.0         1         0         46         120.0         W, 41-0           12/4/11         CINCINNATI         23         15         176         65.2         2         0         45         117.3         W, 35-7           10/9/11         TENNESSEE         34         24         228         70.6         5         1         40t         116.2         W, 38-17           11/9/09         at Denver         29         21         233         72.4         3         1         35         116.0         W, 28-10           9/18/11         SEATTLE         30         22         298         73.3         1         0         53         115.7         W, 24-0           9/9/07         at Cleveland         23         12         161         52.2         4         0         40         11	10/23/11	at Arizona	39	26	361	66.7	3	0	95t	121.8	W, 32-20
12/30/12         CLEVELAND         23         15         134         65.2         3         0         16         120.3         W, 24-10           12/24/05         at Cleveland         20         13         226         65.0         1         0         46         120.0         W, 41-0           12/4/11         CINCINNATI         23         15         176         65.2         2         0         45         117.3         W, 35-7           10/9/11         TENNESSEE         34         24         228         70.6         5         1         40t         116.2         W, 38-17           11/9/09         at Denver         29         21         233         72.4         3         1         35         116.0         W, 28-10           9/18/11         SEATTLE         30         22         298         73.3         1         0         53         115.7         W, 24-0           9/9/07         at Cleveland         23         12         161         52.2         4         0         40         114.3         W, 28-14           10/18/09         CLEVELAND         35         23         417         65.7         2         1         52t         <	10/28/12	WASHINGTON	33	24	222	72.7	3	0	27	121.0	W, 27-12
12/24/05         at Cleveland         20         13         226         65.0         1         0         46         120.0         W, 41-0           12/4/11         CINCINNATI         23         15         176         65.2         2         0         45         117.3         W, 35-7           10/9/11         TENNESSEE         34         24         228         70.6         5         1         40t         116.2         W, 38-17           11/9/09         at Denver         29         21         233         72.4         3         1         35         116.0         W, 28-10           9/18/11         SEATTLE         30         22         298         73.3         1         0         53         115.7         W, 24-0           9/9/07         at Cleveland         23         12         161         52.2         4         0         40         114.3         W, 34-7           10/18/09         CLEVELAND         35         23         417         65.7         2         1         52t         113.6         W, 28-10           10/17/10         CLEVELAND         27         16         257         59.3         3         1         50 <t< td=""><td>10/7/07</td><td>SEATTLE</td><td>22</td><td>18</td><td>206</td><td>81.8</td><td>1</td><td>0</td><td>25</td><td>120.8</td><td>W, 21-0</td></t<>	10/7/07	SEATTLE	22	18	206	81.8	1	0	25	120.8	W, 21-0
12/4/11         CINCINNATI         23         15         176         65.2         2         0         45         117.3         W, 35-7           10/9/11         TENNESSEE         34         24         228         70.6         5         1         40t         116.2         W, 38-17           11/9/09         at Denver         29         21         233         72.4         3         1         35         116.0         W, 28-10           9/18/11         SEATTLE         30         22         298         73.3         1         0         53         115.7         W, 24-0           9/9/07         at Cleveland         23         12         161         52.2         4         0         40         114.3         W, 34-7           10/18/09         CLEVELAND         35         23         417         65.7         2         1         52t         113.6         W, 28-14           10/17/10         CLEVELAND         27         16         257         59.3         3         1         50         112.7         W, 28-10	12/30/12	CLEVELAND	23	15	134	65.2	3	0	16	120.3	W, 24-10
10/9/11     TENNESSEE     34     24     228     70.6     5     1     40t     116.2     W, 38-17       11/9/09     at Denver     29     21     233     72.4     3     1     35     116.0     W, 28-10       9/18/11     SEATTLE     30     22     298     73.3     1     0     53     115.7     W, 24-0       9/9/07     at Cleveland     23     12     161     52.2     4     0     40     114.3     W, 34-7       10/18/09     CLEVELAND     35     23     417     65.7     2     1     52t     113.6     W, 28-14       10/17/10     CLEVELAND     27     16     257     59.3     3     1     50     112.7     W, 28-10	12/24/05	at Cleveland	20	13	226	65.0		0	46	120.0	W, 41-0
11/9/09     at Denver     29     21     233     72.4     3     1     35     116.0     W, 28-10       9/18/11     SEATTLE     30     22     298     73.3     1     0     53     115.7     W, 24-0       9/9/07     at Cleveland     23     12     161     52.2     4     0     40     114.3     W, 34-7       10/18/09     CLEVELAND     35     23     417     65.7     2     1     52t     113.6     W, 28-14       10/17/10     CLEVELAND     27     16     257     59.3     3     1     50     112.7     W, 28-10	12/4/11	CINCINNATI						0	45		W, 35-7
9/18/11 SEATTLE 30 22 298 73.3 1 0 53 115.7 W, 24-0 9/9/07 at Cleveland 23 12 161 52.2 4 0 40 114.3 W, 34-7 10/18/09 CLEVELAND 35 23 417 65.7 2 1 52t 113.6 W, 28-14 10/17/10 CLEVELAND 27 16 257 59.3 3 1 50 112.7 W, 28-10	10/9/11	TENNESSEE	34	24	228	70.6	5	1	40t	116.2	W, 38-17
9/9/07 at Cleveland 23 12 161 52.2 4 0 40 114.3 W, 34-7 10/18/09 CLEVELAND 35 23 417 65.7 2 1 52t 113.6 W, 28-14 10/17/10 CLEVELAND 27 16 257 59.3 3 1 50 112.7 W, 28-10	11/9/09	at Denver	29	21	233	72.4	3	1	35	116.0	W, 28-10
10/18/09 CLEVELAND 35 23 417 65.7 2 1 52t 113.6 W, 28-14 10/17/10 CLEVELAND 27 16 257 59.3 3 1 50 112.7 W, 28-10	9/18/11	SEATTLE			298			0		115.7	W, 24-0
10/17/10 CLEVELAND 27 16 257 59.3 3 1 50 112.7 W, 28-10	9/9/07	at Cleveland	23	12	161	52.2		0	40	114.3	W, 34-7
	10/18/09	CLEVELAND			417	65.7		1	52t	113.6	
12/23/10 CAROLINA 32 22 320 68.8 1 0 43t 111.5 W, 27-3	10/17/10	CLEVELAND					3	1			W, 28-10
	12/23/10	CAROLINA			320	68.8	1	0			W, 27-3
9/14/08 at Cleveland 20 13 179 65.0 1 0 48 110.2 W, 10-6	9/14/08	at Cleveland						0	48		W, 10-6
10/28/07 at Cincinnati 26 19 230 73.1 2 1 42 109.5 W, 24-13	10/28/07	at Cincinnati	26	19	230	73.1		1	42	109.5	W, 24-13
11/7/04 PHILADELPHIA 18 11 183 61.1 2 1 47 109.3 W, 27-3	11/7/04	PHILADELPHIA	18	11	183	61.1	2	1	47	109.3	W, 27-3

12/11/05	CHICAGO	20	13	173	65.0	1	0	45	109.0	W. 21-9
11/22/09	at Kansas City	42	32	398	76.2	3	2	41	109.0	L, 27-24
10/19/08	at Cincinnati	28	17	216	60.7	2	0	50t	108.6	W, 38-10
10/21/07	at Denver	35	24	290	68.6	4	2	40	108.0	L, 31-28
10/10/04	CLEVELAND	21	16	231	76.2	1	1	48	107.4	W, 34-23
9/23/07 S	AN FRANCISCO	20	13	160	65.0	1	0	29	106.2	W, 37-16
12/7/06	CLEVELAND	21	11	225	52.0	1	0	49t	106.2	W, 27-7
10/2/05	at San Diego	26	17	225	65.4	1	0	33	105.4	W, 24-22
11/21/04	at Cincinnati	21	15	138	71.4	1	0	26	104.9	W, 19-14
12/17/06	at Carolina	17	10	125	58.8	1	0	21	101.3	W, 37-3
10/3/04	CINCINNATI	25	17	174	68.0	1	0	30	101.1	W, 28-17
10/5/08	at Jacksonville	41	26	309	63.4	3	1	48t	100.6	W, 26-21
	SON – 3 (3-0)									
1/8/06	at Cincinnati	19	14	208	73.7	3	0	54	148.7	W, 31-17
1/22/06	at Denver	29	21	275	72.4	2	0	30	124.9	W, 34-17
1/15/11	BALTIMORE	32	19	226	59.4	2	0	58	101.8	W, 31-24

#### ROETHLISBERGER IN CLOSE GAMES (INCLUDING POSTSEASON)

		ROETHLISBERGER IN CLO	•	
Date	Opponent	Score	Result	Margin
10/17/04	at Dallas	24-20	W	+4
11/21/04	at Cincinnati	19-14	W	+5
12/5/04	at Jacksonville	17-16	W	+1
12/18/05	at N.Y. Giants	33-30	W	+3
1/15/05	N.Y. JETS * #	20-17	W	+3
9/25/05	<b>NEW ENGLAND</b>	23-20	L	-3
10/10/05	at San Diego	24-22	W	+2
10/31/05	BALTIMOŘE	20-19	W	+1
1/15/06	at Indianapolis#	21-18	W	+3
10/22/06	at Atlanta	41-38 (OT)	Ĺ	-3
11/19/06	at Cleveland	24-20	W	+4
12/31/06	at Cincinnati	23-17 (OT)	W	+6
10/21/07	at Denver	31-28	Ĺ	-3
11/11/07	CLEVELAND	31-28	W	+3
11/18/07	at N.Y. Jets	19-16 (OT)	Ë	-3
11/26/07	MIAMI	3-0	W	+3
1/5/08	JACKSONVILLE#	31-29	ï	-2
9/14/08	at Cleveland	10-6	W	+4
9/29/08	BALTIOMORE *	23-20 (OT)	W	+3
10/5/08	at Jacksonville	26-21	W	+5
11/9/08	INDIANAPOLIS	24-20	Ľ	-4
11/16/08	SAN DIEGO	11-10	W	+1
12/14/08	at Baltimore	13-9	W	+4
2/1/08	vs. Arizona #	27-23	W	+4
9/10/09	TENNESSEE	13-10 (OT)	W	+3
9/20/09	at Chicago	17-14	L VV	-3
9/27/09	at Cincinnati	23-20	Ĺ	-3 -3
11/22/09		23-20 27-24	L	-3 -3
12/6/09	at Kansas City OAKLAND	27-24 27-24	Ĺ	-3 -3
12/0/09	GREEN BAY	27-24 27-26	W	-5 +1
			W	+3
12/27/09	BALTIMORE at Miami	23-20 23-22	W	+3 +1
10/24/10 11/8/10	at Miami	25-22 27-21	W	+6
	at Cincinnati at Buffalo *		W	+6
11/28/10		19-16 (OT)		
12/5/10	at Baltimore	13-10	W	+3
12/19/10	N.Y. JETS	22-17	L	-5 . r
1/23/11	N.Y. JETS #	24-19	W	+5
2/5/11	vs. Green Bay #	31-25	L	-6
9/25/11	at Indianapolis	23-20	W	+3
10/16/11	JACKSONVILLE	17-13	W	+4
11/6/11	BALTIMORE	23-20	L	-3
11/27/11	at Kansas City	13-9	W	+4
1/1/12	at Cleveland	13-9	W	+4
1/8/12	at Denver #	29-23 (OT)	Ļ	-6
9/23/12	at Oakland	34-31	L	-3
10/7/12	PHILADELPHIA	16-14	W	+2
10/11/12	at Tennessee	26-23	L	-3
11/4/12	at N.Y. Giants	24-20	W	+4
11/12/12	KANSAS CITY*	16-13 (OT)	W	+3
12/16/12	at Dallas*	27-24 (OT)	L	-3

12/23/12 CINCINNATI 13-10 L -3

\*Overtime #Postseason

Overall Record in Games Decided By Six Points or Less: 33-18

#### ROETHLISBERGER'S MISCELLANEOUS CAREER STATISTICS

# Roethlisberger's Career Touchdown Passes (By Target): (211 Total) REGULAR SEASON – 191

Hines Ward (40); Heath Miller (35); Mike Wallace (29); Santonio Holmes (18); Nate Washington (11); Antonio Brown (7); Plaxico Burress (6); Emmanuel Sanders (5); Matt Spaeth (5); Mewelde Moore (4); Willie Parker (4); Jerame Tuman (4); Najeh Davenport (3); Antwaan Randle El (3); Jerricho Cotchery (2); Rashard Mendenhall (2); Isaac Redman (2); Jay Riemersma (2); Verron Haynes (1); David Johnson (1); Will Johnson (1); Dan Kreider (1); Quincy Morgan (1); Leonard Pope (2); Weslye Saunders (1); Cedrick Wilson (1).

#### POSTSEASON - 20

Hines Ward (6); Heath Miller (4); Santonio Holmes (3); Cedrick Wilson (2); Plaxico Burress (1); Jerricho Cotchery (1); Willie Parker (1); Antwaan Randle El (1); Mike Wallace (1).

#### Roethlisberger's Career Rushing Touchdowns: (17 Total)

Result
W, 34-23
W, 24-22
W, 18-3
W, 35-21
W, 27-7
W, 37-3
W, 31-28
W, 24-10
W, 23-6
W, 27-10
L, 17-14
L, 23-20
W, 35-3
W, 27-3

<u>POSTSEASOI</u>	N – 3		
Date	Opponent	Play	Result
1/2/06	at Denver	Roethlisberger 4-yd. run	W, 34-17
2/5/06	vs. Seattle	Roethlisberger 1-yd. run	W, 21-10
1/23/11	N.Y. JETS	Roethlisberger 2-yd. run	W, 24-19

# **RB RASHARD MENDENHALL**

100 YARD GAMES	- Regular Season (8)					
Date	Opponent	Att	Yds	Avg	TDs	Result
10/4/09	SAN DIEGO	29	165	5.7	2	W
11/9/09	at Denver	22	155	7.0	0	W
16/6/09	OAKLAND	20	103	5.2	1	L
9/12/10	ATLANTA	22	120	5.5	1	W
9/26/10	at Tampa Bay	19	143	7.5	1	W
11/28/10	at Buffalo	36	151	4.2	1	W
10/16/11	JACKSONVILLE	23	146	6.3	1	W
12/24/11	ST. LOUIS	18	116	6.4	1	W
Postseason (1)						
Date	Opponent	Att	Yds	Avg	TDs	Result
1/23/11	N.Y. JETS	27	121	4.5	1	W
MULTI-TOUCHDOV	VN GAMES - Regular Se	eason (5)				
Date	Opponent	` Att	Yds	Avg	TDs	Result
10/4/09	SAN DIEGO	29	165	5.7	2	W
10/30/10	BALTIMORE	25	79	3.2	2	L
1/2/10	at Cleveland	14	36	2.6	2	W
11/13/11	at Cincinnati	16	44	2.8	2	W
12/4/11	CINCINNATI	16	60	3.8	2	W
Postseason (1)						
Date	Opponent	Att	Yds	Avg	TDs	Result
1/15/11	BALTIMORE	20	46	2.3	2	W

# **RB JONATHAN DWYER**

100 YARD GA	MES - Regular Season (3)					
Date	Opponent	Att	Yds	Avg	TDs	Result
10/9/11	TENNESSEE	11	107	9.7	0	W
10/21/12	at Cincinnati	17	122	7.2	0	W
10/28/12	WASHINGTON	17	107	6.3	0	W

## **RB ISAAC REDMAN**

100 YARD G Date 11/4/12	GAMES – Regular Season Opponent at N.Y. Giants	(1) Att 26		<b>Yds</b> 147	<b>Avg</b> 5.7	<b>TDs</b> 1	Result W
100 YARD G Date 1/9/12	GAMES – Postseason (1) Opponent at Denver	<b>Att</b> 17		<b>Yds</b> 121	<b>Avg</b> 7.1	<b>TDs</b> 0	Result
	SAMES (Receiving) - Regu Opponent at Tennessee		Rec 4	<b>Avg</b> 26.3	<b>Lg</b> 55	<b>TD</b> 0	Result L

40+ YARD RECEPTIONS - Regular Season (1)

DateOpponentLgResult10/11/12at Tennessee55L

# **RB/KR Chris Rainey**

Date	Opponent	Yards	Yard Line Returned to	Result of Ensuing Drive
11/4/12	at N.Y. Giants	68	NYG 35	Punt
11/4/12	at N.Y. Giants	50	NYG 48	Fumble (Roethlisberger)
10/11/12	at Tennessee	49	PIT 45	Suisham 29-yd. FG (7-44; 3:29)
10/7/12	PHILADELPHIA	44	PIT 40	Punt
12/2/12	at Baltimore	42	PIT 40	Suisham 41-yd. FG (9-37; 2:44)
10/21/12	at Cincinnati	41	PIT 40	Suisham 42-yd. FG (9-36; 4:34)
10/21/12	at Cincinnati	36	PIT 39	Suisham 42-yd. FG (6-37; 2:52)
12/9/12	SAN DIEGO	34	PIT 38	Downs
12/23/12	CINCINNATI	34	PIT 34	Punt
12/16/12	at Dallas	33	PIT 24	Punt
12/23/12	CINCINNATI	33	PIT 27	Brown 60-yd. pass from Roeth. (2-73, 0:44)
11/4/12	at N.Y. Giants	31	PIT 31	Punt

# TE HEATH MILLER

10	U YAKD	GAMES -	Regular	Season (2	<u>'</u> )

Date	Opponent	Yds	Rec	Avg	Lg	TD	Result
9/7/06	MIAMI	101	3	33.7	87t	1	W
12/20/09	GREEN BAY	118	7	16.9	27	0	W

#### MULTI-TOUCHDOWN GAMES - Regular Season (4)

Date	Opponent	Rec	Yds	Avg	Lg	TD	Result
10/31/05	BALTIMORE	3	18	6.0	8t	2	W
10/21/07	at Denver	5	50	10.0	27	2	L
10/4/09	SAN DIEGO	8	70	8.8	18	2	W
9/23/12	at Oakland	8	60	7.5	16	2	L

#### 40+ YARD RECEPTIONS - Regular Season (5)

Date	Opponent	Lg	Result
12/18/05	at Minnesota	50	W
1/1/06	DETROIT	43	W
9/7/06	MIAMI	87t	W
12/2/12	at Baltimore	43	W
11/22/09	at Kansas City	41	L

SEVEN OR M	IORE RECEPTIONS - Re	gular Season (7)					
Date	Opponent	Rec	Yds	Avg	Lg	TD	Result
9/10/09	TENNESSEE	8	64	8.0	14	0	W
10/4/09	SAN DIEGO	8	70	8.8	18	2	W
11/22/09	at Kansas City	7	95	13.6	41	1	L
12/20/09	GREEN BAY	7	118	16.9	27	0	W
10/30/11	NEW ENGLAND	7	85	12.1	19	0	W
9/23/12	at Oakland	8	60	7.5	16	2	L
12/16/12	at Dallas	7	92	13.1	30t	1	L
SEVEN OR IV	IORE RECEPTIONS - Po Opponent	stseason (1) Rec	Yds	Avg	Lg	TD	Result
1/8/08	JACKSONVILLE	8	85	10.6	<b>16</b>	1	L
WR Mi	ike Wallace						
	AMES - Regular Season		_				<b>.</b>
Date	Opponent	Yds	Rec	Avg	Lg	TD	Result
9/27/09	at Cincinnati	102	7	14.6	51	0	L
9/19/10	at Tampa Bay	100	3	33.3	46t	2	W
11/8/10	at Cincinnati	110	5	22.0	39t	1	W
11/14/10	NEW ENGLAND	136	8	17.0	33t	2	L
11/21/10	OAKLAND	116	3 7	38.7	52t	1	W
12/19/10 12/23/10	N.Y. JETS CAROLINA	102 104	4	14.6 26.0	23 43t	0	L W
1/2/11		105		26.0 35.0	43t 56t	1 1	W
9/11/11	at Cleveland at Baltimore	107	5 8	33.0 13.4	26	0	vv L
9/11/11	SEATTLE	126	8	15.4	53	1	W
9/16/11	at Indianapolis	144	5	28.8	81t	1	W
10/23/11	at Arizona	118	3	39.3	95t	1	W
9/23/12	at Oakland	123	8	15.4	22t	1	L VV
12/9/12	SAN DIEGO	112	7	16.0	40t	2	L
			•	10.0	100	_	-
	CHDOWN GAMES - Regu	lar Season (5)					
Date	Opponent	Rec	Yds	Avg	Lg	TD	Result
12/20/09	GREEN BAY	2	79	39.5	60t	2	W
9/26/10	at Tampa Bay	3	100	33.3	46t	2	W
11/11/10							
11/14/10	NEW ENGLAND	8	136	17.0	33t	2	L
12/4/11	CINCINNATI	3	38	12.7	19t	2	W
							_
12/4/11 12/9/12 <b>40+ YARD RE</b>	CINCINNATI SAN DIEGO ECEPTIONS - Regular Se	3 7 eason (27)	38 112	12.7	19t	2	W
12/4/11 12/9/12 <b>40+ YARD RE</b> <b>Date</b>	CINCINNATI SAN DIEGO ECEPTIONS - Regular So Opponent	3 7 eason (27) Lg	38 112 <b>Result</b>	12.7	19t	2	W
12/4/11 12/9/12 <b>40+ YARD REDate</b> 10/23/11	CINCINNATI SAN DIEGO  ECEPTIONS - Regular So Opponent at Arizona	3 7 eason (27) Lg 95t	38 112 <b>Result</b> W	12.7	19t	2	W
12/4/11 12/9/12 <b>40+ YARD REDate</b> 10/23/11 10/11/12	CINCINNATI SAN DIEGO  ECEPTIONS - Regular So Opponent at Arizona at Tennessee	3 7 <b>eason (27)</b> <b>Lg</b> 95t 82t	38 112 <b>Result</b> W L	12.7	19t	2	W
12/4/11 12/9/12 <b>40+ YARD REDate</b> 10/23/11 10/11/12 9/25/11	CINCINNATI SAN DIEGO ECEPTIONS - Regular So Opponent at Arizona at Tennessee at Indianapolis	3 7 <b>eason (27)</b> <b>Lg</b> 95t 82t 81t	38 112 <b>Result</b> W L W	12.7	19t	2	W
12/4/11 12/9/12 <b>40+ YARD REDate</b> 10/23/11 10/11/12 9/25/11 12/20/09	CINCINNATI SAN DIEGO ECEPTIONS - Regular So Opponent at Arizona at Tennessee at Indianapolis GREEN BAY	3 7 eason (27) Lg 95t 82t 81t 60t	38 112 Result W L W	12.7	19t	2	W
12/4/11 12/9/12 40+ YARD REDate 10/23/11 10/11/12 9/25/11 12/20/09 12/16/12	CINCINNATI SAN DIEGO ECEPTIONS - Regular So Opponent at Arizona at Tennessee at Indianapolis GREEN BAY at Dallas	3 7 eason (27) Lg 95t 82t 81t 60t 60	38 112 Result W L W W	12.7	19t	2	W
12/4/11 12/9/12 40+ YARD REDate 10/23/11 10/11/12 9/25/11 12/20/09 12/16/12 1/2/11	CINCINNATI SAN DIEGO ECEPTIONS - Regular So Opponent at Arizona at Tennessee at Indianapolis GREEN BAY at Dallas at Cleveland	3 7 eason (27) Lg 95t 82t 81t 60t 60 56t	38 112 Result W L W W L	12.7	19t	2	W
12/4/11 12/9/12 40+ YARD REDate 10/23/11 10/11/12 9/25/11 12/20/09 12/16/12 1/2/11 1/3/10	CINCINNATI SAN DIEGO  ECEPTIONS - Regular So Opponent at Arizona at Tennessee at Indianapolis GREEN BAY at Dallas at Cleveland at Miami	3 7 eason (27) Lg 95t 82t 81t 60t 60 56t 54t	38 112 Result W L W W L W	12.7	19t	2	W
12/4/11 12/9/12 40+ YARD REDate 10/23/11 10/11/12 9/25/11 12/20/09 12/16/12 1/2/11 1/3/10 10/24/10	CINCINNATI SAN DIEGO  ECEPTIONS - Regular So Opponent at Arizona at Tennessee at Indianapolis GREEN BAY at Dallas at Cleveland at Miami at Miami	3 7 <b>Eason (27)</b> <b>Lg</b> 95t 82t 81t 60t 60 56t 54t 53t	38 112 Result W L W W L W W	12.7	19t	2	W
12/4/11 12/9/12 40+ YARD REDate 10/23/11 10/11/12 9/25/11 12/20/09 12/16/12 1/2/11 1/3/10 10/24/10 9/18/11	CINCINNATI SAN DIEGO  ECEPTIONS - Regular So Opponent at Arizona at Tennessee at Indianapolis GREEN BAY at Dallas at Cleveland at Miami at Miami SEATTLE	3 7 Peason (27) Lg 95t 82t 81t 60t 60 56t 54t 53t	38 112 Result W L W W L W W W	12.7	19t	2	W
12/4/11 12/9/12 40+ YARD REDate 10/23/11 10/11/12 9/25/11 12/20/09 12/16/12 1/2/11 1/3/10 10/24/10 9/18/11 11/21/10	CINCINNATI SAN DIEGO  ECEPTIONS - Regular So Opponent at Arizona at Tennessee at Indianapolis GREEN BAY at Dallas at Cleveland at Miami at Miami SEATTLE OAKLAND	3 7 Peason (27) Lg 95t 82t 81t 60t 60 56t 54t 53t 53	38 112 Result W L W W L W W W	12.7	19t	2	W
12/4/11 12/9/12 40+ YARD REDate 10/23/11 10/11/12 9/25/11 12/20/09 12/16/12 1/2/11 1/3/10 10/24/10 9/18/11 11/21/10 9/12/10	CINCINNATI SAN DIEGO  ECEPTIONS - Regular So Opponent at Arizona at Tennessee at Indianapolis GREEN BAY at Dallas at Cleveland at Miami at Miami SEATTLE OAKLAND ATLANTA	3 7 Peason (27) Lg 95t 82t 81t 60t 60 56t 54t 53t 53 52t 52	38 112 Result W L W W W W W W	12.7	19t	2	W
12/4/11 12/9/12 40+ YARD REDate 10/23/11 10/11/12 9/25/11 12/20/09 12/16/12 1/2/11 1/3/10 10/24/10 9/18/11 11/21/10 9/12/10 11/4/12	CINCINNATI SAN DIEGO  ECEPTIONS - Regular So Opponent at Arizona at Tennessee at Indianapolis GREEN BAY at Dallas at Cleveland at Miami at Miami SEATTLE OAKLAND ATLANTA at N.Y. Giants	3 7 Peason (27) Lg 95t 82t 81t 60t 60 56t 54t 53t 53 52t 52 51	38 112 Result W L W W W W W W	12.7	19t	2	W
12/4/11 12/9/12 40+ YARD REDate 10/23/11 10/11/12 9/25/11 12/20/09 12/16/12 1/2/11 1/3/10 9/18/11 11/21/10 9/12/10 11/4/12 9/27/09	CINCINNATI SAN DIEGO  ECEPTIONS - Regular So Opponent at Arizona at Tennessee at Indianapolis GREEN BAY at Dallas at Cleveland at Miami at Miami SEATTLE OAKLAND ATLANTA at N.Y. Giants at Cincinnati	3 7 Peason (27) Lg 95t 82t 81t 60t 60 56t 54t 53t 53 52t 52 51t 51	38 112 Result W L W W W W W W W	12.7	19t	2	W
12/4/11 12/9/12 40+ YARD REDate 10/23/11 10/11/12 9/25/11 12/20/09 12/16/12 1/2/11 1/3/10 9/18/11 11/21/10 9/12/10 11/4/12 9/27/09 10/17/10	CINCINNATI SAN DIEGO  ECEPTIONS - Regular So Opponent at Arizona at Tennessee at Indianapolis GREEN BAY at Dallas at Cleveland at Miami at Miami SEATTLE OAKLAND ATLANTA at N.Y. Giants at Cincinnati CLEVELAND	3 7 Peason (27) Lg 95t 82t 81t 60t 60 56t 54t 53t 53 52t 52 51t 51	38 112 Result W L W W W W W W W W	12.7	19t	2	W
12/4/11 12/9/12 40+ YARD REDate 10/23/11 10/11/12 9/25/11 12/20/09 12/16/12 1/2/11 1/3/10 9/18/11 11/21/10 9/12/10 11/4/12 9/27/09 10/17/10 10/16/11	CINCINNATI SAN DIEGO  ECEPTIONS - Regular So Opponent at Arizona at Tennessee at Indianapolis GREEN BAY at Dallas at Cleveland at Miami at Miami SEATTLE OAKLAND ATLANTA at N.Y. Giants at Cincinnati CLEVELAND JACKSONVILLE	3 7 Peason (27) Lg 95t 82t 81t 60t 60 56t 54t 53t 53 52t 52 51 50 48	38 112 Result W L W W W W W W W W W	12.7	19t	2	W
12/4/11 12/9/12 40+ YARD Ri Date 10/23/11 10/11/12 9/25/11 12/20/09 12/16/12 1/2/11 1/3/10 9/18/11 11/21/10 9/12/10 11/4/12 9/27/09 10/17/10 10/16/11 10/11/09	CINCINNATI SAN DIEGO  ECEPTIONS - Regular So Opponent at Arizona at Tennessee at Indianapolis GREEN BAY at Dallas at Cleveland at Miami at Miami SEATTLE OAKLAND ATLANTA at N.Y. Giants at Cincinnati CLEVELAND JACKSONVILLE at Detroit	3 7 Peason (27) Lg 95t 82t 81t 60t 60 56t 54t 53t 53 52t 52 51 50 48 47t	38 112  Result W L W W W W W W W W W W W W W W W W W	12.7	19t	2	W
12/4/11 12/9/12 40+ YARD REDate 10/23/11 10/11/12 9/25/11 12/20/09 12/16/12 1/2/11 1/3/10 9/18/11 11/21/10 9/12/10 11/4/12 9/27/09 10/17/10 10/16/11 10/11/09 12/24/11	CINCINNATI SAN DIEGO  ECEPTIONS - Regular So Opponent at Arizona at Tennessee at Indianapolis GREEN BAY at Dallas at Cleveland at Miami at Miami SEATTLE OAKLAND ATLANTA at N.Y. Giants at Cincinnati CLEVELAND JACKSONVILLE at Detroit ST. LOUIS	3 7 Peason (27) Lg 95t 82t 81t 60t 60 56t 54t 53t 53 52t 52 51t 51 50 48 47t 46	38 112  Result W L W W W W W W W W W W W W W W W W W	12.7	19t	2	W
12/4/11 12/9/12 40+ YARD REDate 10/23/11 10/11/12 9/25/11 12/20/09 12/16/12 1/2/11 1/3/10 9/18/11 11/21/10 9/12/10 11/4/12 9/27/09 10/17/10 10/16/11 10/11/09 12/24/11 9/26/10	CINCINNATI SAN DIEGO  ECEPTIONS - Regular So Opponent at Arizona at Tennessee at Indianapolis GREEN BAY at Dallas at Cleveland at Miami at Miami SEATTLE OAKLAND ATLANTA at N.Y. Giants at Cincinnati CLEVELAND JACKSONVILLE at Detroit ST. LOUIS at Tampa Bay	3 7 Peason (27) Lg 95t 82t 81t 60t 60 56t 54t 53t 53 52t 52 51t 51 50 48 47t 46	38 112  Result W L W W W W W W W W W W W W W W W W W	12.7	19t	2	W
12/4/11 12/9/12 40+ YARD Ri Date 10/23/11 10/11/12 9/25/11 12/20/09 12/16/12 1/2/11 1/3/10 9/18/11 11/21/10 9/12/10 11/4/12 9/27/09 10/17/10 10/16/11 10/11/09 12/24/11 9/26/10 12/27/09	CINCINNATI SAN DIEGO  ECEPTIONS - Regular So Opponent at Arizona at Tennessee at Indianapolis GREEN BAY at Dallas at Cleveland at Miami at Miami SEATTLE OAKLAND ATLANTA at N.Y. Giants at Cincinnati CLEVELAND JACKSONVILLE at Detroit ST. LOUIS at Tampa Bay BALTIMORE	3 7 Peason (27) Lg 95t 82t 81t 60t 60 56t 54t 53t 53 52t 52 51t 51 50 48 47t 46 46t 45	38 112  Result W L W W W W W W W W W W W W W W W W W	12.7	19t	2	W
12/4/11 12/9/12 40+ YARD Ri Date 10/23/11 10/11/12 9/25/11 12/20/09 12/16/12 1/2/11 1/3/10 9/18/11 11/21/10 9/12/10 11/4/12 9/27/09 10/17/10 10/16/11 10/11/09 12/24/11 9/26/10 12/27/09 12/23/10	CINCINNATI SAN DIEGO  ECEPTIONS - Regular So Opponent at Arizona at Tennessee at Indianapolis GREEN BAY at Dallas at Cleveland at Miami at Miami SEATTLE OAKLAND ATLANTA at N.Y. Giants at Cincinnati CLEVELAND JACKSONVILLE at Detroit ST. LOUIS at Tampa Bay BALTIMORE CAROLINA	3 7 Peason (27) Lg 95t 82t 81t 60t 60 56t 54t 53t 53 52t 52 51t 51 50 48 47t 46 46t 45 43t	38 112  Result W L W W W W W W W W W W W W W W W W W	12.7	19t	2	W
12/4/11 12/9/12 40+ YARD Ri Date 10/23/11 10/11/12 9/25/11 12/20/09 12/16/12 1/2/11 1/3/10 9/18/11 11/21/10 9/12/10 11/4/12 9/27/09 10/17/10 10/16/11 10/11/09 12/24/11 9/26/10 12/27/09 12/23/10 1/2/11	CINCINNATI SAN DIEGO  ECEPTIONS - Regular Some opponent at Arizona at Tennessee at Indianapolis GREEN BAY at Dallas at Cleveland at Miami at Miami SEATTLE OAKLAND ATLANTA at N.Y. Giants at Cincinnati CLEVELAND JACKSONVILLE at Detroit ST. LOUIS at Tampa Bay BALTIMORE CAROLINA at Cleveland	3 7 Peason (27) Lg 95t 82t 81t 60t 60 56t 54t 53t 53 52t 52 51t 51 50 48 47t 46 46t 45 43t 41	38 112  Result W U W W W W W W W W W W W W W W W W W	12.7	19t	2	W
12/4/11 12/9/12 40+ YARD REDate 10/23/11 10/11/12 9/25/11 12/20/09 12/16/12 1/2/11 1/3/10 9/18/11 11/21/10 9/12/10 11/4/12 9/27/09 10/17/10 10/16/11 10/11/09 12/24/11 9/26/10 12/27/09 12/23/10 1/2/11 9/26/10	CINCINNATI SAN DIEGO  ECEPTIONS - Regular Some opponent at Arizona at Tennessee at Indianapolis GREEN BAY at Dallas at Cleveland at Miami at Miami SEATTLE OAKLAND ATLANTA at N.Y. Giants at Cincinnati CLEVELAND JACKSONVILLE at Detroit ST. LOUIS at Tampa Bay BALTIMORE CAROLINA at Cleveland at Tampa Bay	3 7 Peason (27) Lg 95t 82t 81t 60t 60 56t 54t 53t 53 52t 52 51t 51 50 48 47t 46 46t 45 43t 41	38 112  Result W U W W W W W W W W W W W W W W W W W	12.7	19t	2	W
12/4/11 12/9/12 40+ YARD Ri Date 10/23/11 10/11/12 9/25/11 12/20/09 12/16/12 1/2/11 1/3/10 9/18/11 11/21/10 9/12/10 11/4/12 9/27/09 10/17/10 10/16/11 10/11/09 12/24/11 9/26/10 12/27/09 12/23/10 1/2/11 9/26/10 12/9/12	CINCINNATI SAN DIEGO  ECEPTIONS - Regular Some opponent at Arizona at Tennessee at Indianapolis GREEN BAY at Dallas at Cleveland at Miami at Miami SEATTLE OAKLAND ATLANTA at N.Y. Giants at Cincinnati CLEVELAND JACKSONVILLE at Detroit ST. LOUIS at Tampa Bay BALTIMORE CAROLINA at Cleveland at Tampa Bay SAN DIEGO	3 7 Peason (27) Lg 95t 82t 81t 60t 60 56t 54t 53t 53 52t 52 51t 51 50 48 47t 46 46t 45 43t 41 41t 40t	38 112  Result W L W W W W W W W W W W W W W W W W W	12.7	19t	2	W
12/4/11 12/9/12 40+ YARD Ri Date 10/23/11 10/11/12 9/25/11 12/20/09 12/16/12 1/2/11 1/3/10 9/18/11 11/21/10 9/12/10 11/4/12 9/27/09 10/17/10 10/16/11 10/11/09 12/24/11 9/26/10 12/27/09 12/23/10 1/2/11 9/26/10 12/9/12 10/9/11	CINCINNATI SAN DIEGO  ECEPTIONS - Regular Some opponent at Arizona at Tennessee at Indianapolis GREEN BAY at Dallas at Cleveland at Miami at Miami SEATTLE OAKLAND ATLANTA at N.Y. Giants at Cincinnati CLEVELAND JACKSONVILLE at Detroit ST. LOUIS at Tampa Bay BALTIMORE CAROLINA at Cleveland at Tampa Bay SAN DIEGO TENNESSEE	3 7 Peason (27) Lg 95t 82t 81t 60t 60 56t 54t 53t 53 52t 52 51t 51 50 48 47t 46 46t 45 43t 41 41t 40t 40t	38 112  Result W U W W W W W W W W W W W W W W W W W	12.7	19t	2	W
12/4/11 12/9/12 40+ YARD Ri Date 10/23/11 10/11/12 9/25/11 12/20/09 12/16/12 1/2/11 1/3/10 9/18/11 11/21/10 9/12/10 11/4/12 9/27/09 10/17/10 10/16/11 10/11/09 12/24/11 9/26/10 12/27/09 12/23/10 1/2/11 9/26/10 12/9/12	CINCINNATI SAN DIEGO  ECEPTIONS - Regular Some opponent at Arizona at Tennessee at Indianapolis GREEN BAY at Dallas at Cleveland at Miami at Miami SEATTLE OAKLAND ATLANTA at N.Y. Giants at Cincinnati CLEVELAND JACKSONVILLE at Detroit ST. LOUIS at Tampa Bay BALTIMORE CAROLINA at Cleveland at Tampa Bay SAN DIEGO	3 7 Peason (27) Lg 95t 82t 81t 60t 60 56t 54t 53t 53 52t 52 51t 51 50 48 47t 46 46t 45 43t 41 41t 40t	38 112  Result W L W W W W W W W W W W W W W W W W W	12.7	19t	2	W

12/23/10	CAROLINA	40	W				
	MORE RECEPTIONS - Reg						
Date	Opponent	Rec	Yds	Avg	Lg	TD	Result
9/27/09	at Cincinnati	7	102	14.6	51	0	L
11/14/10	NEW ENGLAND	8	136	17.0	33t	2	L
12/19/10	N.Y. JETS	7	102	14.6	23	0	L
9/11/11	at Baltimore	8	107	13.4	26	0	L
9/18/11	SEATTLE	8	126	15.8	53	1	W
10/30/11	NEW ENGLAND	7	70	10.0	16	0	W
9/23/12	at Oakland	8	123	15.4	22t	1	Ľ
		8	52		12	0	W
10/21/12	at Cincinnati			6.5			
10/28/12	WASHINGTON	7	62	8.9	14	0	W
12/9/12	SAN DIEGO	7	112	16.0	40t	2	L
	MORE RECEPTIONS - Pos						
Date	Opponent	Rec	Yds	Avg	Lg	TD	Result
2/6/11	vs. Green Bay	9	89	9.9	25t	1	L
WR A	ntonio Browr	<u>1</u>					
	AMES - Regular Season (3		_	_			
Date	Opponent	Yds	Rec	Avg	Lg	TD	Result
10/23/11	at Arizona	102	7	14.6	20	0	W
11/6/11	BALTIMORE	109	5	21.8	32	0	L
12/8/11	CLEVELAND	151	5	30.2	79t	1	W
40+ YARD R	ECEPTIONS - Regular Sea	son (4)					
Date	Opponent	Lg	Result				
12/8/11	CLEVELAND	79t	W				
12/4/11	CINCINNATI	45	W				
1/1/12	at Cleveland	40	W				
12/23/12	CINCINNATI	60	L				
40+ YARD R	ECEPTIONS - Postseasor	າ (1)					
	_ ·						
Date	Opponent	Lg	Result				
<b>Date</b> 1/15/11	Opponent BALTIMORE	<b>Lg</b> 79t	Result W				
1/15/11	BALTIMORE	79t	W				
1/15/11 <b>SEVEN OR I</b>	BÄLTIMORE MORE RECEPTIONS - Reg	79t ular Season (7	W 7)	Ανα	Ια	TD	Result
1/15/11 SEVEN OR I	BÄLTIMORE  MORE RECEPTIONS - Reg  Opponent	79t ular Season (7 Rec	W 7) Yds	<b>Avg</b> 14 6	<b>Lg</b> 20	TD 0	Result W
1/15/11  SEVEN OR N  Date  10/23/11	BÀLTIMORE  MORE RECEPTIONS - Reg  Opponent  at Arizona	79t ular Season (7 Rec 7	W 7) Yds 102	14.6	20	0	W
1/15/11  SEVEN OR N  Date 10/23/11 10/30/11	BALTIMORE  MORE RECEPTIONS - Reg  Opponent  at Arizona  NEW ENGLAND	79t ular Season (7 Rec 7 9	W  7)  Yds  102  67	14.6 7.4	20 19	0 1	W W
1/15/11 SEVEN OR N Date 10/23/11 10/30/11 9/16/12	BALTIMORE  MORE RECEPTIONS - Reg Opponent at Arizona NEW ENGLAND NEW YORK JETS	79t ular Season (7 Rec 7 9 7	W  Yds 102 67 79	14.6 7.4 11.3	20 19 25	0 1 0	W W W
1/15/11 SEVEN OR N Date 10/23/11 10/30/11 9/16/12 9/23/12	BALTIMORE  MORE RECEPTIONS - Reg Opponent at Arizona NEW ENGLAND NEW YORK JETS at Oakland	79t ular Season (7 Rec 7 9 7 7	W  Yds 102 67 79 87	14.6 7.4 11.3 12.4	20 19 25 20	0 1 0 1	W W W L
1/15/11 SEVEN OR I Date 10/23/11 10/30/11 9/16/12 9/23/12 10/7/12	BALTIMORE  MORE RECEPTIONS - Reg Opponent at Arizona NEW ENGLAND NEW YORK JETS at Oakland PHILADELPHIA	79t ular Season (7 Rec 7 9 7 7 7	W  Yds 102 67 79 87 86	14.6 7.4 11.3 12.4 12.3	20 19 25 20 20	0 1 0 1	W W W L
1/15/11 SEVEN OR N Date 10/23/11 10/30/11 9/16/12 9/23/12 10/7/12 10/21/12	BALTIMORE  MORE RECEPTIONS - Reg Opponent at Arizona NEW ENGLAND NEW YORK JETS at Oakland PHILADELPHIA at Cincinnati	79t  ular Season (7  Rec 7 9 7 7 7 7	W  Yds 102 67 79 87 86 96	14.6 7.4 11.3 12.4 12.3 13.7	20 19 25 20 20 23	0 1 0 1 0 0	W W W L
1/15/11 SEVEN OR I Date 10/23/11 10/30/11 9/16/12 9/23/12 10/7/12	BALTIMORE  MORE RECEPTIONS - Reg Opponent at Arizona NEW ENGLAND NEW YORK JETS at Oakland PHILADELPHIA	79t ular Season (7 Rec 7 9 7 7 7	W  Yds 102 67 79 87 86	14.6 7.4 11.3 12.4 12.3	20 19 25 20 20	0 1 0 1	W W W L
1/15/11 SEVEN OR I Date 10/23/11 10/30/11 9/16/12 9/23/12 10/7/12 10/21/12 12/16/12	BALTIMORE  WORE RECEPTIONS - Reg Opponent at Arizona NEW ENGLAND NEW YORK JETS at Oakland PHILADELPHIA at Cincinnati at Dallas	79t  ular Season (7  Rec	W  Yds 102 67 79 87 86 96	14.6 7.4 11.3 12.4 12.3 13.7	20 19 25 20 20 23	0 1 0 1 0 0	W W W L W
1/15/11  SEVEN OR INDate 10/23/11 10/30/11 9/16/12 9/23/12 10/7/12 10/21/12 12/16/12  KICKOFF RE	BALTIMORE  MORE RECEPTIONS - Reg Opponent at Arizona NEW ENGLAND NEW YORK JETS at Oakland PHILADELPHIA at Cincinnati at Dallas  ETURNS OF 30+ YARDS (1	79t  ular Season (7  Rec	Yds 102 67 79 87 86 96 76	14.6 7.4 11.3 12.4 12.3 13.7 9.5	20 19 25 20 20 23 18	0 1 0 1 0 0	W W W L W W
1/15/11  SEVEN OR IN Date 10/23/11 10/30/11 9/16/12 9/23/12 10/7/12 10/21/12 12/16/12  KICKOFF REDate	BALTIMORE  MORE RECEPTIONS - Reg Opponent at Arizona NEW ENGLAND NEW YORK JETS at Oakland PHILADELPHIA at Cincinnati at Dallas  ETURNS OF 30+ YARDS (1	79t  ular Season (7  Rec	7) Yds 102 67 79 87 86 96 76	14.6 7.4 11.3 12.4 12.3 13.7 9.5	20 19 25 20 20 23 18	0 1 0 1 0 0 1	W W U L W U L W T D D D D D D D D D D D D D D D D D D
1/15/11  SEVEN OR N Date 10/23/11 10/30/11 9/16/12 9/23/12 10/7/12 10/21/12 12/16/12  KICKOFF RE Date 9/19/10	BALTIMORE  MORE RECEPTIONS - Reg Opponent at Arizona NEW ENGLAND NEW YORK JETS at Oakland PHILADELPHIA at Cincinnati at Dallas  ETURNS OF 30+ YARDS (1 Opponent at Tennessee	79t  ular Season (7  Rec	W 7) Yds 102 67 79 87 86 96 76	14.6 7.4 11.3 12.4 12.3 13.7 9.5 Yard Line R	20 19 25 20 20 23 18	0 1 0 1 0 0 1 <b>Result of E</b> Touchdown	W W W L W W L
1/15/11  SEVEN OR N Date 10/23/11 10/30/11 9/16/12 9/23/12 10/7/12 10/21/12 12/16/12  KICKOFF RE Date 9/19/10 10/9/11	BALTIMORE  MORE RECEPTIONS - Reg Opponent at Arizona NEW ENGLAND NEW YORK JETS at Oakland PHILADELPHIA at Cincinnati at Dallas  ETURNS OF 30+ YARDS (1 Opponent at Tennessee TENNESSEE	79t  ular Season (7  Rec	Yds 102 67 79 87 86 96 76 Yards 89t 52	14.6 7.4 11.3 12.4 12.3 13.7 9.5 Yard Line R	20 19 25 20 20 23 18 eturned to	0 1 0 1 0 0 1 <b>Result of E</b> Touchdown	W W W L W W L nsuing Drive (0-0; 0:14) (10-50; 5:17)
1/15/11  SEVEN OR N Date 10/23/11 10/30/11 9/16/12 9/23/12 10/7/12 10/21/12 12/16/12  KICKOFF RE Date 9/19/10 10/9/11 9/11/11	BALTIMORE  WORE RECEPTIONS - Reg Opponent at Arizona NEW ENGLAND NEW YORK JETS at Oakland PHILADELPHIA at Cincinnati at Dallas  ETURNS OF 30+ YARDS (1 Opponent at Tennessee TENNESSEE at Baltimore	79t  ular Season (7  Rec	Yds 102 67 79 87 86 96 76  Yards 89t 52 41	14.6 7.4 11.3 12.4 12.3 13.7 9.5 Yard Line R	20 19 25 20 20 23 18 eturned to	0 1 0 1 0 0 1 <b>Result of E</b> Touchdown Touchdown	W W W L W W L nsuing Drive (0-0; 0:14) (10-50; 5:17) (10-68; 6:26)
1/15/11  SEVEN OR N Date 10/23/11 10/30/11 9/16/12 9/23/12 10/7/12 10/21/12 12/16/12  KICKOFF RE Date 9/19/10 10/9/11	BALTIMORE  MORE RECEPTIONS - Reg Opponent at Arizona NEW ENGLAND NEW YORK JETS at Oakland PHILADELPHIA at Cincinnati at Dallas  ETURNS OF 30+ YARDS (1 Opponent at Tennessee TENNESSEE	79t  ular Season (7  Rec	Yds 102 67 79 87 86 96 76 Yards 89t 52	14.6 7.4 11.3 12.4 12.3 13.7 9.5 Yard Line R	20 19 25 20 20 23 18 eturned to	0 1 0 1 0 0 1 <b>Result of E</b> Touchdown	W W W L W W L nsuing Drive (0-0; 0:14) (10-50; 5:17) (10-68; 6:26)
1/15/11  SEVEN OR N Date 10/23/11 10/30/11 9/16/12 9/23/12 10/7/12 10/21/12 12/16/12  KICKOFF RE Date 9/19/10 10/9/11 9/11/11	BALTIMORE  WORE RECEPTIONS - Reg Opponent at Arizona NEW ENGLAND NEW YORK JETS at Oakland PHILADELPHIA at Cincinnati at Dallas  ETURNS OF 30+ YARDS (1 Opponent at Tennessee TENNESSEE at Baltimore	79t  ular Season (7  Rec	Yds 102 67 79 87 86 96 76  Yards 89t 52 41	14.6 7.4 11.3 12.4 12.3 13.7 9.5 Yard Line R	20 19 25 20 20 23 18 <b>eturned to</b> - 50 32	0 1 0 1 0 1 1 0 1  Result of E Touchdown Touchdown Touchdown Interception	W W W L W W L nsuing Drive (0-0; 0:14) (10-50; 5:17) (10-68; 6:26)
1/15/11  SEVEN OR N Date 10/23/11 10/30/11 9/16/12 9/23/12 10/7/12 10/21/12 12/16/12  KICKOFF RE Date 9/19/10 10/9/11 9/11/11 12/19/11 10/31/11	BALTIMORE  MORE RECEPTIONS - Reg Opponent at Arizona NEW ENGLAND NEW YORK JETS at Oakland PHILADELPHIA at Cincinnati at Dallas  ETURNS OF 30+ YARDS (1 Opponent at Tennessee TENNESSEE at Baltimore at San Francisco NEW ENGLAND	79t  ular Season (7  Rec	Yds 102 67 79 87 86 96 76  Yards 89t 52 41 36 34	14.6 7.4 11.3 12.4 12.3 13.7 9.5 Yard Line R	20 19 25 20 20 23 18 <b>eturned to</b> 50 32 30 32	0 1 0 1 0 1 1 0 1  Result of E Touchdown Touchdown Touchdown Interception Touchdown	W W W L W W L nsuing Drive (0-0; 0:14) (10-50; 5:17) (10-68; 6:26)
1/15/11  SEVEN OR N Date 10/23/11 10/30/11 9/16/12 9/23/12 10/7/12 10/21/12 12/16/12  KICKOFF RE Date 9/19/10 10/9/11 9/11/11 12/19/11 10/31/11 10/16/11	BALTIMORE  WORE RECEPTIONS - Reg Opponent at Arizona NEW ENGLAND NEW YORK JETS at Oakland PHILADELPHIA at Cincinnati at Dallas  ETURNS OF 30+ YARDS (1 Opponent at Tennessee TENNESSEE at Baltimore at San Francisco NEW ENGLAND JACKSONVILLE	79t  ular Season (7  Rec	Yds 102 67 79 87 86 96 76 Yards 89t 52 41 36	14.6 7.4 11.3 12.4 12.3 13.7 9.5 Yard Line R PIT PIT PIT PIT	20 19 25 20 20 23 18 <b>eturned to</b> - 50 32 30 32 25	0 1 0 1 0 1 1 0 1 Tesult of E Touchdown Touchdown Touchdown Interception Touchdown Punt	W W W L W W L nsuing Drive (0-0; 0:14) (10-50; 5:17) (10-68; 6:26)
1/15/11  SEVEN OR N Date 10/23/11 10/30/11 9/16/12 9/23/12 10/7/12 10/21/12 12/16/12  KICKOFF RE Date 9/19/10 10/9/11 9/11/11 12/19/11 10/31/11 10/16/11 10/9/11	BALTIMORE  WORE RECEPTIONS - Reg Opponent at Arizona NEW ENGLAND NEW YORK JETS at Oakland PHILADELPHIA at Cincinnati at Dallas  ETURNS OF 30+ YARDS (1 Opponent at Tennessee TENNESSEE at Baltimore at San Francisco NEW ENGLAND JACKSONVILLE TENNESSEE	79t  ular Season (7 Rec 7 9 7 7 7 7 8	Yds 102 67 79 87 86 96 76  Yards 89t 52 41 36 34 34 31	14.6 7.4 11.3 12.4 12.3 13.7 9.5 Yard Line R	20 19 25 20 20 23 18 <b>eturned to</b> - 50 32 30 32 25 23	0 1 0 1 0 1 1 0 1  Result of E Touchdown Touchdown Touchdown Interception Touchdown Punt Punt	W W W L W W L nsuing Drive (0-0; 0:14) (10-50; 5:17) (10-68; 6:26)
1/15/11  SEVEN OR N Date 10/23/11 10/30/11 9/16/12 9/23/12 10/7/12 10/21/12 12/16/12  KICKOFF RE Date 9/19/10 10/9/11 9/11/11 12/19/11 10/31/11 10/16/11 10/9/11 9/11/11	BALTIMORE  MORE RECEPTIONS - Reg Opponent at Arizona NEW ENGLAND NEW YORK JETS at Oakland PHILADELPHIA at Cincinnati at Dallas  ETURNS OF 30+ YARDS (1 Opponent at Tennessee TENNESSEE at Baltimore at San Francisco NEW ENGLAND JACKSONVILLE TENNESSEE at Baltimore	79t  ular Season (7 Rec 7 9 7 7 7 7 8	Yds 102 67 79 87 86 96 76  Yards 89t 52 41 36 34 34 31 31	14.6 7.4 11.3 12.4 12.3 13.7 9.5 Yard Line R PIT PIT PIT PIT PIT PIT PIT	20 19 25 20 20 23 18 <b>eturned to</b> - 50 32 30 32 25 23 27	0 1 0 1 0 1 1 0 1  Result of E Touchdown Touchdown Touchdown Interception Touchdown Punt Punt Punt	W W W L W W L nsuing Drive (0-0; 0:14) (10-50; 5:17) (10-68; 6:26)
1/15/11  SEVEN OR N Date 10/23/11 10/30/11 9/16/12 9/23/12 10/7/12 10/21/12 12/16/12  KICKOFF RE Date 9/19/10 10/9/11 9/11/11 12/19/11 10/31/11 10/16/11 10/9/11 9/11/11	BALTIMORE  MORE RECEPTIONS - Reg Opponent at Arizona NEW ENGLAND NEW YORK JETS at Oakland PHILADELPHIA at Cincinnati at Dallas  ETURNS OF 30+ YARDS (1 Opponent at Tennessee TENNESSEE at Baltimore at San Francisco NEW ENGLAND JACKSONVILLE TENNESSEE at Baltimore at Baltimore at Baltimore at Baltimore at Baltimore at Baltimore	79t  ular Season (7 Rec 7 9 7 7 7 7 8	Yds 102 67 79 87 86 96 76  Yards 89t 52 41 36 34 34 31 31	14.6 7.4 11.3 12.4 12.3 13.7 9.5 Yard Line R PIT PIT PIT PIT PIT PIT PIT PIT	20 19 25 20 20 23 18 <b>eturned to</b> - 50 32 30 32 25 23 27 24	0 1 0 1 0 1 1 0 1  Result of E Touchdown Touchdown Touchdown Interception Touchdown Punt Punt Punt Fumble	W W W L W W L nsuing Drive (0-0; 0:14) (10-50; 5:17) (10-68; 6:26) (11-68; 5:52)
1/15/11  SEVEN OR N Date 10/23/11 10/30/11 9/16/12 9/23/12 10/7/12 10/21/12 12/16/12  KICKOFF RE Date 9/19/10 10/9/11 9/11/11 12/19/11 10/31/11 10/16/11 10/9/11 9/11/11 11 11 11 11 11 11 11 11 11 11 11	BALTIMORE  MORE RECEPTIONS - Reg Opponent at Arizona NEW ENGLAND NEW YORK JETS at Oakland PHILADELPHIA at Cincinnati at Dallas  ETURNS OF 30+ YARDS (1 Opponent at Tennessee TENNESSEE at Baltimore at San Francisco NEW ENGLAND JACKSONVILLE TENNESSEE at Baltimore	79t  ular Season (7 Rec 7 9 7 7 7 7 8	Yads 102 67 79 87 86 96 76  Yards 89t 52 41 36 34 34 31 31 31 31	14.6 7.4 11.3 12.4 12.3 13.7 9.5 Yard Line R PIT PIT PIT PIT PIT PIT PIT PIT PIT	20 19 25 20 20 23 18 <b>eturned to</b> - 50 32 30 32 25 23 27 24 27	0 1 0 1 0 1 1 0 1  Result of E Touchdown Touchdown Touchdown Interception Touchdown Punt Punt Punt Punt Fumble Suisham 49	W W W L W W L msuing Drive (0-0; 0:14) (10-50; 5:17) (10-68; 6:26) (11-68; 5:52)
1/15/11  SEVEN OR N Date 10/23/11 10/30/11 9/16/12 9/23/12 10/7/12 10/21/12 12/16/12  KICKOFF RE Date 9/19/10 10/9/11 9/11/11 12/19/11 10/16/11 10/9/11 9/11/11 11/16/11 10/9/11 9/11/11 11/1/11 11/11 11/11 11/11 11/11 11/11 11/11 11/11 11/11 11/11 11/11 11/11 11/11	BALTIMORE  WORE RECEPTIONS - Reg Opponent at Arizona NEW ENGLAND NEW YORK JETS at Oakland PHILADELPHIA at Cincinnati at Dallas  ETURNS OF 30+ YARDS (1 Opponent at Tennessee TENNESSEE at Baltimore at San Francisco NEW ENGLAND JACKSONVILLE TENNESSEE at Baltimore at Baltimore at Baltimore at Baltimore at Baltimore at Baltimore st. LOUIS at Arizona	79t  ular Season (7 Rec 7 9 7 7 7 7 8	Yds 102 67 79 87 86 96 76  Yards 89t 52 41 36 34 34 31 31	14.6 7.4 11.3 12.4 12.3 13.7 9.5 Yard Line R PIT PIT PIT PIT PIT PIT PIT PIT	20 19 25 20 20 23 18 <b>eturned to</b> - 50 32 30 32 25 23 27 24 27	0 1 0 1 0 1 1 0 1  Result of E Touchdown Touchdown Touchdown Interception Touchdown Punt Punt Punt Punt Fumble Suisham 49	W W W L W W L nsuing Drive (0-0; 0:14) (10-50; 5:17) (10-68; 6:26) (11-68; 5:52)
1/15/11  SEVEN OR INDate 10/23/11 10/30/11 9/16/12 9/23/12 10/7/12 10/21/12 12/16/12  KICKOFF REDate 9/19/10 10/9/11 9/11/11 12/19/11 10/31/11 10/16/11 10/9/11 9/11/11 11/10/23/11  PUNT RETU	BALTIMORE  MORE RECEPTIONS - Reg Opponent at Arizona NEW ENGLAND NEW YORK JETS at Oakland PHILADELPHIA at Cincinnati at Dallas  ETURNS OF 30+ YARDS (1 Opponent at Tennessee TENNESSEE at Baltimore at San Francisco NEW ENGLAND JACKSONVILLE TENNESSEE at Baltimore at Arizona	79t  ular Season (7 Rec 7 9 7 7 7 8	Yds 102 67 79 87 86 96 76  Yards 89t 52 41 36 34 34 31 31 31 31 30 30	14.6 7.4 11.3 12.4 12.3 13.7 9.5 Yard Line R PIT	20 19 25 20 20 23 18 <b>Seturned to</b> - 50 32 30 32 25 23 27 24 27 25	0 1 0 1 0 1 0 1 Tesult of E Touchdown Touchdown Touchdown Interception Touchdown Punt Punt Punt Punt Fumble Suisham 49 Suisham 41	W W W L W W L Insuing Drive (0-0; 0:14) (10-50; 5:17) (10-68; 6:26) (11-68; 5:52) I-yd. FG (9-42; 5:41) -yd. FG (8-52; 1:20)
1/15/11  SEVEN OR INDate 10/23/11 10/30/11 9/16/12 9/23/12 10/7/12 10/21/12 12/16/12  KICKOFF REDate 9/19/10 10/9/11 9/11/11 12/19/11 10/31/11 10/16/11 10/9/11 9/11/11 12/24/11 10/23/11  PUNT RETUDate	BALTIMORE  MORE RECEPTIONS - Reg Opponent at Arizona NEW ENGLAND NEW YORK JETS at Oakland PHILADELPHIA at Cincinnati at Dallas  ETURNS OF 30+ YARDS (1 Opponent at Tennessee TENNESSEE at Baltimore at San Francisco NEW ENGLAND JACKSONVILLE TENNESSEE at Baltimore at Arizona  RNS OF 20+ YARDS (9) Opponent	79t  ular Season (7 Rec 7 9 7 7 7 8	Yds 102 67 79 87 86 96 76  Yards 89t 52 41 36 34 34 31 31 31 31 30 30	14.6 7.4 11.3 12.4 12.3 13.7 9.5  Yard Line R PIT	20 19 25 20 20 23 18 eturned to 50 32 30 32 25 23 27 24 27 25	0 1 0 1 0 1 0 1 The state of th	W W W L W W L Insuing Drive (0-0; 0:14) (10-50; 5:17) (10-68; 6:26) (11-68; 5:52) I-yd. FG (9-42; 5:41) -yd. FG (8-52; 1:20)
1/15/11  SEVEN OR INDate 10/23/11 10/30/11 9/16/12 9/23/12 10/7/12 10/21/12 12/16/12  KICKOFF REDate 9/19/10 10/9/11 9/11/11 12/19/11 10/31/11 10/16/11 10/9/11 9/11/11 12/24/11 10/23/11  PUNT RETUDate 12/4/11	BALTIMORE  MORE RECEPTIONS - Reg Opponent at Arizona NEW ENGLAND NEW YORK JETS at Oakland PHILADELPHIA at Cincinnati at Dallas  ETURNS OF 30+ YARDS (1 Opponent at Tennessee TENNESSEE at Baltimore at San Francisco NEW ENGLAND JACKSONVILLE TENNESSEE at Baltimore at Arizona  RNS OF 20+ YARDS (9) Opponent CINCINNATI	79t  ular Season (7 Rec 7 9 7 7 7 8	Yds 102 67 79 87 86 96 76  Yards 89t 52 41 36 34 34 31 31 31 30 30  Yards 60t	14.6 7.4 11.3 12.4 12.3 13.7 9.5  Yard Line R PIT	20 19 25 20 20 23 18 <b>Seturned to</b> 50 32 30 32 25 23 27 24 27 25	0 1 0 1 0 1 0 1 The state of th	W W W L W W L  nsuing Drive (0-0; 0:14) (10-50; 5:17) (10-68; 6:26) (11-68; 5:52)  -yd. FG (9-42; 5:41) -yd. FG (8-52; 1:20)  nsuing Drive (0-0; 0:17)
1/15/11  SEVEN OR INDate 10/23/11 10/30/11 9/16/12 9/23/12 10/7/12 10/21/12 12/16/12  KICKOFF REDate 9/19/10 10/9/11 10/31/11 10/16/11 10/9/11 9/11/11 12/24/11 10/23/11  PUNT RETUDate 12/4/11 9/18/11	BALTIMORE  MORE RECEPTIONS - Reg Opponent at Arizona NEW ENGLAND NEW YORK JETS at Oakland PHILADELPHIA at Cincinnati at Dallas  ETURNS OF 30+ YARDS (1 Opponent at Tennessee TENNESSEE at Baltimore at San Francisco NEW ENGLAND JACKSONVILLE TENNESSEE at Baltimore at Baltimore at Baltimore at Baltimore at Baltimore at Baltimore at Haltimore at Arizona  RNS OF 20+ YARDS (9) Opponent CINCINNATI SEATTLE	79t  ular Season (7 Rec 7 9 7 7 7 8	Yds 102 67 79 87 86 96 76  Yards 89t 52 41 36 34 34 31 31 31 30 30  Yards 60t 41	14.6 7.4 11.3 12.4 12.3 13.7 9.5  Yard Line R PIT	20 19 25 20 20 23 18 eturned to - 50 32 30 32 25 23 27 24 27 25	0 1 0 1 0 1 0 1 0 1 The state of Expression	W W W L W W L Insuing Drive (0-0; 0:14) (10-50; 5:17) (10-68; 6:26) (11-68; 5:52) I-yd. FG (9-42; 5:41) -yd. FG (8-52; 1:20)
1/15/11  SEVEN OR INDate 10/23/11 10/30/11 9/16/12 9/23/12 10/7/12 10/21/12 12/16/12  KICKOFF REDate 9/19/10 10/9/11 9/11/11 12/19/11 10/31/11 10/16/11 10/9/11 9/11/11 12/24/11 10/23/11  PUNT RETUDate 12/4/11 9/18/11 9/15/11	BALTIMORE  MORE RECEPTIONS - Reg Opponent at Arizona NEW ENGLAND NEW YORK JETS at Oakland PHILADELPHIA at Cincinnati at Dallas  ETURNS OF 30+ YARDS (1 Opponent at Tennessee TENNESSEE at Baltimore at San Francisco NEW ENGLAND JACKSONVILLE TENNESSEE at Baltimore at Baltimore at Baltimore at Baltimore at Baltimore at Baltimore at Haltimore at Arizona  RNS OF 20+ YARDS (9) Opponent CINCINNATI SEATTLE at Indianapolis	79t  ular Season (7 Rec 7 9 7 7 7 8	Yds 102 67 79 87 86 96 76  Yards 89t 52 41 36 34 34 31 31 31 30 30  Yards 60t 41 37	14.6 7.4 11.3 12.4 12.3 13.7 9.5  Yard Line R PIT	20 19 25 20 20 23 18 eturned to - 50 32 30 32 25 23 27 24 27 25	0 1 0 1 0 1 0 1 The state of th	W W W L W W L  nsuing Drive (0-0; 0:14) (10-50; 5:17) (10-68; 6:26) (11-68; 5:52)  -yd. FG (9-42; 5:41) -yd. FG (8-52; 1:20)  nsuing Drive (0-0; 0:17)
1/15/11  SEVEN OR INDate 10/23/11 10/30/11 9/16/12 9/23/12 10/7/12 10/21/12 12/16/12  KICKOFF REDate 9/19/10 10/9/11 10/31/11 10/16/11 10/9/11 9/11/11 12/24/11 10/23/11  PUNT RETU Date 12/4/11 9/18/11 9/15/11 10/2/11	BALTIMORE  MORE RECEPTIONS - Reg Opponent at Arizona NEW ENGLAND NEW YORK JETS at Oakland PHILADELPHIA at Cincinnati at Dallas  ETURNS OF 30+ YARDS (1 Opponent at Tennessee TENNESSEE at Baltimore at San Francisco NEW ENGLAND JACKSONVILLE TENNESSEE at Baltimore at Baltimore at Baltimore at Baltimore at Baltimore at Baltimore at Haltimore at Arizona  RNS OF 20+ YARDS (9) Opponent CINCINNATI SEATTLE	79t  ular Season (7 Rec 7 9 7 7 7 8	Yds 102 67 79 87 86 96 76  Yards 89t 52 41 36 34 34 31 31 31 30 30  Yards 60t 41 37 33	14.6 7.4 11.3 12.4 12.3 13.7 9.5  Yard Line R PIT	20 19 25 20 20 23 18 eturned to - 50 32 30 32 25 23 27 24 27 25	0 1 0 1 0 1 0 1 0 1  Result of E Touchdown Touchdown Touchdown Interception Touchdown Punt Punt Punt Punt Suisham 49 Suisham 41  Result of E Touchdown Touchdown Touchdown	W W W L W W L  nsuing Drive (0-0; 0:14) (10-50; 5:17) (10-68; 6:26) (11-68; 5:52)  -yd. FG (9-42; 5:41) -yd. FG (8-52; 1:20)  nsuing Drive (0-0; 0:17) (6-53; 2:40)
1/15/11  SEVEN OR INDate 10/23/11 10/30/11 9/16/12 9/23/12 10/7/12 10/21/12 12/16/12  KICKOFF REDate 9/19/10 10/9/11 9/11/11 12/19/11 10/31/11 10/16/11 10/9/11 9/11/11 12/24/11 10/23/11  PUNT RETUDate 12/4/11 9/18/11 9/15/11	BALTIMORE  MORE RECEPTIONS - Reg Opponent at Arizona NEW ENGLAND NEW YORK JETS at Oakland PHILADELPHIA at Cincinnati at Dallas  ETURNS OF 30+ YARDS (1 Opponent at Tennessee TENNESSEE at Baltimore at San Francisco NEW ENGLAND JACKSONVILLE TENNESSEE at Baltimore at Baltimore at Baltimore at Baltimore at Baltimore at Baltimore at Haltimore at Arizona  RNS OF 20+ YARDS (9) Opponent CINCINNATI SEATTLE at Indianapolis	79t  ular Season (7 Rec 7 9 7 7 7 8	Yds 102 67 79 87 86 96 76  Yards 89t 52 41 36 34 34 31 31 31 30 30  Yards 60t 41 37	14.6 7.4 11.3 12.4 12.3 13.7 9.5  Yard Line R PIT	20 19 25 20 20 23 18 eturned to - 50 32 30 32 25 23 27 24 27 25	0 1 0 1 0 1 0 1 0 1  Result of E Touchdown Touchdown Touchdown Interception Touchdown Punt Punt Punt Punt Suisham 49 Suisham 41  Result of E Touchdown Touchdown Touchdown	W W W L W W L  nsuing Drive (0-0; 0:14) (10-50; 5:17) (10-68; 6:26) (11-68; 5:52)  -yd. FG (9-42; 5:41) -yd. FG (8-52; 1:20)  nsuing Drive (0-0; 0:17)

12/16/12 9/25/11 9/19/10 11/21/10	at Dallas at Indianapolis at Tennessee OAKLAND	2 2	9 5 1 0	DAL PIT 3 TEN PIT 4	35 45	(Fumble o Punt Punt End of Half	n return)
WR Je	erricho Cotch	<u>ery</u>					
	AMES - Regular Season (8	3) Yds	Doo	A	1	TD	Decult
<b>Date</b> 9/17/06	Opponent NEW ENGLAND	121	<b>Rec</b> 6	<b>Avg</b> 20.2	<b>Lg</b> 71t	<b>TD</b> 1	Result L
11/26/06	HOUSTON	110	7	20.2 15.7	35	0	W
9/16/07	at Baltimore	165	7	23.6	50	0	L VV
9/30/07	at Buffalo	107	8	13.4	29	ő	Ĺ
12/9/07	CLEVELAND	119	6	19.8	32	Ö	Ĺ
12/23/07	at Tennessee	152	8	19.0	48	1	Ē
10/26/08	KANSAS CITY	102	9	11.3	24	0	W
9/27/09	TENNESSEE	108	8	13.5	46	1	W
Postseason	(2)						
1/7/07	at New England	100	4	25.0	77t	1	L
1/24/10	at Indianapolis	102	5	20.4	45	0	L
		• "					
	CHDOWN GAMES - Regula		V.I.	A		TD	D14
Date	Opponent ARIZONA	Rec 4	<b>Yds</b> 67	Avg	Lg 40t	TD	Result W
9/28/08	ARIZUNA	4	67	16.8	40t	2	VV
40+ YARD RI	ECEPTIONS - Regular Sea	son (14)					
Date	Opponent	Lg	Result				
9/17/06	NEW ENGLAND	-9 71t	L				
9/7/08	at Miami	56t	W				
11/1/09	MIAMI	53	L				
9/16/07	at Baltimore	50	L				
10/31/10	GREEN BAY	49	L				
12/23/07	at Tennessee	48	L				
11/13/08	at New England	46	W				
9/27/09	TENNESSEE	46	W				
1/1/06	BUFFALO	45	W				
9/20/09	NEW ENGLAND	45	W				
12/3/09	at Buffalo	45	W				
9/16/07	at Baltimore	44	L				
12/23/07	at Tennessee	41	L				
9/28/08	ARIZONA	40t	W				
40+ YARD RI	ECEPTIONS – Postseasor	(3)					
Date	Opponent	Lg	Result				
1/7/07	at New England	77t	L				
1/16/11	at New England	58	W				
1/24/10	at Indianapolis	45	Ľ				
	ļ.						
SEVEN OR N	MORE RECEPTIONS - Reg						
Date	Opponent	Rec	Yds	Avg	Lg	TD	Result
10/22/06	DETROIT	7	79	11.3	28	0	W
11/26/06	HOUSTON	7	110	15.7	35	0	W
12/3/06	at Green Bay	9	99	11.0	25	1	W
12/31/06	OAKLAND	7	53	7.6	14	0	W
9/16/07	at Buffalo	7	165	23.6	50	0	L
9/30/07 12/23/07	at Buffalo at Tennessee	8 8	107 152	13.4 19.0	29 48	0	L
12/23/07	at Tennessee KANSAS CITY	8 8	76	9.5	48 19	1 0	L W
9/22/08		8 10	76 76	9.5 7.6	19	0	vv L
10/12/08	at San Diego CINCINNATI	8	76 85	10.6	23	0	W
10/12/06	KANSAS CITY	9	00 102	11.3	23 24	0	W
9/27/09	TENNESSEE	8	102	13.5	46	1	W
5,2,700		J	.00	.0.0	10	•	**

# **DE Brett Keisel**

1.5 SACKS OR MORE - Regular Season (4)   Date   Opponent   Sacks   Yds. Lost   Result   12/24/06   at Cleveland   2.0   17.0   W   17/17/06   at Carolina   1.5   6.5   W   17/17/06   at Carolina   1.5   6.0   W   17/17/06   at Carolina   1.5   6.0   W   17/17/06   at Carolina   1.5   6.0   W   17/17/06   at Carolina   1.5   4.5   L   Carolina   1.5   L   Carolina   1.0   Carol						
Date	1.5 SACKS OF	MORF - Regular Season (	4)			
12/24/105   af Cleveland   2.0   17.0   W   12/17/106   at Carolina   1.5   6.5   W   12/17/106   at Carolina   1.5   6.5   W   11/19/109   at Deriver   2.0   6.0   W   10/16/11   JACKISONVIILE   2.0   16.0   W   12/23/12   CINCINNATI   1.5   4.5   L   L   L   L   L   L   L   L   L				:	Yde I net	Result
12/17/06   at Carolina   1.5   6.5   W   11/9/09   at Denver   2.0   6.0   W   W   11/12/12   KANSAS CITY   2.0   6.0   W   W   W   W   W   W   W   W   W		• • • • • • • • • • • • • • • • • • • •		•		
11/909   at Denver						
10/16/11   JACKSONVILLE						
11/12/12						
1.5 SACKS OR MORE - Postseason (1)   Date						
1.5 SACKS OR MORE - Postseason (1)						
Date   Opponent   at Denver   2.0   10.0   W   W	12/23/12	CINCININATI	1.5		4.5	L
1/22/06	1.5 SACKS OR	MORE – Postseason (1)				
LB LaMarr Woodley	Date	Opponent	Sacks	;	Yds. Lost	Result
1.5 SACKS OR MORE - Regular Season (16)   Date	1/22/06	at Denver	2.0		10.0	W
Date (9/29/08)         Opponent (9/29/08)         Sacks (1/20)         Yds. Lost (1/20)         Result (9/29/08)           9/29/08 (10/5/08)         BAL TIMORE (1.5)         1.5         19.0         W           10/5/08 (10/5/08)         at Jacksonville (2.0)         19.0         W           10/19/08 (11/5/08)         at Cincinnati (2.0)         12.0         W           11/3/08 (11/5/08)         at Washington (2.0)         13.0         W           11/19/09 (11/5/08)         at Cincinnati (2.0)         15.0         W           11/22/09 (11/5/09)         at Kansas City (2.0)         11.0         L           12/26/09 (11/5/09)         OAKLAND (2.0)         18.0         L           12/27/109 (11/5/10)         BAL TIMORE (2.0)         8.0         W           10/3/10 (11/5/10)         at Miami (2.0)         10.0         W           10/17/10 (11/5/10)         at Cincinnati (2.0)         16.0         W           11/8/10 (11/5/10)         at Cincinnati (2.0)         14.0         W           10/9/11/11         TENNESSEE (3.5)         9.5         W           10/16/11         JACKSONVILLE (2.0)         11.0         W           10/23/11 (3.0)         At Arizona (3.0)         W           1/5/09 (3.0)         <	LB LaM	<u>larr Woodley</u>				
9/29/08 BÅLTIMORE 1.5 19.0 W 10/5/08 at Jacksonville 2.0 19.0 W 10/19/08 at Cincinnati 2.0 12.0 W 11/3/08 at Washington 2.0 13.0 W 11/3/08 at Washington 2.0 15.0 W 11/3/08 at Washington 2.0 15.0 W 11/12/09 at Detroit 2.0 11.0 L 12/20/09 OAKLAND 2.0 11.0 L 12/27/09 BALTIMORE 2.0 8.0 W 1/3/10 at Miami 2.0 10.0 W 1/3/10 at Miami 2.0 10.0 W 1/3/10 at Cincinnati 2.0 10.0 W 1/3/10 at Cincinnati 2.0 16.0 W 1/3/10 at Cincinnati 2.0 16.0 W 1/3/10 at Cincinnati 2.0 16.0 W 1/2/12/10 CINCINNATI 2.0 14.0 W 1/2/12/10 CINCINNATI 2.0 14.0 W 10/9/11 TENNESSEE 1.5 9.5 W 10/16/11 JACKSONVILLE 2.0 11.0 W 10/23/11 at Arizona 2.0 15.0 W 10/30/11 NEW ENGLAND 2.0 15.0 W 10/30/11 NEW ENGLAND 2.0 15.0 W 1/3/10 BALTIMORE 2.0 19.0 L 1/5/08 JACKSONVILLE 2.0 19.0 L 1/5/08 JACKSONVILLE 2.0 19.0 L 1/18/09 BALTIMORE 2.0 19.0 W 1/18/09 BALTIMORE 2.0 3.0 W 1/18/09 BALTIMORE 3.0 W 1/18	1.5 SACKS OR	R MORE - Regular Season (				
10/5/08       at Jacksonville       2.0       19.0       W         10/19/08       at Cincinnati       2.0       12.0       W         11/3/08       at Washington       2.0       13.0       W         10/11/09       at Detroit       2.0       15.0       W         11/22/09       at Kansas City       2.0       11.0       L         12/06/09       OAKLAND       2.0       18.0       L         12/27/09       BALTIMORE       2.0       8.0       W         1/3/10       at Miami       2.0       10.0       W         1/3/10       at Miami       2.0       10.0       W         1/3/10       at Cincinnati       2.0       16.0       W         1/3/10       at Cincinnati       2.0       16.0       W         1/3/10       at Cincinnati       2.0       14.0       W         10/9/11       TENNESSEE       1.5       9.5       W         10/16/11       JACKSONVILLE       2.0       11.0       W         10/30/11       NEW ENGLAND       2.0       15.0       W         1.5 SACKS OR MORE - Postseason       Na       Na       L         1/11/09				<b>;</b>		
10/19/08         at Cincinnati         2.0         12.0         W           11/3/08         at Washington         2.0         13.0         W           11/2/08         at Washington         2.0         15.0         W           11/2/209         at Kansas City         2.0         11.0         L           12/06/09         OAKLAND         2.0         18.0         L           12/27/09         BALTIMORE         2.0         8.0         W           1/3/10         at Miami         2.0         10.0         W           1/3/10         at Miami         2.0         10.0         W           1/3/10         at Miami         2.0         10.0         W           1/18/10         at Cincinnati         2.0         16.0         W           11/8/10         at Cincinnati         2.0         14.0         W           10/9/11         TENNESSEE         1.5         9.5         W           10/16/11         JACKSONVILLE         2.0         11.0         W           10/23/11         at Arizona         2.0         21.0         W           1/5/08         JACKSONVILLE         2.0         19.0         L           1	9/29/08	BALTIMORE			19.0	
11/3/08       at Washington       2.0       13.0       W         10/11/09       at Detroit       2.0       15.0       W         11/22/09       at Kansas City       2.0       11.0       L         12/26/09       OAKLAND       2.0       18.0       L         12/27/09       BALTIMORE       2.0       8.0       W         1/3/10       at Miami       2.0       10.0       W         1/3/10       at Miami       2.0       10.0       W         1/3/10       at Cincinnati       2.0       16.0       W         1/3/10       at Cincinnati       2.0       16.0       W         1/18/10       at Cincinnati       2.0       14.0       W         1/12/10       CINCINNATI       2.0       14.0       W         10/39/11       TENNESSEE       1.5       9.5       W         10/16/11       JACKSONVILLE       2.0       11.0       W         10/23/11       at Arizona       2.0       15.0       W         1/5/08       JACKSONVILLE       2.0       19.0       L         1/11/09       SAN DIEGO       2.0       18.0       W         1/18/09 <t< td=""><td>10/5/08</td><td>at Jacksonville</td><td>2.0</td><td></td><td>19.0</td><td>W</td></t<>	10/5/08	at Jacksonville	2.0		19.0	W
10/11/09   at Detroit   2.0   15.0   W   11/22/09   at Kansas City   2.0   11.0   L   L   L   L   L   L   L   L   L	10/19/08	at Cincinnati	2.0		12.0	W
11/22/09       at Kansas City       2.0       11.0       L         12/06/09       OAKLAND       2.0       18.0       L         12/27/09       BALTIMORE       2.0       8.0       W         1/3/10       at Miami       2.0       10.0       W         10/17/10       CLEVELAND       1.5       9.0       W         11/8/10       at Cincinnati       2.0       16.0       W         12/12/10       CINCINNATI       2.0       14.0       W         10/9/11       TENNESSEE       1.5       9.5       W         10/9/11       TENNESSEE       1.5       9.5       W         10/16/11       JACKSONVILLE       2.0       11.0       W         10/23/11       at Arizona       2.0       15.0       W         10/30/11       NEW ENGLAND       2.0       21.0       W         1.5 SACKS OR MORE - Postseason       V       15.0       W         1/5/08       JACKSONVILLE       2.0       19.0       L         1/11/109       SAN DIEGO       2.0       18.0       W         1/18/09       BALTIMORE       2.0       9.0       W         2/1/09       vs. Arizona	11/3/08	at Washington	2.0		13.0	W
12/06/09	10/11/09	at Detroit	2.0		15.0	W
12/27/09       BALTIMORE       2.0       8.0       W         1/3/10       at Miami       2.0       10.0       W         10/17/10       CLEVELAND       1.5       9.0       W         11/8/10       at Cincinnati       2.0       16.0       W         12/12/10       CINCINNATI       2.0       14.0       W         10/9/11       TENNESSEE       1.5       9.5       W         10/16/11       JACKSONVILLE       2.0       11.0       W         10/23/11       at Arizona       2.0       15.0       W         10/30/11       NEW ENGLAND       2.0       21.0       W         1.5 SACKS OR MORE - Postseason       V       V       V       N         1/5/08       JACKSONVILLE       2.0       19.0       L         1/11/09       SAN DIEGO       2.0       18.0       W         1/11/09       SAN DIEGO       2.0       18.0       W         1/10/9       vs. Arizona       2.0       3.0       W         10 OR MORE TACKLES - Regular Season       V       A       Result         12/27/09       BALTIMORE       10       7       3       W	11/22/09	at Kansas City	2.0		11.0	L
1/3/10       at Miami       2.0       10.0       W         10/17/10       CLEVELAND       1.5       9.0       W         11/8/10       at Cincinnati       2.0       16.0       W         12/12/10       CINCINNATI       2.0       14.0       W         10/9/11       TENNESSEE       1.5       9.5       W         10/16/11       JACKSONVILLE       2.0       11.0       W         10/23/11       at Arizona       2.0       15.0       W         10/30/11       NEW ENGLAND       2.0       21.0       W         1.5 SACKS OR MORE - Postseason       V       V       N         Date       Opponent       Sacks       Yds. Lost       Result         1/5/08       JACKSONVILLE       2.0       19.0       L         1/11/09       SAN DIEGO       2.0       18.0       W         1/18/09       BALTIMORE       2.0       9.0       W         2/1/09       vs. Arizona       2.0       3.0       W         10 OR MORE TACKLES - Regular Season         Date       Opponent       Tackles       U       A       Result         1/2/27/09       BALTIMORE       10 <td>12/06/09</td> <td>OAKLAND</td> <td>2.0</td> <td></td> <td>18.0</td> <td>L</td>	12/06/09	OAKLAND	2.0		18.0	L
10/17/10         CLEVELAND         1.5         9.0         W           11/8/10         at Cincinnati         2.0         16.0         W           12/12/10         CINCINNATI         2.0         14.0         W           10/9/11         TENNESSEE         1.5         9.5         W           10/16/11         JACKSONVILLE         2.0         11.0         W           10/23/11         at Arizona         2.0         15.0         W           10/30/11         NEW ENGLAND         2.0         21.0         W           1.5 SACKS OR MORE - Postseason         V         V         L         Result           1/5/08         JACKSONVILLE         2.0         19.0         L           1/11/109         SAN DIEGO         2.0         18.0         W           1/18/09         BALTIMORE         2.0         9.0         W           2/1/09         vs. Arizona         2.0         3.0         W           10 OR MORE TACKLES - Regular Season         Date         Opponent         Tackles         U         A         Result           12/27/09         BALTIMORE         10         7         3         W	12/27/09	BALTIMORE	2.0		8.0	W
11/8/10       at Cincinnati       2.0       16.0       W         12/12/10       CINCINNATI       2.0       14.0       W         10/9/11       TENNESSEE       1.5       9.5       W         10/16/11       JACKSONVILLE       2.0       11.0       W         10/23/11       at Arizona       2.0       15.0       W         10/30/11       NEW ENGLAND       2.0       21.0       W         1.5 SACKS OR MORE - Postseason       V       V       V       L         1/5/08       JACKSONVILLE       2.0       19.0       L         1/11/09       SAN DIEGO       2.0       18.0       W         1/14/09       BALTIMORE       2.0       9.0       W         2/1/09       vs. Arizona       2.0       3.0       W         10 OR MORE TACKLES - Regular Season       Date       Opponent       Tackles       U       A       Result         12/27/09       BALTIMORE       10       7       3       W	1/3/10	at Miami	2.0		10.0	W
12/12/10         CINCINNATI         2.0         14.0         W           10/9/11         TENNESSEE         1.5         9.5         W           10/16/11         JACKSONVILLE         2.0         11.0         W           10/23/11         at Arizona         2.0         15.0         W           10/30/11         NEW ENGLAND         2.0         21.0         W           1.5 SACKS OR MORE - Postseason Date         Opponent         Sacks         Yds. Lost         Result           1/5/08         JACKSONVILLE         2.0         19.0         L           1/11/09         SAN DIEGO         2.0         18.0         W           1/18/09         BALTIMORE         2.0         9.0         W           2/1/09         vs. Arizona         2.0         3.0         W           10 OR MORE TACKLES - Regular Season Date         Opponent         Tackles         U         A         Result           12/27/09         BALTIMORE         10         7         3         W	10/17/10	CLEVELAND	1.5		9.0	W
10/9/11       TENNESSEE       1.5       9.5       W         10/16/11       JACKSONVILLE       2.0       11.0       W         10/23/11       at Arizona       2.0       15.0       W         10/30/11       NEW ENGLAND       2.0       21.0       W         1.5 SACKS OR MORE - Postseason       Date Opponent       Sacks Yds. Lost Result         1/5/08       JACKSONVILLE       2.0       19.0       L         1/11/09       SAN DIEGO       2.0       18.0       W         1/18/09       BALTIMORE       2.0       9.0       W         2/1/09       vs. Arizona       2.0       3.0       W     10 OR MORE TACKLES - Regular Season  Date Opponent Tackles U A Result  12/27/09 BALTIMORE 10 7 3 W  LB James Harrison	11/8/10	at Cincinnati	2.0		16.0	W
10/9/11       TENNESSEE       1.5       9.5       W         10/16/11       JACKSONVILLE       2.0       11.0       W         10/23/11       at Arizona       2.0       15.0       W         10/30/11       NEW ENGLAND       2.0       21.0       W         1.5 SACKS OR MORE - Postseason       Date Opponent       Sacks Yds. Lost Result         1/5/08       JACKSONVILLE       2.0       19.0       L         1/11/09       SAN DIEGO       2.0       18.0       W         1/18/09       BALTIMORE       2.0       9.0       W         2/1/09       vs. Arizona       2.0       3.0       W     10 OR MORE TACKLES - Regular Season  Date Opponent Tackles U A Result  12/27/09 BALTIMORE 10 7 3 W  LB James Harrison	12/12/10	CINCINNATI	2.0		14.0	W
10/23/11       at Arizona       2.0       15.0       W         10/30/11       NEW ENGLAND       2.0       21.0       W         1.5 SACKS OR MORE - Postseason       Date Opponent Sacks Yds. Lost Result         1/5/08       JACKSONVILLE       2.0       19.0       L         1/11/09       SAN DIEGO       2.0       18.0       W         1/18/09       BALTIMORE       2.0       9.0       W         2/1/09       vs. Arizona       2.0       3.0       W         10 OR MORE TACKLES - Regular Season Date Opponent Tackles U A Result       U A Result       Result         12/27/09       BALTIMORE       10       7       3       W		TENNESSEE	1.5		9.5	W
10/23/11       at Arizona       2.0       15.0       W         10/30/11       NEW ENGLAND       2.0       21.0       W         1.5 SACKS OR MORE - Postseason       Date Opponent Sacks Yds. Lost Result         1/5/08       JACKSONVILLE       2.0       19.0       L         1/11/09       SAN DIEGO       2.0       18.0       W         1/18/09       BALTIMORE       2.0       9.0       W         2/1/09       vs. Arizona       2.0       3.0       W         10 OR MORE TACKLES - Regular Season Date Opponent Tackles       U A Result       Result         12/27/09       BALTIMORE       10       7       3       W	10/16/11	JACKSONVILLE	2.0		11.0	W
1.5 SACKS OR MORE - Postseason   Date	10/23/11	at Arizona				W
Date         Opponent         Sacks         Yds. Lost         Result           1/5/08         JACKSONVILLE         2.0         19.0         L           1/11/09         SAN DIEGO         2.0         18.0         W           1/18/09         BALTIMORE         2.0         9.0         W           2/1/09         vs. Arizona         2.0         3.0         W           10 OR MORE TACKLES - Regular Season           Date         Opponent         Tackles         U         A         Result           12/27/09         BALTIMORE         10         7         3         W	10/30/11	NEW ENGLAND	2.0		21.0	W
1/5/08       JACKSONVILLE       2.0       19.0       L         1/11/09       SAN DIEGO       2.0       18.0       W         1/18/09       BALTIMORE       2.0       9.0       W         2/1/09       vs. Arizona       2.0       3.0       W         10 OR MORE TACKLES - Regular Season       W       A       Result         12/27/09       BALTIMORE       10       7       3       W    LB James Harrison	1.5 SACKS OR	R MORE - Postseason				
1/11/09       SAN DIEGO       2.0       18.0       W         1/18/09       BALTIMORE       2.0       9.0       W         2/1/09       vs. Arizona       2.0       3.0       W         10 OR MORE TACKLES - Regular Season         Date       Opponent       Tackles       U       A       Result         12/27/09       BALTIMORE       10       7       3       W    LB James Harrison			Sacks	;	Yds. Lost	Result
1/18/09       BALTIMORE       2.0       9.0       W         2/1/09       vs. Arizona       2.0       3.0       W         10 OR MORE TACKLES - Regular Season       Date       Opponent       Tackles       U       A       Result         12/27/09       BALTIMORE       10       7       3       W    LB James Harrison	1/5/08	JÄCKSONVILLE	2.0		19.0	L
2/1/09       vs. Arizona       2.0       3.0       W         10 OR MORE TACKLES - Regular Season Date Opponent 12/27/09       Tackles U A Result 7       W       A Result 7         12/27/09       BALTIMORE 10       7       3       W	1/11/09	SAN DIEGO	2.0		18.0	W
10 OR MORE TACKLES - Regular Season Date Opponent Tackles U A Result 12/27/09 BALTIMORE 10 7 3 W  LB James Harrison	1/18/09	BALTIMORE	2.0		9.0	W
Date Opponent Tackles U A Result 12/27/09 BALTIMORE 10 7 3 W  LB James Harrison	2/1/09	vs. Arizona	2.0		3.0	W
12/27/09 BÄLTIMORE 10 7 3 W  LB James Harrison	10 OR MORE 1	「ACKLES - Regular Seasor	1			
LB James Harrison						
	12/27/09	BALTIMORE	10	7	3	W
1.5 SACKS OR MORE - Regular Season	LB Jan	nes Harrison				
	1.5 SACKS OF	MORF - Regular Season				

1.5 SACKS OR	MORE - Regular Season			
Date	Opponent	Sacks	Yds. Lost	Result
11/5/07	BALTIMORE	3.5	25.5	W
9/7/08	HOUSTON	3.0	20.0	W
9/29/08	BALTIMORE	2.5	30.0	W
10/19/08	at Cincinnati	2.0	21.0	W
11/3/08	at Washington	1.5	13.5	W
11/30/08	at New England	2.0	8.0	W
10/4/09	SAN DIEGO	2.0	10.0	W
10/11/09	at Detroit	3.0	24.0	W
10/25/09	MINNESOTA	2.0	14.0	W
9/19/10	at Tennessee	2.0	18.0	W
10/17/10	CLEVELAND	2.0	2.0	W
11/21/10	OAKLAND	2.0	19.0	W
11/6/11	BALTIMORE	3.0	11.0	L
12/4/11	CINCINNATI	3.0	24.0	W

1.5 SACKS OR	MORE - Postseason				
Date	Opponent	Sack	3	Yds. Lost	Result
1/5/08	JACKSONVILLE	1.5		11.0	L
1/15/11	BALTIMORE	3.0		21.0	W
10 OR MORE T	ACKLES - Regular Season				
Date	Opponent	Tackles	U	Α	Result
9/7/08	HOUSTON	10	7	3	W
11/9/08	INDIANAPOLIS	11	8	3	L
10/17/10	CLEVELAND	14	9	5	W
11/25/12	at Cleveland	11	10	1	L
12/30/12	CLEVELAND	11	7	4	W

# **LB Lawrence Timmons**

1.5 SACKS OR I	MORE - Regu	lar Season
----------------	-------------	------------

Date	Opponent	Sacks	Yds. Lost	Result
10/19/08	at Cincinnati	2.0	12.0	W
10/18/09	CLEVELAND	2.0	16.0	W
11/29/09	at Baltimore	2.0	19.0	L
10/17/10	CLEVELAND	2.0	10.0	W
12/23/12	CINCINNATI	2.0	11.0	L
12/30/12	CLEVELAND	2.0	16.0	W

#### 10 OR MORE TACKLES - Regular Season

	Opposed		11	Α	Decult
Date	Opponent	Tackles	Ū	A	Result
12/28/08	CLEVELAND	12	7	5	W
11/15/09	CINCINNATI	11	5	6	L
12/10/09	at Cleveland	13	9	4	L
9/12/10	ATLANTA	11	7	4	W
9/19/10	at Tennessee	15	13	2	W
9/26/10	at Tampa Bay	12	5	7	W
10/3/10	BALTIMORE	15	10	5	L
10/17/10	CLEVELAND	14	10	4	W
10/31/10	at New Orleans	11	9	2	L
1/2/11	at Cleveland	10	9	1	W
9/11/11	at Baltimore	10	10	0	L
11/27/11	at Kansas City	10	9	1	W
12/8/11	CLEVELAND	10	7	3	W
10/21/12	at Cincinnati	10	6	4	W
11/18/12	BALTIMORE	10	5	5	L
11/25/12	at Cleveland	13	9	4	L
12/9/12	SAN DIEGO	17	14	3	L
12/23/12	CINCINNATI	10	8	2	L

# **LB Larry Foote**

1.5 SACKS	OR MORE -	Regular	Season
-----------	-----------	---------	--------

<b>Date</b> 9/21/08	Opponent at Philadelphia	<b>Sac</b> l 1.5	-	Yds. Lost 8.5	Result L
10 OR MORE TACI	KLES - Regular Season				
Date	Opponent	Tackles	U	Α	Result
9/25/05	NEW ENGLAND	10	8	2	L
10/16/05	JACKSONVILLE	13	10	3	L
11/6/05	at Green Bay	12	10	2	W
11/13/05	CLEVELAND	10	7	3	W
12/11/05	CHICAGO	10	7	3	W
9/18/06	at Jacksonville	12	8	4	L
11/12/06	NEW ORLEANS	12	8	4	W
11/19/06	at Cleveland	10	5	5	W
11/26/06	at Baltimore	10	7	3	L
12/3/06	TAMPA BAY	13	7	6	W
11/18/07	at N.Y. Jets	10	6	4	L
12/16/07	JACKSONVILLE	10	4	6	L
12/14/08	at Baltimore	12	9	3	W
9/20/09	MINNESOTA	10	5	5	L
11/22/09	CLEVELAND	12	9	3	W

9/9/12 12/30/12	at Denver CLEVELAND	12 10	10 6	2 4	L W
LB Bra	ndon Johnson	<u>.</u>			
1.5 SACKS OR Date 11/30/08 11/8/09	MORE - Regular Season Opponent BALTIMORE BALTIMORE	;	<b>Sacks</b> 1.5 1.5	<b>Yds. Lost</b> 4.5 11.5	Result L W
10 OR MORE 1 Date 10/19/08 11/2/08 11/30/08 12/14/08 12/21/08 11/29/09 9/19/10	TACKLES - Regular Season Opponent PITTSBURGH JACKSONVILLE BALTIMORE WASHINGTON at Cleveland CLEVELAND BALTIMORE	<b>Tackles</b> 10 12 17 13 15 13	<b>U</b> 6 3 10 9 5 8 2	<b>A</b> 4 9 7 4 10 5 10	Result L W L W W W
LB Jas	<u>on Worilds</u>				
1.5 SACKS OR Date 12/8/11 11/25/12	MORE - Regular Season Opponent CLEVELAND at Cleveland	\$	<b>Sacks</b> 2.0 2.0	<b>Yds. Lost</b> 11.0 11.0	Result W L
CB Ike	<u>Taylor</u>				
10 OR MORE 1 Date 9/25/05 9/18/06 12/21/08 10/25/09	TACKLES - Regular Season Opponent NEW ENGLAND at Jacksonville at Tennessee MINNESOTA	<b>Tackles</b> 12 10 10 11	<b>U</b> 10 7 8 11	<b>A</b> 2 3 2 0	Result W L L W
CB Kee	enan Lewis				
10 OR MORE 1 Date 11/18/12 11/25/12	TACKLES - Regular Season Opponent BALTIMORE at Cleveland	<b>Tackles</b> 10 10	<b>U</b> 8 9	<b>A</b> 2 1	<b>Result</b> L L
CB Cor	tez Allen				
MULTIPLE INT Date 12/23/12	ERCEPTIONS - Regular Seas Opponent CINCINNATI		INTs 2	<b>Yds</b> . 6	Result L
S Troy	<u>Polamalu</u>				
1.5 SACKS OR Date 9/18/05	MORE - Regular Season Opponent at Houston	;	Sacks 3.0	<b>Yds. Lost</b> 33.0	Result W
10 OR MORE 1 Date 9/19/04 10/10/05 10/31/05 11/20/05 1/1/06 9/7/06 11/26/06 12/16/07 12/20/07	TACKLES - Regular Season Opponent at Baltimore at San Diego BALTIMORE at Baltimore DETROIT MIAMI at Baltimore JACKSONVILLE at St. Louis	Tackles 14 10 10 10 10 10 10 10 10 11	<b>U</b> 10 9 6 9 0 7 8 7	A 4 1 4 1 10 3 2 3 0	Result L W W L W L W W L

12/7/08 10/17/10 10/2/11 11/13/11	DALLAS CLEVELAND at Houston at Cincinnati	10 10 10 10	7 5 9 7	3 5 1 3	W W L W
MULTIPLE INTE Date 11/14/04 12/12/10	ERCEPTIONS - Regular Sea Opponent at Cleveland CINCINNATI	ason INT 2 2	s	<b>Yds.</b> 0 57	Result W W
S Ryan	<u>Clark</u>				
	ACKLES - Regular Season				Decult
Date	Opponent	Tackles	U	<b>A</b>	Result
10/10/04	BALTIMORE at Datroit	12 11	10	2 3	L W
11/7/04	at Detroit	12	8		
11/14/04	CINCINNATI	12 14	10 11	2 3	L L
10/30/05	at N.Y. Giants	14		3 6	W
11/20/08	CINCINNATI	12	6 7	5	vv L
12/21/08	at Tennessee	10		0	
11/22/09 12/10/09	at Kansas City	10	10 11	0	L L
	at Cleveland				
10/3/10		BALTIMORE 13 7		6	L
11/14/10	NEW ENGLAND	12	4	8	L
11/28/10	at Buffalo	11	7	4	W
12/23/10	CAROLINA	12	5	7	W
11/12/12	KANSAS CITY	10	8	2	W
11/25/12	at Cleveland	13	10	3	L
12/16/12	at Dallas	11	9	2	L
S Will A	<u> Allen</u>				
	ACKLES - Regular Season				
Date	Opponent	Tackles	U	Α	Result
9/27/09	N.Y. GIANTS	10	9	1	L
S Ryan	<u>Mundy</u>				
	ACKLES - Regular Season				
Date	Opponent	Tackles	U	Α	Result
11/27/11	at Kansas City	11	9	2	W

## **MISCELLANEOUS DEFENSE**

# **QUARTERBACK SACKS (37-196)**

9/9	at Denver	(2)	Worilds (1-8), Foote (1-5)
9/16	N.Y. JETS	(2)	Woodley (1-6), Heyward (1-3)
9/23	at Oakland	(1)	Woodley (1-7)
10/7	PHILADELPHIA	(3)	Hood (1-0), McLendon (1-2), Worilds (1-5)
10/11	at Tennessee	(3)	Foote (1-11), Harrison (1-8), Worilds (1-6)
10/21	at Cincinnati	(0)	
10/28	WASHINGTON	(1)	Foote (1-8)
11/4	at N.Y. Giants	(2)	Timmons (1-11), Woodley (1-0)
11/12	KANSAS CITY	(2)	Keisel (2-6)
11/18	BALTIMORE	(2)	Woodley (1-8), Harrison (1-3)
11/25	at Cleveland	(4)	Worilds (2-11), Harrison (1-8), Keisel (1-9)
12/2	at Baltimore	(3)	Foote (1-5), Harrison (1-5), Hood (1-1)
12/9	SAN DIEGO	(1)	Hood (1-0)
12/16	at Dallas	(1)	Timmons (1-13)
12/23	CINCINNATI	(6)	Timmons (2-11), Keisel (1.5-4.5), Harrison (1-0), Polamalu (1-6),
			McLendon (0.5-3.5)
12/30	CLEVELAND	(4)	Timmons (2-16), Harrison (1-2), Heyward (0.5-2), McLendon (0.5-2)

#### **Individual Totals**

Player	Total
James Harrison	6.0
Lawrence Timmons	6.0
Jason Worilds	5.0
Brett Keisel	4.5
Larry Foote	4.0
LaMarr Woodley	4.0
Ziggy Hood	3.0
Steve McLendon	2.0
Cam Heyward	1.5
Troy Polamalu	1.0
Team Totals	37.0

# **QUARTERBACK HURRIES/PRESSURES (148)**

9/9	at Denver	(5)	Carter (1), Foote (1), Hood (1), Keisel (1), Timmons (1)
9/16	N.Y. JETS	(7)	Woodley (6), Worilds (1)
9/23	at Oakland	(9)	Foote (3), Keisel (3), Carter (1), Hood (1), Woodley (1)
10/7	PHILADELPHIA	(14)	Harrison (4), Keisel (3), Timmons (3), Hampton (1), McLendon(1),
			Woods (1), Worilds (1)
10/11	at Tennessee	(6)	Keisel (2), Worilds (2), Hood (1), Timmons (1)
10/21	at Cincinnati	(10)	Keisel (5), Hampton (1), Harrison (1), Hood (1), Timmons (1), Woodley (1)
10/28	WASHINGTON	(7)	Timmons (3), Harrison (1), Keisel (1), McLendon (1), Worilds (1)
11/4	at N.Y. Giants	(11)	Hampton (2), Hood (2), Keisel (2), Timmons (2), Woodley (2),
			McLendon (1)
11/12	KANSAS CITY	(6)	Keisel (4), Timmons (1), Hood (1)
11/18	BALTIMORE	(8)	Harrison (2), Woodley (2), Foote (1), Hampton (1), Heyward (1), Keisel (1)
11/25	at Cleveland	(7)	Hood (2), Keisel (2), Foote (1), Harrison (1), Worilds (1)
12/2	at Baltimore	(12)	Keisel (4), Hampton (2), Hood (2), Timmons (2), Foote (1), Worilds (1)
12/9	SAN DIEGO	(14)	Keisel (5), Foote (2), Harrison (2), Hood (2), Heyward (1), McLendon (1),
			Worllds (1)
12/16	at Dallas	(13)	Keisel (5), Harrison (3), Foote (2), Hampton (1), Hood (1), Timmons (1)
12/23	CINCINNATI	(8)	Timmons (2), Keisel (2), Polamalu (1), Hood (1), Harrison (1), McLendon (1)
12/30	CLEVELAND	(11)	Woodley (3), Heyward (2), Hood (2), Timmons (2), Hampton (1),
			McLendon (1)

#### **Individual Totals**

Player	Total
Brett Keisel	40
Lawrence Timmons	19
Ziggy Hood	17
James Harrison	15
LaMarr Woodley	15
Larry Foote	11
Casey Hampton	9
Jason Worilds	8
Steve McLendon	6
Cam Heyward	4
Chris Carter	2
Troy Polamalu	1
Al Woods	1
Team Totals	148

# PASSES DEFENSED (89)

9/9	at Denver	(4)	Lewis (2), Foote (1), Taylor (1)
9/16	N.Y. JETS	(5)	Taylor (2), C. Allen (1), Clark (1), Timmons (1)
9/23	at Oakland	(1)	C. Allen (1)
10/7	PHILADELPHIA	(1)	Lewis (1)
10/11	at Tennessee	(8)	Lewis (4), Taylor (2), C. Allen (1), Clark (1)
10/21	at Cincinnati	(6)	Hood (2), Lewis (2), Clark (1), Taylor (1)
10/28	WASHINGTON	(9)	W. Allen (4), Lewis (3), Keisel (1), Taylor (1)
11/4	at N.Y. Giants	(7)	Lewis (3), C. Allen (1), W. Allen (1), Taylor (1), Woodley (1)
11/12	KANSAS CITY	(6)	Clark (2), Timmons (2), Lewis (1), Taylor (1)
11/18	BALTIMORE	(7)	Lewis (3), Taylor (2), Foote (1), Mundy (1)
11/25	at Cleveland	(5)	Taylor (2), Lewis (1), Keisel (1), Worilds (1),
12/2	at Baltimore	(8)	C. Allen (4), Lewis (2), Foote (1), Taylor (1)
12/9	SAN DIEGO	(5)	Hood (1), Keisel (1), Lewis (1), Polamalu (1), Victorian (1)
12/16	at Dallas	(5)	Lewis (3), Golden (1), Victorian (1)
12/23	CINCINNATI	(9)	C. Allen (3), Lewis (2), Victorian (2), C. Brown (1), Polamalu (1)
12/30	CLEVELAND	(3)	Polamalu (2), Foote (1)

#### **Individual Totals**

Player	Total
Keenan Lewis	28
Ike Taylor	14
Cortez Allen	11
Will Allen	5
Ryan Clark	5
Larry Foote	4
Troy Polamalu	4
Josh Victorian	4
Ziggy Hood	3
Brett Keisel	3
Lawrence Timmons	3
Robert Golden	1
Ryan Mundy	1
LaMarr Woodley	1
Jason Worilds	1
Curtis Brown	1
Team Totals	89

# **BLOCKED KICKS by Pittsburgh (1)**

at Denver	(0)
N.Y. JETS	(0)
at Oakland	(0)
PHILADELPHIA	(0)
at Tennessee	(0)
at Cincinnati	(0)
WASHINGTON	(1)
at N.Y. Giants	(0)
KANSAS CITY	(0)
BALTIMORE	(0)
at Cleveland	(0)
at Baltimore	(0)
SAN DIEGO	(0)
at Dallas	(0)
CINCINNATI	(0)
CLEVELAND	(0)
	N.Y. JETS at Oakland PHILADELPHIA at Tennessee at Cincinnati WASHINGTON at N.Y. Giants KANSAS CITY BALTIMORE at Cleveland at Baltimore SAN DIEGO at Dallas CINCINNATI

## **BLOCKED KICKS by Opponent (1)**

(0)

at Denver

9/9

		` '
9/16	N.Y. JETS	(0)
9/23	at Oakland	(0)
10/7	PHILADELPHIA	(0)
10/11	at Tennessee	(1)
10/21	at Cincinnati	(0)
10/28	WASHINGTON	(0)
11/4	at N.Y. Giants	(0)
11/12	KANSAS CITY	(0)
11/18	BALTIMORE	(0)
11/25	at Cleveland	(0)
12/2	at Baltimore	(0)
12/9	SAN DIEGO	(0)
12/16	at Dallas	(0)
12/23	CINCINNATI	(0)
12/30	CLEVELAND	(0)

Blocked Punt (Shaw) - Rush TD (Harper)

Blocked PAT (Hood)

# **FORCED TURNOVERS & RESULTS**

# **STEELERS GIVEAWAYS (30)**

9/9	at Denver	(1) INT (Roethlisberger) – RETURN TD (Porter)
9/16	N.Y. JETS	(0)
9/23	at Oakland	(2) FUM (Dwyer) – PASS TD (Palmer to Heyward-Bey), FUM (A. Brown) – FG (Janikowski)
10/7	PHILADELPHIA	(0)
10/11	at Tennessee	(1) INT (Roethlisberger) – FG (Bironas)
10/21	at Cincinnati	(2) INT (Roethlisberger) – PUNT, Fumble (Roethlisberger) – PASS TD (Dalton to Green)
10/28	WASHINGTON	(0)
11/4	at N.Y. Giants	(2) FUM (Roethlisberger) – RETURN TD (Boley), INT (Roethlisberger) – FG (Tynes)
11/12	KANSAS CITY	(1) FUM (Redman) – FG (Succop)
11/18	BALTIMORE	(3) FUM (Wallace) – FG (Tucker), INT (Leftwich) – FG Tucker,
		FUM (Leftwich) – End of Game
11/25	at Cleveland	(8) FUM (Mendenhall) – FG (Dawson), FUM (Redman) – PASS TD (Weeden to
		Cameron), FUM (Dwyer) – PUNT, INT (Batch) – RUSH TD (Richardson),
		INT (Batch) – PUNT, INT (Batch) – PUNT, FUM (Rainey) – PUNT,
		FUM (Sanders) – End of Game
12/2	at Baltimore	(3) INT (A. Brown) - PASS TD (Flacco to Boldin), FUM (Sanders) - RUSHTD (Rice),
		INT (Batch) – FUM (Flacco)
12/9	SAN DIEGO	(2) FUM (Roethlisberger) – TD (Recovered in end zone by Jammer),
		INT (Roethlisberger) – PASS TD (Rivers to Alexander)
12/16	at Dallas	(2) FUM (A. Brown) – RUSH TD (Murray), INT (Roethlisberger) – FG (Bailey)
12/23	CINCINNATI	(3) INT (Roethlisberger) – RETURN TD (Hall), INT (Roethlisberger) – FG (Brown)
		FUM (Redman) – END OF GAME
12/30	CLEVELAND	(0)

# **FORCED TURNOVERS & RESULTS**

# **STEELERS TAKEAWAYS (20)**

9/9	at Denver	(1) FUM (McGahee) – Punt
9/16	N.Y. JETS	(1) MUFFED PUNT (Kerley) – Punt
9/23	at Oakland	(1) INTERCEPTION (Palmer) – PASS TD (Roethlisberger to Miller)
10/7	PHILADELPHIA	(2) FUM (Vick) – Punt, FUM (Vick) – Downs
10/11	at Tennessee	(1) INT (Hasselbeck) – FG (Suisham)
10/21	at Cincinnati	(1) INT (Dalton) – PASS TD (Roethlisberger to Miller)
10/28	WASHINGTON	(0)
11/4	at N.Y. Giants	(1) INT (Manning) – PASS TD (Roethlisberger to Sanders)
11/12	KANSAS CITY	(1) INT (Cassel) – FG (Suisham)
11/18	BALTIMORE	(0)
11/25	at Cleveland	(1) INT (Weeden) – RETURN TD (Timmons)
12/2	at Baltimore	(2) INT (Flacco) – INT (A. Brown), FUM (Flacco) – PASS TD (Batch to Miller)
12/9	SAN DIEGO	(0)
12/16	at Dallas	(1) FUM (Murray) – Punt
12/23	CINCINNATI	(3) INT (Dalton) - Punt, FUM (Green) - Punt, INT (Dalton) - Punt
12/30	CLEVELAND	(4) INT (Lewis) – Punt, FUM (Gordon) – PASS TD (Roethlisberger to Pope),
		FUM (Benjamin) - PASS TD (Roethlisberger to Burress),
		FUM (Johnson) – End of Game

#### **TURNOVERS**

		OFFENSE Giveaways			DEFENSE Takeaways				Fum/	Game	MISC. Season	AFC	NFL
		Fum Int Tot			Fum Int Tot				Rec	Net	Cumulative	Rank	Rank
9/9	at Denver	0	1	1	1	0	1		1/1	0	0	7t	13t
9/16	N.Y. JETS	0	0	0	1	0	1		0/0	+1	+1	5t	10t
9/23	at Oakland	2	0	2	0	1	1		4/2	-1	0	6t	14t
10/7	PHILADELPHIA	0	0	0	2	0	2		3/3	+2	+2	4t	11t
10/11	at Tennessee	0	1	1	0	1	1		0/0	0	+2	4	10t
10/21	at Cincinnati	1	1	2	0	1	1		1/0	-1	+1	5	13
10/28	WASHINGTON	0	0	0	0	0	0		0/0	0	+1	5t	13t
11/4	at N.Y. Giants	1	1	2	0	1	1		2/1	-1	0	5t	13t
11/12	KANSAS CITY	1	0	1	0	1	1		3/2	0	0	5	14t
11/18	BALTIMORE	2	1	3	0	0	0		3/1	-3	-3	8t	18t
11/25	at Cleveland	5	3	8	0	1	1		8/3	-7	-10	13t	27t
12/2	at Baltimore	1	2	3	1	1	2		2/1	-1	-11	14	29
12/9	SAN DIEGO	1	1	2	0	0	0		2/1	-2	-13	14	29
12/16	at Dallas	0	1	1	1	0	1		2/1	-1	-14	14	29
12/23	CINCINNATI	1	2	3	1	2	3		2/1	0	-14	13t	28t
12/30	CLEVELAND	0	0	0	3	1	4	ļ	0/0	+4	-10	11t	24t

t = Tied for Position

# **Week-By-Week Rankings**

			OFFENSE						DEFENSE							
		AF	AFC Rankings			NFL Rankings			C Rank	NFL Rankings						
		Rush	Pass	Tot.	Rush	Pass	Tot.	Rush	Pass	Tot.	Rush	Pass	Tot.			
Week	1	12	12	12t	24	23	23t	8	7	7	16	14	15			
Week	2	14	8	13	30	18t	25	6	2	4	11	5	7			
Week	3	14	3	9	30	6	16	7	2	2	15	5	7			
Week	4	15	3	10	31	7	18	7	2	2	14t	3	5			
Week	5	13	6	10	26	11	18	5	1	2	11	3	5			
Week	6	15	3	8	31	7	16	5	2	1	10	4	5			
Week	7	13	3	4	26	6	11	5	1	1	9	2	2			
Week	8	11	3	5	21	7	10	5	*1	1	9	*1	2			
Week	9	11	5	5	21	10	14	4t	*1	*1	7t	*1	*1			
Week	10	11	6	7t	21	11	16t	4	*1	*1	6	*1	*1			
Week	11	7	7	8	17	13	17	3	*1	*1	4	*1	*1			
Week	12	12	8	9	22	15	19t	2t	*1	*1	5t	*1	*1			
Week	13	12	7	9	24	14	20	2	*1	*1	5	*1	*1			
Week	14	13	6	8	25	11	19	3	*1	*1	5	*1	*1			
Week	15	13	5	7	26	10	19	2	*1	*1	4	*1	*1			
Week	16	13	5	9	26	11	21	1	*1	*1	2	*1	*1			
Week	17	13	6	8	26	14	21	1	*1	*1	2	*1	*1			

t = Tied for Position

<sup>\* =</sup> League Leader

# **OPPOSING QUARTERBACKS vs. STEELERS**

<b>Date</b> 9/9	Opponent at Denver	Quarterback Peyton Manning	<b>Att.</b> 26	<b>Comp.</b> 19	<b>Pct.</b> 73.0	<b>Yds</b> . 253	<b>Yds./Att</b> 9.7	<b>TD</b> 2	Int 0	<b>Sk</b> 2	Yds. Lst 13	<b>Rtg.</b> 129.2
9/16	N.Y. JETS	Mark Sanchez	27	10	37.0	138	5.1	1	0	2	9	66.6
9/23	at Oakland	Carson Palmer	34	24	71.0	209	6.2	3	1	1	7	103.7
10/7	PHILADELPHIA	Michael Vick	30	20	66.6	175	5.8	2	0	3	7	104.2
10/11	at Tennessee	Matt Hasselbeck	44	25	56.8	290	6.7	1	1	3	25	75.0
10/21	at Cincinnati	Andy Dalton	28	14	50.0	105	3.8	1	1	0	0	56.4
10/28	WASHINGTON	Robert Griffin III	34	16	47.1	177	5.2	1	0	1	8	72.8
11/4	at N.Y. Giants	Eli Manning	24	10	41.6	125	5.2	0	1	2	11	41.1
11/12	KANSAS CITY	Matt Cassel	26	11	42.3	154	5.3	0	1	2	6	46.0
11/18	BALTIMORE	Joe Flacco	32	20	62.5	164	5.1	0	0	2	11	75.5
11/25	at Cleveland	Brandon Weeden	26	17	65.3	158	6.1	1	1	4	28	78.7
12/2	at Baltimore	Joe Flacco	34	16	47.1	188	5.5	1	1	3	11	61.9
12/9	SAN DIEGO	Philip Rivers	41	21	51.3	200	4.9	3	0	1	0	89.5
12/16	at Dallas	Tony Romo	42	30	71.4	341	8.1	2	0	1	13	111.3
12/23	CINCINNATI	Andy Dalton	41	24	58.5	278	6.8	0	2	6	25	58.8
12/30	CLEVELAND	Thad Lewis	32	22	68.8	204	6.4	1	1	3	14	83.3
		Josh Johnson	0	0	0.0	0	0.0	0	0	1	8	0.0