



UNITED SOCCER LEAGUES

MEDIA GUIDE



UNITED SOCCER LEAGUES

1715 N. Westshore Blvd., Suite 825

Tampa, FL 33607 P: 813.963.3909

F: 813.963.3807

CELEBRATING 25 YEARS

Though the name has changed since the precursor to the United Soccer Leagues – the Southwest Indoor Soccer League – was founded in 1986, the focus on the developmental side of the game has remained a constant for United Soccer Leagues during its first 25 years. The original vision for USL's system of leagues was eventually to provide teams with the opportunity to create a true soccer pyramid. That vision has



become a reality with USL clubs now able to field teams starting at the youth level (Super Y & Super-20), through the amateur level (PDL & W-League) and ultimately the professional level (USL PRO & I-League).

What will the next 25 years bring? With soccer's momentum growing at all levels throughout North America and the Caribbean, USL will continue to explore growth opportunities and set the standard for the quality of the action on the field and the level of service provided to clubs by the dedicated staff at USL's league headquarters in Tampa. Fla.

ACKNOWLEDGEMENTS

Special Thanks: USL Staff, U.S. Soccer, Major League Soccer, Canadian Soccer Association, CONCACAF

Photography Thanks for Media Guide and USLsoccer.com: Andre Periard, Vin Duffy, Josh Devins, George Holland, Suz Kitsteiner, Allison Andrews, Pattie Anderson, 20 Toe Photo, James Calder, Shane Canfield, Joaquin Hernandez, Ron Holt, Elaine Carroll, Rusty Burroughs, Bob Frid, Traci Flitcraft, Craig Mitcheldyer, Jeremy Olson, Dylan Higgins, Michael Stringfield, David Katz, John Dorton, Josh Taylor, Anders Benson, Ricardo Flores, Cam Vassallo, Neil Hargreaves, Leo Lewis, Cathy Giacinto, Tom Minto, David Henry, John Radd, MLS, USSF, CSA, Getty Images

© 2011 United Soccer Leagues, LLC, All rights reserved. Confidential: do not copy or redistribute.

* ALL SCHEDULES IN ET & SUBJECT TO CHANGE



TABLE OF CONTENTS



Growing the Game	4
USL Online	
Expanding International Horizons	6
League Alignments	
About USL	
Key Dates/NuRock Soccer Holdings	9
Contact USL1	0
USL Staff11-1	6
US Soccer Federation1	
US Open Cup1	8
Open Cup History1	
,	
USL PRO	
USL PRO2	2
2010 USL Championship2	3
Antigua Barracuda FC	
Charleston Battery	
Charlotte Eagles	
Dayton Dutch Lions	
F.C. New York	
Harrisburg City Islanders2	9
LA Blues SC3	0
Orlando City3	
Pittsburgh Riverhounds3	
Puerto Rico United3	
Richmond Kickers3	4
River Plate Puerto Rico3	
Rochester Rhinos3	
Sevilla FC Puerto Rico3	7
Wilmington Hammerheads3	8
I-LEAGUE I-League	0
I-LEAGUE	0
I-LEAGUE I-League 4 Norfolk/Rochester/Syracuse 4 PREMIER	0
I-LEAGUE I-League	0
I-LEAGUE I-League 4 Norfolk/Rochester/Syracuse 4 PREMIER DEVELOPMENT LEAGUE	1
I—LEAGUE I-League	3
I-LEAGUE I-League	3 4
I—LEAGUE I-League	1 3 4 5
LEAGUE -League	3 4 5 6
LEAGUE	1 3 4 5 6 7
LEAGUE -League	1 3 4 5 6 7 8
LEAGUE	1 3 4 5 6 7 8 9
LEAGUE	1 3 4 5 6 7 8 9 0
LEAGUE -League	1 3 4 5 6 7 8 9 0 1
LEAGUE -League	1 3456789012
LEAGUE	34567890123
LEAGUE	1 345678901234
LEAGUE -League	1 3456789012345
I	1 34567890123456
LEAGUE -League	1 345678901234567
LEAGUE	1 3456789012345678
I	1 34567890123456789
I	1 3456789012345678901
I	1 34567890123456789012
LEAGUE -League	1 345678901234567890123
I-LEAGUE I-League Norfolk/Rochester/Syracuse PREMIER DEVELOPMENT LEAGUE 2010 PDL Championship. 4 Abbotsford/Akron. 4 Abtotsford/Akron. 4 Ar Abotsford/Akron. 4 Ar Abotsford/Akron. 4 Ar Abotsford/Akron. 4 Ar Abroklyn/BYU 4 Carolina/Central Florida 4 Central Jersey/Chicago 4 Central Jersey/Chicago 4 Chivas El Paso/Cincinnati 4 Des Moines/FC Jax 5 London/Ft. Lauderdale 5 Fredericksburg/Fresno 5 Hamilton/Hollywood 1 MG Bradenton/Indiana 5 Jersey/Kansas City. Kitsap/Laredo 5 Long Island/Los Angeles 5 Michigan/Mississippi MPS Portland/Nashville 5 New Hampshire/New Jersey 6 New Orleans/Northern Virginia 6 North Sound/Ocean City. 6 Ogden/Orange County 6 Ottawa/Portland 6 6	1 3456789012345678901234
I-LEAGUE I-League	1 3 4 5 6 7 8 9 0 1 2 3 4 5 6 7 8 9 0 1 2 3 4 5
I-LEAGUE I-League	1 3 4 5 6 7 8 9 0 1 2 3 4 5 6 7 8 9 0 1 2 3 4 5
I-LEAGUE	1 3456789012345678901234567
I-LEAGUE I-League Norfolk/Rochester/Syracuse 4 PREMIER DEVELOPMENT LEAGUE 2010 PDL Championship. 4 Abbotsford/Akron. 4 Baton Rouge/Bermuda 4 Brooklyn/BYU 4 Carolina/Central Florida 4 Central Jersey/Chicago 4 Chivas El Paso/Cincinnati 4 Des Moines/FC Jax 5 London/Ft. Lauderdale 5 Fredericksburg/Fresno 5 Hamilton/Hollywood 55 IMG Bradenton/Indiana 5 Jersey/Kansas City 55 Kitsap/Laredo 55 Long Island/Los Angeles 55 Michigan/Mississippi 55 MPS Portland/Nashville 55 New Hampshire/New Jersey 66 New Orleans/Northern Virginia 66 North Sound/Ocean City 66 Reading/Real Colorado 66 Reiver City/Southern California 66 Springfield/St. Louis 66	1 3 4 5 6 7 8 9 0 1 2 3 4 5 6 7 8 9 0 1 2 3 4 5 6 7 8
I-LEAGUE	1 345678901234567890123456789



TABLE OF CONTENTS

Ventura County/Vermont Victoria/Virginia Beach	
Washington/Westchester	
Western Mass/West Texas	
West Virginia/WSA Winnipeg	
vvest viiginia/vve/tvviiiiipeg	
W-LEAGUE	
2010 W-League Championship	77
Atlanta/Charlotte	78
Colorado Force/Colorado Rush	79
D.C. United/Dayton	
Fredericksburg/ Hamilton	
LA/Laval	
London/Long Island	
NJ Rangers/ NJ Wildcats	
New York/North Jersey	
Northern Virginia/Ottawa	
Pali/Quebec City	
Rochester/Santa Clarita	
Seattle/Toronto	
Vancouver/Victoria	90
Virginia Reach	01

SUPER-20 & SUPER Y

About Super Y	93
About Super-20	
SYL First 11	95
S20 First 11	96
SYL ODP	97
2010 SYL North American Finals	98-104
2010 Super-20 Finals	105-106

MAJOR BEACH SOCCER

About Major Beach Soccer.....108

GENERAL INFO.

2011 Rules	. 110-111
USL SoccerFest	.112-113
USL Hall of Fame	. 114-116
2010 USL Attendance	118
USL-1 History	.119-131
USL-2 History	132-142
PDL History	143-159
W-League History	160-171
All-Time USL Youth Champions	
USL Partners	173
MLS Directory	174
WPS Directory/Federation Directorie	s175
MLS/WPS Drafts	176
Kids Kicking Cancer	177







GROWING THE GAME

When USL launched its outdoor program in 1989, there were only 19 professional soccer teams in the country and no organized lower divisions for the sport. That eight-team USL outdoor league has grown into the 64-team Premier Development League while USL has developed into one of the most sophisticated sports organizations in the U.S. and Canada.

Always a pioneer in the sport, USL launched the W-League in 1995 - long before women's professional soccer was born - and created the first national youth league with the Super Y-League in 1999. Today, USL oversees the development of players, coaches, referees and administrators that participate in six different leagues that encompass more than 120 men's and women's franchises and more than 500 youth teams.

All eyes this past summer were focused on South Africa, host of the 2010 FIFA World Cup. Those eyes saw several players developed through the USL system such as Tim Howard, Jozy Altidore, Jay DeMerit, Marcus Hahnemann and Herculez Gomez. The list includes U.S. veterans who broke into the professional game in the USL First Division, such as Hahnemann, to Premier Development League products (Gomez). Leading the charge as the first generation of Super Y-League alums to reach the world stage is Altidore.

The vertically-integrated structure of USL has been in place for a decade and the dividends of the early years are already beginning to show. With USL, Major League Soccer and Women's Professional Soccer teams focused on growing the game through a dedicated pyramid of soccer leagues from the youth ranks to the pros, future generations will continue to improve, year after year and tournament after tournament.

At the launch of WPS, 88 former W-League players were among those allocated or selected for the inaugural seven teams in 2009. It was no surprise as 54 current or former W-League players had participated in the 2007 FIFA Women's World Cup. In January of 2011, the Major League Soccer SuperDraft saw 37 PDL players selected and the WPS Draft featured 13 former W-League players.



USLSOCCER.COM

USLsoccer.com is a network of league-specific websites, providing fans of each of USL's leagues a distinctly branded home base on the web. The USL Soccer Network features a distinct USLsoccer.com home page encompassing all of USL's professional and amateur leagues, and it offers unique sites for each league as well. Redesigned in 2010, the sites offer easier navigation, new and improved content options and a unique league brand for soccer fans to connect with while continuing to provide all the latest news, scores and features from throughout USL.

The five stand-alone sites feature USL PRO, the I-League, the Premier Development League, the W-League and USL Youth Development. An easy-to-use drop down box allows fans to navigate back and forth between the various league sites on the USL Soccer Network.

Fans visiting the USL PRO, I-League, PDL, W-League and Youth Development sites will receive the latest news and notes regarding each league as well as team and player information, schedules, stats and standings. The addition of a "News" tab on each site offers fans access to a variety of new USL features such as the "Technical Edge" series of training tips offered by USL National Technical Director Peter Mellor and the "USL Success Stories" series highlighting some of the many national and international



stars who have developed their careers in USL leagues. The "News" tab also offers fans access to all the scores and highlights from national and international events featuring USL clubs, such as the Lamar Hunt U.S. Open Cup and the CONCACAF Champions League.

Another new addition to the sites is an "Events" tab where fans can go for features and info about annual USL events such as USL SoccerFest, men's and women's player combines and the Super Y-League ODP showcases.

JOIN US NOW!



The Pipeline blog.uslsoccer.com



USL on Facebook www.facebook.com/uslsoccer



USL on Twitter...
@USLsoccer, @USL1, @USL2,
@USLPDL, @USLWLeague,
@Super20League, @SuperYLeague





EXPANDING INTERNATIONAL HORIZONS

USL has become the place to be when it comes to an international influence of players, clubs, and executives in North America. Given the organization's unique landscape of clubs from the youth to professional ranks, USL provides many opportunities for foreign clubs to develop affiliations and partnerships with its franchises. Identifying talented players and creating new commercial opportunities is a priority for clubs around the world, and USL provides clubs the best platform to connect these opportunities with clubs that desire to have a presence in North America.

In 2008, USL embarked on an international development initiative to connect USL clubs with foreign counterparts. As part of this initiative, USL partnered with Beswicks Sports, the specialist sports division of the United Kingdom-based legal group Beswicks. As USL's representative in the UK to broker partnerships between British football clubs and USL franchises, Beswicks Sports has been able to open up new avenues for clubs from across the Atlantic to make new professional partnerships.

The partnership with Beswicks Sports paid immediate dividends for USL, formalizing affiliations with English clubs such as Burnley and Stoke City FC. In addition, Beswicks was integral to the hiring of former West Ham United player

Anthony Hudson when he took the coaching reins at Real Maryland FC of the USL Second Division for the 2009 season.

"Forming strategic partnerships with European professional clubs is something we recognize is vital to our growth in the future, at the league and club level," USL Senior Director of International Development Francisco Marcos said.

"The interest levels in USL and its various leagues have never been higher throughout Europe," said Gary Mellor, partner at Beswicks. "European clubs recognize that USL provides them with unequalled access to North American young talent as well as the opportunity to forge strategic partnerships and the commercial opportunities that follow."





Orlando City SC



Orlando City SC

LEAGUE ALIGNMENT

USL PRO

American Division

Charleston Battery Charlotte Eagles Orlando City Richmond Kickers Wilmington Hammerheads

I-LEAGUE

2011 Announced Teams

Norfolk SharX Rochester Lancers Syracuse

National Division

Dayton Dutch Lions F.C. New York Harrisburg City Islanders Pittsburgh Riverhounds Rochester Rhinos

International Division

Antiqua Barracuda FC Los Angeles Blues Puerto Rico United River Plate Puerto Rico Sevilla FC Puerto Rico

PREMIER DEVELOPMENT LEAGUE

CENTRAL CONF.

Great Lakes Division

- Akron Metro FC Summit Assault
- Chicago Fire Cincinnati Kings
- Forest City London
- Hamilton FC Rage
- Indiana Invaders
- · Michigan Bucks
- River City Rovers
- Toronto Lynx

Heartland Division

- · Des Moines Menace
- Kansas City Brass
- Real Colorado Foxes
- Sprinafield Demize
- · St. Louis Lions
- · Thunder Bay Chill
- WSA Winnipea

EASTERN CONF. Mid Atlantic Division

- · Bermuda Hogges
- Brooklyn Knights
- Central Jersey Spartans
- Jersey Express
- Long Island Rough Riders
- New Jersey Rangers Ocean City Nor'easters
- Reading United AC
- Westchester Flames

Northeast Division

- MPS Portland Phoenix
- New Hampshire Phantoms
- Ottawa Furv Vermont Voltage
- Western Mass Pioneers

South Atlantic Division

- Carolina Dynamo
- Fredericksburg Hotspur
- Northern Virginia Royals
- Real Maryland Monarchs
- Virginia Beach Piranhas
- West Virginia Chaos

SOUTHERN CONF.

- Mid South Division · Baton Rouge Capitals
- Chivas El Paso Patriots
- Laredo Heat
- · New Orleans Jesters RGV Grandes
- West Texas United Sockers

Southeast Division

- Central Florida Kraze
- · FC Jax Destroyers Fort Lauderdale
- Schulz Academy
- IMG Bradenton Academics
- · Mississippi Brilla
- Nashville Metros

WESTERN CONF. **Northwest Division**

- Abbotsford Mariners
- Kitsap Pumas
- North Sound Seawolves
- Portland Timbers U23 Tacoma Tide
- Vancouver Whitecaps
- Residency Victoria Highlanders
- Washington Crossfire

Southwest Division BYU Cougars

- Fresno Fuego
- Hollywood United Hitmen
- · Los Angeles Legends
- Ogden Outlaws`
- Orange County Blue Štar
- · Southern California Seahorses
- Ventura County Fusion

W-LEAGUE

CENTRAL CONF.

- Hamilton FC Rage
- Laval Comets
- · London Gryphons
- Ottawa Furv
- Quebec City Amiral
- Rochester Ravens
- Toronto Lady Lvnx

EASTERN CONF.

Atlantic Division

- Atlanta Silverbacks
- · Charlotte Lady Eagles
- Dayton Dutch Lions
- Fredericksburg Impact Northern Virginia Majestics
- Virginia Beach Piranhas

WESTERN CONF. Colorado Force

- Colorado Rush

 - Pali Blues
 - · Santa Clarita Blue Heat

 - · Vancouver Whitecaps

Northeast Division

- D.C. United Women
- · Long Island Rough Riders
- New Jersey Rangers
- New Jersey Wildcats New York Magic
- North Jersey Valkyries

- LA Strikers
- Seattle Sounders
- Victoria Highlanders

Celebrating its 25th Anniversary, United Soccer Leagues has become the largest organization of elite-level soccer leagues in North America by building on the vision, commitment, and passion of players, fans and investors. Now in its third decade of operation, USL continues to be a driving force in the growth of soccer in the United States, Canada and Caribbean. USL provides a clearly defined path for the progression of male and female soccer players beginning at the youth level (USL Super Y-League/USL Super-20 League), continuing through the amateur level (USL Premier Development League/USL W-League) and up to the professional level, both outdoor and indoor (USL PRO, I-League). A platform for countless players to reach for their dreams each year, USL is devoted to developing the sport at the grassroots level in every community across the region.



USL PRO

USL PRO is the strongest, best operated and most sophisticated North American men's professional soccer league below MLS, both on and off the

field. A national league featuring a regional competition model to build natural rivalries, USL PRO will help to ensure the long-term stability of professional soccer in North America while featuring future stars and elite players from throughout the world. In addition to league play, USL PRO teams will compete in the Lamar Hunt U.S. Open Cup as well as various domestic and international exhibitions. USL PRO is affiliated with the U.S. Soccer Federation.



USL I-LEAGUE

The I-League is a national indoor soccer league that features an economically viable model for team owners. Set to debut in 2011, the I-League will offer high-level professional indoor soccer in regionalized divisions. The launch of the I-League is the initial phase of USL's efforts to build the soccer pyramid to meet the growing demands of the indoor game.

SENIOR DEVELOPMENT LEAGUES



PREMIER DEVELOPMENT LEAGUE

The top U23 men's league in North America, the USL Premier Development League (PDL) features 64 teams within four conferences across the United States and Canada. The PDL season consists of 16 regular season matches for each team, eight home and eight away, and provides elite collegiate players the opportunity to taste a higher level

of competition while maintaining their eligibility. In addition to league play, PDL teams compete in the Lamar Hunt U.S. Open Cup as well as various exhibitions. The USL Premier Development League has proven to be an important stepping-stone for top professionals now playing throughout the world.



W-LEAGUE

The first and longest-standing women's league in North America, the W-League is USL's highest level of women's soccer in the United States and Canada. The 2011 USL W-League campaign will feature 27 teams in three regional conferences playing 10-14 regular season matches. In addition to featuring international and professional stars, elite amateur players have the opportunity to compete on amateur teams in the league while

maintaining their collegiate eligibility. The league is recognized throughout the world for providing superior competition for female players, while offering affordable family entertainment for fans across North America.

YOUTH DEVELOPMENT LEAGUES



SUPER-20 LEAGUE

As the only U20 men's and women's North American amateur league, the USL Super-20 League provides the platform for top 17- to 20-year-olds in the United States and Canada to compete at the elite level. While serving as a reserve team system for many W-League and Premier Development League teams, the USL Super-20 League features teams competing in regional divisions, consisting of 8-10 regular season matches throughout the summer months.



SUPER Y-LEAGUE

Founded in 1999, the Super Y-League is dedicated to the progression of future professional players. Averaging 700 teams since 2004, the Super Y-League has steered the course for development of elite clubs, players, and coaches. Affiliated with U.S. Soccer, the Super Y-League ODP Program has opened countless doors for players to be identified for U.S. National Team programs. The Super Y-League contains the youth academies of Major League Soccer clubs, USL PRO clubs, Premier Development League and W-League clubs.

The league also serves clubs looking to develop the game from the ground up. Top youth academies such as the Chicago Magic, Mass Premier Soccer and TSF Academy have been members of the league for several seasons. USL's Super Y-League has revolutionized youth player development in North America.

2011 IMPORTANT DATES

April 29 May 14 May 15	.SYL Season Opens .USL PRO Season Opens .PDL Season Opens .W-League Season Opens .Super-20 Season Opens .Open Cup Qualifying Concludes
June 14	U.S. Open Cup Begins
June 21	U.S. Open Cup Round 2
June 28	U.S. Open Cup Round 3
July 6	W-League Roster Freeze
July 7	Super-20 Season Ends
July 12	
-	Quarterfinals
July 17	W-League Season Ends
July 20	PDL Roster Freeze
July 21-24	

July 22-24	.W-League Conference
•	Tournament
July 24	.PDL Season Ends
July 29	.USL PRO Roster Freeze
July 29-31	.PDL Conference Playoffs
	.W-League Championship
out, 20 o t	Final Four
August 5-7	PDL Championship
	Final Four
August 13	.USL PRO Season Ends
August 19-21	USL PRO Quarterfinals
August 26-28	USL PRO Semifinals
	.U.S. Open Cup Semifinals
September 2-4	USL PRO Championship
October 4	U.S. Open Cup Final
	USL Annual General
	Meeting
December	.SYL North American Finals

NUROCK SOCCER HOLDINGS

NuRock Soccer Holdings acquired USL from NIKE in August of 2009. Based in Atlanta, NuRock is led by Rob Hoskins and Alec Papadakis.

As Chairman of NuRock, Hoskins is one of the country's largest and most respected real estate developers in residential housing, and brings his valuable management and branding experience to the soccer industry. Papadakis, Chief Executive Officer and Managing Partner of NuRock Soccer Holdings, is a franchise attorney who played soccer both collegiately and professionally in the U.S.

USL's day-to-day operations take place at its new corporate headquarters in the thriving Westshore Business District, adjacent to Tampa International Airport. In addition to new headquarters, NuRock

Soccer Holdings has enhanced the USL business model with the additions of experienced team services staff in the areas of league operations, creative services, communications & new media, marketing, franchise & sponsorship sales, and registration.

Another upgrade to the USL team services staff under NuRock's watch is the addition of National Technical Director Peter Mellor. A longtime U.S. Soccer staff coach, Mellor oversees all of USL's on-field initiatives including the USL Men's and Women's Player Combines and the Super Y-League ODP national camps. He also assists USL teams with player identification and the hiring of coaching staffs while establishing a network of coaches throughout North America to assist USL teams.



EXECUTIVE MANAGEMENT

Chairman	Rob Hoskins
Chief Executive Officer	Alec Papadakis
President	Tim Holt
President Emeritus/	Francisco Marcos
Senior Director of International Development	

USL COMMUNICATIONS

Director of Communications	Jay Preble
Director, New Media	Seth Witkowicz
Coordinator, Communications	

USL CONTACT INFORMATION

United Soccer Leagues 1715 N. Westshore Boulevard, Suite 825 Tampa, FL 33607

P: (813)963-3909 F: (813)963-3807

www.uslsoccer.com

NAME & TITLE



Alec Papadakis, Chief Executive Officer Tim Holt, President Francisco Marcos, Sr. Director of Int. Development Peter Mellor, National Technical Director Chris Economides, Sr. Director, USL PRO & I-League Amanda Duffy, Senior Director, W-League Jeff McRaney, Senior Director, PDL Brian D'Amico, Sr. Director, Youth League Dev. Eddie Loewen, Director, Beach Soccer Casey Armstrong, Director, Creative Services Jason Arnold, USL PRO Operations Manager Josh Fleishman, Player Reg./Special Events Mngr. Nicholas Murray, Coordinator, Communications Jay Preble, Director, Communications Steven Short, Dir., League Growth & Partnership Kate Thibault, Director, Youth League Ops & ODP Neels Van Wyk, Director, Financial Services **David Wagner, Legal Counsel**

EMAIL		PHONE
alec.papadakis@us	Isoccer.com	813.963.3909
tim.holt@uslsoccer.	com	813.269.1348
francisco.marcos@u	uslsoccer.com	813.269.1340
peter.mellor@uslsoo	ccer.com	813.269.1342
chris.economides@	uslsoccer.com	813.269.1355
amanda.duffy@usls	occer.com	813.269.1356
jeff.mcraney@uslso	ccer.com	813.269.1354
brian.damico@uslso	occer.com	813.269.1349
eddie.loewen@usls	occer.com	813.849.0578
casey.armstrong@u	slsoccer.com	813.269.1358
jason.arnold@uslso	ccer.com	813.269.1353
josh.fleishman@usl	soccer.com	813.269.1352
nicholas.murray@us	slsoccer.com	813.269.1350
jay.preble@uslsocce	er.com	813.269.1343
steven.short@uslso	ccer.com	813.269.1359
kate.thibault@uslso	ccer.com	813.269.1346
neels.vanwyk@usls	occer.com	813.269.1344
david.wagner@usls	occer.com	813.269.1341
seth.witkowicz@usl	soccer.com	813.269.1345

Seth Witkowicz, Director, New Media

ALEC PAPADAKIS - CHIEF EXECUTIVE OFFICER

As Chief Executive Officer of USL, Papadakis serves as USL's top executive as well as an owner. Also the Chief Executive Officer and Managing Partner of NuRock Soccer Holdings, Papadakis has 35 years of domestic and international experience as a franchise attorney.

As a player in the North American Soccer League for the Atlanta Chiefs and the Boston Minutemen, Papadakis had a long, successful career in the United States at the collegiate and professional level, earning numerous accolades. He played in Atlanta for three seasons, the first two with the Chiefs and the third with the Apollos, appearing in 39 games.

He finished his career with the Boston Minutemen in 1974. His teams captured conference

regular season championships in 1971 and 1974.

Papadakis attended Hartwick College (New York) where he was a three-time First Team All-American. He received his law degree in 1976 at the University

soccer coach.





TIM HOLT - PRESIDENT

Tim Holt joined USL as director, USL First Division operations in April 1999, added the responsibility of overseeing the operations of all USL senior leagues in November of 2002, and was named vice president in 2004. He was promoted to his current position and named to the United Soccer Leagues Board of Directors in the fall of 2009 after serving as the executive vice president and COO since the beginning of 2007.

Holt served on the US Soccer Federation (USSF) Board of Directors from 2003-06, is currently the Men's Professional Representative on the National Soccer Coaches Association of America (NSCAA) Board of Directors, and has been cochair of the Lamar Hunt US Open Cup Committee after previously serving on the USSF Disciplinary Committee. In 2006, Holt was named one of Soccer America's 'Rising Stars,' recognizing the top American soccer executives under the age of 35.

Prior to joining USL, Holt was the Facility Manager for SoccerZone in Lansing (Mich.), where he was responsible for the operation of

a multi-million dollar indoor sports complex. A product of the respected FC DELCO youth club in suburban Philadelphia, Holt also served as its Director of Tournaments in 1995 & 1996 organizing and operating a 200+



team national youth soccer tournament.

Holt graduated "With Distinction" from Penn State in 1994 with a BS in Management. He went on to earn his Masters in Sport Administration at Florida State in 1998. A native of suburban Philadelphia, Holt is a member of the Radnor HS Soccer Hall of Fame. He holds a USSF coaching license and has coached at both the elite youth club and scholastic levels.

FRANCISCO MARCOS - SENIOR DIRECTOR OF INTL. DEVELOPMENT

Francisco Marcos began his path toward becoming a prominent figure in U.S. soccer by launching the magazine Soccer Monthly, which eventually became the official magazine of the U.S. Soccer Federation, while playing collegiately at Hartwick College in upstate New York.

Following graduation in 1968, Marcos created American International Sports Exchange, the first American company to develop soccer tours for teams in the US. He was responsible for recruiting the foreign contingency that became the Philadelphia Atoms championship team of 1973, leading to his position with the Tampa Bay Rowdies in 1974.

As the director of public relations and director of soccer operations and development, he and the Rowdies led a Tampa edition of a nationwide movement to teach Americans soccer. Marcos shifted to the NASL's Dallas Tornado in 1979, where he served as vice president of player personnel, joining his former coach, Al Miller. In 1980 he ignited a third soccer community in the Calgary Boomers before returning to

Tampa in 1981 as executive VP of the Rowdies.

Marcos' greatest soccer vision – a group of national leagues blanketing the United States took off in 1986 with the birth of USL.



In 2007 Marcos was honored with the U.S. Soccer Werner Fricker Builder Award, the greatest recognition bestowed by U.S. Soccer upon members. The award is presented annually to an individual who has worked tirelessly in furthering the interest of the sport of soccer without regard to personal recognition or advancement.

Adding to his list of honors, Marcos was nominated for Induction into the U.S. Soccer Hall of Fame in 2011

PETER MELLOR - NATIONAL TECHNICAL DIRECTOR

A former professional goalkeeper and longtime member of the U.S. National Team coaching staff, Mellor became USL's first national technical director in February of 2010. A staff coach with the United States Soccer Federation since 1992, Mellor manages the technical aspects of USL's player development programs and assists USL teams in scouting, development and advancement of players.

A professional goalkeeper for two decades, Mellor played 17 years in the top three tiers of English professional soccer with Burnley, Fulham, Hereford United and Portsmouth. He also served as the English U-23 National Team goalkeeper from 1969-70. Mellor's acclaim, however, is for is coaching. He joined the U.S. National Team staff in 1992 and became one of the foremost goalkeeping instructors in the United States.

Among the players Mellor has identified or coached are Kasey Keller, Marcus Hahnemann, Brad Friedel, Landon Donovan, DaMarcus

Beasley, Freddy Adu, Oguchi Onyewu, Michael Bradley, Bobby Convey and Tim Howard, whom he originally identified at age 14 and placed into the ODP program.

Mellor has also worked with numerous



players on the women's side of the game, including starting U.S. Women's National Team goalkeeper Hope Solo. He will be equally involved with the development of women's players in USL's W-League, Super-20 League and Super Y-League. Mellor designed and authored the curriculum for the first U.S. Soccer National Goalkeeping License for coaches.

LEAGUE DIRECTORS

CHRIS ECONOMIDES - SENIOR DIRECTOR, USL PRO & I-LEAGUE

A member of the USL Hall of Fame as a Builder, the former co-owner and co-founder of both the Rochester Rhinos and Carolina RailHawks joined USL in November of 2008. He was a regular member of the USL-1 Executive Committee and helped guide the Rhinos to four league and Open Cup championships. His success helped earn recognition on Street & Smith's Sports Business Journal's Top 40 Under 40 list of sports executives in 1999 and the 2001 USL-1 Executive of the Year honor.



AMANDA DUFFY - SENIOR DIRECTOR. W-LEAGUE

After two seasons as operations director for USL-2, Duffy took over as senior director of the W-League in 2010. Duffy joined USL full time as league operations administrator in March of 2008 and spent the 2008 season overseeing operations for USL-1 and USL-2. The former W-League player helped guide the Hampton Roads Piranhas to their league championship in 2003, and has played for the Central Florida Krush and Danmarks IF (Sweden). The East Carolina University masters graduate also serves as a girls youth soccer coach.



JEFF MCRANEY - SENIOR DIRECTOR, PDL

McRaney was named senior director of the Premier Development League in 2010 and oversees operations and administration for USL's most successful brand. He joined the USL staff as senior director of youth development in May, 2007. McRaney's extensive background includes serving on the staff for the various U.S. National Teams, and his responsibilities took him to the 1998 World Cup in France, the 1998 U.S. Women's Cup and the 1998 Goodwill Games. In 1999, he helped implement and manage the first U.S. Under-17 National Team Residency Program in Bradenton, Fla. His five years there took him to 30 countries and three FIFA Youth World Championship tournaments. McRaney has a Master's Degree in Sport Management and a BBA in Management from Georgia Southern.



BRIAN D'AMICO - SENIOR DIRECTOR, YOUTH LEAGUE DEVELOPMENT

Brian D'Amico joined USL as associate director, youth league & Super-20 development in March of 2010, and was elevated to senior director, youth league development six months later. A 2009 USL SoccerFest intern, D'Amico works with Kate Thibault to steer the course for the development of elite clubs, players and coaches throughout North America. A graduate of Ohio State University (2007), D'Amico also holds a Masters of Education in Sport Administration from Xavier University (2010). Previously, D'Amico interned with multiple high school athletic departments, as well as the Columbus Clippers Triple-A Professional Baseball Organization. He has also coached club and high school soccer teams in Cincinnati, Ohio.



EDDIE LOEWEN - DIRECTOR, BEACH SOCCER

A top international beach soccer player and coach, Loewen joined USL in early 2011 to lead its Soccer on the Beach initiatives. Loewen, who co-authored the FIFA beach soccer coaching manual, oversees USL's current Soccer on the Beach tournament series while also working to expand the marketing and sponsorship opportunities surrounding the tournaments. A native of Lithuania who grew up in Germany, Loewen played professionally in Germany and the U.S. and has coached and played in multiple FIFA Beach Soccer World Cups. Most recently, he served three years as Director of Coaching for Everton Florida in St. Petersburg.



TEAM SERVICES STAFF

CASEY ARMSTRONG - DIRECTOR, CREATIVE SERVICES

Armstrong joined USL in March, 2010 after three years as a creative designer for the NFL's Tampa Bay Buccaneers. She manages and designs USL print and graphics projects while working with team marketing and communications representatives to provide enhanced support and guidance for all team creative projects. She has also developed style guides and templates for team use in operations, marketing and communications, and assists expansion franchises in brand creation. Prior to joining the Buccaneers Armstrong served as senior graphic designer for Westgate Resorts. A graduate of the University of Central Florida (Graphic Design), Armstrong founded Jet Set Designs in 2003.



JASON ARNOLD - USL PRO OPERATIONS MANAGER

A three-time NCAA College Cup final four participant with the University of Maryland, Arnold joined USL in 2010 and assists Senior Director of USL Pro Chris Economides with the management and growth of both USL PRO and the I-League. Arnold serves as a primary contact for professional team executives, helping to oversee management and competition issues, the preparation of match schedules and the player disciplinary process. Prior to joining USL Arnold, a Virginia native who won a National Championship at the youth level with the Braddock Road Warhawks, served as program director for 19 Sports Tampa Bay. He received his B.A. in Criminology & Criminal Justice from Maryland in 2004.



JOSHUA FLEISHMAN – PLAYER REGISTRAR & SPECIAL EVENTS MANAGER

A University of Tampa graduate who previously assisted with USL Premier Development League operations, Fleishman administers the registration process for all players in USL's four senior leagues. He also oversees the planning and execution of all USL events, including the Annual General Meeting, league championships and all-star games, and works closely with league directors in the development of player combines and ODP camps. Fleishman previously oversaw the Land Sports Department for Camp Shohola for Boys in Greeley, Penn. and has assisted with the St. Pete Times Forum Event Coordination Department, the US Soccer Spring Showcase, the Daytona 500, the Honda Grand Prix of St. Petersburg, the 2008 NCAA Women's Final Four and the NFL Experience at Super Bowl XLIII.



NICHOLAS MURRAY - COORDINATOR, COMMUNICATIONS

Murray joined USL in 2010 from The Tampa Tribune, where he spent eight years as both a freelance sports reporter and staff member. While there, he served as the beat writer for the USSF Division 2-Pro League while also being the lead writer for prep soccer and an assistant editor. Murray has covered multiple Florida high school championship games, SYL North American Finals and Disney Soccer Showcases. He also covered the 2009 NCAA Division II Men's and Women's Final Four. Murray has contributed to ESPN Rise, and had his work has appeared in the Newark Star-Ledger, the Daytona Beach News-Journal, the Austin American-Statesman, the Miami Herald, the Fort Lauderdale Sun-Sentinel and the Manchester Evening News (England).



JAY PREBLE - DIRECTOR, COMMUNICATIONS

Preble joined USL as director of communications in 2010 after 13 years in a similar role with the Tampa Bay Lightning of the National Hockey League. He oversees the development of strategic communications plans for all USL leagues and teams as well as USL's team services plan to increase media relations efforts. He also serves as USL's main contact for national and international media. A 1992 graduate of the University of South Florida (Mass Communications/Public Relations), the South Florida native also previously worked as a sports writer for The Tampa Tribune and The Associated Press.



TEAM SERVICES STAFF

STEVEN SHORT - DIRECTOR, LEAGUE GROWTH & PARTNERSHIPS

Short joined USL in 2010 and is focused on driving USL's expansion into current and new markets. In addition to league growth, Short is also responsible for effectively partnering with external businesses in order to promote USL. A native of Louisville, Kentucky, Short previously served as a marketing assistant with multiple organizations including the University of Tennessee Athletic Department and Electronic Arts, and served as an event management intern with Disney Sports Attractions. He is a graduate of the University of Tennessee where he earned a Master of Science in Sport Management ('05) and a Bachelor of Science in Communications and Public Relations ('03).



KATE THIBAULT - DIRECTOR, YOUTH LEAGUE OPERATIONS & ODP

Thibault oversees operations for USL's Super Y and Super-20 leagues, as well as the Super Y Olympic Development Program. She joined the USL staff in November of 2008 from IMG Academies, where she helped manage the organization's PDL game-day operations and the Nike Friendlies. Prior to joining IMG Academies, Thibault coached boys and girls soccer for the Massachusetts DSA. Thibault is a graduate of Boston College (2007) and holds a Masters Degree in Education with emphasis on Sport Management/Administration from the University of Miami (2008).



NEELS VAN WYK - DIRECTOR, FINANCIAL SERVICES

Van Wyk joined the USL staff in 2000. His duties include the accounting responsibilities of the leagues, establishing financial services for teams and assisting in all aspects of finance and administration. A graduate from Rand Afrikaans University in Johannesburg, South Africa, Van Wyk holds degrees in Accounting, Business Management and Public Relations.



DAVID WAGNER - LEGAL COUNSEL

Wagner joined USL in June, 2010 and heads up the company's legal department, administering all of USL's franchise document and trademark issues. Wagner, who served as a league operations intern for USL in 2008, received a master's in Media Management from Syracuse University's S.I. Newhouse School of Public Communications. He obtained his law degree in 2010 from Syracuse University College of Law and his Bachelor of Science in Business Administration in 2007 from SUNY Geneseo.



SETH WITKOWICZ - DIRECTOR, NEW MEDIA

Witkowicz joined the USL staff in early June of 2008 and was named director, new media in 2010. In addition to managing the social media efforts of USL and its teams, Witkowicz oversees all broadcasting efforts for the league. A native of Lincoln, Nebraska, the University of Nebraska graduate completed his graduate studies at the University of Miami and St. Gregory the Great Seminary in Seward, Nebraska. He previously served a three-year stint as the director of communications with the American Council of Engineering Companies in Lincoln and had a two-year stop in Miami as a Public Relations Associate with the Miami-Dade County Health Department. Witkowicz is a member of the American Marketing Association.



PLAYER & TEAM DEVELOPMENT SUPPORT STAFF

TONY WAITERS - TECHNICAL ADVISOR

Former Canadian National Team coach Tony Waiters joined USL as a technical advisor in 2010. One of the most respected coaches in North America, Waiters works directly with USL National Technical Director Peter Mellor to support the development of all USL leagues from the Super Y-League to USL PRO. Based in Vancouver, British Columbia, Waiters focuses mainly on using his wealth of coaching experience to promote and develop the USL pyramid in Canada while also supporting the growth of USL teams in the U.S. and the Caribbean.



Not only was Waiters the first Director of the National Soccer Coaches Association of America's Goalkeeping Institute, he remains a National Staff Coach for the NSCAA and U.S. Soccer. He also has served as an English FA Staff Coach, a Canadian Soccer Association Staff Coach, a coaching director at the Liverpool Youth Development Program, a member of the FIFA Panel of Instructors and a member of the CONCACAF Coaching Commission. He was inducted into the Canadian Soccer Hall of Fame as a builder in 2001.

Waiters is best known as the only coach to lead Canada to the World Cup Finals, accomplishing the feat in 1986. He also led the Vancouver Whitecaps to the 1979 title in the now-defunct North American Soccer League.

SIGGI NAGELE - SUPER Y-LEAGUE LEARNING LAB REPRESENTATIVE

Siggi Nagele assists USL as its Super Y-League Learning Lab Representative, assisting players, coaches, teams and clubs through promotions and live presentations. The USL Super Y-League College Learning Center is focused on providing student-athletes the opportunity to obtain a quality education and play soccer at the next level. Nagele is a Region III Olympic Development Program (ODP) coach and a coach for the Clearwater (Fla.) Soccer Club. A former college soccer player, Nagele was the former head women's soccer coach at Eckerd College and has been a committee member for both the NCAA and the NSCAA.



The launch of the USL Super Y-League College Learning Center and the hiring of Nagele will provide new levels of support for young athletes, their parents, and USL clubs. While players are able to purchase access to the USL Super Y-League College Learning Center now, Nagele's services are offered to USL clubs at all levels throughout North America. Upon request, Nagele is available to provide college preparation presentations for young athletes.









US SOCCER FEDERATION

ABOUT US SOCCER FEDERATION

Founded in 1913, U.S. Soccer is one of the world's first organizations to be affiliated with FIFA, the Federation Internationale de Football Association, soccer's world governing body. U.S. Soccer has continued to grow in the 90-plus years since, and now has the largest membership among U.S. Olympic Committee national governing bodies.

As the governing body of soccer in all its forms in the United States, U.S. Soccer has helped chart the course for the sport in the USA for more than 90 years. In this time, the Federation's mission statement has been very simple and very clear: to make soccer, in all its forms, a preeminent sport in the United States and to continue the development of soccer at all recreational and competitive levels.

To that end, the sports growth in the past two decades has been nothing short of remarkable. In 1989, the U.S. Men's National Team hadn't played in a World Cup in 40 years and the U.S. Women's program was just four years old. U.S. Soccer was playing games in small stadiums that were rarely filled to capacity. There were few

games being televised (and none without commercials during play). There were no

soccer-specific stadiums, and there were no high-level professional outdoor leagues of which to speak.

Since that time, things have evolved significantly. The U.S. MNT recently competed in its fifth consecutive World Cup, and advanced to the quarterfinals at the 2002 event. U.S. Soccer is a world leader in women's soccer at every level, and the team has won two Women's World Cups, along with two Olympic Gold Medals. The United States has also hosted three World Cups with the support of its members and strong organizational abilities.

Professionally, Major League Soccer recently celebrated its 16th season of play and continues to further the development of the American player, along with the three-tiered developmental system, United Soccer Leagues. Perhaps most importantly of all, though, no fewer than five major soccer specific stadiums are in place now coast-to-coast with more facilities en route.

US OPEN CUP

Dating back to 1914, the Lamar Hunt U.S. Open Cup is the oldest cup competition in United States soccer and is among the oldest in the world. Open to all affiliated amateur and professional teams in the United States, the annual U.S. Open Cup is a single-elimination tournament.

NATIONAL TEAMS

The U.S. Soccer Federation is charged with the responsibility of managing the senior and youth national teams that participate in official FIFA competitions.

FIFA WORLD CUP

In addition to the U.S. men competing in their sixth consecutive World Cup, the US Soccer Federation has played host to three FIFA World Cup events. The U.S. hosted the 1994 Men's World Cup and the FIFA Women's World Cup of 1999 and 2003.



Landon Donovan scores game winning goal against Algeria in 2010 FIFA World Cup

US OPEN CUP





The Dewar Cup is awarded to the tournament champion

Dating back to 1914, the Lamar Hunt U.S. Open Cup is the oldest cup competition in United States soccer and is among the oldest in the world. Open to all affiliated amateur and professional teams in the United States, the annual U.S. Open Cup is a single-elimination tournament.

A total of 40 professional and amateur teams will compete in the Lamar Hunt U.S. Open Cup when it kicks off in June. The tournament will feature eight MLS clubs, the 11 U.S.-based USL PRO teams, nine qualifiers from the Premier Development League and 12 USASA qualifiers.

Although the tournament proper, conducted by the USSF, only consists of 40 teams, qualifying for the event includes nearly 100 clubs total from United Soccer Leagues and Major League Soccer alone. The USASA's National Open tournament provides hundreds of other teams from around the country the opportunity to qualify for the honor of competing in the event.

The U.S. Open Cup is a single-elimination tournament, with games tied after regulation being decided in two 15-minute overtime halves. If neither team scores during the overtime period, the winner is decided on penalty kicks. The team that advances the furthest from each level except Division 1 earns a \$10,000 cash prize. The runner-up takes home \$50,000, while the champion collects \$100,000. The winner also will have the team's name engraved on the historic Dewar Challenge Trophy, the oldest trophy in American team sports.

US OPEN CUP REVIEW

The Charleston Battery and Harrisburg City Islanders carried the USL flag proudly in the Lamar Hunt U.S. Open Cup as both pulled upsets of Major League Soccer opposition to reach the quarterfinals of the 2010 competition.

Charleston had already defeated its rival, the Carolina RailHawks, 2-1 in the second round of the competition when it travelled to face the Chicago Fire at Toyota Park in the Round of 16. After 120 scoreless minutes, the Battery's Lamar Neagle, Mike Zaher and Ian Fuller all kept their cool from the penalty spot to give the club a 3-0 shootout victory and passage into the quarterfinals.

Harrisburg also scored a dramatic victory against the New York Red Bulls. Hosting the soon-to-be Eastern Conference regular season champions, the City Islanders more than held their own into overtime, and with three minutes remaining substitute Dominic Oppong scored on the rebound of Geoff Bloes' shot.

Neither side was able to recreate its performance in the quarterfinals, the Battery falling 3-0 to the Columbus Crew and the Islanders falling 2-0 to D.C. United.

Other USL clubs that had a good year included the Portland Timbers, who in their final season before making the move to MLS were edged out by regional rival the Seattle Sounders on penalties in the Round of 16. Orlando City, the Richmond Kickers and Rochester Rhinos also came up narrowly short against MLS competition.





OPEN CUP HISTORY

Kitsan Pumas (PDI.)

Milwaukee Rampage - 2002
 Pittsburgh Riverhounds - 2001

Staten Island Vipers - 1999

San Francisco Seals - 1997

· Long Island Rough Riders - 1997

Nashville Metros - 1998

· Chicago Stingers - 1997

· Carolina Dynamo - 1996

All-time Champions From USL

• Rochester Rhinos - 1999

• Richmond Kickers - 1995

2.4

2010 CHAMPIONSHIP

Final October 5	Away Columbus Crew (MLS)	Score 1:2	Home Seattle Sounders (MLS)
Semifinals September 1 September 1		Score :1 (aet) 1:3	Home DC United (MLS) Seattle Sounders (MLS)
Quarterfinals July 6 July 6	Charleston Battery (USL-2) Chivas USA (MLS)	Score 0:3 3:1	Home Columbus Crew (MLS) Houston Dynamo (MLS)
July 7 July 21	LA Galaxy (MLS) Harrisburg City Islanders (USL	0:2 2) 0:2	Seattle Sounders (MLS) DC United (MLS)
3rd Round		Score	Home
June 29	New York Red Bulls (MLS) 0:		Harrisburg City Isles (USL-2)
June 29	Rochester Rhinos (USSF D-2)		Columbus Crew (MLS)
June 29	Charleston Battery (USL-2) 0:0		
June 29 June 29	Miami FC (USSF D-2)	0:1 0:2	Houston Dynamo (MLS)
June 29 June 29	AC St. Louis (USSF D-2)	0:2	Los Angeles Galaxy (MLS)
June 30	Austin Aztex (USSF D-2) Richmond Kickers (USL-2)	0:1	Chivas USA (MLS) DC United (MLS)
June 30	Seattle Sounders (MLS) 1:1		Portland Timbers (USSF D-2)
Julie 30	Seattle Souriders (WLS) 1.1	(4.5 1 1(5)	Tottand Timbers (0331 D-2)
2nd Round		Score	Home
June 22	LI Rough Riders (PDL)	0:1	Harrisburg City Isles (USL-2)
June 22	Real Maryland Monarchs (USL-2)	1:3	Richmond Kickers (USL-2)
June 22	Carolina RailHawks (USSF D-2)	1:2	Charleston Battery (USL-2)
June 22	Pittsburgh Riverhounds (USL-2)	0:3	Rochester Rhinos (USSF D-2)
June 22	AC St. Louis (USSF D-2)	1:0	NSC Minnesota Stars (USSF D-2)
June 22	FC Tampa Bay (USSF D-2) 1:	2 (AET)	Miami FC (USSF D-2)
June 22	Arizona Sahuaros (USASA)	1:2	Austin Aztex (USSF D-2)
June 22	Portland Timbers (USSF D-2)	4:1	Kitsap Pumas (PDL)
1st Round		Score	Home
June 15	NY Pancyprian Freedoms (USASA)	0:2	Long Island Rough Riders (PDL)
June 15		4 (AET)	Harrisburg City Isles (USL-2)
June 15	Real Maryland Monarchs 2: (USL-2)	1 (AET)	Reading United (PDL)
June 15		1 (AET)	Richmond Kickers (USL-2)
June 15	CASL Elite (USASA)	2:4	Charleston Battery (USL-2)
June 15	Charlotte Eagles (USL-2)	0:1	Carolina RailHawks (USSF D-2)
June 15	Dayton Dutch Lions (PDL)	0:2	Rochester Rhinos (USSF D-2)
June 15	Detroit United (USASA)	0:2	Pittsburgh Riverhounds (USL-2)
June 15	KC Athletics (USASA)	2:4	NSC Minnesota Stars (USSF D-2)
June 15	AC St. Louis (USSF D-2)	1:0	Des Moines Menace (PDL)
June 15	Central Florida Kraze (PDL) 1:		Miami FC (USSF D-2)
June 15	FC Tampa Bay (USSF D-2)	3:-0	Legends FC (USASA)
June 15	DFW Tornadoes (PDL)	0:3	Austin Aztex (USSF D-2)
June 15	Arizona Sahuaros (USASA) 1:		Ventura County Fusion (PDL)
June 15	Sonoma County Sol (USASA)	0:3	Portland Timbers (USSF D-2)

(USASA) Quarterfinalists from USL since 1996

• Rochester Rhinos - 2009, 2005, 2004, 1999, 1996 Charleston Battery – 2010, 2009, 2008, 2007,

Ray Area Ambassadors

- Seattle Sounders 2008, 2007, 2003, 1996
- Richmond Kickers 2007, 2004, 2001
- Wilmington Hammerheads 2009, 2003
 Harrisburg City Islanders 2010, 2009, 2007
- · Minnesota Thunder 2005, 2004
- · Crystal Palace Baltimore 2008
- · Carolina RailHawks 2007

June 15

2004, 1999

Semifinalists from USL since '96

- Rochester Rhinos 2009, 1999, 1996
- Charleston Battery 2008, 2004, 1999
- · Seattle Sounders 2008, 2007
- Carolina RailHawks 2007
 Minnesota Thunder 2005
- · San Francisco Seals 1997
- · Finalists from USL since '96
- · Rochester Rhinos 1999, 1996
- Charleston Battery 2008

AMAZING RUNS

Rochester Raging Rhinos

1999 U.S. Open Cup Round 2: Rochester 2, New York (PDL) 1 OT Round 3: Rochester 1, Chicago (MLS) 0 Quarterfinals: Rochester 2, Dallas (MLS) 1 OT Semifinals: Rochester 3, Columbus (MLS) 2 Final: Rochester 2, Colorado (MLS) 0

1996 U.S. Open Cup Round 2: Rochester 2, Fort Myers (PDL) 0 Quarterfinals: Rochester 4, Tampa Bay (MLS) 3 Semifinals: Rochester 3, Colorado (MLS) 0 Final: D.C. (MLS) 3, Rochester 0

Charleston Battery

2008 U.S. Open Cup Round 1: Charleston 3, ASC (USASA) 0 Round 2: Charleston 2, Charlotte (USL-2) 1 Round 3: Charleston 1 (4), Houston (MLS) 1 (3) PK Quarterfinals: Charleston 3, Dallas (MLS) 1 Semifinals: Charleston 1 (4), Seattle (USL-1) 1 (3) PK Final: Charleston 1 DC (MLS) 2

Richmond Kickers

1995 U.S. Open Cup Round 1: Richmond 6, Maryland (USASA) 4 Quarterfiinals: Richmond 2, Atlanta (USL-1) 1 Semifinals: Richmond 4, Chicago (USL-2) 3 Final: Richmond 1 (4), El Paso (PDL) 1 (2) PK

San Francisco Seals

1997 U.S. Open Cup Round 1: SF Bay 4, Inter SC (USASA) 0

Round 2: SF Bay 1, Seattle (USL-1) 0 Round 3: SF 2, Kansas City (MLS) 1 Quarterfinals: SF Bay 2, San Jose (MLS) 1 Semifinals: D.C. (MLS) 2. SF Bay 1

Minnesota Thunder

2005 U.S. Open Cup Round 2: Minnesota 2, Chicago (PDL) 1 Round 3: Minnesota 6, Salt Lake (MLS) 4 OT Round 4: Minnesota 4, Colorado (MLS) 1 Quarterfinals: Minnesota 3, Kansas City (MLS) 1 Semifinals: Minnesota 2, Los Angeles (MLS) 5

Des Moines Menace

2005 U.S. Open Cup Round 1: Des Moines 1 (4), Pittsburgh (USL-2) 1 (2) PK Round 2: Des Moines 3, Charleston (USL-1) 2 Round 3: Des Moines 5, Atlanta (USL-1) 1 Round 4: Des Moines 1, Kansas City (MLS) 6 Semifinals: D.C. (MLS) 2, SF Bay 1

Carolina Dynamo

2006 U.S. Open Cup Round 1: Carolina 4, Cape Cod (PDL) 3 Round 2: Carolina 1. Richmond (USL-2) 0 Round 3: Carolina 3, Seattle (USL-1) 2 OT Round 4: Carolina 2, Houston (MLS) 4

Seattle Sounders

2007 U.S. Open Cup Round 1: Seattle 4, Banat Arsenal (USASA) 1 Round 2: Seattle 2, Portland (USL-1) 1
Round 3: Seattle 3, Chivas USA (MLS) 1 Quarterfinals: Seattle 5, Colorado (MLS) 0 Semifinals: Dallas (MLS) 2, Seattle 1

GIVE YOUR FANS THE WEBSITE THEY EXPECT... WITH DEMOSPHERE!

Features include:

- > Professionally designed graphics
- > Update content easily
- > Full hosting and support
- Custom roster & schedule pages direct from USLSoccer.com
- Complete website statistics (great for selling sponsorships!)
- Integrated Ticket Sales
- > Merchandise Sales
- Camp Registration
- > Manage Your Youth Club or Affiliate


Examples of Demosphere-powered USL Clubs



RICHMOND KICKERS



RIVER CITY ROVERS



demosphere.com

facebook.com/demosphere

twitter.com/demosphere









Designed to help ensure the long-term stability of professional soccer in North America, United Soccer Leagues announced the merger of its First and Second Divisions into a single league property for 2011 - USL PRO.

USL PRO is the strongest, most sophisticated and most experienced North American men's professional soccer league below MLS, both on and off the field. Focused on franchise stability and longevity, USL PRO features 15 teams in 2011 and an unprecedented six teams with more than a decade of operational experience. The league is focused on aggressive but deliberate growth by adding teams fully capable of meeting USL and USSF standards, which are located in markets that further promote regional league play.

In 2011, USL PRO will be featured prominently on Fox Soccer Channel, with FSC televising the USL PRO Game of the Week on Friday nights beginning June 10. FSC will also televise the USL PRO Quarterfinals, Semifinals and Championship.

USL Breakaway, a monthly 30-minute magazinestyle show, will also provide timely feature content and highlights of the teams and players that comprise USL PRO. The USL breakaway cameras travel throughout North America to catch up with the personalities that make USL PRO such a compelling entertainment option.

USL PRO is a national league featuring a regional competition model to build natural rivalries and reduce travel-related costs. The U.S. Soccer Federation-affiliated league benefits from the leadership of the dedicated and experienced professional staff at USL's Tampa headquarters as well as the developmental support of USL's proven and integrated system of leagues.

USL's professional staff includes not only experienced league administrators, but also a large staff of sports professionals to assist teams in the areas of franchise development, international partnerships, marketing, ticket sales, corporate sponsorships, communications, new media, broadcast production, web services and player registration.

USL also features a full-time National Technical Director, Peter Mellor, to assist teams with player identification and to help create opportunities for player advancement both domestically and internationally. Mellor, a longtime U.S. Soccer Staff Coach, oversees the annual USL Men's Combine in Charleston, South Carolina, which has helped nearly 150 players sign professional contracts with USL, MLS and international squads since its debut in 2006.

Recent beneficiaries of the event include rising star Tom Heinemann, who signed with the Battery following the 2008 Combine. Heinemann was

named MVP of the 2010 USL-2 title game, finished last season in the USSF D2 League and is now a member of the Columbus Crew.





CHARLESTON HOLDS OFF RICHMOND

It took a spectacular finish, but the Charleston Battery held on to defeat the Richmond Kickers, 2-1, to capture the 2010 United Soccer Leagues Second Division Championship in front of 4,523 on August 28 at Blackbaud Stadium. If not for a pair of clutch saves and a little bit of luck, the ending could have been much different.

"It was exciting for all the fans but not for a coach," Battery Head Coach Mike Anhaeuser said of a final five minutes that saw Richmond skim one off the crossbar and have the potential tying goal headed off the line by a defender. "It made it exciting for everyone here and made for a great finish, and it showed what this team is all about."

Goals from Lamar Neagle and Ian Fuller staked Charleston to a 2-0 lead, but the Kickers fought back and pulled within one after a tally in the 73rd minute by Edson Elcock. With Charleston playing a man down for the final hour, Richmond turned on the heat and the national television audience watching on Fox Soccer Channel was treated to a heart-stopping finish. Elcock skipped one off the crossbar in the 89th minute, and Fuller came to the rescue to head away a Matt Delicâte shot ticketed for the top corner in the final seconds.

"[Delicâte] had a great strike on it and it just came right to me and I reacted," said Fuller, who also had a hand in the first Charleston goal. "That's the kind of team they are; they're going to fight through everything. They're a quality side.

"Once they got a goal, it's in the back of your mind that it may not happen, but at that point we were still a goal up and we were fighting through it. Tim [Melia] made some great saves and our back line was superb."

Richmond Head Coach Leigh Cowlishaw believed his squad had a great chance to win in extra time if it had found the second goal.

"We thought we had a good chance to tie the game and then go on to win it, no question," Cowlishaw said. "When you play against a team that goes down to 10 men you expect that you can go out and find a way to win it. Charleston showed that they are true champions. They got that second goal and they hung in there."

The title was Charleston's third since the team was founded in 1993, the second in USL-2. The Battery captured the 1996 title before moving up to the A-League, where they took home the 2003 championship.

The regular season champions threatened first 15 minutes in when a long ball from midfield forced Richmond keeper Ronnie Pascale just outside his box where he managed to disrupt the play against a hard-charging Alioune Gueye. Pascale barely managed to avoid a hand ball on the play.

A short time later Charleston threatened again, with league scoring champion and MVP Neagle flicking a header to the far post that fellow striker and game MVP Tom Heinemann just couldn't get to. On Charleston's next attack it broke through, with Mike Zaher's corner in the 26th minute finding Fuller, who turned and fired low. Heinemann used a deft back-heel to redirect the ball to Neagle, who slotted it home to give the hosts the lead

A straight red in the 29th for Charleston's Colin Falvey quickly changed the tone and renewed the defending champions' hopes. Falvey was whistled for tripping up Richmond striker Delicâte, who broke through the defense and was headed to goal. Richmond, which defeated Pittsburgh, 2-0, in the Semifinal, failed to capitalize on the ensuing free kick. With Falvey off Charleston dropped into a more defensive formation, moving Neagle into the midfield and leaving Heinemann alone up top.

Delicâte had Richmond's best chance of the first half on a header from 10 yards in stoppage time, but the ball fell into the hands of Battery keeper Tim Melia and the half ended 1-0.

It only took six minutes in the second half for Charleston to extend the lead, with Fuller burying a volley off Pascale's fingertips after Heinemann out-jumped a pair of Richmond defenders to win the ball.

Richmond came close to pulling one back soon after, with Melia getting a hand Elcock's header to preserve the lead. The Battery dropped into a defensive shell the rest of the way, giving up the majority of the possession to Richmond but keeping most of the action away from their goal until the final minutes.

The Kickers finally broke through when second team All-League defender Sascha Gorres fed Elcock in the box and he made no mistake, burying a low shot inside the far post to make the score 2-1.



ANTIGUA BARRACUDA FC





Chariman Gordon Derrick

CHAIRMAN – GORDON DERRICK DIRECTOR OF SOCCER – FERNANDO ABRAHAM (268)770-3056 • nandoabraham@hotmail.com

CHIEF EXECUTIVE OFFICER - BO MATTHEW

(268)720-5544 • 268-779-1111 • bo.matthew@antiguabarracudafc.com

ASSISTANT COACH - LENNY HEWLETT

268)724-1909 • futbaladdict@yahoo.com

COMMUNICATIONS - MARK BOWERS

(268)771-0866 • markglbowers@gmail.com

2011 SCHEDULE

2010 EXHIBITION RESULTS

4/17	Los Angeles	7:00
4/22	Sevilla FC	7:00
4/24	Sevilla FC	7:00
4/27	@ PR United	7:00
4/29	@ River Plate	8:00
5/1	@ Los Angeles	8:00
5/6	River Plate	7:00
5/8	River Plate	7:00
5/12	@ PR United	7:00
5/14	@ Rochester	7:00
5/18	@ River Plate	8:00
5/20	@ Charlotte	8:00
5/22	@ Sevilla	TBD
5/29	Los Angeles	7:00
6/3	Rochester	7:00
6/5	Rochester	7:00
6/10	@ Orlando	8:00
6/26	Orlando	7:00
7/2	@ Los Angeles	10:30
7/4	@ Sevilla	TBD
7/10	Wilmington	7:00
7/16	@ Richmond	7:00
8/5	PR United	7:00
8/7	PR United	7:00

Puerto Rico Islanders	L 1-3
Montreal Impact	L 0-1
Harbour View	L 0-1
Tivoli Gardens	L 0-1



Contact Information: Antigua Barracuda FC Sticky Wicket Grounds Pavilion Drive St. John's, Antigua www.antiguabarracudafc.com Stadium: Sticky Wicket Grounds Pavilion Drive St. John's, Antigua Capacity: 10,000 Surface: Grass Size: 110 x 75



CHARLESTON BATTERY





Head Coach Mike Anhaeuser

PRESIDENT - ANDREW BELL (843)971-4625 ext. 210 • andrew.bell@charlestonbattery.com GENERAL MANAGER/COACH - MIKE ANHAEUSER (843)971-4625 ext. 205 • michael.anhaeuser@charlestonbattery.com **DIRECTOR OF SALES - AMY GEGE** (843)971-4625 ext. 206 • amy.gege@charlestonbattery.com STAFF ACCOUNTANT - LUCY MCLANE

(843)971-4625 x217 • lucy.mclane@charlestonbattery.com **DIRECTOR OF MARKETING - WHITNEY WOODS**

(843)971-4625 x201 • whitney.woods@charlestonbattery.com

2011 SCHEDULE

4/9	Charlotte	7:30
4/16	@Dayton	7:30
4/23	@Richmond	6:30
4/29	@Charlotte	7:00
4/30	Pittsburgh	7:30
5/6	@Pittsburgh	7:00
5/7	@Rochester	7:00
5/13	F.C. New York	7:30
5/21	@Wilmington	7:30
5/24	Richmond	7:30
5/28	Harrisburg City	7:30
6/3	@F.C. New York	7:30
6/4	@Harrisburg City	7:00
6/9	@Sevilla F.C.	7:00
6/11	@P.R. United	8:00
6/17	Dayton	7:30
6/25	Pittsburgh	7:30
7/1	P.R. United	7:30
7/9	Orlando City	7:30
7/14	Wilmington	7:30
7/23	@Dayton	7:30
7/30	Rochester	7:30
8/6	@Orlando City	7:35
8/12	Charlotte	7:30

2010 RESULTS

4/17	@ Charlotte	W 3-2
4/24	Pittsburgh	D 0-0
4/27	@ Real Maryland	W 1-0
5/1	Charlotte	W 2-1
5/8	Harrisburg	W 3-1
5/15	Pittsburgh	W 2-1
5/21	@Pittsburgh	W 4-3
5/22	@Harrisburg	L 1-2
5/29	Real Maryland	D 2-2
6/4	Harrisburg	D 1-1
6/5	@Richmond	L 1-3
6/11	Richmond	W 4-1
6/15	CASL*	W 4-2
6/22	Carolina*	W 2-1
6/29	@ Chicago*	D 0-0
7/3	@Richmond	L 0-2
7/6	@Columbus*	L 0-3
7/9	Richmond	W 1-0
7/9	Richmond	W 1-0
7/16	Real Maryland	W 1-0
7/24	@Harrisburg	W 3-2
7/25	@Real Maryland	D 0-0
7/31	@Charlotte	D 2-2
8/7	@Pittsburgh	L 1-2
8/14	Charlotte	W 3-0
8/28	Richmond+	W 2-1

^{+ -} USL-2 Playoffs

TEAM HISTORY

Year	League	W-L-T	Pts.	PO
2010	USL-2	11-4-5	38	Champs
2009	USL-1	14-5-11	53	Qt. Fnls.
2008	USL-1	11-12-7	40	Qt. Fnls.
2007	USL-1	8-14-6	30	-
2006	USL-1	13-8-7	46	Semi.
2005	USL-1	9-14-5	32	-
2004	USL-1	7-15-6	27	
2003	USL-1	15-6-7	52	Champs
2002	USL-1	19-3-6	89	Cnf. Semi
2001	USL-1	16-9-1	73	1st Rnd.
2000	USL-1	18-8-2	87	Cnf. Semi
1999	USL-1	15-13	68	Cnf. Qt.
1998	USL-1	12-16	34	Cnf. Qt.
1997	USL-1	12-16	32	Cnf. Fnl.
1996	USL-2	12-4	34	Champs
1995	USL-2	17-3	146	Sel. Six
1994	PDL	14-4	111	Semi.
1993	PDL	8-8	72	1st Rnd.

Contact Information: 1990 Daniel Island Drive Charleston, SC 29492 www.charlestonbattery.com P: (843) 971-4625

F: (843) 856-6958

Stadium: Blackbaud Stadium 1990 Daniel Island Drive Charleston, SC 29492 P: (843) 971.4625 Capacity: 5,113 Grass: 120 x 72

⁻ U.S. Open Cup



CHARLOTTE EAGLES





Mark Steffens

(704) 841-8644 ext. 50 • pstewart@charlotteeagles.com
GENERAL MANAGER – TOM ENGSTROM
(704) 841-8644 ext. 13 • tengstrom@charlotteeagles.com
ASSISTANT GM – BENJAMIN RESSLER
(704) 841-8644 ext. 27 • bressler@charlotteeagles.com
HEAD COACH – MARK STEFFENS
(704) 841-8644 ext. 22 • msteffens@charlotteeagles.com
ASSISTAN COACH – STEVE SHAK
(704) 841-8644 ext 25 • sshak@charlotteeagles.com
DIR. OF OPS – ALLEN COURTRIGHT
(704) 841-8644 ext. 30 • acourtright@charlotteeagles.com
DIR., SALES & MARKETING – CHAD SMITH
(704) 841-8644 ext. 24 • csmith@charlotteeagles.com

PRESIDENT - PATRICK STEWART

2011 SCHEDULE

2010 RESULTS

TEAM HISTORY

W-L-T

Pts.

PO

League

4/17 4/24 5/1 5/7 5/14 5/22 5/29 6/5 6/12 6/15 6/19 6/26 7/2 7/3 7/10 7/17 7/23 7/31 8/7	Charleston @ Richmond @ Charleston Harrisburg City Pittsburgh @ Richmond @ Real Maryland @ Harrisburg Harrisburg City Real Maryland @ Carolina* @ Pittsburgh Richmond @ Pittsburgh Richmond @ Harrisburg City Richmond Real Maryland Pittsburgh Richmond Real Maryland Pittsburgh Richmond Real Maryland Real Maryland	L 2-3 W 1-0 L 1-2 W 2-0 W 2-1 L 1-3 D 0-0 D 0-0 W 2-1 L 0-2 L 0-1 L 1-3 D 1-1 U 2-1 D 1-1 D 1-1 D 1-1 L 1-2 D 1-2 D 2-2 D 2-2	
8/14	@ Charleston	L 0-3+	
* - U.S. Open Cup			

+ - USL-2 Playoffs

2009	USL-2	8-5-7	31	Final
2008	USL-2	13-2-5	44	Final
2007	USL-2	11-7-2	35	Semi.
2006	USL-2	8-4-8	32	Final
2005	USL-2	13-5-2	41	Champs
2004	USL-2	14-4-2	44	Final
2003	USL-1	6-15-7	25	-
2002	USL-1	10-14-4	50	1st Rnd.
2001	USL-1	14-10-2	66	1st Rnd.
2000	USL-2	11-4-3	54	Champs
1999	USL-2	14-4-0	63	Semi.
1998	USL-2	11-7-0	31	Qt. Fnls.
1997	USL-2	12-6-0	32	Final
1996	USL-2	12-4-0	36	Final
1995	USL-2	14-6-0	126	Cnf. Fnl.
1994	PDL	10-8-0	95	Div. Fnl.
1993	PDL	5-11-0	52	-

Contact Information: 1020 Crews Road, Suite N Matthews, NC 28105 www.charlotteeagles.com P: (704)841-8644 F: (704)841-8652

Stadium: Charlotte Christian Stadium 7301 Sardis Rd. Charlotte, NC 28270 Capacity: 1,500 Turf: 118 x 70



DAYTON DUTCH LIONS





Ivar Van Dinteren

CO-OWNER/ PRESIDENT – MIKE MOSSEL
(937)825-0959 • m.mossel@dutchlionsfc.com
CO-OWNER/ PRESIDENT – ERIK TAMMER
(937)760-6064 • e.tammer@dutchlionsfc.com
OPERATIONS MANAGER – ZACH HUFFMAN
(937)760-6067 • z.huffman@dutchlionsfc.com
COMMUNICATIONS – KATHRYN BLUHER
(937)271-8896 • k.bluher@dutchlionsfc.com
TECHNICAL DIRECTOR – COR VAN HOEVEN
(937)760-5571 • c.vanhoeven@dutchlionsfc.com
HEAD COACH –IVAR VAN DINTEREN
i.vandinteren@dutchlionsfc.com

2011 SCHEDULE

4/16 4/23 4/30 5/7 5/28 6/4 6/8 6/10 6/17 6/18 6/25 7/1 7/15	Rochester Richmond Orlando Los Angeles Charlotte Pittsburgh @ Harrisburg @ New York @ Charleston @ Charlotte @ Rochester River Plate @ Orlando @ Harrisburg	7:30 7:30 7:30 7:30 7:30 7:30 7:30 7:30
7/15	@ PR United	8:00
7/16	@ Sevilla	TBD
7/20	@ Pittsburgh	7:00
7/23	Charleston	7:30
7/27	Harrisburg	7:30
8/5	@ Wilmington	7:30
8/6	@ Richmond	7:00
8/10	New York	7:30
8/13	Wilmington	7:30

2010 RESULTS

5/8	@ Cincinnati	D 3-3
5/15	@ Cleveland	W 3-0
5/22	Michigan	W 1-0
5/26	@ Indiana	D 0-0
5/29	Kalamazoo	W 4-1
6/5	@ London	D 1-1
6/9	Indiana	L 1-4
6/12	@ Toronto	W 2-0
6/15	Rochester*	L 0-2
6/17	Cleveland	D 2-2
6/23	Cincinnati	D 2-2
6/26	@ Chicago	W 2-1
7/3	@ Michigan	W 2-1
7/9	London	L 1-2
7/11	Toronto	L 0-2
7/17	@ Kalamazoo	W 6-1
7/24	Chicago	W 2-0
* - U.S	S. Open Cup	

TEAM HISTORY

Year	League	W-L-T	Pts.	PO
2010	PDL	8-3-5	29	-

Contact Information: 8 E. Franklin St. Bellbrook, OH 45305 P: (937)723-7926 F: (937)723-8830 Stadium: Miami Valley South Stadium 3737 Upper Bellbrook Road Bellbrook, Ohio, 45305 Capacity: 4,000 Surface: Turf Dimensions: 120 x 67



F.C. NEW YORK





PRESIDENT - DOUG PETERSEN

dpetersen@fcnyemail.com

EXECUTIVE VICE PRESIDENT – JO-ELLEN TREIBER

jtreiber@fcnyemail.com

TECHNICAL DIRECTOR - MATT WESTON

westonprosoccer@hotmail.com

REGISTRAR - MARY TREIBER

COMMUNICATIONS - REGINA HEACKER

regina@fcnyemail.com

2011 SCHEDULE

4/9	@ Orlando	7:35
4/23	@ Charlotte	7:00
4/30	Orlando	7:30
5/7	Harrisburg	7:30
5/13	@ Charleston	7:30
5/14	@ Wilmington	7:30
5/21	@ Pittsburgh	7:00
5/28	@ Richmond	7:00
5/30	Rochester	3:00
6/3	Charleston	7:30
6/10	Dayton	7:30
6/12	Richmond	7:30
7/1	Sevilla	7:30
7/4	Charlotte	7:00
7/8	@ Rochester	8:00
7/9	@ Pittsburgh	7:00
7/13	River Plate	7:30
7/16	Pittsburgh	3:00
7/22	@ River Plate	8:00.
7/23	@ PR United	8:00
7/29	Wilmington	7:30
8/5	@ Harrisburg	7:00
8/7	Sevilla	2:00
8/10	@ Dayton	7:30



Contact Information: F.C. New York 377 Oak Street, Suite 411 Garden City, NY 11530 Phone: 866-827-0154 Stadium:
Belson Stadium
8000 Utopia Pkwy.
Queens, N.Y., 11439
Opened: 2002
Capacity: 6,000
Surface: Turf
Dimensions: 110 x 71







Head Coach Bill Becher

PRESIDENT - ERIC PETTIS

(717)441-4625 • epettis@papensionplanners.com

GENERAL MANAGER - KIERSTIN ROWE

(717)441-4625 kierstin@cityislanders.com

CORPORATE MARKETING - PATRICE PETTIS

(717)441-4625 patrice@cityislanders.com

HEAD COACH - BILL BECHER

(717)441-4625 • bill@cityislanders.com

ASSISTANT COACH - STEVE WIDDOWSON

(717)441-4625 • steve.widdowson@millersville.edu

2011 SCHEDULE

2010 RESULTS

Year League W-L-T Pts.

4/16	Pittsburgh	7:00
4/23	@ Pittsburgh	7:00
4/30	Rochester	7:00
5/7	@ FC New York	7:30
5/14	Richmond	7:00
5/22	Orlando City	3:00
5/28	@ Charleston	7:30
6/4	Charleston	7:00
6/8	Dayton	7:00
6/11	@ Rochester	7:00
6/17	@ Richmond	7:00
6/24	@ Los Angeles	10:30
6/26	@ Los Angeles	8:00
6/2	Charlotte	7:00
6/6	River Plate	7:00
6/10	Dayton	3:00
6/15	@ Charlotte	8:00
6/16	@ Wilmington	7:30
6/23	Los Angles	7:00
6/27	@ Dayton	7:30
6/30	Wilmington	7:00
8/5	FC New York	7:00
8/10	@ Charlotte	7:00
8/12	@ Orlando City	7:35

4/17 4/24 5/7 5/8 5/13 5/22 5/29 6/4 6/5 6/11 6/15 6/19 6/22	Charlotte @ Charleston @ Charlotte Pittsburgh Brooklyn* Richmond	D 2-2 L 0-2 L 0-2 L 1-3 L 2-3 W 2-1 D 0-0 D 1-1 L 1-2 D 1-1 W 4-2 L 0-1 W 1-0
6/29 7/3 7/8 7/10 7/17	New York* Charlotte @ Real Maryland Real Maryland @ Pittsburgh	W 1-0 W 2-1 W 1-0 W 3-2 D 1-1
7/21 7/24 7/31 8/4	@ D.C. United* Charleston @ Richmond @ Pittsburgh	L 0-2 L 2-3 L 0-2 D 1-1
8/7 8/14 * - U.S	Richmond Pittsburgh S. Open Cup	L 0-1 D 1-1

2010	USL-2	4-9-7	19	-
2009	USL-2	9-7-4	31	Semi.
2008	USL-2	7-3-10	31	1st Rnd.
2007	USL-2	11-4-5	38	Champs
2006	USL-2	8-9-3	27	
2005	USL-2	12-3-5	41	Semi.
2004	USL-2	10-7-3	33	Qt. Fnls.

Contact Information: 2090 Linglestown Rd. Suite 201 Harrisburg, Pa., 17110 P: (717)441-4625 F: (717)441-4626 Stadium: Skyline Sports Complex City Island Harrisburg, Pa., 17101 Capacity: 2,200 Surface: Grass Size: 112 x 72



LA BLUES SC





Head Coach Charlie Naimo

PRESIDENT - MARYAM MANSOURI
VICE PRESIDENT/HEAD COACH - CHARLIE NAIMO

Charlie@BluesSoccerClub.com

GENERAL MANAGER – ALYSE LAHUE

Alyse@BluesSoccerClub.com

OPERATIONS MANAGER - TRACY CORBIN

Tracy@BluesSoccerClub.com

DIRECTOR OF OPERATIONS – ALLI D'AMICO

Ally@BluesSoccerClub.com

COMMUNICATIONS - SILVIANO BARRON

Silviano@BluesSoccerClub.com

2011 SCHEDULE

_		
4/15	@ Sevilla	TBD
4/17	@ Antigua	7:00
4/20	@ PR United	7:00
4/23	@ River Plate	8:00
5/1	Antigua	8:00
5/12	Charlotte	10:30
5/14	Charlotte	10:30
5/20	@ Dayton	7:30
5/22	@ Pittsburgh	5:00
5/27	@ PR United	8:00
5/29	@ Antigua	7:00
6/1	@ River Plate	8:00
6/3	@ Sevilla	TBD
6/24	Harrisburg	10:30
6/26	Harrisburg	8:00
7/2	Antigua	10:30
7/15	River Plate	10:30
7/17	River Plate	8:00
7/22	@ Richmond	7:00
7/23	@ Harrisburg	7:00
7/29	PR United	10:30
7/31	PR United	8:00
8/10	Sevilla	10:30
8/12	Sevilla	10:30



Contact Information: 3122 Santa Monica Boulevard Suite 301 Santa Monica, Calif., 90404

P: (310)264-4649 F: (310)315-2886 Stadium: Titan Stadium Corner of State College and Yorba Linda Blvd. Fullerton, Calif., 92831 Opened: 1992 Capacity: 10,000 Surface: Grass

Dimensions: 120 x 75



ORLANDO CITY





Head Coach Adrian Heath

PHIL RAWLINS - OWNER/PRESIDENT

(407)536-5368 • prawlins@orlandocitysoccer.com

BRENDAN FLOOD - OWNER

GARY MELLOR – OWNER/DIRECTOR OF OVERSEAS OPERATIONS

STEVE DONNER - CEO

(407)536-5368 • sdonner@orlandocitysoccer.com

ADAM SOUCIE - DIR. OF COMMUNICATIONS

(407)536-5145 • asoucie@orlandocitysoccer.com

ALEX WOLF - DIRECTOR OF OPERATIONS

W 2-0

W 2-1

L 1-2

(407)536-5148 • awolf@orlandocitysoccer.com

2011 SCHEDULE

2010 RESULTS

Montral

@ St. Louis

@ Minnesota

Rochester

TEAM HISTORY

4/2	@ Richmond	5:00	ш	4/1
4/9	New York	7:35		4/1
4/16	@ Charlotte	7:00		4/2
4/22	PR United	7:35		5/1
4/30	New York @ Charlotte PR United @ New York	7:30		5/8
5/7	@Dayton	7:30		5/1
5/14	Pittsburgh	7:35		5/1
5/20	@ Rochester	7:30		5/2
5/22	@ Harrisburg	3:00		5/2
5/25	Richmond	7:05		6/5
6/2	@ Harrisburg Richmond Charlotte	7:05		6/9
6/4	@ Wilmington Antigua Wilmington	7:30		6/1
6/10	Antigua	7:35		6/1
6/18	Wilmington	7:35		6/1
6/24	@ River Plate	8:00		6/2
6/26	AntiguaSevilla	7:00		6/2
				6/2
7/1	@ Pittsburgh			7/3
7/3	@ Rochester Dayton	7:00		7/9
7/8	Dayton	7:35		7/1
7/9				7/3
				8/7
	Charleston			8/1
8/12	Harrisburg	7:35		8/2
				8/2
				0/2

	5/8	@ татра вау	D 2-2
	5/16	Baltimore Tampa Bay	W 2-1
	5/19	Tampa Bay	D 3-3
	5/26	@ Miami	W 3-1
	5/29	@ Baltimore	W 2-0
	6/5	Puerto Rico	W 2-1
	6/9	Portland	D 0-0
		Vancouver	L 1-2
	6/15	DFW Tornados*	
	6/19	Miami	W 3-1
	6/22	Arizona*	W 3-1
	0/20	(a) iviiaiiii	W 2-1
	6/29	Chivas USA*	L 0-1
	7/3	Puerto Rico	D 1-1
	7/9		D 0-0
	7/17		W 2-0
	7/31	Miami	W 3-1
	8/7		W 4-2
	8/14	@ Puerto Rico	L 0-2
	8/22		W 3-2
	8/29		D 1-1
	8/29	@ Vancouver	D 2-2
	9/4		W 2-0
	9/11	@ Puerto Rico	L 1-3
	9/16	@ Tampa Bay	
	9/18		L 1-2
	9/25		W 4-2
	10/1	@ Carolina	L 1-3
1	10/3		L 0-2
	10/6	@ Montreal+	L 0-2
	10/9	Montreal+	L 2-3

⁻ U.S. Open Cup

+ - USSF Division 2 Playoffs

Year	League	W-L-T	Pts.	PO
2010	USD2	15-7-8	53	Qt. Fnls.
2009	USL-1	5-17-8	23	

Stadium: Citrus Bowl 1610 W Church St Orlando, FL 32805 Capacity: 15,000 Surface: Turf Dimensions: 115 x 75

1540 International Parkway Suite 2000 Lake Mary, FL 32746 P: (407)536-5368 F: (407)536-5301

Contact Information:







PRESIDENT – DAVID WILKE (412)278-2200 • Dwilke@wilkecpa.com

CEO - JASON KUTNEY

(412)539-1191 • jkutney@greentreesportsplex.com

TECHNICAL DIRECTOR - GENE KLEIN

(412)539-1191 • gklein@riverhounds.com

HEAD COACH - JUSTIN EVANS

(412)539-1191 • jevans@riverhounds.com

TEAM OPERATIONS – JOHN ROTZ (412)539-1191 • jrotz@riverhounds.com

PUBLIC RELATIONS - MEGHAN ARRICO

(412)539-1191 • marrico@riverhounds.com

GAMEDAY OPERATIONS - SEAN WEST

(412)539-1191 • swest@greentreesportsplex.com

2011 SCHEDULE

2010 RESULTS

TEAM HISTORY

4/9	@ Richmond	5:00
4/16	@ Harrisburg	7:00
4/23	Harrisburg	7:00
4/29	@ Wilmington	7:30
4/30	@ Charleston	7:30
5/6	Charleston	7:00
5/14	@ Orlando City	7:35
5/21	F.C. New York	7:00
5/22	Los Angeles	5:00
5/28	Wilmington	7:00
6/4	@ Dayton	7:30
6/10	@ Wilmington	7:30
6/17	Rochester	8:00
6/24	@ Charlotte	7:00
6/25	@ Charleston	7:30
7/1	Orlando City	7:00
7/3	River Plate	7:00
7/9	F.C. New York	7:00
7/16	@ F.C. New York	3:00
7/20	Dayton	7:00
7/22	@ Rochester	8:00
7/30	Richmond	7:00
7/6	Charlotte	7:00
7/13	@ Rochester	7:00

* - U.S. Open Cup

+ - USL-2 Playoffs

Year	League	W-L-T	Pts.	PO
2010	USL-2	7-5-8	29	Semi.
2009	USL-2	6-10-4	22	
2008	USL-2	4-10-6	18	-
2007	DNP			
2006	USL-2	8-6-6	30	Semi.
2005	USL-2	6-11-3	21	
2004	USL-2	17-2-1	52	Semi.
2003	USL-1	15-9-4	49	
2002	USL-1	8-15-5	50	
2001	USL-1	10-12-4	50	Qt. Fnls.
2000	USL-1	10-14-4	49	
1999	USL-1	16-12-0	72	

Contact Information: 600 Iron City Drive Pittsburgh, PA 15205 www.riverhounds.com P: (412)539-1191 F: (412)250-0090 Stadium: Chartiers Valley Stadium 50 Thoms Run Road Bridgeville, PA 15017 Capacity: 5,000 Turf: 120 x 65



PUERTO RICO UNITED





Head Coach Charles Gatinho

PRESIDENT/CEO - RAUL BLANCO

(787)249-6665 • raul.blanco@prunited.net

GM/GAME DAY OPS -PEDRO A. ARMSTRONG

(787)564-5893 • pedro.armstrong@prunited.net

VP/DIRECTOR OF SALES - ANTONIO JARDON

(787)477-1030 • antonio.jardon@prunited.net

HEAD COACH - CHARLES GATINHO

(939)640-0199 • charles1_gatinho@yahoo.com

ASSISTANT/GOALKEEPER COACH -

FABIO GUIMARAES DE SANTANA

(939)271-8795 • frubal@hotmail.com

ADVISOR/COMMUNICATIONS TECHNICIAN MIGUEL DIAZ

787-615-4927 • miguel.diaz@prunited.net

2011 SCHEDULE

4/10 Sevilla

4/1/	River Plate	3:00
4/20	Los Angeles	7:00
4/22	@ Orlando	7:35
4/27	Antigua	7:00
4/29	@ Sevilla	TBD
5/12	Antigua	7:00
5/15	River Plate	3:00
5/19	@ Sevilla	TBD
5/27	Los Angeles	7:00
6/4	Richmond	8:00
6/11	Charleston	8:00
6/17	@ River Plate	8:00
6/19	@ Sevilla	3:00
7/1	@ Charleston	7:30
7/2	@ Wilmington	7:30
7/4	@ Richmond	1:00

Dayton

7/23 7/29

7/31

8/5

8/7

New York

@ Antigua

@ Antigua

@ River Plate

@ Los Angeles

@ Los Angeles

9) R & H @ @

3:00

8:00

8:00

10:30

8:00

7:00

7:00

8:00

2010 RESULTS

TROE Ouper Copa Di	0011
@ Huracan	L 0-4
PR Islanders	L 0-3
Sevilla	L 0-1
Huracan	W 4-1
@ PR Islanders	L 0-4
@ Sevilla	L 0-3

Contact Information: Calle Juan B. Rodriguez #352 Urb. Parque Central, San Juan, PR 00936 F: (787) 761-7243

Roberto Clemente Stadium Route 3, Km 2 Carolina, Puerto Rico Capacity: 17,000 Surface: Astroturf Dimensions: 110 x 70



RICHMOND KICKERS





Head Coach Leigh Cowlishaw

DIR. OF SOCCER – LEIGH COWLISHAW
(804)644-5425 ext. 303 • Icowlishaw@richmondkickers.com
GENERAL MANAGER – SHELLEY SOWERS
(804)644-5425 ext. 305 • ssowers@richmondkickers.com
DIR. OF SALES – HUNTER LEEMON
(804)644-5425 ext. 301 • hleemon@richmondkickers.com
ASSISTANT COACH – JESSE MYERS
(804)644-5425 ext. 306 • jmyers@richmondkickers.com
OPS MANAGER – JAKE MOYER
(804)644-5425 ext. 302 • jmoyer@richmondkickers.com

2011 SCHEDULE

4/2	Orlando City	5:00
4/9	Pittsburgh	5:00
4/15	Rochester	7:00
4/23	Charleston	5:00
4/30	@ Dayton	7:30
5/7	Wilmington	7:00
5/14	@ Harrisburg City	7:00
5/24	@ Charleston	7:30
5/25	@ Orlando City	7:05
5/28	F.C. New York	7:00
6/2	@ Sevilla FC	TBD
6/4	@ P.R. United	8:00
6/5	@ Sevilla FC	TBD
6/12	@ FC New York	7:30
6/17	Harrisburg	7:00
7/1	@ Rochester	7:30
7/4	P.R. United	1:00
7/8	Charlotte	7:00
7/9	@ Charlotte	8:00
7/16	Antigua	7:00
7/22	Los Angeles	7:00
7/30	@ Pittsburgh	7:00
8/6	Dayton	7:00
8/10	Wilmington	7:30

2010 RESULTS

4/17	Harrisburg City	D 2-2
4/24	Charlotte	L 0-1
5/1	@ Real Maryland	W 1-0
5/2	@ Pittsburgh	D 1-1
5/8	Real Maryland	D 1-1
5/16	@ Real Maryland	W 2-0
5/21	Charlotte	W 3-1
5/29	Pittsburgh	L 1-3
6/5	Charleston	W 3-1
6/11	@ Charleston	L 1-4
6/15	Baltimore*	W 1-0
6/19	@ Harrisburg City	W 1-0
6/22	@ Real Maryland*	W 3-1
6/26	@ Charlotte	D 1-1
6/30	@ D.C. United*	L 0-2
7/3	Charleston	W 2-0
7/9	@ Charleston	L 0-1
7/10	@ Charlotte	D 1-1
7/15	@ Pittsburgh	L 0-2
7/24	Pittsburgh	W 1-0
7/31	Harrisburg City	W 2-0
8/7	@ Harrisburg City	W 1-0
8/14	Real Maryland	D 1-1
8/21	Pittsburgh+	W 2-0
8/28	@ Charleston+	L 1-2

^{* -} U.S. Open Cup + - USL-2 Playoffs

TEAM HISTORY

Year	League	W-L-T	Pts.	PO
2010	USL-2	9-5-6	33	Final
2009	USL-2	11-3-6	39	Champs
2008	USL-2	14-4-2	44	Semi.
2007	USL-2	12-3-5	31	Final
2006	USL-2	13-3-4	43	Champs
2005	USL-1	10-9-9	39	Final
2004	USL-1	17-8-3	54	Qt. Fnls.
2003	USL-1	12-9-7	43	-
2002	USL-1	13-9-6	65	Final
2001	USL-1	16-7-3	76	Qt. Fnls.
2000	USL-1	20-7-1	84	Cnf. Semi
1999	USL-1	17-11-0	69	2nd Rnd.
1998	USL-1	21-7-0	57	Cnf. Semi
1997	USL-1	15-13-0	45	Div. Semi
1996	USL-2	10-8-0	28	Final
1995	PDL	15-3-0	128	Champs
1994	PDL	4-14-0	44	
1993	PDL	8-8-0	78	Div. Semi

Contact Information: 2001 Maywill Street Richmond, VA 23230 www.RichmondKickers.com P: (804)644-5425 F: (804)591-2680 Stadium: City Stadium 3201 Maplewood Avenue Richmond, Va., 23221 Capacity: 22,600 Surface: Grass Size: 117 x 72



RIVER PLATE PUERTO RICO





GENERAL MANAGER - CLAUDIO ALVAREZ DUNN

(787)585-2296 • claudio.alvarez.dunn@gmail.com, management@rivercaribe.com

ASSISTANT TO THE EXECUTIVE - JUAN FILLIPETTI

(787)461-4653 • administracion@rivercaribe

2011 SCHEDULE

2010 RESULTS

TEAM HISTORY

4/2	@ Sevilla FC	TBD
4/17	@ PR United	3:00
4/23	Los Angeles	8:00
4/29	Antigua	8:00
5/6	@ Antigua	7:00
5/8	@ Antigua	7:00
5/15	@ PR United	3:00
5/18	Antigua	8:00
5/28	Sevilla FC	8:00
6/1	Los Angeles	8:00
6/7	Rochester	8:00
6/12	Sevilla FC	6:00
6/17	PR United	8:00
6/24	Orlando	8:00
7/1	@ Dayton	7:30
7/3	@ Pittsburgh	3:00
7/6	@ Harrisburg	7:00
7/8	Wilmington	8:00
7/13	@ New York	7:30
7/15	@ Los Angeles	11:00
7/17	@ Los Angeles	8:00
7/22	New York	8:00
7/29	@ Sevilla FC	TBD
8/13	PR United	8:00

SuperCopa DirecTV	
@ Mayaguez	W 1-0
@ Fajardo	W 7-0
Fluminense	W 4-1
Mayaguez	W 1-0
Fajardo	W 7-0
@ Fluminense	W 9-1
@ Sevilla FC*	W 1-0
Sevilla FC*	D 1-1
PR Islanders*	W 1-0
@ PR Islanders*	W 2-0

Year	League	W-L-T	Pts.	PO
2010	PRSL	9-0-1	-	Champs
2009	PRSL	8-4-2	28	Semi.
2008	PRSL	14-0-2	44	Final

Contact Information: 4 Simon Madera Avenue San Juan, PR 00924 www.rivercaribe.com P: (787) 281-0202 ext. 2 F: (787) 281-0899 Stadium: UNDER CONSTRUCTION Fajardo City Sports Complex, Route 976 Fajardo, Puerto Rico, 00738



ROCHESTER RHINOS





Head Coach Bob Lilley

OWNER, CEO – ROB CLARK PRESIDENT, COO – PAT ERCOLI (585)454-3000 ext. 104

VICE PRESIDENT – DAVID CIESLINSKI

(585)454-3000 ext. 111

DIR. PUBLIC RELATIONS – ERIC TRENDEL (585)454-5425

DIR. SPONSORSHIP & MARKETING – CHRISTINE WARD (585)454-3000 ext. 131

2011 SCHEDULE

4/15	@ Richmond	7:00
4/16	@ Wilmington	7:30
4/23	@ Dayton	7:30
4/30	@ Harrisburg	7:00
5/7	Charleston	7:00
5/14	Barracuda	7:00
5/20	Orlando	7:30
5/27	Wilmington	7:30
5/30	@ New York	3:00
6/3	@ Barracuda	7:00
6/5	@ Barracuda	7:00
6/7	@ River Plate	8:00
6/11	Harrisburg	7:00
6/17	@ Pittsburgh	8:00
6/25	Dayton	7:00
7/1	Richmond	7:30
7/3	Orlando	7:00
7/8	New York	8:00
7/16	@ Orlando	7:35
7/22	Pittsburgh	8:00
7/29	@ Charlotte	7:00
7/30	@ Charleston	7:30
8/5	Charlotte	7:30
8/ 13	Pittsburgh	7:00

Contact Information: Rochester Rhinos 460 Oak Street Rochester, N.Y., 14608 Phone: 585-454-3000 Fax: 585-454-7000

2010 RESULTS

4/10	@ Miami	D 1-1
4/17	@ Portland	L 0-1
4/25	@ Austin	W 2-1
4/28	@ Minnesota	W 3-0
5/1	Carolina	D 1-1
5/8	St. Louis	W 2-1
5/19	Baltimore	L 0-1
5/22	@Vancouver	L 0-2
5/29	Vancouver	W 2-1
6/4	Minnesota	D 0-0
6/12	Baltimore	W 2-1
6/15	@Dayton*	W 2-0
6/20	@Montreal	D 1-1
6/22	@Pittsburgh *	W 3-0
6/26	Puerto Rico	W 3-0
6/29	Columbus*	L 2-1
7/3	Montreal	W 2-1
7/9	Austin	D 0-0
7/14	@ Baltimore	D 0-0
7/17	Carolina	L 0-1
7/22	@ Tampa Bay	W 1-0
7/24	@ Puerto Rico	L 1-3
7/27	@ Carolina	W 1-0
8/4	Portland	W 1-0
8/11	@ Carolina	W 2-0
8/14	Montreal	W 2-1
8/18	@ Baltimore	W 2-0
8/21	Miami	W 3-1
8/27	@ Montreal	W 2-0
9/11	Tampa Bay	W 3-0
9/17	Miami	L 1-2
9/25	@ Miami	L 0-1
10/2	@ St Louis	W 2-1
10/7	@ Puerto Rico+	L 0-2
10/9	Puerto Rico+	W 2-1

* - U.S. Open Cup + - USSF D2 Playoffs

TEAM HISTORY

Year	League	W-L-T	Pts.	РО
2010	USD2	16-8-6	54	Qt. Fnls.
2009	USL-1	11-9-10	43	Qt. Fnls.
2008	USL-1	11-9-10	43	Semi
2007	USL-1	12-10-6	42	1st Rnd.
2006	USL-1	13-4-11	50	Final
2005	USL-1	15-7-6	51	Semi.
2004	USL-1	15-10-3	48	Div. Fnl.
2003	USL-1	15-7-6	51	Semi.
2002	USL-1	17-8-3	72	Semi.
2001	USL-1	16-6-4	74	Champs
2000	USL-1	17-9-2	75	Champs
1999	USL-1	22-6-0	92	Final
1998	USL-1	24-4-0	70	Champs
1997	USL-1	14-14-0	42	1st Rnd.
1996	USL-2	14-13-0	36	Final

Stadium: Sahlen's Stadium 460 Oak Street Rochester, N.Y., 14608 Opened: 2006 Capacity: 12,500

Surface: Turf Dimensions: 120 x 77



SEVILLA FC PUERTO RICO





PRESIDENT – JOSE PEPE CONAWAY
VICE PRESIDENT – ELIZABETH TORRES
TREASURER – DR. EDWIN RODRIGUEZ
HEAD COACH – FRANCIS MUNOZ
COMMUNITY OPERATIONS – DR. JOSE VALLE

2011 SCHEDULE

4/2 River Plate TBD 4/10 @ PR United 3:00 4/15 Los Angeles TBD

7:00

3:00

@ Antigua

4/22

6/19

4/24 @ Antigua 7:00 PR United 4/29 **TBD** 5/19 PR United TBD 5/22 Antigua **TBD** 5/28 @ River Plate 8:00 6/2 Richmond TBD 6/3 Los Angeles TBD 6/5 Richmond TBD 6/9 Charleston TBD 6/12 @ River Plate 6:00

@ PR United

@ Wilmington 6/24 8:00 6/29 @ Orlando 7:05 @ New York 7:30 7/4 Antigua TBD 7/16 Dayton TBD River Plate TBD 7/29 8/7

 8/7
 @ New York
 2:00

 8/10
 @ Los Angeles
 10:30

 8/12
 @ Los Angeles
 10:30

2010 RESULTS

@ PR Islanders	D 1-1
Huracan	W 1-0
@ PR United	W 1-0
PR Islanders	L 1-2
@ Huracan	W 3-2
PR United	W 3-0
River Plate*	L 0-1
@ River Plate*	D 1-1

TEAM HISTORY

Year	League	W-L-T	Pts.	PO
2010	PRSL	4-2-2	-	Semi.
2009	PRSL	10-2-4	34	Semi.
2008	PRSL	10-2-2	32	Champs

Contact Information: P.O. Box 1797 Juncos, PR 00777 www.sevillafutbolclubpr.com P: (787) 380-3917 F: (787) 380-3917 Stadium:
Josue "Elevadito" Gonzalez
Complejo Deportivo
Juncos, PR 00777
Capacity: 2,500
Surface: Grass
Dimensions: 110 x 71







Head Coach David Irving

OWNER PRESIDENT – BILL RUDISILL
HEAD COACH – DAVID IRVING
(910)777-2111, ext.12 • coachirving@wilmingtonhammerheads.com
OPERATIONS MANAGER – HEATHER JERNIGAN
(910)777-2111, ext. 10 • heather@wilmingtonhammerheads.com
SALES AND MARKING – SARAH WALDEN
(910)777-2111, ext. 14 • sarah@wilmingtonhammerheads.com
GAME DAY OPERATIONS – ROXANNE DEMONTE
(910) 777-2111, ext. 16 • roxanne@wilmingtonhammerheads.com

2011 SCHEDULE

4/16	Rochester	7:30
4/29	Pittsburgh	7:30
5/7	@ Richmond	7:00
5/14	New York	7:30
5/21	Charleston	7:30
5/27	@ Rochester	7:30
5/28	@ Pittsburgh	7:00
6/4	Orlando	7:30
6/10	Pittsburgh	7:30
6/11	@ Charlotte	7:00
6/18	@ Orlando	7:35
6/24	Sevilla	7:30
7/2	PR United	7:30
7/8	@ River Plate	8:00
7/10	@ Antigua	7:00
7/14	@ Charleston	7:30
7/16	Harrisburg	7:30
7/22	@ Charlotte	7:00
7/23	Charlotte	7:30
7/29	@ New York	7:30
7/30	@ Harrisburg	7:00
8/5	Dayton	7:30
8/10	Richmond	7:30
8/13	@ Dayton	7:30

2009 RESULTS

4/25	@ Charlotte	D 2-2
5/1	Baltimore	W 3-0
5/8	@ Charlotte	W 6-3
5/15	@ Bermuda	D 0-0
5/17	@ Bermuda	W 1-0
5/22	@ W. Mass.	L 1-3
5/30	Pittsburgh	L 1-3
6/6	Bermuda	W 1-0
6/9	Charlotte*	W 2-0
6/13	@ Baltimore	L 1-2
6/16	@ Carolina*	W 4-3 (PK)
6/21	@ R. Maryland	W 3-0
6/27	Harrisburg	W 3-2
6/30	Chicago*	W 1-0
7/2	Charlotte	L 2-3
7/7	@ Rochester*	L 1-2
7/10	W. Mass.	W 4-0
7/17	Real Maryland	W 3-1
7/22	Richmond	W 3-2
7/25	@ Harrisburg	W 2-1
8/1	@ Pittsburgh	W 2-0
8/8	Richmond	L 0-1
8/12	Real Maryland	W 2-0
8/15	@ Richmond	D 2-2
8/22	Charlotte+	L 0-1

^{* -} U.S. Open Cup + USL-2 Playoffs

TEAM HISTORY

Year	League	W-L-T	Pts.	PO
2010	DNP			
2009	USL-2	12-3-5	41	Semi.
2008	USL-2	4-9-7	19	
2007	USL-2	4-9-7	19	-
2006	USL-2	4-9-7	19	-
2005	USL-1	12-6-2	38	Semi.
2004	USL-2	10-6-3	33	Qt. Fnls.
2003	USL-2	11-6-3	36	Champs
2002	USL-2	14-4-2	69	Final
2001	USL-2	11-7-0	50	Cnf. Fnl.
2000	USL-2	13-4-1	60	Cnf. Qt.
1999	USL-2	14-4-0	59	Cnf. Fnl.
1998	USL-2	8-10-0	24	Dv. Semi
1997	USL-2	9-9-0	25	-
1996	USL-2	7-9-0	19	Semi.

Contact Information: Wilmington Hammerheads 420 Raleigh Street, Suite E Wilmington, N.C., 28412 P: (910)777-2111 F: (910)777-2112 Stadium: Legion Field 2221 Carolina Beach Road Wilmington, N.C., 28401-7237 Capacity: 6,000 Surface: Turf Dimensions: 115 x 70





USL I-LEAGUE

The I-League is a national indoor soccer league that features an economically viable model for team owners. Set to debut in November, the I-League will offer high-level professional indoor soccer in regionalized divisions. The launch of the I-League is the initial phase of USL's efforts to build the soccer pyramid to meet the growing demands of the indoor game

Short-term plans for the league include regional divisions in the Northeast, Midwest, Mid-Atlantic, Mid-South and Southeast.

The establishment of the I-League fills a marketplace need for a professional indoor soccer league model that is economically viable for team owners. The I-League is scheduled to kick off in November, 2011 and conclude with its inaugural championship in February/March. 2012.

Consistent with the model that has properly served USL for the past quarter-century, competition will be regionally based in order to contain travel expenses, and culminate with a national championship. USL intends to affiliate the I-League directly with the U.S. Soccer Federation, which is currently without a sanctioned professional indoor soccer league.

"One of the most exciting aspects of the I-League is that it will provide existing USL professional outdoor teams with the ability to operate on a year-round basis," USL President Tim Holt said. "Additionally, the teams would have the opportunity to retain many of their established players for the entire year."

While indoor soccer is often thought of as a modern creation, the rich history of the game dates as far back as 1885, when a Canadian side faced a team from New Jersey in a series of games. Professional indoor soccer of today is a fast-paced, fiercely competitive game that features creative dribbling, pinpoint passing and acrobatic goalkeeping.







NORFOLK SHARX



Contact Information: Virginia Beach Piranhas 900 Commonwealth Place Suite 200 Virginia Beach, VA. 23464 www.norfolksharx.com P: (757)419-3317 F: (757)549-6294 Facebook: NorfolkSharXProSoccer

Norfolk Scope Arena 215 St Paul's Blvd. Norfolk, VA 23510 P: (757)664-6464 Capacity: 8,500

PRESIDENT/GM - MARCIE LAUMANN

(757)419-3317 • marcie@hrpiranhas.com

DIRECTOR OF DEVELOPMENT - SCOTT THIETJE

(757)419-3317 • scott@hrpiranhas.com

MEDIA RELATIONS - CAROL SENECHAL

(757)419-3317 • carol@hrpiranhas.com

MARKETING & ADVERTISING - PAM CATINDIG

(757)927-8257 • PamCatindig@MaverickMarketingCo.com

MARKETING & ADVERTISING - DEB COLVIN

(757)406-2363 • DebColvin@MaverickMarketingCo.com

HEAD COACH - TBA



ROCHESTER LANCERS



Contact Information: Mailing Address: Rochester Lancers 1900 Empire Blvd #255 Webster, NY 14580

Corporate Address: The Grain Tower 11 Schoen Place, 7th Floor Pittsford, New York 14534 www.rochesterlancers.com P: (585)232-5425 F: (585)671-8252 info@rochesterlancers.com Facebook: www.facebook.com/ rochesterlancers Twitter: www.twitter.com/lancersindoor

Blue Cross Arena at the War Memorial One War Memorial Square Rochester, NY 14614 www.bluecrossarena.com P: (585)758-5300 Capacity: 10,659 Field Dimensions: 200 feet (61 m) × 85 feet (26 m)

PRESIDENT/OWNER - CHRISTOPHER WILMOT

chris@rochesterlancers.com

FOUNDER/CEO - SALVATORE "SOCCER SAM" FANTAUZZO SoccerSam@rochesterlancers.com

CFO/PARTNER - STEVEN STOKES

steven@rochesterlancers.com

DIR. OF MARKETING & PROMOTIONS - KATHY GOLL

kathy@rochesterlancers.com

DIRECTOR OF MEDIA MARKETING - PATTY POWERS

patty@rochesterlancers.com

DIR. OF ELECTRONIC MEDIA - MICHAEL A. MORAN

michael@rochesterlancers.com

DIRECTOR OF PUBLIC RELATIONS - JAMES WEISE

james@rochesterlancers.com

COMMUNICATIONS ASSISTANT - LEE M. STARR

lee@rochesterlancers.com

SPONSORSHIP SALES ASST. - SEBASTIAN CURATOLO

sebastian@rochesterlancers.com

SPONSORSHIP SALES ASSOCIATE - CRAIG WATKINS

craig@rochesterlancers.com

TEAM OPERATIONS SUPERVISOR - WILLIAM GINTHER

bill@rochesterlancers.com

HEAD COACH - TBA

Note: All phone numbers are 585-232-KICK (5425). Individual extensions TBD



SYRACUSE

Also announced for 2011 is the addition of a Syracuse team to the I-League. An ownership group headed by former Rochester Rhinos and Cleveland Crunch standout Tommy Tanner will lead the team into the I-League's inaugural season. Details of the team's arena, logo and colors will be announced at a later date.

"We are delighted to have Syracuse become part of the I-League," USL PRO and I-League Senior Director Chris Economides said. "I personally am also very happy to have someone like Tommy Tanner as part of the franchise's ownership group. Tommy has proven to be a winner in everything he involves himself in, be it in sports or in business. He has a tremendous track record.

"We anticipate a great rivalry with their Thruway opponents the Rochester Lancers, just as was the case when the Rochester Rhinos played the Syracuse Salty Dogs in outdoor USL outdoor action."

Tanner is excited to be part of indoor soccer's return to Syracuse.

"To me, if you go watch the game, indoor soccer is so exciting," Tanner said. "Our ownership group is very excited to bring indoor soccer back to Syracuse. I think we're going to do great."

Tanner had an illustrious career in both indoor and outdoor soccer, winning rookie of the year honors and three championships in his time with the Cleveland Crunch.

Tanner has enjoyed a great deal of success in the business world since his playing days, and is currently the President of Empire United, a major youth soccer club in New York.







TM

USL PDL



2010 PDL CHAMPIONSHIP

TIMBERS U235 COMPLETE PERFECT RUN

It was a mouthwatering matchup. The top two seeds in the 2010 USL PDL Championship event met to determine history.

Would Thunder Bay repeat their 2008 title success? Or would it be the Portland Timbers U23 squad which would become the first team in PDL history to go undefeated through the regular season and playoffs?

In the end, playing a man down against such opposition would be too much for the Chill, which fell to Portland, 4-1, Saturday evening in the Rose City.

The first 15 minutes opened up as expected with both teams feeling each other out. The game came to life in the 17th as a straight red was shown to Thunder Bay's Rafa Heck for a high kick that sent Portland's Freddie Braun to the floor. Thunder Bay was up against it playing a man down for the remainder of the game. Always a threat to the opposition, Gustavo Oliveira mastered the Thunder Bay midfield but the organized Timbers defense limited any serious threats throughout the first half.

Striving to help his team become the first in PDL history to go undefeated through the regular season and playoffs, Hasson put the Timbers on the scoreboard 30 minutes in. Nice work down the left by Paul Ogunyemi left him clear of his defender, and the cross from the left was met in the box by Hasson. Stephen Paterson could only get a touch but it wasn't enough as the ball hit the inside netting putting the Timbers up, 1-0.

Strong all game it was the Timbers' defense that let them down just before halftime. In the 45th minute Paterson's long ball sent confusion across the Portland back line and it was Oliveira who sliced through two defenders to meet the looping service. Still with a lot to do, Oliveira's deft touch and flick over Timbers' keeper Jacob Gleeson left the net unmanned. The PDL assist leader and All-Conference selection directed the ball into the net to put the 10-man Chill level at 1-1.

The second half belonged to Rookie of the Year and League Most Valuable Player Brent Richards. Substitute Steven Evans' 51st-minute free kick into the 18 from nearly 40 yards out brought Paterson out of his box. Richards' lofted header left the Chill grounded as the ball looped into the back of the net.

Playing a man down and coming back once is tough as it is. Coming back again was too much to ask of the Chill. With Thunder Bay pressing forward desperately for an equalizer, the Timbers found acres of space in the midfield and final third. Only three

minutes after putting the Timbers back in front, Richards took the ball on the left of the Thunder Bay box and skipped inside only to have the shot blocked by the masses packing the area.



Timbers' All-Conference defenseman Ryan Kawoluk provided the long ball that helped pad the lead 61 minutes in. Again pulling Paterson out of his area, Richards rose above the Chill players and neatly headed into the open net. Up 3-1, there was no looking back as the always vociferous Timbers Army upped the volume a notch.

Thunder Bay couldn't find any room and each run into the Portland half was snuffed out. Fourteen minutes from time the Timbers iced the game as Sergio Vallalva's foul on Jordan Crasilnek in the box left referee Laudani pointing at the spot. Braun's cool finish down the middle put the Timbers up, 4-1. With the final whistle history was made as the Portland Timbers U23s ran the gauntlet untouched and ended the season 20-0-0.

Baton Rouge Capitals Defeat Reading United AC; Take Third Place

In the consolation match earlier in the day Baton Rouge downed Reading on penalty kicks after regulation ended tied at 2-2. Turning around to play only 15 hours after a tough loss the night before was never going to be easy for the Pennsylvania club. However, Reading opened the game strong pushing forward and found their reward after only two minutes as Charles Sapong slotted home to put United up, 1-0.

The sides traded goals and Reading led, 2-1, before a 45th-minute goal by Baton Rouge's PDL Defender of the Year Joe Tait locked the game at 2-2., The second half showed tired legs as chances were few and far between. The final whistle took the game to PKs. Ben Callon's cool finish from the spot ensured Baton Rouge third place in the 2010 PDL Championship.





ABBOTSFORD MARINERS





Head Coach lan Knight

PRESIDENT – BRAD NICHOLL (604)614-1090 • president@abbotsfordsoccer.com HEAD COACH – IAN KNIGHT headcoach@abbotsfordsoccer.com

2011 SCHEDULE

5/13	@ Vancouver	10:00
5/15	Victoria	6:00
5/28	Washington	8:00
5/29	Vancouver	6:00
6/4	North Sound	7:00
6/5	Tacoma	5:00
6/11	Portland	5:00
6/12	Kitsap	6:00
6/17	@ Kitsap	10:00
6/18	@ North Sound	10:00
6/25	@ Victoria	10:00
7/4	Vancouver	9:00
7/8	@ Portland	10:00
7/10	@ Tacoma	5:00
7/15	@ Washington	10:00
7/24	@ Victoria	7:00

Year	League	W-L-T	Points	РО
2010	PDL	4-11-1	13	1
2009	PDL	4-10-2	14	
2008	PDL	5-8-3	18	
2007	PDL	6-6-4	22	
2006	PDL	9-4-3	30	
2005	PDL	3-13-0	9	
1998-04	PDL	25-46-2		

Contact Information: 31897 Glenwood Avenue Abbotsford, B.C., V2T 1E4 P: (604)859-3033 F: (604)756-0567 www.abbotsfordsoccer.com

Stadium: Bateman Park 34665 Bateman Road Abbotsford, B.C., 2T6 5Z5 Capacity: 1,200 Surface: Grass Dimensions: 120 x 75



AKRON SUMMIT ASSAULT

PRESIDENT – DAVE LAUGHLIN (330)289-6312 • dlaughlin@akronmetrofc.org

(330)701-6592 • jstavros@akronmetrofc.org
IT DIRECTOR – SETH KHAMVONGSOUK

EXECUTIVE DIRECTOR - JOHN STAVROS





Head Coach Denzil L Antonio

(330)333-2255 • skhamvongsouk@akronmetrofc.org HEAD COACH – DENZIL L ANTONIO (330)807-4844 • dantonio@akronmetrofc.org

2011 SCHEDULE

5/4.4	Ohioon	7.00
5/14	Chicago	7:30
5/17	@ Cincinnati	7:30
5/19	@ River City	7:30
5/22	Indiana	7:30
6/4	Cincinnati	7:30
6/7	@ Cincinnati	7:30
6/18	River City	7:30
6/22	@ Michigan	7:30
6/26	River City	7:30
6/29	Michigan	7:30
7/2	Chicago	7:30
7/6	@ Hamilton	6:00
7/8	@ Forest City	7:30
7/12	@ Indiana	7:30
7/16	Hamilton	7:30
7/24	@ Chicago	5:00

INAUGURAL SEASON

Contact Information: 257 S. Court Street Suite 1 Medina, OH 44258 www.akronmetrofc.org P: (330)721-1410 F: (330)721-1417

P: (330)721-1410 F: (330)721-1417 Twitter: www.twitter.com/akronmetrofc

Stadium: St Vincent St Mary H.S. John Cistone Field Green Street Stadium 15 North Maple Street Akron,OH 44303 P; (330)253-9113 ext. 123 Capacity: 3,000 Surface: Field turf Dimensions: 120 x 70



BATON ROUGE CAPITALS





Head Coach Stuart Hayers

OWNER – JOHN HAMIDE info@brcapitals.com PRESIDENT – JAMES VILAS (225)769-7100 • jvilas@vit90.com VICE PRESIDENT – BEN CALLON (504)458-3392 • ben@brcapitals.com HEAD COACH – STUART HAYERS (504)458-9968

2011 SCHEDULE

5/19	@ West Texas	8:30
5/21	@ El Paso	10:00
5/27	RGV	8:00
5/29	Laredo	8:00
6/5	Nashville	8:00
6/9	@ Laredo	9:15
6/11	@ RGV	9:00
6/16	Mississippi	8:00
6/19	El Paso	8:00
6/25	@ New Orleans	8:00
6/29	New Orleans	8:00
7/2	@ Nashville	8:00
7/6	@ New Orleans	8:00

8:00

Year	League	W-L-T	Points	PO
2010	PDL	9-2-3	30	Semi.
2009	PDL	4-8-4	16	
2008	PDL	7-8-1	22	
2007	PDL	5-4-7	19	

Contact Information: 1462 Applewood Road Baton Rouge, LA 70808 www.brcapitals.com P: (504)458-3392 F: (225)761-3823 Facebook: www.facebook.com/pages/ Baton-Rouge-Capitals/108152832546543

Stadium: Parkview Baptist High School 05750 Parkview Church Road Baton Rouge, LA 70816 P; (504)458-3392 Capacity: 5,000 Surface: Turf Dimensions – 118 x 66



West Texas

New Orleans

BERMUDA HOGGES





Head Coach Kyle Lightbourne

OWNER - PAUL SCOPE pscope@bermudahogges.com HEAD COACH - KYLE LIGHTBOURNE

2011 SCHEDULE

5/27	Reading	6:00
5/29	New Jersey	6:00
6/4	Ocean City	6:00
6/8	@ Westchester	7:30
6/10	@ Brooklyn	8:00
6/12	@ Jersey	5:00
6/14	@ Long Island	7:30
6/25	Westchester	6:00
7/1	@ New Jersey	8:00
7/3	@ Ocean City	6:00
7/8	@ Reading	7:00
7/10	@ Cent. Jersey	3:00
7/14	Long Island	6:00
7/16	Brooklyn	6:00
7/21	Cent. Jersey	6:00
7/23	Jersey	6:00

Year	League	W-L-T	Points	РО
2010	PDL	4-11-1	13	
2009	USL-2	4-12-4	16	
2008	USL-2	5-13-2	17	
2007	USL-2	3-14-2	11	

Contact Information: 46 Par-la-Ville Road Suite 1135 Hamilton, BM, HM 11 P: (441)505-1100 F: (441)292-4496

Stadium: National Sports Complex 50 Frog Lane Devonshire, BM, DV 06 P: (441)295-8085 Capacity: 7,000 Surface: Grass Dimensions: 110 x 70



BROOKLYN KNIGHTS





Head Coach Joe Balsamo

PRESIDENT - JIM VOGT

JVoqt@metoval.net

GENERAL MANAGER/OPERATIONS MANAGER -STEVE VOGT

(718)908-9020 • stevevoqt@metoval.net HEAD COACH - JOE BALSAMO ibalsamo@metoval.net

2011 SCHEDULE

5/7	Reading	7:00
5/11	Long Island	7:00
5/15	@ Long Island	6:00
5/18	@ New Jersey	8:00
5/22	@ Cent. Jersey	4:00
5/28	@ Westchester	7:30
6/4	@ Jersey	7:00
6/10	Bermuda	8:00
6/18	Jersey	7:00
6/22	Ocean City	7:00
6/26	@ Reading	6:00
7/8	Cent. Jersey	8:00
7/10	New Jersey	6:00
7/16	@ Bermuda	6:00
7/20	Westchester	8:00
7/24	@ Ocean City	6:00

Year	League	W-L-T	Points	PO
2010	PDL	3-12-1	10	
2009	PDL	7-6-3	24	
2008	PDL	10-2-4	34	Cnf. Fnl.
2007	PDL	9-4-3	30	Semi.
2006	PDL	4-10-2	14	
2005	PDL	4-10-2	13	
1999-05	PDL	54-48-6		

Contact Information: 60-58 60th Street Maspeth, N.Y., 11378 www.metoval.org P: (718)908-9020 F: (718)366-6349 Facebook: www.facebook.com/ brooklynknights

Stadium: Metropolitan Oval 60-58 60th Street Maspeth, N.Y., 11378 P: (718)908-9020 Capacity: 4,000 Surface: Turf Dimensions: 110 x 68



BYU COUGARS





Head Coach Chris Watkins

2011 SCHEDULE

5/12	@Fresno	10:00
5/14	@Orange County	8:00
5/20	Fresno	9:30
5/24	Ogden	9:30
5/25	Los Angeles	9:30
5/28	@Ogden	8:00
6/10	Orange County	9:30
6/11	Southern California	9:30
6/17	@Hollywood	10:00
6/18	@Southern California	10:00
6/23	Ventura County	9:30
7/2	Ogden	9:30
7/8	@Ventura County	10:00
7/9	@Los Angeles	9:00
7/16	@Ogden	8:00
7/21	Hollywood	a-30

OWNER - BRIGHAM YOUNG UNIVERSITY **HEAD COACH - CHRIS WATKINS**

cwatkins@bvu.edu

ASSISTANT COACH/RECRUITING COORDINATOR -CHAD SACKETT

chadmsackett@yahoo.com

ASSISTANT COACH - CLAY CHRISTENSON

clay@bigbrainz.com

ASSISTANT COACH - BRANDON GILLIAM

byusoccer0@yahoo.com

GM/TRAINER - DENIECE OATES

Deniece.oates@gmail.com

MEDIA RELATIONS DIRECTOR - JAROM JORDAN

Jarom.jordan@byu.edu

Year	League	W-L-T	Points	PO
2010	PDL	4-10-2	14	1
2009	PDL	7-5-4	25	
2008	PDL	7-6-3	24	
2007	PDL	13-1-2	41	Cnf. Fnl.
2006	PDL	9-6-1	28	Cnf. Fnl.
2005	PDL	8-7-1	25	
2003-04	PDL	10-24-2		

Contact Information: 206 SFH Brigham Young University Provo LIT 84602 www.bvusoccer.com P: (801)422-8733 F: (801)422-0699

South Stadium 1000 North 150 East Provo, UT 84602 Capacity: 3,000 Surface: Grass Dimensions: 120 x 75

cwatkins@byu.edu



CAROLINA DYNAMO





Head Coach Marc Nichols

GENERAL MANAGER – SCOTT ZAPKO (336) 316-1266 • scottzapko@carolinadynamo.com HEAD COACH – MARC NICHOLS

2011 SCHEDULE

5/14	West Virginia	7:00
5/21	@ Real Maryland	7:00
5/22	@ Northern Virginia	7:00
5/28	Virginia Beach	7:00
6/4	Northern Virginia	7:00
6/9	@ West Virginia	7:30
6/17	Fredericksburg	7:00
6/18	West Virginia	7:00
6/25	Real Maryland	7:00
6/29	@ Virginia Beach	7:00
7/2	Virginia Beach	7:00
7/9	@ Fredericksburg	5:00
7/10	@ Northern Virginia	7:00
7/16	@ Fredericksburg	2:00
7/21	@ West Virginia	7:30
7/23	Real Maryland	7:00

Year	League	W-L-T	Pts.	PO
2010	PDL	7-5-4	25	
2009	PDL	10-4-2	32	Div. Semi.
2008	PDL	7-7-2	23	
2007	PDL	11-3-2	35	Cnf. Fnl.
2006	PDL	14-0-2	44	Cnf. Fnl.
2005	PDL	9-6-1	28	
1993-04	PDL/USL-2	138-60-14	1	

Contact Information: PO Box 29513 Greensboro, NC 27429 www.carolinadynamo.com P: (336);16-1266 F: (336);316-1276 Facebook: www.facebook.com/ carolinadynamo

Stadium: Macpherson Stadium 6105 Townsend Road Browns Summit, NC 27214 P: (336) 669-0841 Capacity: 3,000 Surface: Bermuda grass Dimensions: 120 x 75



CENTRAL FLORIDA KRAZE





Head Coach Joe Avallone

GENERAL MANAGER – TERRY GARZON terrygarzon@mac.com HEAD COACH – JOE AVALLONE DIRECTOR OF OPERATIONS – CRAIG MELTON DIRECTOR OF PLAYER PERSONNEL – GREG BRICK

2011 SCHEDULE

4/30	Fort Lauderdale	4:00
5/6	@ Fort Lauderdale	7:00
5/12	@ Bradenton	5:30
5/21	Mississippi	7:00
5/28	Bradenton	4:00
6/4	@ Mississippi	8:00
6/10	FC Jax	7:00
6/16	@ Bradenton	5:30
6/18	Nashville	4:00
6/26	@ FC Jax	4:00
7/1	@ Fort Lauderdale	7:00
7/8	@ Nashville	7:00
7/14	Bradenton	6:00
7/15	FC Jax	4:00
7/21	@ FC Jax	7:00
7/23	Fort Lauderdale	7:00

Year	League	W-L-T	Points	РО
2010	PDL	6-5-3	21	1
2009	PDL	4-9-3	15	
2008	PDL	11-3-2	35	Cnf. Semi.
2007	PDL	11-4-1	34	Cnf. Semi.
2006	PDL	7-7-2	23	
2005	PDL	8-6-2	26	Cnf. Semi.
1999-04	PDL	59-39-6		

Contact Information: 303 South Laurel Avenue Sanford, FL 32771 www.krazesoccer.com P: (407)947-8041 F: (407)328-7192

Stadium: Sylvan Lake Park 845 Lake Markham Road Sanford, FL 32771 P: (407)322-6567 Capacity: 2,500 Surface: Grass Dimensions 110 x 75



CENTRAL JERSEY SPARTANS





Head Coach Sam Nellins

2011 SCHEDULE

5/19	@ Long Island	8:00
5/22	Brooklyn	4:00
5/25	@ New Jersey	8:00
5/30	Jersey	5:00
6/3	@ Reading	7:00
6/5	Westchester	4:00
6/12	@ Ocean City	6:00
6/19	Ocean City	3:00
6/22	@ Westchester	7:30
6/26	New Jersey	4:00
7/2	Long Island	4:00
7/8	@ Brooklyn	8:00
7/10	Bermuda	3:00
7/13	@ Jersey	8:00
7/21	@ Bermuda	6:00
7/24	Reading	3:00

PRESIDENT – SAL AMATO samato@premiersoccergroup.com HEAD COACH – SAM NELLINS snellins@aol.com ASST. COACH – JOHN MURPHY Murph08@comcast.net OPERATIONS MANAGER – WILL HUME will@premiersoccergroup.com

Year	League	W-L-T	Pts.	РО
2010	PDL	7-5-3	27	

Contact Information: 163 E. Main St #308 Little Falls, NJ 07424 www.cjspartans.com P:(973)389-0878 F:(973)389-8119

Twitter: www.twitter.com/cjspartans10

Stadium: PDA Complex Upperpond Road Somerset, NJ, 07424 Phone: 862-432-3081 Capacity: 1,000 Surface: Turf Dimensions: 120 x 75



CHICAGO FIRE





Head Coach Mark Spooner

PRESIDENT - TODD SHORT (708)496-6648 • tshort@chicago-fire.com HEAD COACH - MARK SPOONER (708)496-6647 • mspooner@chicago-fire.com MEDIA RELATIONS - JEFF CRANDALL jcrandall@chicago-fire.com

2011 SCHEDULE

_		
5/14 5/21 5/28 5/30 6/2 6/3 6/9 6/16 6/18 6/24	@ Akron Cincinnati River City @ Michigan @ Akron Hamilton Indiana @ River City @ Cincinnati Indiana	7:30 7:30 7:30 7:30 7:30 8:00 8:00 7:30 8:00
6/28 7/8	Forest City @ Hamilton	8:00 6:00
7/10	@ Toronto	2:00
7/16 7/20	@ Indiana Michigan	7:30 7:30
7/24	Akron	5:00

Year	League	W-L-T	Pts.	PO
2010	PDL	9-5-2	29	
2009	PDL	10-1-5	35	Final
2008	PDL	8-2-6	30	1st Rnd.
2007	PDL	8-4-4	28	Cnf. Fnl.
2006	PDL	14-2-0	42	Cnf. Fnl.
2001-05	PDL	72-10-8		

Contact Information:
TOYOTA PARK
7000 South Harlem Avenue
Bridgeview, IL 60625
www.chicagofrepremier.com
P: (708)496-6766
F: (708)496-6050
Facebook: www.facebook.com/
chicagofrepremier
Twitter: www.twitter.com/chifirepremier

Stadium: Toyota Park 7000 South Harlem Avenue Bridgeview, IL 60455 Phone: 708-594-7200 Capacity: 20,000 Surface: Grass Dimensions: 120 X 75



CHIVAS EL PASO PATRIOTS





Head Coach Enrique Cervantes

VICE PRESIDENT - MITCHEL DOBLADO

(915)771-6620 • mdoblado@chivaselpaso.com

2011 SCHEDULE

5/4 @ West Texas 12:00 5/7 West Texas 10:00 5/13 @ RGV 9:00 5/14 @ Laredo 9:15 5/19 New Orleans 10:00 6/3 @ Laredo 9:15 6/4 @ RGV 9:00 6/11 West Texas 10:00 6/18 @ New Orleans 8:00 6/24 Laredo 10:00 6/25 RGV 10:00 7/9 RGV 10:00 7/23 Laredo 10:00			
5/7 West Texas 10:00 5/13 @ RGV 9:00 5/14 @ Laredo 9:15 5/19 New Orleans 10:00 6/3 @ Laredo 9:15 6/4 @ RGV 9:00 6/11 West Texas 8:00 6/18 @ New Orleans 8:00 6/19 @ Baton Rouge 8:00 6/24 Laredo 10:00 6/25 RCV 10:00 7/2 @ West Texas 9:00 7/9 RGV 10:00			
5/13 @ RGV 9:00 5/14 @ Laredo 9:15 5/19 New Orleans 10:00 6/3 @ Laredo 9:15 6/4 @ RGV 9:00 6/11 West Texas 10:00 6/18 @ New Orleans 8:00 6/19 @ Baton Rouge 8:00 6/24 Laredo 10:00 6/25 RGV 10:00 7/9 RGV 10:00	5/4	@ West Texas	12:00
5/14 @ Laredo 9.15 5/19 New Orleans 10:00 6/3 @ Laredo 9:15 6/4 @ RGV 9:00 6/11 West Texas 10:00 6/19 @ New Orleans 8:00 6/19 @ Baton Rouge 8:00 6/24 Laredo 10:00 6/25 RGV 10:00 7/2 @ West Texas 9:00 7/9 RGV 10:00	5/7	West Texas	10:00
5/19 New Orleans 10:00 6/3 @ Laredo 9:15 6/4 @ RGV 9:00 6/11 West Texas 10:00 6/18 @ New Orleans 8:00 6/19 @ Baton Rouge 8:00 6/24 Laredo 10:00 6/25 RGV 10:00 7/2 @ West Texas 9:00 7/9 RGV 10:00	5/13	@ RGV	9:00
6/3 @ Laredo 9:15 6/4 @ RGV 9:00 6/11 West Texas 10:00 6/18 @ New Orleans 8:00 6/19 @ Baton Rouge 6:00 6/24 Laredo 10:00 6/25 RGV 10:00 7/2 @ West Texas 9:00 7/9 RGV 10:00	5/14	@ Laredo	9:15
6/4 @ RGV 9:00 6/11 West Texas 10:00 6/18 @ New Orleans 8:00 6/19 @ Baton Rouge 8:00 6/24 Lared 10:00 6/25 RGV 10:00 7/2 @ West Texas 9:00 7/9 RGV 10:00	5/19	New Orleans	10:00
6/11 West Texas 10:00 6/18 @ New Orleans 8:00 6/19 @ Baton Rouge 8:00 6/24 Laredo 10:00 6/25 RGV 10:00 7/2 @ West Texas 9:00 7/9 RGV 10:00	6/3	@ Laredo	9:15
6/18 @ New Orleans 8:00 6/19 @ Baton Rouge 8:00 6/24 Laredo 10:00 6/25 RGV 10:00 7/2 @ West Texas 9:00 7/9 RGV 10:00	6/4	@ RGV	9:00
6/19 @ Baton Rouge 8:00 6/24 Laredo 10:00 6/25 RGV 10:00 7/2 @ West Texas 9:00 7/9 RGV 10:00	6/11	West Texas	10:00
6/24 Laredo 10:00 6/25 RGV 10:00 7/2 @ West Texas 9:00 7/9 RGV 10:00	6/18	@ New Orleans	8:00
6/25 RGV 10:00 7/2 @ West Texas 9:00 7/9 RGV 10:00	6/19	@ Baton Rouge	8:00
7/2 @ West Texas 9:00 7/9 RGV 10:00	6/24	Laredo	10:00
7/9 RGV 10:00	6/25	RGV	10:00
	7/2	@ West Texas	9:00
7/23 Laredo 10:00	7/9	RGV	10:00
	7/23	Laredo	10:00

Year	League	W-L-T	Points	PO
2010	PDL	6-6-4	19	
2009	PDL	8-6-2	26	-
2008	PDL	8-5-3	27	
2007	PDL	8-6-2	26	Cnf. Semi.
2006	PDL	7-7-2	23	
2005	PDL	11-3-2	35	Final
89-04	USL	157-175-16		

Contact Information: 6941 Industrial Blvd. El Paso, TX 79915 www.elpaso-patriots.com P:(915) 771-6620 F:(915) 778-8802 Facebook: www.facebook.com/ chivaselpaso.com Twitter: www.twitter.com/ chivaselpaso.com

Stadium: Gary Del Palaocio Field of Dreams 6941 Industrial El Paso, Texas, 79915 Phone: 915-771-6620 Capacity: 2,300 Surface: Grasss Dimensions: 110 x 70



CINCINNATI KINGS





Head Coach Roby Stahl

GENERAL MANAGER - JT ROBERTS

(859)442-5800 • gm@kingssa.com HEAD COACH - ROBY STAHL (859)442-5800 • Roby@kingssa.com

DIRECTOR OF SOCCER OPS – JEREMY ROBERTSON

(859)442-5800 • socoperations@kingssa.com

ASST. DIRECTOR SOCCER OPS – DAVID ROBERTSON (513)543-1116 • drobertson@kingssa.com

2011 SCHEDULE

5/17	Akron	7:30
5/21	@ Chicago	7:30
5/23	Michigan	7:30
5/25	@ Indiana	7:30
6/4	@ Akron	7:30
6/7	Akron	7:30
6/11	@ River City	7:30
6/15	@ Toronto	7:00
6/16	@ Hamilton	6:00
6/18	Chicago	7:30
6/23	River City	7:30
6/26	Toronto	2:00
7/2	Indiana	5:00
7/9	@ Michigan	7:30
7/15	Hamilton	7:30
7/16	@ River City	7:30

Year	League	W-L-T	Pts.	PO
2010	PDL	6-6-4	22	1
2009	PDL	4-9-3	15	-
2008	PDL	3-10-3	12	1
2007	USL-2	4-11-5	17	
2006	USL-2	9-8-3	30	Semi.
2005	USL-2	7-8-5	26	

Contact Information: 1018 Town Drive Wilder, KY 41076 www.KingsSoccerSA.com P: (859)442-5800 F: (859)442-9003 Facebook: www.facebook.com/ kingssocceracademy

Twitter: www.twitter.com/KingsSoccer
Stadium:

Town & Country Soccer Complex 1018 Town Drive, Wilder, KY 41076 Phone: 859-442-5800 Capacity: 2,500 Surface: Turf

Dimensions : 115 x 75



DES MOINES MENACE





Head Coach Laurie Calloway

2011 SCHEDULE

F/4.4	0.1	0.00
5/14	St. Louis	8:30
5/18	@ Springfield	8:30
5/21	St. Louis	8:30
5/25	@ Kansas City	8:30
6/1	@ Kansas City	8:30
6/7	@ Winnipeg	8:00
6/8	@ Winnipeg	8:00
6/10	@ Thunder Bay	7:30
6/11	@ Thunder Bay	7:30
6/18	Kansas City	8:30
6/24	@ St. Louis	6:00
7/1	Winnipeg	8:30
7/2	Winnipeg	8:30
7/8	Thunder Bay	8:30
7/9	Thunder Bay	8:30
7/23	Kansas City	8:30

OWNER-KYLE KRAUSE

(515)457-6000

GENERAL MANAGER - TODD MEINERS

(515)457-6366 • tcm@menacesoccer.com

HEAD COACH - LAURIE CALLOWAY

(515)457-6301 • ljc@menacesoccer.com

DIRECTOR OF OPS - ADAM SMALL

(515)457-6365 • ajs@menacesoccer.com

DIRECTOR OF SALE & MARKETING - STEVE FULTON

(515)457-6163 • sjf@MenaceSoccer.com

ACADEMY DIRECTOR - ABBY SHOWALTER

(515)457-6034 • abs@menacesoccer.com

ASST. COACH - NEATHAN GIBSON

(515)457-6364 • nwg@MenaceSoccer.com

GOALKEEPER COACH - KEVIN SCHALK

(515) 457-6364 • kxs@MenaceSoccer.com

Year	League	W-L-T	Pts.	РО
2010	PDL	6-3-7	25	
2009	PDL	11-1-4	37	Cnf. Fnl.
2008	PDL	7-4-5	26	
2007	PDL	8-7-1	25	
2006	PDL	10-4-2	32	Cnf. Semi.
2005	PDL	12-3-1	37	Champs
1994-04	PDL	117-77-6		

Contact Information:
6400 Westown Parkway
West Des Moines, IA 50266
www.MenaceSoccer.com
P(515) 226-8890
F:(515) 226-1595
Facebook: www.facebook.com/DMmenace
Twitter: www.titter.com/MenaceSoccer

Stadium: Valley Stadium 4440 Mills Civic Parkway West Des Moines, IA 50265 Phone: 515-633-5000 Capacity: 10,000 Surface: Turf Dimensions: 120 X 72



FC JAX DESTROYERS





General Manager Eric Dutt

GENERAL MANAGER - JAY GOLOMB

jkgsoccer@comcast.net HEAD COACH – ERIC DUTT (386) 848-3677 • fcjaxpdl@gmail.com

2011 SCHEDULE

=		
5/13	@ Mississippi	8:00
5/15	@ Nashville	8:00
5/19	Mississippi	7:00
5/23	Nashville	7:00
6/5	IMG Bradenton	4:00
6/10	@ Central Florida	7:00
6/12	@ Fort Lauderdale	4:00
6/17	Fort Lauderdale	8:00
6/24	@ IMG Bradenton	5:30
6/26	Central Florida	4:00
7/8	@ IMG Bradenton	5:30
7/10	@ Fort Lauderdale	4:00
7/16	@ Central Florida	4:00
7/17	Fort Lauderdale	4:00
7/21	Central Florida	7:00
7/23	IMG Bradenton	4:00

INAUGURAL SEASON

Contact Information: 4600 Touchton Road East Suite 1150 Jacksonville, FL 32246 www.fcjaxsoccer.com P: (443)996-4161

Stadium:



FOREST CITY LONDON





Head Coach Martin Painter

PRESIDENT & CEO - IAN CAMPBELL

icampbell@fclondon.ca

HEAD COACH - MARTIN PAINTER

mpainter@fclondon.ca

DIRECTOR OF MARKETING – COMMUNICATIONS JOSEPH FARINA

jfarina@fclondon.ca

OPERATIONS MANAGER - MELINDA MAIKA

melinda@fclondon.ca

2011 SCHEDULE

4:00 7:30 4:00 6:00
4:00
6:00
7:30
7:30
7:30
8:00
7:30
7:00
TBD
7:30
11:00
7:30
7:30
3:00

Year	League	W-L-T	Points	PO
2010	PDL	10-1-5	35	Cnf. Semi.
2009	PDL	8-3-5	29	Div. Semi.

Contact Information: 515 Richmond Street PO BOX 11 London, ON N6A4V3 www.fclondon.ca P: (519)200-7120 F: (519)645-0781 Facebook: http://www.facebook.com/ group.php?glid=42414971721 Twitter: www.bwtter.com/ECI ondon

Stadium: London German Canadian Club 1 Cove Road London, Ontario, N6A 4V3 Capacity: 1,000 Surface: Grass Dimensions: 115 x 71



FORT LAUDERDALE SCHULZ ACADEMY





Head Coach Josef Schulz

HEAD COACH – JOSEF SCHULZ Jschulz575@aol.com

2011 SCHEDULE

4/30	@ Central Florida	4:00
5/6	Central Florida	7:00
5/8	@ IMG Bradenton	5:30
5/15	IMG Bradenton	6:00
5/21	Nashville	8:00
5/25	IMG Bradenton	8:00
6/2	@ IMG Bradenton	5:30
6/12	FC Jax	4:00
6/17	@ FC Jax	8:00
6/24	@ Mississippi	8:00
6/26	@ Nashville	8:00
7/1	Central Florida	7:00
7/3	Mississippi	6:00
7/10	FC Jax	4:00
7/17	@ FC Jax	4:00
7/23	@ Central Florida	7:00

Year	League	W-L-T	Points	РО
2010	PDL	0-12-2	2	-

Contact Information: 10707 San Bernardino Way Boca Raton, FL 33428 www.schulzacademy.com P: (561)479-2637 F: (561)479-4754

Stadium: Central Broward Regional Park Stadium 3700 NW 11th Place Lauderhill, FL 33111 P:(954) 321-1170 Capacity: 6,000 Grass: 120 x 75



FREDERICKSBURG HOTSPUR





Head Coach Carl Gray

GENERAL MANAGER – PETE CINALLI (540)368-5425 • fasagm@fasasoccer.org TEAM ADMINISTRATOR – CHUCK PERRIN (540)582-5663 • chperrinjr@comcast.net OPERATIONS MANAGER – MARK BUSHMAN (540)809-3059 • soccertalk@hotmail.com

2011 SCHEDULE

5/7	@ Virginia Beach	7:00
5/15	West Virginia	2:00
5/21	Northern Virginia	5:30
5/29	@ Northern Virginia	7:00
5/30	Real Maryland	5:00
6/4	@ Virginia Beach	7:00
6/11	@ West Virginia	7:30
6/17	@ Carolina	7:00
6/19	Northern Virginia	5:30
6/23	@ West Virginia	7:30
6/25	Virginia Beach	5:30
7/9	Carolina	5:00
7/10	@ Real Maryland	4:00
7/16	Carolina	2:00
7/17	Virginia Beach	3:00
7/24	@ Real Maryland	4.00

INAUGURAL SEASON

Contact Information: 3411 Shannon Park Drive Suite 102 Frederlicksburg, VA 22408 www.fasasoccer.org P: (540)368-5425 Facebook: www.fasobook.com/pages/ Facebook: www.fasobook.com/pages/ FASA-Frederlicksburg-Area-Soccer-Association/145095148880046 Twitter: witter.com/fasasoccer

Stadium:
Battleground Soccer Stadium
University of Mary Washington
Hanover Street
Phone: 540-368-5425
Capacity: 850
Surface: Bermuda grass
Dimensions: 120 x 74



FRESNO FUEGO





Head Coach Scott Alcorn

GENERAL MANAGER - JEREMY SCHULTZ

(559)324-9422 • jschultz@fresnogrizzlies.com
DIR. OF CORPORATE SALES – FABRICIO CODECEIRA

(559)320-2543 • fcodeceira@fresnogrizzlies.com

DIR.OF MARKETING & TICKET SALES - JACOB ICE

(559)320-2521 • jice@fresnogrizzlies.com HEAD COACH – SCOTT ALCORN

(559)281-77802 • pamscott@pacbell.net

2011 SCHEDULE

4/29	Hollywood	10:00
5/1	@ Ventura County	8:00
5/12	BYU	10:00
5/14	Ogden	10:00
5/20	@ BYU	9:30
5/21	@ Ogden	8:00
6/4	@ Los Angeles	9:00
6/5	@ Hollywood	10:00
6/11	Ventura County	10:00
6/18	Los Angeles	10:00
7/1	Orange County	10:00
7/10	@ Orange County	8 p.m.
7/14	Hollywood	10:00
7/16	Southern California	10:00
7/23	@ Southern California	10:00
7/24	@ Los Angeles	9:00

Year	League	W-L-T	Points	PO
2010	PDL	8-4-4	28	-
2009	PDL	6-6-4	22	
2008	PDL	9-5-2	29	Cnf. Semi.
2007	PDL	10-4-2	32	Semi.
2006	PDL	7-7-2	23	
2005	PDL	10-5-1	31	Cnf. Semi.
2003-04	PDL	25-9-2		

Contact Information: 1800 Tulare Street Fresno, CA 93721 www.fresnofuego.com P: (559)320-2520 F: (659)264-0795 Facebook: www.facebook.com/profile. php?id=100000197510097

Stadium: Chukchansi Park 1800 Tulare Street Fresno, CA 93721 Phone: 559-320-4487 Capacity: 12,500 Surface: Grass Dimensions: 110 x 70



HAMILTON FC RAGE





Head Coach Brett Mosen

PRESIDENT – VALDI GRECO (905)515-1242 • vgreco@hamiltonfc.com VICE PRESIDENT – NEIL BROWN (416)917-9146 • nbrown@hamiltonfc.com DIRECTOR OF FOOTBALL – BRETT MOSEN (647)881-9020 • bmosen@hamiltonfc.com

2011 SCHEDULE

5/25	@ Toronto	11:00
5/29	Ottawa	6:00
6/3	@ Chicago	7:30
6/7	Forest City	6:00
6/10	Toronto	6:00
6/16	Cincinnati	6:00
6/18	@ Michigan	7:30
6/21	Toronto	6:00
6/24	@ Forest City	7:30
7/1	@ Forest City	7:00
7/3	Michigan	6:00
7/6	Akron	6:00
7/8	Chicago	6:00
7/15	@ Cincinnati	7:30
7/16	@ Akron	7:30
7/20	@ Ottawa	7:00

INAUGURAL SEASON

Contact Information: Hamilton FC Rage 1185 Stonechurch Road East Hamilton, Ontario, Canada L8W 2C6 www.hamiltonfc.com P: (905)389-5090 F: (905)388-0711

Stadium: Brian Timmis Field 75 Balsam Avenue North Hamilton, Ontario L8L 8C1 Capacity: 5,000 Surface: Grass Dimensions: 100 x 80



HOLLYWOOD UNITED HITMEN

hmier@hollywoodutd.com





Head Coach Jose Botello

GENERAL MANAGER – JASON MATHOT (310) 471-7481 • jason@hollywoodutd.com DIRECTOR OF OPERATIONS – KENZO BERGERON Kbergeron@hollywoodutd.com HEAD COACH – JOSE BOTELLO jbotello@hollywoodutd.com ASST. COACH – HUMBERTO MIER

2011 SCHEDULE

4/29	@Fresno	10:00
5/7	@Orange County	8:00
5/13	@Ventura County	10:00
5/21	Southern California	10:00
5/28	Los Angeles	10:00
6/2	Ventura County	10:00
6/5	Fresno	10:00
6/7	Orange County	10:00
6/11	@Los Angeles	9:00
6/17	BYU	10:00
6/25	@Southern California	10:00
7/1	Ventura County	10:00
7/8	Ogden	10:00
7/14	@Fresno	10:00
7/21	@BYU	9:30
7/23	@Ogden	8:00

Year	League	W-L-T	Points	РО
2010	PDL	10-3-3	33	Cnf. Semi.
2009	PDL	10-3-3	33	Cnf. Semi.

Contact Information: 11630 Chayote Street #4 Los Angeles, CA 90049 www.hollywoodutd.com P: (310)471-7481 F: (818)888-8564

Stadium: Contreras Stadium 322 Lucas Avenue Los Angeles CA 90017



IMG BRADENTON ACADEMICS





Head Coach Thomas Durkin

GENERAL MANAGER - AMANDA GATCHEL (941)752-2677 • agatchel@imgworld.com DIRECTOR OF OPS - DION DANIELS (941)752-2674 ddaniels@imgworld.com

HEAD COACH - THOMAS DURKIN (941)752-2676 • tdurkin@imaworld.com

2011 SCHEDULE

5/8	Fort Lauderdale	5:30
5/12	Central Florida	5:30
5/15	@ Fort Lauderdale	6:00
5/25	@ Fort Lauderdale	8:00
5/28	@ Central Florida	4:00
6/2	Fort Lauderdale	5:30
6/5	@ FC Jax	4:00
6/11	@ Mississippi	8:00
6/16	Central Florida	5:30
6/19	Nashville	TBD
6/24	FC Jax	5:30
7/1	Mississippi	5:30
7/8	FC Jax	5:30
7/10	@ Nashville	7:00
7/14	@ Central Florida	6:00
7/23	@ FC Jax	4:00

Year	League	W-L-T	Points	РО
2010	PDL	5-5-4	19	
2009	PDL	9-2-5	32	Semi.
2008	PDL	10-2-4	34	Cnf. Semi.
2007	PDL	8-4-4	24	
2006	PDL	11-4-1	34	Cnf. Semi.
2005	PDL	8-8-0	24	
1998-04	PDL	61-52-6		

Contact Information: 5500 34th Street West Bradenton, FL 34210 www.imgacademies.com P:(941) 752-2677 F:(941) 752-2544

Stadium: IMG Soccer Academy Bollettieri Blvd, Bradenton, Fl 34210 Phone: 941-752-2677 Capacity: 1,500 Surface: grass Dimensions: 120 x 80



INDIANA INVADERS





Head Coach Mario Manta

DIRECTOR OF MARKETING - MAMBA CHISONI

(574)876-7341 • invaderscoach@hotmail.com

DIR. OF YOUTH DEVELOPMENT - PAUL KERRIDGE

(812)219-6601 • kerridgepaul@hotmail.com INDOOR OPERATIONS - MUSA KAMARA

(313)254-2218 • mkamara12@yahoo.com

HEAD COACH - MARIO MANTA

(574)532-1408 • ininvaders@aol.com

2011 SCHEDULE

5/22	@ Akron	7:00
5/25	Cincinnati	7:30
5/28	@ Michigan	12:00
5/30	River City	7:30
6/5	Toronto	7:30
6/9	@ Chicago	8:00
6/18	@ Forest City	7:30
6/19	@ Toronto	1:00
6/24	@ Chicago Forest City	8:00 7:30
7/1	@ River City	7:30
7/2	@ Cincinnati	5:00
7/6	Michigan	7:30
7/12	Akron	7:30
7/16	Chicago	7:30
7/20	River City	7:30

Year	League	W-L-T	Points	РО
2010	PDL	8-7-1	24	
2009	PDL	5-7-4	19	
2008	PDL	6-6-4	22	
2007	PDL	5-9-2	17	
2006	PDL	8-4-4	28	
2005	PDL	11-5-0	33	1
98-04	PDL	61-54-5		

Contact Information: 50929 Mulholland Drive South Bend, IN 46628 www.invadersfc.com P: (574)287-0101 F: (574)272-2383

Stadium: Invaders Soccer Complex 55200 Pine Road South Bend, IN, 46628 Phone: 574-287-0101 Capacity: 10,000 Surface: Grass Dimensions: 120 x 70



JERSEY EXPRESS





Head Coach George Vichniakov

OWNER/CHAIRMAN – JOE BRANCO GENRAL MANAGER – GALI MAIMON (917)907-4092 • gali@ironboundsoccer.org

DIRECTOR OF OPERATIONS - ERIC MAIMON (845)309-4108 • eric@ironboundsoccer.org
HEAD COACH - GEORGE VICHNIAKOV (201)892-5050 • george@ironboundsoccer.org

2011 SCHEDULE

5/14	Westchester	7:00
5/21	@ Long Island	7:30
5/27	Ocean City	8:00
5/30	@ Cent. Jersey	5:00
6/4	Brooklyn	7:00
6/8	@ New Jersey	8:00
6/12	Bermuda	5:00
6/18	@ Brooklyn	7:00
6/23	Reading	8:00
6/26	@ Ocean City	6:00
6/30	New Jersey	8:00
7/6	Long Island	8:00
7/9	@ Westchester	7:30
7/40	O	0.00

7:00

Year	League	W-L-T	Points	PO
2010	PDL	10-3-3	33	Cnf. Semi.
2009	PDL	6-8-2	20	
2008	PDL	8-2-6	30	Cnf. Semi.

Contact Information: 140 Mountain Avenue Suite 303 Springfield, NJ 07081 www.jerseyexpresssoccer.org P: (917)907-4092 F: (718)451-1915

Stadium:

Lubetkin Field At The New Jersey Institute of Technology 80 Lock Street Newark NJ, 07103 Phone: 973-596-5730 Capacity: 2,000 Surface: Turf Field Dimensions – 110 x 72



7/16 @ Reading

KANSAS CITY BRASS





Head Coach Lincoln Roblee

GENERAL MANAGER - ALAN BLINZLER (913)488-3331 • info@kc-brass.com HEAD COACH - LINCOLN ROBLEE LRoblee@kcpace.com

2011 SCHEDULE

Year	League	W-L-T	Pts.	PO
2010	PDL	1-12-3	6	
2009	PDL	4-9-5	15	
2008	PDL	6-9-1	19	
2007	PDL	8-3-5	29	
2006	PDL	8-4-4	28	
2005	PDL	8-8-0	24	
1998-04	PDL	39-79-4		

Contact Information: 12326 Walmer Overland Park, KS 66209 www.kc-brass.com P: (913)491-0372 F: (913)451-9607 ablinzle@swbell.net

Stadium: Greene Stadium William Jewell College 500 College Hill Liberty, MO 64068 P: (816)213-1876 Capacity: 4,000 Turf: 120 x 70



KITSAP PUMAS





Head Coach Peter Fewing

OWNER/CHAIRMAN - ROBIN WAITE

Robinw@kitsapsoccerclub.com

EXECUTIVE DIRECTOR - BEN PECORA

(360)377-6008 • benp@kitsapsoccerclub.com

OFFICE MANAGER - VICKI WILLIAMS

vickiw@kitsapsoccerclub.com

YOUTH DEVELOPMENT - JAMES RITCHIE

jamesr@kitsapsoccerclub.com

2011 SCHEDULE

5/1	@ Vancouver	7:00
5/8	Victoria	4:00
5/14	Washington	10:00
5/21	Portland	10:00
5/27	@Tacoma	10:00
5/29	@ North Sound	6:00
6/3	@Portland	2:00
6/8	@Washington	10:00
6/12	@ Abbotsford	6:00
6/17	Abbotsford	10:00
6/29	North Sound	10:00
7/2	Tacoma	10:00
7/9	Washington	10:00
7/16	Vancouver	9:00
7/13	@ North Sound	10:00
7/23	@Victoria	10:00

Year	League	W-L-T	Points	PO
2010	PDL	12-2-2	38	Cnf. Fnl.
2009	PDL	12-1-3	39	Cnf. Fnl.

Contact Information: 4020 Wheaton Way Suite P Bremerton, WA 98310 www.kitsappumas.com P: (380)377-6008 F: (380)792-9797 info@kitsapsoccerclub.com

Stadium: Bremerton Memorial Stadium 1500 13th Street Bremerton, WA 98337 Capacity: 4,200 Surface: Grass Dimensions: 115 x 68



LAREDO HEAT





Head Coach Israel Collazo

GENERAL MANAGER/OPERATIONS MANAGER – JUAN JOSE VELA (956)723-4700 • jjvela@laredoheatsc.com HEAD COACH – ISRAEL COLLAZO (956)723-4700

2011 SCHEDULE

5/6	RGV	9:15
5/13	West Texas	9:15
5/14	El Paso	9:15
5/21	@ RGV	9:00
5/27	@ New Orleans	8:00
5/29	@ Baton Rouge	8:00
6/3	El Paso	9:15
6/9	Baton Rouge	9:15
6/16	West Texas	9:15
6/24	@ El Paso	10:00
6/25	@ West Texas	8:30
7/1	New Orleans	9:15
7/12	RGV	9:15
7/17	@ RGV	9:00
7/21	@ West Texas	8:30
7/23	@ El Paso	10:00

Year	League	W-L-T	Points	РО
2010	PDL	9-5-2	29	Cnf. Semi.
2009	PDL	7-1-8	29	Cnf. Fnl.
2008	PDL	8-4-4	28	Final
2007	PDL	10-2-4	34	Champs
2006	PDL	14-2-0	42	Final
2005	PDL	9-7-0	27	
2004	PDL	2-5-1	7	

7220-A Bob Bullock Loop Suite 3A Laredo, TX 78041 www.laredoheatsc.com P: (956)723-4700 F: (956)723-7663 jjvella@laredoheatsc.com Facebook.com/

Contact Information:

laredoheatsc Twitter: @LaredoHeatSC

Stadium:

Texas A&M International University Soccer Complex 5201 University Boulevard Laredo, TX 78041 P. (956)723-4700 Capacity: 2,500 Surface: Grass Dimensions: 116 x 78



LONG ISLAND ROUGH RIDERS





Head Coach Paul Roderick

2011 SCHEDULE

	0.000	7.00
5/11	@ Brooklyn	7:00
5/15	Brooklyn	6:00
5/19	Cent. Jersey	8:00
5/21	Jersey	7:30
5/29	@ Ocean City	6:00
6/4	Westchester	7:30
6/10	@ Reading	7:30
6/12	@ New Jersey	6:00
6/14	Bermuda	7:30
6/18	Ocean City	7:30
7/2	@ Cent. Jersey	4:00
7/6	@ Jersey	8:00
7/14	@ Bermuda	6:00
7/17	New Jersey	6:00
7/20	Reading	7:30
7/23	@ Westchester	7:30

PRESIDENT - PETER ZARATIN

(516)622-3900 • pzaratin@liroughriders.com EXECUTIVE VP - FLAVIO FERRI

(516)622-3900 • fferri@liroughriders.com

HEAD COACH - PAUL RODERICK

(516)622-3900 • mens@liroughriders.com

VP OF FACILITIES & OPERATIONS - MEGHAN FREY

(516)622-3900 • mfrey@liroughriders.com

VP OF MARKETING/MEDIA/NEW BUSINESS

DEVELOPMENT - BILL HENDER

(516)622-3900 • bhender@liroughriders.com

DIRECTOR OF SPONSORSHIP - KRISTILEE HENDER

(516)622-3900 • khender@liroughriders.com OFFICE ADMINISTRATOR - BRITTANY ROSS

(516)622-3900 • bross@liroughriders.com

Year	League	W-L-T	Points	PO
2010	PDL	8-4-4	28	
2009	PDL	12-2-2	28	Cnf. Semi.
2008	PDL	8-4-4	28	
2007	PDL	7-6-3	23	
2006	PDL	3-12-5	14	
2005	PDL	7-13-0	21	
94-04	USL-1/USL-2	150-92-12		-

Contact Information: 1425 Old Country Road • Building A Plainview NY 11803 www.liroughriders.com P: (516)622-3900 F: (516)622-3901

Facebook: www.facebook.com/ liroughriders Twitter: twitter.com/LIRoughRiders

Stadium:

Cy Donnelly Stadium Saint Anthony's High School 275 Wolf Hill Road South Huntington, N.Y., 11747-1394 Phone: 516-903-3552 Capacity: 2,500 Surface: Turf Dimensions - 120 x 70



LOS ANGELES LEGENDS

acamacho@jerryandsons.net

vanessa.beltrame@legendsfc.net

PRESIDENT - GERRARDO CAMACHO

HEAD COACH - ISIDRO TORRES

GENERAL MANAGER - VANESSA BELTRAME





Head Coach Isidro Torres

2011 SCHEDULE

5/1	Orange County	9:00
5/7	Ventura County	9:00
5/12	Ogden	11:00
5/14	@Southern California	7:30
5/28	@Hollywood United	10:00
6/4	Fresno	9:00
6/11	Hollywood United	9:00
6/18	@Fresno	10:00
6/24	@Ogden	8:00
6/25	@BYU	9:30
7/3	@Orange County	9:00
7/9	BYU	9:00
7/13	Southern California	11:00
7/17	@Orange County	8:00
7/23	@Ventura County	10:00

9:00

Year	League	W-L-T	Points	PO
2010	PDL	5-8-3	18	
2009	PDL	9-3-4	31	Div. Semi.
2008	PDL	6-6-4	22	
2007	PDL	6-5-5	23	

Contact Information: 981 West Arrow Highway San Dimas, CA 91773 www.legendsfc.net P:(909) 614-7052 F:(909) 614-7052 vanessa.beltrame@legendsfc.net

Huntington Park High School 6020 Miles Avenue Huntington Park, CA 90255 Capacity: n/a Surface: Grass Dimensions: n/a

Fresno



MICHIGAN BUCKS





Head Coach Gary Parsons

CHAIRMAN & CEO - DAN DUGGAN

dduggan@buckssoccer.com

DIRECTOR OF OPERATIONS - MIKE PROSSER

(248) 334-7463 • mprosser@buckssoccer.com

DIRECTOR OF COMMUNICATIONS - RUDY ROEDIGER

rudyr@buckssoccer.com

DIRECTOR OF COACHING - GARY PARSONS

gparsons@buckssoccer.com

2011 SCHEDULE

5/21	@ River City	7:30
5/23	@ Cincinnati	7:30
5/28	Indiana	12:00
5/30	Chicago	7:30
6/3	River City	7:30
6/10	@ London	7:30
6/12	@ Toronto	6:00
6/18	Hamilton	7:30
6/22	Akron	7:30
6/23	Toronto	7:30
6/29	@ Akron	7:30
7/3	@ Hamilton	6:00
7/6	@ Indiana	7:30
7/9	Cincinnati	7:30
7/16	London	7:30
7/20	@ Chicago	7:30

Year	League	W-L-T	Points	PO
2010	PDL	11-3-2	34	Cnf. Fnl.
2009	PDL	8-5-3	27	
2008	PDL	13-1-2	41	Cnf. Semi.
2007	PDL	11-2-3	36	Final
2006	PDL	9-4-3	30	Champs
2005	PDL	11-4-1	34	Cnf. Fnl.
98-04	PDL	105-40-7		

Contact Information: 867 South Boulevard Pontiac, MI 48341 www.buckssoccer.com P: (248)334-7460 F: (440)458-8623 Facebook: http://www.facebook.com/ michiganbucks Twitter: www.twitter.com/ michiganbucks

Stadium: Ultimate Soccer Arenas 867 South Boulevard Pontiac, MI 48341 Phone: 248-648-7000 Capacity: 2,000 Surface: Turf Dimensions: 110 x 75



MISSISSIPPI BRILLA





Head Coach Dave Dixon

PRESIDENT/GM - RUSTY BRYANT

(601)924-3475 • rusty.bryant@msbrillafc.org

VP OF OPERATIONS - SCOTT TAYLOR

(601)924-3475 • scott.taylor@msbrillafc.org

HEAD COACH - DAVE DIXON

dave.dixon@msbrillafc.org

ASSOCIATE HEAD COACH - TODD EASON

todd.eason@msbrillafc.org

2011 SCHEDULE

5/13	FC Jax	8:00
5/19	@ FC Jax	7:00.
5/21	@ Central Florida	7:00
5/26	@ Nashville	8:00
5/30	Nashville	6:00
6.4	Central Florida	8:00
6/8	@ New Orleans	8:00
6/11	IMG Bradenton	8:00
6/16	@ Baton Rouge	8:00
6/24	Fort Lauderdale	8:00
7/1	@ IMG Bradenton	5:30
7/3	@ Fort Lauderdale	6:00
7/9	Baton Rouge	8:00
7/12	New Orleans	8:00
7/16	@ Nashville	8:00
7/23	Nashville	8:00

Year	League	W-L-T	Points	PO
2010	PDL	11-0-3	36	Cnf. Semi.
2009	PDL	9-1-6	33	Cnf. Semi.
2008	PDL	7-6-3	24	
2007	PDL	6-5-5	23	

Contact Information:
PO Box 281
Clinton, MS 39060
www.brillasoccer.org
P: (601)924-3475
F: (601)488-0226
Facebook: www.facebook.com/brillafc
Twitter: www.futter.com/msbrillafc

Stadium: Harper Davis Field at Millsaps College 1701 North State Street Jackson, MS 39210-0001 Phone: 601-974-1458 Capacity: 5,000

Surface: Field Turf Dimensions: 120 x 74



MPS PORTLAND





Head Coach Paul Baber

6:00

7:00

7:00

6.00

6:00

6:00

7:00

6:00

7:00

7:00

3:00

7:00

6:00

6:00

5:00

2011 SCHEDULE

New Hampshire

@ Western Mass

@ New Hampshire

@ New Hampshire

@ Western Mass

@ New Hampshire

Western Mass

Western Mass

New Hampshire

@ Vermont

6/19 Western Mass

Vermont

@ Vermont @ Ottawa

5/14 Vermont

5/27

6/4

6/11 Ottawa

6/25

6/29

7/9

7/10

7/15

GENERAL MANAGER, HEAD COACH – PAUL BABER

(207)878-5780 • pbaber@mainepremiersoccer.com

DIRECTOR OF COACHING, ASSISTANT COACH – ALLY BAIN

abain@mainepremiersoccer.com

OPERATIONS MANAGER – SAM MADDAMS

sam@mainepremiersoccer.com

ACADEMY DIRECTOR - IAIN MANSON

imanson@mainepremiersoccer.com

MARKETING & COM. DIRECTOR - CHRIS CLARKE

cclarke@mainepremiersoccer.com

PREMIER TEAMS DIRECTOR - LUKE KRAWCZYK

PO

Inactive

Cnf. Semi.

luke@mainepremiersoccer.com

Year	League	W-L-T	Points	
2010	PDL	10-2-4	34	Ğ
2009	Inactive	Inactive	Inactive	
2008	PDL	9-3-4	31	Ŭ
2007	PDL	9-1-6	33	
2006	PDL	14-0-2	44	
2005	PDL	13-2-1	40	Ğ
1994-04	PDL/ USL-2	98-92-21	1	

Furtiand Sports Complex
512 Warren Avenue
Portland, ME 04103
www.mainepremiersoccer.com
P: (207)878-5780
F: (207)878-5778
Facebook: www.facebook.com/pages
MPS-Portland-Phoenix/31751721274

Stadium: Memorial Field Deering High School Ludlow Street Portland, ME 04103

Contact Information:

Capacity: 1,500 Surface: Turf Dimensions: 110 x 75



NASHVILLE METROS





Head Coach Ricardo Lopez

PRESIDENT/ CO OWNER - MARTIN MACIEL SANCHEZ (205)454-2731 • intlpallets@aol.com

CHARMAN EMERITUS – LYNN AGEE (615)516-6932 • lynn.agee@gmail.com

HEAD COACH - RICARDO LOPEZ

lopezestradaricardo@hotmail.com

2011 SCHEDULE

5/15 FC Jax 4:00 5/21 @ Fort Lauderdale 8:00 5/23 @ FC Jax 7:00 6/26 Mississippi 8:00 6/26 Mississippi 6:00 6/26 Mississippi 6:00 6/28 Baton Rouge 8:00 6/3 @ New Orleans 8:00 6/5 @ Baton Rouge 7:00 6/12 New Orleans 8:00 6/18 @ Central Florida 4:00 7/10 IMG Bradenton 7:00 7/16 Mississippi 8:00			
5/21 @ Fort Lauderdale 8:00 5/23 @ FC Jax 7:00 5/26 Mississippi 8:00 5/30 @ Mississippi 8:00 6/2 Baton Rouge 8:00 6/3 @ New Orleans 8:00 6/5 @ Baton Rouge 7:00 6/12 New Orleans 8:00 6/12 New Orleans 8:00 6/18 @ Central Florida 4:00 6/19 @ IMG Bradenton 5:30 6/26 Fort Lauderdale 8:00 7/16 Mississippi 8:00			
5/23 @ FC Jax 7:00 6/26 Mississippi 6:00 5/30 @ Mississippi 6:00 6/2 Baton Rouge 8:00 6/3 @ New Orleans 8:00 6/5 @ Baton Rouge 7:00 6/12 New Orleans 8:00 6/18 @ Central Florida 4:00 6/19 @ IMG Bradenton 5:30 6/26 Fort Lauderdale 8:00 7/10 IMG Bradenton 7:00 7/10 Mississippi 8:00	5/15	FC Jax	4:00
6/26 Mississippi 8:00 6/2 Baton Rouge 8:00 6/3 @ Nississippi 6:00 6/3 @ New Orleans 8:00 6/15 @ Baton Rouge 7:00 6/12 New Orleans 8:00 6/18 @ Central Florida 4:00 6/19 @ IMG Bradenton 5:30 6/26 Fort Lauderdale 8:00 7/10 IMG Bradenton 7:00 7/10 IMG Bradenton 7:00 7/16 Mississippi 8:00	5/21	@ Fort Lauderdale	8:00
5/30 @Mississippi 6:00 6/2 Baton Rouge 8:00 6/3 @ New Orleans 8:00 6/5 @ Baton Rouge 7:00 6/12 New Orleans 8:00 6/18 @ Central Florida 4:00 6/19 @ IMG Bradenton 5:30 6/26 Fort Lauderdale 8:00 7/8 Central Florida 7:00 7/10 IMG Bradenton 7:00 7/10 IMG Bradenton 7:00 7/16 Mississippi 8:00	5/23	@ FC Jax	7:00
6/2 Baton Rouge 8:00 6/3 @ New Orleans 8:00 6/5 @ Baton Rouge 7:00 6/12 New Orleans 8:00 6/18 @ Central Florida 4:00 6/19 @ IMG Bradenton 5:30 6/28 Fort Lauderdale 8:00 7/8 Central Florida 7:00 7/10 IMG Bradenton 7:00 7/16 Mississippi 8:00	6/26	Mississippi	8:00
6/3 @ New Orleans 8:00 6/5 @ Baton Rouge 7:00 6/12 New Orleans 8:00 6/18 @ Central Florida 4:00 6/19 @ IMG Bradenton 5:30 6/26 Fort Lauderdale 8:00 7/8 Central Florida 7:00 7/10 IMG Bradenton 7:00 7/16 Mississippi 8:00	5/30	@ Mississippi	6:00
6/5 @ Baton Rouge 7:00 6/12 New Orleans 8:00 6/18 @ Central Florida 4:00 6/19 @ IMG Bradenton 5:30 6/26 Fort Lauderdale 8:00 7/8 Central Florida 7:00 7/10 IMG Bradenton 7:00 7/16 Mississippi 8:00	6/2	Baton Rouge	8:00
6/12 New Orleans 8:00 6/18 @ Central Florida 4:00 6/19 @ IMG Bradenton 5:30 6/26 Fort Lauderdale 8:00 7/8 Central Florida 7:00 7/10 IMG Bradenton 7:00 7/16 Mississippi 8:00	6/3	@ New Orleans	8:00
6/18 @ Central Florida 4:00 6/19 @ IMG Bradenton 5:30 6/26 Fort Lauderdale 8:00 7/8 Central Florida 7:00 7/10 IMG Bradenton 7:00 7/16 Mississippi 8:00	6/5	@ Baton Rouge	7:00
6/19 @ IMG Bradenton 5:30 6/26 Fort Lauderdale 8:00 7/8 Central Florida 7:00 7/10 IMG Bradenton 7:00 7/16 Mississippi 8:00	6/12	New Orleans	8:00
6/26 Fort Lauderdale 8:00 7/8 Central Florida 7:00 7/10 IMG Bradenton 7:00 7/16 Mississippi 8:00	6/18	@ Central Florida	4:00
7/8 Central Florida 7:00 7/10 IMG Bradenton 7:00 7/16 Mississippi 8:00	6/19	@ IMG Bradenton	5:30
7/10 IMG Bradenton 7:00 7/16 Mississippi 8:00	6/26	Fort Lauderdale	8:00
7/16 Mississippi 8:00	7/8	Central Florida	7:00
	7/10	IMG Bradenton	7:00
7/23 @ Mississippi 8:00	7/16	Mississippi	8:00
	7/23	@ Mississippi	8:00
		<u> </u>	

Year	League	W-L-T	Points	РО
2010	PDL	1-10-3	6	1
2009	PDL	2-7-7	13	-
2008	PDL	3-13-0	9	-
2007	PDL	2-11-3	14	
2006	PDL	3-8-5	21	
2005	PDL	7-9-0	23	
1991-04	PDL/USL-1	138-144-6		

Contact Information: Nashville Metros 111 Candy Lane Nashville, Tenn., 37211 www.nashvillemetrossoccer.com P: (615) 832-5678 Facebook: www.facebook.com/ nashvillemetrossoccerclub

Stadium: Ezell Park 5135 Harding Place Nashville, Tenn., 37211 Capacity 3,000 Surface: Grass Dimensions: 120 x 90



NEW HAMPSHIRE PHANTOMS





Head Coach Stefano Franciosa

GENERAL MANAGER – JIM DEDEUS gm@nhphantoms.com

TEAM ADMINISTRATOR - DONNA DUPUIS Phantomsnh11@aol.com

TEAM ADMINISTRATOR - BEVERLEY HOULE phanzonesc@gmail.com

2011 SCHEDULE

5/7	@ Portland	6:00
5/14	Western Mass	4:00
5/20	@ Western Mass	7:00
5/28	Vermont	7:00
6/4	@ Portland	6:00
6/12	Ottawa	5:00
6/17	@ Western Mass	7:00
6/25	Portland	7:00
6/29	Portland	7:00
7/1	@ Western Mass	7:00
7/6	Vermont	7:00
7/9	Western Mass	7:00
7/16	@ Vermont	7:00
7/17	@ Ottawa	3:00
7/20	@ Vermont	6:00
7/24	Portland	5:00

Year	League	W-L-T	Points	PO
2010	PDL	3-9-4	13	-
2009	PDL	3-9-4	13	
2008	PDL	3-9-4	13	
2007	USL-2	3-12-5	27	
2006	USL-2	9-10-1	27	
2005	USL-2	6-11-3	21	
1996-04	USL-2	88-68-10		

Contact Information: PO Box 3247 Hampstead, NH 03826 www.nhphantoms.com P: (603)329-4422 F: (603)329-8234

Stadium: Portsmouth High School 50 Andrew Jarvis Drive Portsmouth, NH, 03801 P: (603)436-7100 Capacity: 2,000 Surface: Fieldturf Dimensions: 120 x 65







Pro. Dev. Dir. **Andy Rotsides**

PRESIDENT/OPS MANAGER – AARON BALBER

(201)602-5239 • Abalber71@gmail.com DIR. OF PRO. DEVELOPMENT - ANDY ROTSIDES

Rascal297@aol.com

VICE PRESIDENT - KELLEY URNIASZ njrfc@hotmail.com

MARKETING DIRECTOR - JIM GOODWIN

Jmgoodwin6@hotmail.com

HEAD COACH - CARLOS RASOILO

crasoilo@aol.com

2011 SCHEDULE

5/8	Westchester	6:00
5/15	@ Reading	6:00
5/18	Brooklyn	8:00
5/22	@ Ocean City	6:00
5/25	Cent. Jersey	8:00
5/29	@ Bermuda	6:00
6/5	Reading	6:00
6/8	Jersey	8:00
6/11	@ Westchester	7:30
6/12	Long Island	8:00
6/26	@ Cent. Jersey	4:00
6/30	@ Jersey	8:00
7/1	Bermuda	8:00
7/10	@ Brooklyn	6:00
7/13	Ocean City	7:30
7/17	@ Long Island	6:00

Year	League	W-L-T	Points	PO
2010	PDL	5-11-0	15	
2009	PDL	2-12-2	6	
2008	PDL	2-12-2	8	

Contact Information: 17 Ridge Road Budd Lake, NJ 07828 www.njrangersfc.org P: (201)602-5239 F: (973)527-3103 abalber71@gmail.com

Stadium: Morris Catholic HS 200 Morris Avenue Denville, NJ, 07834 P: (973)627-6674 Capacity: 3,000 Surface: Turf Dimensions: 120 x 75



NEW ORLEANS JESTERS





Head Coach Kenny Farrell

CEO/OWNER - DANA STUMPF dana@nolajesters.com HEAD COACH/GM - KENNY FARRELL kfarrell@nolajesters.com ASST. COACH - AL SILVAS asilvas@nolajesters.com

2011 SCHEDULE

5/40	0.515	10.00
5/19	@ El Paso	10:00
5/21	@ West Texas	8:30
5/27	Laredo	8:00
5/28	RGV	8:00
6/8	Mississippi	8:00
6/3	Nashville	8:00
6/12	@ Nashville	8:00
6/18	El Paso	8:00
6/25	Baton Rouge	8:00
6/29	@ Baton Rouge	8:00
7/1	@ Laredo	9:15
7/2	@ RGV	9:00
7/6	Baton Rouge	8:00
7/12	@ Mississippi	8:00
7/15	West Texas	8:00

@ Baton Rouge

Year	League	W-L-T	Points	PO
2010	PDL	6-6-2	20	
2009	PDL	5-0-11	26	Cnf. Semi.

Contact Information: PO Box 9047 New Orleans, LA 70055 www.nolajesters.com P: (504)312-3979 Facebook: www.facebook.com/ NolaJesters Twitter: www.twitter.com/

Stadium: Pan American Stadium 1 Zachary Taylor Drive New Orleans, LA 70122 P: (504)488-2896 Capacity: 3,500 Turf: 120 x 72

NolaJesters



NORTHERN VIRGINIA ROYALS





Head Coach Richie Burk

GENERAL MANAGER – MO SHETA (703)490-4988 • royalsgm@novafc.org HEAD COACH – RICHIE BURK

2011 SCHEDULE

@ West Virginia	7:30
@ Real Maryland	4:00
@ Fredericksburg	5:30
Carolina	7:00
Fredericksburg	7:00
@ Carolina	7:00
Real Maryland	8:00
Virginia Beach	7:00
Real Maryland	7:00
@ Fredericksburg	5:30
@ Real Maryland	4:00
@ Virginia Beach	7:00
Carolina	7:00
West Virginia	7:00
	7:00
@ Virginia Beach	7:00
	@ Fredericksburg Carolina Fredericksburg @ Carolina Real Maryland Virginia Beach Real Maryland @ Fredericksburg @ Real Maryland @ Virginia Beach Carolina

Year	League	W-L-T	Points	PO
2010	PDL	6-6-4	22	
2009	PDL	2-10-4	10	
2008	PDL	3-8-5	14	
2007	PDL	3-11-2	11	
2006	PDL	6-10-0	18	
2005	USL-2	2-18-0	6	
2004	USL-2	35-95-1		
98-04	USL-2	35-95-1		

Contact Information: 2380 Research Court #110 Woodbridge, VA 22192 www.novafc.org P: (703)490-4988 F: (571)402-1124

Stadium: George Hellwig Memorial Park 14420 Bristow Road Manassas VA 20112 P: (703)898-6849 Capacity: 1,000 Surface: Turf Dimensions: 115 x 78



NORTH SOUND SEAWOLVES





Head Coach Alex Silva

PRESIDENT/HEAD COACH - ALEX SILVA

(206)898-6183 • alex@seawolvesfc.com

ASSISTANT COACH - ADAM NOWLAND

(206)898-6183 • info@seawolvesfc.com

GOALKEEPING COACH - ANDREW SMOLEN

OFFICE MANAGER - LESLIE PHAN

(206)898-6183 • info@seawolvesfc.com

MARKETING & PARTNERSHIP DEV. -

NEIL SIDHU, JENNIFER SMOLEN, RENATO PITTINI

(206)898-6183

COMMUNITY OUTREACH & LIASON – LAURIE BENTON (206)898-6183

2011 SCHEDULE

5/7	Washington	10:00
5/21	@ Tacoma	10:00
5/25	@ Portland	2:00
5/29	Kitsap	6:00
6/4	@ Abbotsford	7:00
6/11	Victoria	10:00
6/18	Abbotsford	10:00
6/21	@ Tacoma	10:00
6/25	Vancouver	8:00
6/29	@ Kitsap	10:00
6/30	Tacoma	10:00
7/6	@ Washington	10:00
7/9	@ Victoria	10:00
7/13	Kitsap	10:00
7/20	@ Vancouver	8:00
7/22	Portland	10:00

INAUGURAL SEASON

Contact Information: 12350 124th Ave NE Suite B Kirkland, Wash., 98034 www.seawolvesfc.com P: (206)898-6183

F: (425)814-7323
Facebook: www.facebook.com/
SeaWolvesFootballClub
Twitter: twitter.com/seawolvesfo

Stadium:

Frank Goddard Memorial Stadium 200 120th Street Southwest, Everett Wa 98204 Capacity: 2000 Turf: 120 X 75



OCEAN CITY FC NOR'EASTERS





Head Coach Neil Holloway

PRESIDENT - GIANCARLO GRANESE

(609)525-9999 • jgranese@oceancityfc.com

GENERAL MANAGER - NEIL HOLLOWAY

(609)525-9999 • nholloway@oceancityfc.com

DIRECTOR OF COACHING - LEON BROWN

(609)525-9999 • Ibrown@oceancityfc.com

DIRECTOR OF COMMUNICATIONS - JOSH HAKALA

(609)525-9999 • jhakala@oceancityfc.com

DIRECTOR OF MARKETING - DAN ORTIZ

(609)525-9999 • dortiz@oceancityfc.com

DIRECTOR OF OPERATIONS - STEPHEN THURLBY

(609)525-9999 • sthurlby@oceancityfc.com

2011 SCHEDULE

5/20	@ Reading	7:30
5/22	New Jersey	6:00
5/27	@ Jersey	8:00
5/29	Long Island	6:00
6/4	@ Bermuda	6:00
6/12	Cent. Jersey	6:00
6/18	@ Long Island	7:30
6/19	@ Cent. Jersey	3:00
6/22	@ Brooklyn	7:00
6/26	Jersey	6:00
6/29	@ Westchester	7:30
7/3	Bermuda	6:00
7/10	Reading	6:00
7/13	@ New Jersey	7:30
7/17	Westchester	6:00
7/24	Brooklyn	6:00

Year	League	W-L-T	Points	PO
2010	PDL	5-6-5	20	-1
2009	PDL	9-4-3	30	Conf. Fnl.
2008	PDL	6-5-5	23	
2007	PDL	9-3-4	31	Cnf. Semi.
2006	PDL	6-4-6	24	
2005	PDL	12-3-1	37	Cnf. Semi.
97-04	USL	83-54-9		

200 Sixth Street Ocean City, NJ 08226 www.oceancityfc.com P: (609)525-9999 F: (609)399-4784 Facebook: www.facebook.com/

Contact Information:

oceancityfc
Twitter: www.twitter.com/oceancityfc

Stadium:

Carey Stadium Sixth Street & Atlantic Avenue Ocean City, NJ 08226 Phone: 609-525-9999 Capacity: 7,500 Surface: Grass Dimensions: 120 x 70



OGDEN OUTLAWS





Head Coach Mike Hickman

OWNER/HEAD COACH - MIKE HICKMAN (801)476-4276 • mikehickman@ogdenoutlaws.com DIRECTOR OF OPERATIONS - KURT KUPFER (801)476-4276 • kkupfer@comcast.net

2011 SCHEDULE

5/12	@ Los Angeles	11:00
5/14	@ Fresno	10:00
5/21	Fresno	8:00
5/24	@ BYU	9:30
5/28	BYU	8:00
6/10	So. California	8:00
6/11	Orange County	8:00
6/16	@ Ventura County	10:00
6/18	@ Orange County	8:00
6/24	Los Angeles	8:00
6/25	Ventura County	8:00
7/2	@ BYU	9:30
7/8	@ Hollywood	10:00
7/9	@ So. California	10:00
7/16	BYU	8:00
7/23	Hollywood	8:00

Year	League	W-L-T	Points	РО
2010	PDL	2-11-3	9	1
2009	PDL	4-11-1	13	
2008	PDL	6-8-2	20	-
2007	PDL	6-7-3	21	
2006	PDL	5-9-2	17	

Contact Information: 1129 East 5100 South Ogden, UT 84403 www.ogdenoutlaws.com P: (801)476-4276 F: (801)476-4276

Stadium:
Bonneville High School
291 East 4800
South Ogden, Utah 84405
Capacity: 1,400
Surface: Grass
Dimensions – 110 x 70



ORANGE COUNTY BLUE STAR





Head Coach Jon Spencer

GENERAL MANAGER/HEAD COACH - JON SPENCER

(562)513-3740 • spencer@usfcsoccer.com

OPERATIONS/ADMINISTRATOR - KIERSTEN JANJIGIAN

(562)513-3740 • janjigian@advancedsoccermedia.com

PRESS OFFICER - JAHMAL CORNER

corner@advancedsoccermedia.com

BUSINESS DEVELOPMENT - RON DVORKIN

dvorkin@advancedsoccermedia.com

2011 SCHEDULE

3/ I	@ Los Angeles	9:00
5/7	Hollywood	8:00
5/14	BYU	8:00
5/20	@ Ventura County	10:00
5/25	So. California	8:00
6/1	@ So. California	10:00
6/7	@ Hollywood	10:00
6/10	@ BYU	9:30
6/11	@ Ogden	8:00
6/18	Ogden	8:00
6/22	@ So. California	10:00
7/1	@ Fresno	10:00
7/3	Los Angeles	9:00
7/10	Fresno	8:00
7/15	Ventura County	8:00
7/17	Los Angeles	8:00

Year	League	W-L-T	Points	РО
2010	PDL	9-3-4	31	
2009	PDL	5-7-4	19	
2008	PDL	5-8-3	18	
2007	PDL	3-9-4	13	
2006	PDL	10-4-2	32	Semi.
2005	PDL	15-1-0	45	Semi.
2001-04	PDL	47-22-5		

Contact Information:
Orange County Blue Star
111 West Ocean Blvd.
Suite 1750
Long Beach, CA 90802
www.superelitesoccer.com
P: (562)513-3740
F: (562)513-3747
Facebook: www.facebook.com/pages/
OC-Blue-Star/110136109009246

Stadium: Concordia University Stadium 1530 Concordia West Irvine, CA 92612 Phone: 949-945-8791 Capacity: 5,000 Surface: Turf Dimensions: 115 x 75



OTTAWA FURY





Head Coach Steve Payne

CEO & PRESIDENT - JOHN PUGH

johnpugh@sympatico.ca

DIRECTOR OF OPERATIONS-MELANIE RUTHERFORD

(613)812-1410 • mrutherford@bellnet.ca

DIRECTOR OF MARKETING & COMMUNICATIONS -

GRAEME IVORY

graeme.ivory@gmail.com

HEAD COACH - STEVE PAYNE

zulu steve@hotmail.com

2011 SCHEDULE

5/28	@ London	7:30
5/29	@ Hamilton	6:00
6/4	Western Mass	3:00
6/5	Vermont	3:00
6/11	Portland	6:00
6/15	Vermont	7:00
6/24	@ Vermont	7:00
6/25	@ Western Mass	7:00
7/2	@ Vermont	7:00
7/6	@ Toronto	2:00
7/10	Portland	3:00
7/12	@ New Hampshire	5:00
7/16	Toronto	3:00
7/17	New Hampshire	3:00
7/20	Hamilton	7:00
7/24	London	3:00

Year	League	W-L-T	Points	РО
2010	PDL	11-2-3	36	Cnf. Fnl.
2009	PDL	12-0-4	40	Div. Fnl.
2008	PDL	9-4-3	30	
2007	PDL	3-8-5	13	
2006	PDL	7-6-3	24	
2005	PDL	9-7-0	27	

Contact Information: 2-458 MacLaren St. Ottawa, ON. K1R 5K6 www.ottawafury.com P: (613)235-3879 F: (613)567-3879

Stadium: Algonquin Sports and Recreation Complex 1385 Woodroffe Ave. Ottawa, ON. K2G 1V8 Capacity: 2.000 Surface: Turf Dimensions: 110 x 70



PORTLAND TIMBERS U235





Head Coach Jim Rilatt

GENERAL MANAGER - GAVIN WILKINSON

(503)553-5440 • gwilkinson@portlandtimbers.com

HEAD COACH - JIM RILATT

jrilatt@portlandtimbers.com

SOCCER BUSINESS OPERATIONS - NICK MANSUETO

(503)553-5428 • nmansueto@portlandtimbers.com

DIRECTOR TICKET SALES - ASHLEY BEDORD

(503)553-5429 • abedford@portlandtimbers.com

MEDIA RELATIONS - ROB MORSE

(503)553-5529 • rmorse@portlandtimbers.com

2011 SCHEDULE

5/6	Victoria	10:00
5/15	@ Washington	6:00
5/21	@ Kitsap	10:00
5/25	North Sound	2:00
5/29	Tacoma	8:00
6/3	Kitsap	2:00
6/8	@ Tacoma	10:00
6/11	@ Abbotsford	5:00
6/12	@ Vancouver	6:00
6/18	Tacoma	10:00
7/8	Abbotsford	10:00
7/10	Vancouver	6:00
7/16	@ Victoria	10:30
7/17	Washington	8:00
7/22	@ North Sound	10:00

Year	League	W-L-T	Points	PO
2010	PDL	16-0-0	48	Champs.
2009	PDL	11-3-2	35	Cnf. Semi.

1844 SW Morrison Portland, OR 97205 www.portlandtimbers.com P: (503)553-5400 Fic.(503)553-5405 Facebook: www.facebook.com/ Portland Timbers Twitter: www.titter.com/TimbersFC

Contact Information:

Stadium: JELD-WEN Field 1844 SW Morrison St. Portland, OR 97205 503-553-5400 Capacity: 18,627 Surface: FieldTurf Dimensions: 110 x 70

(@TimbersFC)



READING UNITED AC





Head Coach Brendan Burke

PRESIDENT & GM - ARTHUR W. AUCHENBACH III

(610)927-4474 • art@readingunitedac.com

VICE PRESIDENT & TECHNICAL DIR. - TROY SNYDER

(484)332-0840 • troy@readingunitedac.com

HEAD COACH - BRENDAN BURKE

brendan@readingunitedac.com

ASSISTANT GM - RYAN LINEAWEAVER

(610)914-6971 • ryan@readingunitedac.com

GAMEDAY OPS MANAGER - VINCENT GIORGIO

(610)587-5190 • vince@readingunitedac.com

GOALKEEPERS COACH - BRETT KROTEE

(484)269-0488 • brett@readingunitedac.com

2011 SCHEDULE

5/7 5/15 5/18 5/20	@ Brooklyn New Jersey @ Westchester Ocean City	7:00 6:00 7:30 7:30
5/27	@ Bermuda	6:00
6/3	Cent. Jersey	7:00
6/5	New Jersey	6:00
6/10	Long Island	7:30
6/18	Westchester	7:00
6/23	@ Jersey	8:00
6/26	Brooklyn	6:00
7/8	Bermuda	7:00
7/10	@ Ocean City	6:00
7/16	Jersey	7:00
7/20	@ Long Island	7:30
7/24	@ Cent. Jersey	3:00

Year	League	W-L-T	Pts.	РО
2010	PDL	10-2-4	34	Semi.
2009	PDL	13-1-2	41	Div. Fnl.
2008	PDL	11-3-2	35	Semi.
2007	PDL	7-5-4	25	
2006	PDL	6-8-2	20	
2005	PDL	6-8-2	20	
96-04	USL	77-82-5		

60 Park Road Reading, PA 19609 www.readingunitedac.com P: (610)927-4474 F: (610)927-3940 Facebook: www.facebook.com/pages/ Reading-United-AC/236232551461 Twitter: twitter com/readingunited

YouTube: www.voutube.com/

Contact Information:

readingunited Stadium:

Don Thomas Stadium 201 East 37th Street Reading, Pa., 19606 Capacity: 3,000 Surface: Sprintturf Dimensions: 120 X 75



REAL COLORADO FOXES





Head Coach Leigh Davies

GENERAL MANAGER - LORNE DONALDSON

(303)694-6882 ext. 209 • LorneD@realcolorado.net

HEAD COACH - LEIGH DAVIES

(303)694-6882 ext. 409 • LeighD@realcolorado.net

DIRECTOR OF OPERATIONS - BECKIE BLEVANS

(303)694-6882 ext. 201 • BeckieB@realcolorado.net

COMMUNICATIONS - MAC HOWELL

(720)401-5630 • MacH@rcfoxes.com

GAMEDAY OPERATIONS - SHERYL STIRLING

(303)694-6882 ext. 203 • SherylS@realcolorado.net

2011 SCHEDULE

5/14	Kansas City	9:00
5/15	Kansas City	3:00
5/21	@ Springfield	8:30
5/22	@ St. Louis	6:00
6/4	Springfield	9:00
6/5	Springfield	5:00
6/11	@ Winnipeg	8:00
6/12	@ Winnipeg	3:00
6/25	Winnipeg	9:00
6/26	Winnipeg	4:00
7/5	Thunder Bay	9:00
7/6	Thunder Bay	9:00
7/15	@ Kansas City	8:30
7/16	@ Kansas City	8:30
7/22	@ Thunder Bay	7:30
7/23	@ Thunder Bay	7:30

Year	League	W-L-T	Points	PO
2010	PDL	7-3-6	27	
2009	PDL	8-5-3	27	Cnf. Fnl.

Contact Information: 8200 South Akron Street Suite 122 Centennial, CO 80112 www.rfc0xes.com P: (303)694-4802 F: (303)694-4803 F:acebook: www.facebook.com/pages/Real-Colorado-Foxes/11317832046575

Stadium: Shea Stadium 3270 Redstone Park Circle Highlands Ranch, CO 80129 Capacity: 3,000 Turf: 120 x 75

Twitter: www.twitter.com/rcfoxes



REAL MARYLAND MONARCHS FC





Head Coach Silvino Gonzalo

2011 SCHEDULE

5/14	@ Virginia Beach	5:30
5/15	Northern Virginia	4:00
5/21	Carolina	7:00
5/27	@ West Virginia	7:30
5/30	@ Fredericksburg	5:00
6/4	West Virginia	7:00
6/8	@ Northern Virginia	8:00
6/11	Virginia Beach	7:00
6/18	@ Northern Virginia	7:00
6/25	@ Carolina	7:00
6/26	Northern Virginia	4:00
7/9	@ West Virginia	7:30
7/10	Fredericksburg	4:00
7/16	Mississia Danah	7.00

7:00

4:00

PRESIDENT - VICTOR MORAN

(301)933-6460

VICE PRESIDENT – THADDEUS TATEM

(301)933-6460

GENERAL MANAGER - DAVID NOYES

(301)933-6460 • gm@realmaryland.us

VOLUNTEER COORDINATOR – MARY KREINS

(301)933-6460 • customerservice@realmaryland.us

HEAD COACH - SILVINO GONZALO

(301)933-6460 • silvino@realmaryland.us

ASST. COACH - DAVID EDLOW

(301)933-6460 • AsstCoach@realmarvland.us

ASST. COACH - LOTHAR FRENZ

(301)933-6460

Year	League	W-L-T	Points	РО
2010	USL-2	3-8-9	18	1
2009	USL-2	6-5-5	23	Qt. Fnl.
2008	USL-2	7-6-3	24	

Contact Information: 12114 B Heritage Park Circle Silver Spring, MD 20906 www.realmaryland.us P: (301)933-6460 F: (301) 933-6453 Facebook: www.facebook.com/pages/Real-Maryland-FC/11290926529 Twitter: www.twitter.com/RealMarylandFC

Lester Stadium 250 Richard Montgomery Ave. Rockville, MD 20850 Phone: 240-210-6198 Capacity: 3,000 Surface: Synthetic Grass Dimensions - 120 x 75



@ Carolina

Fredericksburg

RGV GRANDES





Head Coach Gary Hamilton

OWNER - IGNACIO LARRAGA

(956)905-7945 • info@rgvgrandes.com

GENERAL MANAGER - ZEKE MORALES

(956)207-9693 • zeke@rgvgrandes.com

OPERATIONS MANAGER - CARLOS SANCHEZ

(956)720-9518 • carlos@rgvgrandes.com MARKETING & PRS - CELESTE CABRERA

(956)821-2474 • celeste@rgvgrandes.com

HEAD COACH - GARY HAMILTON

(956)827-4954 • gary@rgvgrandes.com

2011 SCHEDULE

5/6	@ Laredo	9:15
5/13	El Paso	9:00
5/14	West Texas	9:00
5/21	Laredo	9:00
5/27	@ Baton Rouge	8:00
5/28	@ New Orleans	8:00
6/4	El Paso	9:00
6/11	Baton Rouge	9:00
6/18	West Texas	9:00
6/24	@ West Texas	8:30
6/25	@ El Paso	9:00
7/2	New Orleans	9:00
7/8	@ West Texas	8:30
7/9	@ El Paso	9:00
7/12	@ Laredo	9:15
7/17	Laredo	8:30

INAUGURAL SEASON

Contact Information: 1009 W. Hall Acres Rd. Pharr. TX 78577 www.rgvgrandes.com P: (956)905-7945

Stadium: Edinburg Stadium N Sugar Road Edinburg, Texas, 78541 Phone: 956-381-5631 Capacity: 4,000 Surface: Grass Dimensions: 110 x 65



RIVER CITY ROVERS





Head Coach Muhamed Fazlagic

OWNER - PETER LAVENTIS peter@roverssoccer.com MARKETING DIRECTOR - MARY NIETO mary@roverssoccer.com COACH - MUHAMED FAZLAGIC

2011 SCHEDULE

5/19	Akron	7:30
5/21	Michigan	7:30
5/24	Toronto	7:30
5/28	@ Chicago	7:30
5/30	@ Indiana	7:30
6/3	@ Michigan	7:30
6/5	@ London	4:00
6/11	Cincinnati	7:30
6/16	Chicago	7:30
6/18	@ Akron	7:00
6/26	@ Akron	7:00
7/1	Indiana	7:30
7/4	London	TBD
7/16	Cincinnati	7:30
7/20	@ Indiana	7:30
7/23	@ Cincinnati	7:30

INAUGURAL SEASON

Contact Information: 15102 Meadow Farms Court Louisville, KY 40245 www.roverssoccer.com P: (502)245-9908 Facebook: http://www.facebook. com/pages/River-City-Rovers-Soccer/100486963355757 Twitter: www.twitter.com/rivercityrovers

Stadium: TBA



SOUTHERN CALIFORNIA SEAHORSES





Head Coach Todd Elkins

GENERAL MANAGER – MARK SCHROCK

(714)739-8395 • mark.schrock@seahorsesoccer.com HEAD COACH- TODD ELKINS

Toddelkins12@aol.com

PLAYER REGISTRATION - JUAN MARES

juan.mares@seahorsesoccer.com

OFFICE DIRECTOR - PAUL GIZZI

paul.gizzi@seahorsessoccer.com

OFFICE ASSISTANT - JENN DUNN

2011 SCHEDULE

5/14	Los Angeles	7:30
5/15	@ Ventura County	8:00
5/21	@ Hollywood	10:00
5/25	@ Orange County	8:00
5/28	Ventura County	10:00
6/1	Orange County	10:00
6/5	@ Ventura County	8:00
6/10	@ Ogden	8:00
6/11	@ BYU	9:30
6/18	BYU	10:00
6/22	Orange County	10:00
6/25	Hollywood	10:00
7/9	Ogden	10:00
7/13	@ Los Angeles	11:00
7/16	@ Fresno	10:00
7/23	Freeno	10.00

Year	League	W-L-T	Pts.	PO
2010	PDL	6-7-3	21	
2009	PDL	4-4-8	20	
2008	PDL	3-8-5	14	
2007	PDL	5-6-5	20	
2006	PDL	13-3-0	39	Cnf. Semi.
2005	PDL	11-4-1	34	Cnf. Semi.
2001-04	PDL	42-26-6		

Contact Information:
14752 Beach Boulevard
Suite #104
La Mirada, CA 90638
www.seahorsesoccer.com
P: (714)739-8375
F: (714)739-8377
info@seahorsesoccer.com
Facebook: www.facebook.com/
seahorsesoccer
Twitter: www.twitter.com/

Stadium: Biola University 13800 Biola Ave. La Mirada, CA 90638 P: (562)903-6000 Capacity: 400 Turf: 115 x 68

seahorsesoccer



SPRINGFIELD DEMIZE





Head Coach Logan Hoffman

PRESIDENT - DOUG FIESTER

doug@demizesoccer.com

GENERAL MANAGER - CHRIS HANLON

Chris@demizesoccer.com

HEAD COACH - LOGAN HOFFMAN

Logan@demizesoccer.com

OPERATIONS MANAGER - ARMEN TONIANSE

Armen@demizesoccer.com

2011 SCHEDULE

5/18	Des Moines	8:30
5/21	Real Colorado	8:30
5/22	@ Kansas City	8:30
5/28	@ St. Louis	6:00
6/4	@ Real Colorado	9:00
6/5	@ Real Colorado	5:00
6/8	@ Kansas City	8:30
6/12	St. Louis	7:00
6/17	@ Thunder Bay	7:30
6/18	@ Thunder Bay	7:30
6/25	Kansas City	8:30
6/26	@ St. Louis	6:00
7/2	Thunder Bay	8:30
7/8	Winnipeg	8:30
7/0	Kaneae City	8-30

8:30

Year	League	W-L-T	Points	РО
2010	PDL	1-12-3	6	-
2009	PDL	2-13-1	7	
2008	PDL	0-16-0	0	
2007	PDL	4-11-1	12	

Contact Information: 6209 S. Haynes Avenue Ozark, MO 65721 www.springfielddemize.com P: (615)556-5400 F: (417)423-7576 blair@demizesoccer.com Facebook: http://www.facebook. com/pages/Springfield-Demize/108441292509743

Stadium: Cooper Stadium 2334 East Pythian Drive Springfield, Mo., 65802 Capacity: 2,000 Surface: Turf Dimensions: 115 x 70



St. Louis

ST. LOUIS LIONS





Head Coach Tony Glavin

PRESIDENT/HEAD COACH - TONY GLAVIN

(636)939-5151 • tonyglavin@sbcglobal.net

VICE PRESIDENT - PETE GOWRAN

GENERAL MANAGER - JIM SHIPLEY

(314)308-3545 • james.p.shipley@att.net

DIRECTOR OF OPERATIONS - CHRISTINA STEINLAGE

(636)939-5151 • stllions@sbcglobal.net

ASSISTANT OPERATIONS DIRECTOR -

MICHAEL HARSHBARGER

(636)939-5151 • stllions@sbcglobal.net

2011 SCHEDULE

5/14	@ Des Moines	8:30
5/21	@ Des Moines	8:30
5/22	Real Colorado	6:00
5/28	Springfield	6:00
6/4	@ Kansas City	8:30
6/11	Kansas City	6:00
6/12	@ Springfield	7:00
6/18	@ Winnipeg	8:00
6/19	@ Winnipeg	3:00
6/26	Springfield	6:00
7/2	Kansas City	6:00
7/3	Thunder Bay	6:00
7/9	Winnipeg	6:00
7/13	@ Kansas City	8:30
7/16	@ Springfield	8:30
7/04	Dec Maines	0.00

Year	League	W-L-T	Points	PO
2010	PDL	5-7-4	19	-
2009	PDL	6-4-6	24	
2008	PDL	7-5-4	25	
2007	PDL	10-6-0	30	Cnf. Semi.
2006	PDL	7-3-6	27	

Contact Information: PO Box 17 Cottleville, MO 63338 www.stillions.com P: (636)939-5151 F: (636)939-4117 Facebook: www.facebook.com/ home.php#l/pages/St-Louis-Lions/270675472786 Twitter: twitter.com/StLouisLions

Stadium:
Tony Glavin Soccer Complex
2 Woodlands Parkway
Cottleville MO, 63376
Phone: 636-939-5151
Capacity: 1,500
Surface: Grass
Dimensions: 120 x 80



TACOMA TIDE





Owner Mike Jennings

OWNER – MIKE JENNINGS mjennings@tacomafc.com

GENERAL MANAGER – JOHN CALLAWAY jcallaway@tacomafc.com

2011 SCHEDULE

North Sound	10:00
@ Washington	10:00
Kitsap	10:00
@Portland	8:00
Vancouver	10:00
@ Abbotsford	5:00
Portland	10:00
Victoria	5:00
@ Victoria	7:00
@ Portland	10:00
North Sound	10:00
@ North Sound	10:00
@ Kitsap	10:00
Vancouver	10:00
Abbotsford	5:00
Washington	10:00
	@ Washington Kitsap @Portland Vancouver @ Abbotsford Portland Victoria @ Victoria @ Portland North Sound @ North Sound @ Kitsap Vancouver Abbotsford

Year	League	W-L-T	Pts.	PO
2010	PDL	9-4-3	30	
2009	PDL	5-7-4	19	
2008	PDL	11-4-1	34	Cnf. Semi.
2007	PDL	10-4-2	32	Cnf. Semi.
2006	PDL	4-8-4	16	

Contact Information: 4040 Orchard Street W Suite 100 Fircrest, WI 98466 www.TacomaTideSports.com P: (253)564-9329 F: (253)564-4449 info@TacomaTideSports.com

Stadium: TBA



THUNDER BAY CHILL





Head Coach Tony Colistro

GENERAL MANAGER – JOHN MARRELLO (807)346-6254 • jmarrello@paclinic.com

HEAD COACH - TONY COLISTRO

(807)628-2553 • tbchill@tbaytel.net

2011 SCHEDULE

5/28	@ Winnipeg	8:00
5/29	@ Winnipeg	3:00
6/10	Des Moines	7:30
6/11	Des Moines	7:30
6/17	Springfield	7:30
6/18	Springfield	7:30
7/2	@ Springfield	8:30
7/3	@ St. Louis	6:00
7/5	@ Real Colorado	9:00
7/6	@ Real Colorado	9:00
7/8	@ Des Moines	8:30
7/9	@ Des Moines	8:30
7/13	Winnipeg	7:30
7/14	Winnipeg	7:30
7/22	Real Colorado	7:30
7/23	Real Colorado	7:30

Year	League	W-L-T	Points	PO
2010	PDL	12-2-2	38	Finals
2009	PDL	8-3-5	29	Div. Semi.
2008	PDL	13-2-1	40	Champs
2007	PDL	10-3-3	33	Cnf. Semi.
2006	PDL	2-11-3	9	
2005	PDL	6-9-1	19	
2000-04	PDL	36-52-4		

Contact Information: 191 Hazelwood Drive Thunder Bay, ON P7G1Y5 www.thunderbaychill.com P: (807)623-5911 F: (807)623-0433 Facebook: www.facebook.com/pages/ Thunder-Bay-Chill-Soccer-Club/

Stadium: Chapples Soccer Park 520 Chapples Park Drive Thunder Bay, Ont., P7E 6P2 P: (807)626-6542 Capacity – 2,000 Surface: Grass Dimensions: 115 x 70



TORONTO LYNX





Head Coach Duncan Wilde

DIRECTOR OF OPERATIONS - ROB IRWIN rirwin@lynxsoccer.com

HEAD COACH – DUNCAN WILDE dwilde@lynxsoccer.com

2011 SCHEDULE

E/00	Farnat City	4.00
5/22	Forest City	4:00
5/25	Hamilton	11:00
6/5	@ Indiana	7:30
6/10	@ Hamilton	6:00
6/12	Michigan	6:00
6/15	Cincinnati	7:00
6/19	Indiana	1:00
6/21	@ Hamilton	6:00
6/24	@ River City	7:30
6/26	@ Cincinnati	2:00
7/6	Ottawa	2:00
7/10	Chicago	2:00
7/13	Forest City	11:00
7/16	@ Ottawa	3:00
7/21	@ Forest City	7:30
7/23	@ Michigan	7:30

Year	League	W-L-T	Points	РО
2010	PDL	4-11-1	13	
2009	PDL	2-13-1	7	
2008	PDL	8-6-2	26	Cnf. Semi.
2007	PDL	6-6-4	22	
2006	USL-1	8-12-8	32	
2005	USL-1	3-17-8	17	
1997-04	USL-1	86-118-18		

Contact Information: 100 Westmore Drive Suite 8 Toronto, ON M9V5C3 www.lynxsoccer.com P: (416)251-4625 F: (416)948-1899

Stadium: Centennial Stadium 56 Centennial Park Road Toronto, Ontario, M9C 5N3 Capacity: 5,000 Surface: Turf Dimensions: 109 x 70



VANCOUVER WHITECAPS FC





Head Coach Richard Grootscholten

PRESIDENT - BOB LENARDUZZI

blenarduzzi@whitecapsfc.com

PROFESSIONAL TEAMS DIR. – GREG ANDERSON ganderson@whitecapsfc.com

YOUTH DEVELOPMENT DIR. – DAN LENARDUZZI dlenarduzzi@whitecapsfc.com

HEAD COACH - RICHARD GROOTSCHOLTEN

2011 SCHEDULE

5/1	Kitsap	7:00
5/13	Abbotsford	10:00
5/21	@Victoria	10:00
5/29	@Abbotsford	6:00
6/3	Tacoma	10:00
6/5	Victoria	7:00
6/12	Portland	6:00
6/19	Washington	7:00
6/25	@North Sound	8:00
7/1	Victoria	6:30
7/4	@Abbotsford	9:00
7/8	@Tacoma	10:00
7/10	@Portland	6:00
7/16	@Kitsap	9:00
7/20	North Sound	8:00
7/2/	@Machinatan	0.00

Year	League	W-L-T	Pts.	PO
2010	PDL	4-9-3	15	-
2009	PDL	6-7-3	21	
2008	PDL	11-4-1	34	Semi.

Contact Information: 375 Water Street Suite 550 Vancouver, BC V6B 5C6 whitecapsfc.com P: (604)669-9283 F: (604)684-5173 info@whitecapsfc.com

Stadium: Simon Fraser University Terry Fox Field 8888 University Drive Burnaby, BC V3J 1A1 Capacity: 10,000 Turf: 110 x 74



VENTURA COUNTY FUSION





Head Coach Ole Mikkelsen

GENERAL MANAGER – RANBIR SHERGILL rsherqill@vcfusion.com

DIRECTOR OF SOCCER - GRAHAM SMITH

gsmith@vcfusion.com

HEAD COACH - OLE MIKKELSEN

ole@vcfusion.com

DIRECTOR OF OPERATIONS - DUSTIN CLEAVER

dcleaver@vcfusion.com

DIRECTOR OF COMMUNICATIONS – MIKE LIPKA mike@vcfusion.com

2011 SCHEDULE

5/1	Fresno	8:00
5/7	@Los Angeles	9:00
5/13	Hollywood	10:00
5/15	So. California	8:00
5/20	Orange County	10:00
5/28	@So. California	10:00
6/2	@Hollywood	10:00
6/5	So. California	8:00
6/11	@Fresno	10:00
6/16	Ögden	10:00
6/23	@BYU	9:30
6/25	@Ogden	8:00
7/1	@Hollywood	10:00
7/8	BYU	10:00
7/15	@Orange County	8:00

10:00

Year	League	W-L-T	Pts.	PO
2010	PDL	11-4-1	34	Cnf. Semi.
2009	PDL	7-2-7	28	Champs
2008	PDL	8-5-3	27	
2007	PDL	9-4-3	30	

Contact Information: 701 E. Santa Clara St. Suite 42 Ventura, CA 93001 www.vcfusion.com P: (805)830-8027 F: (805)277-9743

Stadium: Buena High School 5670 Telegraph Road Ventura, CA 93003 P: (805)830-88027 Capacity: 3,500 Turf: 120 x 60



Los Angeles

VERMONT VOLTAGE





Head Coach Bo Vuckovic

GENERAL MANAGER/OWNER/COACH – BO VUCKOVIC (802)527-1077 • vvoltage@gmail.com

2011 SCHEDULE

5/14	@ Portland	6:00
5/21	Portland	7:00
5/25	Western Mass	7:00
5/28	@ New Hampshire	7:00
6/1	@ Western Mass	7:00
6/5	@ Ottawa	3:00
6/11	@ Western Mass	7:00
6/15	@ Ottawa	7:00
6/24	Ottawa	7:00
6/26	@ Portland	6:00
7/2	Ottawa	7:00
7/6	@ New Hampshire	7:00
7/9	Portland	7:00
7/16	New Hampshire	7:00
7/20	New Hampshire	6:00
7/22	Western Mass	7:00

Year	League	W-L-T	Points	РО
2010	PDL	5-7-4	19	
2009				
2008	PDL	8-7-1	25	
2007	PDL	4-9-3	15	
2006	PDL	3-9-4	13	
2005	PDL	7-9-0	21	
2004	PDL	2-15-1	7	
1998-03	PDL/ USL-2	54-45-9	1	

Contact Information: 10 Kingman Street Suite 14 St. Albans, VT 05478 www.vermontvoltage.com

www.vermontvoltage.com P: (802)527-1077 F: (802)527-1077 Facebook: http://www. facebook.com/people/Vermont-

Voltage/100000065538280 Stadium:

Collins Pearly Sports and Fitness Center 890 Fairfax Rd St. Albans VT 05478 P: (802)527-1203 Capacity: 2.500 Surface: Grass Dimensions: 120 x 70



VICTORIA HIGHLANDERS FC





Head Coach Ian Bridge

VICE PRESIDENT & GENERAL MANAGER -DREW FINERTY

(250)590-8432 • gm@victoriahighlanders.com

OFFICE MANAGER - JULIE URQUHART

(250)590-8432 • jurquhart@victoriahighlandersfc.com

COMMUNICATIONS & MEDIA COORDINATOR -**DUSTIN FINERTY**

(250)590-8432 • dustin@victoriahighlandersfc.com

HEAD COACH - IAN BRIDGE

(250)590-8432 • headcoach@victoriahighlandersfc.com

2011 SCHEDULE

5/6	@ Portland	10:00
5/8	@ Kitsap	4:00
5/15	@ Abbotsford	6:00
5/21	Vancouver	10:00
6/4	@ Washington	10:00
6/5	@ Vancouver	7:00
6/11	@ North Sound	10:00
6/12	@ Tacoma	5:00
6/16	Tacoma	7:00
6/18	Washington	10:00
6/25	Abbotsford	10:00
7/1	@ Vancouver	6:30
7/9	North Sound	10:00
7/16	Portland	10:30
7/23	Kitsap	10:00
7/24	Abbotsford	7:00

Year	League	W-L-T	Points	PO
2010	PDL	7-6-3	24	1
2009	PDL	6-6-4	22	

Contact Information: 1913 Sooke Road #108 Victoria, BC V9B1V9 www.victoriahighlanders.com P: (250)590-8432 F: (250)590-8438 Facebook: www.facebook.com/ victoriahighlandersfc Twitter: @highlandersfc

Stadium: Bear Mountain Stadium 1089 Langford Parkway Victoria BC V9B 0A5 Phone: 250-391-1738 Capacity: 1,700 Surface: Turf Dimensions: 110 X 65



VIRGINIA BEACH PIRANHAS





Head Coach Cesar Rizzo

PRESIDENT/GENERAL MANAGER - MARCIE LAUMANN

(757)419-3317 • marcie@hrpiranhas.com

DIRECTOR OF DEVELOPMENT - SCOTT THIETJE

(757)419-3317 • scott@hrpiranhas.com

MEDIA RELATIONS - CAROL SENECHAL

(757)419-3317 • carol@hrpiranhas.com

MARKETING & ADVERTISING - PAM CATINDIG

(757)927-8257 • PamCatindig@MaverickMarketingCo.com

MARKETING & ADVERTISING - DEB COLVIN

(757)406-2363 • DebColvin@MaverickMarketingCo.com

HEAD COACH - CESAR RIZZO

2011 SCHEDULE

5	/7	Fredericksburg	7:00
5	/14	Real Maryland	5:30
5	/21	@ West Virginia	7:30
5	/28	@ Carolina	7:00
6	/4	Fredericksburg	7:00
6	/11	@ Real Maryland	7:00
6	/12	@ Northern Virginia	7:00
6	/17	West Virginia	7:00
6	/25	@ Fredericksburg	5:30
6	/26	West Virginia	7:00
6	/29	Carolina	7:00
7	//2	@ Carolina	7:00
7	7/8	Northern Virginia	7:00
7	7/16	@ Real Maryland	7:00
7	/17	@ Fredericksburg	3:00
	1100	Manthaus Missisia	7.00

Year	League	W-L-T	Points	PO
2010	PDL	4-7-5	17	
2009	PDL	8-5-3	27	
2008	PDL	6-7-3	21	
2007	PDL	14-0-2	44	Cnf. Semi.

Contact Information: 900 Commonwealth Place Suite 200 Virginia Beach, VA, 23464 www.vbpiranhas.com P: (757)419-3317 F: (757)549-6294 Facebook: www.facebook.com/home. php#!/hrpiranhas

Virginia Beach Sportsplex 2182 Landstown Road Virginia Beach, VA. 23456 Phone: 757-427-2990 Capacity - 10,000 Surface: Turf Dimensions: 125 x 75







Head Coach Bernie James

GENERAL MANAGER - GARY WHITEHOUSE

(425)922-2617 • gary@go-vsi.com

2011 SCHEDULE

5/7	@ North Sound	10:00
5/14	@ Kitsap	10:00
5/15	Portland	6:00
5/23	Tacoma	10:00
5/28	@ Abbotsford	8:00
6/4	Victoria	10:00
6/8	Kitsap	10:00
6/18	@ Victoria	10:00
6/19	@ Vancouver	7:00
6/25	Portland	10:00
7/6	North Sound	10:00
7/9	@ Kitsap	10:00
7/15	Abbotsford	10:00
7/17	@ Portland	8:00
7/22	@ Tacoma	10:00
7/24	Vancouver	8:00

Year	League	W-L-T	Pts.	PO
2010	PDL	6-8-2	20	
2009	PDL	10-3-3	33	Div. Fnl.

Contact Information: Crossfire Premier SC 12525 Willows Road NE Suite 100 Kirkland, WA 98034-8786 www.CrossfireSoccer.org P: (425)922-2617

Stadium: Redmond High School 17272 N.E. 104th St. Redmond, WA 98052 Capacity: 1,000 Surface: Field Turf Dimensions – 125 x 80



WESTCHESTER FLAMES





Head Coach/GM Gus Skoufis

PRESIDENT – KOSTAS MARAGUDAKIS COACH/GENERAL MANAGER – GUS SKOUFIS guss@westchesterflames.com

DIRECTOR OF OPERATIONS - GUS XIKIS

gusx@westchesterflames.com

DIRECTOR OF MERCHANDISING - ILIJA JAKSIC

2011 SCHEDULE

5/8	@ New Jersey	6:00
5/14	@ Jersey	7:00
5/18	Reading	7:00
5/28	Brooklyn	7:30
6/4	@ Long Island	7:30
6/5	@ Cent. Jersey	4:00
6/8	Bermuda	7:30
6/11	New Jersey	7:30
6/18	@ Reading	7:00
6/22	Cent. Jersey	7:30
6/25	@ Bermuda	6:00
6/29	Ocean City	7:30
7/9	Jersey	7:30
7/17	@ Ocean City	6:00
7/20	@ Brooklyn	8:00
7/23	Long Island	7:30

Year	League	W-L-T	Points	РО
2010	PDL	1-9-6	9	
2009	PDL	3-8-5	13	
2008	PDL	7-7-2	23	
2007	PDL	7-4-5	26	
2006	PDL	10-5-1	31	Semi.
2005	PDL	3-13-0	9	
99-04	USL-2/ PDL	61-44-9		

Contact Information: PO Box 36 New Rochelle , NY 10804

www.westchesterflames.com P: (877)352-6373 F: (718)267-0282

Stadium: Citi Park 5th Avenue & Potter Avenue New Rochelle, NY 10801 P: (516)315-1077 Capacity: 3,000 Turf: 110 x 70



WESTERN MASS PIONEERS





Head Coach Joe Calabrese

TEAM PRESIDENT - CELSO CORREIA

(413)583-4814 • cwmp97@aol.com

GENERAL MANAGER - GREG KOLODZIEY

(413)583-4814 • greak@wmpioneers.com

OPERATIONS MANAGER - LUIS VITORINO

(413)583-4814 • Ifvitorino@yahoo.com

HEAD COACH - JOE CALABRESE

(413)583-4814 • jcalabrese@wmpioneers.com

2011 SCHEDULE

5/14	@ New Hampshire	4:00
5/20	New Hampshire	7:00
5/25	@ Vermont	7:00
5/27	Portland	7:00
6/1	Vermont	7:00
6/4	@ Ottawa	3:00
6/11	Vermont	7:00
6/17	New Hampshire	7:00
6/19	@ Portland	6:00
6/25	Ottawa	7:00
7/1	New Hampshire	7:00
7/9	@ New Hampshire	7:00
7/15	Portland	7:00
7/17	@ Portland	6:00
7/22	@ Vermont	7:00
7/23	@ Portland	6:00

Year	League	W-L-T	Pts.	РО
2010	PDL	4-6-6	18	1
2009	USL-2	6-9-5	23	-
2008	USL-2	5-9-6	20	
2007	USL-2	7-7-6	27	
2006	USL-2	8-9-3	27	
2005	USL-2	13-3-4	43	
1998-04	USL-2	68-57-7		

Contact Information: PO Box 457 Ludlow, Mass. 01056 www.wmpjoneers.com

P: (413)583-4814 F: (413)547-6225

Facebook: www.facebook.com/Wester-Mass-Pioneers-Soccer-Club

Twitter: www.twitter.com/wmpioneers

Stadium:

Lusitano Stadium 400 Winsor Street Ludlow, Mass. 01056 Phone: 413-583-4814 Capacity: 6,500 Surface: Grass Dimensions: 120 x 75



WEST TEXAS UNITED SOCKERS





Head Coach Warren Cottle

2011 SCHEDULE

5/4	El Paso	12:00
5/7	@ El Paso	10:00
5/13	@ Laredo	9:15
5/14	@ RGV	9:00
5/19	Baton Rouge	8:30
5/21	New Orleans	8:30
6/11	@ El Paso	10:00
6/16	@ Laredo	9:15
6/18	@ RGV	9:00
6/24	RGV	8:30
6/25	Laredo	8:30
7/2	El Paso	9:00
7/8	RGV	8:30
7/15	@ New Orleans	8:00
7/17	@ Baton Rouge	8:00
7/21	Laredo	8:30

GENERAL MANAGER - MONTY HOPPEL

(432)520-2255 • mhoppel@midlandrockhounds.org

ASSISTANT GM/OPERATIONS - JEFF VONHOLLE

(432)520-2255 • jvonholle@midlandrockhounds.org

HEAD COACH - WARREN COTTLE

(432)520-2255 • lcottle@midlandisd.net

ASST. COACH - CHRIS BRYANT

(432)520-2255 • cbryant@midlandisd.net

ASST. GM/SALES - JAMIE RICHARDSON

(432)520-2255 • jrichardson@midlandrockhounds.org

ASST. GM/FACILITY OPERATIONS - RAY FIELDHOUSE

(432)520-2255 • rfieldhouse@midlandrockhounds.org

ASST. GM/MEDIA RELATIONS - GREG BERGMAN

(432)520-2255 • gbergman@midlandrockhounds.org

Year	League	W-L-T	Pts.	РО
2010	PDL	7-6-3	24	
2009	PDL	8-5-3	27	Div. Fnl.

Contact Information: 5514 Champions Drive Midland, TX 79706 www.wtusockers.com P: (432)520-2255 F: (432)520-8326 Facebook: www.facebook.com/people/ Pk-TheCoyote/1527721359

Twitter: www.twitter.com/wtxusockers

Stadium: Grande Communications Stadium

718 Tradewinds Blvd. Midland, TX 79706 P: (432)520-2255 Capacity: 7,500 Surface: FieldTurf Dimensions: 120 x 67



WEST VIRGINIA CHAOS





Head Coach Adam Mitchell

OWNER/PRESIDENT/GM – DAN ROLLINS (304)552-1653 • drollin2@csc.com HEAD COACH – ADAM MITCHELL

2011 SCHEDULE

5/7 5/14 5/15 5/21 5/27	Northern Virginia @ Carolina @ Fredericksburg Virginia Beach Real Maryland	7:30 7:00 2:00 7:30 7:30
6/4	@ Real Maryland	7:00
6/9	Carolina	7:30
6/11	Fredericksburg	7:30
6/17	@ Virginia Beach	7:00
6/18	@ Carolina	7:00
6/23	Fredericksburg	7:30
6/26	@ Virginia Beach	7:00
7/9	Real Maryland	7:30
7/16	@ Northern Virginia	7:00
7/17	@ Northern Virginia	7:00
7/21	Carolina	7:30

Year	League	W-L-T	Points	PO
2010	PDL	6-9-1	19	1
2009	PDL	5-8-3	18	
2008	PDL	1-8-7	10	
2007	PDL	3-11-2	10	
2006	PDL	6-7-3	21	
2005	PDL	5-10-1	16	
2003-04	PDL	7-27-2	1	

Contact Information: 216 Brooks Street Suite 201

Charleston, WV 25301 www.WestVirginiaChaosSoccer.com P: (304)552-1653

F: (304)720-2311

Stadium:

Stadium: Schoenbaum Stadium Coonskin Park 2000 Coonskin Drive Charleston, WV 25301 P: (304)341-8000 Capacity: 2,000 Turf: 120 x 78



WSA WINNIPEG





Head Coach Eduardo Badescu

GENERAL MANAGER - BENJAMIN MCKINLEY (204)898-0464 • bmckinley@wsawinnipeg.com OPERATIONS MANAGER - WILLIAM ROSALES (204)296-2558 • wsa@shaw.ca

2011 SCHEDULE


5/28	Thunder Bay	8:00
5/29	Thunder Bay	3:00
6/7	Des Moines	8:00
6/8	Des Moines	8:00
6/11	Real Colorado	8:00
6/12	Real Colorado	3:00
6/18	St. Louis	8:00
6/19	St. Louis	3:00
6/25	@ Real Colorado	9:00
6/26	@ Real Colorado	4:00
7/1	@ Des Moines	8:30
7/2	@ Des Moines	8:30
7/8	@ Springfield	8:00
7/9	@ St. Louis	6:00
7/13	@ Thunder Bay	7:30
7/14	@ Thunder Bay	7:30

INAUGURAL SEASON

Contact Information: 1411 Dudley Avenue Winnipeg, MB R3M 1P2 www.wsawinnipeg.com P: (204)477-0763 F: (204)477-0763

Stadium: Winnipeg Soccer Federation 900 Waverly Street Winnipeg, Manitoba, R3M 1P2 P: TBC Capacity: 2,000 Surface: Turf Dimensions: 110 x 70





USL W-LEAGUE



2010 W-LEAGUE CHAMPIONSHIP

FLASH TAKE 2010 W-LEAGUE TITLE

On a clear, warm evening at Harry Welch Stadium in Santa Clarita, California, the Buffalo Flash met the Vancouver Whitecaps in a battle of undefeated teams for 2010 W-League Championship Presented by Umbro. In the end it was the Flash who were too much, defeating Vancouver, 3-1, to claim the 2010 W-League Championship.

Kelly Parker and Veronica Boquete led Buffalo all season and the 2010 Championship match was no different. Despite being down 1-0 in the second half, the Flash responded with three goals - two from Boquete - to take the Championship.

The first half started tentatively, with both sides looking nervous to take too many risks. In the 10th minute Buffalo began to fall into a rhythm, controlling possession and sending prodding balls through Vancouver's back line. The Flash seemed unable to make the last touch to set up a chance on goal.

Vancouver did well to smother W-League MVP Parker early, not allowing her to make the runs and passes she is accustomed to. After withstanding a wave of Flash pressure, the Whitecaps began to turn the tide midway through the first half.

Vancouver showed their strength on set plays, orchestrating a number of dangerous throw-ins by Robyn Gayle. The Whitecaps thought they had taken a 1-0 lead as they buried a ball in the net off a thrown in, but the goal was called back for a shirt tug on an opposing player.

The teams continued to trade possession for the remainder of the half, but neither could break through and the half ended scoreless.

The second half began with Melanie Booth coming on for Vancouver. Booth had scored a second-half goal for the Whitecaps in the semi-final and Vancouver was hoping for the same effort.

In the 57th minute, the Whitecaps had their response, as the midfield played a ball forward





and Buffalo defender Eartha Pond took a poor touch at the top of the box. Whitecaps midfielder Amy Vermeulan first-timed the poor touch into the back of net, making the Flash pay for their mistake. The 20-yard rocket caught Buffalo keeper Pamela Tajonar off her line, as the ball sailed over her head.

The high-scoring Flash responded quickly. In the 61st minute Parker finally broke free of the Vancouver defense, raced into the box, and laid the ball off to her right to Gemma Davison, who tied the match at 1-1.

Buffalo was not complacent with a tie, as it took the lead in the 64th minute. Boquete received a ball from Mele French, turned and raced at the Vancouver goal. Boquete cut through two Whitecap defenders and smashed the ball into the net to give Buffalo a 2-1 lead.

The Whitecaps refused to lie down and began to send players forward in an attempt to tie the match. Vancouver was able to draw fouls to set themselves up for a number of set plays, but they could not convert.

Having pushed many of their players forward, the Whitecaps became vulnerable to the counterattack late. In the 87th minute Parker pushed the ball forward on a breakaway and shot just wide. Parker broke free again a minute later and slipped the ball behind the Whitecap line to Boquete, who took the ball to the net and slammed it home for a 3-1 lead, sealing the championship for the Flash.

Four minutes later the referee blew the whistle and the Buffalo Flash were officially the 2010 W-League Champions. Boquete was named the Championship Game MVP on the back of her two-goal performance.

Hudson Valley Takes Consolation

In the 2010 W-League Championship consolation match, the Hudson Valley Quickstrike Lady Blues faced the Atlanta Silverbacks. Coming off a disappointing performance Thursday, the W-League regular season champions rebounded to take out the Silverbacks, 3-0.

Gabriela Demoner had a superb match, scoring two goals and controlling the run of play.



ATLANTA SILVERBACKS





Head Coach Chris Adams

GENERAL MANAGER - LAURA FEDRIGO

(678)778-0857 • laura.federigo@atlantasilverbacks.com

cadams@ngcsu.edu

2011 SCHEDULE

5/14	Dayton	7:30
5/20	@ Charlotte	5:30
6/3	Charlotte	7:30
6/17	@Virginia Beach	5:30
6/18	@ Northern Va.	7:00
6/19	@ Fredericksburg	2:00
6/24	Northern Va.	7:30
7/2	@ Dayton	7:00
7/8	Fredericksburg	7:30
7/16	Hampton Rds	7:30

Year	League	W-L-T	Points	PO
2010	W-League	7-2-1	22	Semi.
2009	W-League	10-1-1	31	Cnf. Semi.
2008	W-League	13-0-1	40	Cnf. Semi.
2007	W-League	9-2-1	28	Final
2006	W-League	6-7-1	19	
2005	W-League	8-5-1	25	

Atlanta Silverbacks
1580 Buckline Way
Dunwoody GA 30038
www.atlantasilverbacks.com
P: (404)965-4900
F: (770)496-4297
Facebook: www.facebook.com/
atlantasilverbacks
Twitter: www.tider.com/atlantasilverbacks

Stadium: Atlanta Silverbacks Park 3200 Silverbacks Way Atlanta GA 30340 Phone: 404-969-4900 Capacity 5,000 Surface: Turf Dimensions: 120 X 72

Contact Information:



CHARLOTTE LADY EAGLES





Head Coach Lee Horton

PRESIDENT - PAT STEWART

(704)841-8644 ext. 50 • pstewart@maisoccer.com

GENERAL MANAGER - JEREMY AUYER

(704)841-8644 ext. 23 • jauver@charlotteeagles.com

OPERATIONS MANAGER - ALLAN COURTRIGHT

(704)841-8644 ext. 30 • acourtright@charlotteeagles.com

HEAD COACH - LEE HORTON

(704)846-7278 • Ihorton@charlotteeagles.com

MARKETING - BEN RESSLER

(704)841-8644 ext. 27 • bressler@charlotteeagles.com

2011 SCHEDULE

5/14	@ Virginia Beach	8:00
5/20	Atlanta	5:30
5/28	@ Dayton	7:00
6/3	@ Atlanta	7:30
6/10	@ Fredericksburg	5:30
6/11	@ Northern Virginia	7:00
6/18	Dayton	5:30
6/25	Northern Virginia	7:00
7/9	Fredericksburg	5:30
7/15	Virginia Beach	5:30

Year	League	W-L-T	Points	PO
2010	W-League	5-3-2	17	Cnf. Fnl.
2009	W-League	6-3-3	21	Cnf. Fnl.
2008	W-League	11-2-1	34	Cnf. Semi.
2007	W-League	8-2-2	26	
2006	W-League	10-4-0	30	Semi.
00-05	10//0/ 2	51 11 2		

Contact Information: 1020 Crews Road Suite #N Matthew, NC 28105 www.charlotteeagles.com P: (704)841-8644 F: (704)841-8652 charlotteeagles@charlotteeagles.com

Stadium: Charlotte Christian Academy 7301 Sardis Road Charlotte, NC 28270 Capacity: 1,500 Turf: 118 x 70



COLORADO FORCE





Head Coach Tracy Chao

MANAGING PARTNER - AMY SNIDER

(970)484-4653 • amy@forcesoccer.com

GENERAL MANAGER - SIMON LEVETT

(970)484-4653 • simon.levett@q.com

OPERATIONS MANAGER - CAYLA DEACON

(970)484-4653 • cayla@forcesoccer.org

HEAD COACH - TRACY CHAO

2011 SCHEDULE

5/20	Los Angeles	9:00
6/3	Victoria	9:00
6/9	Pali	9:00
6/11	Santa Clarita	9:00
6/17	Vancouver	9:00
6/19	Seattle	5:00
6/28	@ Santa Clarita	10:00
6/30	@ Pali	10:00
7/2	@ Los Angeles	10:00
7/5	@ Colorado Rush	9:00
7/9	Colorado Rush	9:00
7/13	@ Victoria	10:00
7/15	@ Vancouver	10:30
7/17	@ Seattle	6:00

Year	League	W-L-T	Points	PO
2010	W-League	2-3-5	7	
2009	W-League	4-2-6	18	Cnf. Fnl.
2008	W-League	3-6-3	12	
2007	W-League	4-7-1	13	-
2006	W-League	3-7-2	11	
2005	W-League	2-11-1	7	
97-05	W-League	36-73-7		

Contact Information: P.O. Box 2478, Fort Collins, Colorado 80522 www.forcesoccer.org P: (970)484-4653 Facebook: www.facebook.com/ coloradoforcefc Twitter: www.twitter.com/ coloradoforcefc

Stadium: Loveland Sports Park 950 Boyd Lake Road Loveland, Colo., 80537 Phone: 970-962-2432 Capacity: 2,500 Surface: Turf Dimensions: 120 x 80



COLORADO RUSH





Head Coach Erik Bushey

GM/DIRECTOR OF PLAYER RELATIONS – DOMINIQUE HOECHERL

(303)986-5200 • dhoecherl@coloradorush.com

TECHNICAL DIRECTOR – ERIK BUSHEY (303)986-5200 ext. 145 ebushey@coloradorush.com

OFFICE MANAGER, CONTROLLER – DONNA VOSSBRINK

(303)986-5200 ext. 129 • dvossbrink@coloradorush.com

MEDIA RELATIONS - ADAM LOGAN

(303)986-5200 adam@rushsoccer.com

2011 SCHEDULE

5/21	Los Angeles	9:00
5/25	@ Victoria	10:00
5/27	@ Vancouver	10:30
5/29	@ Seattle	5:00
6/5	Victoria	3:00
6/9	Santa Clarita	9:00
6/11	Pali	4:00
6/17	Seattle	9:00
6/19	Vancouver	3:00
6/28	@ Los Angeles	10:00
6/30	@ Santa Clarita	10:00
7/2	@ Pali	7:00
7/5	Colorado Force	9:00
7/9	@ Colorado Force	9:00

Year	League	W-L-T	Points	PO
2010	W-League	2-2-6	12	

Contact Information: 8101 South Shaffer Pky. Suite 101 Littleton, CO 80127 www.coloradorush.com P: (303)986-5200 F: (303)986-5222

Stadium: Englewood High School Stadium 3800 South Logan Street Englewood, CO 80113 Phone: 303-806-2266 Capacity: 2,000 Surface: Turf Dimensions: 120 x 68



D.C. UNITED WOMEN





Dir. of Player Development Remy Ducote

OWNERS - WASHINGTON SOCCER PROPERTIES GENERAL MANAGER - TIM SCHWEITZER

dcunited.women@hotmail.com

VICE PRESIDENT - BILL LYNCH

blynch@maxtouchsoccer.com

DIR. OF PLAYER DEVELOPMENT - REMY DUCOTE

dcunited.women@hotmail.com

DIR. OF SUPER Y LEAGUE - MARIE SCHWEITZER marie.o.schweitzer@gmail.com

2011 SCHEDULE

5/25	@ NJ Wildcats	7:30
6/5	@ New York	4:00
6/9	NJ Wildcats	7:00
6/12	@ NJ Valkyries	12:00
6/18	@ Long Island	5:00
6/19	@ NJ Rangers	3:00
6/25	New York	7:00
6/30	Long Island	7:00
7/8	NJ Rangers	7:00
7/10	NJ Valkyries	5:00

INAUGURAL SEASON

Contact Information: D.C. United Women PO Box 204 Dumfries, VA 22026 P: (202) 680-2480 F: (703) 590-6202

Stadium: Maryland Soccerplex 18031 Central Park Circle Boyds, Maryland 20841 Capacity: 5,500 Surface: Grass Dimension: 115 x 75



DAYTON DUTCH LIONS





Head Coach Mark Batman

PRESIDENT - MIKE MOSSEL

(937)825-0959 (USA) • (+3-162) 366-4558 (NL) • m.mossel@dutchlionsfc.com

TECHNICAL DIRECTOR - COR VAN HOEVEN

(937)760-5571 • c.vanhoeven@dutchlionsfc.com

MANAGER WOMEN'S PROGRAM/SALES & MKTG -

OPERATIONS MANAGER - ZACH HUFFMAN

(937)760-6067 • z.huffman@dutchlionsfc.com **HEAD COACH - MARK BATMAN**

(567)674-4777 • m-batman@onu.edu

2011 SCHEDULE

5/14	@ Atlanta	7:30
5/21	@ Virginia Beach	7:00
5/28	Charlotte	6:00
6/3	@ Northern Virginia	7:00
6/5	@ Fredericksburg	2:00
6/11	Virginia Beach	7:00
6/28	@ Charlotte	5:30
7/2	Atlanta	7:00
7/10	Northern Virginia	2:00
7/16	Fredericksburg	7:00

INAUGURAL SEASON

Contact Information: 8 F. Franklin St. Bellbrook, OH 45305 www.dutchlionsfc.com P: (937)723-7926 F: (937)723-8830

Facebook: www.facebook.com/pages/ Dayton-Dutch-Lions-FC/281820839951 Twitter: www.twitter.com/daytondutchlion

Miami Valley South Stadium 3737 Upper Bellbrook Road Bellbrook, OH 45305-9701 Capacity: 4,000 Surface: Turf Dimensions: 120 x 65 Capacity: 500 Turf: 120 x 80



FREDERICKSBURG IMPACT 🌦





Head Coach Jen Woodie

GENERAL MANAGER – PETE CINALLI (540)368-5425 • fasagm@fasasoccer.org TEAM ADMINISTRATOR – CHUCK PERRIN (540)582-5663 • chperrinjr@comcast.net OPERATIONS MANAGER – MARK BUSHMAN (540)809-3059 • soccertalk@hotmail.com HEAD COACH – JEN WOODIE

2011 SCHEDULE

5/21 6/4	Northern Virginia @ Virginia Beach	3:00 5:30
6/5	Dayton	2:00
6/10	Charlotte	5:30
6/19	Atlanta	2:00
6/25	Virginia Beach	3:30
7/8	@ Atlanta	7:30
7/9	@ Charlotte	5:30
7/13	@ Northern Virginia	7:00
7/16	@ Dayton	7:00

INAUGURAL SEASON

Contact Information: 3411 Shannon Park Drive Suite 102 Fredericksburg, VA 22408

Fredericksburg, VA 22408 www.fasasoccer.org P: (540)368-5425 F: (866)239-7608

Facebook: www.facebook.com/pages/ FASA-Fredericksburg-Area-Soccer-Association/145095148880046 Twitter: twitter.com/fasasoccer

Stadium: Battleground Soccer Stadium University of Mary Washington Hanover Street P: (540)368-5425 Capacity: 850 Surface: Bermuda grass Dimensions: 120 x 74



HAMILTON FC RAGE





Head Coach Joe Moscato

PRESIDENT – VALDI GRECO
(905)515-1242 • vgreco@hamiltonfc.com
VICE PRESIDENT – NEIL BROWN
(416)917-9146 • nbrown@hamiltonfc.com
DIRECTOR OF FOOTBALL – BRETT MOSEN
(647)881-9020 • bmosen@hamiltonfc.com

2011 SCHEDULE

5/25	@ Toronto	2:00
5/29	Ottawa	2:00
6/5	Quebec City	2:00
6/15	@ Rochester	7:00
6/18	Toronto	6:00
6/22	@ London	7:30
6/25	Laval	6:00
7/1	@ Laval	7:30
7/3	@ Quebec City	1:00
7/9	@ Ottawa	7:00
7/13	Rochester	6:00
7/16	London	6:00

Year	League	W-L-T	Points	РО
2010	W-League	1-11-0	3	
2009	W-League	3-9-2	11	
2008	W-League	5-6-3	18	
2007	W-League	2-10-0	6	
2006	W-League	6-5-1	19	

Contact Information: 1185 Stonechurch Road East Hamilton, Ontario, Canada L8W 2C6 www.hamiltonfc.com P: (905)389-5090 F: (905)388-0711

Stadium: Brian Timmins Field 75 Balsam Avenue North Hamilton, Ontario L8L 8C1 Capacity: 5,000 Surface: Grass Dimensions: 100 x 80



LA STRIKERS





Head Coach Reggie Rivas

2011 SCHEDULE

Santa Clarita

@ Colorado Force 9:00

@ Colorado Rush 9:00

10.00

10:00

10:00

10:00

10:00

10:30

6:00

10:00

10:00

10:00

10:00

@ Pali

Victoria

Seattle

Vancouver

@ Victoria

@ Seattle

@ Vancouver

Colorado Rush

Colorado Force

@ Santa Clarita

5/18

5/20

5/21

5/29

6/1

6/3

6/8

6/10

6/12

6/28

7/2

7/9 Pali

7/13

PRESIDENT & GM - DEBBIE CARACCIOLO

(661) 600-3821 • debbie.caracciolo@lastrikersfc.com

PRESIDENT - JOE CARACCIOLO

(818)441-9485 • joe.caracciolo@lastrikersfc.com HEAD COACH – REGGIE RIVAS

(818)257-4515 • reggie.rivas@lastrikersfc.com

INAUGURAL SEASON

Contact Information: LA Strikers FC

P.O. Box 842 Pasadena, CA, 91102

www.lastrikersfc.com P: (818) 441-9485

F: (800) 380-2169

Facebook: www.facebook.com/lastrikersfc Twitter: www.twitter.com/LaStrikersFC

Stadium:

Robinson Stadium 1570 E. Colorado Blvd. Pasadena, Calif. 91106 Phone: 626-585-7225 Capacity: 5,000 Surface: Turf

Surface: Turf Dimensions 110 x 65



LAVAL COMETS





Head Coach Lyonel Joseph

GENERAL MANAGER – PHILIPPE CIARLO (450)975-8639 • pciarlo@multi-sports.ca HEAD COACH – LYONEL JOSEPH

2011 SCHEDULE

5/28	@ London	1:00
5/29	@ Toronto	2:00
6/5	@ Ottawa	12:00
6/9	Toronto	7:30
6/12	London	3:00
6/18	Quebec City	3:00
6/24	@ Rochester	7:00
6/25	@ Hamilton	6:00
7/1	Hamilton	7:30
7/10	Ottawa	3:00
7/13	@ Quebec City	7:30
7/16	Rochester	3:00

Year	League	W-L-T	Points	PO
2010	W-League	6-3-3	21	1
2009	W-League	7-6-1	22	1
2008	W-League	9-4-1	28	Div. Semi.
2007	W-League	7-4-1	22	
2006	W-League	6-3-3	21	

Contact Information: 955, Bois-de-Boulogne Avenue Laval, Quebec H7N4G1 www.lavalcometes.com P: (450)975-8639 F: (450)975-4977

Stadium: Centre Sportif Bois-de-Boulogne 955 Ave. Bois-de-Bouogne Laval, Québec, Canada H7N 4G1 P. (450)975-8639 Capacity: 1,200 Surface: Turf Dimensions – 105 x 65



LONDON GRYPHONS





Head Coach Aaron Lauterbach

GENERAL MANAGER - ED LAUTERBACH

Edwin@caronexecutive.com

HEAD COACH - AARON LAUTERBACH

(519) 681-4400 • atlauterbach@gmail.com

2011 SCHEDULE

5/28	Laval	1:00
6/4	Quebec City	1:00
6/11	@ Quebec City	1:00
6/12	@ Laval	3:00
6/18	Ottawa	1:00
6/22	Hamilton	7:30
6/26	@ Rochester	3:00
6/29	Toronto	7:30
7/2	@ Ottawa	7:00
7/9	Rochester	1:00
7/13	@ Toronto	2:00
7/16	@ Hamilton	6:00

Year	League	W-L-T	Points	PO
2010	W-League	1-9-2	5	
2009	W-League	3-9-2	11	
2008	W-League	3-9-2	11	
2007	W-League	4-8-0	12	
2006	W-League	4-9-1	13	
2005	W-League	8-4-2	26	
2004	W-League	1-2-0	3	

Contact Information: 75 Greenbrier Crescent London, Ontario, N6J 3X7 www.londongryphonsoccer.com P: (519)681-5881 F: (519)681-7050

North London Stadium 1205 Adelaide Street N London, Ontario, N6J 3X7 Phone: 519-860-4988 Capacity: 1,250 Surface: Grass Dimensions: 120 x 75



LONG ISLAND ROUGH RIDERS





Head Coach

Steve Cadet

2011 SCHEDULE

5/21	NJ Rangers	5:00
5/28	@ New York	4:00
6/4	NJ Valkyries	5:00
6/18	D.C. United	5:00
6/23	NJ Wildcats	7:15
6/25	@ NJ Valkyries	4:00
6/30	@ Washington	TBD
7/3	@ NJ Rangers	3:00
7/10	@ NJ Wildcats	1:00
7/17	New York	3:30

PRESIDENT - PETER ZARATIN

(516)622-3900 • pzaratin@liroughriders.com

VP/GENERAL MANAGER - FLAVIO FERRI

(516)622-3900 • fferri@liroughriders.com

HEAD COACH - STEVE CADET

(516)622-3900 • womens@liroughriders.com

VP OF FACILITIES & OPERATIONS - MEGHAN FREY

(516)622-3900 • mfrey@liroughriders.com

VP OF MARKETING/MEDIA/

NEW BUSINESS DEVELOPMENT - BILL HENDER

(516)622-3900 • bhender@liroughriders.com

DIRECTOR OF SPONSORSHIP - KRISTILEE HENDER

(516)622-3900 • khender@liroughriders.com

OFFICE ADMINISTRATOR - BRITTANY ROSS

(516)622-3900 • bross@liroughriders.com

Year	League	W-L-T	Points	PO
2010	W-League	7-5-0	21	
2009	W-League	6-7-1	19	
2008	W-League	9-3-2	29	Cnf. Semi.
2007	W-League	5-7-2	17	

Contact Information: 1425 Old Country Road Bld. A Plainview, NY 11803 www.liroughriders.com P: (516)622-3900 F: (516)622-3901 Facebook: www.facebook.com/ liroughriders Twitter: twitter.com/LIRoughRiders Stadium: Cy Donnelly Stadium

275 Wolf Hill Road South Huntington, NY 11746 P: (631)271-2020 Capacity: 2,000 Turf: 120 x 70



NEW JERSEY RANGERS FC





Dir. of Pro. Development Andy Rotsides

PRESIDENT/OPS MANAGER – AARON BALBER (201)602-5239 • Abalber71@gmail.com

DIR. OF PRO. DEVELOPMENT – ANDY ROTSIDES Rascal297@aol.com

VICE PRESIDENT – KELLEY URNIASZ njrfc@hotmail.com

MARKETING DIRECTOR – JIM GOODWIN Jmgoodwin6@hotmail.com

2011 SCHEDULE

5/14	New York	3:00
5/21	@ Long Island	5:00
6/2	NJ Wildcats	6:30
6/11	@ New York	4:00
6/19	D.C. United	3:00
6/26	@ NJ Wildcats	1:00
6/30	NJ Valkyries	6:30
7/3	Long Island	3:00
7/8	@ D.C. United	TBD
7/13	@ NJ Valkyries	8:00

ı	Year	League	W-L-T	Points	PO
	2010	W-League	4-8-0	12	

Contact Information: 17 Ridge Road Budd Lake, NJ 07828 P: (201)602-5239 F: (973)527-3103

Stadium: Morris Catholic HS 200 Morris Avenue Denville, NJ, 07834 Phone: 973-627-6674 Capacity: 3,000 Surface: Turf Dimensions: 120 x 75



NEW JERSEY WILDCATS





Head Coach Kevin McDermott

PRESIDENT – KEVIN MCDERMOTT (732)720-9163 • Soccer2007@olsasoccer.org GENERAL MANAGER – GINA DIPIERRO (732)720-9163 • Soccer2007@olsasoccer.org

2011 SCHEDULE

5/22	New York	4:00
5/25	D.C. United	7:30
6/2	@ NJ Rangers	6:30
6/9	@ D.C. United	TBD
6/16	NJ Valkyries	7:30
6/23	@ Long Island	7:15
6/26	NJ Rangers	1:00
7/2	@ New York	4:00
7/10	Long Island	1:00
7/16	@ NJ Valkyries	1:00

Year	League	W-L-T	Points	PO
2010	W-League	7-4-1	22	Cnf. Semi.
2009	W-League	7-6-1	22	
2008	W-League	2-10-2	8	
2007	W-League	5-5-4	19	Cnf. Semi.
2006	W-League	14-0-0	42	Cnf. Fnl.
2005	W-League	13-1-0	39	Champs
96-04	W-League	45-63-1		

Contact Information: 16 Doreen Drive Oceanport, NJ 07757 P: (732)720-9163 F: (732)571-2881 www.njwildcats.com

Stadium: TCNJ Lions Stadium 2000 Pennington Road Ewing, NJ 08628 P: (732)720-9163 Capacity: 10,000 Surface: Turf Dimensions: 120 x 75



NEW YORK MAGIC





Head Coach Nino DePasquali

PRESIDENT/GM - LYNDELLE T. PHILLIPS (212)447-0932 • tolliverlp@aol.com HEAD COACH - NINO DEPASQUALI maqiccoach@aol.com

COMMUNITY COORDINATOR - ANDY SPIROS

2011 SCHEDULE

5/14	@ NJ Rangers	3:00
5/22	@ NJ Wildcats	4:00
5/28	Long Island	4:00
6/5	D.C. United	4:00
6/11	NJ Rangers	4:00
6/18	NJ Valkyries	4:00
6/25	@ D.C. United	TBD
7/2	NJ Wildcats	4:00
7/9	@ NJ Valkyries	4:00
7/17	@ Long Island	3:30

Year	League	W-L-T	Points	РО
2010	W-League	3-9-0	9	
2009	W-League	1-10-3	6	
2008	W-League	3-7-4	13	
2007	W-League	1-10-3	6	
2006	W-League	4-8-2	14	
97-05	W-League	52-57-6		

Contact Information: 165 East 32nd Street Suite 4-E New York, NY 10016 www.nymagicsoccer.com P: (212)447-0932 magiccoach@aol.com Stadium: Somers High School

Stadium: Somers High School 120 Primrose Street Lincolndale, NY 10540 P: (646)641-9250 Capacity: 3,500 Turf: 125 x 75



NORTH JERSEY VALKYRIES





Head Coach Mark White

GENERAL MANAGER/HEAD COACH - MARK WHITE (973)696-9199 • mwhite@tsfacademy.com

2011 SCHEDULE

6/4 @ Long Island 5:00 6/12 D.C. United 12:00 6/16 @ NJ Wildcats 7:30 6/18 @ New York 4:00 6/25 Long Island 4:00 6/30 @ NJ Rangers 6:30 7/9 New York 4:00 7/10 @ D.C. United TBD 7/13 NJ Rangers 8:00 7/16 NJ Wildcats 1:00			
6/12 D.C. United 12:00 6/16 @ NJ Wildcats 7:30 6/18 @ New York 4:00 6/25 Long Island 4:00 6/30 @ NJ Rangers 6:30 7/9 New York 4:00 7/10 @ D.C. United TBD 7/13 NJ Rangers 8:00			
6/16 @ NJ Wildcats 7:30 6/18 @ New York 4:00 6/25 Long Island 4:00 6/30 @ NJ Rangers 6:30 7/9 New York 4:00 7/10 @ D.C. United 71/13 NJ Rangers 8:00	6/4	@ Long Island	5:00
6/18	6/12	D.C. United	12:00
6/25 Long Island 4:00 6/30 @ NJ Rangers 6:30 7/9 New York 4:00 7/10 @ D.C. United TBD 7/13 NJ Rangers 8:00	6/16	@ NJ Wildcats	7:30
6/30 @ NJ Rangers 6:30 7/9 New York 4:00 7/10 @ D.C. United TBD 7/13 NJ Rangers 8:00	6/18	@ New York	4:00
7/9 New York 4:00 7/10 @ D.C. United TBD 7/13 NJ Rangers 8:00	6/25	Long Island	4:00
7/10 @ D.C. United TBD 7/13 NJ Rangers 8:00	6/30	@ NJ Rangers	6:30
7/13 NJ Rangers 8:00	7/9	New York	4:00
	7/10	@ D.C. United	TBD
7/16 NJ Wildcats 1:00	7/13	NJ Rangers	8:00
	7/16	NJ Wildcats	1:00

Year	League	W-L-T	Points	PO
2010	W-League	0-12-0	0	

Contact Information: 60 Dartmouth Road Wayne, NJ 07470 www.njvalkyries.com P: (973)696-9199 F: (973)696-9499

Stadium: DePaul Catholic High School 1512 Alps Road Wayne, NJ 07470 P: (973)694-3702 Capacity: 2,500 Turf: 110 x 65



NORTHERN VIRGINIA MAJESTICS





Head Coach Jac Cicala

GENERAL MANAGER - TIM SCHWEITZER Majestics@novafc.org VICE PRESIDENT - BILL LYNCH MajesticsVP@novafc.org

HÉAD COACH - JAC CICALA

2011 SCHEDULE

5/21	@ Fredericksburg	3:00
6/3	Dayton	7:30
6/11	Charlotte	7:00
6/18	Atlanta	7:00
6/24	@ Atlanta	7:30
6/25	@ Charlotte	7:00
7/2	@ Virginia Beach	7:00
7/6	Virginia Beach	7:00
7/10	@ Dayton	2:00
7/13	Fredericksburg	7:00

Year	League	W-L-T	Points	PO
2010	W-League	2-8-0	6	1
2009	W-League	1-10-1	4	
2008	W-League	3-6-5	14	
2007	W-League	7-6-1	22	Cnf. Semi.
2006	W-League	5-9-0	15	Cnf. Semi.
99-05	W-League	30-55-4		

Contact Information: PO Box 204 Dumfries, VA 22026 www.novafc.org P: (703)680-6562 F: (703)590.6202

Stadium: George Hellwig Memorial Park 14420 Bristow Road Manassas, VA 20112 Capacity: 4,000 Turf: 120 x 70



OTTAWA FURY





Head Coach Dominic Oliveri

CEO & PRESIDENT - JOHN PUGH

johnpugh@sympatico.ca

DIRECTOR OF OPS - MELANIE RUTHERFORD

(613)812-1410 • mrutherford@bellnet.ca

DIRECTOR OF MARKETING & COMMUNICATIONS -**GRAEME IVORY**

grame.ivory@gmail.com

W LEAGUE HEAD COACH - DOMINIC OLIVERI

d oliveri@sympatico.ca

2011 SCHEDULE

5/28	@ Rochester	3:00
5/29	@ Hamilton	2:00
6/3	Rochester	7:00
6/5	Laval	12:00
6/18	@ London	1:00
6/25	@ Quebec City	1:00
6/29	Quebec City	7:00
7/2	London	7:00
7/6	@ Toronto	11:00
7/9	Hamilton	7:00
7/10	@ Laval	2:00
7/16	Toronto	7:00

Year	League	W-L-T	Points	PO
2010	W-League	8-1-3	27	Cnf. Fnl.
2009	W-League	11-1-2	35	Semi.
2008	W-League	13-1-0	39	Cnf. Fnl.
2007	W-League	11-0-1	34	Cnf. Fnl.
2006	W-League	10-1-1	31	Final
00-05	W-League	53-20-9		

Contact Information: 42-458 MacLaren St. Ottawa ON K1R 5K6 www.ottawafurv.com P: (613)235-3879 F: (613)567-3879

Stadium: Algonquin Sports and Recreation Complex 1385 Woodroffe Ave. Ottawa, ON. K2G 1V8 Capacity: 2,000 Surface: Turf Dimensions: 110 x 70



PALI BLUES





Head Coach Jacob Tudela

PRESIDENT OF SOCCER - CHARLIE NAIMO

charlie@bluessoccerclub.com

HEAD COACH - JACOB TUDELA

jacob@bluessoccerclub.com

DIRECTOR OF LOGISTICS/OPS - TRACY CORBIN

tracy@bluessoccerclub.com

DIR. OF MARKETING - CHRISTIE SHANERSPORTS

christie@bluessoccerclub.com

DIRECTOR OF OPERATIONS - ALLI D AMICIO

alli@bluessoccerclub.com

SPORTS INFORMATION DIR. - JOHN ARCHIBALD

archibald@ressports.com

2011 SCHEDULE

5/14	Los Angeles	4:00
5/20	Victoria	10:00
5/26	Santa Clarita	10:00
6/1	Vancouver	10:00
6/5	Seattle	6:00
6/9	@ Colorado Force	9:00
6/11	@ Colorado Rush	4:00
6/22	@ Victoria	10:00
6/24	@ Vancouver	8:30
6/26	@ Seattle	6:00
6/30	Colorado Force	10:00
7/2	Colorado Rush	7:00
7/9	@ Pali	10:00
7/17	@ Santa Clarita	10:00

Year	League	W-L-T	Points	РО
2010	W-League	3-4-3	12	Cnf. Fnl.
2009	W-League	9-0-3	30	Champs
2008	W-League	12-0-0	36	Champs

3122 Santa Monica Blvd. Suite #300 Santa Monica, CA 90404 www.bluessoccerclub.com P: (310)264-4649

F: (310)264-2211

Contact Information:

Facebook: www.facebook.com/paliblues

Stadium:

Palisades Charter High School Stadium-by-the-Sea 15777 Bowdoin Street Pacific Palisades, CA. 90272 Phone: 310-867-0977 Capacity 2,200 Surface: Turf

Dimensions: 110 x 68



QUEBEC CITY AMIRAL





Head Coach Samir Ghrib

GENERAL MANAGER – MAXIME BARABE

(418)683-5686 ext. 2 • mbarabe@arsq.qc.ca HEAD COACH – SAMIR GHRIB

(418)929-4799 • sghrib@videotron.ca

OPERATIONS MANAGER - STÉPHANE ALAIN

(418)527-2311 • salain@amiraldequebec.com

2011 SCHEDULE

6/4	@ London	1:00
6/5	@ Hamilton	2:00
6/8	Toronto	7:30
6/11	London	1:00
6/18	@ Laval	3:00
6/25	Ottawa	1:00
6/29	@ Ottawa	7:00
7/3	Hamilton	1:00
7/8	@ Rochester	7:00
7/10	@ Toronto	11:00
7/13	Laval	7:30
7/15	Rochester	7:30

Year	League	W-L-T	Points	PO
2010	W-League	6-4-2	20	-
2009	W-League	9-4-1	28	Cnf. Semi.

Contact Information: 1173 Charest Ouest Quebec, QC G1N2C9 www.amiraldequebec.com P; (418)683-5686 F: (418)683-0860 Facebook: http://www.facebook. com/home.php#l/amiralsc

Stadium:

Collège François-Xavier-Garneau 1660, Boulevard de l'Entente Québec, Québec, G1S 4S3 Phone: 418-688-8310 Capacity: 2,000

Surface: Turf
Dimensions: 109 x 71



ROCHESTER RAVENS





Head Coach Doug Miller

OWNER/HEAD COACH - DOUG MILLER

(585)352-5300 • doug@dougmillersoccer.com

GENERAL MANAGER - DEVIN DEPOINT

(585)352-5300 • devin@dougmillersoccer.com

PLAYER/ASST. COACH - BROOKE BARBUTO (585)352-5300

2011 SCHEDULE

5/22	@ Toronto	1:00
5/28	Ottawa	3:00
6/3	@ Ottawa	7:00
6/15	Hamilton	7:00
6/24	Laval	7:00
6/26	London	3:00
7/2	Toronto	3:00
7/8	Quebec City	7:00
7/9	@ London	1:00
7/13	@ Hamilton	6:00
7/15	@ Quebec City	7:30
7/16	@ Laval	3:00

Year	League	W-L-T	Points	РО
2010	W-League	2-9-1	7	
2009	W-League	0-13-1	1	

Contact Information: 4618 Ridge Road W Spencerport, NY 14559 www.rochesterravensfc.com P: (585)352-5300 F: (866)212-9413 Website: www.rochesterravens.com Facebook: http://www.facebook.com/rocravens Twitter: http://twitter.com/rocravens

Wegman Stadium at The Aquinas Institute The Aguinas Institute 1127 Dewey Avenue Rochester, N.Y., 14613 Phone: 585-254-2020

Capacity: 2,000 Surface: Turf Dimensions: 110 x 75



SANTA CLARITA BLUE HEAT





Head Coach Eduardo Zatarain

PRESIDENT/OWNER - CARLOS MARROQUIN (661)253-1800 • carlos@scblueheat.com

FINANCIAL DIRECTOR - RENE A. LOPEZ

rene@scblueheat.com

DIRECTOR OF PUBLIC RELATIONS - NILS LAWRENCE nils@scblueheat.com

2011 SCHEDULE

	· Jeile	
5/22	Victoria	4:00
5/26	@ Pali	10:00
5/29	@ Los Angeles	10:00
6/3	Seattle	10:00
6/5	Vancouver	4:00
6/9	@ Colorado Rush	9:00
6/11	@ Colorado Force	9:00
6/28	Colorado Force	10:00
6/30	Colorado Rush	10:00
7/6	@ Victoria	10:00
7/8	@ Vancouver	10:30
7/10	@ Seattle	6:00
7/13	Los Angeles	10:00
7/17	Pali	10:00

Year	League	W-L-T	Points	РО
2010	W-League	2-6-2	8	

Contact Information: 24331 Main Street Newhall, CA 91321 www.scblueheat.com P: (661)253-1800 F: (661)253-1810

Stadium:

Cougar Stadium College of the Canyons 26455 Rockwell Canyon Rd Santa Clarita, CA 91355 P: (818)635-3211 Capacity: 7,500 Turf: 120 x 75



SEATTLE SOUNDERS





Head Coach Leighton O'Brien

OWNER-MIKE JENNINGS

(206)267-7811 • mjennings@tacomafc.com

GENERAL MANAGER - JON BILLINGS

(206)267-7811 • jbillings@tacomafc.com

HEAD COACH - LEIGHTON O'BRIEN

2011 SCHEDULE

5/14	@ Victoria	10:00
5/22	@ Vancouver	7:00
5/29	Colorado Rush	5:00
6/1	@ Los Angeles	10:00
6/3	@ Santa Clarita	10:00
6/5	@ Pali	6:00
6/12	Los Angeles	6:00
6/17	@ Colorado Rush	9:00
6/19	@ Colorado Force	5:00
6/26	Pali	6:00
6/29	Vancouver	10:00
7/10	Santa Clarita	6:00
7/15	Victoria	10:30
7/17	Colorado Force	6:00

Year	League	W-L-T	Points	РО
2010	W-League	2-2-6	12	
2009	W-League	3-3-6	15	
2008	W-League	5-3-4	19	Semi.
2007	W-League	7-4-1	22	Semi.
2006	W-League	5-4-3	18	Semi.
2001-05	W/W-1	46-21-7		

Starfire Sports Complex
14800 Starfire Way
Tukwila, WA 98188
www.SoundersWomen.com
P: (206)267-7811
F: (206)267-7813
Fsacebook: www.facebook.com/
seattlesounderswomen
Twitter: www.fwiter.com/SoundersWomen

Stadium: Starfire Sports Complex 14800 Starfire Way Tukwila WA 98188 P: (206)267-7811 Capacity: 5,000 Surface: Field Turf

Dimensions: 120 x 75



TORONTO LADY LYNX





Head Coach Danny Stewart

ACADEMY DIRECTOR - DUNCAN WILDE DWILDE

torontolynxsoccerclub.com
HEAD COACH - DANNY STEWART

(905)644-3855 • dstewart@lynxsoccer.com

2011 SCHEDULE

5/22	Rochester	1:00
5/25	Hamilton	2:00
5/29	Laval	1:00
6/8	@ Quebec City	7:30
6/9	@ Laval	7:30
6/18	@ Hamilton	6:00
6/29	@ London	7:30
7/2	@ Rochester	3:00
7/6	Ottawa	11:00
7/10	Quebec City	11:00
7/13	London	2:00
7/16	@ Ottawa	7:00

Year	League	W-L-T	Points	PO
2010	W-League	7-2-3	24	Cnf. Semi.
2009	W-League	6-4-4	22	
2008	W-League	11-2-1	34	1st Rnd.
2007	W-League	7-3-2	23	Cnf. Semi.
2006	W-League	7-1-4	25	1st Rnd.
2005	W-League	11-3-0	33	Cnf. Fnl.

Contact Information: 100 Westmore Drive Suite 8 Toronto, ON M9V5C3 www.lynxsoccer.com P: (416)251-4625 F: (416)46-1899 lynx@lynxsoccer.com

Stadium: Centennial Stadium 56 Centennial Park Road Toronto, ON M9C5N3 Capacity: 5,000 Turf: 109 x 70







Head Coach Hubert Busby Jr.

2011 SCHEDULE

5/15	@ Victoria	7:00
5/22	Seattle	7:00
5/27	Colorado Rush	10:30
6/1	@ Pali	10:00
6/3	@ Los Angeles	10:00
6/5	@ Santa Clarita	4:00
6/10	Los Angeles	10:30
6/17	@ Colorado Force	9:00
6/19	@ Colorado Rush	3:00
6/24	Pali	8:30
6/29	@ Seattle	10:00
7/1	Victoria	6:00
7/8	Santa Clarita	10:30
7/15	Colorado Force	10:30

PRESIDENT - BOB LENADUZZI

blenaduzzi@whitecapsfc.com

HEAD COACH - HUBERT BUSBY JR.

hbusby@whitecapsfc.com

PROFESSIONAL DEVELOPMENT – CHRIS MURPHY (604)669-9283

cmurphy@whitecapsfc.com

YOUTH DEVELOPMENT - DAN LENARDUZZI

dlenarduzzi@whitecapsfc.com

TEAM MANAGER - DIANE VOICE

dvoice@whitecapsfc.com

MEDIA RELATIONS - NATHAN VANSTONE

nvanstone@whitecapsfc.com

Year	League	W-L-T	Points	PO
2010	W-League	6-0-4	22	Fnl.
2009	W-League	3-4-5	14	-
2008	W-League	7-2-3	24	Cnf. Fnl.
2007	W-League	6-3-3	21	
2006	W-League	11-0-1	34	Champs
01-05	W/W-1	59-4-3		

Contact Information:
Vancouver Whitecaps FC
Suite 550 - The Landing 375 Water Street
Vancouver, British Columbia, V6B 5C6
www.whitecapsfc.com
P: (604)669 -9283
Fax: (604)684-5173
Facebook: www.facebook.com/
whitecapsfc

Stadium: Multiple locations



VICTORIA HIGHLANDERS FC





Head Coach David Dew

VICE PRESIDENT & GM - DREW FINERTY

(250)590-8432 • gm@victoriahighlandersfc.com

OFFICE AND TICKET MANAGER – JULIE URQUHART (250)590-8432 • jurquhart@victoriahighlandersfc.com

COM. & MEDIA COORDINATOR – DUSTIN FINERTY (250)590-8432 • dustin@victoriahighlandersfc.com

HEAD COACH - DAVID DEW

daviddew@shaw.ca

2011 SCHEDULE

5/14 5/15 5/18 5/20 5/22 5/25 6/3 6/5 6/8 6/22 7/1 7/6 7/13 7/15	Seattle Vancouver @ Los Angeles @ Pali @ Santa Clarita Colorado Rush @ Colorado Force @ Colorado Rush Los Angeles Pali @ Vancouver Santa Clarita Colorado Force @ Seattle	10:00 7:00 10:00 10:00 4:00 10:00 9:00 3:00 10:00 10:00 10:00 10:00 10:30
---	---	---

INAUGURAL SEASON

Contact Information: #108-1913 Sooke Rd Victoria BC V9B 1V9 www.victoriahighlandersfc.com P: (250)590-8432 F: (250)590-8438 Facebook: www.facebook.com/ victoriahighlandersfc Twitter: @highlandersfc

Stadium: Bear Mountain Stadium 1089 Langford Parkway Victoria BC V9B 0A5 Phone: 250-391-1738 Capacity: 1,700 Surface: Turf



VIRGINIA BEACH PIRANHAS





Head Coach Wendy Waddell

PRESIDENT/GENERAL MANAGER - MARCIE LAUMANN

(757)419-3317 • marcie@hrpiranhas.com

DIRECTOR OF DEVELOPMENT - SCOTT THIETJE (757)419-3317 • scott@hrpiranhas.com

MEDIA RELATIONS - CAROL SENECHAL

(757)419-3317

carol@hrpiranhas.com

MARKETING & ADVERTISING - PAM CATINDIG (757)927-8257 • PamCatindig@MaverickMarketingCo.com

MARKETING & ADVERTISING - DEB COLVIN

(757)406-2363 • DebColvin@MaverickMarketingCo.com

HEAD COACH - WENDY WADDELL

2011 SCHEDULE

5/14 5/21	Charlotte Dayton	8:00 7:00
6/4	Fredericksburg	5:30
6/11	@ Dayton	7:00
6/17	Atlanta	5:30
6/25	@ Fredericksburg	3:30
7/2	Northern Virginia	7:00
7/6	@ Northern Virginia	a 7:00
7/15	@ Charlotte	5:30
7/16	@ Atlanta	7:30

Year	League	W-L-T	Points	PO
2010	W-League	2-6-2	10	-
2009	W-League	6-6-0	18	
2008	W-League	7-6-1	22	-
2007	W-League	2-8-1	7	
2006	W-League	5-8-1	16	
2005	W-League	82-43-7		

Virginia Beach Piranhas 900 Commonwealth Place Suite 200 Virginia Beach, VA. 23464 www.vbpiranhas.com P: (757)419-3317 F: (757)549-6294 Facebook: www.facebook.com/home.php#!/ hrpiranhas

Virginia Beach Sportsplex 2182 Landstown Road Virginia Beach, VA. 23456 Phone: 757-427-2990 Capacity - 10,000 Surface: Turf

Stadium:

Contact Information:

Dimensions: 125 x 75







USL SUPER-20 LEAGUE & USL SUPER Y-LEAGUE



ABOUT SUPER Y



USL SUPER Y-LEAGUE (BOYS/GIRLS U12-U17)

Since founding the Super Y-League in 1999, United Soccer Leagues has seen the limitless growth potential in soccer beginning at the youth levels and advancing through the professional ranks. By establishing a concrete soccer foundation through highly competitive and developmental youth programs such as the SYL, USL allows players to develop and compete with one club through the duration of their careers.

The Super Y-League is excited about the addition of U12 boys and girls age groups for the 2011 season, giving the league six age groups for the first time. In conjunction with the other SYL age divisions, the U12 division will also offer an Olympic Development Program.

Created in 1999 with 12 teams, the USL Super Y-League now includes 88 club programs across the United States and Canada with an average of 500 teams competing in the league every summer. The U12 divisions will maintain the same rules and regulations of the league's U13-U17 age groups, with its first season concluding at the 2011 USL Super Y-League North American Finals.

Many of the clubs participating in the league are now affiliated with the top professional and amateur men's and women's sides of USL and Major League Soccer, providing a true pyramid of development that mirrors those in "soccer nations" around the globe.

In its first few years, the league was primarily a vehicle for the top players to come together and face higher-level competition at a regional and/or national level on a regular basis. Now, the Super Y-League's fully operational ODP system helps propel the careers of elite players to the upper levels of the professional game in North America.

The Super Y-League North American Finals was the first step in the implementation of ODP status. Making the finals an official scouting event for identifying players for national team pools was just a starting point, however.

Part of the mission was to impress upon the senior clubs in North America the importance of playing a significant role in player development. Many professional teams in the U.S. and Canada have used the league to begin their process of establishing academy programs that link the player development system from youth to pro.





ABOUT SUPER-20

USL SUPER-20 LEAGUE (MEN/WOMEN U-20)

United Soccer Leagues announced the creation of the USL Super-20 League in early 2006. The league is designed as a graduating youth league for elite players from 17-20 as they advance beyond the traditional youth bracket to the senior professional and amateur development leagues. The Super-20 League, for men and women, replaced the U19 age bracket of the Super Y-League, creating a wider range for players on the cusp of playing for PDL or W-League teams.

The league was designed to cater to the top of the youth ranks in the U.S. and Canada for players aspiring to play professionally. It also serves as a reserve division for USL's Premier Development League and W-League teams, which have increasingly taken youth development of this age range under their auspices. PDL and W-League teams are able to add USL Super-20 teams to expand their development goals as well as their player pool for the senior team.

In addition to the USL Super-20 League completing the model for club building and vertical integration, it will aid U.S. Soccer and the Canadian Soccer Association in identifying the top players for international competition ranging from U17 to U20.

Recent Super-20 expansion has included the additions of Rock Mountain and Pacific Northwest divisions.





SYL TOP CLUB RANKINGS FOR THE 2010 SEASON

OVERALL - FIRST 11

Rank Club Score				
1	Coquitlam Metro-Ford SC	82.39		
2	Ottawa Fury	78.81		
3	N. Virginia Royals/Majestics	78.74		
4	Mountain FC	74.92		
5	MPS Bulldogs/Renegades	73.86		
6	Richmond Kickers	72.93		
7	TSF Academy	68.54		
8	West Pines United	68.34		
9	Rage SC	63.11		
10	Coastal FC	62.86		
11	Tampa Bay Premier	62.80		

OVERALL - SECOND 11

	UVERALL - SELUND II			
Rank Club Score				
	12	Wellington Wave Soccer Club	61.83	
	13	Match Fit Chelsea	61.44	
	14	Toronto Lynx Jrs	60.19	
	15	Alliance Academy	58.36	
	16	MPS Knights/Lady Knights	58.30	
	17	West Coast Capitals	54.75	
	18	NOVA FC	53.30	
	19	Long Island Rough Riders	53.03	
	20	Nordic Soccer Club	52.86	
	21	Seacoast United	51.92	
	22	FASA	51.90	

ABOUT THE SYL FIRST 11 CLUB RANKINGS

The Super Y-League launched a new club ranking system in 2005 with the top clubs ranked from 1-22 and separated into the First 11 and Second 11. This system publicizes the top 22 clubs in both the boys and girls categories as well as overall. The rankings are based primarily upon the on-field results - winning percentage accounting for 70 percent of the score. Minimum standards and operations complete the other 30 percent.



RNYS - FIRST 11

DО	DO12 - 111/21 11			
Rank	Club	Score		
1	Alliance Academy	83.61		
2	Coquitlam Metro-Ford SC	83.23		
3	TSF Academy	81.72		
4	MPS Bulldogs/Renegades	81.42		
5	Ottawa Fury	80.08		
6	Mountain FC	79.76		
7	Tampa Bay Premier	77.50		
8	Ironbound SC	76.61		
9	Wellington Wave S.C.	75.80		
10	Northern Virginia Royals	74.73		
11	Richmond Kickers	73.92		

BOYS - SECOND 11

DU I	IS - SECOIAD I	• •
Rank	Club	Score
12	New Jersey Stallions	73.52
13	Abbotsford Mariners	66.93
14	West Pines United	66.17
15	Black Watch SC	63.94
16	Toronto Lynx Jrs	63.27
17	Rage SC	62.09
18	Coastal FC	61.44
19	City Islanders Academy	61.40
20	Fort Wayne Fever	58.39
21	Indiana Invaders	58.09
22	Match Fit Chelsea	57.32

GIRLS - FIRST 11

Club	Score
Washington Freedom	94.82
Cleveland Internationals	86.95
Coquitlam Metro-Ford SC	77.13
Northern Virginia Majestics	74.61
Ottawa Fury	70.18
Richmond Kickers	69.67
West Pines United	68.83
Mountain FC	67.27
Coastal FC	63.85
West Coast Capitals	63.72
MPS Bulldogs/Renegades	63.04
	Cleveland Internationals Coquitlam Metro-Ford SC Northern Virginia Majestics Ottawa Fury Richmond Kickers West Pines United Mountain FC Coastal FC West Coast Capitals

GIRLS - SECOND 11

GIKLS - SECOND II			
Rank	Club	Score	
12	Match Fit Chelsea	62.73	
13	Seacoast United	62.41	
14	Rage SC	61.13	
15	MPS Knights/Lady Knights	60.30	
16	Nordic Soccer Club	60.11	
17	Toronto Lynx Jrs	58.33	
18	Alpharetta United	57.75	
19	Chicago Fire Jrs Mich.	56.82	
20	NOVA FC	54.35	
21	Chicago Magic	54.17	
22	Long Island Rough Riders	52.98	

520 TOP CLUB RANKINGS FOR THE 2010 SEASON

OVERALL - FIRST 11

Rank Club S			
1	Princeton Soccer	83.83	
2	Brooklyn Knights	83.83	
3	Triangle FC	83.42	
4	MPS Bulldogs/Renegades	76.13	
5	No. Virginia Royals/Majestics	73.25	
6	Parsippany SC	68.00	
7	FASA	58.63	
8	TSF Academy	58.47	
9	Toronto Lynx Jrs	58.42	
10	Reading United AC	52.83	
11	Seacoast United	47.79	

ABOUT THE 520 FIRST 11 CLUB RANKINGS

United Soccer Leagues announced the Super-20 League First 11 and Second 11 club rankings for the 2010 season, recognizing the league's top clubs on a competitive and administrative basis. Sharing the honors as the top overall club in the Super-20 League this season were Mid Atlantic Division rivals Princeton Soccer and the Brooklyn Knights, who performed equally well on and off the field in 2010.

Brooklyn ranked eighth overall for the men and second for the women while both teams managed to finish the regular season undefeated. The Brooklyn women finished atop the Mid Atlantic Division standings at 10-0-1, while the men were 5-0-4 and finished second in the division's Group A.

Princeton, buoyed by its 2010 women's championship, finished fifth overall on the women's side and second overall for the men. During the regular season the Princeton men took the Mid Atlantic Division's Group B with a perfect 9-0-0 record, while the women finished second to Brooklyn at 7-2-2.

The Chicago Fire earned the highest total score among all teams to take the top spot among the men, with Princeton finishing close behind. Real Colorado earned the top score among the women, followed by Brooklyn and Triangle FC.

BOYS - FIRST 11

Rank	Club	Score
1	Chicago Fire	99.00
2	Princeton Soccer	96.00
3	Crew Juniors	86.00
4	MPS Portland Phoenix Res	. 85.42
5	MPS Bulldogs/Renegades	83.92
6	Parsippany SC	83.44
7	Triangle FC	81.83
8	Brooklyn Knights	75.26
9	City Islanders Academy	74.85
10	Black Watch SC	73.25
11	Potomac SC	72.67

BOYS - SECOND 11

Rank	Club	Score
12	Alpharetta United	72.33
13	LA Galaxy	70.50
14	Cincinnati United Premier	69.50
15	DC United	69.17
16	Northern Virginia Royals	68.67
16	FASA	68.67
18	Beachside SC	68.39
19	SUSA - Everton	68.17
20	TSF Academy	60.11
21	Ocean City FC	59.61
22	Chivas USA	59.33

GIRLS - FIRST 11

Rank	Club	Score
1	Real Colorado	97.00
2	Brooklyn Knights	94.76
3	Triangle FC	89.22
4	Northern Virginia Majestics	80.56
5	Princeton Soccer	78.29
6	Washington Freedom	76.67
7	Colorado Rush	72.75
8	Toronto Lynx Jrs	70.44
9	Seacoast United	69.83
9	MPS Bulldogs/Renegades	69.83
11	PSG Spartans	69.55

GIRLS - SECOND 11

Rank	Club	Score
12	Westchester Flames	68.18
13	Reading United AC	66.30
14	Boulder County Force	60.00
14	Pride Soccer Club	60.00
16	TSF Academy	58.00
17	Parsippany SC	55.45
18	Match Fit Chelsea	52.45
19	MPS Portland Phoenix	49.44
20	FASA	44.56
21	Ocean City FC	39.73
22	Western Mass Pioneers	37 75

THE SUPER Y-LEAGUE ODP PHILOSOPHY

To identify players for U.S. National Team programs within their natural environment during competition on their club team during the Super Y-League season.

PURPOSE

The Super Y-League ODP system was started in 2003 to recognize a pool of players in each age group for identification to U.S. National Team programs and to utilize the clubs system in the United States to identify players.

ENHANCEMENTS FOR 2011

- World-class facility: train at IMG Soccer Academy in Bradenton, Fla. on the same fields used by MLS players, U.S. National Team players, and other top players from around the world
- USL National Technical Director Peter Mellor to oversee ODP sessions (former English professional player with Burnley, Fulham, Portsmouth etc.)
- Holistic program featuring mental and physical conditioning
- 4. Nutrition session
- 5. Movement session
- 6. Playing analysis

HOW DO I PARTICIPATE?

Contact a local Super Y-League club in order to become a part of the Super Y-League ODP system. Players will be scouted during league play by the national scouting system of the Super Y-League, which is comprised of all of the coaches within the clubs of the league.

PROGRAM DESCRIPTION HISTORY

In 2002, the Super Y-League, through US Soccer and the United States Olympic Committee, was granted ODP programs to identify players for U.S. National Team Programs. The first selection process began during the 2003 season to identify players for Regional Team selection events, where U.S. National Staff Coaches scouted players for National Team Programs. In addition to many players being identified for U.S. National Team Programs, top players are identified by leading college and university soccer programs throughout the United States

THE SUPER Y-LEAGUE ODP SELECTION PROCESS

During the regular season players are evaluated during their games by the opposing team coaches for tactical, physical and psychological characteristics that will determine their ability to attend the ODP National Camp typically held in February and March. Through the scouting system, the combined nominations will be used, along with proportional allocation in conjunction with Director of Coaching

recommendations, to determine invitations to the ODP camps. The overall number of games and teams will also be factored into this process.

WHAT ARE SYL ODP NATIONAL CAMPS?

The top players chosen by the scouting system in each age group per geographic division of the Super Y-League will attend the ODP National Camp. These camps are attended by U.S. National Staff Coaches to identify players for U.S. National Team Programs, as well as many of the nation's top collegiate coaches. The camps are typically held in Florida during February and March.

WHAT ARE THE BENEFITS OF THE SYL OOP SYSTEM?

- The selection of players within their natural environment on their club teams within league play, as opposed to an open-tryout system. Many players do not participate in the open-tryout ODP system operated by state associations, and other players do not perform well in the open tryout process.
- Exposure to the U.S. National Staff and team coaches
- 3. Exposure to professional and collegiate scouts
- 4. There is no cost to be scouted or to try out. The scouting system is built into league play and contains no additional ODP fees. Only those selected to attend ODP camps will incur camp fees.

SELECTION PROCESS

5TEP 1: Players will be evaluated over the course of the Super Y-League season by the coaches of opposing teams as well as their own club. Nominations from score sheets will be tallied each week and a midseason report will be sent to each Club.

STEP 2: At the completion of the season, or specified time, the combined nominations will be used, along with proportional allocation in conjunction with Director of Coaching recommendations, to determine invitations to the 2009-2010 ODP camps. The overall number of games and teams will also be factored into this process.

STEP 3: The selected ODP players will attend the ODP National Camp held on their corresponding age group date.

5TEP 4: Once at the ODP Select Camp, players will be evaluated over intense competition and training by the ODP Staff. At the completion of the event a final selection for the ODP Select Team will be made recognizing the top players in the Super Y-League. Once this selection has been made, certain ODP Select Teams may be invited to participate in events beyond the camps.

10 CHAMPIONS CROWNED

U13 GIRLS CHAMPIONSHIP

Kings too much for Freedom

Kings SA entered the championship match with a perfect 14-0-0 record and only one goal conceded during the Super Y Finals. Kings clearly had no interest in adding any more blemishes to that record as it handled the Freedom, 2-0, winning the U13 Girls Championship and remaining perfect for the season.

Meghan Martella of Kings wasted no time in getting her team ahead in the first minute went she played a ball from the right corner toward the net which went over the Freedom keeper's head and in for a 1-0 lead. Whether Martella was shooting or sending in a cross didn't matter, as Kings had the lead and the early momentum.

From there Kings began to impose their style of play on the match with excellent spacing and a consistent formation throughout the field. The Freedom did their best to try to counter, but King's defense was in the way.

"We worked together very well and limited opportunities," Kings coach Jon Pickup said about his defense. "We communicate very well and work together well [on defense]."

After dealing with a persistent attack for much of the match, Kings broke through once more in the 61st minute as Megan Desrosiers latched onto the ball near the top of the 18 and buried it into the left corner for a 2-0 Kings brace.

From there Kings dropped a player back from attack to try to hold their two-goal lead for the remainder of the match. Kings remained fit and active throughout the match, shutting out any chance of a comeback.

Super Y-League North American Fir "In the second half we got to grips with the game a bit better," Pickup said. "Overall, we worked hard on things like fitness and over the last 20 minutes of the game it was apparent we had a little more legs out there."

That fitness was evident as Kings outlasted the Freedom in the end. Kings superb play allowed them to keep another clean sheet for the win and earn them a Super Y-League title.

The Majestics finished group play without giving up a goal and continued their tournament shutout downing Coastal WFC, 3-0, in the semifinal match.

U13 BOY5 CHAMPION5HIP

Magic Boys Outlast Rangers

The Chicago Magic walked into the U13 Boys Finals against the New Jersey Rangers with a large task on their hands. The Rangers had yet to lose a match and only conceded one goal in the Super Y Finals thus far. The Magic had not lost a match either and they proved to be the answer to the Rangers' hot run through the finals, walking away 2-1 winners.

All tournament long the dynamic attack for the New Jersey Rangers, spearheaded by Wesley Wade, caused opposing teams problems and very early the Rangers let the Magic know today would be no different. In the sixth minute Wade took the ball at half field and raced toward goal. Wade blew by three Magic defenders and finished it for a 1-0 Rangers lead.

The Chicago defense and midfield responded immediately. The Magic players began marking tightly, intercepting passes, and prodding the Rangers defense. The effect was immediate as



Chicago began to get the share of possession.

"[We wanted] to take care of the most dangerous guys in the tournament," Magic coach Jorge Valle said about his team's approach to Wade and his teammate, Malcolm Dixon. "We changed our style to try and match those guys."

The Magic possession would pay off in the 27th minute when they tied the match after Ruben Sanchez received a pass from Gregorz Solowa in the center of the box and buried it with his right foot.

The sides would continue to trade possession into the second half, as each side pushed for a second goal. The momentum of the match swung firmly in the favor of the Magic midway through the half when a Ranger was red carded after a harsh challenge.

Down a man, the Rangers struggled to link their defense and their attack. As the Rangers struggled to gain momentum the Magic began to dominate possession. In the 63rd minute Adrian Roman took the ball down the middle and blasted it past the keeper for the game-winning goal. Roman's stellar performance and goal would help him capture his team's MVP nod.

The Magic were then able to hold possession to see out the match. The Magic's style of play with quick, short passes and active players off the ball won them the match and the title.

"After the [Ranger's] goal we started playing our style," Valle said. "Our style of play, the type of soccer we believe in, did not change."

U14 GIRLS CHAMPIONSHIP

Majestics Girls Repeat

After being 30 seconds away from being eliminated during group play two days earlier, capturing



their second consecutive Super Y-League North American Finals title was especially sweet for the Northern Virginia Majestics. The Majestics needed penalty kicks to get the job done for the second consecutive day, defeating the Chicago Fire Juniors - Michigan by a 5-4 margin following a scoreless tie.

Central defender Jordan Kestel produced the winning kick in the sixth round, and even that produced its own level of drama as Kestel's high shot hit the crossbar, bounced straight down and then back up off the crossbar and into the net. It forced Kestel's teammates, primed to rush the field to celebrate, to do a studder-step on the sidelines before piling on their team MVP.

"Obviously you've got to be proud of the girls," Majestics Head Coach Chris Jones said. "Two days in a row penalty kicks and all the players came up huge."

Jones singled out the play of keeper Arianna Reichardt, who for the second day in a row made a huge stop after one of her teammates had missed. It was Reichardt's save on CFJ - Michigan's sixth shooter - that set up Kestel's heroics.

For the Fire Juniors, it was a tough ending to an unexpected run to the finals. Coach Danny Price's team played a strong defensive game throughout, allowing only two goals in regulation in five games. One of those goals came Sunday night against the Majestics in their final group game, as Northern Virginia scored in the final 30 seconds to win 1-0 and advance to the semis.

Tuesday's final mirrored Sunday night's first meeting, as quality scoring chances were few and far between. Bella Fiorenzo had the best chance for the Fire five minutes in, getting loose inside the box and firing just wide of the net. The Fire started off strong and were controlling more of the play, but the Majestics picked up their intensity and evened things out before halftime. Jewel Christian had a good opportunity for Northern Virginia in the second half, but her attempted volley spun off her foot high and wide.

"It's a grueling five games in five days, and these girls gave it their all; they're a wonderful team," Jones said. "The girls had set a magical number of five, and today was number five."

U14 BOY5 CHAMPIONSHIP

Magic Boys Fight Back Against Rangers

Defense has been a theme all year for the Chicago Magic, and defense is what got the job



done when it counted most. After allowing only two goals in 12 regular season games and none in four games leading up to Tuesday's final, it was fitting that the Magic posted yet another shutout in taking the 2010 Super Y-League North American Finals.

Unfortunately for the Magic their championship opponent - the New Jersey Stallions - also knew a thing or two about tight defense and a 0-0 game after regulation and a pair of overtimes had to be decided by penalty kicks. Team MVP Gustavo Flores played the role of hero, stopping New Jersey's Alessio Guacci in the seventh round for a dramatic win.

"It's a crap-shoot when you get to PKs, and fortunately enough our boys held their nerve and we were fortunate that our goalkeeper was able to save one," Magic Head Coach Nathan Pitcock said. "We have the confidence in him that he'll be able to do that; we've been in this situation before."

While the game has a tendency to turn on those who don't take advantage of golden chances, the Magic managed to get the job done despite Simon Aldama hitting the post on the best chance of the game in the final minute of the second overtime.

"You never know when fate's going to twist on you like that, but they have belief in themselves," Pitcock said. "We felt like we played good soccer all weekend, and we weren't scored on all weekend, so there was a good morale within the group and even when something went against us, we find a way."

U15 GIRLS CHAMPIONSHIP

Freedom Girls Storm Back

The Washington Freedom U15 Girls entered the championship match on Tuesday with high

expectations after cruising through to the finals. Waiting for them was the Cleveland Internationals, a team the Freedom had taken apart, 3-0, in group play just two days earlier. This time would not be as easy for the Freedom though. After they fell behind 2-0, they remarkably managed to storm back for a 3-2 victory.

The Internationals demonstrated early that this was not the same side that lost to the Freedom two days earlier. Cleveland set the tone in the first minute when a failed Washington clearance fell to Madison Kaser who tucked it away for a 1-0 Internationals lead.

The Freedom struggled to maintain the excellent shape and possession they enjoyed in their first matchup throughout the first half. Cleveland did an excellent job pressuring the Freedom as they buzzed all over the field. The Cleveland pressure almost resulted in another goal in the 25th minute when another botched Freedom clearance was almost punished.

The Internationals did not let that miss get them down, though, and in the 28th minute Kaser added a second to her account when she received a Corrin Hayberg pass on the right side of the box and slotted in the opposite corner for a 2-0 lead.

In the second half the Freedom still struggled to gain their rhythm, as both sides traded possession. Cleveland did a good job of keeping a tight line and did not let Washington break through. Washington kept trying to find an answer though.

In the 70th minute that answer came in the form of a corner kick. Jamie Kator sent a high ball into the box to Cali Hutson leapt over the defense to head in the ball, closing the gap to one.

Filled with energy, the Freedom continued their pressure and in the 74th minute they earned another corner. Kator once again launched a



soaring ball into the box and it found U14 Girls MVP Marlo Sweatman, who banged it in to level the match.

The match would end tied 2-2 and the sides headed to extra time. In the extra period the Freedom, with their renewed energy, looked the livelier side. Just two minutes into the extra period the Freedom pinged one off the crossbar and one minute later they would get a goal. The Freedom earned a free kick and Evelyn Robinson put the ball on Hutson's head for the game-winning goal.

Freedom Head Coach Ellis Pierre was a little surprised after the match the goals came from set pieces, as he admitted it was not something they worked on a lot. Pierre simply chalked up their set piece skill to the player's pure ability saying, "We have a couple of kids who are really special in the air."

"It took a little while to settle down, but I cannot tell you I am surprised they did what they did," Pierre said. "We have a bunch of girls with the desire to win and we refused to lose."

U15 BOYS CHAMPIONSHIP

CMFSC Boys Earn First Title

The emotion on the field following the game told the story, as the Coquitlam Metro-Ford Soccer Club U15 Boys outlasted Tampa Bay Premier in penalty kicks following a 2-2 tie to earn the two-year-old club its first North American Championship. Teammates hugged and made phone calls back to British Columbia, players in tears embraced their coaches and parents, and a rendition of "Oh Canada" broke out amongst maple leaf-draped fans and players from other CMFSC teams.

"We've worked really hard for this and we've prepared extensively for this," CMFSC Coach Dan Jones said. "It's very important to the club, because we're a second-year club, we've worked

Super Y-League North American Fir really hard this year to become one of the top clubs and we wanted to take something away from it.

"You can see the emotion of everyone here and all the teams that are supporting us. It's like they all won today, and that's really an awesome experience for us. We're proud to be in the Super Y and we want to show that, and we want to come back every year and challenge for this."

Tampa Bay Premier, which was 4-0 entering the final, was fortunate to reach overtime after a controversial penalty kick was awarded with five minutes remaining and CMFSC up, 2-1. TB Premier's field general, Joseph Metzger, calmly slotted the ball home to force overtime.

Tampa Bay had the best chance of the two overtime periods when Ajay Sequiera turned the corner on a defender and set up Wesley Gussman in front with the goalkeeper out of position. Unfortunately Gussman's shot was blocked by a defender, and Coquitlam followed by forcing Tampa Bay keeper Josh Presig into a pair of saves of his own.

CMFSC keeper Cameron Frost was selected as his team's tournament MVP after stopping Metzger's penalty shot, and after Sequiera's penalty was denied by the post, Matthew Fujii turned into the unlikely hero. Fujii was only in the match after teammates asked the coaches to insert him for penalty kicks, and he calmly placed the ball into the lower left corner in the fifth round of kicks.

Let the celebration begin.

U16 GIRLS CHAMPIONSHIP

Freedom Hold Off Quickstrike

Facing the entire second half reduced to 10 players due to injuries, the Washington Freedom U16 Girls knew it would have to dig deep in order to overcome defending champion Quickstrike FC.

But second-half goals by Sharon Wojcik and Elizabeth Gaski allowed the Freedom to earn a 3-2 victory at the Super Y-League North American Finals in Tampa, Florida.

"We really have a lot of character," Wojcik said. "Our coaches are able to drive us to win the game and it showed, we really wanted to win that championship."

Washington had taken the lead in the 20th minute, Jamie Kator shrugging off her marker as she ran into the right side of the penalty area before cutting back and firing into the net. Quickstrike



replied 10 minutes later, Caitlin McGuire powering home an excellent header from Lindsey Dzielak's corner from the right.

Reduced to 10 players for the second half, the Freedom were still able to restore their advantage seven minutes after the break, Wojcik finishing after Delia Maresco's corner came to her for a left-footed volley. Gaski then added a third in the 66th minute to give her side a cushion.

"I think we showed an awful lot of character," Freedom coach Clyde Watson said. "I think that was phenomenal, but those things sometimes work either for you or against you and this team brought a lot of energy out of what was some tired legs."

Quickstrike was able to pull a goal back with eight minutes to go, Gabrielle Santorio finding the back of the net to set up a frenetic finish, but Quickstrike coach Jesse Kolmel thought his side missed an opportunity to take advantage of the Freedom being short-handed.

"They did a great job with the ball and put away some good opportunities," Kolmel said of the Freedom. "I think when we found we were up a player our players thought that we should get more direct, and that's exactly what you don't want to do.

"The Freedom dropped some numbers back, and we did a poor job of recognizing that we needed to keep the ball and find width. When we found width, we found some good scoring opportunities, but we took too long to sort that out."

Watson said he hoped winning a championship in this manner would help his players in the future.

"The most important thing is that this is a reward for these kids who have given up themselves and their parents who have made the commitment and sacrifices for them to be here," Watson said. "The bottom line is that this is just one of many experiences that we hope will develop them and make them better players."

U16 BOY5 CHAMPIONSHIP

Ironbound Earns First Championship in Club History

Entering its U16 Boys final at the Super Y-League North American Finals, Ironbound SC knew it would have to contain a dangerous Mountain FC midfield and find a way to break down a defense that hadn't conceded a goal in four games.

Thanks in part to midfielder Lucas Terci, who had a goal and an assist, they were able to accomplish both to earn a 2-1 victory and send Mountain to defeat in a championship game for the second consecutive season.

"We played a team yesterday [in the semifinals] that was pretty similar to them in Abbotsford," Ironbound coach Agostinho Freitas said. "The game plan was to keep it tight in the middle, because we knew they had some talented players down the middle, and limit their chances."

Facing a five-man midfield, Mountain wasn't able to get into its normal fast start, with Terci and fellow central midfielder Michael Barbosa in particular giving them little time and space. Terci then gave his side the lead in the 19th minute, scoring from close range after a good cross in from the left.

"Lucas is very key to us," Freitas said. "He's very technical on the ball, but his game in the middle, by him playing so well up in the air it takes away from another one of our midfielder, Barbosa, who does a lot of the dirty work, he comes in and he makes sure he cleans everything up."



Terci played a part in Ironbound's second goal, as he released Almir Batistia Jr. on a give-and-go before a Batista put away a good finish.

"It was good, it gave us more chance to be comfortable in the back," Batista said. "It gave us some space to breath."

Mountain tried to rally, and pulled a goal back through Tristan Wallis-Mayer, but Coach Andrea Agnoloni was disappointed his side wasn't able to convert on more of its opportunities.

"In the second half we had so many chances that we should have finished," Agnoloni said. "We should have three of four there, but that's the way it goes."

Mountain fell in a penalty shootout in the Boys U15 final a season ago, and their disappointment was evident at the final whistle.

Ironbound was thrilled to have earned the first North American championship in the club's history.

"It's great for the kids, it's the first win for them," Freitas said. "This is a great moment; I can't wait to celebrate with them."

U17 GIRLS CHAMPIONSHIP

Hughes Leads Fury to Title

For the opening four days of the Super Y-League North American Finals, the Ottawa Fury Girls U17 team's trump card had been forward Lauren Hughes.

On Tuesday morning in the tournament's championship game against the London Gryphons, Hughes again proved pivotal, scoring twice in the first half as the Fury earned a 3-0 victory, completing an undefeated regular season and finals with the club's first Super Y-League championship.

"I haven't gotten my head around it," Fury coach Jimmy Zito said. "As a club we've been trying to get this for 11 years now, and I lost one a couple of years back, so I'm definitely very happy to have this."

Both sides were tentative to open, but the Fury took the lead in the 19th minute as Laura Callender's angled ball from the right found Hughes on the left side of the penalty area. Hughes controlled well and finished into the bottom right corner of the net.

"We were really nervous coming in and we said the first goal would be important," Hughes said. "We wanted to get that lead early and shut them down so we could settle our nerves down and keep playing like we do."

London and Ottawa had played to a 0-0 tie in the group stage, and the Gryphons pushed hard for an equalizer before the break. Berkley Hughes-Lambkin came closest to evening the score four minutes before halftime as her shot came back off the crossbar, but in first-half stoppage time Hughes grabbed her second, reacting quickly as a corner deflected to her to finish.

"It would have been nice to go into the halftime at a 1-1 score," London coach Aaron Lauterbach said. "But when they scored that one just before the half to make it 2-0, that was hard to recover from."

Hughes finished with six goals in five games and was named the game's MVP. Her lethal finishing was the perfect complement to the rest of the Fury's lineup.

"We're pretty fortunate to have a kid of that caliber," Zito said. "The two center backs and the two center midfielders, they really worked well, but when you get three chances a game and she bangs in two of them, obviously those types of players make differences in games.

"That's what you need, you need that predator in the box who can put the ball in the net, who can turn a game, beat a defender and score."

Lauterbach believed that Hughes made the difference in Tuesday's final.

"The game was an equally-played game, but sometimes special players make special plays," Lauterbach said. "We made a couple of mistakes in the first half and the capitalized on them."

Hughes, though, was proud of the way her teammates earned Ottawa's first North American championship.



"It feels so good," Hughes said. "Coming down here we were seeded as a No.1, but I don't think a lot of people thought we were going to do this well. Coming down here and being the first Ottawa team to win it, it just feels so good right now."

U17 BOYS CHAMPIONSHIP

TSF Takes Victory in Penalty Shootout

As his side prepared for a penalty shootout after 110 minutes of grueling soccer, TSF Academy's U17 Boys coach Dan Christian had a good feeling as to how it would turn out.

That was because his goalkeeper, Mike Libucha, had been here before.

"We had just gone through a penalty shootout in May, and I knew they had the experience," Christian said. "I liked our chances."

Libucha made the crucial save in the fourth round of the shootout and team MVP Fabian Allen converted his shot to open the fifth round to give TSF a 3-1 victory in a shootout against the Fort Wayne Fever after the two teams had finished regulation and overtime tied 0-0.

"I went one way, but I saw it was a little behind me so I flicked my hand up behind me," Libucha said. "I got enough on it and kept it out. It was pretty thrilling."

TSF had opened the game the better of the two teams, Jeremy Witherspoon in particular menacing the Fever's defense. Fort Wayne goalkeeper David Johnson, however, was in excellent form, anticipating the play well as he recorded his third straight shutout.

"I think they had the better of us in the first half," Fever coach Bobby Poursanidis said. "I thought

Super Y-League North American Fit we were a little tentative, we didn't play up to the potential we had the last two games, especially offensively."

The Fever came into the game more in the second half, Jose Rodriguez in particular becoming more influential, but as the half wore on it became clear that the game was going to need one moment of magic to find a winner before the shootout.

Both teams had their opportunities to find that in overtime, with Rodriguez firing a free kick from 25 yards just wide of the left post. TSF had the best opportunity to win the game late in the second overtime as a ball into the area found Witherspoon just outside the 6-yard area, only for Johnson to make a brilliant save.

"I thought I had it," Witherspoon said. "[Kai Greene] played me a perfect ball and I slid in but the keeper saved with his feet."

So the game was decided by a shootout, giving Libucha the chance to be a hero.

"It's fantastic," Christian said. "These boys have worked extremely hard since they were in U9, working all the way up, so this is a great win for them, a great win for our program. I couldn't be happier."







SUPER-20 FINALS



CREW JR.'S TAKE MEN'S CROWN

Winning cup finals has become a habit for the Columbus Crew Juniors.

A week after their triumph in the McGuire Cup at the United States Youth Soccer National Championships, in which the Crew became the first Major League Soccer side to win the trophy, the Crew Juniors defeated the Los Angeles Galaxy, 2-1, to claim the 2010 Super-20 Men's title.

The tournament was hosted by the Chicago Fire at the Sportscore Complexes in Rockford, Illinois.

With a roster that contained 13 of the 19 players from the previous week's cup-winning squad, the Crew took awhile to get settled on this hot and sunny afternoon at Wedgbury Stadium.

Early on, the battle of possession was a stalemate between the two MLS junior sides. Both defenses soaked up the pressure being applied by the respective offenses.

The best chance in the first half hour was the left goalpost that was hit by the Crew in the 27th minute. Eight minutes later, Columbus was the first to get on the board.

Crew midfielder Travis Wall collected the ball inside the Galaxy half and dribbled his way into an opening where he released a hard, low shot. The ball took a deflection off a Galaxy defender and went past wrong-footed goalkeeper Earl Edwards, putting the home side up, 1-0.

Reeling from the unfortunate goal, the Galaxy turned their attention to grabbing an equalizer. Their answer came a mere three minutes later.

In a flash, forward Gyasi Zardes weaved his way through the Crew defense on the left flank, holding off a defender before finishing past the outstretched fingertips of Justin Luthy. That brought the score line to 1-1 in the 38th minute. The intensity level ratcheted up shortly after, but the game remained deadlocked at the halftime interval.

The second half saw each team resume the entertaining brand of attacking soccer. In the 72nd minute, the Galaxy had their best chance to take the lead. On a set piece just outside of the Crew's penalty area, LA midfielder Eder Arreola put a free kick on net that bended to the back left post. Luthy jumped to grab the ball out of the air, but pulled back at the last second, thinking Arreola's shot would fly over the top.

At the last moment, the ball dipped down and careened off the post, sparing the blushes of the Columbus goalkeeper and leaving LA in agony.

With the game time temperature hanging around the low 80s, the heat, as well as the three days of previous tournament action, began to take its toll in the legs of the players. It seemed as though the game was heading to extra time.

With 10 minutes remaining in regulation, a penalty was awarded to Columbus after an Everett Pitts foul inside of the LA box. The Crew's Ben Speas stepped up to take the spot kick, burying it past Edwards' left as the goalkeeper guessed the wrong direction.

With the 2-1 lead, the Crew dealt with the onslaught of Galaxy pressure as the west coast squad looked for the crucial equalizer. On this day, it was not meant to be.

"It was a hard fought game," Crew Head Coach Brian Bliss said. "The Galaxy had the better of it in the first half and were coming in waves. We bent, but did not break. I think we played much better in the second half."

"Most of these guys played in a very tough tournament last week in the McGuire Cup," said Bliss. "To come here with two-thirds of that roster and grind it out over four days to win the championship, that sort of thing will not be repeated again. I am extremely proud of my team."

Crew forward Aaron Horton was named the tournament's Most Valuable Player following the match.



SUPER-20 FINALS



PRINCETON LIFTS WOMEN'S TROPHY

The Washington Freedom would have been the storybook champions at the USL Super-20 Finals. The squad had fielded the fewest players out of all the women's teams for its games.

Unfortunately, Princeton decided to write a championship tale of its own.

In the last game of group play, Princeton tied Washington, 1-1, but claimed the 2010 Super-20 Women's championship after having the highest point total in round robin play.

Five minutes in, Freedom midfielder Colleen Limeweaver made a winding run down the left flank and finished perfectly in front of the Princeton goalkeeper. The goal quickly ratcheted up the intensity on both sides, as tackles began getting harder.

However, the rest of the first half was a mixture of possession and missed chances for both teams. At the halftime interval, it was still 1-0 in favor of the Freedom

In the 56th minute, things changed.

A 30-yard free kick was awarded to Princeton. From this distance, Amanda Worrall stepped up to take the biggest set piece of the entire tournament. Worrall ran up and hit the ball, which originally looked to be meant as a cross to a teammate. Somehow, the effort found its way into the goal past the outstretched arms of Freedom goalkeeper Britt Eckerstrom.

In the bizarre play, Eckerstrom came out from her goal to try and punch the ball, but misread the trajectory. She could only look on as it made its way into the upper right-hand corner. Whether it was a shot or a cross, Princeton finally had found the lifeline it was searching for.

The New Jersey side knew that a draw would be all that was needed to lift the championship trophy, and Julian Richens' women looked to protect this result. Despite having more opportunities, Washington could not convert. At the end of the final 40 minutes of play, the score stood at 1-1 and Princeton was crowned champion.

"These girls were unbelievable," Princeton head coach Julian Richens said. "They played four very difficult games against some top-quality opposition. They played with a lot of technical brilliance and fought some tough tactical battles."

The Most Valuable Player trophy was awarded to Princeton defender Jourdan Thompson.









MAJOR BEACH SOCCER



MAJOR BEACH SOCCER

WHAT IS MAJOR BEACH SOCCER?

- A Major Beach Soccer event is a soccer festival at the beach featuring small-sided games (5 v 5) combined with social and promotional activities during the day and the evening
- Family entertainment that provides a platform for youth, adult, (male & female), recreational and competitive players to compete in a fun and exciting environment
- USL has been organizing beach soccer events in Florida for more than 20 years
- Major Beach Soccer events are two- to threeday events on the weekend
- UŚL Major Beach Soccer offers the most established and professional-run beach soccer events in Florida and the U.S.A.
- FIFA recognized beach soccer officially in 2005 by hosting the first FIFA Beach Soccer World Cup in Rio de Janeiro

MAJOR BEACH SOCCER SERIES 2011

- Daytona, June 17-19
- Clearwater, July 15-17
- Ft. Myers, August 5-7

MAJOR BEACH SOCCER LEADERSHIP

Eddie Loewen USL Director of Beach Soccer

Eddie Loewen is one of the world's most respected beach soccer coaches. Loewen has played professionally in both the U.S. and Germany, and coauthored the FIFA beach soccer coaching manual.

- Represented Germany as a member of the 2000 national beach soccer team
- Played in the 2001 FIFA Beach Soccer World Cup in Brazil
- Served as player/coach for the German National Beach Soccer Team during the 2004 tournament
- Continued as the German National Team coach until 2009
- Attended the first FIFA Beach soccer instructor's course in Zurich, 2007
- Appointed to co-author the FIFA Coaching Manual
- Conducted FIFA beach soccer seminars in Turkey and United Arab Emirates

Peter Mellor USL National Technical Director

Peter Mellor created and directed Soccer on the Beach for more than 20 years, helping to grow beach soccer's popularity in Florida.

- Designed and authored the curriculum for the first U.S. Soccer National Goalkeeping License for coaches
- Played 17 years in the top three tiers of English professional soccer with Burnley, Fulham, Hereford United and Portsmouth
- Served as the English U-23 National Team goalkeeper from 1969-70
- United States Soccer Federation staff coach since 1992, Mellor has coached players in the US Men's and Women's national team programs at all levels
- Mellor has identified or coached Kasey Keller, Marcus Hahnemann, Brad Friedel, Landon Donovan, DaMarcus Beasley, Freddy Adu, Oguchi Onyewu, Michael Bradley, Bobby Convey & Tim Howard, whom he originally identified at age 14 and placed into the ODP program







GENERAL INFORMATION



AFFILIATIONS

USL is directly affiliated with the United States Soccer Federation (USSF), United States Adult Soccer Association (USASA), the Canadian Soccer Association (CSA), the Puerto Rican Football Federation (PRFF) and the Bermudan Football Association (BFA).

ROSTERS

USL rosters may consist of a maximum of 26 players, with 18 designated for each game. In the PDL, a maximum of eight (8) players may be over the age of 23. In USL PRO, each team is permitted a maximum of seven (7) foreign players on its active game-day roster and on its master roster. The PDL and W-League are permitted a maximum of eight (8) foreign players on both rosters.

ROSTER FREEZE

Each USL league has a Roster Freeze Date after which no team may register any new players. For 2011, those dates are:

W-League: July 6 PDL: July 20

USL Super-20 League: July 15

USL PRO: July 29

USL Super Y-League: October 14

TRANSFER WINDOWS

From the 2011 season and until further notice, FIFA will not register player transfers that take place outside of the following transfer windows:

- January 15 through April 15 (primary window)
- July 15 through August 14 (secondary window)

AMATEUR PLAYER DEFINITION

An amateur player is defined by the following: A player who does not receive payment for playing soccer and who has signed an amateur registration form with U.S. Soccer or Canadian Soccer Association. Amateur players may be reimbursed for certain expenses as allowed by USSF/CSA/NCAA rules.

POINT SYSTEM

The standard FIFA (3-1-0) system awards three points for a regulation or overtime victory. In the case of a tie, each team will be awarded one point.

GAME CLOCK

All games are comprised of 90 minutes (two 45-minute halves). No overtime is utilized.

LAWS OF THE GAME

USL adheres to all the Laws of the Game as dictated by FIFA, soccer's international governing body.

SUBSTITUTIONS

Five (5) substitutions are allowed per league game with no re-entry permitted in USL PRO. Six (6) will be allowed in the PDL and W-League with no re-entry.

STANDINGS TIEBREAKERS

The breaking of ties in the final league standings, playoffs and finals is accomplished by applying the following criteria, listed in order of importance:

The following two guidelines will be followed during the implementation of USL tiebreakers for all ties involving three or more teams:

- 1) The tiebreaker will determine the winner first.
- The tiebreaker will continue to be followed in order to determine the ranking of the remaining teams without restarting from the beginning.
 - 1) Head-to-head record based on total points in league games
 - Total wins in league games
 - 3) Goal difference in league games
 - 4) Goals scored in league games
 - Total points within smallest grouping. If number of games is unequal, then point percentage will be used.
- 6) Ranking based on points earned against top four group finishers. This tiebreaker will not be used if four or fewer teams comprise the group. If number of games is unequal, then point percentage applies.
- 7) Point percentage outside/smallest division or conference in League games
- 8) Total points in all regular season and Open Cup Qualifying games combined. If number of games is unequal, then point percentage applies
- FIFA Fair Play Team with fewest disciplinary points in League games. (If number of games is unequal, points will be divided by games played to arrive at a common basis for comparison.)
- 10) Lottery conducted by USL at league office

Point Percentage: number of total points earned / maximum possible points (3 per game)

* Should more than two teams involved have played each other an UNEQUAL number of times, this tiebreaker will be skipped.

Group: term used to describe the primary unit in which a team competes (i.e. PDL – Southwest Division)

Point Percentage: number of total points earned / maximum possible points (3 per game)



SCHEDULES

USL PRO: Teams will play 24 games in the 2011 season, facing each team in their division at least once at home and once on the road. The schedule for teams in the American and National Divisions sees each of the 10 teams play a homeand-home series with the other. In addition, each team also makes one trip to either the Caribbean or Los Angeles for a pair of games, and each team will host two games against competition from the International Division. The final two games that complete the schedule will match traditional rivals. For the five teams in the International Division, each team will play each other four times, twice home and twice away, with four games apiece at home and away against competition from the American and National Divisions.

PDL: Each team plays 16 games during the regular season.

W-League: Each team plays 10-14 games during the regular season.

PLAYOFF5

Each league in USL has its own distinct playoff system that will determine the league champion.

USL PRO: Eight clubs advance to the postseason, including the top three finishers in the American Division and National Division and the top two in the International Division.

The first round of the 2011 USL PRO Playoffs will feature four single-game quarterfinals taking place Friday-Sunday, August 19-21. The semifinals will be played a week later, with the 2011 USL PRO Championship, hosted by the highest remaining seed, to be played between September 2-4. Remaining teams will be reseeded following the quarterfinals.

USL PDL: Four berths from each conference will be available for 16 total across the league. Due to the Eastern Conference having three divisions, a bye and play-in format will be used to determine the four conference representatives that will move on to the Conference Semifinals.

Additionally, due to the Great Lakes Division having nine teams, that division will be allocated three playoff spots requiring a play-in game between the second and third divisionally seeded Great Lakes Division teams. The winner will join the top seeded Great Lakes Division team at the Conference Semifinals.

The 16 remaining teams will meet for Conference

Semifinal tournaments the weekend after the season concludes with the top seed from each division playing the runners-up from the opposite division. The four conference champions will advance to a Final Four championship tournament the following weekend hosted by one of the four participants.

W-League: Ten teams will qualify for the postseason. The top teams from each conference/ division will play in either a conference final four or conference single-game match. The three Conference winners will advance to W-League Championship presented by UMBRO held in one location determined prior to the start of the season. The W-League Championship host will be granted the fourth spot in the W-League Championship Final Four.

Central Conference Playoffs: The top four seeds from the Central Conference will advance to the Central Conference Championship.

Eastern Conference Playoffs: The top two seeds from the Atlantic Division and the top two seeds from the Northeast Division will advance to the Eastern Conference Championship.

Western Conference Playoffs: The top two teams meet in a conference championship match.

SINGLE PLAYOFF MATCHES

During postseason play, single games tied after regulation will be followed by two 15-minute overtime periods played in their entirety. If still tied, FIFA kicks from the penalty mark are used to determine the winner.

TWO-LEG, AGGREGATE SCORE SERIES

Playoffs: Each team will host a regulation 90-minute match. If the series score is tied at the conclusion of the second game (180 minutes total), two 15-minute overtime periods are played in their entirety to determine the series winner. If neither team scores, the series is then decided via FIFA kicks from the penalty mark. Rules governing the play of overtime and penalty kicks are extended from the second match. The higher seed holds the privilege of selecting to host first or second leg unless otherwise noted.

To view rules and regulations for the USL Super-20 League and USL Super Y-League, visit USLsoccer.com





Tampa once again became "Soccer City" from November 18-23, 2010 when the USL SoccerFest took over the town for the sixth consecutive year. Centered on the USL Super Y-League's 12th Annual North American Finals, USL SoccerFest is the annual destination for the players, coaches, executives and fans that have made USL the largest organization of elite-level leagues in North America and the Caribbean.

Other components of USL SoccerFest 2010, presented in conjunction with the Tampa Bay Sports Commission, included the popular Five-A-Side Frenzy small-sided tournament at Tampa's Ed Radice Soccer Complex and USL Annual General Meeting (AGM) at the Hyatt Regency Tampa.

The USL AGM drew hundreds of owners and executives from USL's professional and amateur teams, as well as other influential figures in the soccer community. The annual gathering featured operations and strategic planning meetings, as well as annual team and executive awards presentations and the USL Hall of Fame dinner.

With the past year's addition of experienced team services staff to assist all USL teams, the 2010 AGM took on a revitalized feel with many more best practices and team operations seminars available for all USL clubs to attend.

At the Hall of Fame dinner, longtime USL corporate partner UMBRO announced it will provide a comprehensive team kit and apparel package to all USL PRO members, and will actively support all USL PRO initiatives including the Championship, All-Star Game, Men's Player Combine, and other special events. As a result, the majority of USL PRO teams will feature UMBRO's double diamond logo and be associated with the brand that has built a strong reputation as supplier to the world's best soccer teams and the leading grassroots sponsor of the game in the United States.

Former Maccabi Haifa F.C. defender Alon Harazi, now the chief scout for the Israeli Premier League club, was the keynote speaker at the USL AGM and spent time scouting players at the USL Super Y-League North American Finals for his former club.

Harazi joined a large list of coaches that were present at the finals, including U.S. Men's and Women's Youth National Team coaches and numerous college coaches looking for future prospects.

The 2010 USL SoccerFest drew more than 10,000 participants, family members, and spectators from throughout the world, with guests filling more than 8,500 hotel room nights, consuming more than 75,000 meals and using more than 800 rental cars.

The 12th Annual Super Y-League North American Finals featured 140 boys and girls teams and nearly 3,000 players from throughout the U.S. and Canada competing for the right to be called national champions in the U-13 through U-17 age groups. Teams qualified from their respective regions (Mid Atlantic, Midwest, New England, Pacific Northwest, South Atlantic and Southeast) and competed for national titles November 19-23 at Tampa's Ed Radice Soccer Complex and the Land O' Lakes Recreation Center in Pasco County.

The SYL North American Finals once again featured an interactive Player's Village, home to players, families and members of the Tampa soccer community, and a fully enclosed small-sided field, which served as the feature field for the local Five-A-Side Frenzy tournament.

5PONSORS & PARTNERS

The 2010 USL SoccerFest proved to be a great success thanks, in part, to the outstanding sponsors and partners that helped make the event possible. Helping to make the weeklong event a triumph were Umbro, Demosphere, Courtside Grille, Powerade, Red Bull, the Hyatt Regency Downtown, the Tampa Bay Sports Commission and Pasco County.







MCADAMS, LILLEY & MILLER JOIN USL HALL

The late Betsy McAdams, veteran coach Bob Lilley and former Rochester star Doug Miller were chosen for induction into the United Soccer Leagues Hall of Fame in 2010. McAdams was voted in as a Builder, Lilley as a Coach and Miller as a Player, and the trio will be inducted at the USL Hall of Fame Banquet at the Hyatt Regency Tampa on Friday, November 19, 2010. Honorees were chosen through a vote of the USL Hall of Fame Committee, which consists of current Hall of Fame members.

Also inducted into the USL Hall of Fame as 10+ Clubs were the Chicago Fire (PDL), Orange County Blue Star (PDL), Pittsburgh Riverhounds (USL PRO), Seattle Sounders (W-League), Southern California Seahorses (PDL) and Vancouver Whitecaps (W-League).



CHICAGO FIRE (PDL)

Founded in 2001, the Fire have enjoyed amazing levels of success in the PDL, capturing seven division titles in 10 seasons of existence. A title has eluded the Fire as of yet, as the squad came

up short after advancing to both the 2003 and 2009 championships. The Fire are tough to beat in the regular season, amassing a 124-24-22 record.

ORANGE COUNTY BLUE STAR (PDL)

Orange County played its first PDL season in 2001 and has won three division titles in 10 seasons. The club has enjoyed a winning tradition on the field, but it is also well known for the talent it has

developed. Stars such as Sacha Kljestan, Sal Zizzo, Kamani Hill, Brad Evans, Robbie Rogers, Kei Kamara, and Jürgen Klinsmann have all suited up for the Blue Star.

PITTSBURGH RIVERHOUNDS (USL PRO)

Founded in 1999 as part of the A-League, the Riverhounds are always a tough opponent. In 2004 they suffered only two losses and captured the Pro League Atlantic Division title, making a

deep playoff run. The Riverhounds joined USL PRO in 2010 and look to build on their past tradition.

SEATTLE SOUNDERS (W-LEAGUE)

Founded in 2001, Seattle has been a stalwart among the W-League's Western Conference teams. The Sounders have earned a trip to the playoffs in six of their 10 seasons, making it to

the final four on five occasions. Seattle has also featured the likes of current and former U.S. National Team standouts Tina Ellertson, Justi Baumgardt-Yamada and Michelle French.

SOUTHERN CALIFORNIA SEAHORSES (PDL)

The Seahorses made their PDL debut during the 2001 season and instantly started one of the league's top rivalries with their neighbors, the

Orange County Blue Star. The Seahorses have enjoyed several playoff appearances and took home the 2006 Southwest Division title.

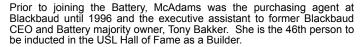
VANCOUVER WHITECAPS (W-LEAGUE)

Since joining the W-League in 2001, the Whitecaps have been one of the most successful teams in league history. Vancouver has won three W-League Championships and seven division

titles, and has reached the finals five times. Vancouver has also been a hotbed of talent with many internationals playing for the side.

BETSY MCADAMS, BUILDER

McAdams, who passed away in 2009, served as the inspirational leader of the Charleston Battery from the team's inception in 1993. She filled many roles during her years with the Battery, including director of operations and director of finance and business administration. McAdams was named chief operating officer in May 2008. In 2009 USL honored her by introducing the newly-renamed Betsy McAdams Key Grip Award, which recognizes an excellent member of a club's staff that is not an executive with the team.





BOB LILLEY, COACH

Lilley ranks as one of the most successful coaches in USL history, having patrolled the sidelines in Hershey, Montreal, and Vancouver prior to his current role with USL PRO's Rochester Rhinos. His first coaching experience came with the Hershey Wildcats in 1997, and he subsequently led Hershey to the playoffs in each of his five seasons. Named A-League Coach of the Year in his rookie season, Lilley guided Hershey to a Northern Conference and three Atlantic Division titles as well as the 2001 A-League National Championship final.

In 2002 Lilley was appointed head coach of Montreal, leading the team to the 2003 Eastern Conference title and once again being named A-League Coach of the Year. He joined Vancouver in 2004 and led the 2006 Whitecaps to the title, defeating Rochester. Hired by Rochester last November, he guided the Rhinos to the top record in the USSF Division-2 League. He was once again named Coach of the Year.



DOUG MILLER, PLAYER

A star in Rochester for eight seasons, Miller was an all-league selection three times in his career (1996, 1997, 2003) with a highlight year in 1997 in which he also won the scoring and goal scoring races as well as the league MVP honor. He helped the Rhinos to two league title games and also reached the final with Hershey Wildcats. Miller helped guide Rochester to a pair of U.S. Open Cup finals, capturing one of the most memorable championships in modern U.S. soccer history in 1999. Miller's goal proved to be the game winner in Rochester's 2-0 victory against the Colorado Rapids.

Miller began his career with 18 goals in his first season in 1996 and struck for 23 in his award-winning campaign of 1997. After a short stint with the Hershey Wildcats, Miller made a triumphant return to Rochester in 2003, scoring 17 goals. He ranks as the club's all-time leading scorer and was a two-time MVP (1997, 2003). Miller, who currently owns the Rochester Ravens of the USL W-League as well as Doug Miller Soccer, is the 22nd Player inducted into the USL Hall of Fame.



USL HALL OF FAME INDUCTEES

RI III NFRS

Lynn Agee, 2002 Anthony Bakker, 2002 Vincent Baldino, 2005 Mike Balson, 2002 Joe Brown, 2002 Enrique Cervantes, 2002 Steve Clamp, 2006 Brian Davidson, 2003 Jim DeDeus, 2005 Steve Donner, 2005 Dan Duggan, 2005 Jim Duggan, 2005 Frank DuRoss, 2005 Chris Economides, 2005 Tom Engstrom, 2003 Neil Farnsworth, 2003 Bill George, 2003 Bruno Hartrell, 2006 Nicole Hartrell. 2006 Jere Irwin, 2004 Chuck Jacob, 2003 Chris Keenan, 2005 Stephanie Keenan, 2005 Cookie Ketcham, 2005 Buzz Lagos, 2003 Doc Laumann, 2004 Marcie Laumann, 2004 Bob Lenarduzzi. 2004 Bobby Lennon, 2005 Neil Macpherson, 2002 Giles Malone, 2002 Francisco Marcos. 2002 Jill McCabe, 2005 Betsy McAdams, 2010 Shawn McDonald, 2005 Pat Parker, 2002 Lyndelle Phillips, 2006 Jeff Robbins, 2004 Devinder Sandhu. 2002 Joey Saputo, 2004 Mo Sheta, 2008 Cliff Simmons, 2006 Larry Smyth, 2004 Amy Snider, 2006 Richard Stottler, 2002 Hector Vega, 2004

PI AYFRS

Chris Armas, 2002 Mark Baena, 2003 Marcelo Balboa, 2006 Mike Cook, 2006 Paul Conway, 2009 Steve Famiglietta, 2006 Julie Foudy, 2006 Charmaine Hooper, 2002 Saeed Kadkhodaian, 2006 Manny Lagos, 2006 Amos Magee, 2008 Brian McBride, 2002 Chris Melton, 2006 Doug Miller, 2010 Greg Nichols, 2006 Pat Onstad, 2008 Tony Sanneh, 2002 Giovanni Savarese, 2007 Scott Schweitzer, 2009 David Swissler, 2006 Rob Ukrop, 2007 Kim Wyant, 2003

COACHES

Leigh Cowlishaw, 2009 Pat Ercoli, 2002 Bob Gansler 2002 Bret Hall, 2004 Buzz Lagos, 2003 Bob Lilley, 2010 Bill Palladino, 2003 Mark Steffens, 2007 Dennis Viollet, 2002

10+ CLUBS

Albuquerque Geckos*, 2002 Austin Lone Stars*, 2002 Boston Renegades, 2005 Bradenton Academics, 2007 Brooklyn Knights, 2008 Cape Cod Crusaders, 2003 Carolina Dynamo*, 2002 Cascade Surge, 2004 Central Florida Kraze, 2008 Charleston Battery, 2002 Charlotte Eagles, 2002

Charlotte Lady Eagles, 2009 Chicago Fire PDL, 2010 Cocoa Expos, 2002 Connecticut Wolves, 2002 Des Moines Menace, 2003 DFW Tornados*, 2002 El Paso Patriots*, 2002 Fort Collins Force, 2006 Hampton Roads Piranhas, 2004 Indiana Invaders, 2007 Kalamazoo Kingdom, 2005 Kansas City Brass, 2007 Long Island Lady Riders, 2004 Long Island Rough Riders, 2003 Michigan Bucks, 2005 Minnesota Thunder, 2003 Montreal Impact, 2003 Nashville Metros*, 2002 New Hampshire Phantoms, 2005 New Jersey Wildcats, 2005 New York Magic, 2006 Northern Virginia Majestics, 2008 Northern Virginia Royals, 2007 Ocean City*, 2006 Orange County Blue Star. 2010 Ottawa Fury, 2009 Pittsburgh Riverhounds, 2010 Reading Rage, 2005 Rhode Island Stingrays, 2004 Richmond Kickers, 2002 Rochester Raging Rhinos, 2005 Rochester Rhinos Women*, 2005 Seattle Sounders, 2003 Seattle Sounders Women, 2010 Southern California Seahorses, 2010 Spokane Shadow, 2004 Thunder Bay Chill, 2009 Toronto Lynx, 2006 Vancouver Whitecaps*, 2002 Vancouver Whitecaps Women, 2010 Vermont Voltage, 2007 West Michigan Edge*, 2004 Westchester Flames, 2008 Western Mass Pioneers, 2007 Wilmington Hammerheads, 2005

Yakima Reds. 2004

^{*} Most current name of franchise

Since the inception of what is now known as USL, the leagues have gone through many changes in name and format. The following is a brief rundown of the changes from over the years.

USL QUICK TIMELINE

- 1986 Southwest Indoor Soccer League founded (SISL)
- 1988 Name changed to Southwest Independent Soccer League
- 1989 Outdoor league formed
- 1990 Name changed to Sunbelt Independent Soccer League
- 1991 Name changed to United States Interregional Soccer League (USISL)
- 1994 Teams split into amateur and professional status
- 1995 Debut of women's league (USWISL)
- 1995 Name changed to United Systems of Independent Soccer Leagues
- 1995 Separate pro (third division) and amateur men's leagues formed (Pro and Premier Leagues)
- 1995 USWISL name changed to W-League
- 1996 Higher level third division league formed (Select League)
- 1996 Indoor league name changed to I-League
- 1997 A-League becomes a member of USISL (see A-League historical timeline below)
- 1997 Select League eliminated with inclusion of A-League
- 1997 Pro League renamed D3 Pro League
- 1997 Premier League renamed Premier Development Soccer League (PDSL)
- 1997-98 Last season of I-League
- 1998 W-League splits into two levels, W-1 and W-2
- 1999 Name changed to United Soccer Leagues (USL)
- 1999 PDSL renamed Premier Development League (PDL)
- 1999 Super Y-League created
- 2002 W-League re-unified into one league
- 2003 D3 Pro League renamed USL Pro Select League (USL-PSL)
- 2004 USL-PSL renamed Pro Soccer League (PSL)
- 2005 A-League, PSL renamed USL First Division (USL-1) & USL Second Division (USL-2)
- 2010 USL PRO announced for 2011, combining USL-1 and USL-2
- 2010 USL I-League announced for 2011

USL FIRST DIVISION (USL-1) QUICK TIMELINE

- 1985 Western Soccer Alliance formed (WSA)
- 1988 American Soccer League (ASL)
- 1988 WSA renamed Western Soccer League (WSL)
- 1989 ASL and WSL play an overall championship game
- 1990 ASL, WSL merge into American Professional Soccer League (APSL), keep names as conferences
- 1995 APSL renamed A-League
- 2005 A-League renamed USL First Division (USL-1)

USL STANDINGS POINT SYSTEMS

Indoor - Win 4 points, Shootout win 3 points, Shootout loss 1 point, Loss 0 points

- 1989 Win 6 points, Shootout win 4 points, Shootout loss 2 points, 1 bonus point for each goal scored up to three (excluding shootout) win/lose
- 1996 Win 3 points, Shootout win 1 point, Loss/Shootout loss 0 points
- 1999 Win 4 points, Shootout win 2 points, Shootout loss 1 point, Loss 0 points, 1 bonus point for scoring three or more goals (excluding shootout) win/lose
- 2000 Win 4 points, Draw 1 point, Loss 0 points, 1 bonus point for scoring three or more goals win/lose
- 2003 Win 3 points, Draw 1 point, Loss 0 points

PRE-1997 USL-1 STANDINGS POINT SYSTEMS

- 1985 WSA Win 3 points, Draw 1 point, Loss 0 points
- 1987 WSL Win 3 points, Loss 0 points, 1 bonus point for each goal scored up to three win/lose
- 1988 WSL Win 6 points, Loss 0 points, 1 bonus point for each goal scored up to three win/lose
- 1989 WSL Win 6 points, PK win 4 points, PK loss 2 points, Loss 0 points, 1 bonus point for each goal scored up to three win/lose 1988 ASL Win 3 points, Loss 0 points
- 1989 ASL Win 3 points, PK win 2 points, PK loss 1 point, Loss 0 points
- 1991 APSL Win 6 points, PK win 4 points, PK loss 2 points, Loss 0 points, 1 bonus point for each goal scored up to three win/lose
- 1995 Win 3 points, Shootout win 2 points, Shootout loss 1 point, Loss 0 points
- 1996 Win 3 points, Shootout win 1 point, Loss/Shootout loss 0 points
- 1997- See USL point systems

2010 USL SECOND DIVISION

TEAM	TOTAL	AVG
Charleston	36362	3636
Richmond	20440	2044
Harrisburg	16659	1667
Pittsburgh	9409	941
Charlotte	9107	911
Real Maryland	6022	602
Total	97999	1633

2010 USL W-LEAGUE

LO 10 C3L 11	LL/IUUL	
TEAM	Total	Avg
Vancouver	7565	1513
Atlanta	6000	1200
Seattle	2762	552
Long Island	2985	498
Charlotte	2415	483
Colorado Force	2882	480
New Jersey Wildcats	2812	469
Hampton Roads	2037	407
Santa Clarita	1895	379
Hudson Valley	2103	351
Rochester	2072	345
Ottawa	1985	331
Quebec City	1927	321
North Jersey	1810	302
Pali	1494	299
Northern Virginia	1400	280
Laval	1594	266
Buffalo	1414	236
Colorado Rush	1092	218
Hamilton	950	158
New Jersey Rangers	857	143
Toronto	850	142
Kalamazoo	821	137
London	722	120
New York	695	116
Chicago	666	111
Tampa Bay	464	93
Washington	455	76
Cleveland	335	56
Total	55059	338



2010 USL PDL

TEAM Des Moines	Total 27906	Avg 3488
West Texas	20011	250
Fresno	18614	2327
Victoria	11003	1375
London	10246	1281
New Orleans	8999	1286
Dayton	10195	1274
Carolina	9226	1153
El Paso	8755 7908	1094
Laredo Real Colorado	701	989 878
Ventura County	6762	845
Mississippi	5873	839
Cincinnati	6005	751
Kitsap	6179	772
Western Mass	6,123	765
BYU	5698	712
Thunder Bay	5630	704
Portland Indiana	4925 4788	616 599
Los Angeles	4684	586
Vermont	4228	529
Baton Rouge	3441	492
Michigan	3787	473
Ogden	3402	425
Hampton Roads	3387	423
Long Island	3258	407
Ironbound	2968	371 337
Ottawa Central Florida	2698 2330	333
Northern Virginia	2523	318
Ocean City	2484	311
Rochester	2359	295
Bermuda	2137	267
Kansas City	2062	258
Yakima	1969	246
Toronto	1930	241
Dallas Fort Worth Reading	1868 1834	234 229
St. Louis	1825	228
Tacoma	1756	220
New Hampshire	1749	219
Southern California	1716	215
Nashville	1506	215
Albany	1578	197
Rio Grande Valley	1535	192
MPS Portland Springfield	1399 1372	175 172
Kalamazoo	1320	165
Atlanta	1141	163
Spokane	1157	145
West Virginia	1144	143
Washington	1137	142
Lancaster	1127	141
Hollywood	1063	133
Abbotsford	1030	129
Houston	923 890	115 111
Brooklyn Bradenton	720	103
Central Jersey	812	103
New Jersey	757	95
Orange County	722	90
Westchester	645	81
Vancouver	603	75
Cleveland	599	75
Ft. Lauderdale	520	74
Chicago Total	428 270,070	54 512
iolai	210,010	312



2009 USL First Division Honors

MVP MVP: Scoring Champion: Goal Scoring Champion: Assist Leaders:

GAA Champion: Rookie of the Year: Goalkeeper of the Year: Defender of the Year: Coach of the Year: Executive of the Year: Organization of the Year:

Cristian Arrieta Mandjou Keita Charles Gbeke Ricardo Sanchez Wes Knight
Dusty Hudock
Marcus Haber
Steve Cronin Cristian Arrieta Gavin Wilkinson Merrit Paulson

Puerto Rico Portland Montreal Minnesota Vancouver Charleston Vancouver Portland Puerto Rico Portland Portland Portland

2008 USL First Division Honors

MVP Scoring Champion:
Goal Scoring Champion:
Assist Leader:
GAA Champion: GAA Champion:
Rookie of the Year:
Goalkeeper of the Year:
Defender of the Year:
Coach of the Year:
Executive of the Year:
Organization of the Year: Joey Gjertsen Alex Afonso Alex Afonso Jonathan Steele Matt Jordan Osvaldo Alonso Bill Gaudette Cristian Arrieta Colin Clarke Andrew Bell

Vancouver Miami Miami Puerto Rico Montreal Charleston
Puerto Rico
Puerto Rico Puerto Rico Charleston Puerto Rico

2007 USL First Division Honors

MVP:

Assist Leader:
GAA Champion:
Rookie of the Year:
Goalkeeper of the Year:
Defender of the Year:
Coach of the Year:
Executive of the Year:
Organization of the Year:

MVP: Scoring Champion: Dan Antoniuk Goal Scoring Champions: Sebastien Le Toux Charles Gbeke Dan Antoniuk Sebastien Le Toux Josh Wicks Jay Needham Josh Wicks David Hayes Gavin Wilkinson Bart Wiley

Seattle Atlanta Seattle Montreal Atlanta Portland Puerto Rico Portland Atlanta Portland Seattle Charleston

Montreal

Montreal

Miami

2006 USL First Division Honors

Assist Leader: Goalkeeper of the Year: Rookie of the Year: Defender of the Year: Coach of the Year: Executive of the Year: Organization of the Year:

2006 USL First Division Honors
WVP:
Scoring Champions:
Goal Scoring Champions:
Goal Scoring Champions:
Goal Keeper of the Year:
Rookie of the Year:
Coach of the Year:
Matthew Ford
Matthew Ford

Seattle Miami Montreal Seattle Charleston Rochester

2005 USL First Division Honors

2005 USL First Division H MVP: Scoring Champion: Goal Scoring Champion: Assist Leader: Goalkeeper of the Year: Rookie of the Year: Defender of the Year: Coach of the Year: Executive of the Year: Organization of the Year:

Jason Jordan Jason Jordan Jason Jordan Jason Jordan Hugo Alcaraz-Cuellar Greg Sutton Dan Kennedy Taylor Graham Nick De Santis Paul Sterbenz

Vancouver Vancouver Vancouver Portland Montreal Puerto Rico Seattle Montreal Richmond Rochester

2004 A-League Honors

MVP-Scoring Champion: Goal Scoring Champions:

Assist Leader: Goalkeeper of the Year: Rookie of the Year: Defender of the Year: Coach of the Year: Executive of the Year: Organization of the Year:

2003 A-League Honors MVP

MVP: Scoring Champion: Goal Scoring Champion: Assist Leader:

Goalkeeper of the Year: Rookie of the Year: Defender of the Year: Coach of the Year: Executive of the Year: Organization of the Year:

2002 A-League Honors

MVP: Scoring Champion: Goal Scoring Champion:

Assist Leader:

Goalkeeper of the Year: Rookie of the Year: Defender of the Year: Young Defensive PoY: Young Offensive PoY: Coach of the Year: Executive of the Year: rganization of the Year:

Greg Sutton Dante Washington Dante Washington Alan Gordon Alan Gordon Hugo Alcarez-Cuellar Greg Sutton Alan Gordon Gabe Gervais Bobby Howe Jim Taylor

Thiago Martins Thiago Martins Thiago Martins Greg Howes Ricardo Villar Greg Sutton David Testo Gabe Gervais Bob Lilley Adrien Hanauer

Leighton O'Brien McKinley Tennyson Fadi Afash McKinley Tennyson Eduardo Sebrango John Menyongar Leighton O'Brien Dusty Hudock Niki Budalic Seattle Portland Portland Portland Montreal Minnesota Seattle Charleston Toronto Charleston Milwaukee Portland Mark Watson Destin Makumbu McKinley Tennyson Brian Schmetzer Seattle Jim Froslid Minnesota

Montreal Virginia Beach Virginia Beach Portland Portland Montreal Portland Montreal Portland Portland Montreal

Pittsburgh Pittsburgh Pittsburgh Milwaukee Pittsburgh Montreal Richmond Montreal Montreal Seattle Minnesota 2001 A-League Honors MVP

MVP: Scoring Champion: Goal Scoring Champion: Assist Leader: GAA Champion: Goalkeeper of the Year: Rookie of the Year: Defender of the Year: Coach of the Year: Executive of the Year: Organization of the Year:

2000 A-League Honors MVP-Scoring Champion:

Goal Scoring Champion:

Assist Leader: Goalkeeper of the Year: Rookie of the Year: Defender of the Year: Coach of the Year: Executive of the Year: Organization of the Year:

1999 A-League Honors MVP.

Scoring Champion: Goal Scoring Champion:

Assist Leader:
Goalkeeper of the Year:
Rookie of the Year:
Defender of the Year:
Coach of the Year:
Executive of the Year:
Organization of the Year:
USL Progress Award:

1998 A-League Honors

MVP-MVP: Scoring Champion: Goal Scoring Champion: Assist Leader: Goalkeeper of the Year: Rookie of the Year: Defender of the Year: Coach of the Year:

1997 A-League Honors MVP.

MVP: Scoring Champion: Goal Scoring Champion: Assist Leader: Goalkeeper of the Year: Rookie of the Year: Coach of the Year:

1996 APSL Honors MVP:

Scoring Champion: Goal Scoring Champion: Assist Leader:

Goalkeeper of the Year: Rookie of the Year: Coach of the Year:

1995 APSI Honors MVP-

Scoring Champion: Goal Scoring Champion: Assist Leader: Goalkeeper of the Year: Rookie of the Year: Defender of the Year: Referee of the Year: Coach of the Year:

1994 APSL Honors

MVP: Scoring Champion:

Goal Scoring Champion: Assist Leader: Goalkeeper of the Year: Rookie of the Year: Coach of the Year: 1993 APSL Honors

MVP: Scoring Champion: Goal Scoring Champion: Assist Leader: Goalkeeper of the Year: Rookie of the Year: Coach of the Year:

1992 APSL Honors

MVP: Scoring Champion: Goal Scoring Champion: Assist Leader: Goalkeeper of the Year: Rookie of the Year: Coach of the Year:

Paul Conway Paul Conway, 47 Paul Conway, 22 Jaymie Baylie, 11 Jon Busch, 0.60 Jon Busch Robbie Aristidemo

Charleston Charleston Charleston

Nashville

Hershey Hershey Toronto

Vancouver

Vancouver

Rochester

Milwaukee

Milwaukee Charleston Charleston

Minnesota

Charleston Rochester Seattle Richmond

Seattle

Seattle Vancouver Richmond

Seattle

Seattle Staten Island

Rochester Charleston

Rocheste

Rochester

Rochester

Vancouver

Colorado Colorado Rochester Colorado Colorado Montreal

Colorado

Seattle

Seattle Seattle Seattle

Seattle

Seattle

Montreal

Vancouver

Los Angeles Los Angeles Los Angeles Los Angeles Seattle Seattle Seattle

Seattle New Orleans

Rick Titus Dale Mitchell Chris Economides

Digital Takawira
Digital Takawira, 42
Paul Conway, 42
Paul Conway, 17
Greg Howes, 17
John Menyongar, 17
Temoc Suarez, 11
Scott Vallow
Greg Howes
Scott Cannon
Neil Mensoon Neil Megson Bob Lenarduzzi

John Swallen Minnesota John Swallen Niall Thompson, 47 Mark Baena, 20 Niall Thompson, 20 John Sulentic, 19 John Swallen Greg Simmonds Scott Schweitzer Paul Riley Bill Manning Vancouver Seattle Vancouver Vancouver Minnesota Hershey Rochester Long Island Minnesota Pittsburgh

Mark Baena Mark Baena, 51 Mark Baena, 24 John Ball, 15 Pat Onstad Mike Burke Scott Schweitzer Pat Ercoli

Doug Miller Doug Miller, 51 Doug Miller, 18 Garret Kusch, 10 Dusty Hudock Stern John Bob Lilley

Wolde Harris, 42 Doug Miller, 18 Wolde Harris, 8 Casten Siersbaek, 8 Paulo Ceccarelli

Wolde Harris Lorne Donaldson Peter Hattrup Peter Hattrup, 30 Peter Hattrup, 11 Peter Hattrup, 8 Paul Dougherty, 8 Marcus Hahnemann Giuliano Oliviero John Doyle Esfandiar Baharmast Alan Hinton

Paulinho Paulinho, 27 Paul Wright, 27 Paul Wright, 12 Shawn Medved, 11 Marcus Hahnemann Jason Dunn Alan Hinton

Paulinho Paulinho, 37 Paulinho, 15

Hector Marinaro, 12 Jim St. Andre Jason Devos Ken Fogarty Taifour Diane Jean Harbor, 30 Jean Harbor, 13 Ralph Black, 8 Mark Dodd Taifour Diane Ricky Hill

Los Angeles Los Angeles Los Angeles Toronto Colorado Montreal Tampa Bay

Colorado Tampa Bay Tampa Bay Tampa Bay Colorado Colorado Tampa Bay

LISL soccer.com



1991 APSL Honors

MVP-MVP: Scoring Champion: Goal Scoring Champion: Assist Leader: Goalkeeper of the Year: Rookie of the Year: Coach of the Year:

Jean Harbor Jean Harbor, 45 Jean Harbor, 17 Jean Harbor, 11 Mark Dougherty Ezekiel Doe

1990 ASI Conference Honors

MVP-MVP: Scoring Champion: Goal Scoring Champion: Assist Leader: Goalkeeper of the Year: Rookie of the Year: Coach of the Year: 1990 WSL Conference Honors

Phillip Gyau Mike Masters, 32 Mike Masters, 14 David Byrne, 10 Dale Caya Steve Pittman Thomas Rongen

MVP:

Mark Dodd MVP: Scoring Champion: Goal Scoring Champion: Assist Leader: Goalkeeper of the Year: Chance Fry, 39 Chance Fry, 17 John Bain, 10 Mark Dodd

1989 WSI Honors MVP:

Maryland Maryland Maryland Maryland S.F. Bay Colorado

Maryland Albany Albany Tampa Bay Penn-Jersey Fort Lauderdale Fort Lauderdale

Colorado Seattle Seattle Seattle Portland Colorado

Portland

Scoring Champion: Goal Scoring Champion: Assist Leader: Goalkeeper of the Year:

1988 WSL Honors MVP:

MVP: Scoring Champion: Goal Scoring Champion: Assist Leader:

Goalkeeper of the Year: 1987 WSI Honors

MVP-Scoring Champion:
Goal Scoring Champion:
Assist Leader:
Goalkeeper of the Year:

1986 WSA Honors MVP:

Scoring Champion: Goal Scoring Champion: Assist Leader:

Goalkeeper of the Year:

Puerto Rico

Vancouver

Miami

Seattle

Jerome Watson, 27 Steve Corpening, 11 Jerome Watson, 7 Kasey Keller

San Diego San Francisco San Diego Portland

Marcelo Balboa Scott Benedetti, 16 Scott Benedetti, 8 Justin Fashanu, 4 Eddie Henderson, 4

Brent Goulet

Anton Nist

J. Mihalevic, 16 J. Mihalevic, 7 Geoff Wall, 4

F.C. Portland San Jose San Jose F.C. Seattle San Diego

Seattle

Paul Caligiuri Brent Goulet, 20 Brent Goulet, 9 M. Miller, 5 Vilmar Marquez, 5 Lorenzo Caccialanza

San Diego F.C. Portland F.C. Portland F.C. Portland Edmonton

San Diego F.C. Portland F.C. Portland Los Angeles

Kasey Keller **USL FIRST DIVISION ALL-LEAGUE TEAMS**

2009 All League First Team Portland Charleston Puerto Rico Charleston Portland Steve Cronin GDDDDMMMFFF Nelson Akwari Cristian Arrieta Matt Bobo David Hayes Daniel Paladini Carolina Portland Ryan Pore Ricardo Sanchez Charles Gbeke Mandjou Keita Johnny Menyongar Minnesota Vancouver Portland Portland Rochester

2009 All League Second Team

Bill Gaudette Stephen deRoux Cameron Knowles John Krause Mark Schulte Puerto Rico Montreal GDDDDMMMMFF Portland Puerto Rico Carolina Vancouver Martin Nash Lawrence Olum Jonathan Steele David Testo Marlon James Minnesota Puerto Rico Montreal Vancouver Eddie Johnson Austin

2008 All League First Team

Puerto Rico Puerto Rico Seattle Atlanta Montreal Charleston Minnesota Bill Gaudette Bill Gaudette Cristian Arrieta Taylor Graham David Hayes Nevio Pizzolitto Osvaldo Alonso Stephen deRoux Martin Nash Jonathan Steele Alex Afonso Macoumba Kandji Vancouver Puerto Rico Miami Atlanta

2008 All League Second Team

Matt Jordan Wesley Charles Takashi Hirano Montreal GDDDDMMMM F Vancouver Vancouver Cameron Knowles Scott Palguta Leonardo Di Lorenzo Portland Rochester Montreal Johnny Menyongar Ricardo Sanchez Rochester Minnesota Matt Watson Sebastien Le Toux Carolina F Eduardo Sebrango Vancouver

2007 All League First Team

Josh Wicks
Gabriel Gervais
David Hayes
Cameron Knowles
Stephen Armstrong
Andrew Gregor Portland Montreal Atlanta Portland Charleston Portland Martin Nash Zinho Dan Antoniu Vancouver Miami Atlanta Rochester Seattle Hamed Diallo Sebastien Le Toux

2007 All League Second Team

Matt Jordan Taylor Graham Steve Klein Montreal Seattle Vancouver Scot Thompson Portland
Marco Velez Puerto Rico
Leonardo Di Lorenzo Montreal
Brian Farber Minnesota Minnesota Kupono Low

M Johnny Menyongar F Charles Gbeke F Roger Levesque

Rochester Montreal Seattle 2006 All League First Team

Geg Sutton
Gabriel Gervais
Geordie Lyall
Mauricio Segovia
Andrew Gregor
Ben Hollingsworth
Luke Kreamalmeyer
Zinho
Joey Gjertsen
Romario
Cam Wasyer Montreal Montreal Vancouver Seattle Charleston Portland Miami Cam Weaver

2006 All League Second Team

Scott Vallow Kenney Bertz Matt Bobo Rochester Rochester Atlanta Matt Bobo Steve Klein Vancouver Nevio Pizzolitto Montreal Jeff Clarke Vancouver Leonardo Di Lorenzo Rodrigo Rios Atlanta Gavin Glinton Charleston Puerto Rico Greg Simmonds

Virginia Beach 2005 All League First Team

us Ail League First Team
Greg Sutton Montreal
Gabe Gervais Montreal
Taylor Graham Seattle
Scot Thompson Portland
Hugo Alcara-Cuellar Portland
Mauro Biello Montreal
Steve Klein Vancouver
Kirk Wilson Rochester Fahian Dawkins Atlanta Jason Jordan Vancouver Mauricio Salles Puerto Rico

2005 All League Second Team

Preston Burpo
Preston Burpo
Ben Hollingsworth
Peter Luzak
Nevio Pizzolitto
Darren Caskey
Jeff Matteo
Rodrigo Rios
Petter Villegas
Pan Autouik Seattle Charleston Richmond Montreal Montreal Virginia Beach Minnesota Atlanta Puerto Rico Portland F Dan Antoniuk Johnny Menyongar Melvin Tarley Minnesota Minnesota

2004 All A-League First Team 04 All A-League First Greg Sutton Dustin Branan Gabriel Gervais Peter Luzak Mauro Biello Sandro Grande Alex Pineda-Chacon Johnny Torres Byron Alvarez Alan Gordon Dante Washington Montreal Minnesota Minnesota Montreal Richmond Montreal Montreal Atlanta Milwaukee Portland Portland Virginia Beach

2004 All A-League Second Team

Joe Warren Craig Demmin Nevio Pizzolitto Mark Watson

Minnesota Rochester Montreal

M Hugo Alcarez-Cuellar Portland Justin Evans Alfredo Valente Richie Williams Mac Cozier Ali Gerba Charleston Richmond Atlanta

Toronto Milwaukee

Greg Howes

2003 All A-League First Team 03 All A-League Fir Greg Sutton Gabe Gervais Danny Jackson John Wilson Roland Aguilera Marco Ferruzzi Andrew Gregor Ricardo Villar Thiago Martins Doug Miller Dante Washington Montreal Montreal Seattle
Charleston
Virginia Beach
Richmond Seattle Pittsburgh Pittsburgh Rochester Virginia Beach

2003 All A-League Second Team

Rich Cullen Scott Schweitzer Steve Shak Alan Woods Seattle Rochester Minnesota Charleston Ted Chronopoulos Oliver Heald Ze Roberto David Testo Charleston Vancouver Montreal Richmond M F F F Byron Alvarez Greg Howes Kevin Jeffrey Portland Milwaukee Richmond

2002 All A-League First Team Dusty Hudock Gabriel Gervais Destin Makumbu Mark Watson Charleston Montreal Milwaukee Charleston Seattle Seattle Atlanta Rochester Mark Watson Andrew Gregor Leighton O'Brien Brian Piesner Lenin Steenkamp Brian Ching Eduardo Sebrango McKinley Tennyson Seattle Montreal

2002 All A-League Second Team

Preston Burpo Craig Demmin Linval Dixon Seattle Rochester Charleston Mark Schulte Mauro Biello Luis DaGama Jose Gomez Steve Kindel Fadi Afash Minnesota Charlotte Vancouver Portland Josh Henderson John Menyongar

2001 All A-League First Team

01 All A-League First
Jon Busch
Scott Schweitzer
Rick Titus
Gilbert Jean-Baptiste
Philipe Godoy
Stoian Mladenov
Leighton O'Brien
Temoc Suarez
Paul Conway
Kevin Jeffrey
Dustin Swinehart Hershey Rochester Vancouver Charleston Milwaukee Rochester Seattle Connecticut Charleston Richmond Dustin Swinehart Charlotte



2001 All A-League Second Team		
G	Matt Napoleon	Portland
D	James Wall	Nashville
Ď	Brent Sancho	Portland
Ď	Jason Annicchero	Atlanta
М	John Ball	Charlestor
М	Lenin Steenkamp	Rochester
М	Kevin Knight .	Richmond
M	Steve Kindel	Vancouver
F	Jacob Fenger	Nashville
F	Digital Takawira	Milwaukee
F	Rodrigo Costa	Indiana

2000 All A-League First	Team
G Scott Vallow D Chris Fox D Craig Demmin D Scott Cannon D Scott Schweitzer M Brian Loftin M Yari Allnutt M Stoian Mladenov F Paul Conway F Darren Sawatzky F Digital Takawira	Rochester Richmond Rochester Richmond Rochester Milwaukee Rochester Minnesota Charlestor Seattle Milwaukee

20	00 All A-League Seco	ond Team
	ou Air A-League Sect Theo Zagar Gilbert Jean-Baptiste Adrian Serioux David Banks Rick Titus Lenin Steenkamp Gerard Lucey Martin Nash Dwayne DeRosario John Menyongar Greg Howes	Toronto

	John Swallen	Minnesota
	Scott Schweitzer	Rochester
D	Craig Demmin	Rochester
D	Tenywa Bonseu	Pittsburgh
D		Minnesota
M		San Diego
	Mac Cozier	Jacksonville
M	Mauro Biello	Rochester
F	Mark Baena	Seattle
F		Staten Island
F	Niall Thompson	Vancouver

1999 All A-League Second Team

	Pat Onstad	Rochester
D	Jose Vasquez	Orange County
D	John Coughlin	Orange County Minnesota
D	John Coughlin Gilbert Jean-Baptiste	Charleston
м	lan Russell	Seattle
M	John Sulentic	Vancouver
M	Marvin Oliver	Staten Island
F	Jamel Mitchell	Hershey
F	Jamel Mitchell Paul Conway Darko Kolic	Charleston
F	Darko Kolic	Long Island
F	Onandi Lowe	Richmond

19	1998 All A-League First Team		
	Pat Onstad Scott Schweitzer Gabe Eastman Craig Demmin Yari Allnutt John Ball Mauro Biello Lee Tschantret Amos Magee Darren Tilley Mark Baena	Rochester Rochester Nashville Rochester Rochester Staten Island Montreal Hershey Minnesota Rochester Seattle	

1998 All A-I eague Second Team

G	Joe Cannon	San Diego
Ď		Montreal
	Steve MacDonald	Vancouver
	Omid Namazi	Staten Island
	Kevin Anderson	Minnesota
М	Jason Cairns	Cincinnati
М	Antonio Robles	San Diego
M	Kirk Wilson	El Paso
F	Gary Glasgow Mike Burke	New Orleans
F	Mikė Burkė	Charleston
F	Josh Wolfe	US Pro-40

19	1997 All A-League First Team		
G	Dusty Hudock John Limniatis	Seattle	
Ď	John Limniatis	Montreal	
D	Scott Schweitzer	Carolina	
D	Mark Watson	Seattle	
D	Travis Rinker	Long Island	
М	Yari Allnutt	Carolina	
М	Mauro Biello	Montreal	
М	Garret Kusch	Vancouver	
F	Mark Baena	California	
F	Doug Miller	Rochester	
F	Dusty Hudock John Limniatis Scott Schweitzer Mark Watson Travis Rinker Yari Allnutt Mauro Biello Garret Kusch Mark Baena Doug Miller Stern John	New Orleans	

1997 All A-League Second Team		
G Paolo Ceccarelli	Montreal	
D Don Gramenz	Minnesota	
D Robert Rosario	Carolina	
D Bill Sedgewick	Montreal	
D Dan Anguelov	Richmond	
M John Smith	Nashville	
M Nick DeSantis	Montreal	
M Domenic Mobilio	Vancouver	
F Stever Patterson F Darren Tillev	Colorado	
	Montreal	
F Mike Gailev	Seattle	

1996 All A-League Team			
G Paolo Ceccarelli D Carlos Llamosa D John Limniatis D Rene Rivas D Wade Webber M Nick DeSantis M Anthony McCreath M Martin Nash F Wolde Harris F Doug Miller F Doug Miller F Domenic Mobilio	Montreal New York Montreal Rochester Seattle Montreal Colorado Vancouver Colorado Rochester Vancouver		

1995 All A-League Team			
G	Marcus Hahnemann	Seattle	
Ď		New York	
D	John Doyle	Atlanta	
D	Robin Fraser	Colorado	
D	Steve Trittschuh	Montreal	
M		Vancouve	
M	Paul Dougherty	Montreal	
M	Peter Hattrup	Seattle	
M	Giuliano Oliviero	Vancouve	
F	Lloyd Barker Staale Soebye	Montreal	
F	Staale Soebye	Atlanta	

1994 All A-League First Team			
3	Marcus Hahnemann Robin Fraser Neil Megson Danny Pena Steve Trittschuh	Seattle	
Ò	Robin Fraser	Colorado	
)	Neil Megson	Seattle	
)	Danny Pena	Los Angeles	
)	Steve Trittschuh	Fort Lauderdale	
VI.	led Eck	Colorado	
N	Shawn Medved	Seattle	
N	Dale Mitchell	Vancouver	
N	Paulinho Chance Fry Paul Wright	Los Angeles	
-	Chance Fry	Seattle	
=	Paul Wright	I ne Angelee	

1994 All A-League Second Team

G	Pat Harrington	Montreal
D	Jeff Agoos	Los Angeles
D	Billy Crook	Seattle
D	James Dunn	Seattle
D	Robert Lipp Nick Dasovic	Colorado
M	Nick Dasovic	Montreal
	Jason Farrell	Seattle
M	Dave Hoggan	Seattle
M	Dominic Kinnear	Fort Lauderdal
F	Jean Harbor	Montreal
F	Jean Harbor Jason Dunn	Seattle

9	993 All A-League First Team			
3	Paul Dolan	Vancouver		
3000	Patrice Ferri	Montreal		
)	Robin Fraser	Colorado		
)	Danny Pena	Los Angele		
		Vancouver		
Л	Paul Dougherty	Tampa Bay		
Л	Ted Eck 5	Colorado 1		
Л	Ivor Evans	Vancouver		
Л	Paulinho	Los Angele		
	Paul Wright	Los Angele		
	Taifour Diane	Colorado		

1993 All A-League Second Team			
Angeles			
reăl			
ouver			
rado			
a Bay			
oa Baý			
ouver			
nto			

19 GDDDDMMMMFF

92 All A-League First	Team
Bill Andracki	Tampa Bay
Robin Fraser	Colorado 1
Danny Pena	San Francisco
Steve Pittman	Fort Lauderdale
Steve Trittschuh	Tampa Bay
Ricky Hill	Tampa Bay
Domînic Kinnear	San Francisco
Jorge Salazar	San Francisco
Kevin Sloan	Tampa Bay
Taifour Diane	Colorado
Jean Harbor	Tampa Bay

19	1992 All A-League Second Team			
3	Mark Dodd John Doyle Troy Edwards Derek Van Rheenan Arturo Velazco	Colorado		
)	John Doyle	San Francisco		
)	Troy Edwards	Fort Lauderdal		
)	Derek Van Rheenan	San Francisco		
)	Arturo Velazco	Miami		
VI.	Chad Ashton	Colorado		
M	Diego Mandagaran Kim Roentved Ezekiel Doe Ted Eck Peter Isaacs	Miami		
M	Kim Roentved	Colorado		
=	Ezekiel Doe	Miami		
=	Ted Eck	Colorado		
=	Peter Isaacs	San Francisco		

1991 All A-League First G Mark Dougherty D Marcelo Balboa D Troy Dayak D Danny Pena D Derek Van Rheenan M Ramiro Borja M Kevin Sloan M Townsend Qin E Ezekiel Doe F Jean Harbor D Derek Sanderson	t Team San Francisco San Francisco San Francisco San Francisco San Francisco Albany Maryland San Francisco Colorado Maryland Fort Lauderdale
1991 All A-League Sect G Scoop Stanisic D Robin Fraser D Paul Mariner D Jimmy McGeough D Chris Reif M Marcelo Carrera M Paul Dougherty M Dominic Kinnear F Chance Fry B Brian Haynes F Mike Masters	ond Team Albany Colorado Albany Albany Maryland Tampa Bay Fort Lauderdale San Francisco San Francisco Maryland Albany

1990 All ASL Conf. First Team			
D D M M M F	Dale Caya Brian Ainschough George Gelnovatch Paul Mariner Steve Pittman Chico Borja David Byrne Marcelo Carrera Dan Donigan Philip Gyau Jean Harbor	Penn-Jersey Penn-Jersey Penn-Jersey Albany Fort Lauderdale Albany Tampa Bay Fort Lauderdale Penn-Jersey Maryland Maryland	

1990 All ASL Conf. Second Team			
3	Arnie Mausser	Fort Lauderdale	
Ò	Jimmy McGeough Chris Reif Thomas Rongen Dave Smyth	Fort Lauderdale	
)	Chris Reif	Maryland	
)	Thomas Rongen	Fort Lauderdale	
)	Dave Smyth	Albany	
vi.	Paul Dougherty	Orlando	
N	Eric Eichmann	Fort Lauderdale	
N	Pat O'Kelly	Penn-Jersey	
M = = =	Mike Masters	Albany	
=	Bruce Murray	Washington S	
=	Paul Riley [*]	New Jersey	

9	390 All WSL Conf. First Team									
6	Mark Dodd	Colorado								
	Marcelo Balboa	San Francisco								
)	John Doyle	San Francisco								
)	Robin Fraser	Colorado								
)	Danny Pena	Los Angeles								
1	Dominic Kinnear	San Francisco								
1	Fran O'Brien	Seattle								
1	George Pastor	Salt Lake								
	Chance Frv	Seattle								
	Mark Kerlin	Arizona								
	Townsend Oin	San Francisco								

	90 All WSL Conf. See	
	Anton Nistl Steve Eise	San Diego Colorado
D	Paul Krumne	Santa Barbara
D	Derek Van Rheenan	San Francisco
D	Wade Webber John Bain	Seattle Portland
M	Mike Fox	California
M	Jeff Rogers	Arizona
M	Dzung Tran Scott Benedetti	Salt Lake Portland
F	Paul Wright	San Diego



1989 ASL All-League Neil Cowley Winston DuBose Dehinde Akinlotan Ricardo Alonso Ricardo Alonso
Eric Hawkes
Ronald Simmons
Steve Trittschul
Osvaldo Ardiles
John Harkes
John Harkes
Willington Ortiz
Tab Ramos
Paul Riley
Chico Borja
Michael Brady
John Kerr Jr
Steve Kinsley
Steve Wegerle

Washington S Tampa Bay Boston ort Lauderdale Maryland Washington D Tampa Bay Fort Lauderdale

Fort Lauderdale Albany Miami Miami New Jersey Albany Washington D Washington D Washington S Fort Lauderdale Tampa Bay

1989 All WSL First Team

Kasey Keller Marcelo Balboa GDDDDDMM John Doyle Cle Kooiman Mike Lapper John Bain Chris Henderson Dominic Kinnear M Scott Benedetti Jeff Hooker Mark Kerlin

Portland San Diego San Francisco California Los Angeles Portland Seattle San Francisco Portland

1989 All WSL Second Team

Todd Elias
Todd Elias
Steve Boardman
Troy Dayak
Grant Gibbs
Arturo Velazco
Jim Gabarra
Jerome Watson
Steve Corpening
Brent Goulet
Eddie Henderson
Wesley Wade

Arizona San Diego San Francisco Seattle San Diego Los Angeles San Diego San Francisco Seattle Seattle

Los Angeles Arizona

1988 ASL All-League

88 ASI. All-League
Winston DuBose
Alan Rough
Brian Ainscough
Troy Edwards
Ross Irwin
Lou Karbiener
George Lidster
Sonny Askew
Dirceu Guimaraes
Andy Harrison
Ray Husoni
Rob Ryerson
Jorge Acosta
Joaquin Canales
Elvis Comrie
Teofilo Cubillas
Steve Wegerle MMMFFFF Steve Wegerle

1988 All WSL First Team Todd Strobeck
Marcelo Balboa
Grant Gibbs
Jeff Stock
Arturo Velazco
Tomas Boy
Peter Hattrup
Billy Thompson
Abuelo Cruz
Justin Fashanu
Eddie Henderso Justin Fashanu Eddie Henderson 1988 All WSI Second Team

Bobby Ammann Mario Gonzalez Daryl Green Danny Pena Martin Vasquez Chris Dangerfield Dzung Tran Jerome Watson Scott Benedetti Chance Fry John Sissons

Tampa Bay Orlando New Jersey Miami Boston Orlando Washington S Washington S Miami

Albany Fort Lauderdale Albany Maryland New Jersey Washington D Maryland Fort Lauderdale Tampa Bay

Portland
San Diego
Seattle
Seattle
Seattle
San Diego
San Jose
Seattle
Los Angeles
San Jose
Los Angeles
Seattle

Los Angeles San Diego Seattle Los Angeles California San Jose San Jose San Diego Portland

Seattle

San Diego

1987 All WSL First Team 87 All WSL First
Anton Nistl
Steve Boardman
Barney Boyce
Daryl Green
Robby Zipp
Jadir
George Pastor
Geoff Wall
Brent Goulet
Tim Martin
Joe Mihaljevic 1987 All WSL Second Team

Mike Lane Marcelo Balboa Eric Barfield

Arturo Velazco Chris Wentzien

Richard Torres

Steve Black John Hamel

GDDDDDMM

M F F F

GDDDDDMMFF

San Diego San Diego San Jose Seattle San Jose San Jose San Jose San Jose Seattle Portland San Jose San Jose Los Angeles San Diego Los Angeles San Diego San Jose San Diego Seattle

Seattle California Portland Los Angeles San Diego

Scott Benedetti John Gerard John Sissons 1986 All WSL First Team 1996 All WSL First Team

Comment of the comment of

1986 All WSL Second Team

86 All WSL Second Todd Strobeck Mark Arquette Jens-Ole Knudsen Scott Murray Tim Schulz Drew Ferguson Doug Swanson Tim Bartro Robs Ongaro Robby Ryerson Dzung Tran Portland Hollywood Hollywood Hollywood Los Angeles Edmonton Hollywood Seattle Ongaro San Diego San Jose



2009 USL FIRST DIVISION STANDINGS

	Pts	GP	W	L	Т	GF	GA
Portland Timbers	58	30	16	4	10	45	19
Carolina RailHawks	55	30	16	7	7	43	19
Puerto Rico Islanders	53	30	15	7	8	44	31
Charleston Battery	53	30	14	5	11	33	21
Montreal Impact	43	30	12	11	7	32	31
Rochester Rhinos	43	30	11	9	10	34	32
Vancouver Whitecaps	42	30	11	10	9	42	36
Minnesota Thunder	31	30	7	13	10	39	44
Miami FC Blues	29	30	8	17	5	26	52
Austin Aztex (-2)*	21	30	5	17	8	28	51
Cleveland City Stars	19	30	4	19	7	22	52

^{*} received one point deduction for use of inelegible player

2009 FIRST DIVISION PLAYOFFS

Quarterfinals

September 24 & 27

Carolina 0 :: 1 Vancouver Vancouver 0 :: 0 Carolina Agg: Vancouver 1 :: 0 Carolina

Puerto Rico 1 :: 2 Rochester Rochester 1 :: 4 Puerto Rico Agg: Puerto Rico 5 :: 3 Rochester

Charleston 0 :: 2 Montreal Montreal 2 :: 1 Charleston Agg: Montreal 4 :: 1 Charleston

Semifinals October 1 & 4

Portland 1 :: 2 Vancouver Vancouver 3 :: 3 Portland

Agg: Vancouver 5 :: 4 Portland Puerto Rico 1 :: 2 Montreal Montreal 2 :: 1 Puerto Rico

Agg: Montreal 4 :: 2 Puerto Rico USL First Division Championship

October 10 & 17

Montreal 3 :: 2 Vancouver Vancouver 1 :: 3 Montreal Agg: Montreal 6 :: 3 Vancouver

2009 Scoring Leaders

Rank 1	Points 29	GP 29	Player Name Keita, Mandiou	Team Portland
2	25	28	Arrieta, Cristian	Puerto Rice
	25	28	Gbeke, Charles	Vancouver
4	23	26	Menyongar, Johnny	Rochester
5	22	23	Pore, Ryan	Portland
	22	27	Sanchez, Ricardo	Minnesota
7	20	30	Haber, Marcus	Vancouver
8	18	17	James, Marlon	Vancouver
9	17	22	Addlery, Nicholas	Puerto Rice
	17	25	Brown, Roberto	Montreal
	17	27	Tarley, Melvin	Minnesota
12	16	12	Richardson, Gregory	Carolina
	16	17	Terminesi, Marco	Minnesota
14	14	16	Kabwe, Joseph	Carolina
	14	22	Johnson, Eddie	Austin
	14	25	Josten, George	Portland
	14	28	Paladini, Daniel	Carolina
	14	29	Patterson, Randi	Charleston
19	13	19	Bundu, Sallieu	Carolina
	13	28	Olum, Lawrence	Minnesota

2009 Goal Scoring Leaders											
Rank	Goals	GP	Player Name	Team							
1	12	28	Gbéke, Charles	Vancouver							
2	11	26	Menyongar, Johnny	Rochester							
	11	29	Keita, Mandjou	Portland							
4	10	23	Pore, Ryan	Portland							
	10	28	Arrieta, Cristian	Puerto Rico							
6	9	17	James, Marlon	Vancouver							
7	8	22	Addlery, Nicholas	Puerto Rico							
	8	27	Tarley, Melvin	Minnesota							
	8	30	Haber, Marcus	Vancouver							
10	7		Two players tied								

2009	ASSIST L	eade	ers	
Rank 1	Assists 8 8	GP 27 29	Player Name Sanchez, Ricardo Knight, Wesley	Team Minnesota Vancouver
3 4	7 6 6	29 25 28	Keita, Mandjou Brown, Kyle Ball. John	Portland Austin Rochester
7	6	28	Fitzpatrick, Tiger Five players tied	Rochester

, Š

2009 (2009 GAA Leaders										
Rank	GAAs	GP	Player Name	Team							
1	0.279	18	Hudock, Dustin	Charleston							
2	0.533	15	Patterson, Caleb	Carolina							
3	0.681	28	Cronin, Steve	Portland							
4 5	0.733	15	Reed, Eric	Carolina							
5	0.740	27	Gaudette, Bill	Puerto Rico							
6	1.127	19	Vallow, Scott	Rochester							
7	1.200	30	Nolly, Jay	Vancouver							
	1.200	20	Jordan, Matthew	Montreal							
9	1.535	29	Platter, Nicolas	Minnesota							
10	1.555	14	Gallardo, Miguel	Austin							

^{*}Minimum 1200 minutes played

2008 USL FIRST DIVISION STANDINGS

	Pts	GP	w	L	Т	GF	GA
Puerto Rico Islanders	54	30	15	6	9	43	23
Vancouver Whitecaps	53	30	15	7	8	34	28
Montreal Impact	42	30	12	12	6	33	28
Rochester Rhinos*	41	30	11	10	9	35	32
Charleston Battery	40	30	11	12	7	34	36
Seattle Sounders	40	30	10	10	10	37	36
Minnesota Thunder	39	30	10	11	9	40	38
Carolina RailHawks	37	30	9	11	10	34	43
Miami FC Blues	34	30	8	12	10	28	34
Atlanta Silverbacks	34	30	8	12	10	37	50
Portland Timbers	31	30	7	13	10	26	33

^{*} received one point deduction for use of inelegible player

2008 FIRST DIVISION PLAYOFFS

First Round

September 26 & 28

Charleston 0 :: 2 Rochester Rochester 0 :: 1 Charleston Agg: Rochester 2 :: 1 Charleston

Montreal 1 :: 2 Seattle Seattle 1 :: 3 Montreal Agg: Montreal 4 :: 3 Seattle Minnesota 0 :: 2 Vancouver Vancouver 3 :: 4 Minnesota Agg: Vancouver 5 :: 4 Minnesota Semifinals October 3 & 5

Puerto Rico 0 :: 2 Rochester Rochester 0 :: 2 Puerto Rico Agg: Puerto Rico 3 :: 2 Rochester (Series Overtime)

Vancouver 0 :: 1 Montreal Montreal 0 :: 2 Vancouver Agg: Vancouver 2 :: 1 Montreal

USL First Division Championship

October 12

Puerto Rico 1 :: 2 Vancouver

2007 USL FIRST DIVISION STANDINGS

	Pts	GP	w	L	т	GF	GA
Seattle Sounders	54	28	16	6	6	37	23
Portland Timbers	51	28	14	5	9	32	18
Montreal Impact	50	28	14	6	8	32	21
Atlanta Silverbacks	43	28	12	9	7	40	30
Rochester Raging Rhinos	42	28	12	10	6	39	36
Puerto Rico Islanders	40	28	10	8	10	35	34
Vancouver Whitecaps	39	28	9	7	12	27	24
Carolina RailHawks	32	28	8	12	8	24	34
Miami FC Blues	31	28	9	15	4	31	41
Charleston Battery	30	28	8	14	6	32	39
Minnesota Thunder	26	28	5	12	11	32	35
California Victory	19	28	4	17	7	17	43

2007 FIRST DIVISION PLAYOFFS

Quarterfinals

September 14 & 16

Seattle 2 :: 0 Carolina Carolina 0 :: 1 Seattle Agg: Seattle 3 :: 0 Carolina

Puerto Rico 2 :: 3 Montreal Montreal 0 :: 3 Puerto Rico Agg: Puerto Rico 5 :: 3 Montreal

Portland 0 :: 1 Vancouver Vancouver 0 :: 3 Portland Agg: Portland 3 :: 1 Vancouver

Rochester 1 :: 2 Atlanta Atlanta 1 :: 1 Rochester Agg: Atlanta 3 :: 2 Rochester

Semifinals

September 21 & 23

Seattle 2 :: 1 Puerto Rico Puerto Rico 1 :: 0 Seattle Series OT Puerto Rico 1 :: 1 Seattle Penalties Puerto Rico 2 :: 4 Seattle

Portland 1 :: 1 Atlanta Atlanta 0 :: 0 Portland Series OT Atlanta 0 .. 0 Portland

Penalties Atlanta 3 :: 1 Portland

USL First Division Championship September 29

Atlanta 0 :: 4 Seattle

2006 USL FIRST DIVISION STANDINGS

	Pts	GP	w	L	Т	GF	GA
Montreal Impact	51	28	14	5	9	31	15
Rochester Raging Rhinos	50	28	13	4	11	34	21
Charleston Battery	46	28	13	8	7	33	25
Vancouver Whitecaps	46	28	12	6	10	40	28
Miami FC	39	28	11	11	6	47	44
Puerto Rico Islanders	38	28	10	10	8	38	36
Seattle Sounders	37	28	11	13	4	42	48
Atlanta Silverbacks	35	28	10	13	5	36	42
Virginia Beach Mariners	32	28	8	12	8	26	37
Toronto Lynx	32	28	8	12	8	30	36
Portland Timbers	27	28	7	15	6	25	39
Minnesota Thunder	27	28	7	15	6	34	45

2006 FIRST DIVISION PLAYOFFS

First Round

September 15 & 17

Puerto Rico 2 :: 2 Charleston Charleston 1 :: 0 Puerto Rico Agg: Charleston 3 :: 2 Puerto Rico

September 15 & 17 Miami 1 :: 4 Vancouver Vancouver 2 :: 0 Miami Agg: Vancouver 6 :: 1 Miami

Semifinals

September 22 & 24 Charleston 0 :: 1 Rochester Rochester 0 :: 0 Charleston Agg: Rochester 1 :: 0 Charleston

Semifinals

September 22 & 24 Montreal 0 :: 0 Vancouver Vancouver 0 :: 0 Montreal

Agg: Vancouver 2 :: 0 Montreal (Series Overtime)

USL First Division Championship

September 30

Vancouver 3 :: 0 Rochester

2005 USL FIRST DIVISION STANDINGS

	Pts	GP	w	L	Т	GF	GA
Montreal Impact	61	28	18	3	7	37	15
Rochester Raging Rhinos	51	28	15	7	6	45	27
Vancouver Whitecaps	45	28	12	7	9	37	21
Seattle Sounders	44	28	11	6	11	33	25
Portland Timbers	39	28	10	9	9	40	42
Richmond Kickers	39	28	10	9	9	28	30
Puerto Rico Islanders	38	28	10	10	8	46	43
Atlanta Silverbacks	33	28	10	15	3	40	52
Charleston Battery	32	28	9	14	5	27	36
Minnesota Thunder	31	28	7	11	10	37	42
Virginia Beach Mariners	28	28	7	14	7	26	39
Toronto Lynx	17	28	3	17	8	26	50

2005 FIRST DIVISION PLAYOFFS

First Round

September 16 & 18

Vancouver 0 :: 0 Richmond Richmond 0 :: 0 Vancouver Agg: Richmond 0 :: 0 Vancouver Richmond wins in penalties 5-4

Seattle 1 :: 0 Portland Portland 0 :: 2 Seattle Agg: Portland 0 :: 3 Seattle

Semifinals

September 23 & 25

Montreal 2 :: 2 Seattle Seattle 2 :: 1 Montreal Agg: Seattle 4 :: 3 Montreal

Rochester 1 :: 3 Richmond Richmond 1 :: 1 Rochester Agg: Richmond 4 :: 2 Rochester

USL First Division Championship

October 1

Richmond 1 :: 1 Seattle Seattle win penalties 4-3

2004 A-LEAGUE STANDINGS

Eastern conference	Pts	GP	w	L	т	GF	GA
Montreal Impact	56	28	17	6	5	36	15
Richmond Kickers	54	28	17	8	3	44	29
Syracuse Salty Dogs	50	28	15	8	5	40	29
Rochester Raging Rhinos	48	28	15	10	3	36	32
Atlanta Silverbacks	45	28	14	11	3	41	38
Virginia Beach Mariners	36	28	11	14	3	43	41
Toronto Lynx	32	28	10	16	2	38	50
Charleston Battery	27	28	7	15	6	30	39
Puerto Rico Islanders	21	28	5	17	6	22	48
Western conference	Pts	GP	w	L	т	GF	GA
Portland Timbers	57	28	18	7	3	58	30
Vancouver Whitecaps	47	28	14	9	5	38	29
Minnesota Thunder	45	28	13	9	6	33	23
Seattle Sounders	43	28	13	11	4	40	34
Milwaukee Wave United	40	28	12	12	4	44	48
Edmonton FC	18	28	4	18	6	19	56
Calgary Mustangs	18	28	4	18	6	30	51

2004 EASTERN CONFERENCE PLAYOFFS

Conference Semifinals Syracuse 1 :: 0 Richmond Richmond 2 :: 1 Syracuse (Series aggregate tied 2-2, Syracuse advances 5-4 in PKs)

Montreal 1 :: 0 Rochester Rochester 0 :: 1 Montreal

(Montreal wins series 2-0 on aggregate)

Conference Final Montreal 2 :: 0 Syracuse Syracuse 1 :: 1 Montreal

Fastern Conferenct

(Montreal wins series 3-1 on aggregate)

2004 WESTERN CONFERENCE PLAYOFFS

Conference Semifinals

Minnesota 0 :: 2 Vancouver Vancouver 1 :: 0 Minnesota

(Vancouver wins series 3-0 on aggregate)

Seattle 1 :: 2 Portland Portland 0 :: 1 Seattle (Series aggregate tied 2-2,

Seattle advances 3-2 in series overtime)

Conference Final Vancouver 0 :: 1 Seattle Seattle 1 :: 1 Vancouver

(Seattle wins series 2-1 on aggregate)

2003 A-LEAGUE STANDINGS

Northeast Division	Pts	GP	W	L	Т	GF	GΑ
Montreal Impact	54	28	16	6	6	40	21
Rochester Raging Rhinos	51	28	15	7	6	55	36
Pittsburgh Riverhounds	49	28	15	9	4	50	41
Syracuse Salty Dogs	38	28	11	12	5	42	38
Toronto Lynx	37	28	11	13	4	29	38
Southeast Division							
Charleston Battery	52	28	15	6	7	41	27
Virginia Beach Mariners	47	28	14	9	5	51	34
Richmond Kickers	43	28	12	9	7	41	32
Charlotte Eagles	25	28	6	15	7	29	59
Atlanta Silverbacks	19	28	4	17	7	27	48
Western Conference							
Central Division	Pts	GP	W	L	Т	GF	GA
Milwaukee Wave United	54	28	18	10	0	61	32
Minnesota Thunder	53	28	17	9	2	44	28
El Paso Patriots	30	28	9	16	3	33	48
Cincinnati Riverhawks *	24	28	9	19	0	38	62
Indiana Blast	11	28	3	23	2	28	67
Pacific Division							
Seattle Sounders	53	28	16	7	5	45	24
Vancouver Whitecaps	52	28	15	6	7	45	24
Portland Timbers	47	28	15	11	2	39	33
Team Calgary	15	28	4	21	3	16	62
· ,							

^{*} Deducted 3 points for use of illegal players

2003 EASTERN CONFERENCE PLAYOFFS

Northeast Division Final Montreal 1 :: 2 Rochester Rochester 0 :: 0 Montreal

(Rochester wins series 2-1 on aggregate)

Southeast Division Final

Charleston 0 :: 1 Virginia Beach Virginia Beach 1 :: 4 Charleston (Charleston wins series 4-2 on aggregate)

Conference Final

Charleston 0 :: 0 Rochester Rochester 0 :: 1 Charleston (Charleston wins series 1-0 on aggregate)

2003 WESTERN CONFERENCE PLAYOFFS

Central Division Final

Minnesota 0 :: 1 Milwaukee Milwaukee 0 :: SOT :: 2 Minnesota

(Minnesota wins series 2-1 on aggregate in Series OT)

Northwest Division Final Vancouver 0 :: 0 Seattle Seattle (6) 1 :: SPK :: 1 (5) Vancouver

(Series aggregate tied 1-1, Seattle wins 6-5 in Series PK)

Conference Final

Minnesota 1 :: 0 Seattle Seattle 0 :: 1 Minnesota (Milwaukee wins series 2-0 on aggregate)

A-League Championship

Saturday, September 20, 2003

Minnesota 0 :: 3 Charleston

2002 A-LEAGUE STANDINGS

Eastern Conference									
Northeast Division	Pts	GP	w	L	Т	GF	GA	GD	BP
Rochester Raging Rhinos	72	28	17	8	3	38	25	13	1
Montreal Impact	72	28	16	9	3	39	29	10	5
Toronto Lynx	48	28	10	13	5	37	35	2	3
Pittsburgh Riverhounds	41	28	8	15	5	39	44	-5	4
Southeast Division									
Charleston Battery	89	28	19	3	6	46	16	30	7
Richmond Kickers	65	28	13	9	6	44	37	7	7
Atlanta Silverbacks	62	28	13	13	2	47	44	3	8
Charlotte Eagles	50	28	10	14	4	46	46	0	6
Hampton Roads Mariners	29	28	6	19	3	25	57	-32	2
Western Conference									
Central Division									
Milwaukee Rampage	75	28	16	7	5	48	29	19	6
Minnesota Thunder	70	28	14	9	5	55	35	20	9
Cincinnati Riverhawks*	35	28	8	20	0	35	68	-33	6
Indiana Blast	29	28	6	18	4	29	67	-38	1
Pacific Division									
Seattle Sounders	107	28	23	4	1	71	27	44	14
Portland Timbers	63	28	13	12	3	47	39	8	8
Vancouver Whitecaps	54	28	11	12	5	41	39	2	5
El Paso Patriots	54	28	10	11	7	38	48	-10	7
Calgary Storm	22	28	4	21	3	26	66	-40	3
Note: Four points for regulation o	r overtim	e win, d	ne poi	nt for a	tie, on	e bonu	s point	for sco	ring

rour points for regulation or overtime win, one point for a tie, one bonus point for scoring three or more goals in a game. * Deducted 3 points for use of an illegal player

2002 A-LEAGUE PLAYOFFS

Fastern Conference First Round

Montreal 0 @ Charlotte 1 Charlotte 0 @ Montreal 1

(Series tied 1-1, Montreal advances 6-5 in pks)

Atlanta 1 @ Richmond 1 Richmond 2 @ Atlanta 1 (Richmond wins 2-1 on aggregate)

Conference Semifinals Rochester 0 @ Montreal 0 Montreal 0 @ Rochester 1

(Rochester wins 1-0 on aggregate) Richmond 1 @ Charleston 2 Charleston 1 @ Richmond 3 (Richmond wins 4-3 on aggregate)

Conference Finals

Rochester 1 @ Richmond 1 Richmond 0 @ Rochester 0

(Series tied 1-1, Richmond advances 9-8 in pks)

Western Conference First Round

Minnesota 2 @ El Paso 1

El Paso 1 @ Minnesota 1 (Minnesota wins 3-2 on aggregate)

Vancouver 1 @ Portland 0 Portland 0 @ Vancouver 1

(Vancouver wins 2-0 on aggregate) **Conference Semifinals**

Milwaukee 0 @ Minnesota 0 Minnesota 1 @ Milwaukee 2

(Milwaukee wins 2-1 on aggregate)

Seattle 0 @ Vancouver 2 Vancouver 6 @ Seattle 2 (Vancouver wins 8-2 on aggregate)

Conference Finals

Milwaukee 0 @ Vancouver 0 Vancouver 1 @ Milwaukee 1 (Milwaukee wins 2-1 on aggregate in overtime)

A-League Championship

Saturday, September 28, 2002

Richmond 1 @ Milwaukee 2 - 2OT

2001 A-LEAGUE STANDINGS

Central Conference

Richmond Kickers	GP 26	W 16	L 7	T	GF 47	GA 34	BP 9	Pts 76
Charleston Battery	26	16	9	1	51	34	8	73
Charlotte Eagles	26	14	10	2	50	41	8	66
Nashville Metros	26	14	10	2	47	48	5	63
Atlanta Silverbacks Indiana Blast	26 26	13 8	12 18	0	48 38	39 55	6 3	59 35
Cincinnati Riverhawks	26	6	20	0	39	80	3	27
omonina. Pavomamio		•		•	00	-	·	
Northern Conference								
Hershey Wildcats	26	16	7	3	45	20	8	75
Rochester Raging Rhinos Pittsburgh Riverhounds	26 26	16 10	6 12	4	43 39	27 39	6	74 50
Montreal Impact	26	10	14	2	29	37	3	45
Connecticut Wolves	26	9	11	6	30	37	1	43
Toronto Lynx	26	7	16	3	20	41	1	32
Long Island Rough Riders*	26	6	16	4	31	50	5	31
Western Conference								
Vancouver Whitecaps	26	16	8	2	44	33	8	74
San Diego Flash FC	26	14	11	1	55	42	11	68
Milwaukee Rampage Portland Timbers	26 26	14 13	10 10	2	45 41	40 38	5 7	63 62
Seattle Sounders	26	13	12	1	40	39	4	57
Minnesota Thunder	26	9	15	2	29	34	3	41
El Paso Patriots	26	8	14	4	39	42	4	40

Note: Four points for regulation or overtime win, one point for a tie, one bonus point for scoring three or more goals in a game. * Deducted 3 points for use of an illegal player

2001 A-LEAGE PLAYOFFS **CONFERENCE PLAYOFFS**

First Round

9/20	Charleston 1 @ Pittsburgh 2
9/22	Pittsburgh 3 @ Charleston 1
9/19	Atlanta 0 @ San Diego 2
9/23	San Diego 2 @ Atlanta 2
9/20	Charlotte 0 @ Portland 2
9/22	Portland 3 @ Charlotte 2
9/19	Milwaukee 3 @ Nashville 2
9/22	Nashville 1 @ Milwaukee 0
	Milwaukee wins series in penalty kicks

Quarterfinals	
9/26	Rochester 1 @ Pittsburgh 2
9/29	Pittsburgh 0 @ Rochester 3
9/26	Vancouver 0 @ San Diego 2
9/29	San Diego 1 @ Vancouver 4
9/27	Hershey 2 @ Portland 0
9/29	Portland 0 @ Hershey 1
9/28	Richmond 1 @ Milwaukee 2
9/30	Milwaukee 1 @ Richmond 1
	Milwaukee wins series 4-3 in overtime

Semifinals

10/4	Rochester 3 @ Milwaukee 2
10/6	Milwaukee 0 @ Rochester 1
10/3	Hershey 4 @ Vancouver 0
10/6	Vancouver 1 @ Hershey 0

A-League Championship

Saturday, October 13, 2000 Hershey 0 @ Rochester 2



2000 A-LEAGUE STANDINGS

Eastern Conference Atlantic Division Charleston Battery Richmond Kickers Hershey Wildcats Hampton Roads Mariners Raleigh Capital Express Atlanta Silverbacks Pittsburgh Riverhounds Northeast Division	GP 28 28 28 28 28 28 28 28	W 18 20 15 14 12 11	L 8 7 10 12 12 14 14	T 2 1 3 2 4 3 4	GF 59 42 49 44 48 51 41	GA 36 25 30 38 52 42 43	BP 13 3 7 4 6 8 5	Pts 87 84 70 62 58 55 49
Long Island Rough Riders Rochester Raging Rhinos Toronto Lynx Montreal Impact Boston Bulldogs* Connecticut Wolves	28 28 28 28 28 28 28	16 17 13 12 9 1	9 9 11 13 16 19	3 2 4 3 3 8	54 42 35 34 32 22	36 24 30 41 41 57	9 5 3 3 1	76 75 59 54 39 13
Western Conference Central Division Minnesota Thunder Milwaukee Rampage Indiana Blast U.S. Pro-40* Tennessee Rhythm Cincinnati Riverhawks	28 28 28 28 28 28	20 18 9 8 6 2	4 9 15 19 22 23	4 1 4 1 0 3	74 69 40 35 36 25	30 47 57 60 103 80	15 16 5 3 1 2	99 89 45 33 25 13
Pacific Division Seattle Sounders San Diego Flash Vancouver 86ers El Paso Patriots Bay Area Seals Orange County Waves	28 28 28 28 28 28 28	18 16 14 12 12	7 9 11 14 13 15	3 3 2 3 1	56 54 62 48 42 44	38 32 41 50 53 52	10 8 11 7 5 6	85 75 70 57 56 55

* - Boston received a three-point deduction due to the use of ineligible players; U.S. Pro-40 received a three-point deduction due to the use of ineligible players

2000 A-LEAGUE PLAYOFF5

Eastern Conference

Conference Quarterfinals
Toronto 2 @ Long Island 1
Hampton Roads 1 @ Richmond 2 (OT)
Raleigh 0 @ Charleston 1
Hershey 2 @ Rochester 4

Conference Semifinals

Richmond 0 @ Toronto 1 Toronto 1 @ Richmond 0 (Toronto wins 2-0 on aggregate) Charleston 0 @ Rochester 2 Rochester 1 @ Charleston 0 (Rochester wins 3-0 on aggregate)

Conference Finals

Rochester 1 @ Toronto 1 Toronto 0 @ Rochester 1 (Rochester wins 2-1 on aggregate)

Western Conference

Conference Quarterfinals

El Paso 2 @ Milwaukee 3 (OT) Indiana 0 @ Minnesota 7 Vancouver 1 (5) @ San Diego 1 (4) PK Bay Area 1 @ Seattle 2

Conference Semifinals

Minnesota 0 @ Vancouver 3 Vancouver 0 (0) @ Minnesota 3 (1) OT (Minnesota wins 4-3 on aggregate in OT) Seattle 1 @ Milwaukee 2 Milwaukee 2 @ Seattle 1 (Milwaukee wins 4-2 on aggregate)

Conference Finals

Minnesota 4 @ Milwaukee 3 Milwaukee 0 @ Minnesota 5 (Minnesota wins 9-3 on aggregate)

A-League Championship Saturday, September 30, 2000

Minnesota 1 @ Rochester 3

1999 A-LEAGUE STANDINGS

Western Conference											
Pacific Division	GP	w	L	SW	GF	GA	BP	Pts	Hm	Aw	L10
San Diego Flash	28	20	8	2	65	30	11	90	13-2	7-6	7-3
Vancouver 86ers	28	19	9	2	77	31	10	84	11-4	8-5	8-2
Seattle Sounders	28	19	9	3	56	36	10	81	10-5	9-4	9-1
Orange County Zodiac	28	17	11	4	59	49	10	73	10-5	7-6	6-4
El Paso Patriots	28	12	16	Ó	49	59	6	55	8-7	4-9	5-5
San Francisco Bay Seals	28	9	19	2	38	53	5	41	6-9	3-10	3-7
Team Sacramento	28	0	28	0	16	91	0	1	0-15	0-13	0-10
Central Division											
Minnesota Thunder	28	22	6	4	57	17	6	88	12-3	10-3	8-2
U.S. Pro-40	28	17	11	2	44	46	4	66	0-0	17-11	3-7
New Orleans Storm	28	14	14	0	56	61	11	66	9-6	5-8	4-6
Indiana Blast	28	13	15	2	43	51	5	55	0-6	4-9	7-3
Milwaukee Rampage	28	13	15	2	44	49	5	54	9-6	4-9	4-6
Tennessee Rhythm	28	11	17	2	44	52	6	49	9-6	2-11	3-7
Cincinnati Riverhawks	28	7	21	2	45	71	7	34	4-11	3-10	1-9
Eastern Conference											
Northeast Division	GP	w	L	SW	GF	GA	BP	Pts	Hm	Aw	L10
Rochester Raging Rhinos	28	22	6	2	47	20	7	92	11-3	11-3	6-4
Staten Island Vipers	28	19	9	2	52	31	9	82	9-5	10-4	7-3
Long Island Rough Riders	28	18	10	3	57	44	8	74	11-3	7-7	6-4
Pittsburgh Riverhounds	28	16	12	1	63	43	9	72	10-4	6-8	6-4
Lehigh Valley Steam	28	15	13	2	42	44	6	63	10-4	5-9	6-4
Boston Bulldogs	28	12	16	0	49	36	8	61	6-8	6-8	5-5
Toronto Lynx	28	12	16	1	31	37	2	51	8-6	4-10	5-5
Connecticut Wolves	28	7	21	0	32	68	5	34	4-10	3-11	1-9
Atlantic Division											
Hershey Wildcats	28	17	11	2	54	33	10	75	11-3	6-8	7-3
Richmond Kickers	28	17	1	3	51	44	6	69	9-5	8-6	3-7
Charleston Battery	28	15	13	1	50	34	6	68	9-5	6-8	5-5
Atlanta Silverbacks	28	15	13	3	43	39	6	62	9-5	6-8	6-4
Jacksonville Cyclones	28	13	15	1	51	61	9	59	7-7	6-8	3-7
Hampton Roads Mariners	28	15	13	5	46	40	5	57	9-6	6-7	8-2
Raleigh Express	28	11	17	2	32	50	5	47	6-8	5-9	5-5
Maryland Mania	28	3	25	1	16	85	2	13	1-13	2-12	1-9

1999 A-LEAGUE PLAYOFF5

Conference Quarterfinals (Single-game series) Friday, September 10, 1999 Lehigh Valley 1 @ Rochester 2 El Paso 1 @ San Diego 3 U.S. Pro-40 3 @ Vancouver 1

Saturday, September 11, 1999 Richmond 2 @ Staten Island 3 (OT) Charleston 2 @ Hershey 3 Pittsburgh 4 @ Long Island 3 New Orleans 0 @ Minnesota 4

Orange County 3 @ Seattle 6 Conference Semifinals

(Best-of-three series) Thursday, September 16, 1999 Staten Island 0 @ Hershey 2

Saturday, September 18, 1999 Pittsburgh 2 @ Rochester 6 Staten Island 0 @ Hershey 2 (Hershey wins series 2-0) U.S. Pro-40 0 @ Minnesota 1 (OT) Seattle 0 @ San Diego 6

Monday, September 20, 1999 U.S. Pro-40 0 @ Minnesota 2 (Minnesota wins series 2-0)

Saturday, September 25, 1999 Rochester 0 @ Pittsburgh 1 San Diego 1 @ Seattle 0 (San Diego wins series 2-0) Tuesday, September 28, 1999 Pittsburgh 0 @ Rochester 2 (Rochester wins series 2-1)

Conference Finals (Best-of-three series)

Saturday, October 2, 1999 San Diego 1 @ Minnesota 4

Sunday, October 3, 1999 Rochester 1 @ Hershey 2

Thursday, October 7, 1999 Minnesota 2 @ San Diego 1 (Minnesota wins series 2-0)

Saturday, October 9, 1999 Hershey 0 @ Rochester 1

Monday, October 11, 1999 Hershey 1 @ Rochester 3 (Rochester wins series 2-1)

A-League Championship Game Saturday, October 16, 1999 Rochester 1 @ Minnesota 2

1998 A-LEAGUE STANDINGS

Eastern Conference								
Northeast Division	GP	W	L	GF	GA	Pts	SW	SL
Rochester Raging Rhinos	28	24	4	72	15	70	1	1
Montreal Impact	28	21	7	47	33	47	8	2
Staten Island Vipers	28	16	12	46	37	46	1	1
Long Island Rough Riders	28	17	11	46	35	45	3	1
Worcester Wildfire	28	12	16	37	50	32	2	2
Toronto Lynx	28	9	19	27	42	25	1	2
Connecticut Wolves	28	7	21	32	57	11	5	3
Atlantic Division								
Richmond Kickers	28	21	7	48	22	57	3	2
Hershey Wildcats	28	19	9	51	31	53	2	1
Hampton Roads Mariners	28	16	12	44	39	46	1	3
Charleston Battery	28	12	16	37	40	34	1	1
Jacksonville Cyclones	28	10	18	36	53	30	0	2
Atlanta	28	7	21	31	67	21	0	1
Raleigh Flyers	28	5	23	31	66	15	0	2
Western Conference								
Pacific Division								
San Diego Flash	28	21	7	58	23	61	1	1
Seattle Sounders	28	18	10	63	28	52	1	0
Orange County Zodiac	28	16	12	49	43	46	1	3
Vancouver 86ers	28	15	13	55	42	41	2	1
U.S. Pro 40	28	11	17	48	65	31	0	0
San Francisco Bay Seals	28	10	18	31	47	28	1	5
California Jaguars	28	6	22	32	95	15	0	1
Central Division								
Nashville Metros	28	20	8	70	31	56	2	1
Minnesota Thunder	28	19	9	52	33	51	3	1
Milwaukee Rampage	28	17	11	61	39	49	1	3
New Orleans Storm	28	15	13	53	50	43	1	1
Cincinnati Riverhawks	28	11	17	48	65	33	0	0
El Paso Patriots	28	12	16	51	54	30	3	1
Albuquerque Geckos	28	5	23	39	100	15	0	1

1998 A-LEAGUE PLAYOFFS

Eastern Conference

Quarterfinals

Rochester 3, Charleston 0 Hershey 2, Hampton Roads 1 (SO)

Montreal 3, Staten Island 1 Richmond 1, Long Island 0 (SO)

Semifinals

Hershey def. Richmond (1-0 (SO), 4-2)

Rochester def. Montreal (3-2 (SO), 4-1)

Final

Rochester def. Hershey (3-1, 1-0)

Western Conference

Quarterfinals San Diego 4, Vancouver 1

New Orleans 3, Nashville 2 (SO)

Minnesota 5, Milwaukee 1 Seattle 2, Orange County 1

Semifinals

Minnesota defeated Seattle (2-1, 2-1)

San Diego def. New Orleans (2-1, 4-3 (SO))

Minnesota def. San Diego (2-1, 2-1)

A-League Final

Rochester 3, Minnesota 1

1997 A-LEAGUE STANDINGS

Eastern Conference

Northeast Division Montreal Impact Long Island Rough Riders Rochester Raging Rhinos Toronto Lynx Connecticut Wolves Worcester Wildfire Atlantic Division	GP 28 28 28 28 28 28 28	W 21 16 14 14 12 7	L 7 12 14 14 16 21	58 44 56 44 31 26	9 36 47 43 45 61	Pts 61 42 42 38 28 19	1 3 0 2 4 1	5L 1 2 5 0 1 2
Hershey Wildcats Carolina Dynamo Richmond Kickers Charleston Battery Raleigh Flyers Jacksonville Cyclones	28 28 28 28 28 28	19 18 15 12 12 5	9 10 13 16 16 23	56 63 41 39 34 28	33 35 50 52 73	55 50 45 32 28 13	1 2 0 2 4 1	1 2 2 3 3 1
Western Conference Pacific Division California Jaguars Seattle Sounders Colorado Foxes Vancouver 86ers	GP 28 28 28 28	W 18 18 16	L 10 10	GF 48 42 55 50	GA 34 29 49 29	Pts 52 50 46	SW 1 2	SL 0 3 2
Orange County Zodiac El Paso Patriots Central Division	28 28	11	12 17 20	35 30	62 50	46 31 18	1 1 3	0

Colorado Foxes	28	16	12	55	49	46	1	2	
Vancouver 86ers	28	16	12	50	29	46	1	1	
Orange County Zodiac	28	11	17	35	62	31	1	0	
El Paso Patriots	28	8	20	30	50	18	3	3	
Central Division									
N.O. Riverboat Gamblers	28	16	12	45	42	42	3	2	
Nashville Metros	28	17	11	42	34	37	7	2	

1997 A-LEAGUE PLAYOFF5

Eastern Conference **Northeast Division**

Semifinals

Long Island def. Rochester (1-0 (SO), 2-1 (SO)) Montreal def. Toronto (2-1, 4-0)

Long Island def. Montreal (2-1, 0-2, 1-0 (SO))

Atlantic Division

Semifinals

Carolina def. Richmond (2-1, 1-4, 1-0 (SO))

Charleston def. Hersey (2-1 (SO), 1-2 (SO), 1-0 (SO))

Final

Carolina def. Charleston (3-4 (SO), 2-1, 1-0)

Western Conference Central Division

Semifinal

Milwaukee def. Nashville (2-1, 3-0)

New Orleans def. Orlando (2-1, 6-2)

Milwaukee def. New Orleans (2-1 (OT), 4-3)

Pacific Division

Semifinals

Seattle def. Colorado (3-0, 2-0)

Vancouver def. California (4-1, 3-2 (SO))

Vancouver def. Seattle (3-0, 0-1 (SO), 2-1 (SO))

Semifinals

Milwaukee def. Van. (3-1, 0-1, 1-0 (SO)) Carolina def. Long Island (2-1, 2-0)

Milwaukee 2, Carolina 1 (SO)

A-League Championship

September 18 Seattle 0 :: 2 Montreal

1996 AMERICAN PROFESSIONAL SOCCER LEAGUE STANDINGS

	GP	w	L	GF	GA	Pts	
Montreal Impact	27	21	6	40	18	55	
Colorado Foxes	27	16	11	55	33	44	
Seattle Sounders	27	16	11	35	25	40	
Rochester Raging Rhinos	27	14	13	44	42	36	
Vancouver 86ers	27	13	14	38	38	33	
New York Fever	27	9	18	30	40	21	
Atlanta Ruckus	22	3	19	14	60	9	

1996 APSL PLAYOFFS

Semifinals

Seattle def. Colorado (2-1) Rochester def. Montreal (2-1)

Final

Seattle 2 Rochester 0

1995 AMERICAN PROFESSIONAL SOCCER LEAGUE STANDINGS

	GP	w	L	GF	GΑ	Pts	SW	SL
Montreal Impact	24	17	7	47	27	51	1	1
Seattle Sounders	24	18	6	40	24	51	5	2
Vancouver 86ers	24	10	14	38	43	33	0	3
Atlanta Ruckus	24	13	11	29	41	32	8	1
Colorado Foxes	24	8	16	35	41	29	1	6
New York Centaurs	24	6	18	21	39	20	1	3

1995 APSL PLAYOFFS

Semifinals

Seattle def. Vancouver (1-0, 1-0 (SO)) Atlanta def. Montreal (2-1 (SO), 0-3, 1-0 (SO))

Final

Seattle def. Atlanta (1-2 (SO), 3-0, 2-1 (SO))

1994 AMERICAN PROFESSIONAL SOCCER LEAGUE STANDINGS

	GP	W	L	GF	GA	Pts	SW	SL
Seattle Sounders	20	14	6	38	16	121	0	1
Los Angeles Salsa	20	12	8	36	22	106	1	2
Montreal Impact	20	12	8	27	18	106	2	1
Colorado Foxes	20	12	8	26	26	93	2	0
Ft Lauderdale Strikers	20	8	12	23	33	72	2	3
Vancouver 86ers	20	7	13	25	41	65	1	1
Toronto Rockets	20	5	11	14	33	44	0	0

1994 APSL PLAYOFFS

Semifinals

Colorado def. Seattle (2-0, 1-4, 1-0 (SO)) Montreal def. Los Angeles (2-1, 0-3, 1-0 (SO))

Final

Montreal 1. Colorado 0

1993 AMERICAN PROFESSIONAL SOCCER LEAGUE STANDINGS

	GP	w	L	GF	GA	Pts	SW	SL
Vancouver 86ers	24	15	9	43	35	126	2	1
Colorado Foxes	24	15	9	40	34	121	3	0
Tampa Bay Rowdies	24	12	12	35	47	118	0	1
Los Angeles Salsa	24	12	12	41	37	109	3	3
Toronto Blizzard	24	10	14	35	41	96	0	2
Ft Lauderdale Strikers	24	9	15	39	52	93	1	3
Montreal Impact	24	11	13	28	33	90	2	1

1993 APSL PLAYOFFS

Semifinals

Los Angeles 3, Vancouver 2 (SO)

Colorado 1, Tampa Bay 0

Final

Colorado 3, Los Angeles 1 (OT)

1992 AMERICAN PROFESSIONAL SOCCER LEAGUE STANDINGS

	GP	w	L	GF	GΑ	Pts	
Colorado Foxes	16	11	5	27	18	89	
Tampa Bay Rowdies	16	10	6	35	26	87	
San Fran. Bay Blackhawks	16	8	8	29	27	73	
Fort Lauderdale Strikers	16	7	9	26	24	61	
Miami Freedom	16	4	12	17	39	43	

1992 APSL PLAYOFFS

Semifinals

Tampa Bay 2, San Francisco Bay 1 Colorado 3, Fort Lauderdale 2 (SO)

Final

Colorado 1, Tampa Bay 0

1991 AMERICAN PROFESSIONAL SOCCER LEAGUE STANDINGS

American Conference	GP	w	L	GF	GA	Pts
Fort Lauderdale Strikers	21	15	6	43	23	117
Albany Capitals	21	10	11	27	32	92
Tampa Bay Rowdies	21	8	13	26	27	69
Penn-Jersey Spirit	21	6	15	28	52	61
Miami Freedom	21	6	15	20	53	52
Western Conference						
Maryland Bays	21	19	2	55	23	158
S.F. Bay Blackhawks	21	17	4	37	17	126
Colorado Foxes	21	13	8	37	28	111

1991 APSL PLAYOFFS

Semifinals

Albany def. Maryland (2-1 OT, 1-2, 1-0 (PK)) S.F. Bay def. Ft. Lauderdale (1-0 OT, 1-0 OT)

Final

S.F. Bay def. Albany (1-3, 2-0, 1-0 (PK))

1990 WESTERN SOCCER LEAGUE STANDINGS

WSL Conference						
North	GP	w	L	GF	GA	Pts
S.F. Bay Blackhawks	20	13	7	39	30	104
Salt Lake Sting	20	12	8	39	34	104
Colorado Foxes	20	14	6	22	12	100
Portland Timbers	20	10	10	42	26	99
Seattle Storm	20	10	10	42	35	93
South						
California Emporers	20	10	10	35	32	89
L.A. Heat	20	11	9	39	29	87
Real Santa Barbara	20	10	10	33	35	85
San Diego Nomads	20	8	12	22	28	67
New Mexico Chiles	20	7	13	25	45	61
Arizona Condors	20	5	15	29	51	59
ASL Conference						
North	GP	W	L	GF	GA	Pts
Maryland Bays	20	15	5	42	29	44
Albany Capitals	20	14	6	35	22	42
Penn-Jersey Spirit	20	13	7	34	23	39
Boston Bolts	20	9	11	27	27	28
Washington Stars						00
	20	7	13	24	28	22
New Jersey Eagles	20 20	7 6	13 14	24 21	28 38	17
			14		38	
New Jersey Eagles	20	6 15	14	21	38	
New Jersey Eagles South Fort Lauderdale Strikers Tampa Bay Rowdies	20 20 20	6 15 10	14 5 10	21 38 32	38 22 39	17 45 29
New Jersey Eagles South Fort Lauderdale Strikers Tampa Bay Rowdies Orlando Lions	20 20 20 20	6 15 10 8	14 5 10 12	38 32 25	38 22 39 30	17 45 29 24
New Jersey Eagles South Fort Lauderdale Strikers Tampa Bay Rowdies Orlando Lions Miami Freedom	20 20 20 20 20 20	6 15 10 8 8	14 5 10 12 12	38 32 25 27	38 22 39 30 29	17 45 29 24 24
New Jersey Eagles South Fort Lauderdale Strikers Tampa Bay Rowdies Orlando Lions	20 20 20 20	6 15 10 8	14 5 10 12	38 32 25	38 22 39 30	17 45 29 24

1990 PLAYOFF5

WSL Playoffs First Round

L.A. def. Santa Barbara (0-1, 2-1, 1-0) Colorado def. Salt Lake (2-0, 4-1)

Semifinals

L.A. 2, California 0

San Francisco Bay 2, Colorado 1

Final

S.F. Bay def. L.A. (0-2, 2-1 (PK), 1-0)

ASL Playoffs Semifinals

Fort Lauderdale def. Albany (3-2, 2-0) Maryland def. Tampa Bay (2-1 OT, 4-1)

Maryland def. Fort Lauderdale (3-2, 2-0)

APSL Final

Maryland 2, San Francisco Bay 1

1989 WESTERN SOCCER LEAGUE STANDINGS

North	GP	w	L	GF	GA	Pts
S.F. Bay Blackhawks	16	11	5	37	26	98
Portland Timbers	16	11	5	32	15	92
Seattle Storm	16	10	6	32	23	87
Sacramento Senators	16	3	13	20	43	40
South						
San Diego Nomads	16	12	4	30	18	99
L.A. Heat	16	10	6	35	19	81
Real Santa Barbara	16	5	11	20	35	51
Arizona Condors	16	5	11	25	39	50
California Kickers	16	5	11	17	30	42

1989 AMERICAN SOCCER LEAGUE STANDINGS

Northern Division	GP	w	L	GF	GA	Pts
Washington Stars	20	14	6	19	14	37
Boston Bolts	20	13	7	27	19	37
Albany Capitals	20	11	9	29	19	36
Maryland Bays	20	9	11	28	32	27
New Jersey Eagles	20	6	14	21	35	21
Southern Division						
Tampa Bay Rowdies	20	12	8	32	25	35
Fort Lauderdale Strikers	20	12	8	33	25	35
Washington Diplomats	20	11	9	32	26	33
Orlando Lions	20	9	11	25	20	30
Miami Sharks	20	3	17	20	51	9

1989 W5L & A5L PLAYOFF5

WSL Playoffs

Semifinals

San Francisco Bay 2, L.A. 1 (PK)

San Diego 2, Portland 1

Final

San Diego 1, San Francisco Bay 0

ASL Playoffs

Sem-finals

Boston def. Tampa Bay (2-0) Fort Lauderdale def. WA Stars (2-0)

Final

Fort Lauderdale def. Boston (2-1)

WSL-ASL Final

Fort Lauderdale 3, San Diego 1



1988 WESTERN SOCCER LEAGUE STANDINGS

	GP	W	L	GF	GA	Pts
Seattle Storm	12	10	2	25	10	83
San Diego Nomads	12	9	3	23	17	76
San Jose Earthquakes	12	7	5	20	19	61
L.A. Heat	12	7	5	20	17	61
California Kickers	12	3	9	17	28	35
F.C. Portland	12	1	11	16	32	22

1988 AMERICAN SOCCER LEAGUE STANDINGS

Northern Division	GP	W	L	GF	GA	Pts
New Jersey Eagles	20	15	5	39	24	45
Maryland Bays	20	12	8	32	31	36
Washington Stars	20	11	9	31	28	33
Boston Bolts	20	9	11	31	33	27
Albany Capitals	20	7	13	26	35	21
Southern Division						
Fort Lauderdale Strikers	20	14	6	46	25	42
Washington Diplomats	20	10	10	27	30	30
Tampa Bay Rowdies	20	10	10	23	21	30
Orlando Lions	20	8	12	21	31	24
Miami Sharks	20	4	16	24	42	12

1988 WSL PLAYOFFS

Semifinals

San Jose 2, San Diego 1 (PK)

Final

Seattle 5, San Jose 1

1988 ASL PLAYOFFS

Semifinals

WA. Diplomats def. New Jersey (2-1) Fort Lauderdale def. Maryland (2-1)

Final

WA Diplomats def. Ft. Lauderdale (2-0)

1987 WESTERN SOCCER ALLIANCE STANDINGS

	GP	w	L	GF	GA	Pts
San Diego Nomads	10	6	4	17	9	31
F.C. Seattle Storm	10	5	5	16	14	31
San Jose Earthquakes	10	5	5	21	13	31
L.A. Heat	10	5	5	9	16	24
F.C. Portland	10	5	5	9	15	24
California Kickers	10	4	6	11	16	23

1987 PLAYOFFS

Semifinal San Jose 3, Seattle 0

Final

San Diego 3, San Jose 1

1986 WESTERN SOCCER ALLIANCE STANDINGS

	GP	w	- 1	т	GF	GA	Pts
Hollywood Kickers	14	8	2	4	21	13	28
F.C. Seattle Storm	14	6	6	2	20	19	20
F.C. Portland	14	6	6	2	19	22	20
L.A. Heat	14	4	5	5	15	14	17
San Diego Nomads	14	4	6	4	18	20	16
San Jose Earthquakes	14	3	7	4	23	32	13
Edmonton Brick Men	14	3	8	3	18	28	12

1985 WESTERN SOCCER ALLIANCE CHALLENGE SERIES

	GP	W	L		GF	GA	Pts
San Jose Earthquakes	7	4	2	1	10	9	13
F.C. Seattle	7	3	3	1	16	11	10
Victoria Riptides	7	3	3	1	13	13	10
F.C. Portland	7	1	4	2	8	16	5





2010 USL Second Division Honors MVP: Scoring Champion: Goal Scoring Champion: Assist Leader:

GAA Champion: Rookie of the Year: Goalkeeper of the Year: Defender of the Year: Coach of the Year: Executive of the Year Organization of the Year:

2009 USL Second Division Honors MVP: Scoring Champion: Goal Scoring Champion: Matthew Delicate Assist Leader: GAA Champion Rookie of the Year

Goalkeeper of the Year: Defender of the Year: Coach of the Year: Executive of the Year: Organization of the Year 2008 USL Second Division Honors

MVP: Scoring Champion: Goal Scoring Champion: Assist Leader: GAA Champion: Rookie of the Year: Goalkeeper of the Year: Defender of the Year: Coach of the Year: Executive of the Year: Organization of the Year:

2007 USL Second Division Honors MVP: Scoring Champion: Goal Scoring Champion: Assist Leader: GAA Champion: Rookie of the Year: Goalkeeper of the Year: Defender of the Year: Coach of the Year: Executive of the Year: Organization of the Year:

2006 USL Second Division Honors MVP-Scoring Champion: Goal Scoring Champion: Assist Leader: Goalkeeper of the Year: Rookie of the Year: Defender of the Year: Coach of the Year: Executive of the Year: Organization of the Year: 2005 USL Second Division League Honors

MVP-Scoring Champion: Goal Scoring Champion: Assist Leader: Goalkeeper of the Year: Rookie of the Year: Defender of the Year: Coach of the Year: Executive of the Year: Organization of the Year: 2004 USL Pro Soccer League Honors

MVP: Jacob Coggins Scoring Champion: Jacob Coggins Goal Scoring Champion: Jacob Coggins Jacob Coggins Assist Leader: Dustin Swinehart

Goalkeeper of the Year: Rookie of the Year: Defender of the Year: Coach of the Year: Executive of the Year: Organization of the Year:

Lamar Neagle Lamar Neagle Lamar Neagle Mike Burke Tom Heinemann Ronnie Pascale Jeremy Deighton Hunter Gilstrap

Shintaro Harada

Mike Anhaeuser

Shelley Sowers Jamie Watson Jamie Watson Kenny Bundy Chase Harrison Tiyi Shipalane Ronnie Pascale Yomby William David Irving Pete Medd

Dustin Swinehart Dustin Swinehart Dustin Swinehart Mike Burke Eric Reed Stanley Nyazamba Terry Boss Mark Schulte Mark Steffens Tom Enastrom

Chris Carrieri

Ronnie Pascale

Nowaf Jaman

Gary Sullivan

Tom Engstrom

Jacob Coggins

Jacob Coggins

Jacob Coggins

Chris McClellan

Chad Severs

Josh Rife

Rill Recher

Rick Andre

Chad Sackett

Tim Karalexis

Mark Steffens

Tom Enastrom

Said Ali

Neil Krause

Jon Pickup

Mike Burke Jacob Coggins Jacob Coggins Mike Burke Hunter Gilstrap Stephen Astwood Ronnie Pascale Mark Schulte Martin Rennie Mark Geissbauer Richmond

Robert Ssejjemba Robert Ssejjemba Robert Ssejjemba Cincinnati Charlotte Richmond

> Charlotte Charlotte Charlotte Western Mass Charlotte Harrisburg Charlotte Harrisburg Western Mass Harrisburg

Charlotte Charlotte Charlotte Charlotte Charlotte Utah Pittsburgh Wilmington Charlotte Charlotte Charlotte

2003 USL Pro Select League Honors Charleston MVP-Charleston Scoring Champion: Charleston Richmond Assist Leader: Charleston Richmond Rookie of the Year: Pittsburgh Defender of the Year: Pittsburgh Coach of the Year: Pittsburgh Executive of the Year: Charleston Organization of the Year: Richmond

Wilmington Wilmington Richmond Wilmington Harrisburg Harrisburg Richmond Richmond Wilmington Baltimore Richmond

Charleston

Charlotte Charlotte Charlotte Richmond Cleveland Richmond Charlotte Cleveland Charlotte Charlotte Cleveland

Richmond Charlotte Charlotte Richmond Cleveland Bermuda Richmond Cleveland Cleveland Cleveland

Richmond Richmond Richmond Richmond Richmond Cincinnati Long Island

Goal Scoring Champion: Goalkeeper of the Year:

2002 D3 Pro League Honors MVP: Scoring Champion: Goal Scoring Champion: Assist Leader Goalkeeper of the Year: Rookie of the Year: Defender of the Year: Coach of the Year Executive of the Year: Organization of the Year:

2001 D3 Pro League Honors MVP-Scoring Champion: Goal Scoring Champion: Assist Leaders: GAA Champion: Goalkeener of the Year Rookie of the Year: Defender of the Year: Coach of the Year: Executive of the Year: Organization of the Year: 2000 D3 Pro League Honors

MVP-Scoring Champion: Goal Scoring Champion: Assist Leader: Goalkeeper of the Year: Rookie of the Year Defender of the Year: Coach of the Year: Executive of the Year: Organization of the Year:

1999 D3 Pro League Honors MVP: Scoring Champion: Goal Scoring Champion: Assist Leader: Goalkeeper of the Year: Rookie of the Year: Defender of the Year-Coach of the Year: Executive of the Year: Organization of the Year: 1998 D3 Pro League Honors

Goal Scoring Champion: Luis Orrellana, 15 Assist Leader: Goalkeeper of the Year: Rookie of the Year:

Defender of the Year:

Coach of the Year:

Scoring Champion:

1997 D3 Pro League Honors MVP: Scoring Champion: Goal Scoring Champion: Assist Leader: Goalkeeper of the Year: Rookie of the Year: Defender of the Year: Coach of the Year:

1996 Pro League Honors MVP: Scoring Champion: Goal Scoring Champion: Assist Leader:

Western Mass Rob Jachym Western Mass Rob Jachym Rob Jachym Western Mass James Proctor Western Mass Chad Sackett Utah Anthony Bussard California David Palmer Carolina Joe Brown Carolina Derek Yerdon Wilmington Wilmington

Julio-Cesar Dos Santos New Jersey Julio Cesar Dos Santos New Jersey Julio Cesar Dos Santos New Jersey James Proctor Western Mass Nathan Kipp Carolina Carlos Sousa Connecticut Steve Danbusky Connecticut Chris Agnello Utah Joe Brown Carolina Wilmington

Fadi Afash Utah Mark Manganello Rhode Island Fadi Afash Utah BJ McNicol Utah Walter Valesky Wilmington .I.I Wozniak Stanislaus Manuel Brasil Stanislaus Stanislaus Luciano Faccilongo Steve Nicol Boston Rick Andre Western Mass Wilmington

Julio-Cesar Dos Santos New Jersey Julio-Cesar Dos Santos New Jersey Julio-Cesar Dos Santos New Jersey Harold Calvo Arizona Joe Munoz Chico

Matt Nelson Cape Cod Fadi Afash Stanislaus Adolfo Ovalle Utah Robert McCourt New Jersey Tom Engstrom Charlotte Utah

Luis Orrellana Chico Luis Orrellana, 56 Chico Luis Orrellana, 24 Chico Gabriel Gentile, 13 Texas Christopher Lewis Wilmington Brandon Hearron Chico Tove Oshonivi Roanoke Paul 'Archie' Movlan Reading Shawn Kowalewski Wilmington Western Mass

Luis Orrellana Chico Luis Orrellana, 39 Chico Michael Butler 39 Western Mass Chico Michael Butler, 15 Western Mass Virgil Stevens, 15 Tulsa Gabe Jones, 12 Austin Daniel Britton Roanoke Michael Butler Western Mass Lovelace Ackah Chicago

Arizona

Orrett Prendergast Florida Orrett Prendergast, 61 Florida Orrett Prendergast, 29 Florida Luis Orellana, 15 Chico J.J. Wozniak San Francisco Gabe Eastman Stanislaus Omid Namazi New Jersey Tom Simpson San Francisco

Mate Kozul

Craig Beeson Everett Philbert Jones, 46 Charlotte Patrick Olalere, 20 Charleston James DeDeus, 15 New Hampshire



Goalkeeper of the Year: Rookie of the Year: Coach of the Year: Organization of the Year

Goal Scoring Champion:

Goalkeeper of the Year:

Organization of the Year:

Scoring Champion:

Rookie of the Year:

Coach of the Year:

Assist Leader

MVP:

Chris Carmiento Juan Sastoque Alan Dicks

1996 Select League Honors

Dan Stebbins Dan Stebbins Dan Stebbins Oswaldo Ortiz Scott Garlick Luis Murillo Alan Dicks

Hawaii Dallas/Ft Worth Carolina Reading

> Milwaukee Milwaukee Milwaukee Tampa Bay Carolina Tampa Bay Carolina

Minnesota

М

M

1995 Pro League Honors

Scoring Champion: Goal Scoring Champion: Assist Leader: Goalkeeper of the Year: Rookie of the Year: Coach of the Year:

Harrisburg

Harrisburg

Harrisburg

Charlotte

Cleveland

Richmond

Cincinnati Western Mass

Giovanni Savarese Flavio Ferri Flavio Ferri Wane Lobring

.lim Adams

Buzz Lagos

Dustin Swinehart

Junior

Long Island San Antonio San Antonio Louisville Columbus Tampa Bay Minnesota

Charlotte

2010 USL-2 All-League First Team Hunter Gilstrap Dustin Bixler Pittsburgh Harrisburg D Gareth Evans Real Maryland DDD Shintaro Harada Yomby William Pittsburgh Richmond M Alioune Gueye Charleston M Jorge Herrera M Luke Vercollone Charlotte Richmond F Matt Delicate Richmond Tom Heinemann Lamar Neagle Charleston Charleston

2010 USL-2 All-League Second Team G Brian Levey Real Mary D Anthony Calvano D Greg Dalby Charlotte D Sascha Gorres Richmond Real Maryland Harrisburg D David Hertel Richmond Michael Burke M Rudolph Mayard Charleston M Jason Pelletier Harrisburg M Darren Toby Charlotte Jeremy Deighton Chad Severs Pittsburgh Pittsburgh

2009 USL-2 All-League First Team

G Ronnie Pascale Richmond Dustin Bixler Harrisburg John Borraio Maryland Shintaro Harada Yomby William Kenny Bundy Mike Burke DDM Baltimore Richmond Wilmington M M M Richmond Jorge Herrera Tiyi Shipalane Charlotte F Matthew Delicate Richmond Jamie Watson Wilmington

2009 USL-2 All-League Second Team

Chase Harrison Harrisburg Colin Falvey Sascha Gorres Wilmington Richmond D M M Andrew Marshall Baltimore Pittsburgh Justin Evans Jamie Franks Wilmington M Amaury Nunes Charlotte Baltimore Val Teixeira Almir Barbosa FFF Damico Coddington Bermuda Chad Severs

2008 USL-2 All-League First Team

Terry Boss Brady Bryant Sascha Gorres GDD Charlotte Charlotte Richmond Mark Schulte D D M Cleveland Charlotte Steve Shak Mike Burke Richmond M F F Floyd Franks Shintaro Harada Baltimore Jorge Herrera Boyzzz Khumalo Charlotte Pittsburgh Dustin Swinehart

2008 USL-2 All-League Second Team

GDD Ronnie Pascale Richmond Dustin Bixler Trevor McEachron Harrisburg Richmond D Federico Molinari Western Mass Dame Walters Trev Alexander Wilmington Wilmington M Justin Evans Pittsburgh Matthew Mbuta Baltimore Gary Brooks Baltimore Sallieu Bundu Cleveland Jeff Deren Western Mass

2007 USL-2 All-League First Team

Richmond Ronnie Pascale Nelson Akwari Charlotte Mark Schulte

Jay Willis Mike Burke Matthew Mbuta Western Mass Richmond CP Baltimore Adam Moffat Matt Watson Cleveland Richmond Steven Astwood Bermuda Gary Brooks CP Baltimore Jacob Coggins Charlotte 2007 USL-2 All-League Second Team

Matt Nelson GDD Harrisburg James Greenslit New Hampshire CP Baltimore

Shintaro Harada D D M Michael Lookingland Ashleigh Townsend Maciel Everson M M M Mo Oduor Brian Ombiji Steve Shak Nigel Codrington Robert Ssejjemba

2006 USL-2 All-League First Team

Ronnie Pascale Marc Hubbard Richmond GDD New Hampshire Derek Smith Cincinnati Gary Sullivan Mike Burke Long Island D M M M Richmond Sascha Gorres Richmond Everson Maciel Western Mass Dustin Swinehart Chris Bagley Charlotte Wilmington Almir Barbosa New Hampshire Robbert Ssejjemba Richmond

2006 USL-2 All-League Second Team

G Jordan James Cody Bragg Cincinnati Pittsburgh n Kevin Nylen Wilmington Charlotte Cincinnati Josh Rife Josh Barton M Chris Carrieri Richmond George Corrie Greg Schroeder Wilmington Charlotte Charlotte F Jacob Coggins David Flav Pittsburgh Western Mass Omar McFarlane

2005 USL-2 All-League First Team

Chris McClellan Shane Crawford Charlotte Harrisburg Josh Rife Charlotte Derek Smith Gary Sullivan Cincinnati Long Island Western Mass Everson Maciel Derek Popovich M M M Wilmington Dustin Swinehart Charlotte Jacob Coggins Charlotte Sumed Ibrahim Rigels Qosa Harrisburg Western Mass

2005 USL-2 All-League Second Team

G Paul Grafer Brandon Curran Nathan Salsi Long Island New Hampshire Pittsburgh D Tiest Sondaal Matt Chulis Cincinnati Long Island Jack Cummings Ishmael Mintah David Schofield M M M Cincinnati Charlotte Harrishurg James Gledhill Wilmington Rvan Miller Wilmington Chad Severs

2004 PSL All-League First Team

Chad Sackett Utah Tim Karalexis Nathan Salsi Wilmington DDDM Pittsburgh Tiest Sondaal Pittsburgh Richard Fleming New Hampshire Everson Maciel Western Mass Harrisburg

Said Ali Jacob Coggins Pittsburgh Charlotte Biorn Hansen New Hampshire

2004 PSL All-League Second Team Chris Robinson ittsburgh n Wilmer Cabrera Long Island Trevor Persson Josh Rife Utah Charlotte

Kenny Bundy Carlo Espinosa Wilmington M Long Island Alejandro Gutierrez Utah Alex Tobon-Villa Westchester М David Flavius Herculez Gomez Pittsburgh San Diego

F Evaud Thompson Westchester

2003 PSL All-League Chad Sackett Tim Karalexis Utah n Wilmington Carolina Westchester David Palme Danny Parkin Steve Armas Carolina Georges Haba Wojtek Krakowiak M New York New Jersev M Eric Puls Reading Julio-Cesar Dos Santos New York F

Long Island Rob Jachym Western Mass

2002 USL PRO Select League All-League Nathan Kipp Tyler Hughes Shalrie Joseph Adolfo Ovalle Carolina Wilmington New York Utah Steve Danbusky Majik Agu Johnnie Keen Connecticut D M M South Jersey Wilmington James Proctor Western Mass M F Jair Ribeiro Connecticut Julio-Cesar Dos Santos New Jersey

San Diego

Herculez Gomez Anthony Maher Wilmington

F

2001 D3 PRO League All-League Stanislaus JJ Wozniak Luciano Faccilongo New Jersey Stanislaus Gabe Eastman ח Steve Nicol Boston M Manuel Brasil Teofilo Cubillas Wilmington Joe Munoz Chico Rhode Island M F Manuel Brito Fadi Afash Lltah Rhode Island Mark Manganello Ron Murphy New Hampshire

2000 D3 PRO League All-League

Matt Nelson Cape Cod Adolfo Ovalle Utah Kyle Fletcher Western Mass Luciano Faccilongo New Jersey Joe Munoz Eric Puls Chico Reading M Dustin Swinehart Julio-Cesar Dos Santos Charlotte New Jersey Rhode Island F Jonathan Sogbie Jose Espindola Carolina Fadi Afash Stanislaus

1999 D3 PRO League All-League First Team

Christopher Lewis Wilmington Reading Western Mass Ian Hennessy Paul Kelly Toye Oshiniyi Roanoke D M Joel Ogbunamiri Ryan Leib New Hampshire Charlotte M M F Harold Calvo Arizona Eric Puls Rvan Walker Reading Wilmington Rob Jachym Western Mass Luis Orellana Chico



1999 D3 PRO League All-League Second Team

G	Brandon Hearron	Chico
D	Marc Madeley	Austin
D	Paul Zgalich *	South Jersey
D	Joe Stuart	Chico
D	Ted Gillen	New Jersey
M	Marlon Burgess	South Carolina
M	Gabriel Gentile	Texas
M	Matthew Miles	South Jersey
F	Dustin Swinehart	Charlotte
F	Julio-Cesar Dos Santos	New Jersey
F	Edgar Hernandez	Texas

199	8 D3 PRO League All-Leag	que First Team
G	Daniel Britton	Roanoke
D		Chicago
	Ted Gillen	New Jersey
D	David Gouldstone	Central Jerse
M	Gabe Jones	Austin
M	Jeff Johnson	Myrtle Beach
M	Paulo Dos Santos	Rhode Island
M	Mark Phillips	Indiana
F F	Virgil Stevens	Tulsa
F	Michael Butler	Western Mass
F	Luis Orellana	Chico

1998 D3 PRO League All-League Second Team 1998 D3 PRO League All-League First Team

G	Paul Royal	South Jersey						
D	Danny Mack	Stanislaus						
D	Michael Richardson	Chicago						
D	Joe Stuart	Chico						
M	Don Gaillard	Arizona						
M	Simon Cotton	Delaware						
M	Amarildo Oliviera	Rockford						
M	Bruce Lyn	Miami						
F	Chad Jámes	Cleveland						
F	Joe Carver	Chicago						
F	Phil Karn	Reading1999 D3						
PR	PRO League All-League Second Team							
G	Brandon Hearron	Chico						

G	Brandon Hearron	Chico
D	Marc Madeley	Austin
D	Paul Zgalich *	South Jersey
D	Joe Stuart	Chico
D	Ted Gillen	New Jersey
M	Marlon Burgess	South Carólina
M	Gabriel Gentile	Texas
M	Matthew Miles	South Jersey
F	Dustin Swinehart	Charlotte
F F F	Julio-Cesar Dos Santos	New Jersey
F	Edgar Hernandez	Texas
	•	

G	Daniel Britton	Roanoke
D	Lovelace Ackah	Chicago
D	Ted Gillen	New Jersey
D	David Gouldstone	Central Jersey
M	Gabe Jones	Austin
M	Jeff Johnson	Myrtle Beach
M	Paulo Dos Santos	Rhode Island
M	Mark Phillips	Indiana
F	Virgil Stevens	Tulsa
F	Michael Butler	Western Mass
F	Luis Orellana	Chico

99	8 D3 PRO League All-Leag	ue Second Tea
3	Paul Royal	South Jersey
3	Danny Mack	Stanislaus
)	Michael Richardson	Chicago
)	Joe Stuart	Chico
Л	Don Gaillard	Arizona
Л	Simon Cotton	Delaware
Л	Amarildo Oliviera	Rockford
Λ	Bruce Lyn	Miami
	Chad Jámes	Cleveland
	Joe Carver	Chicago
	Phil Karn	Reading

2010 SECOND DIVISION STANDINGS

Charleston Battery Richmond Kickers Pittsburgh Riverhounds	Pts 38 33 29	GP 20 20 20	W 11 9 7	L 4 5	T 5 6 8 7	GF 35 25 25	GA 25 20 20
Charlotte Eagles	22	20	5	8	7	23	30
Harrisburg City Islanders	19	20	4	9	7	21	30
Real Maryland Monarchs	18	20	3	8	9	16	22

2010 PLAYOFF5

Semifinal Richmond 1 :: 3 Charlotte

USL Second Division Final

Charleston 2 :: 1 Richmond CHA: Lamar Neagle (Tom Heinemann) 26 CHA: Ian Fuller (Tom Heinemann) 52 RIC: Edson Elcock (Sacha Gorres) 73

2010 SCORING LEADERS

Ran	k Points	GP	Player Name	Team
1	25	19	Neagle, Lamar	Charleston
2	24	19	Delicâte, Matthew	Richmond
3	19	20	Heinemann, Tom	Charleston
4	14	18	Herrera, Jorge	Charlotte
	14	18	Severs, Chad	Pittsburgh
6	12	18	Hotchkin, David	Harrisburg
7	11	19	Elcock, Edson	Richmond
8	10	11	Ogunseye, Debola	Charlotte
	10	13	Deighton, Jeremy	Pittsburgh
	10	16	Mayard, Pierre Rudolph	Charleston
	10	18	Weekes, Alex	Pittsburgh
	10	20	Gray, Thomas	Pittsburgh
13	9	19	Hunter, Benjamin	Real Maryland
14	7	13	Nunes, Amaury	Charleston
	7	14	Kouadio-Tobey, Lee	Pittsburgh
	7	19	Burke, Michael	Richmond
	7	20	Bloes, Geoffrey	Harrisburg
18	6	12	Darville, Jamie	Real Maryland
	6	16	Zaher, Michael	Charleston
	6	19	Sheanon, William	Harrisburg

2010 ASSIST LEADERS

Rank	Assists	GP	Player Name	Team
1	5	19	Burke, Michael	Richmond
	5	20	Heinemann, Tom	Charleston
3	4	16	Zaher, Michael	Charleston
	4	20	Gray, Thomas	Pittsburgh
5	3	12	Kasiguran, Kai	Harrisburg
	3	14	Kouadio-Tobey, Lee	Pittsburgh
	3	18	Baker, Matt	Pittsburgh
	3	19	Paterson, Nicholas	Real Maryland
	3	20	Bloes, Geoffrey	Harrisburg
	3	20	Gorres Sascha	Richmond

2010 GOAL SCORING LEADERS

Rank	Goals	GP	Player Name	Team
1	12	19	Neagle, Lamar	Charleston
2	11	19	Delicâte, Matthew	Richmond
3	7	20	Heinemann, Tom	Charleston
4	6	18	Herrera, Jorge	Charlotte
	6	18	Severs, Chad	Pittsburgh
6	5	11	Ogunseye, Debola	Charlotte
	5	13	Deighton, Jeremy	Pittsburgh
	5	16	Mayard, Pierre Rudolph	Charleston
	5	18	Hotchkin, David	Harrisburg
	5	19	Elcock, Edson	Richmond

2010 GOALKEEPING LEADERS

Rank	GAAs	GP	Player Name	Team
1	0.882	17	Pascale, Ronnie	Richmond
2	1.000	18	Gilstrap, Richard	Pittsburgh
3	1.055	18	Levey, Brian	Real Maryland
4.	1.250	8	Waller, Corbin	Charlotte
5	1.307	15	Melia, Timothy	Charleston

^{*}Minimum 720 minutes played

2009 SECOND DIVISION STANDINGS

	Pts	GP	w	L	т	GF	GA
Wilmington Hammerheads	39	20	12	5	3	42	24
Richmond Kickers	39	20	11	3	6	39	18
Harrisburg City Islanders	31	20	9	7	4	31	23
Charlotte Eagles	31	20	8	5	7	40	28
Real Maryland Monarchs	26	20	8	10	2	22	31
Crystal Palace Baltimore	23	20	6	9	5	16	20
Western Mass Pioneers	23	20	6	9	5	21	34
Pittsburgh Riverhounds	22	20	6	10	4	18	27
Bermuda Hogges	16	20	4	12	4	19	43

2009 PLAYOFFS

First Round Real Maryland 1 :: 3 Charlotte

Semifinals August 22

Harrisburg 0 :: OT :: 1 Richmond Charlotte 1 :: 0 Wilmington USL Second Division Championship

Charlotte 1 :: 3 Richmond CHA: Diego Martins (Darren

Toby) 14 RIC: Edson Elcock (David Bulow) 63 RIC: John DiRaimondo 83 RIC: David Bulow (penalty) 86

2009 SCORING LEADERS

Rank	Points	GP	Player Name	Team
1	30	16	Watson, Jamie	Wilmington
2	28	20	Delicâte, Matthew	Richmond
3	20	12	Nunes, Amaury	Charlotte
4	19	19	Barbosa, Almir	Western Mass
	19	19	Severs, Chad	Harrisburg
6	18	18	Shipalane, Tiyiselani	Harrisburg
	18	19	Bulow, David	Richmond
	18	19	Herrera, Jorge	Charlotte
9	17	20	Bundy, Kenneth	Wilmington
	17	20	Swinehart, Dustin	Charlotte
11	15	14	Brooks, Gary	Maryland
12	14	18	Martins, Diego	Charlotte
13	13	15	Jerome, Randolph	Pittsburgh
	13	18	Burke, Michael	Richmond
15	12	18	Noviello, Jyler	Wilmington
16	11	20	Fisher, Stephen	Harrisburg
17	10	12	Hufstader, Philip	Wilmington
	10	18	Pelletier, Jason	Harrisburg
	10	18	Teixeira, Valdemar	Baltimore
20	9		Two players tied	

2009 GOAL SCORING LEADERS

				_
Rank	Goals	GP	Player Name	Team
1	13	20	Delicâte, Matthew	Richmond
2	12	16	Watson, Jamie	Wilmington
3	9	12	Nunes, Amaury	Charlotte
	9	19	Barbosa, Almir	Western Mass
	9	19	Bulow, David	Richmond
	9	19	Severs, Chad	Harrisburg
7	7	20	Swinehart, Dustin	Charlotte
8	6		Five players tied	

2009 ASSIST LEADERS

Rank	Assists	GP	Player Name	Team
1	9	20	Bundy, Kenneth	Wilmington
2	7	18	Burke, Michael	Richmond
3	6	16	Watson, Jamie	Wilmington
	6	18	Martins, Diego	Charlotte
	6	18	Shipalane, Tiyiselani	Harrisburg
	6	19	Herrera, Jorge	Charlotte
7	5	12	Klukowski, Yan	Western Mass
	5	17	Gorres, Sascha	Richmond
	5	20	Fisher, Stephen	Harrisburg
10	4		Two players tied	

2009 GOALKEEPING LEADERS

Rank	GAAs	GP	Player Name	Team
1	0.812	16	Harrison, Chase	Harrisburg
2	0.900	20	Pascale, Ronnie	Richmond
3	1.000	10	Ceus, Steward	Charlotte
	1.000	10	Thorpe, James	Western Mass
5	1.018	20	Rowland, Brian	Baltimore
6	1.279	16	Waltman, Danny	Pittsburgh
7	1.371	13	Sattler, Daryl	Wilmington
8	1.461	13	Kern, Dave	Maryland
9	2.331	11	Williams, Jason	Bermuda
*Minir	num 900	minu	ites played	





2008 USL SECOND DIVISION STANDINGS

	Pts	GP	w	L	Т	GF	GA
Charlotte Eagles	44	20	13	2	5	45	15
Richmond Kickers	44	20	14	4	2	48	20
Cleveland City Stars	37	20	10	3	7	33	16
Crystal Palace Baltimore	34	20	11	8	1	30	30
Harrisburg City Islanders	31	20	7	3	10	33	20
Western Mass Pioneers*	20	20	5	9	6	19	29
Wilmington Hammerheads	19	20	4	9	7	32	33
Pittsburgh Riverhounds	18	20	4	10	6	25	37
Bermuda Hogges	17	20	5	13	2	21	50
Real Maryland Monarchs*	10	20	3	15	2	15	51

^{* 1} point deduction for use of ineligible player

2008 PLAYOFF5

First Round August 13

Harrisburg (6) 2 :: PK :: 2 (7) Baltimore Western Mass 2 .. 4 Cleveland

Semifinals August 16

Baltimore 1 :: 2 Charlotte Cleveland 1 :: OT :: 0 Richmond

USL Second Division Championship August 23

Charlotte 1 :: 2 Cleveland

2007 SECOND DIVISION STANDINGS

	Pts	GP	w	L	Т	GF	GA
Richmond Kickers	41	20	12	3	5	37	15
Cleveland City Stars	39	20	10	1	9	31	14
Harrisburg City Islanders	38	20	11	4	5	26	15
Charlotte Eagles	35	20	11	7	2	40	29
Crystal Palace Baltimore	32	20	9	6	5	27	20
Western Mass Pioneers	27	20	7	7	6	25	26
Wilmington Hammerheads	19	20	4	9	7	22	30
Cincinnati Kings	17	20	4	11	5	29	41
New Hampshire Phantoms *	13	20	3	12	5	16	34
Bermuda Hogges	12	20	3	14	3	16	45
* 1 point deduction for use of ineligible p	layer						

2007 PLAYOFFS

Semifinals August 18

Charlotte 1 :: OT :: 2 Richmond

Harrisburg 1 :: OT :: 0 Cleveland

USL Second Division Championship August 25

Harrisburg (8) 1 :: PK :: 1 (7) Richmond HAR: Brian Ombiji (David Schofield) 45 RIC: Ricky Schramm (Mike Burke) 75

2006 SECOND DIVISION STANDINGS

	Pts	GP	w	L	Т	GF	GΑ
Richmond Kickers	43	20	13	3	4	50	20
Charlotte Eagles	32	20	8	4	8	29	27
Pittsburgh Riverhounds	30	20	8	6	6	27	20
Cincinnati Kings	30	20	9	8	3	28	27
New Hampshire Phantoms*	27	20	9	10	1	27	43
Western Mass Pioneers	27	20	8	9	3	31	28
Harrisburg City Islanders	27	20	8	9	3	34	35
Wilmington Hammerheads	19	20	4	9	7	30	31
Long Island Rough Riders	14	20	3	12	5	15	40

^{* 1} point deduction for use of ineligible player

2006 PLAYOFF5

Semifinals August 18 & 19

Charlotte 4 :: 0 Pittsburgh Pittsburgh 1 :: 2 Charlotte Agg: Charlotte 6 :: 1 Pittsburgh

August 18 & 20

Cincinnati 1 :: 2 Richmond Richmond 0 :: 0 Cincinnati Agg: Richmond 2 :: 1 Cincinnati

USL Second Division Championship

August 26

Charlotte 1 :: 2 Richmond RIC: Ssejjemba (pen.) 9 RIC: Carrieri (Knight) 34 CHA: Spencer 90

2005 SECOND DIVISION STANDINGS

	Pts	GP	w	L	Т	GF	GA
Western Mass Pioneers	43	20	13	3	4	41	22
Charlotte Eagles	41	20	13	5	2	44	20
Harrisburg City Islanders	41	20	12	3	5	43	24
Wilmington Hammerheads	38	20	12	6	2	45	23
Cincinnati Kings	26	20	7	8	5	28	23
Long Island Rough Riders	21	20	7	13	0	29	42
Pittsburgh Riverhounds	21	20	6	11	3	32	25
New Hampshire Phantoms	21	20	6	11	3	29	38
Northern Virginia Royals	6	20	2	18	0	16	90
- 1							

2005 PLAYOFFS

Semifinals August 18 & 20

Charlotte 0 :: 1 Harrisburg Harrisburg 1 :: 2 Charlotte OT: Harrisburg 0 :: 2 Charlotte Agg: Harrisburg 2 :: OT :: 4 Charlotte

August 17 & 20

Western Mass 0 :: 1 Wilmington Wilmington 1 :: 3 Western Mass Agg: Wilmington 2 :: 3 Western Mass

USL Second Division Championship August 27

Charlotte 2 :: 2 Western Mass CHA: Coggins (Long) 2 WM: McFarlane 43 WM: Fernandes 46 CHA: Meek 90 Charlotte win penalties 5-4



2004 PRO SOCCER LEAGUE STANDING

Atlantic Division	Pts	GP	W	L	T	GF	GA
Pittsburgh Riverhounds	52	20	17	2	1	48	17
Harrisburg City Islanders	33	20	10	7	3	40	25
Long Island Rough Riders	25	20	8	11	1	31	43
Northern Division New Hampshire Phantoms Westchester Flames Western Mass Pioneers	Pts 31 27 26	GP 20 20 20	W 10 8 8	L 9 9	T 1 3 2	GF 46 38 34	GA 33 43 34
Southern Division	Pts	GP	W	L	T	GF	GA
Charlotte Eagles	44	20	14	4	2	53	19
Wilmington Hammerheads	33	19	10	6	3	32	20
Northern Virginia Royals*	6	19	3	16	0	18	64
Western Division	Pts	GP	W	L	T	GF	GA
Utah Blitzz	36	20	11	6	3	39	16
San Diego Gauchos	29	20	9	9	2	26	41
California Gold*^	5	20	2	13	5	18	46

^{* 3} point deduction for use of ineligible player. ^ 3 point deduction for forfeit

2004 PRO SOCCER LEAGUE PLAYOFFS

Southern Division Final Charlotte 2 :: 2 Wilmington
Wilmington 2 :: 3 Charlotte
(Charlotte wins series 5-4 on aggregate)

Western Division Final San Diego 0 :: 1 Utah

Atlantic Division Final
Pittsburgh 4:: 0 Harrisburg
Harrisburg 1:: 3 Pittsburgh
(Pittsburgh wins series 7-1 on aggregate)

Nothern Division Final

New Hampshire only qualified team

League Semifinals Pittsburgh 0 :: 1 Utah New Hampshire 0 :: 1 Charlotte

PSL Championship Saturday, September 4, 2004

Utah (5) 2 :: (PK) :: 2 (4) Charlotte

2003 PRO SOCCER LEAGUE STANDING

Northern Region New Hampshire Phantoms Westchester Flames Western Mass Pioneers	Pts 35 33 25	GP 20 20 20	W 11 11 8	L 7 9 11	T 2 0 1	GF 32 36 43	GA 22 40 35
Atlantic Region Long Island Rough Riders New Jersey Stallions New York Freedoms^ Reading Rage	42 29 29 15	20 20 20 20	13 9 8 5	4 9 6 15	3 2 6 0	41 36 30 24	21 32 28 59
Southern Region Carolina Dynamo Wilmington Hammerheads Northern Virginia Royals^	46 36 18	20 20 20	14 11 6	2 6 13	4 3 1	45 43 20	16 23 34
Western Region Utah Blitzz California Gold San Diego Gauchos	39 36 10	20 20 20	12 11 3	5 6 16	3 3 1	46 39 19	20 30 49

[^] denotes point deducted for use of inelligible player

2003 PRO SOCCER LEAGUE PLAYOFFS

Southern Region Carolina 1 :: 1 Wilmington
Wilmington 2 :: 0 Carolina
(Wilmington wins series 3-1 on aggregate)

Western Region California 0 :: 1 Utah

Atlantic Region New Hampshire 0 :: 3 Westchester Westchester 2 :: 3 New Hampshire (Westchester wins series 5-3 on aggregate)

Nothern Region New Hampshire 0 :: 3 Westchester Westchester 2 :: 3 New Hampshire (Westchester wins series 5-3 on aggregate)

League Semifinals New Jersey (0) 3 :: PK :: 3 (3) Westchester Wilmington 2 :: 1 Utah

USL-PSL Championship Saturday, August 23, 2002

Westchester 1: 2OT: 2 Wilmington

2002 D3 PRO LEAGUE STANDING

Atlantic Conference Long Island Rough Riders New York Freedoms New Jersey Stallions South Jersey Barons Reading Rage	Pts 64 58 56 34 15	GP 20 20 20 20 20 20	W 13 13 12 7 3	L 6 7 8 10 16	T 1 0 0 3 1	GF 54 38 44 30 26	GA 26 30 32 40 53	GD 28 8 12 -10 -27	BP 11 6 8 3 2
Nothern Conference Western Mass Pioneers Connecticut Wolves Westchester Flames New Hampshire Phantoms	62 46 34 21	20 20 20 20	14 10 7 4	5 8 10 13	1 2 3 3	44 32 22 20	24 31 29 45	20 1 -7 -25	5 4 3 2
Southern Conference Wilmington Hammerheads Greenville Lions Carolina Dynamo Northern Virginia Royals	69 52 46 15	20 20 20 20	14 11 9 3	4 6 6 17	2 3 5 0	58 43 35 26	25 26 25 67	33 17 10 -41	11 5 5 3
Western Conference Utah Blitzz San Diego Gauchos Arizona Sahuaros California Gold Northern Nevada Aces	74 48 47 40 21	20 20 20 20 20 20	16 10 10 9 5	3 7 7 10 15	1 3 3 1 0	52 38 31 32 26	20 29 30 32 52	32 9 1 0 -26	9 5 4 3 1

Note: Four points for regulation or overtime win, one point for a tie, one bonus point for scoring three or more

goals in a game. *One point deducted for use of ineligible player

2002 D3 PRO LEAGUE PLAYOFFS

Atlantic Conference Conference Final New York (3) 2 @ Long Island 2 (5) (PK)

Northern Conference Conference Final

Western Mass 2 @ Connecticut 0 Connecticut 3 @ Western Mass 2 (Connecticut wins series 5-4 in points)

Southern Conference First Round Carolina 1 @ Greenville 0

Western Conference First Round Arizona 0 @ San Diego 3

Conference Final San Diego 0 @ Utah 1 (OT)

D3 PRO League Semifinals Utah 1 @ Wilmington 3 Connecticut 0 @ Long Island 3

D3 PRO League Championship Saturday, August 24, 2002 Long Island 2 @ Wilmington 1

2001 D3 PRO LEAGUE STANDING

Northern Conference Boston Bulldogs New Jersey Stallions New Hampshire Phantoms Reading Rage Rhode Island Stingrays South Jersey Barons Western Mass Pioneers	GP 18 18 18 18 18 18	W 10 9 8 8 8 6 6	L 6 7 8 8 9 11	T 2 2 2 2 1 1 1	GF 41 26 35 32 34 35 29	GA 26 25 31 33 39 42 36	BP 8 3 7 5 5 5	Pts 50 41 41 39 38 30 29
Southern Conference Wilmington Hammerheads Carolina Dynamo Greenville Lions Northern Virginia Royals	18 18 18 18	11 9 5 1	7 6 10 17	0 3 3 0	39 29 24 8	25 20 30 67	6 5 4 0	50 44 27 4
Western Conference Utah Bilitzz Chico Rooks Stanislaus United Cruisers Arizona Sahuaros* Tucson Fireballs Northern Nevada Aces	18 18 18 18 18	14 11 10 5 5	3 6 7 11 13	1 1 1 2 0 1	59 43 32 25 40 24	22 25 31 39 64 55	11 7 4 4 5 3	68 52 45 25 25 20

Note: Four points for regulation or overtime win, one point for a tie, one bonus point for scoring three or more goals in a game. *One point deducted for use of ineligible player

2001 PRO SOCCER LEAGUE PLAYOFFS

Northern Conference Conference Semifinals Boston 6, Reading 0 New Jersey 4, New Hampshire 2 Conference Final Boston 2, New Jersey 0

Southern Conference Conference Semifinals Greenville 2, Carolina 1 Conference Final Greenville 3 (4), Wilmington 3 (3) (PK)

Western Conference Conference Semifinals Stanislaus 2, Arizona 1 Chico 5, Tucson 1 Conference Final Stanislaus 2, Chico 1

D3 PRO Leage Semifinals Greenville 2, Boston 1 (OT) Utah 3, Stanislaus 0

D3 PRO League Championship @ Salt Lake City, Utah Saturday, September 1, 2000 Utah 1, Greenville 0

2000 D3 PRO LEAGUE STANDING

Northern Conference New Jersey Stallions South Jersey Barons New Hampshire Phantoms Reading Rage Western Mass Pioneers Cape Cod Crusaders Delaware Wizards Rhode Island Stingrays	GP 18 18 18 18 18 18 18	W 14 12 10 9 8 7 5	L 3 6 6 9 8 6 12 11	T 1 0 2 0 2 5 1 2	GF 43 46 30 28 30 29 28 22	GA 21 33 20 29 28 23 46 41	BP 7 9 5 4 4 4 5 2	Pts 64 57 47 40 38 37 26 24
Southern Conference Texas Rattlers Wilmington Hammerheads Charlotte Eagles Carolina Dynamo Houston Hurricanes Roanoke Wrath Northern Virginia Royals Austin Lone Stars	18 18 18 18 18 18 18	14 13 11 9 8 6 6	4 4 4 8 9 11 12 15	0 1 3 1 1 1 0	43 47 47 38 42 24 30 18	29 19 22 31 41 45 53 45	8 7 7 5 9 4 4 2	64 60 54 42 42 29 28 11
Western Conference Chico Rooks Utah Blitzz Tucson Fireballs Stanislaus United Cruisers Riverside County Elite Arizona Sahuaros	18 18 18 18 18	12 11 11 9 7 5	6 4 5 6 10 12	0 3 2 3 1 1	39 34 36 29 35 46	28 20 27 28 32 53	8 7 7 2 5 7	56 54 53 41 34 28

SCHROEUER

2000 PRO SOCCER LEAGUE PLAYOFFS

Northern Conference Conference Semifinals Western Mass 3 @ So. Jersey 2 (OT) Reading 3 @ New Hampshire 2 Conference Final Reading 0 @ Western Mass 4

Southern Conference Conference Semifinals Carolina 4 @ Texas 2 Charlotte 3 @ Wilmington 1 Conference Final Carolina 1 @ Charlotte 4

Western Conference Conference Semifinals Stanislaus United 2 @ Chico 3 (OT) Tucson 0 @ Utah 1 Conference Final Utah 1 @ Chico 0 (OT)

D3 PRO Leage Semifinals New Jersey 1 @ Western Mass 0 Utah 2 @ Charlotte 4

D3 PRO League Championship Saturday, September 9, 2000 New Jersey 0 @ Charlotte 5 Utah 1, Greenville 0



1999 D3 PRO LEAGUE STANDING

Western Conference Pacific Division Chico Arizona California Los Angeles Stanislaus Southwest Division	GP 18 18 18 18 18	W 15 13 13 5 4	L 3 5 5 13	sw 0 0 2 1 3	SL 1 0 0 0 3	GF 53 54 54 32 25	GA 20 30 31 80 47	BP 10 10 11 5 3	Pts 71 62 59 23 16	Hm 8-1 5-4 6-3 2-7 2-7	Aw 7-2 8-1 7-2 3-6 2-7
Texas Austin Tulsa Houston*	18 18 18 18	14 8 7 5	4 10 11 13	1 1 0 1	2 1 0 2	54 42 34 30	21 37 53 58	9 8 6 5	65 39 34 22	7-2 5-4 4-5 3-6	7-2 3-6 3-6 2-7
Atlantic Conference Charlotte Wilmington Carolina Northern Virginia South Carolina Roanoke Myrtle Beach Eastern Shore	18 18 18 18 18 18 18	14 14 12 10 9 10 4 2	4 4 6 8 9 8 14 16	1 1 1 0 0 2 0	0 0 0 1 1 0 1	43 44 43 33 42 37 27 18	23 17 31 36 28 40 38 81	9 5 8 5 7 7 3 2	63 59 54 46 44 43 20 8	8-1 8-3 6-3 6-3 6-3 2-7 1-8	6-3 6-3 6-3 4-5 3-6 4-5 2-7 1-8
Northern Conference South Jersey Western Mass New Hampshire New Jersey Reading Cape Cod Delaware Rhode Island North Jersey	18 18 18 18 18 18 18 18	16 14 13 11 10 7 6 5	2 4 5 7 8 11 12 13	1 1 0 3 1 0 0 0	0 0 0 0 0 2 3 3	63 56 48 42 33 33 31 38 42	21 28 27 32 39 29 39 45 55	10 10 10 8 7 5 8 5 6	72 64 62 46 45 35 35 28 28	8-1 8-1 9-1 5-4 3-6 4-5 3-6 4-5 3-6	8-1 6-3 4-4 6-3 7-2 3-6 3-6 1-8 2-7

^{*} Received a three-point deduction for use on an inelligible player

1999 D3 PRO LEAGUE PLAYOFFS

Atlantic Conference **Conference Semifinals** S. Carolina 1 @ No. Virginia 2 (SO) Northern Virginia 0 @ Charlotte 4

Carolina 0 @ Wilmington 1 (OT) Conference Final Wilmington 2 @ Charlotte 3

Northern Conference Conference Semifinals Reading 0 @ Western Mass 4 New Jersey 2 @ New Hampshire 3 Conference Final New Hamp. 0 @ West. Mass 1 (OT)

Western Conference **Conference Semifinals** Arizona 0 @ Chico 1 (SO) Austin 4 @ Texas 8 Conference Final Texas 2 @ Chico 3 (SO)

D3 Pro League Semfinals Chico 1 @ Western Mass 4 South Jersey 3 @ Charlotte 2 (SO)

D3 Pro League National Championship Saturday, September 11, 1999 South Jersey 1 @ Western Mass 2

1998 D3 PRO LEAGUE STANDING									
West Division Arizona Sahuaros Stanislaus County Cruisers Chico Rooks Los Angeles Fireballs San Fernando V Golden Eagles Reno Rattlers	GP 18 18 18 18 18	W 14 13 11 6 5 4	L 4 5 7 12 13	GF 67 51 39 21 29 23	GA 21 25 28 37 51 52	Pts 42 37 31 16 15	0 1 1 1 0 1	SL 0 0 2 1 1	
North Central Division Indiana Blast Chicago Stingers Rockford Raptors Cleveland Caps	18 18 18 18	15 13 10 10	3 5 8	57 37 31 31	24 16 25 25	45 39 28 28	0 0 1 1	0 1 2 0	
South Central Division Austin Lone Stars Texas Toros San Antonio Pumas Houston Hurricanes Tulsa Roughnecks Shreveport-Bossier Lions	18 18 18 18 18	13 13 7 7 7 4	5 5 11 11 11	46 44 26 29 33 24	20 24 38 36 44 50	39 37 21 17 16 6	0 1 0 2 1 0	1 0 0 2 0	
Southeast Division Miami Breakers Orlando Nighthawks Southwest Florida Manatees Pensacola Barracudas Tallahassee Tempest	18 18 18 18	17 12 8 5	1 6 10 13 16	67 62 34 21 12	21 23 57 57 41	51 36 24 13 6	0 0 0 1	0 0 1 1 0	
Mid-Atlantic Division South Jersey Barons New Jersey Stallions Reading Rage Central Jersey Riptide NY Capital District Alleycats	18 18 18 18	12 10 10 11 5	6 8 8 7 13	40 37 33 33 19	20 24 19 19 36	36 30 30 27 15	0 0 0 3 0	2 1 0 1 0	
Northeast Division Rhode Island Stingrays New Hampshire Phantoms Western Mass Pioneers Cape Cod Crusaders Vermont Voltage	18 18 18 18	11 12 10 7 3	7 6 8 11 15	39 36 45 23 15	33 24 34 28 54	33 32 30 21 7	0 2 0 0 1	0 0 1 0	
Atlantic Division Delaware Wizards Myrtle Beach SeaDawgs Charlotte Eagles Roanoke Wrath South Carolina Shamrocks Wilmington Hammerheads Northern Virginia Royals Eastern Shore Sharks	18 18 18 18 18 18 18	14 13 11 10 9 8 6	4 5 7 8 9 10 12 18	43 42 47 36 34 33 28 16	16 26 31 19 32 34 46 90	40 37 31 30 25 24 16 0	1 1 1 0 1 0 1	2 0 1 2 1 0 0	

1998 D3 PRO LEAGUE PLAYOFFS

Northeast Division Quarterfinals Semifinals Austin 1, Arizona 0 Rhode Island 5, Cape Cod 2 New Hampshire 2, Western Mass 1 Final

New Hampshire 3, Rhode Island 2 Mid-Atlantic Division Semifinals

Central Jersey 3, South Jersey 2 (OT) Reading 5, New Jersey 2 Final Central Jersey 3, Reading 0

Atlantic Division First Round Roanoke 5, South Carolina 2

Charlotte 4, Wimington 0 Semifinals Charlotte 8, Myrtle Beach 3 Delaware 3. Roanoke 1 (SO)

Southeast Division Preliminary Orlando 6, Southwest Florida 2

Final Orlando 1. Miami 0

North Central Division Preliminary Chicago 3, Rockford 0 Final Chicago 3, Indiana 0

South Central Division Semifinals Austin 4, Houston 2 Texas 1, San Antonio 0

Final Austin 1, Texas 0 West Division Semifinals

Arizona 3. Los Angeles 0 Stanislaus County 3, Chico 2 Final Arizona 2. Stanislaus County 1

New Hampshire 3, Central Jersey 0 Chicago 1, Delaware 0 Orlando 3, Charlotte 2 (OT)

Semifinals Chicago 2, Orlando 0 New Hampshire 3, Austin 2 (OT) Third Place Orlando 3, Austin 2 Final

Chicago 3, New Hampshire 2 (OT)

1997 D3 PRO LEAGUE STANDING

					_			
West Division	GP	w	L	GF	GA	Pts	sw	SL
San Francisco Bay Seals	18	15	3	41	16	41	2	0
Sacramento Scorpions	18	11	7	39	36	33	ō	ō
Chico Rooks	18	12	6	38	29	30	3	2
San Fernando V Golden Eagles	18	11	7	30	31	29	2	0
Stanislaus County Cruisers	18	8	10	31	27	24	0	3
Arizona Sahuaros	18	7	11	39	40	19	1	1
Hawaii Tsunami	18	7	11	32	29	19	1	3
Reno Rattlers	18	6	12	28	36	18	0	0
Los Angeles Fireballs	18	3	15	22	40	9	0	2
North Central Division								
Chicago Stingers	18	13	5	32	19	37	1	0
Indiana Blast	18	8	10	28	31	22	1	1
Cleveland Caps	18	9	9	28	32	21	3	0
Rockford Raptors	18	8	10	32	33	20	2	2
South Central Division								
Albuquerque Geckos	18	15	3	40	19	41	1	0
Austin Lone Stars	18	12	6	38	28	34	1	Ó
Houston Hurricanes	18	9	9	35	30	27	0	2
Tulsa Roughnecks	18	9	9	36	40	27	0	0
San Antonio Pumas	18	5	13	23	45	15	0	2
Dallas Toros	18	2	16	22	53	6	0	0
South Atlantic Division								
Myrtle Beach SeaDawgs	18	15	3	40	19	43	1	0
South Carolina Shamrocks	18	13	5	37	27	35	2	0
Charlotte Eagles	18	12	6	38	21	32	2	1
Florida Strikers	18	10	8	51	34	30	0	0
Wilmington Hammerheads	18	9	9	25	26	25	1	1
Mobile Revelers	18	4	14	25	54	12	0	0
Daytona Tigers	18	3	15	22	53	9	0	Ó
Mid-Atlantic Division								
Reading Rage	18	14	4	46	22	40	1	0
Philadelphia Freedom	18	11	7	29	22	31	1	Ó
Baltimore Bays	18	8	10	30	34	24	0	2
New Jersey Stallions	18	9	9	25	26	23	2	1
Delaware Wizards	18	7	11	23	32	21	0	2
South Jersey Barons	18	5	13	22	28	13	1	3
Northeast Division								
North Jersey Imperials	18	12	6	39	21	34	1	0
Rhode Island Stingrays	18	11	7	32	25	31	1	1
New Hampshire Phantoms	18	11	7	36	27	29	2	2
Central Jersey Riptide	18	10	8	26	24	26	2	3
Vermont Wanderers	18	7	11	21	39	19	1	1
NY Capital District Alleycats	18	6	12	25	38	18	0	1
Cape Cod Crusaders	18	5	13	19	32	13	1	1

1997 D3 PRO LEAGUE PLAYOFFS

Northeast Division Semifinals Central Jersey 1, North Jersey 0 (SO) New Hampshire 2, Rhode Island 1 (OT) Final New Hampshire 2, Central Jersey 0 Mid-Atlantic Division

Semifinals New Jersey 2, Reading 1 Baltimore 2, Philadelphia 1 Final

Baltimore 3, New Jersey 0
South Atlantic Division

Semifinals Myrtle Beach 5, Florida 1 Charlotte 3, South Carolina 2 Final

Charlotte 4, Myrtle Beach 3 (SO)

North Central Division Preliminary Indiana 3, Cleveland 2

Final Indiana 1, Chicago 0 South Central Division

Semifinals
San Antonio 4, Austin 2
Houston 4, Tulsa 1
Final
Houston 2, San Antonio 0

West Division Semifinals San Francisco Bay 5, San Fernando Valley 0

Chico 6, Sacramento 1 **Final** San Francisco Bay 2, Chico 0

Quarterfinals
San Francisco Bay 3, Houston 0
New Hampshire 1, Baltimore 0 OT
Charlotte 6, Indiana 0

Semifinals Charlotte 4, San Francisco Bay 2 Albuquerque 2, New Hampshire 1 OT

Albuquerque 4, Charlotte 1

Final

1996 SELECT LEAGUE STANDINGS

WESTERN CONFERENCE						
Pacific Division	GP	w	L	GF	GA	PTS
California Jaguars	18	12	6	30	21	34
Sacramento Scorpions	18	11	7	23	22	29
El Paso Patriots	18	10	8	30	24	28
New Mexico Chiles	18	9	9	24	24	27
Reno Rattlers	18	6	12	13	33	8
Central Division						
Milwaukee Rampage	18	13	5	36	19	33
Minnesota Thunder	18	10	8	31	16	30
New Orleans R'boat Gamblers	18	9	9	31	36	23
Ohio Xoggz	18	6	12	29	34	16
Chicago Stingers	18	5	13	29	41	13
EASTERN CONFERENCE						
North Atlantic Division						
Long Island Rough Riders	18	11	7	39	30	33
Richmond Kickers	18	10	8	34	24	28
Connecticut Wolves	18	11	7	37	31	25
Delaware Wizards	18	6	12	20	29	16
Cape Cod Crusaders	18	5	13	24	39	13
New Jersey Stallions	18	2	16	19	52	6
South Atlantic Division						
Carolina Dynamo	18	15	3	37	15	43
South Carolina Shamrocks	18	12	6	42	31	34
Hampton Roads Mariners	18	13	5	32	15	31
Tampa Bay Cyclones	18	10	8	40	32	28
Raleigh Flyers	18	7	11	25	26	21

1996 SELECT LEAGUE PLAYOFFS

North Atlantic	Division	Semifinals
First Round		California 4, Minnesota 2
Delaware 3, Co	nnecticut 2	Richmond 1, Long Island 0
Final	2-1	Final
Long Island 2, I		California 2, Richmond 1 (SO)
South Atlantic	Division	
First Round	0.00.11.00.11.00.00	
Final	s 3, South Carolina 2 (SO)	
	na (1-0 (OT), 0-4, 1-0)	
Central Division	on	
Minnesota 5. N	ow Orleans 1	
Final	ew Offearis 1	
	Milwaukee (3-1, 0-2, 1-0)	
Pacific Divisio	,	
First Round		
Sacramento 2,	El Paso 1 OT	
Final		
California def. S	Sacramento (2-0, 2-1)	
Select Six		
Charleston qua	lified as Pro Champion	
Group A:	Richmond 6, Charleston 1	
	California 3, Charleston 1	
	California 1, Richmond 0	_
Group B:	Minnesota 3, Hampton Roads	3 2

Long Island 1, Minnesota 0 Long Island 3, Hampton Roads 2



1996 D3 PRO LEAGUE STANDING

Western Conference	GP	w	L	GF	GA	PTS
Hawaii Tsunami	16	10	6	31	19	30
Chico Rooks	16	10	6	23	16	28
Everett BigFoot	16	10	6	27	20	24
San Fernando V Golden Eagles	16	10	6	20	22	24
Yakima Reds	16	8	8	29	20	24
Cascade Surge	16	7	9	33	23	21
California Central V Hydras	16	3	13	16	48	9
Central Conference						
Dallas/Fort Worth Toros	16	9	7	33	31	27
Rockford Raptors	16	9	7	34	28	25
Tulsa Roughnecks	16	8	8	38	34	24
Houston Hurricanes	16	5	11	28	43	15
San Antonio Pumas	16	4	12	23	49	8
Northeast Conference						
Central Jersey Riptide	16	13	3	44	24	35
North Jersey Imperials	16	11	5	42	26	33
Rhode Island Stingrays	16	10	6	36	20	30
Reading Rage	16	10	6	39	31	28
Philadelphia Freedom	16	10	6	40	25	26
New Hampshire Phantoms	16	9	7	32	40	25
Baltimore Bays	16	5	11	19	34	15
Albany Alleycats	16	4	12	33	44	12
Worcester Wildfire	16	1	15	19	57	1
South Atlantic Conference						
Charlotte Eagles	16	12	4	49	25	36
Charleston Battery	16	12	4	46	21	34
Wilmington Hammerheads	16	7	9	20	30	19
Washington Mustangs	16	6	10	25	37	18
Mobile Revelers	16	5	11	15	33	11
Chattanooga Express	16	1	15	18	55	3

1996 D3 PRO LEAGUE PLAYOFFS

Conference Playoffs

Northeast Conference Semifinals

North Jersey 3, Rhode Island 1

Central Jersey 2, Reading 1

Final

North Jersey def. Central Jersey (5-1, 1-0 (SO))

South Atlantic Conference

Semifinals

Wilmington 3, Washington 1

Charlotte 1, Mobile 0 Final

Wilmington 3, Charlotte 0

Central Conference

Semifinals Tulsa 3, Rockford 2 (SO)

Dallas/Fort Worth 1, Houston 0 (SO)

Final

Dallas/Fort Worth def. Tulsa (3-1, 1-0)

Western Conference

Semifinals

Chico 3, San Fernando Valley 0

Everett 2, Hawaii 1

Final Chico 2, Everett 1 (SO)

Sizzlin' Six

Charleston 2, Dallas Fort/Worth 1 Group A

Chico 2, Dallas/Fort Worth 1 (OT)

Charleston 2, Chico 1 Group B


Wilmington 3, North Jersey 0 Charlotte 6, North Jersey 2

Charlotte 1, Wilmington 0

Semifinals

Charlotte 1, Chico 0

Charleston 2, Wilmington 0 Final Charleston 3, Charlotte 2 (SO)





1995 D3 PRO LEAGUE STANDING

1995 D3 PRO L	EAI	JUE	51/	ANL	JINE	•			
Northeast Division Coastal Conference Long Island Rough Riders Delaware Wizards Jersey Dragons Cape Cod Crusaders Rhode Island Stingrays Baltimore Bays	GP 20 20 20 20 20 20	W 19 16 12 11 5	L 1 4 8 9 15	GF 69 47 48 49 30 29	GA 20 22 32 33 56 64	BNS 45 41 39 35 28 28	PTS 157 137 111 105 60 50	SW 1 0 1 0 1 1	SL 0 0 1 2 2
Capital Conference New York Fever North Jersey Imperials Pennsylvania Freedom Albany Alleycats New Hampshire Ramblers Connecticut Wolves Boston Storm	20 20 20 20 20 20 20 20 20	15 13 12 9 10 8 3	5 7 8 11 10 12	43 63 55 48 42 35 25	22 35 44 51 32 53 62	38 47 44 41 35 29 24	124 123 116 97 95 79 42	2 0 1 0 1 0	0 1 1 1 1 1 0
Atlantic Division Charleston Battery Charlotte Eagles Raleigh Flyers Myrtle Beach Boyz Hampton Roads Mariners Greensboro Dynamo	20 20 20 20 20 20 20	17 14 14 13 13	3 6 6 7 7 9	58 59 49 51 51 55	16 35 32 36 31 33	44 45 42 39 41 43	146 126 126 119 119 111	1 1 1 0 1 0	1 0 1 1 1 0
Midwest Division East Conference Minnesota Thunder Chicago Stingers St. Louis Knights Cincinnati Cheetahs Detroit Wheels West Conference	20 20 20 20 20	19 11 11 5 2	1 9 9 15 18	72 49 43 36 25	15 46 42 50 66	49 39 34 33 24	163 105 96 67 29	0 0 2 0	0 0 0 2 1
Milwaukee Rampage Columbus Xoggz Louisville Thoroughbreds Lexington Bandits Rockford Raptors	20 20 20 20 20 20	17 17 11 9 8	3 9 11 12	63 62 50 42 36	24 19 44 52 36	45 46 41 39 28	147 147 107 89 78	0 1 1 2 0	0 0 1 0 1
Tampa Bay Cyclones Mobile Revelers Chattanooga Railroaders Ft. Lauderdale Strikers Florida Stars	20 20 20 20 20	17 13 10 8 8	3 7 10 12 12	70 39 50 36 36	25 21 51 56 56	47 34 40 32 26	147 116 98 78 76	1 0 1 1 0	0 2 0 0 1
South Central Division El Paso Patriots D/FW Toros New Mexico Chiles San Antonio Pumas New Orleans Gamblers Texas Lightning Tulsa Roughnecks	20 20 20 20 20 20 20	15 13 13 13 12 7 6	5 7 7 7 8 13 14	67 62 54 69 41 37 32	38 40 31 46 33 65 45	51 44 42 44 39 33 31	141 126 120 120 113 75 67	0 0 0 1 1 0	0 2 0 0 2 0 1
Western Division North Conference Monterey Bay Jaguars Chico Rooks Reno Rattlers CCV Hydra San Francisco Bay Diablos South Conference	20 20 20 20 20	16 14 13 9 6	4 6 7 11 14	60 58 44 42 43	24 34 23 46 49	46 45 37 34 34	138 129 115 90 72	2 0 1 0 0	0 1 1 1 3
Los Angeles Salsa San Diego Top Guns Valley Golden Eagles Las Vegas Quicksilvers	20 20 20 20	15 13 11 3	5 7 9 17	63 47 41 22	34 32 31 55	47 41 34 22	137 115 104 40	0 2 0 0	0 0 2 0
Northern Division Hawaii Tsumani Oregon Surge Everett Bigfoot Portland Firebirds Yakima Reds	20 20 20 20 20	18 14 12 9 4	2 6 8 11 16	69 61 38 36 29	15 37 36 30 60	48 47 32 31 27	154 131 102 91 51	1 0 1 0 0	0 0 0 3 0

1995 N3 PRO LEAGUE PLAYOFFS

1995 D3	PRO LEAGUE PLAY
Atlantic Divisio Semifinals	
Myrtle Beach 3, Raleigh 2, Charl Final	
Myrtle B. def. Ra	aleigh (1-6, 3-1, 2-0)
Northwest Divis First Round Oregon 3, Evere	
Final Hawaii 2, Orego	
South Central E Semifinals	Division
El Paso 3, San A New Mexico 7, E Final	Antonio 2 Dallas/Fort Worth 2
New Mexico def.	. El Paso (3-0, 2-1)
Southeast Divis	sion
Semifinals Tampa Bay 4, Ft	Lauderdale 1
Chattanooga 2,	
Final	hattanaga 1
Tampa Bay 3, Cl Northeast Divis	
First Round	1011
Jersey 1, Penns	
Cape Cod 4, No Semifinals	rtn Jersey 1
Delaware 5, Cap	
New York 1, Jers Final	sey 0
	elaware (1-0, 2-0)
Midwest Division	on
First Round	
Chicago 2, St. Lo Columbus 1, Lou	ouis 1
Semifinals	3011100
	Chicago (2-0, 3-1)
Final	Columbus (2-1 (SO), 1-0)
	Milwaukee (0-2, 3-2 (OT), 1-0)
Western Division	n
First Round Reno 2, Chico 1	
Semifinals	
Monterey Bay 2,	
Los Angeles 5, 8	san Diego 1
	ef. L.A. (3-2, 2-1)
Sizzlin' Nine	
Group A:	Long Island 2, Monterey Bay 1
	Monterey Bay 8, New Mexico 1 Long Island 4, New Mexico 1
Group B:	New York 1, Hawaii 0 (SO)
•	Minnesota 2, Hawaii 0
Group C:	Minnesota 2, New York 1 (SO) Tampa Bay 5, Myrtle Beach 3
C. 5up 5.	Milwaukee 3, Tampa Bay 2
Semifinals	Myrtle Beach 4, Milwaukee 2



POL HISTORY

2010 PDL Honors

Scoring Champion: Goal Scoring Champion: Assist Leader: GAA Champion: Rookie of the Year: Goalkeeper of the Year: Defender of the Year: Coach of the Year: Executive of the Year:
Organization of the Year:

Brent Richards Brandon Swartzendruber Brandon Swartzendruber Gustavo Oliveira-Araujo De F Jacob Gleeson Rvan Meara Jim Rilatt

Portland Thunder Bay Thunder Bay Thunder Bay Portland Portland Ironbound Baton Rouge Portland

Mississippi

Portland

2009 PDL Honors

MVP: Scoring Champion: Goal Scoring Champion: Assist Leader: GAA Champion: U19 Player of the Year: Goalkeeper of the Year: Defender of the Year: Coach of the Year: Executive of the Year: Organization of the Year: Aaron Wheeler Aaron Wheeler Aaron Wheeler Jon Ports Josh Pantazelos Christian Ibeagha James Maurer Christian Ibeagha Casey Mann David Markley

Rusty Bryant

Reading Reading Reading Reading Mississippi Cary Chicago Cary Des Moines Austin Des Moines

Yakima

2008 PDL Honors

MVP. Scoring Champion:
Goal Scoring Champion:
Assist Leader:
GAA Champion: U19 Player of the Year: Goalkeeper of the Year: Defender of the Year: Coach of the Year: Executive of the Year: Organization of the Year:

Junior Garcia Junior Garcia Junior Garcia Fabricio Codeceira Miguel Gallardo Felix Garcia Miguel Gallardo Norberto Papandrea Wolfgang Sunholz Gali Maimon

Yakima Yakima Austin Laredo Austin Auetin Austin Brooklyn Ocean City

2007 PDL Honors MVP:

Scoring Champion: Goal Scoring Champion: Assist Leader: GAA Champion: U19 Player of the Year: Goalkeeper of the Year: Defender of the Year: Coach of the Year: Executive of the Year: Organization of the Year:

Pablo Campos Pablo Campos Pablo Campos Gustavo Oliveira Evan Newton Evan Newton Evan Newton David Horst Jon Hall Neil Holloway

Fresno Fresno Thunder Bay Hampton Roads Hampton Roads Hampton Roads Hampton Roads Hampton Roads Ocean City

2006 PDL Honors

Scoring Champion: Goal Scoring Champions: Assist Leader: Goalkeeper of the Year: U19 Player of the Year: Defender of the Year: Coach of the Year: Executive of the Year: Organization of the Year:

Freddy Moojen John Cunliffe John Cunliffe Freddy Moojen Nate Jafta Fric Reed PJ Wilson Osei Telesford Joe Brown Dan Duggan

Augusta Boulder Boulder Augusta Michigan Southern California Fort Wayne Carolina Carolina Michigan Laredo

2005 PDL Honors MVP: Scoring Champion:
Goal Scoring Champions:

Goalkeeper of the Year: U19 Player of the Year: Defender of the Year: Coach of the Year: Executive of the Year: Organization of the Year:

El Paso Daniel Frias Freddy Moojen Freddy Moojen Andrew Metcalf Cocoa Cocoa Cape Cod Cristian Neagu Nathan Pena Richmond Orange County Spokane Michigan Bret Hite Kevin Taylor Methembe Ndlovu Mark Geissbauer Indiana Cascade

2004 PDI Honors

Scoring Champion: Goal Scoring Champion: Assist Leader: Goalkeeper of the Year: Rookie of the Year: U19 Player of the Year: Defender of the Year: Coach of the Year: Executive of the Year Organization of the Year:

Ruben Mingo Julio Frias-Adame Julio Frias-Adame Mark Rowland Brad Guzan Justin Moose Bret Hite John Thompson Dan Christian Jim Duggan

South Jersey FI Paso El Paso DFW Chicago Carolina Spokane South Jersey South Jersey Michigan Central Florida

2003 PDL Honors MVP: Scoring Champion: Goal Scoring Champion:

Assist Leader:

Goalkeeper of the Year: Rookie of the Year:

Tomas Boltnar Bo Vuckovic Bo Vuckovic Joseph Ngwenya Tomas Boltnar Joseph Kabwe Ben Buerger John O'Hara Fric Vasquez

Des Moines Vermont Vermont Cape Cod Des Moines Des Moines Nashville Central Florida Defender of the Year: Coach of the Year: Executive of the Year: Organization of the Year:

2002 PDL Honors

MVP: Scoring Champion: Goal Scoring Champion: Assist Leader:

Goalkeeper of the Year: Rookie of the Year: Defender of the Year: Coach of the Year: Executive of the Year: Organization of the Year:

2001 PDI Honors MVP: Scoring Champion: Goal Scoring Champion: Assist Leader: MVP GAA Champion: Goalkeeper of the Year: Rookie of the Year: Defender of the Year: Coach of the Year: Executive of the Year:

Organization of the Year: 2000 PDL Honors WYP: Scoring Champion:
Goal Scoring Champion:
Assist Leader:
Goalkeeper of the Year:
Rookie of the Year: Defender of the Year: Coach of the Year: Executive of the Year: Organization of the Year:

1999 PDL Honors MVP Scoring Champion: Goal Scoring Champion: Assist Leader: Goalkeeper of the Year: Rookie of the Year: co-Defender of the Year:

Coach of the Year Executive of the Year: Organization of the Year:

1998 PDSL Honors Scoring Champion: Goal Scoring Champion: Assist Leader: Goalkeeper of the Year: Rookie of the Year: Defender of the Year: Coach of the Year:

1997 PDSL Honors MVP: Scoring Champion: Goal Scoring Champion: Assist Leader: Goalkeeper of the Year: Rookie of the Year: Defender of the Year: Coach of the Year

1996 Premier League Honors MVP Scoring Champion: Goal Scoring Champion: Assist Leader Goalkeeper of the Year: Rookie of the Year: Coach of the Year:

1995 Premier League Honors MVP Scoring Champion: Goal Scoring Champion: Assist Leader: Goalkeeper of the Year: co-Coach of the Year:

Rookie of the Year:

1994 USISL Honors MVP-Scoring Champion: Goal Scoring Champion:

Jose Luis Delgadillo Fresno Kenny Farrell Alfredo Guzman

Fabio Eidelwein Arshak Abyanli

Adam Throop Ryan Trout

Nate Nelson Joe Malachino Jim Duggan

Fabio Eidelwein

Fabio Eidelwein Fabio Eidelwein

Paul Snape Jeremy DoBay David Morris

Joe Marks Mark Schulte

Tony Vandermeer

Jeanne Weeks

Rodrigo Costa

Dave Adams Peter Fuller

New Orleans Fresno Mid Michigan

Thunder Bay

Tomas Boltnar Des Moines Tomas Boltnar Des Moines Tomas Boltnar Des Moines Tomas Boltnar Des Moines Vermont Chicago FR Des Moines Bo Simic Matt Pickens Tomas Boltnar Denny Clanton Laurie Calloway Stephanie Keenan Chicago FR Des Moines Kalamazoo

Beau Brown Lafayette Beau Brown Lafayette Lafayette Lafayette Beau Brown Chris Veselka Lars Hirschfeld Lars Hirschfeld Calgary Calgary Sioux Falls T.I Rolfing Birch Wylie Bret Hall Texas Chicago FR So. California Paul Gizzi Vermont

Sioux City San Fernando Boniventure Maruti Arshak Abyanli Mid Michigan San Fernando Chicago Kalamazoo Yakima Mid Michigan Mid Michigan

> Sioux City Sioux City Sioux City Mid Michigan Abbotsford Spokane Twin Cities Willamette V C. Florida

Snokane Detroit Boniventure Maruti Boniventure Maruti Paul Oyuga Josh Fouts Brian Ching Jackson Jackson Jackson Spokane Spokane Colorado

Jackson

Lester Felician Jackson Rodrigo Costa Rodrigo Costa Lester Felician Alan Beilke Detroit Detroit Jacksor Central Coast Rodrigo Costa Craig Demmin Detroit Jackson Steve Burns Mid Michigan

Pasi Kinturi Pasi Kinturi Nashville Nashville Pasi Kinturi Nashville Steve Freeman Cocoa Mike LeBerge Bryan Taylor Colorado Springs Central Coast Nuno Piteira Charleston

Rob Ukrop Richmond Gabe Jones Austin Gabe Jones Austin Holger Schneidt Alfredo Estrada Birmingham Jackson Des Moines Blair Reed Doug Mello Eduartdo Yoldi Des Moines San Francisco

Manuel Lagos

Chris Veselka

Richard Sharpe

Minnesota Austin Cocoa



Assist Leader: Goalkeeper of the Year: Coach of the Year:

Wane Lobring Kyle Krpata Tim Hankinson Louisville San Francisco Charleston

1993 USISI Honors Scoring Champion: Goal Scoring Champion: Assist Leader:

Eddie Radwanski Sheldon Lee Sheldon Lee Michael Araujo Vince DaSilva Mark Dillon

Goalkeeper of the Year: Coach of the Year: 1990 SISL Honors

Goal Scoring Champion: Vladdy Stanojevic Assist Leader: Uwe Balzis Jorge Valenzuela Phil Jones

New Mexico New Mexico New Mexico Richardson

Goalkeeper of the Year: Coach of the Year:

Greensboro Orlando Orlando Coral Springs Palo Alto Orlando

MVP. Scoring Champion: Goal Scoring Champion: Assist Leader: Goalkeeper of the Year: Coach of the Year:

Craig Lammering Mark Friederich Derek Sholeen Chris Veselka Giancarlo Ferruzi Craig Lammering Phil Jones

Colorado Lubbock Austin Capital San Antonio Colorado Richardson

1992 USISL Honors

Scoring Champion:
Goal Scoring Champion:
Assist Leader:
Goalkeeper of the Year:
Coach of the Year: Cory Kirkspell Vince DaSilva Joe Silveira

Sheldon Lee Orlando Efren Rodarte Efren Rodarte El Paso El Paso Nashville Palo Alto

1989 SISL Honors Scoring Champion: Goal Scoring Champion: Goalkeeper of the Year: Coach of the Year:

Kelvin Norman Don Gallegos Colorado Colorado Don Gallegos Colorado Chino Melendez Steve Hayes Colorado Tulsa Craig Lammering Colorado Fd Fid Colorado

1991 SISL Honors

David Pfeil Scoring Champion: Uwe Balzis

Richardson New Mexico

Palo Alto

2010 PDL All-Leage Team G Ryan Meara Ironbound Joe Tait Baton Rouge Mark Lee Kitsan Reading Matthew Hedges D M M Alexis Pradie Scott Rojo Ottawa Carolina Frank Alesci Ironbound Freddie Braun Portland F Kenny Uzoigwe Brent Richards Michigan Moses Aduny Mississippi

2010 All-Eastern Conf. Team Ryan Meara Matthew Hedges

Alexis Pradie Chris Christian John Fletcher Scott Rojo Carolina Frank Alesci Luke Mulhollan Reading Charles Sanona Reading NJ Rangers Ottawa

M Dominic Reinhold Will Beague

Oscar Moens Stewart Givens D D Sebastian Stihler Craig Brown Logan McDaniel Steven Beattie Jeremy Warman N/A Alan McGreal Kenny Uzoigwe Gustavo Oliveira

Ironbound Reading Ottawa Central Jersey Ocean City Ironbound

2010 All-Central Conf Team Dayton

Michigan London Kalamazoo Des Moines Cincinnati Kansas City London Michigan Thunder Bay Brandon Swartzendruber Thunder Bay

2010 All-Western Conf. Team G Jacob Gleeson Portland

Mark Lee Daniel Scott Kitsap Kitsap Ď Mohammed Aziz Abbotsford Rvan Kawulok Portland Freddie Braun Portland Jordie Hughes Cameron Hepple Brent Richards Victoria Kitsan М F Amani Walker Orange County Hollywood Jaime Chavez

2010 All-Southern Conf. Team

G Leif Craddock Joe Tait West Texas Baton Rouge Guilherme Reis Bradenton William Hunt Ryan McDonald Mississippi Nashville M M M Lucas Paulini Mississippi Central Florida Jonathan Mendoza Carl Revnolds New Orleans Moses Aduny Mississippi Ben Callon Baton Rouge Ryan Maloney

2009 PDL All-Leage Team

James Maurer Christian Ibeagha Bonivenger Misiko Chicago G Cary Fort Wayne Daniel Scott Seattle Chris Williams New Orleans Will Beague Dave Hertel Armando Ochoa Tom Oatley Debola Ogunseye

Aaron Wheeler 2009 All-Central Conf. G James Maurer

Anthony Dibiase Bonivenger Misiko Wilson Neto D D M Brian Wurst Dave Hertel Nolan Intermoia Brad Stisser Andre Akpan Teal Bunbury

2009 All-Eastern Conf. Team G n Rich Martinez Will Beague Adam Gazda Zach Lloyd Cody Arnoux М Adam Arthur

Aaron Wheeler

Rvan Cooper

D Jamie Cunningham Dwyane Demmin n Thomas Wharf Chris Williams Danny Galvan Greg Mulamba Gary Stopforth Zak Boggs Salvador Luna Debola Ogunseye

2009 All-Western Conf. Team Dustyn Brim

Nick Cardenas Mark Lee n Daniel Scott Ely Allen Tomislav Colic Michael Farfan Armando Ochoa Rory Agu Brent Whitfield Ryan Youngblood

2008 PDL All-League Team

Miguel Gallardo Austin D Darius Barnes Mike Holody Norberto Papandrea Will Beague Fabricio Codeceira Adam Gazda Nate Jafta Carlos Araujo Felix Garcia

2008 All-Central Conf. Team G Steve Clark

Junior Garcia

Ottawa Michigan Hollywood Kalamazoo Mississippi Reading

MVP

Team Chicago Forest City Fort Wayne

Thunder Bay Kansas City Michigan Thunder Bay Colorado Chicago

Rochester

Tom Oatley Kalamazoo

Tunde Ogunbiyi Brien Chamney Christian Ibeagha Sheanon Williams

Ocean City Ottawa Long Island Carolina Ottawa Reading Carolina West Virginia Reading

2009 All-Southern Conf. Team

Laredo Austin Mississippi Panama City New Orleans Laredo Laredo New Orleans Bradenton Rio Grande Valley Mississippi

Kitsap Ogden Kitsap Seattle Seattle So California Los Angeles Hollywood Tacoma Los Angeles Portland

Cary Michigan Austin Ottawa Reading Michigan Central Florida Laredo Yakima

Michigan

Terry Alvino Mike Holody David Mueller Kalamazoo Michigan St Louis Robert Younger Chicago Nate Jafta Michigan Michael Nanchoff M Cleveland Des Moines Joseph Salem Tommy Heinemann St Brandon Swartzendruber St Louis Thunder Bay Michigan Kenny Uzoigwe

2008 All-Eastern Conf. Team

Tomer Chencinski Newark Fredericksburg Kalungi Henry Graham Munro Joseph Ruesgen Cape Cod Newark Will Beague Adam Gazda Ottawa Reading Michael Konicoff M Westchester Jeff Matteo Brooklyn Jerrod Laventure Newark James Taranto Reading Long Island Michael Todd

2008 All-Southern Conf. Team Miguel Gallardo Austin Darius Barnes Cary Central Florida Mississippi Travis Bender Dwyane Demmin n Norherto Panandrea Austin Leandro Barros Baton Rouge Juan Ibarra Laredo Ryan Roushandel Atlanta Carlos Araujo Zak Boggs Central Florida Bradenton Felix Garcia Laredo

2008 All-Western Conf. Team Ventura County Frank Logan Doug Carr San Francisco D Juan Viveros Yakima Mark Lee Tacoma Junior Burgos San Francisco Taylor Canel Fabricio Codeceira San Fernando Valley Fresno Gagandeep Dosanjh Vancouver Pablo Campos Fresno Randy Edwini-Bonsu Vancouver Junior Garcia Yakima М

2007 PDL All-League

Hampton Roads Evan Newton Mississippi Hampton Roads Kansas City Ď Dwyane Demmin David Horst Josh Howard Sean Franklin San Fernando V Bruno Guarda Nate Jafta DEW Michigan М Ciaran O'Brien Tacoma

Fresno

Pablo Campos Kenny Uzoigwe Michigan Hampton Roads Andrew Wheeler

2007 All-Central Conf. Team Stephen Paterson Mike Holody Thunder Bay Michigan Kansas City Kansas City Josh Howard Josh White Tomas Boltnar Des Moines Kansas City Keith Gorzcyca Michigan West Michigan Nate Jafta Tommy Heinemann St Louis



PDL HISTORY

Saidi Isaac Kenny Uzoigwe

2007 All-Fastern Conf. Team

Evan Newton John Gilkerson D D D Graham Munro Adrian Bumbut Matia Damiani

Cape Cod Brooklyn KK Lima Matt Narode Albany Cape Cod Virginia Dwight Barnett Andrew Hoxie Andrew Wheeler Hampton Roads

2007 All-Southern Conf. Team Diego Restrepo Dwyane Demmin Ď D Jon Leathers Anthony Santiago Bruno Guarda Juan Ibarra Ryan Roushandel M Shea Salinas Zak Boggs

Tony Judice Tony Taylor

Mississippi Atlanta Central Florida DFW Laredo Atlanta Carolina Bradenton Raton Rouge Central Florida

2007 All-Western Conf. Team

Kevin Guppy Brad Peetoom D D M Luke Sassano Hugh Van Wagenen Fabricio Codeceira Sean Franklin Ciaran O'Brien Brock Trejo Pablo Campos Mark Draycott Stefan Ostergren

2006 PDL All-League Team Eric Reed Osei Telesford David Horst D Mike Mitchinson M M Hunter West Nate Jafta Tomas Boltnar Brock Trejo John Cunliffe Frederick Moojen Randi Patterson

2006 All-Central Conf. Team Evan Bush Deno Merrick Ď D D M Danilo Oliveira Serghino Sandy Nate Jafta Tomas Boltnar Josh Tudela M Sinisa Ubiparipovic John Cunliffe Jake Stacy Kenny Uzoigwe

2006 All-Eastern Conf. Team Brian Levey David Horst Ď Mike Mitchinson Graham Munro D M Matt Lacey Jared Kent Frederick Schramm Geoffrey Cameron Byron Carmichael David Bulow

Kevin Omokhua

2006 All-Southern Conf. Team Ryan Shaughnessy D Osei Telesford Anthony Santiago Darius Barnes Hugo Samano D D M Hunter West Wells Thompson М John Drummond Frederick Moojen Randi Patterson

2006 All-Western Conf. Team

Eric Reed Anthony Griffiths D James Giebelhaus Ken Ojuka Brock Treio Fabricio Codeceira Lyle Martin JT Searles

Ben Hunter

Indiana Michigan

Hampton Roads Hampton Roads Hampton Roads Fredericksburg Hampton Roads

Bradenton

San Fernando V Abbotsford San Jose BYU Fresno

San Fernando V Tacoma BYU Fresno

Ventura County Cascade

Southern California Carolina Virginia Beach Cape Cod Bradenton Michigan Des Moines

BYU Boulde Augusta Carolina

Chicago St. Louis Des Moines Michigan Des Moines Kalamazoo Chicago

Boulder West Michigan Michigan

Cape Cod Virginia Beach Cape Cod Cane Cod Richmond Virginia Beach Westchester Rhode Island Ocean City Cape Cod

Laredo Carolina Central Florida Raleigh

El Paso Bradenton Carolina Atlanta Augusta

Carolina Southern California Cascade Abbotsford

BYU Fresno Bakersfield Southern California Chris Sardon Yakima Cameron Wilson Anthony Hamilton Abbotsford Orange County

2005 PDL All-Leage Team Nathan Pena Orange County Michigan Ocean City Kevin Taylor John Thompson

Josh Westermann Cascade Tomas Boltnar Daniel Bustos Des Moines West Michigan М Fabricio Codeceira Fresno M Justin Moose Carolina Daniel Frias FI Paso Freddy Moojen Cocoa

Richmond

Chicago Des Moines

Indiana

West Michigan

Ajax Orlando

New Orleans

Austin

El Paso

2005 All-Central Conf. Team Toledo / Chicago Eric Pogue Liam Girard Ď Boulder Michigan

Kevin Taylor D D M Jed Zayner Tomas Boltnar Daniel Bustos Stephan David M M M Ryan McMahen Kyle Brown

Cristian Neagu

Michigan Chicago David Leung Chicago Kyle Perkins Kansas City

2005 All-Eastern Conf. Team Ocean City Reading Cape Cod Ryan Carr David Horst Kareem Smith DDM Stephen Shirley Richmond John Thompson Ocean City Ocean City Tony Donatelli M M F Justin Moose Carolina Bo Simic Ruben Mingo Ocean City

Cristian Neagu Dominic Oduro Richmond 2005 All-Southern Conf. Team Ryan Shaughnessy Laredo G D D Central Florida Nashville Daniell Robertson John Rodrigues D Brad Whitsett Memphis Sonny Guadarrama Miguel Larrosa Austin El Paso

М Dax McCarty Marcelino Uriarte M Pablo Araya F Daniel Frias Freddy Moojen

Cocoa 2005 All-Western Conf. Team G Nathan Pena Orange Orange County Ď Jose Delgadillo Fresno Orange County Cascade D Jordan Harvey Josh Westermann Manuel Brasil California M Frabricio Codeceira Dana McGregor Fresno Cascade М BJ Pugmire BYU F Andriy Budnyy Brett Hite Cascade Snokane Orange County

Kei Kamara 2004 PDL All-League Team

Brad Guzan Kevin Taylor Chicago Michigan South Jersey D John Thompson Jeremy Tolleson Mubarike Chisoni Cascade Indiana Neil Holloway South Jersey Orange County Central Florida M Tom Poltl Eric Vasquez F David Bulow Cape Cod Ruben Mingo Julio Frias South Jersey El Paso

2004 All-Central Conf. Team Chicago Brad Guzan

D Mthembe Ndlovu Erik Nelson Indiana Michigan Michigan D M M Kevin Taylor Lubo Bogdanov Mubarike Chisoni Sioux Falls Indiana Jeff Rowland Indiana M F F Josh Simpson Boulder Dan Broxup Fort Way Hamid Mehreioskouei Chicago Fort Wayne

Kenny Uzoigwe 2004 All-Eastern Conf. Team John (Stash) Graham Reading Tim Merritt Carolina Carolina D D M John Thompson South Jersey Chris Williams South Jersey Neil Holloway Justin Moose Jose Umana Carolina Williamsburg

Gregory Victor Albany Zico Antunes David Bulow Rhode Island Cape Cod Ruben Mingo South Jersey

2004 All-Southern Conf. Team G

Central Florida Ajax Orlando Cocoa Ryan McIntosh Christian Cuevas D Grea Devito Robert Gibbons Ian Bishop Central Florida New Orleans M Robin Chan Cocoa Diego Silvy Eric Vasquez Memphis M Central Florida Lourenzo Andrade Julio Frias Orville Mullings FI Paso Central Florida

D

M

M

2004 All-Western Conf. Team G Eric Reid Southe Southern California Orange County BYU Tony Lockhead Brad Petersen Jeremy Tolleson Fabricio Codeceira John Palladino Cascade Fresno Snokane Tom Poltl Orange County Mike Riehl Abbotsford Andriy Budnyy Fresno Edgardo Contreras Brett Hite

2003 PDL All-League G John O'Hara D Denny Clanton Team Richmond Chicago

Jose Delgadillo Ross McLynn D D Fresno Tomas Boltnar Des Moines Greg Chevalier Eric Vasquez Albany Central Florida Bo Vuckovic Vermont Zico Antunes Rhode Island Jason Hotchkin Doco Wesseh Southern California Thunder Bay

2003 All-Central Conf. Team

Matt Pickens Denny Clanton Danny Crew Chicago Chicago Columbus G D M Erik Nelson Mid Michigan Tomas Boltnar Knox Cameron Des Moines Mid Michigan Tighe Dombrowki Ned Grabavoy Chicago Chicago Jake Blevenberg Kansas City Ken Uzoigwe Toledo Thunder Bay Doco Wesseh

2003 All-Eastern Conf. Team G John OHara Richmond

Christian Neagu Richmond Gary Sullivan Valdemar Texeira Brooklyn D Rhode Island Graham Albert Williamsburg M Greg Chevalier Clyde Simms Alhany Raleigh Vermont Rhode Island Bo Vuckovic Zico Antunes M David Bulow Cape Cod

Joseph Ngwenya Cape Cod 2003 All-Southern Conf. Team

Daryl Sattler Danny Collins G Nashville Cocoa D Thomas McCallum Ross McLynn Nashville Memphis Stephen Murray Nashville Stephen Pate M New Orleans Marcelino Uriarte Austin Eric Vasquez Central Florida Matt Clark Mubarike Chisoni Dayton O'Brien Texas Cocoa

Memphis 2003 All-Western Conf. Team

Kenny Uzoiawe

G Shaun Kalnasy Spokane Jose Luis Delgadillo Fresno Leonard Griffin Orange County Southern California Cascade Jacob Ward Enrique Camarena Paul Johnson Spokane Thomas Polti Matt Taylor Orange County Orange County

Edgardo Contreras Fresno Southern California Jason Hotchkin Jason Kuska SpokaneM th Gorzcyca Kansas City Nate Jafta Jake Stacy Michigan West Michigan Tommy Heinemann St Louis Saidi Isaac Indiana

Michigan



PDL HISTORY

2010 Scoring Leaders

Rank	Points	GP	Player Name	Team
1	35	16	Swartzendruber, Brandon	Thunder Bay Chill
2	32	13	Garcia, Felix	Laredo Heat
	32	14	Holmes, Luke	Forest City London
4	30	12	Richards, Brent	Portland Timbers U23
5	29	13	Uzoigwe, Kenny	Michigan Bucks
	29	16	Chavez, Jaime Armando	Hollywood United Hitmen
7	27	14	Codeceira, Fabricio	Fresno Fuego
	27	16	Walker, Amani	Orange County Blue Star
9	24	14	Heath Preston, Mark	Rochester Thunder
	24	16	Luke, Ryan	Washington Crossfire
11	23	13	Aduny, Moses	Mississippi Brilla
	23	14	Beauge, William	Ottawa Fury
13	20	11	Angulo, Jose	Central Jersey Spartans
	20	11	Isaac, Saidi	Indiana Invaders
	20	13	St. Louis, Stefan	Michigan Bucks
16	19	11	Banks, Chris	MPS Portland Phoenix
	19	11	Callon, Ben	Baton Rouge Capitals
	19	14	Blanco, Milton	Fresno Fuego
19	18	10	den Ouden, Gijsbertus (Ge	ert) Dayton Dutch Lions
	18	11	Weightman, Nicholas	MPS Portland Phoenix

2010 Goal Scoring Leaders

Rank	Goals	GP	Player Name	Team
1	15	16	Swartzendruber, Brandon	Thunder Bay Chill
2	14	12	Richards, Brent	Portland Timbers U23
	14	13	Garcia, Felix	Laredo Heat
	14	14	Holmes, Luke	Forest City London
5 6	13	13	Uzoigwe, Kenny	Michigan Bucks
6	12	16	Luke, Ryan	Washington Crossfire
	12	16	Walker, Amani	Orange County Blue Star
8	11	14	Beauge, William	Ottawa Fury
	11	14	Heath Preston, Mark	Rochester Thunder
	11	16	Chavez, Jaime Armando	Hollywood United Hitmen
				-

2010 Assist Leader

Rank	Assists	GP	Player Name				
1	13	13	Oliveira-Araujo De F, Gusta				
2	9	13	Clancy, Kyle				
3	8	9	Becerra, Nelson				
	8	16	Braun, Freddie				
	8	16	Rojo, Scott S				
6	7	14	Codeceira, Fabricio				
	7	16	Chavez, Jaime Armando				
	7	16	Davis, George				
9	6	9	Warman, Jeremy				
	6	10	Barrera, Daniel				
2010 Goalkeening Leaders							

Rank	GAA	GP	Player Name
1	0.360	15	Gleeson, Jacob
2	0.565	12	Thompson, Ryan
3	0.666	12	Meara, Ryan
	0.666	12	Murphy, Andrew
5	0.692	12	Paterson, Stephen
6	0.700	11	Narvaez, Sebastian
7	0.747	10	Gatti, Guillermo
8	0.777	9	Mitchell, Adam
9	0.824	13	Hill, Bryan
10	0.875	16	Hildebrandt, Mitch

*minimum 750 minutes played

Team

tavoThunder Bay Chill
Albany BWP Highlanders
Central Jersey Spartans
Portland Timbers U23
Carolina Dynamo Fresno Fuego
Hollywood United Hitmen
Dayton Dutch Lions Kansas City Brass Ventura County Fusion

Team Portland Timbers U23 MPS Portland Phoenix Ironbound Express Ironbound Express
Ottawa Fury
Thunder Bay Chill
Rochester Thunder
Long Island Rough Riders
West Virginia Chaos
Ventura County Fusion
Michigan Bucks

34 34

53 38 0233231

33 27

35 27 25

2010 PDL STANDINGS

Central Conference Great Lakes Division Michigan Bucks Forest City London Dayton Dutch Lions Chicago Fire Indiana Invaders Cincinnati Kings Toronto Lynx Kalamazoo Outrage Cleveland Internationals Heartland Division Thunder Bay Chill Rochester Thunder Real Colorado Foxes Des Moines Menace St. Louis Lions Springfield Demize Kanasa City Brass	Pts 35 35 29 29 25 222 13 9 8 333 27 25 19 6 6	GP 16 16 16 16 16 16 16 16 16 16 16 16	11 10 8 9 8 6 4 3 2 12 10 7 6	L 3 1 3 5 7 6 11 13 12 2 3 3 3 7 12 12	T 2 3 5 2 1 4 1 0 2 2 3 6 7 4 3 3
Eastern Conference Mid Atlantic Division Reading United AC Ironbound Express Central Jersey Spartans Carolina Dynamo Northern Virginia Royals Ocean City Nor easters West Virginia Chaos Virginia Beach Piranhas New Jersey Rangers Bermuda Hogges Northeast Division	Pts 34 33 27 25 22 20 19 17 15 13	GP 16 16 16 16 16 16 16	W 10 10 8 7 6 5 6 4 5 4	L 2 3 5 5 6 6 9 7 11 11	T 4 3 3 4 4 5 1 5 0 1

New Hampshire Phantoms Brooklyn Knights Westchester Flames
Southern Conference Mid South Division Laredo Heat

Ottawa Fury MPS Portland Phoenix Albany BWP Highlanders Long Island Rough Riders Vermont Voltage Western Mass Pioneers

Ottawa Fury

Houston Leones DFW Tornados West Texas United Sockers Chivas El Paso Patriots (-3) *RGV Bravos (-3) Southeast Division

L 5 5 5 29 25 25 36 24 23 9 7 7 6 2 2 4 4 16 24 19 6 16 6 6 11 21 18 11 343 16 16 Mississippi Brilla Baton Rouge Capitals 36 30 14 14 41 30 3 02456 9 Atlanta Blackhawks 22 14 14 666 27 432 Central Florida Kraze New Orleans Jesters

13 10 9 16 16 16

16 16 10 10

16

GP W

16

IMG Bradenton Academics Nashville Metros Ft. Lauderdale Schulz Acad. Western Conference

Northwest Division Portland Timbers U23s Kitsap Pumas Tacoma Tide Victoria Highlanders Washington Crossfire Vancouver Whitecaps Res. Abbotsford Mariners Yakima Reds

Spokane Spiders

Southwest Division

12 10 18

GA 14 12

19 20 19

23 21 31

14 15

31 17 22

T GF 40 29

344515 31 23 23 28 25

34244641

6

854331 16

40 22 26 3

30 24 23

21 19 26 31

18 37 25

10 24 13

GF GA Ventura County Fusion Hollywood United Hitmen Orange County Blue Star Fresno Fuego So. California Seahorses Los Angeles Legends Lancaster Rattlers BYU Cougars Odden Outlaws

*received point deductions

2010 PDL PLAYOFF5

Central Conference

Semifinals - July 30 (Thunder Bay) Michigan 2 :: 0 Rochester Thunder Bay 1 :: 0 Forest City Final - July 31

Thunder Bay 2 :: OT :: 1 Michigan

Western Conference

Semifinals - July 31 (Kitsap) Portland 2 :: 1 Hollywood Ventura County 1 (3) :: PK :: 1 (5) Kitsap Final - August 1

Portland 2 :: 1 Kitsap Eastern Conference

Semifinals - July 31 (Ottawa) Reading 2 :: 1 MPS Portland Ironbound 0 :: 2 Ottawa Final - August 1 Reading 3 :: 2 Ottawa

8 9 11

19 5 5

14 14

16 16 0 2 4 6

16 16

10 3 8

Southern Conference

Semifinals - July 30 (Mississippi) Laredo 1 (5) :: PK :: 1 (6) Baton

Rouge Mississippi 2 (4) :: PK :: 2 (5) Houston Final - July 31

Baton Rouge 2 :: 1 Houston

PDI Semifinals

August 6 (Portland) Thunder Bay 2 :: 1 Baton Rouge Portland 2 :: 1 Reading

PDL Championship

August 7 Portland 4 :: 1 Thunder Bay

Central	Conference
---------	------------

Central Conference							
Great Lakes Division	Pts	GP	w	L	Т	GF	GA
Kalamazoo Outrage	36 35	16 16	11 10	2 1 3 5 7 9	3 5 5 3 4 2 2 3 1	GF 32 33 27	17 12
Chicago Fire Forest City London	29	16	8	3	5	27	16
Michigan Bucks	27	16 16	8 5 5 5	5	3	26 24 23	22 25 26
Indiana Invaders Cleveland Internationals	19 17 17 15	16	5	9	2	23	26
Cleveland Internationals Fort Wayne Fever Cincinnati Kings	17	16	5	9	2	15 17	26 31
Cincinnati Kings Toronto Lynx	15 7	16 16	4	9 13	3	17 18	31 40
Heartland Division Des Moines Menace	-						
Des Moines Menace	37 29	16	11	1	4	35 27	13 16
Thunder Bay Chill Real Colorado Foxes	27	16 16	8	3	3	20	19
St. Louis Lions Rochester Thunder	24	16	6	5 4 9	5 3 6 2	29 21	25
Rochester Thunder	17	16	5			21	25
Kansas City Brass Springfield Demize	15 7	16 16	4	9 13	3	28 10	19 25 25 37 43
3							
Eastern Conference							
Mid Atlantic Division Reading Rage	41	16	13	1	2	58	17
Carolina Dvnamo	32 30	16	10	4	2	38	19
Cary Clarets	30 27	16 16	9	4 5	2 3 3 3 4	28 23	16 21
Hampton Roads Piranhas West Virginia Chaos	18	16	8	8	3	23	37
West Virginia Chaos Fredericksburg Gunners Northern Virginia Royals	12	16	5 3 2	10	3	23 14	37 35
Northern Virginia Royals	10 9	16 16	2	10 9	4	18 14	35 36
Virginia Legacy Virginia Legacy Northeast Division Ottawa Fury Long Island Rough Riders	9	10	- 1	9	О	14	30
Ottawa Fury_	40	16	12	0	4	48	8
Long Island Rough Riders	38 30 24	16 16	12	2	2 3 2 3 5	32 31 25	10 15
Ocean City Barons Brooklyn Knights	24	16	9 7	6	3	25	20
Newark Ironbound Express	20	16	6	8	2	38 23	41 41
Newark Ironbound Express Rhode Island Stingrays Westchester Flames	15 14	16 16	4	8	3	16	41 36
New Hampshire Phantoms	13	16	6 4 3 3 2	9	4	20	32
New Jersey Rangers	8	16	2	12	2	14	44
Southern Conference							
Mid South Division			_				
Laredo Heat West Texas United Sockers	29 27	16 16	7	1 5	8 3 5 2 5 4	29 25 32	18 19 27
Austin Aztex U23s	26	16	8	4	5	32	27
El Paso Patriots	26	16	8 6 5	6 5 7	2	27	22 28 33
Rio Grande Valley Bravos DFW Tornados	23 19	16 16	5	5	5	32 29	28
Houston Leones	3	16	ŏ	13	3	10	37
Southeast Division	22	40	_			20	40
Mississippi Brilla Bradenton Academics	33 32	16 16	9	1 2 0 5 8	6 5	30 32	12 14
New Orleans Jesters Panama City Pirates	26	16	9 5 6	Ō	11	24 23	13
Panama City Pirates	23	16 16	6 4	5	5	23	21
Baton Rouge Capitals Central Florida Kraze	16 15 13	16	4	9	5 11 5 4 3 7	25 18	26 31
Nashville Metros	13	16	2	7	7	16	36
Atlanta Blackhawks	12	16	3	10	3	16	31
Western Conference							
Northwest Division	39	16	12	1	2	40	13
Kitsap Pumas Portland Timbers U23	35	16	11		3	40	20
Portland Timbers U23 Seattle Wolves Cascade Surge	35 33 24	16	10 7	3 6	3	43 29	18
Cascade Surge	24 22	16 16	7	6	3	29 37	26
Victoria Highlanders Vancouver Whitecaps Residency Tacoma Tide	21	16	6 6 5	6 7 7	3	26	25 22
Tacoma Tide	19	16	5	7	4	3/	40
Abbotsford Mariners Yakima Reds	14 11	16 16	3	10	2	28	36 49
Spokane Spiders	9	16	3	11	4 3 4 2 2 0	28 22 12	51
Southwest Division Hollywood United Hitmen Los Angeles Legends	00	40	40				47
Hollywood United Hitmen	33 31	16 16	10 9	3	3 4 7	38 34	17 15
Ventura County Fusion	28	16	7	2	7	26	21
BYU Cougars	28 25 22	16	7 7 6	5	4	21 30	21 22 28
Fresno Fuego Southern California Seahorses	20	16 16	4	4	8	25	20 22
Lancaster Rattlers	19	16	4 5 5	ż	4	25 33 20	22 38 25
Southern California Seahorses Lancaster Rattlers Orange County Blue Star Ogden Outlaws	19 13	16 16	5 4	3 2 5 6 4 7 7	4	20 24	25 39
Bakersfield Brigade	9	16	2	11	3	14	38

2009 PDL PLAYOFFS

Divisional Playoffs (host second, * multi-game host)

Great Lakes (July 23 & 25) Forest City 0 :: 1 Chicago Chicago 2 :: 1 Kalamazoo

Heartland (July 24 & 25) Real Colorado 1 :: 0 Thunder Bay Real Colorado 1 :: 2 Des Moines*

Mid Atlantic (July 21 & 25) Cary 3 :: 1 Carolina Cary 2 :: 1 Reading

Northeast (July 22 & 25) Ocean City 2 :: 0 Long Island Ocean City 2 :: 0T :: 1 Ottawa

Mid South (July 22 & 25) Austin 1 :: 2 West Texas West Texas 0 :: OT :: 1 Laredo

Southeast (July 24 & 25) New Orleans 0 :: 1 Bradenton Bradenton 3 :: OT :: 2 Mississippi* Northwest (July 23 & 25) Seattle 3 :: 2 Portland Seattle 0 :: OT :: 2 Kitsap

Southwest (July 23 & 25) Ventura County 2 :: 1 Los Angeles Ventura County 3 :: OT :: 1 Hollywood

Quarterfinals/Semifinals

July 31 & August 1

Cary 1 :: 0 Des Moines* Ocean City 0 :: 3 Chicago Cary 1 :: OT :: 2 Chicago

Ventura County 2 :: 1 Kitsap Laredo* 1 :: 3 Bradenton Ventura County 6 :: 1 Bradenton

PDL Championship August 8

Chicago 1 :: 2 Ventura County



Central Conference							
Great Lakes Division	Pts	GP	W	Ļ	Ţ	GF	GA
Michigan Bucks Cleveland Internationals	41 33	16 16	13 10	1	2 3 2	40 41	13 19
Toronto Lvnx	26	16	8	6	2	28	21
Cincinnati Kings West Virginia Chaos	12	16	3	10	3 7	14	32 32
	10	16	1	8	1	17	32
Heartland Division Thunder Bay Chill	40	16	13	2	1	42	17
Thunder Bay Chill Colorado Rapids U-23	27	16	8	2 5	3	34	25
Dec Moines Menace	26	16	7	4	5	29	18
St. Louis Lions Kansas City Brass	25 19	16 16	7 6	5 9	4	29 23	27 30
Springfield Demize	0	16	ő	16	ò	8	48
Midwest Division							
Chicago Fire	30	16	8	2	6	26	12
Kalamazoo Outrage Indiana Invaders	26 22	16 16	8	6	2	27 20	24 21
Fort Wavne Fever	11	16	2	9	5	16	33
West Michigan Edge	10	16	2	10	4	18	40
Eastern Conference							
Mid Atlantic Division Reading Rage	35	16	11	3	2	32	12
Fredericksburg Gunners Hampton Roads Piranhas	24	16	8	8	0	27	23
Hampton Roads Piranhas	21 16	16 16	6	7 8	3	22 16	23 23 31
Virginia Legacy Northern Virginia Royals	14	16		8	5	20	34
Northern Virginia Royals Richmond Kickers Future	14 12	16	3 2	8	6	17	34 27
New England Division Cape Cod Crusaders	21	16	9	3	4	22	16
Ottawa Furv	31 30 25	16	9	4	4 3 1	33 38 28	22
Ottawa Fury Vermont Voltage	25	16	8	7		28	22 30
New Hampshire Phantoms Rhode Island Stingrays	13 11	16 16	3	9	4 5	14 21	28 38
Northeast Division				J			
Brooklyn Knights	34	16	10	2	4 6	33 33	17 17
Newark Ironbound Express Long Island Rough Riders	30 28	16 16	8	4	4		26
Westchester Flames Ocean City Barons	23 23	16	7	7 5	4	30 29	30
Ocean City Barons New Jersey Rangers	23 8	16 16	6	5 12	5	29 12	30 25 42
	0	10	_	12	2	12	42
Southern Conference Mid South Division							
Austin Aztex U23s	31 28 27	16	10	5 4	1	25 33 22	11
Laredo Heat El Paso Patriots	28	16 16	8	4	4 3 1 3 3 2	33	15 20
Mississippi Brilla	24	16	8 7 7	5 6	3	26	23
Baton Rouge Capitals DFW Tornados	22	16	7	8 7	1	20	23 23 20
New Orleans Shell Shockers	21 18	16 16	6	8	3	17 18	28
Houston Leones	11	16	5 3	11	2	17	38
Southeast Division	35	40	44	2	2	20	40
Central Florida Kraze Bradenton Academics	34 29	16 16	11 10	3 2 5	2 4 2	38 37	18 13
Cary RailHawks U23's	29	16	9	5		40	29
Atlanta Silverbacks U23's Panama City Pirates	28 24	16 16	9 7	6	1	38 35	29 20
Carolina Dynamo	23	16	7	7	3	35	31
Nashville Metros	9	16	3	13 15	0	12	42
Palm Beach Pumas* (-4)	-1	16	1	15	0	9	62
Western Conference Northwest Division							
Tacoma Tide	34	16	11	4	1	46	23
Vancouver Whitecaps Residency	34	16	11	4	1	34 31	14
Yakima Reds BYU Cougars	28 24	16 16	9 7	6	3	21	25 20
Ogden Outlaws	20	16	6	8	1 3 2 3 5 2	18	21 32 35
Abbotsford Mariners	18	16	5	8	3	26	32
Cascade Surge Spokane Spiders	14 11	16 16	3	8 11	2	17 20	35 43
Southwest Division							
San Fernando Valley Quakes	30	16	8	2	6	32	25
Ventura County Fusion	29 27	16 16	9	5 5	3	38 24	27 14
Fresno Fuego Ventura County Fusion San Francisco Seals	27	16	8	5	2 3 3 3	21	17
San Jose Frogs Los Angeles Legends	24 22	16 16	7	6	3	26 32	20
Bakersfield Brigade	19	16	6 4	6 5	4	16	25 21
Orange County Blue Star Southern California Seahorses	18	16	5	8	3 5	24	31
Southern California Seahorses Lancaster Rattlers	14 10	16 16	5 3 2	8 10	5	15 18	31 27 39
* received point deductions for use of inell					7	10	33
			.,				

2008 PDL PLAYOFFS

Central Conference

Divisional Rd - July 22-23 Toronto 1 :: 2 Cleveland Colorado 1 :: 3 Thunder Bay Kalamazoo 2 :: 0 Chicago Semifinals - July 26 (Michigan) Cleveland 0 :: 2 Thunder Bay Kalamazoo 3 :: OT :: 1 Michigan

Final - July 27

Kalamazoo 0 :: 4 Thunder Bay

Western Conference

Semifinals - July 26 (Fresno) Vancouver 3 :: OT :: 1 SFV Fresno 0 :: 3 Tacoma Final - July 27 Vancouver 4 :: 1 Tacoma

Eastern Conference

Semifinals - July 25 (Reading)
Newark 2 :: OT :: 4 Reading
Cape Cod (3) 0 :: PK :: 0 (5) Brooklyn
Final - July 27
Brooklyn 0 :: 1 Reading

Southern Conference

Semifinals - July 25 (C Florida) Laredo 2 :: 1 Central Florida Bradenton 1 :: 2 Austin Final - July 26 Laredo 3 :: 1 Austin

PDL Semifinals

August 2 (Thunder Bay) Vancouver 1 :: 2 Thunder Bay August 2 (Laredo) Reading 0 :: 2 Laredo

PDL Championship

August 9 (Laredo)

Thunder Bay (4) 1 :: PK :: 1 (1) Laredo



Central Conference Great Lakes Division	Pts	GP	14/		_	GF	64
Michigan Bucks	36	16	W	2	T 3	48	GA 15
Chicago Fire Premier	28 23 22	16	8	4	4	23	17
West Michigan Edge	23	16	6	5	5	23 21	24
Toronto Lynx	22	16	6	6	4	25	21
Indiana Invaders	17 16	16 16	5 5	9	2	19 22	31 35
Cleveland Internationals Fort Wayne Fever	13	16	4	11	1	21	38
Heartland Division				• • •	•		-
Thunder Bay Chill	33 30	16	10	3	3	35 39	17
St. Louis Lions	30	16	10	6	0	39	24
Kansas City Brass Des Moines Menace	29 25	16 16	8	3 7	5 1	26 41	28 24
Colorado Rapids U-23	25	16	7	5	4	37	22
Springfield Demize (-1)	12	16	4	11	1	16	44
Sioux Falls SpitFire	11	16	3	11	2	15	41
Eastern Conference	ъ.				_	٥-	
Mid Atlantic Division Hampton Roads Piranhas	Pts 44	GP 16	W 14	L 0	T 2	GF 42	GA 6
Ocean City Barons	31	16	9	3	4	33	20
Virginia Legacy	31 29	16	9	5	2	28	20
Reading Rage	25	16	7	5	4	30	29
Fredericksburg Gunners	23 19	16	7	7 7	2	31 23	22 25
Richmond Kickers Future Delaware Dynasty	11	16 16	5 3	11	2	20	35
Northern Virginia Royals	11	16	3	11	2	15	48
West Virginia Chaos (-1)	10	16	3	11	2	20	37
Northeast Division			_		_		
Cape Cod Crusaders Brooklyn Knights Westchester Flames	33 30	16 16	9	1	6 3 5 3 2	35 31	15
Westchester Flames	26	16	9 7	4	5	34	24 17
Long Island Rough Riders	24	16	7 7	6	3	26	22
Albany Admirals	23	16	7	7	2	20	27
Vermont Voltage Ottawa Fury	15 14	16 16	4	9	3	20 17	43 21
Rhode Island Stingrays	13	16	4	11	5 1	19	33
Southern Conference							
Mid South Division	Pts	GP	w	L	т	GF	GA
Mid South Division Laredo Heat	34	16	10	2	4	29	12
Mid South Division Laredo Heat El Paso Patriots	34 26	16 16	10	2 6	4	29 19	12 17
Mid South Division Laredo Heat El Paso Patriots DFW Tornados	34	16	10 8 7	2	4 2 3	29	12
Mid South Division Laredo Heat El Paso Patriots DFW Tornados Mississippi Brilla New Orleans Shell Shockers	34 26 24 23 20	16 16 16 16	10 8 7 6 5	2 6 6 5	4 2 3 5 5	29 19 22 30 28	12 17 24 21 22
Mid South Division Laredo Heat El Paso Patriots DFW Tornados Mississippi Brilla New Orleans Shell Shockers Baton Rouge Capitals	34 26 24 23 20 19	16 16 16 16 16	10 8 7 6 5	2 6 6 5 6 7	4 2 3 5 4	29 19 22 30 28 20	12 17 24 21 22 32
Mid South Division Laredo Heat El Paso Patriots DFW Tornados Mississippi Brilla New Orleans Shell Shockers Baton Rouge Capitals Austin Lightning	34 26 24 23 20	16 16 16 16	10 8 7 6	2 6 6 5	4 2 3 5 5	29 19 22 30 28	12 17 24 21 22
Mid South Division Laredo Heat El Paso Patriots DFW Tornados Mississippi Brilla New Orleans Shell Shockers Baton Rouge Capitals Austin Lightning South Atlantic Division Southeast Division	34 26 24 23 20 19	16 16 16 16 16	10 8 7 6 5	2 6 6 5 6 7	4 2 3 5 4	29 19 22 30 28 20	12 17 24 21 22 32
Mid South Division Laredo Heat El Paso Patriots DFW Tornados Mississippi Brilla New Orleans Shell Shockers Baton Rouge Capitals Austin Lightning South Atlantic Division Carolina Dynamo	34 26 24 23 20 19 10	16 16 16 16 16 16	10 8 7 6 5 5 3	2 6 6 5 6 7 12 3	4 2 3 5 5 4 1	29 19 22 30 28 20 13	12 17 24 21 22 32 31
Mid South Division Laredo Heat El Paso Patriots DFW Tornados Mississippi Brilla New Orieans Shell Shockers Baton Rouge Capitals Austin Lightning South Atlantic Division Southeast Division Carolina Dynamo Central Florida Kraze	34 26 24 23 20 19 10	16 16 16 16 16 16 16	10 8 7 6 5 5 3 11 11	2 6 6 5 6 7 12 3 4	4 2 3 5 5 4 1 2 1	29 19 22 30 28 20 13	12 17 24 21 22 32 31
Mid South Division Laredo Heat El Paso Patriots DFW Tornados Mississippi Brilla New Orleans Shell Shockers Baton Rouge Capitals Austin Lightning South Atlantic Division Southeast Division Carolina Dynamo Central Florida Kraze Atlanta Silverbacks U23's	34 26 24 23 20 19 10 35 34 34	16 16 16 16 16 16 16 16	10 8 7 6 5 5 3 11 11 10	2 6 6 5 6 7 12 3 4 2	4 2 3 5 5 4 1 2 1 4	29 19 22 30 28 20 13 41 47 32	12 17 24 21 22 32 31 14 21 14
Mid South Division Laredo Heat El Paso Patriots DFW Tornados Mississippi Brilla New Orleans Shell Shockers Baton Rouge Capitals Austin Lightning South Atlantic Division Southeast Division Carolina Dynamo Central Florida Kraze Atlanta Silverbacks U23's Bradenton Academics	34 26 24 23 20 19 10 35 34 34 28	16 16 16 16 16 16 16 16 16	10 8 7 6 5 5 3 11 10 8	2 6 6 5 6 7 12 3 4 2 4	4 2 3 5 5 4 1 2 1 4 4	29 19 22 30 28 20 13 41 47 32 39	12 17 24 21 22 32 31 14 21 14 19
Mid South Division Laredo Heat El Paso Patriots DFW Tornados Mississippi Brilla New Orleans Shell Shockers Baton Rouge Capitals Austin Lightning South Atlantic Division Southeast Division Carolina Dynamo Carolina Dynamo Central Florida Kraze Atlanta Silverbacks U23's Bradenton Academics Cary RailHawks U23's Palm Beach Pumas (-2)	34 26 24 23 20 19 10 35 34 34 28 24 11	16 16 16 16 16 16 16 16 16 16 16 16 16 1	10 8 7 6 5 5 5 3 11 11 10 8 7 4	2 6 6 5 6 7 12 3 4 2 4 6 10	4 2 3 5 5 4 1 2 1 4 4 3 1	29 19 22 30 28 20 13 41 47 32 39 22 20	12 17 24 21 22 32 31 14 21 14 19 17
Mid South Division Laredo Heat El Paso Patriots DFW Tornados Mississippi Brilla New Orleans Shell Shockers Baton Rouge Capitals Austin Lightning South Atlantic Division Southeast Division Carlolina Dynamo Central Florida Kraze Atlanta Silverbacks U23's Bradenton Academics Cary RailHawks U23's Palm Beach Pumas (-2) Nashville Metros	34 26 24 23 20 19 10 35 34 28 24 11 9	16 16 16 16 16 16 16 16 16 16 16 16 16 1	10 8 7 6 5 5 3 11 11 10 8 7 4 2	2 6 6 5 6 7 12 3 4 2 4 6 10 11	4 2 3 5 5 4 1 2 1 4 4 3 1 3	29 19 22 30 28 20 13 41 47 32 39 22 20 12	12 17 24 21 22 32 31 14 21 14 19 17 36 32
Mid South Division Laredo Heat El Paso Patriots DFW Tornados Mississippi Brilla New Orleans Shell Shockers Baton Rouge Capitals Austin Lightning South Atlantic Division Southeast Division Carolina Dynamo Carolina Dynamo Carlari Florida Kraze Atlanta Silverbacks U23's Bradenton Academics Cary RailHawks U23's Palim Beach Pumas (-2) Nashville Metros Cocoa Expos	34 26 24 23 20 19 10 35 34 34 28 24 11	16 16 16 16 16 16 16 16 16 16 16 16 16 1	10 8 7 6 5 5 5 3 11 11 10 8 7 4	2 6 6 5 6 7 12 3 4 2 4 6 10	4 2 3 5 5 4 1 2 1 4 4 3 1	29 19 22 30 28 20 13 41 47 32 39 22 20	12 17 24 21 22 32 31 14 21 14 19 17
Mid South Division Laredo Heat El Paso Patriots DFW Tornados Mississippi Brilla New Orleans Shell Shockers Baton Rouge Capitals Austin Lightning South Atlantic Division Southeast Division Carolina Dynamo Central Florida Kraze Atlanta Silverbacks UZ3's Bradenton Academics Cary RailHawks UZ3's Palm Beach Pumas (-2) Nashville Metros Cocoa Expos Western Conference	34 26 24 23 20 19 10 35 34 34 28 24 11 9 2	16 16 16 16 16 16 16 16 16 16 16 16 16 1	10 8 7 6 5 5 5 3 11 11 10 8 7 4 2 0	2 6 6 5 6 7 12 3 4 2 4 6 10 11 13	4 2 3 5 5 4 1 2 1 4 4 3 1 3 2	29 19 22 30 28 20 13 41 47 32 39 22 20 12 1	12 17 24 21 22 32 31 14 21 14 19 17 36 32 63
Mid South Division Laredo Heat El Paso Patriots DFW Tornados Mississippi Brilla New Orleans Shell Shockers Baton Rouge Capitals Austin Lightning South Atlantic Division Southeast Division Carolina Dynamo Carolina Dynamo Central Florida Kraze Atlanta Silverbacks U23's Bradenton Academics Cary RailHawks U23's Palm Beach Pumas (-2) Nashville Metros Cocoa Expos Western Conference Northwest Division	34 26 24 23 20 19 10 35 34 34 28 24 11 9 2	16 16 16 16 16 16 16 16 16 16 16 16 16 1	10 8 7 6 5 5 5 3 11 11 10 8 7 4 2 0 W	2 6 6 5 6 7 12 3 4 2 4 6 10 11 13 L	4 2 3 5 5 4 1 2 1 4 4 3 1 3 2 T	29 19 22 30 28 20 13 41 47 32 39 22 20 12 1	12 17 24 21 22 32 31 14 21 14 19 17 36 32 63 GA
Mid South Division Laredo Heat El Paso Patriots DFW Tornados Mississippi Brilla New Orleans Shell Shockers Baton Rouge Capitals Austin Lightning South Atlantic Division Southeast Division Carolina Dynamo Carolina Dynamo Cartral Florida Kraze Atlanta Silverbacks UZ3's Bradenton Academics Cary RailHawks UZ3's Palim Beach Pumas (-2) Nashville Metros Cocoa Expos Western Conference Northwest Division BYU Cougars	34 26 24 23 20 19 10 35 34 34 28 24 11 9 2	16 16 16 16 16 16 16 16 16 16 16 16 16 1	10 8 7 6 5 5 5 3 11 11 10 8 7 4 2 0	2 6 6 5 6 7 12 3 4 2 4 6 10 11 13 L 1 4	4 2 3 5 5 4 1 2 1 4 4 3 1 3 2	29 19 22 30 28 20 13 41 47 32 39 22 20 12 1 GF	12 17 24 21 22 32 31 14 21 14 19 17 36 32 63
Mid South Division Laredo Heat El Paso Patriots DFW Tornados Mississippi Brilla New Orleans Shell Shockers Baton Rouge Capitals Austin Lightning South Atlantic Division Southeast Division Carolina Dynamo Central Florida Kraze Atlanta Silverbacks UZ3's Bradenton Academics Cary RailHawks UZ3's Palm Beach Pumas (-2) Nashville Metros Cocoa Expos Western Conference Northwest Division BYU Cougars Tacoma Tide Abbotsford Rangers	34 26 24 23 20 19 10 35 34 34 28 21 19 2 Pts	16 16 16 16 16 16 15 16 GP 16 16 16	10 8 7 6 5 5 3 11 11 10 8 7 4 2 0 W 13 10 6	2 6 6 5 6 7 12 3 4 2 4 6 10 11 13 L 1 4 6	4 2 3 5 5 5 4 1 2 1 4 4 3 1 3 2 T 2 2	29 19 22 30 28 20 13 41 47 32 39 22 20 12 1 GF	12 17 24 21 22 32 31 14 21 17 36 32 63 GA 14 23 23 23
Mid South Division Laredo Heat El Paso Patriots DFW Tornados Mississippi Brilla New Orleans Shell Shockers Baton Rouge Capitals Austin Lightning South Atlantic Division Southeast Division Carolina Dynamo Central Florida Kraze Atlanta Silverbacks U23's Bradenton Academics Cary RailHawks U23's Palm Beach Pumas (-2) Nashville Metros Cocoa Expos Western Conference Northwest Division BYU Cougars Tacoma Tide Abbotsford Rangers Ogden Outlaws	34 26 24 23 20 19 10 35 34 28 24 11 9 2 Pts 41 32 22 21	16 16 16 16 16 16 15 16 16 16 16 16 16 16 16 16 16 16 16 16	10 87 65 55 3 11 11 10 87 42 0 W 13 10 66	2 6 6 5 6 7 12 3 4 2 4 6 10 11 13 L 1 4 6 7	4 2 3 5 5 5 4 1 2 1 4 4 3 1 3 2 T 2 2	29 19 22 30 28 20 13 41 47 32 39 22 20 12 1 GF	12 17 24 21 22 32 31 14 21 14 19 17 36 32 63 GA 14 23 23 23 23 23 23 23 23 23 23 23 23 23
Mid South Division Laredo Heat El Paso Patriots DFW Tornados Mississippi Brilla New Orleans Shell Shockers Baton Rouge Capitals Austin Lightning South Atlantic Division Southeast Division Carolina Dynamo Central Florida Kraze Atlanta Silverbacks U23's Bradenton Academics Cary RailHawks U23's Palm Beach Pumas (-2) Nashville Metros Cocoa Expos Western Conference Northwest Division SYU Cougars Tacoma Tide Abbotsford Rangers Ogden Outlaws Spokane Spiders	34 26 24 23 20 19 10 35 34 34 34 28 24 11 9 2 Pts 41 32 22 21 18	16 16 16 16 16 16 15 16 16 16 16 16 16 16 16 16 16 16 16 16	10 8 7 6 5 5 5 3 11 11 10 8 7 4 2 0 W 13 10 6 6 6	2 6 6 5 6 7 12 3 4 2 4 6 10 1 1 1 3 L 1 4 6 7 10	4235541 21443132 T 22430	29 19 22 30 28 20 13 41 47 32 39 22 20 12 1 1 GF 37 36 38 23 25	12 17 24 21 22 32 31 14 19 17 36 32 63 GA 49
Mid South Division Laredo Heat El Paso Patriots DFW Tornados Mississippi Brilla New Orleans Shell Shockers Baton Rouge Capitals Austin Lightning South Atlantic Division Southeast Division Carolina Dynamo Central Florida Kraze Atlanta Silverbacks U23's Bradenton Academics Cary RailHawks U23's Palm Beach Pumas (-2) Nashville Metros Cocoa Expos Western Conference Northwest Division BYU Cougars Tacoma Tide Abbotsford Rangers Ogden Outlaws Spokane Spiders Yakima Reds	34 26 24 23 20 19 10 35 34 28 24 11 9 2 Pts 41 32 22 21	16 16 16 16 16 16 15 16 16 16 16 16 16 16 16 16 16 16 16 16	10 87 65 55 3 11 11 10 87 42 0 W 13 10 66	2 6 6 5 6 7 12 3 4 2 4 6 10 11 13 L 1 4 6 7	4 2 3 5 5 5 4 1 2 1 4 4 3 1 3 2 T 2 2	29 19 22 30 28 20 13 41 47 32 39 22 20 12 1 GF	12 17 24 21 22 32 31 14 19 17 36 32 63 GA 49
Mid South Division Laredo Heat El Paso Patriots DFW Tornados Mississippi Brilla New Orleans Shell Shockers Baton Rouge Capitals Austin Lightning South Atlantic Division Southeast Division Carolina Dynamo Central Florida Kraze Atlanta Silverbacks U23's Bradenton Academics Cary RailHawks U23's Palm Beach Pumas (-2) Nashville Metros Cocoa Expos Western Conference Northwest Division BYU Cougars Tacoma Tide Abbotsford Rangers Ogden Outlaws Spokane Spiders Yakima Reds Cascade Surge Southwest Division	34 26 24 23 20 19 10 35 34 34 28 24 11 9 2 Pts 41 32 22 21 18 12 11	16 16 16 16 16 16 16 16 16 16 16 16 16 1	10 8 7 6 5 5 5 3 11 11 10 8 7 4 2 0 W 13 16 6 6 6 6 3 3 3 8 7 8 7 8 7 8 7 8 7 8 7 8 7 8 7 8	2 6 6 5 6 7 12 3 4 2 4 6 10 11 13 L 1 4 6 7 10 10	4235541 21443132 T 2243032	29 19 22 30 28 20 13 41 47 32 22 20 12 1 GF 37 36 38 23 25 21 17	12 17 24 21 22 32 31 14 21 17 36 32 63 GA 14 23 22 49 35 38
Mid South Division Laredo Heat El Paso Patriots DFW Tornados Mississippi Brilla New Orleans Shell Shockers Baton Rouge Capitals Austin Lightning South Atlantic Division Southeast Division Carolina Dynamo Central Florida Kraze Atlanta Silverbacks U23's Bradenton Academics Cary RailHawks U23's Palm Beach Pumas (-2) Nashville Metros Cocoa Expos Western Conference Northwest Division BYU Cougars Tacoma Tide Abbotsford Rangers Ogden Outlaws Spokane Spiders Yakima Reds Cascade Surge Southwest Division Fresno Fuego	34 26 24 23 20 19 10 35 34 34 28 24 11 9 2 Pts 41 18 22 21 11 32	16 16 16 16 16 16 16 16 16 16 16 16 16 1	10 8 7 6 5 5 3 11 11 10 8 7 4 2 0 W 13 10 6 6 6 3 3 10	26656712 3424610113 L146710111 4	4235541 21443132 T 2243032 2	29 19 22 23 30 28 20 13 41 47 32 39 22 20 12 1 GF 37 36 38 23 25 21 17	12 17 24 21 22 32 31 14 21 14 19 17 36 32 32 35 63 63 63 63 63 63 63 63 64 64 64 64 64 64 64 64 64 64 64 64 64
Mid South Division Laredo Heat El Paso Patriots DFW Tornados Mississippi Brilla New Orleans Shell Shockers Baton Rouge Capitals Austin Lightning South Atlantic Division Southeast Division Carolina Dynamo Central Florida Kraze Atlanta Silverbacks U23's Bradenton Academics Cary RailHawks U23's Palm Beach Pumas (-2) Nashville Metros Cocoa Expos Western Conference Northwest Division BYU Cougars Tacoma Tide Abbotsford Rangers Ogden Outlaws Spokane Spiders Yakima Reds Cascade Surge Southwest Division Fresno Fuego San Fernando Valley Quakes	34 26 24 23 20 19 10 35 34 34 28 41 11 9 2 Pts 41 322 221 11 32 32	16 16 16 16 16 16 16 16 16 16 16 16 16 1	10 8 7 6 5 5 5 3 11 11 10 8 7 4 2 0 W 13 10 6 6 6 3 3 10 9	26656712 3424601113 L 146710111 42	4235541 21443132 T 2243032 2	29 19 22 30 28 20 13 41 47 32 39 22 20 12 1 GF 37 36 38 23 25 21 17 41 41 41 41 41 41 41 41 41 41 41 41 41	12 17 24 21 22 32 31 14 21 14 19 17 36 32 49 35 38 28 49 49 49 49 49 49 49 49 49 49 49 49 49
Mid South Division Laredo Heat El Paso Patriots DFW Tornados Mississippi Brilla New Orleans Shell Shockers Baton Rouge Capitals Austin Lightining South Atlantic Division Southeast Division Carolina Dynamo C	34 26 24 23 20 19 10 35 34 34 28 24 11 32 22 21 18 21 11 32 32 31 30 30	16 16 16 16 16 16 16 16 16 16 16 16 16 1	10 8 7 6 5 5 3 11 11 10 8 7 4 2 0 W 13 10 6 6 6 3 3 10 9 10	26656712 3424601113 L 146710111 425	4235541 21443132 T 2243032 251	29 19 22 23 30 28 20 13 41 47 32 39 22 20 12 1 GF 37 36 38 38 25 21 17 41 41 41 41 41 41 41 41 41 41 41 41 41	12 12 12 12 22 32 31 14 11 19 17 36 32 36 36 36 36 36 36 36 36 36 36 36 36 36
Mid South Division Laredo Heat El Paso Patriots DFW Tornados Mississippi Brilla New Orleans Shell Shockers Baton Rouge Capitals Austin Lightinig South Atlantic Division Southeast Division Carolina Dynamo Carolina Bynamo Carolina Bynamo Carolina Silverbacks U23's Briadenton Academics Faladenton Academics Calina Bach Pumsa (-2) Hashville Metros Cocoa Expos Western Conference Northwest Division BYU Cougars Tacoma Tide Abbotsor Spokane Spiders Yakima Reds Cascade Surge Southwest Division Fresno Fuego San Fernando Valley Quakes San Jose Frogs Ventura County Fusion Los Angeles Sform	34 26 24 23 20 19 10 35 34 34 28 24 11 32 22 21 18 21 11 32 32 31 30 30	16 16 16 16 16 16 16 16 16 16 16 16 16 1	10 8 7 6 5 5 3 11 11 10 8 7 4 2 0 W 13 10 6 6 6 3 3 10 9 10 9 6	26656712 34246101113 L 1467101011 42545	4235541 21443132 T 2243032 251	29 19 22 23 30 28 20 13 41 47 32 29 20 12 1 GF 37 37 36 38 23 25 17 41 41 41 41 41 41 41 41 41 41 41 41 41	12 12 12 12 22 32 31 14 11 19 17 36 32 36 36 36 36 36 36 36 36 36 36 36 36 36
Mid South Division Laredo Heat El Paso Patriots DFW Tornados Mississippi Brilla New Orleans Shell Shockers Baton Rouge Capitals Austin Lightning South Atlantic Division Southeast Division Carolina Dynamo Central Florida Kraze Atlanta Silverbacks U23's Paradenton Academics Cary RailHawks U23's Palm Beach Pumas (-2) Nashville Metros Cocoa Expos Western Conference Northwest Division BYU Cougars Tacoma Tide Abbotsford Rangers Ogden Outlaws Spokane Spiders Yakima Reds Cascade Surge Southwest Division Fresno Fuego San Fernando Valley Quakes San Jose Frogs Ventura County Fusion Los Angeles Storm San Fransicos Seals	34 26 24 23 20 19 10 35 34 41 19 9 2 Pts 41 1 32 22 21 1 1 32 32 31 30 23 20	16 16 16 16 16 16 16 16 16 16 16 16 16 1	10 8 7 6 5 5 3 11 11 10 8 7 4 2 0 W 3 10 6 6 6 6 3 3 10 9 10 9 6 6	26656712 34246101113 L 1467101011 425458	4235541 21443132 T 2243032 251352	29 19 22 30 28 20 13 41 47 32 22 20 21 1 GF 37 36 38 23 25 21 17 41 32 41 47 47 47 47 47 47 47 47 47 47 47 47 47	12 12 12 22 32 31 14 11 14 19 17 36 32 36 38 49 35 38 49 38 49 49 49 49 49 49 49 49 49 49 49 49 49
Mid South Division Laredo Heat El Paso Patriots DFW Tornados Mississippi Brilla New Orleans Shell Shockers Baton Rouge Capitals Austin Lightning South Atlantic Division Southeast Division Carolina Dynamo Central Florida Kraze Atlanta Silverbacks U23's Paradenton Academics Cary RailHawks U23's Palm Beach Pumas (-2) Nashville Metros Cocoa Expos Western Conference Northwest Division BYU Cougars Tacoma Tide Abbotsford Rangers Ogden Outlaws Spokane Spiders Yakima Reds Cascade Surge Southwest Division Fresno Fuego San Fernando Valley Quakes San Jose Frogs Ventura County Fusion Los Angeles Storm San Fransicos Seals	34 264 23 20 19 10 35 34 344 28 24 11 9 2 Pts 132 221 11 32 32 31 32 20 20 20	16 16 16 16 16 16 16 16 16 16 16 16 16 1	10 8 7 6 5 5 3 11 11 10 8 7 4 2 0 W 13 10 6 6 6 6 3 3 10 9 10 9 6 6 5	26656712 3424601113 L 146710111 4254586	4235541 21443132 T 2243032 2513525	29 19 22 30 28 20 13 41 47 32 39 22 20 12 1 GF 37 36 38 23 25 17 41 41 47 27 27 41 41 47 47 41 47 47 47 47 47 47 47 47 47 47 47 47 47	12 12 12 12 22 32 31 14 21 14 19 17 36 36 36 36 36 36 36 36 36 36 36 36 36
Mid South Division Laredo Heat El Paso Patriots DFW Tornados Mississippi Brilla New Orleans Shell Shockers Baton Rouge Capitals Austin Lightning South Atlantic Division Southeast Division Carolina Dynamo Central Florida Kraze Atlanta Silverbacks U23's Bradenton Academics Cary RailHawks U23's Palm Beach Pumas (-2) Nashville Metros Cocoa Expos Western Conference Northwest Division BYU Cougars Tacoma Tide Abbotsford Rangers Ogden Outlaws Spokane Spiders Yakima Reds Cascade Surge Southwest Division Fresno Fuego San Fernando Valley Quakes San Jose Frogs Ventura County Fusion Los Angeles Storm San Fransicos Seals Southmer Usion	34 26 24 23 20 19 10 35 34 41 19 9 2 Pts 41 1 32 22 21 1 1 32 32 31 30 23 20	16 16 16 16 16 16 16 16 16 16 16 16 16 1	10876553 1111087420 W 1310666633 10910966563	26656712 34246101113 L 1467101011 425458	4235541 21443132 T 2243032 251352	29 19 22 30 28 20 13 41 47 32 22 20 21 1 GF 37 36 38 23 25 21 17 41 32 41 47 47 47 47 47 47 47 47 47 47 47 47 47	12 12 12 22 32 31 14 11 14 19 17 36 32 36 38 49 35 38 49 38 49 49 49 49 49 49 49 49 49 49 49 49 49
Mid South Division Laredo Heat El Paso Patriots DFW Tornados Mississippi Brilla New Orleans Shell Shockers Baton Rouge Capitals Austin Lightning South Atlantic Division Southeast Division Carolina Dynamo Central Florida Kraze Atlanta Silverbacks U23's Paradenton Academics Cary RailHawks U23's Palm Beach Pumas (-2) Nashville Metros Cocoa Expos Western Conference Northwest Division BYU Cougars Tacoma Tide Abbotsford Rangers Ogden Outlaws Spokane Spiders Yakima Reds Cascade Surge Southwest Division Fresno Fuego San Fernando Valley Quakes San Jose Frogs Ventura County Fusion Los Angeles Storm San Fransicos Seals	34 26 24 23 20 19 10 35 34 34 28 41 19 2 22 21 11 32 22 21 11 32 23 21 32 32 32 32 32 32 32 32 32 32 32 32 32	16 16 16 16 16 16 16 16 16 16 16 16 16 1	10 8 7 6 5 5 3 11 11 10 8 7 4 2 0 W 3 10 6 6 6 6 3 3 10 9 10 9 6 6	26656712 3424601113 L 146710111 425458610	4235541 21443132 T 2243032 25135250	29 19 22 30 28 20 21 31 41 47 32 39 22 20 21 1 7 36 36 38 23 24 24 27 27 28 28 29 29 20 20 21 21 21 21 21 21 21 21 21 21 21 21 21	12 12 12 12 12 12 12 12 12 12 13 13 14 12 14 14 19 17 17 17 18 18 18 18 18 18 18 18 18 18 18 18 18

2007 PDL PLAYOFFS

Central Conference

Semifinals - July 27 (Michigan) Chicago 3 :: 1 Thunder Bay St Louis 1 :: 4 Michigan Final - July 28

Chicago 0 :: 3 Michigan Western Conference

Semifinals - July 27 (Fresno) San Fernando Valley 0 :: 2 BYU Tacoma 1 :: OT :: 4 Fresno Final - July 28

Fresno 3 :: 0 BYU

Eastern Conference

Semifinals - July 27 (Ocean City)
Brooklyn (6) 1 :: PK :: 1 (5) Hampton Roads
Ocean City 0 :: 5 Cape Cod

Final - July 28 Brooklyn 1 :: 0 Cape Cod

Southern Conference

Semifinals - July 27 (Laredo) El Paso 0 :: 1 Carolina Central Florida 0 :: 3 Laredo Final - July 28

Laredo 2 :: 1 Carolina PDL Semifinals

August 6

Brooklyn (4) 1 :: PK :: 1 (5) Michigan

Fresno 0 :: 1 Laredo

PDL Championship August 11

Michigan (3) 0 :: PK :: 0 (4) Laredo



Central Conference Great Lakes Division	Pts	GP	w	L	т	GF	GA
Chicago Fire Premier	42	16	14	2	0	41	15
Michigan Bucks	30 28	16	9	4	3	38 31 23	21 26
Indiana Invaders Kalamazoo Kingdom	28	16 16	8	4 6	4	31	26
West Michigan Edge	21	16	6	7		23	29
Fort Wayne Fever	8	16	1	10	3 5 3	18	33
Cleveland Internationals	6	16	1	12	3	14	45
Heartland Division Boulder Rapids Reserve	42	16	14	2	0	42	14
Des Moines Menace	32	16	10	4	2	41	25
Kansas City Brass	28	16	8	4	4	23	17
St. Louis Líons	27 15	16 16	7	3	6 3	25 21	18 30
Sioux Falls SpitFire Colorado Springs Blizzard	12	16	3	10	3	20	36
Thunder Bay Chill	9	16	3	11	3	21	36 36
Eastern Conference							
Mid Atlantic Division	Pts	GP	w	L	Т	GF	GA
Virginia Beach Submariners	31	16	10	5	1	36	19
Virginia Legacy West Virginia Chaos	28 21	16 16	8	4	4	31 26	20 33
Northern Virginia Royals	18	16	6	10	0	21	41
Richmond Kickers Future	15	16	4	9	3	23	31
New England Division							
Cape Cod Crusaders	44	16	14	0	2	39	10
Ottawa Fury Rhode Island Stingrays	24 20	16 16	7 6	6 8	3	25 33	24 29
Albany Admirals	15	16	4	9	3	12	24
Vermont Voltage	13	16	3	9	4	16	36
Northeast Division				_			
Westchester Flames	31	16	10	5	1	37	27
Ocean City Barons	24 20	16 16	6	4 8	6	31 21	20
Reading Rage Delaware Dynasty	17	16	5	9	2	26	32 36
	14	16	4	10	2	21	29
Brooklyn Knights							
Southern Conference	14	10	7	10			
Southern Conference Mid South Division	Pts	GP	w	L	т	GF	GA
Southern Conference Mid South Division	Pts 42	GP 16	W 14	L	т	GF	GA 19
Southern Conference Mid South Division Laredo Heat DFW Tornados	Pts 42 25	GP 16 16	W 14 8	L 2 7	T 0	GF 38 25	GA 19 21
Southern Conference Mid South Division Laredo Heat DFW Tornados El Paso Patriots	Pts 42 25	GP 16	W 14 8 7 4	L 2 7 7	т	GF	GA 19 21 18 33
Southern Conference Mid South Division Laredo Heat DFW Tornados El Paso Patriots New Orleans Shell Shockers	Pts 42	GP 16 16 16	W 14 8 7	L 2 7	T 0 1 2	GF 38 25 28	GA 19 21 18
Southern Conference Mid South Division Laredo Heat DFW Tornados El Paso Patriots New Orleans Shell Shockers Austin Lightning South Atlantic Division	Pts 42 25 23 13 11	GP 16 16 16 16	W 14 8 7 4 3	L 2 7 7 11	T 0 1 2 1 2	GF 38 25 28 22 19	GA 19 21 18 33 45
Southern Conference Mid South Division Laredo Heat DFW Tornados El Paso Patriots New Orleans Shell Shockers Austin Lighthing South Atlantic Division Carolina Dynamo	Pts 42 25 23 13 11	GP 16 16 16 16 16	W 14 8 7 4 3	L 2 7 7 11 11	T 0 1 2 1 2 2	GF 38 25 28 22 19	GA 19 21 18 33 45
Southern Conference Mid South Division Laredo Heat DFW Tornados El Paso Patriots New Orleans Shell Shockers Austin Lightning South Atlantic Division Carolina Dynamo Augusta Fireball	Pts 42 25 23 13 11 44 31	GP 16 16 16 16 16 16	W 14 8 7 4 3 14 9	L 2 7 7 11 11 0 3	T 0 1 2 1 2 2 4	GF 38 25 28 22 19 41 31	GA 19 21 18 33 45
Southern Conference Mid South Division Laredo Heat DFW Tornados El Paso Patriots New Orleans Shell Shockers Austin Lighthing South Atlantic Division Carolina Dynamo Augusta Fireball Atlanta Silverbacks U23's	Pts 42 25 23 13 11	GP 16 16 16 16 16	W 14 8 7 4 3	L 2 7 7 11 11	T 0 1 2 1 2 4 4 5	GF 38 25 28 22 19	GA 19 21 18 33 45 12 18 27 32
Southern Conference Mid South Division Laredo Heat DFW Tornados El Paso Patriots New Orleans Shell Shockers Austin Lightning South Atlantic Division Carolina Dynamo Augusta Fireball	Pts 42 25 23 13 11 44 31 22	GP 16 16 16 16 16 16 16	W 14 8 7 4 3 14 9 6	L 2 7 7 11 11 0 3	T 0 1 2 1 2 2 4	GF 38 25 28 22 19 41 31 27	GA 19 21 18 33 45
Southern Conference Mid South Division Laredo Heat DFW Tornados El Paso Patriots New Orleans Shell Shockers Austin Lightning South Atlantic Division Carolina Dynamo Augusta Fireball Atlanta Silverbacks U23's Raleigh Elie Nashville Metros Southes Division	Pts 42 25 23 13 11 44 31 22 17 14	GP 16 16 16 16 16 16 16 16	W 14 8 7 4 3 14 9 6 4 3	L 2 7 7 11 11 0 3 6 7 8	T 0 1 2 1 2 4 4 5 5	GF 38 25 28 22 19 41 31 27 29 24	GA 19 21 18 33 45 12 18 27 32 35
Southern Conference Mid South Division Laredo Heat DFW Tornados El Paso Patriots New Orleans Shell Shockers Austin Lighthing South Atlantic Division Carolina Dynamo Augusta Fireball Atlanta Silverbacks U23's Raleigh Elite Nashville Metros Southeast Division Bradenton Academics	Pts 42 25 23 13 11 44 31 22 17 14 34	GP 16 16 16 16 16 16 16 16 16	W 14 8 7 4 3 14 9 6 4 3 11	L 2 7 7 11 11 0 3 6 7 8 4	T 0 1 2 1 2 4 4 5 5 1	GF 38 25 28 22 19 41 31 27 29 24	GA 19 21 18 33 45 12 18 27 32 35
Southern Conference Mid South Division Laredo Heat DFW Tornados El Paso Patriots New Orleans Shell Shockers Austin Lightning South Atlantic Division Carolina Dynamo Augusta Fireball Atlanta Silverbacks U23's Raleigh Elite Nashwille Metros Southeas Division Bradenton Academics Central Florida Kraze	Pts 42 25 23 13 11 44 31 22 17 14 34 23	GP 16 16 16 16 16 16 16 16 16 16	W 14 8 7 4 3 14 9 6 4 3 11 7	L 2 7 7 11 11 0 3 6 7 8 4 7	T 0 1 2 1 2 2 4 4 5 5 5 1 2	GF 38 25 28 22 19 41 31 27 29 24 44 24	GA 19 21 18 33 45 12 18 27 32 35 28 28
Southern Conference Mid South Division Laredo Heat DFW Tornados El Paso Patriots New Orleans Shell Shockers Austin Lighthing South Atlantic Division Carolina Dynamo Augusta Fireball Atlanta Silverbacks U23's Raleigh Elite Nashville Metros Southeast Division Bradenton Academics Central Florida Kraze Palm Beach Pumas	Pts 42 25 23 13 11 44 31 22 17 14 34	GP 16 16 16 16 16 16 16 16 16	W 14 8 7 4 3 14 9 6 4 3 11 7 6	L 2 7 7 11 11 0 3 6 7 8 4 7 8 6	T 0 1 2 1 2 2 4 4 5 5 5 1 2	GF 38 25 28 22 19 41 31 27 29 24 44 24 26 39	GA 19 21 18 33 45 12 18 27 32 35 28 28
Southern Conference Mid South Division Laredo Heat DFW Tornados El Paso Patriots New Orleans Shell Shockers Austin Lightning South Atlantic Division Carolina Dynamo Augusta Fireball Atlanta Silverbacks U23's Raleigh Elite Nashwille Metros Southeas Division Bradenton Academics Central Florida Kraze	Pts 42 25 23 13 11 44 31 22 17 14 34 23 20	GP 16 16 16 16 16 16 16 16 16	W 14 8 7 4 3 14 9 6 4 3 11 7	L 2 7 7 11 11 0 3 6 7 8 4 7	T 0 1 2 1 2 4 4 5 5 1	GF 38 25 28 22 19 41 31 27 29 24 44 24	GA 19 21 18 33 45 12 18 27 32 35
Southern Conference Mid South Division Laredo Heat DFW Tornados El Paso Patriots New Orleans Shell Shockers Austin Lightning South Adantic Division Carolina Dynamo Augusta Fireball Atlanta Silverbacks U23's Raleigh Elite Nashville Metros Southes Division Bradenton Academics Central Florida Kraze Palm Beach Pumas Cocoa Expos Ajax Orlando Prospects Western Conference	Pts 42 25 23 13 11 44 31 22 17 14 34 23 20 20 8	GP 16 16 16 16 16 16 16 16 16 16	W 14 8 7 4 3 14 9 6 4 3 11 7 6 5 2	L 2 7 7 111 11 0 3 6 7 8 4 7 8 6 12	T 0 1 2 1 2 2 4 4 5 5 5 1 2 2 5 2	GF 38 25 28 22 19 41 31 27 29 24 42 42 26 39 22	GA 19 21 18 33 45 12 18 27 32 35 28 28 37 35 38
Southern Conference Mid South Division Laredo Heal DFW Tornados El Paso Patriots New Orieans Shell Shockers Austin Lighthing South Atlantic Division Carolina Dynamo Augusta Fireball Atlanta Silverbacks U23's Raleigh Elite Nashville Metros Southeast Division Southeast Division Fardenton Academics Central Florida Kraze Palm Beach Pumas Cocoa Expos Ajax Orlando Prospects Western Conference Western Conference Northwest Division	Pts 42 25 23 13 11 44 31 22 17 14 34 23 20 20 8	GP 16 16 16 16 16 16 16 16 16 16 16 16 16	W 14 8 7 4 3 14 9 6 4 3 11 7 6 5 2 W	L2771111 03678 478612 L	T 0 1 2 1 2 2 4 4 4 5 5 5 1 2 2 5 2 T	GF 38 25 28 22 19 41 31 27 29 24 44 24 26 39 22 GF	GA 19 21 18 33 45 12 18 27 32 35 28 28 37 35 38 GA
Southern Conference Mid South Division Laredo Heat DFW Tornados El Paso Patriots New Orleans Shell Shockers Austin Lightning South Adantic Division Carolina Dynamo Augusta Fireball Atlanta Silverbacks U23's Raleigh Elite Nashville Metros Southes Division Bradenton Academics Central Florida Kraze Palm Beach Pumas Cocoa Expos Ajax Orlando Prospects Western Conference Northwest Division Abbotsford Rangers	Pts 42 25 23 13 11 44 31 22 17 14 34 23 20 8 Pts 30	GP 166 166 166 166 166 166 166 166 166 16	W 14 8 7 4 3 14 9 6 4 3 11 7 6 5 2 W 9	L277111 03678 4786612 L4	T 0 1 2 1 2 2 4 4 4 5 5 5 1 2 2 5 2 T	GF 38 25 28 22 19 41 311 27 29 24 44 24 26 39 22 GF 31	GA 19 21 18 33 45 12 18 27 32 35 28 28 37 35 38 GA
Southern Conference Mid South Division Laredo Heat DFW Tornados El Paso Patriote New Orieans Shell Shockers Austin Lightning South Atlantic Division Carolina Dynamo Augusta Fireball Atlantia Silverbacks U23's Raleigh Elite Nashville Mettros Southeast Division Pardenton Academics Central Florida Kraze Palm Beach Pumas Cocoa Expos Ajax Orlando Prospects Western Conference Northwest Division Abbotsford Rangers BYU Cougars	Pts 42 25 23 13 11 44 31 22 17 14 34 23 20 8 Pts 30 28	GP 166 166 166 166 166 166 166 166 166 16	W 14 8 7 4 3 14 9 6 4 3 11 7 6 5 2 W 9	L2771111 03678 478612 L46	T 0 1 2 1 2 2 4 4 5 5 1 2 2 5 2 T 3 1	GF 38 25 28 22 19 41 31 27 29 24 44 26 39 22 GF 31 22	GA 19 21 18 33 45 12 18 27 32 35 28 28 37 35 38 GA
Southern Conference Mid South Division Laredo Heat DFW Tornados El Paso Patriots New Orleans Shell Shockers Austin Lightning South Adlantic Division Carolina Dynamo Augusta Fireball Atlanta Silverbacks U23's Raleigh Elite Nashville Metros Southeas Division Bradenton Academics Central Florida Kraze Palm Beach Pumas Cocoa Expos Ajax Orlando Prospects Western Conference Northwest Division Abbotsford Rangers BYU Cougars PAkima Reds	Pts 42 25 23 13 11 44 31 22 17 14 34 23 20 8 Pts 30	GP 166 166 166 166 166 166 166 166 166 16	W 14 8 7 4 3 14 9 6 4 3 11 7 6 5 2 W	L277111 03678 4786612 L4	T01212 24455 12252 T3122	GF 38 25 28 22 19 41 27 29 24 44 24 26 39 22 GF 31 22 28 21	GA 19 21 18 33 45 12 18 27 32 35 28 28 37 35 38 GA 17 15 42 42 5
Southern Conference Mid South Division Laredo Heat DFW Tornados El Paso Patriots New Orleans Shell Shockers Austin Lightning South Atlantic Division Carolina Dynamo Augusta Fireball Atlanta Silverbacks U23's Raleigh Elite Nashville Metros Southes Division Bradenton Academics Central Florida Kraze Palm Beach Pumas Cocoa Expos Ajax Orlando Prospects Western Conference Northwest Division Abbotsford Rangers BYU Cougars Yakima Reds Ogden Outlaws Tacoma FC	Pts 42 25 23 13 11 44 31 22 17 14 23 20 8 Pts 28 23 17 16	GP 16 16 16 16 16 16 16 16 16 16 16 16 16	W 14 8 7 4 3 14 9 6 4 3 11 7 6 5 2 W 9 9 7 5 4	L277111 03678 478612 L46798	T01212 24455 12252 T31224	GF 38 25 28 22 19 41 311 27 29 24 44 246 39 22 CF 31 222 28 21 21	GA 19 21 18 33 45 12 18 27 32 35 28 28 28 GA 17 15 24 25 26
Southern Conference Mid South Division Laredo Heat DFW Tornados El Paso Patriote New Orieans Shell Shockers Austin Lightning South Atlantic Division Carolina Dynamo Augusta Fireball Atlantia Silverbacks U23's Raleigh Elite Nashville Metros Southeast Division Southeast Division Fardenton Academics Central Florida Kraze Palm Beach Pumas Cocoa Expos Ajax Orlando Prospects Western Conference Northwest Division Abbotsford Rangers BYU Cougars Yakima Reds Ogden Outlaws Tacoma FC Cascade Surge	Pts 42 255 23 13 11 44 44 23 20 20 8 Pts 30 28 23 17	GP 166 166 166 166 166 166 166 166 166 166	W 14 8 7 4 3 14 9 6 4 3 11 7 6 5 2 W 9 9 7 5	L277111 03678 478612 L4679	T01212 24455 12252 T3122	GF 38 25 28 22 19 41 27 29 24 44 24 26 39 22 GF 31 22 28 21	GA 19 21 18 33 45 12 18 27 32 35 28 28 37 35 38 GA 17 15 42 42 5
Southern Conference Mid South Division Laredo Heat DFW Tornados El Paso Patriots New Orleans Shell Shockers Austin Lightning South Adlantic Division Carolina Dynamo Augusta Fireball Atlanta Silverbacks U23's Raleigh Elite Nashville Metros Southes Division Bradenton Academics Central Florida Kraze Palm Beach Pumas Cocoa Expos Ajax Orlando Prospects Western Conference Northwest Division Abbotsford Rangers BYU Cougars Yakima Reds Ogden Outlaws Tacoma FC Cascade Surge Southwest Division	Pts 42 25 23 13 11 444 311 222 17 17 14 34 23 20 20 8 Pts 30 28 23 17 16 11	GP 16 16 16 16 16 16 16 16 16 16 16 16 16	W 14 8 7 4 3 14 9 6 4 3 11 7 6 5 2 W 9 9 7 5 4 3	L2777111 03678 478612 L4679811	T01212 24455 12252 T312242	GF 38 22 28 22 19 41 31 27 29 24 44 24 26 39 22 GF 31 22 28 21 14	GA 19 21 18 33 45 12 18 27 32 35 28 28 28 28 37 35 36 37 37 32 45 45 45 45 45 45 45 45 45 45 45 45 45
Southern Conference Mid South Division Laredo Heal DFW Tornados El Paso Patriots New Orieans Shell Shockers Austin Lighthing South Atlantic Division Carolina Dynamo Augusta Fireball Atlantia Silverbacks U23's Raleigh Elite Nashville Metros Southeast Division Southeast Division Pardenton Academics Central Florida Kraze Palm Beach Pumas Cocoa Expos Ajax Orlando Prospects Western Conference Northwest Division Abbotsford Rangers BYU Cougars Yakima Reds Ogden Outlaws Tacoma FC Cascade Surge Southwest Division Southern California Seahorses	Pts 42 25 23 13 11 44 31 22 17 14 23 20 8 Pts 28 23 17 16	GP 16 16 16 16 16 16 16 16 16 16 16 16 16	W 14 8 7 4 3 14 9 6 4 3 11 7 6 5 2 W 9 9 7 5 4	L277111 03678 478612 L46798	T 0 1 2 1 2 2 4 4 5 5 1 2 2 5 2 T 3 1 2 2 4 2 0 2	GF 38 25 28 22 19 41 311 27 29 24 44 246 39 22 CF 31 222 28 21 21	GA 19 21 18 33 45 12 18 27 32 35 28 28 28 GA 17 15 24 25 26
Southern Conference Mid South Division Laredo Heal DFW Tornados El Paso Patriots New Orieans Shell Shockers Austin Lightning South Atlantic Division Carolina Dynamo Augusta Fireball Atlantia Silverbacks U23's Raleigh Elite Nashville Metros Southeast Division Southeast Division Pardenton Academics Central Florida Kraze Palm Beach Pumas Cocoa Expos Ajax Orlando Prospects Western Conference Northwest Division Abbotsford Rangers BYU Cougars Yakima Reds Ogden Outlaws Tacoma FC Cascade Surge Southwest Division Southern California Seahorses Orange County Blue Star Southern California Seahorses Orange County Blue Star San Fernando Valley Quakes	Pts 42 25 23 13 11 44 31 22 177 14 34 23 20 20 8 Pts 30 288 23 17 16 11 39 32 31	GP 16 16 16 16 16 16 16 16 16 16 16 16 16	W 14 8 7 4 3 14 9 6 4 3 11 7 6 5 2 W 9 9 7 5 4 3 13 10 10	L2771111 03678 478612 L4679811 345	T01212 24455 12252 T312242 021	GF 388 225 288 222 19 41 317 27 299 24 444 246 339 22 GF 311 228 21 14 342 335	GA 19 21 18 33 45 12 18 27 32 35 28 28 37 35 38 GA 44 9 23 23 23 28
Southern Conference Mid South Division Laredo Heat DFW Tornados El Paso Patriots New Orleans Shell Shockers Austin Lightning South Atlantic Division Carolina Dynamo Augusta Fireball Atlanta Silverbacks U23's Raleigh Elite Nashville Metros Southeas Division Bradenton Academics Central Florida Kraze Palm Beach Pumas Cocoa Expos Ajax Orlando Prospets Western Conference Northwest Division Abbotsford Rangers BYU Cougars Yakima Reds Ogden Outlaws Tacoma FC Cascade Surge Southwest Division Southern California Seahorses Orange County Blue Star San Francisco Seals	Pts 4225 233 131 11 444 321 222 177 144 323 200 208 Pts 308 223 176 111 39 322 325	GP 16 16 16 16 16 16 16 16 16 16 16 16 16	W 14 8 7 4 3 14 9 6 4 3 11 7 6 5 2 W 9 9 7 5 4 3 13 10 10 7	L2771111 03678 478612 L4679811 345	T01212 24455 12252 T312242 0214	GF 325 228 229 411 277 294 444 266 392 22 GF 311 31 32 32 32 33 32 32 32 32 32 32 32 32 32	GA 19 21 18 33 45 12 18 7 32 35 28 28 28 37 35 35 38 GA 44 9 23 24 24 25 26 44 9 23 24 24 24 24 25 26 26 26 27 27 27 27 27 27 27 27 27 27 27 27 27
Southern Conference Mid South Division Laredo Heat DFW Tornados El Paso Patriote New Orieans Shell Shockers Austin Lightning South Atlantic Division Carolina Dynamo Augusta Fireball Atlantic Silverbacks U23's Raleigh Elite Nashville Metros Southeast Division Southeast Division Radenton Academics Central Florida Kraze Palm Beach Pumas Cocoa Expos Ajax Orlando Prospects Western Conference Northwest Division Abbotsford Rangers BYU Cougars Yakima Reds Ogden Outlaws Tacoma FC Cascade Surge Southwest Division Southern California Seahorses Orange County Blue Star San Fernando Valley Quakes San Francisco Seals Fresso Fuego	Pts 422 25 23 131 11 222 17 14 34 23 20 20 8 Pts 30 288 237 16 11 392 311 253	GP 166 166 166 166 166 166 166 166 166 16	W 14 8 7 4 3 14 9 6 4 3 11 7 6 5 2 W 9 9 7 5 4 3 13 10 10 7 7	L2771111 03678 478612 L4679811 34557	T01212 24455 12252 T312242 02142	GF 388 225 288 221 19 41 31 277 299 24 424 226 339 22 GF 311 432 355 3246	GA 19 121 18 33 45 12 18 27 32 35 28 28 28 37 15 24 25 26 44 9 9 23 28 28 23 23 23 24 24 25 26 26 26 27 28 28 28 28 28 28 28 28 28 28 28 28 28
Southern Conference Mid South Division Laredo Heat DFW Tornados El Paso Patriots New Orleans Shell Shockers Austin Lightning South Atlantic Division Carolina Dynamo Augusta Fireball Atlanta Silverbacks U23's Raleigh Elite Nashville Metros Southeas Division Bradenton Academics Central Florida Kraze Palm Beach Pumas Cocoa Expos Ajax Orlando Prospects Western Conference Northwest Division Abbotsford Rangers BYU Cougars Yakima Reds Ogden Outlaws Tacoma FC Cascade Surge Southwest Division Southern California Seahorses Orange County Blue Star San Francisco Seals Fresno Fuego Bakersfield Brigade	Pts 422 25 23 131 11 222 177 14 344 23 200 8 Pts 23 116 11 399 321 255 23 22	GP 166 166 166 166 166 166 166 166 166 16	W148743 149643 117652 W997543 13010777	L2777111 03678 478612 L4679811 345578	T01212 24455 12252 T312242 021421	GF 38 38 225 28 221 19 41 31 27 29 24 44 24 26 39 22 87 31 21 41 34 34 35 35 36 36 37 37 37 37 37 37 37 37 37 37 37 37 37	GA 19 21 18 33 45 12 18 27 32 35 28 28 28 37 35 38 GA 41 9 23 24 9 24 9 9 9 9 9 9 9 9 9 9 9 9 9 9 9 9
Southern Conference Mid South Division Laredo Heat DFW Tornados El Paso Patriote New Orieans Shell Shockers Austin Lightning South Atlantic Division Carolina Dynamo Augusta Fireball Atlantic Silverbacks U23's Raleigh Elite Nashville Metros Southeast Division Southeast Division Radenton Academics Central Florida Kraze Palm Beach Pumas Cocoa Expos Ajax Orlando Prospects Western Conference Northwest Division Abbotsford Rangers BYU Cougars Yakima Reds Ogden Outlaws Tacoma FC Cascade Surge Southwest Division Southern California Seahorses Orange County Blue Star San Fernando Valley Quakes San Francisco Seals Fresso Fuego	Pts 422 25 23 131 11 222 17 14 34 23 20 20 8 Pts 30 288 237 16 11 392 311 253	GP 166 166 166 166 166 166 166 166 166 16	W 14 8 7 4 3 14 9 6 4 3 11 7 6 5 2 W 9 9 7 5 4 3 13 10 10 7 7	L2771111 03678 478612 L4679811 34557	T01212 24455 12252 T312242 02142	GF 388 225 288 221 19 41 31 277 299 24 424 226 339 22 GF 311 432 355 3246	GA 19 121 18 33 45 12 18 27 32 35 28 28 28 37 15 24 25 26 44 9 9 23 28 28 23 23 23 24 24 25 26 26 26 27 28 28 28 28 28 28 28 28 28 28 28 28 28

2006 PDL PLAYOFFS

Central Conference

Semifinals - July 28 (Des Moines) Michigan 4 :: 0 Boulder

Chicago (5) 3 :: PK :: 3 (3) Des Moines

Final - July 29 Michigan 4 :: 1 Chicago

Western Conference

Semifinals - July 28 (BYU) Abbotsford 2 :: 3 Orange County

So. California 1 :: 2 BYU

Final - July 29

BYU (2) 2 :: PK :: 2 (4) Orange County

Eastern Conference

Semifinals - July 28 (Virginia Beach) Williamsburg 0 :: 3 Cape Cod Westchester 3 :: 1 Virginia Beach

Final - July 29

Westchester 2 :: 1 Cape Cod

Southern Conference

Semifinals - July 28 (Carolina) Augusta 2 :: 3 Laredo

Bradenton 1 :: 0 Carolina

Final - July 29 Bradenton 1 :: 2 Laredo

PDL Semifinals

August 6

Orange County 0 :: 2 Michigan

Westchester 2 :: 3 Laredo

PDL Championship

August 12 Michigan 2 :: 1 Laredo

MIC: Uzoigwe 4 MIC: Shipalane 8

LAR: Macias 17



Central Conference							
Great Lakes Division	Pts	GP	w	L	т	GF	GA
Chicago Fire Premier	43	16	14	1	1	47	11
Michigan Bucks	34	16	11	4	1	44	17
Indiana Invaders	33 21	16 16	11 7	5 9	0	34	21 46
Fort Wayne Fever Kalamazoo Kingdom	20	16	6	8	2	32 23	28
West Michigan Edge	19	16	6	9	1	30	35
Cleveland Internationals	18	16	5	8	3	28	31
Toledo Slayers	8	16	2	12	2	15	53
Heartland Division Boulder Rapids Reserve	40	16	13	2	1	53	18
Des Moines Menace	37	16	12	3	i	45	16
Kansas City Brass	24	16	8	8	0	43	38
Thunder Bay Chill	19	16	6	9	1	29	37
Springfield Storm Colorado Springs Blizzard	16 13	16 16	5 4	10 11	1	24 20	40 46
Sioux Falls SpitFire	10	16	3	12	i	25	46
Eastern Conference			•		•		
Mid Atlantic Division	Pts	GP	W	L	Т	GF	GA
Richmond Kickers Future	38	16	12	2	2	43	23
Carolina Dynamo	28	16	9	6	1	41	27
Raleigh CASL Elite	27 18	15 13	8	4	3	40 24	29 25
Augusta Fireball United West Virginia Chaos	16	16	5	10	1	22	45
Williamsburg Legacy	15	16	4	9	3	23	32
Northeast Division							
Cape Cod Crusaders	40	16	13	2	1	50	22
Ocean City Barons Ottawa Fury	37 27	16 16	12 9	3 7	1	47 42	21 29
Albany Admirals	25	16	8	7	1	31	29
Vermont Voltage	21	16	7	9	0	28	38
Reading Rage	20	16	6	8	2	27	24
Rhode Island Stingrays	19	16	6	9	1	35	44
Brooklyn Knights (-1) Westchester Flames	13 9	16 16	4	10 13	2	25 23	54 47
Southern Conference	·		·		Ů		
Mid South Division	Pts	GP	W	L	Т	GF	GA
El Paso Patriots	35 27	16	11	3 7	2	54	23
Laredo Heat	27	16	9 7	7	0	32	26
Austin Lightning	23 22	16 16	7	7	2	33 27	36 31
DFW Tornados Nashville Metros	21	16	7	8	ó	32	43
New Orleans Shell Shockers	19	16	6	9	1	21	31
Memphis Express	16	16	5	10	1	27	41
Southeast Division	35	16	11	3	2	40	26
Cocoa Expos Central Florida Kraze	26	16	8	6	2	27	19
Bradenton Academics	24	16	8	8	Ó	38	25
Palm Beach Pumas	12	16	4	12	0	23	44
Ajax Orlando Prospects	12	16	4	12	0	24	51
Western Conference							
Northwest Division	Pts	GP	W	Ĺ	Ţ	GF	GA
Cascade Surge Spokane Shadow	38 30	16 16	12 10	2	2	47 38	23 33
Yakima Reds	15	16	4	9	3	19	25
Abbotsford Rangers	9	16	3	13	Õ	21	44
Southwest Division							
Orange County Blue Star	45	16	15	1	0	46	8
Southern California Seahorses	34 31	16 16	11 10	4 5	1	30 36	19 27
Fresno Fuego BYU Cougars	25	16	8	7	1	32	27
Bakersfield Brigade	20	16	6	8	2	26	28
Nevada Wonders	15	16	5	11	0	19	37
California Gold	14	16	4	10	2	20	39
San Diego Gauchos (-3)	2	16	1	13	2	17	41
* received one point deduction for use of	inalliai	blo plo	vor				

^{*} received one-point deduction for use of inelligible player

2005 PDL PLAYOFFS

Central Conference

Semifinals - July 29 (Des Moines) Michigan 4 :: OT :: 1 Boulder Des Moines 3 :: 0 Chicago

Final - July 30 Michigan 1 :: 4 Des Moines

Western Conference Semifinals - July 30 (So. California) Fresno 1 :: 2 Orange County

So. California 1 :: 2 Cascade Final - July 31 Cascade 0 :: 3 Orange County

Eastern Conference Semifinals - July 30 (Ocean City) Raleigh 2 :: 1 Cape Cod Ocean City 4 :: 5 Richmond Final - July 31 Raleigh 1 :: 2 Richmond

Southern Conference

Semifinals - July 30 (El Paso) Laredo 2 :: 1 Cocoa Central Florida 1 :: 2 El Paso Final - July 31 Laredo 0 :: 2 El Paso

PDL Semifinals August 6

Orange County 1 :: 2 Des Moines Richmond 3 :: 4 El Paso

PDL Championship August 13

Des Moines 0 :: PK :: 0 El Paso Des Moines win penalties 6-5

2004 PDL STANDINGS

Central Conference Great Lakes Division Michigan Bucks Fort Wayne Fever Indiana Invaders Kalamazoo Kingdom Toledo Slayers West Michigan Edge Cleveland Internationals Heartland Division Chicago Fire Reserves Boulder Rapids Reserve Des Moines Menace Thunder Bay Chill St. Louis Strikers Kansas City Brass Colorado Springs Bilizzard Sioux Falls SpitFire Indiana Bilast	Pts 35 34 33 26 18 12 7 Pts 52 40 36 33 21 19 17 16 16	GP 16 16 16 15 16 GP 18 18 18 18 18 18 18 18 18 18 18 18 18	W 11 11 8 6 4 2 W 17 13 12 11 7 6 5 5 5	L345610113 L0467111112212	T 2 1 0 2 0 0 1 T 1 1 0 0 0 0 1 2 1 1	GF 47 47 51 30 33 26 19 GF 73 51 28 34 36 45 38	GA 16 32 34 25 36 50 53 GA 7 28 29 28 63 60 48 57 56
Wisconsin Rebels	7	18	2	15	1	26	71
Eastern Conference Mid Atlantic Division Carolina Dynamo Williamsburg Legacy Richmond Kickers Future Raleigh CASL Elite Chesapeake Dragons West Virginia Chaos Northeast Division South Jersey Barons Cape Cod Crusaders Albany Blackwatch Highlanders Rhode Island Stingrays Reading Rage Brooklyn Knights New Jersey Stallions Vermont Voltage Jersey Falcons *	Pts 34 33 31 23 13 13 Pts 46 39 30 26 25 13 7 5	GP 18 18 18 18 18 18 18 18 18 18 18 18 18	W 11 11 9 7 4 4 W 14 13 12 10 8 8 4 2 2	L6759131L053889131516	T 1 0 4 2 1 1 T 4 0 3 0 2 1 1 1 0	GF 58 35 48 26 35 25 GF 50 45 38 55 32 34 19 11 18	GA 37 27 31 44 55 46 GA 15 23 15 34 25 39 43 58 68
Southern Conference Mid South Division El Paso Patriots DFW Tornados * Memphis Express Nashville Metros New Orleans Shell Shockers * Lafayette Swamp Cats Austin Lightning Laredo Heat Southeast Division Central Florida Kraze Cocoa Expos Ajax Orlando Prospects Bradenton Academics Palm Beach Pumas	Pts 45 41 36 23 15 13 9 7 Pts 43 35 34 24 6	GP 18 18 18 18 18 18 18 18 18 18 18 18 18	W 15 14 12 7 5 4 2 2 W 14 11 11 8 2	L3 4 6 9 12 13 15 L3 5 6 10 16	T 0 0 0 2 1 1 3 1 T 1 2 1 0 0	GF 64 52 37 31 26 19 21 12 GF 46 39 47 35 18	GA 23 19 23 32 54 52 46 15 GA 19 26 34 67
Western Conference Northwest Division Cascade Surge Spokane Shadow Abbotsford Rangers Yakima Reds Southwest Division Orange County Blue Star Fresno Fuego Southern California Seahorses BYU Cougars Nevada Wonders	Pts 34 34 13 11 Pts 39 35 27 25 19	GP 16 16 16 16 GP 18 18 18	W 11 11 4 3 W 12 11 8 8 6	L 4 4 11 11 L 3 5 7 9 11	T 1 1 2 T 3 2 3 1 1	GF 40 36 22 27 GF 39 46 41 36 29	GA 23 31 36 37 GA 21 27 34 35 44

2004 PDL PLAYOFFS

Central Conference

Semifinals (Fort Wayne) Chicago 3 :: 1 Fort Wayne Michigan 2 :: 3 Boulder Final

Chicago 0 :: OT :: 1 Boulder Eastern Conference

Semifinals (Carolina) Carolina 3 :: 2 Cape Cod South Jersey 2 :: OT :: 1 Williamsburg

Final Carolina 3 :: 2 South Jersey Southern Conference

Semifinals (Central Florida) Central Florida 4 :: 2 DFW El Paso 4 :: 5 Cocoa Final Cocoa 1 :: 3 Central Florida Semifinals (Fresno) Cascade 1 :: 2 Fresno Orange County 3 :: OT :: 2 Spokane Final

Western Conference

Fresno 2 :: 1 Orange County **PDL Semifiants**

Fresno 0 :: 3 Boulder Carolina 1 :: 1 Central Florida (Central Florida wins 2-1 in PKs)

2004 PDL Championship Saturday, August 7, 2004 Boulder 0 :: 1 Central Florida

Central Conference Great Lakes Division	Pts	GP	w	L	т	GF	GA
Mid Michigan Bucks	43	18	14	3	i	40	16
Indiana Invaders	35	18	11	5	2	31	19
Fort Wayne Fever	32	18	10	6	2	29	22
Kalamazoo Kingdom	29 21	18 18	9	7 9	2	32 29	30 39
West Michigan Edge Toledo Slayers	9	18	6	13	3	29	39 45
Columbus Shooting Stars	8	18	2	14	2	28	43
Columbus Shooting Stars Heartland Division			-	• • •	-		
Chicago Fire Reserves	46	18	15	2	1	60	17
Des Moines Menace	37	18	12	5	1	48	23
Thunder Bay Chill Boulder Rapids Reserve	31 31	18 18	10 10	7 7	1	34 32	31 29
Kansas City Brass	21	18	7	11	ó	35	48
St. Louis Strikers	21	18	7	11	ō	39	53
Sioux Falls SpitFire	18	18	6	12	0	42	48
Wisconsin Rebels	1	18	0	17	1	11	71
Eastern Conference							
Mid Atlantic Division Richmond Kickers Future	43	18	14	3	1	41	12
	32	18	10	6	2	35	22
Williamsburg Legacy Raleigh CASL Elite	26	18	8	8	2	22	23
Chesapeake Dragons	22	18	7	10	1	19	32
West Virginia Chaos	10	18	3	14	1	18	54
Greenville Lions^	8	18	3	13	2	23	41
Northeast Division Vermont Voltage	39	18	12	3	3	37	21
Cape Cod Crusaders	38	18	12	4	2	64	30
Brooklyn Knights	36	18	11	4	3	46	26
South Jersey Barons	34	18	11	6	1	45	28
Rhode Island Stingrays	34 19	18 18	10 6	4 11	4	62 36	31 43
Albany Blackwatch Highlanders Jersey Shore Boca	12	12	4	8	0	23	43
Jersey Falcons	10	18	3	14	1	31	85
Worcester Kings^^	-3	18	1	17	Ó	21	62
Southern Conference							
Mid South Division							
New Orleans Shell Shockers	48	18	16	2	0	53	18
Memphis Express Nashville Metros	35 33	18 18	11 11	5 7	2	48 41	25 21
Texas Spurs	31	18	10	7	1	44	28
Austin Lightning	28	18	9	8	1	31	42
Houston Toros	11	18	3	13	2	21	60
Louisiana Outlaws	10	18	3	14	1	23	46
Southeast Division Cocoa Expos	27	14	8	3	3	36	27
Central Florida Kraze	23	14	7	5	2	38	26
Bradenton Academics	21	14	6	5	3	32	24
Palm Beach Pumas*	6	14	2	11	1	23	55
Western Conference							
Northwest Division				_	_		
Spokane Shadow	44 35	18 18	14 11	2	2	38 32	14 27
Cascade Surge Yakima Reds	28	18	9	8	1	30	26
Abbotsford Rangers	12	15	4	11	ó	21	33
Calgary Storm Prospects [^]	4	15	2	12	Ĩ	14	31
Southwest Division	40	40			^		00
Fresno Fuego	42 42	18 18	14 14	4	0	50 52	23 29
Orange County Blue Star Southern California Seahorses	32	18	10	6	2	34	29
BYU Cougars	7	18	2	15	ī	21	52
Nevada Wonders	5	18	1	15	2	13	51
Note: * denotes point deducted for use of	ineligit	ole play	/er; ^	deno	tes fo	rfeited	match(e

Note: * denotes point deducted for use of ineligible player; ^ denotes forfeited match(es) and three point deduction.

2003 PDL PLAYOFFS

Central Conference @ Mid Michigan Conference Semifinals Indiana 0 :: 8 Chicago Des Moines 0 :: 1 Mid Michigan Conference Final Chicago 2 :: 0 Mid Michigan

Eastern Conference @ Vermont Conference Semifinals Cape Cod 4 :: 0 Richmond Williamsburg 2 :: 5 Vermont

Conference Final
Cape Cod 4 :: 2 Vermont
Southern Conference

@ New Orleans
Conference Semifinals
Memphis 5 :: 2 Cocoa
Central Florida 1 :: 4 New Orleans

Conference Final Memphis 2 :: 0 New Orleans Western Conference

@ Spokane
Conference Semifinals
Cascade 0 :: 1 Orange County
Fresno 1 :: 0 Spokane
Conference Final
Fresno 0 :: 2 Orange County

PDL Semifinals Orange County 1 :: 3 Chicago Memphis 0 :: 4 Cape Cod

PDL Championship Saturday, August 9, 2003 Cape Cod 2 :: 0 Chicago

2002 PDL STANDINGS

Central Conference									
Great Lakes Division	Pts 64	GP 18	W 14	L 3	T 1	GF 43	GA 15	GD 28	BP 7
Chicago Fire Reserves Mid Michigan Bucks	55	18	11	5	2	48	36	12	9
West Michigan Edge	53	18	11	6	1	49	28	21	8
Kalamazoo Kingdom Indiana Invaders	43 40	18 18	9	8 7	1	37 32	32 25	5 7	6 5
Dayton Gemini	18	18	3	12	3	26	48	-22	3
Heartland Division				_					
Des Moines Menace Boulder Rapids Reserve	74 54	18 18	15 11	0	3	68 49	19 23	49 26	11 6
Sioux Falls SpitFire	45	18	9	6	3	34	33	1	6
Chicago Eagles Select	30 27	18 18	6 5	11 12	1	37 39	38	-1 -17	5 6
Kansas City Brass Thunder Bay Chill	26	18	5	12	1	35	56 58	-23	5
Denver Cougars	24	18	4	9	5	25	45	-20	3
Wisconsin Rebels	4	18	1	17	0	11	76	-65	0
Eastern Conference Mid Atlantic Division									
Williamsburg Legacy	65	18	14	4	0	44	26	18	9
Raleigh CASL Elite	51	18	11	7	0	42	35	7	7
Richmond Kickers Future Chesapeake Dragons	40 24	18 18	9	9 13	0	40 27	37 44	-17	4
Greenville Lions Premier	20	18	4	14	Ō	22	57	-35	4
Northeast Division Vermont Voltage	66	18	14	2	2	48	18	30	8
Cape Cod Crusaders	58	18	12	4	2	39	17	22	8
Rhode Island Stingrays	40	18	8	9	1	38	38	0	7
Worcester Kings Brooklyn Knights	28 27	18 18	6	12 12	0	29 23	51 36	-22 -13	4
Jersey Falcons	23	18	5	12	1	25	42	-17	2
Southern Conference									
Mid South Division Memphis Express	60	18	12	4	2	45	19	26	10
Texas Spurs	56	18	12	6	0	48	30	18	8
Austin Lightning	40	18	8	8	2	36	42	-6	6
Nashville Metros Lousiana Outlaws	36 28	18 18	7 5	9 12	1	37 39	34 48	3 -9	6 7
Houston Toros	19	18	4	13	1	27	60	-33	2
Southeast Division Tampa Bay Hawks	64	18	14	4	0	51	27	24	8
Bradenton Academics	48	18	10	7	1	43	31	12	7
Central Florida Kraze	43	18	9	8	1	34	33	1	6
Palm Beach Pumas Cocoa Expos	33 24	18 18	7 4	11 13	0	32 35	42 61	-10 -26	5 7
Western Conference			•			00	٠.		•
Northwest Division									_
Spokane Shadow Seattle Sounders Select^*	53 41	18 14	11 9	6	1	39 33	23 22	16 11	8 4
Cascade Surge	40	18	9	9	Õ	31	32	-1	4
Yakima Reds	26	18	5	11	2	30	33	-3	4
Calgary Storm Prospects 2	25	18	5	10	3	21	44	-23	
Southwest Division									
Chico Rooks So. California Seahorses	61 50	18 18	13 11	4 7	1	40 43	22 28	18 15	8 6
Orange County Blue Star	35	18	7	9		29	26	3	5
Los Angeles Heroes	30	18	6	10	2	24	38	-14	4
Central Coast Roadrunners	23	18	5	13	0	19	37	-18	3

Note: Four points for regulation or overtime win, one point for a tie, one bonus point for scoring three or more goals in a game. ^ Provisional Schedule - not eligible for playoffs, *-One point deduction for using an ineligible player

2002 PDL PLAYOFFS

Central Conference
② Des Moines
Conference Semifinals
Mid Michigan 3, Des Moines 1
Boulder 3, Chicago FR 1
Conference Final
Boulder 0 (7), Mid Michigan 0
(6) (PK)

Eastern Conference @ Vermont Conference Semifinals Cape Cod 2, Williamsburg 0 Raleigh 1, Vermont 0 Conference Final Raleigh 0, Cape Cod 1

Southern Conference @ Memphis Conference Semifinals Bradenton 1, Memphis 0 (OT) Texas 2, Tampa Bay 4 Conference Final Bradenton 3, Tampa Bay 2

Western Conference @ Spokane Conference Semifinals Southern California 2, Spokane 0 Cascade 1, Chico 0

Conference Final Cascade 2, Southern California 3 PDL Semifinals

Southern California 1 @ Boulder 5 Cape Cod 3 @ Bradenton 2 PDL Championship

Saturday, August 10, 2002 Boulder 1 @ Cape Cod 2 (OT)

Central Conference				_					
Great Lakes Division* Chicago Fire Reserves	GP 20	W 15	L 4	T	GF 49	GA 18	BP 11	Pts 72	
West Michigan Edge*	20	13	7	Ó	50	42	10	61	
Indiana Invaders	19	9	9	1	37	41	9	46	
Mid Michigan Bucks	20	10	9	1	43	46	7	48	
Kalamazoo Kingdom	20	9	10	1	47	39	7	44	
Dayton Gemini	19	5	14	0	24	48	3	23	
Heartland Division Sioux Falls SpitFire	20	17	2	1	54	23	9	76	
Des Moines Menace	20	11	7	2	38	23	6	52	
Chicago Eagles Select	20	8	10	2	34	34	4	38	
Thunder Bay Chill	20	6	13	1	26	48	3	28	
Twin Cities Phoenix	20	3	17	0	34	61	3	15	
Mid-South Division		40	_				40	70	
Texas Spurs Lafayette Lightning	20 20	16 13	3 5	1	68 50	22 49	12 11	76 65	
Louisiana Outlaws	20	7	12	1	40	56	7	36	
West Dallas Kings	20	6	14	ò	33	49	4	28	
Eastern Conference									
Northeast Division									
Westchester Flames	20	13	4	3	48	25	10	65	
Brooklyn Knights	20	13	6	1	50	27	8	61	
Vermont Voltage New York Freedoms	20 20	10 10	7 8	3	51 42	25 35	8	51 50	
North Jersey Imperials	20	10	7	3	42	40	7	50	
Cape Cod Crusaders	20	9	8	3	39	36	5	44	
Chesapeake Dragons	20	5	13	2	32	48	4	26	
Jersey Falcons	20	1	19	0	19	89	2	6	
Southeast Division*			_			~-	_	00	
Cocoa Expos Miami Strike Force	20 20	14 13	5 7	1	55 46	37 38	9	66 60	
Bradenton Academics	19	9	9	1	40	34	6	43	
Central Florida Kraze	20	9	11	0	38	36	4	40	
Tampa Bay Hawks	20	6	13	1	39	42	6	31	
Palm Beach Pumas	19	6	12	1	30	58	4	29	
Western Conference									
Northwest Division		40	_	_		_	•		
Calgary Storm Seattle Sounders Select	20 20	18 15	2 5	0	47 47	9 25	8	80 68	
Spokane Shadow	20	12	8	Ö	42	31	6	54	
Cascade Surge	20	7	13	Ō	27	42	3	31	
Yakima Reds	20	5	14	1	22	49	1	22	
Okanagan Predators	20	2	17	1	18	47	1	10	
Rocky Mountain Division*	20	45		4	60	20	44	70	
Denver Cougars Boulder Nova	20 19	15 11	4 8	1	62 46	29 35	11 10	72 54	
Wichita Jets	19	7	12	0	29	52	5	33	
Colorado Springs Ascent	19	4	14	1	32	63	6	23	
Kansas City Brass	17	2	15	0	27	53	4	12	
Southwest Division			_						
Orange County Blue Star Southern California Seahorses	20 20	14 13	6	0	51 56	34 29	10 9	66 62	
Central Coast Roadrunners	20	13	8	0	47	34	8	56	
San Fernando Valley Heroes	20	7	11	2	38	43	5	35	
San Gabriel Valley Highlanders	20	1	17	2	12	83	1	7	

Note: Four points for regulation or overtime win, one point for a tie, one bonus point for scoring three or more goals in a game. * Received a one-point deduction due to the use of an ineligible

player ^ - Denotes standings based on point percentage (points divided by points possible) for unequal

2001 PDL PLAYOFFS

Central Conference Conference Semifinals Chicago FR 1, Texas 0 Sioux Falls 3, Lafayette 1 Conference Final Sioux Falls 1, Chicago 0

Eastern ConferenceConference Semifinals Westchester 2, Miami 1

Cocoa 3, Brooklyn 2 Conference Final Westchester 3, Cocoa 1

Western Conference **Conference Semifinals** Seattle 3. Denver 1 Calgary 2, Orange County 1 Conference Final Calgary 3, Seattle 0

PDL Championship @ Des Moines, Iowa

PDL Semifinals Calgary 2, Des Moines 1 Westchester 5, Sioux Falls 1 **PDL Third Place** Sioux Falls 1, Des Moines 0

PDL Championship Saturday, August 4, 2001 Westchester 3, Calgary 1

2000 PDL STANDINGS

Eastern Conference								
Northeast Division	GP	W	L	T	GF	GA	BP	Pts
Westchester Flames	18	15	3	0	47	21	10	70
Vermont Voltage	18	11	6	1	37	22	8	53
New York Freedoms	18	10	7	1	45	24	8	49
Brooklyn Knights	18	9	8	1	30	32	4	41
North Jersey Imperials	18 18	7	11 15	0	38 22	49 55	6 1	34 10
New Brunswick Brigade Southeast Division	10	2	15	1	22	55	,	10
Tampa Bay Hawks	18	12	5	1	52	35	9	58
Bradenton Academics	18	11	6	i	43	27	8	53
Cocoa Expos	18	11	6	i	38	27	6	51
Central Florida Kraze	18	10	6	2	46	34	8	50
Palm Beach Pumas	18	8	8	2	39	43	7	41
South Florida Future	18	8	10	0	30	43	3	35
Broward County Wolfpack	18	4	12	2	36	56	7	25
Miami Breakers	18	3	14	1	27	46	5	18
Central Conference								
Great Lakes Division	GP	w	L	т	GF	GA	ВР	Pts
Mid Michigan Bucks	18	14	3	1	64	21	14	71
Dayton Gems	18	9	8	1	37	35	7	44
West Michigan Edge	18	9	9	0	32	38	7	43
Kalamazoo Kingdom	18	9	9	0	37	37	7	43
Indiana Invaders	18	8	10	0	35	43	5	37
Lexington Bluegrass Bandits	18	5	13	0	26	47	5	25
Heartland Division								
Chicago Sockers	18	13	5	0	45	17	10	62
Rockford Raptors	18	9	7	2	38	35	8	46
Des Moines Menace	18	10	8	0	36	28	5	45
Wisconsin Rebels	18	9	8	1	34	25	6	43
Twin Cities Tornado	18 18	7	9 13	2	26 20	33 49	2	32 19
Thunder Bay Chill	10	4	13	1	20	49	2	19
Western Conference				_				
Northwest Division	GP	W	Ļ	Ţ	GF	GA	BP	Pts
Yakima Reds	18 18	12 11	5 4	1	59 43	29 36	11 7	60 54
Spokane Shadow Seattle Sounders Select	18	11	6	1	33	28	6	54 51
Abbotsford 86ers Select	18	8	9	1	33 49	20 44	9	42
Cascade Surge	18	5	11	2	34	38	6	28
Willamette Valley Firebirds	18	3	15	0	28	71	4	16
Rocky Mountain Division	10	J	13	U	20	, ,	-	10
Colorado Comets	18	12	5	1	51	29	7	56
Wichita Jets	18	8	8	2	46	60	7	41
Boulder Nova	18	8	9	1	38	32	7	40
Kansas City Brass	18	5	11	2	41	56	6	28
Colorado Springs Ascent	18	5	11	2	27	46	3	25
Southwest Division								
San Fernando V. Heroes	18	11	7	0	57	48	12	56
Central Coast Roadrunners	18	11	7	0	51	39	9	53
Nevada Zephyrs	18	7	11	0	32	43	4	32
San Gabriel V. Highlanders	18	4	14	0	35	66	4	19
Provisional Teams	GP	w	L	Т	GF	GA	BP	Pts
Louisiana Outlaws	12	5	5	2	25	25	5	27
Alabama Saints	7	1	4	2	6	14	1	7
Central Jersey Riptide	10	1	9	0	10	31	1	5
* - San Gabriel Valley received a one	-point	dedu	ıction	for	use of	an ine	ligible	player

2000 PDL PLAYOFFS

Central Conference @ Arlington Heights, Illinois

Conference Semifinals Friday, August 4, 2000 Rockford 0 vs. Dayton 1 West Michigan 0 vs. Chicago 6

Conference Final Saturday, August 5, 2000 Dayton 0 vs. Chicago 2 Eastern Conference @ Bradenton, Florida

Conference Semifinals Saturday, August 5, 2000 Vermont 2 (2) vs. Tampa Bay 2 (4) (PK) Bradenton 0 vs. Westchester 1

Conference Final Sunday, August 6, 2000 Tampa Bay 0 vs. Westchester 1

Western Conference @ Spokane, Washington Conference Semifinals Saturday, August 5, 2000

San Fernando V 1 vs. Colorado 4 Spokane 0 vs. Yakima 2

Conference Final Sunday, August 6, 2000 Colorado 0 vs. Yakima 1 PDL National Championship @ Saginaw Michigan

PDL Semifinals Friday, August 11, 2000 Yakima 2 vs. Mid Michigan 5 Chicago 5 vs. Westchester 0

PDL Third Place Saturday, August 12, 2000 Yakima 2 vs. Westchester 5

PDL National Championship Saturday, August 12, 2000 Chicago 1 vs. Mid Michigan 0

Western Conference Northwest Division Willamette Valley Firebirds Spokane Shadow Abbotsford 86ers Seattle Sounders Select Yakima Reds	GP 16 16 16 16 16 16	W 14 10 8 8	L 2 6 8 8 10	SW 0 0 0 2 1	SL 0 0 1 0	GF 54 36 36 19 31	GA 20 21 32 32 43 47	BP 10 8 7 1 6 3	Pts 66 48 40 29 29	Hm 8-0 7-1 5-3 5-3 3-5	Aw 6-2 3-5 3-5 3-5 3-5 0-8
Cascade Surge Southwest Division San Fernando V Heroes Central Coast Roadrunners Nevada Zephyrs San Gabriel V Highlanders* Silicon Valley Ambassadors Tucson Amigos	16 16 16 16 16 16	13 8 7 6 5	3 8 9 10 11	4 1 0 0 0	0 1 0 0 2 2	53 32 26 33 23 23	21 24 31 51 44 41	8 7 4 6 2	52 38 32 27 24 15	2-6 8-0 5-3 6-2 5-4 4-4 3-5	5-3 3-5 1-7 1-6 1-7 0-8
Central Conference Heartland Division Twin Cities Tornado Sioux City Breeze Colorado Comets ^ Des Moines Menace Kansas City Brass Team St. Louis^ Wichita Blues^ Colorado Springs Stampede^	16 16 15 16 16 6 11	14 13 8 7 6 5 3	2 3 7 9 10 1 8 12	0 0 0 0 2 0 0	0 0 1 1 0 0 2	55 52 48 33 23 28 13 21	18 25 33 36 38 8 43 52	9 9 9 5 4 4 2 2	65 61 42 34 24 24 16	7-1 9-0 5-3 5-4 3-4 3-0 3-2 2-6	7-1 4-3 3-4 2-5 3-6 2-1 0-6 1-6
Great Lakes Division Mid Michigan Bucks Chicago Sockers Wisconsin Rebels Indiana Invaders Kalamazoo Kingdom Rockford Raptors West Michigan Explosion	16 16 16 16 16 16	14 12 11 7 6 2 2	2 4 5 9 10 14 14	1 1 1 0 1 0 0	0 1 0 0 1 2	62 41 45 34 28 23 17	14 14 37 44 45 61 49	11 7 9 7 5 3	65 54 51 35 28 13 5	7-1 6-2 5-3 3-5 4-4 2-7 2-6	7-1 6-2 6-2 4-4 2-6 0-7 0-8
Eastern Conference Southeast Division Jackson Chargers Cocoa Expos Central Florida Kraze Miami Breakers Bradenton Academics Clarksville Gunners Miami Tango Lexington Bluegrass Bandits Orlando Nilotthawks	16 16 16 16 16 16 16 16	14 12 10 9 8 6 5 3	2 4 6 7 8 10 11 3	0 2 0 1 0 1 1 0	0 0 1 0 1 1 0 0	67 58 47 29 28 28 25 17	12 24 23 32 32 37 61 14 63	11 10 8 6 5 3 5 4 0	67 54 49 40 38 26 23 16	8-1 8-2 5-3 5-3 3-5 5-4 3-5 2-1 1-6	6-1 4-2 5-3 4-4 5-3 1-6 2-6 1-2 0-9
Mortheast Division New York Freedoms Central Jersey Riptide* Brooklyn Knights Westchester Flames Vermont Voltage NY Capital District Shockers	16 16 16 16	11 8 7 7 4 2	5 8 9 9 12 14	1 0 2 1 0 0	1 1 0 0 1	40 40 29 19 26 18	27 28 42 32 42 65	9 9 5 3 4 1	52 36 29 29 21 9	5-3 5-4 4-4 3-4 4-4 2-6	6-2 3-4 3-5 4-5 0-8 0-8

deduction due to a forfeit

1999 PDL PLAYOFF5

Central Conference Championship @ Saginaw, Michigan Friday August 6, 1999 Sioux City 2 @ Mid Michigan 1 Chicago 2 @ TwinCities 0 Saturday August 7, 1999 Chicago 3 @ Sioux City 1

Eastern Conference Championship Eastern Conference Cha @ Jackson, Mississippi Friday August 6, 1999 Brooklyn 1 @ Jackson 9 New York 3 @ Cocoa 1 Saturday August 7, 1999 New York 1 @ Jackson 0

Western Conference Championship @ Glendora, California Williamette V 1 @ C. Coast 0
Abbotsford 2 @ San Fernando 1
Sunday August 8, 1999
Abbotsford 1 @ Williamette Valley 5

PDL National Championship
@ Spokane, Washington
Saturday August 14, 1999
New York 0, Chicago 1
Willamette Valley 1, Spokane 2
Sunday August 15, 1999
Third Place Game New York 5, Willamette Valley 2

PDL Championship Chicago 3, Spokane 1

^ Colorado and Colorado Springs - postponed game not rescheduled; Lexington, St. Louis and Wichita were provisional; *Central Jersey received a six-point deduction due to two forfeits; San Gabriel Valley received a three-point





Northwest Division Spokane Shadow Yakima Reds Seattle BigFoot Casade Surge Okanagan Challenge Seattle Hibernian Vancouver 86ers Selects Abbotsford Action	GP 16 16 16 16 8 8	W 13 9 11 9 2 2 1	L 3 7 5 7 6 6 7 7	GF 62 40 28 28 6 5 11 9	GA 15 28 32 28 23 16 19 28	PTS 39 27 27 23 6 6 3 1	SW 0 0 3 2 0 0 0 1	SI 0 0 0 2 1 1 2
Southwest Division Silicon Valley Ambassadors San Gabriel V Highlanders Southern California Chivas Central Coast Roadrunners No. Arizona Prospectors CENTRAL DIVISION	16 16 16 16 16	15 11 7 5 2	1 5 9 11 14	44 41 30 31 23	20 27 26 39 66	43 31 21 15 4	1 1 0 0	0 0 1 0
Colorado Comets Des Moines Menace Twin Cities Tornado Kansas City Brass Sioux City Breeze Colorado Springs Stampede	16 16 16 16 16	13 11 9 7 7 5	3 5 7 9 9	40 51 33 42 28 20	16 27 32 29 31 46	39 29 27 21 17	0 2 0 0 2 1	1 1 1 1 0
Great Lakes Division Detroit Dynamite Mid Michigan Bucks Kalamazoo Kingdom Indiana Invaders Fox River Rebels Lansing Locomotive Grand Rapids Explosion	16 16 16 16 16 16	14 11 7 7 6 3	2 5 9 10 13 16	45 38 30 26 30 36 6	24 19 34 33 37 42 56	38 33 21 19 18 6	2 0 0 1 0	0 1 1 0 0 1
Southeast Division Jackson Chargers Cocoa Expos Bradenton Academics Alabama Saints Miami Tango Central Florida Lionhearts South Florida Future	16 16 16 16 16 16	16 9 7 7 6 5	0 7 7 9 9 10	104 41 50 40 41 40 28	17 36 42 48 39 55 79	48 27 25 21 19 16 13	0 0 1 0 1 1	0 0 0 3 0 0

1998 PDL PLAYOFF5

Southeast Division

Semifinals Jackson 7, Miami 0 Cocoa 4, Bradenton 3

Jackson 8, Cocoa 2

Central Division

Semifinals

Kansas City 1, Colorado 0 Des Moines 2, Twin Cities 1 (OT)

Des Moines 3, Kansas City 2 (OT)

Great Lakes Division Semifinals

Mid Michigan 3, Indiana 0 Detroit 3, Fox River 2

Final

Mid Michigan 2, Detroit 0

Southwest Division

Semifinals

Central Coast 2, Silicon Valley 1 (OT) San Gabriel 2, Southern California 0

Final

San Gabriel 4, Central Coast 2 **Northwest Division**

Semi-finals

Okanagan 2, Spokane 1 Yakima 1, Seattle 0

Final

Yakima 4, Okanagan 1 Round-of-Six

Jackson 3, Mid Michigan 2

Des Moines 3, Cocoa 1 San Gabriel 4, Yakima 2

Semifinals

San Gabriel 3, Des Moines 1 Jackson 2, Kalamazoo 0

Third Place Des Moines 4. Kalamazoo 1

San Gabriel 3 Jackson 2

1997 PDL STANDINGS

Northwest Division	GP	w	L	GF	GA	PTS	sw	SL
Spokane Shadow	16	14	2	37	16	42	0	0
Yakima Reds	16	7	9	31	31	21	0	1
Cascade Surge	16	8	8	28	23	20	2	1
Bellingham Orcas	16	6	10	26	40	18	0	1
Puget Sound BigFoot	16	5	11	27	39	13	1	0
Southwest Division								
San Gabriel V Highlanders	16	12	4	43	20	36	1	0
Central Coast Roadrunners	16	11	5	34	17	31	1	2
Tucson Amigos	16	6	10	19	43	16	1	0
Southern California Chivas	16	6	10	21	36	14	2	0
North Central Division								
Mid Michigan Bucks	16	12	4	41	24	36	0	1
Detroit Dynamite	16	10	6	41	20	28	1	2
Kalamazoo Kingdom	16	10	6	32	25	26	2	1
Grand Rapids Explosion	16	8	8	35	27	22	1	1
Michigan Madness	16	1	15	11	66	1	1	0
Central Division								
Lincoln Brigade	16	12	4	34	23	32	2	0
Omaha Flames	16	9	7	39	28	27	0	1
Sioux City Breeze	16	8	8	26	38	24	0	0
Des Moines Menace	16	7	9	29	27	19	1	0
Colorado Springs Stampede	16	6	10	23	33	18	0	1
Twin Cities Tornado	16	5	11	20	39	11	2	1
Mid-South Division								
Cincinnati Riverhawks	16	10	6	48	31	30	0	0
Jackson Chargers	16	10	6	50	25	28	1	0
Lexington Bluegrass Bandits	16	10	6	43	20	26	2	3
Alabama Saints	16	5	11	31	34	15	0	1
Chattanooga Express	16	5	11	16	52	13	1	1
Southeast Division								
Cocoa Expos	16	12	4	46	23	34	1	2
South Florida Future	16	11	5	42	22	31	1	0
West Florida Fury	16	10	6	32	23	26	2	1
Miami Breakers	16	8	8	41	24	24	0	1
SW Florida Manatees	16	0	16	9	74	0	0	0

1997 PDL PLAYOFFS

Southeast Division

Semifinals Cocoa 5, Miami 2 West Florida 4. South Florida 0

Cocoa 3, West Florida 1

Mid-South Division

Semifinals Cincinnati 7, Alabama 4

Jackson 1, Lexington 0 (OT)

Jackson 3. Cincinnati 0

Central Division

Semifinals
Des Moines 4, Lincoln 0

Omaha 5, Sioux City 3

Des Moines 6, Omaha 0

North Central Division

Semifinals Kalamazoo 1, Detroit 0 (OT)

Mid Michigan 4, Grand Rapids 3

Mid Michigan 1, Kalamazoo 0 (SO)

Southwest Division

Final San Gabriel Valley 2, Tucson 1

Northwest Division

Semifinals

Spokane 5, Bellingham 4 (SO)

Yakima 1, Cascade 0 Final

Spokane 2, Yakima 0

Conference Finals

Cocoa 2, Jackson 1 Mid Michigan 3, Des Moines 0 an Gabriel Valley 1, Spokane 0

Semifinals

Central Coast 2, Mid Michigan 2 Cocoa 1, San Gabriel Valley 0 (SO)

Third Place

San Gabriel Valley 3, Mid Michigan 2

Final

Central Coast 2, Cocoa 1

Western Conference						
Northwest Division	GP	w	L	GF	GA	PTS
Spokane Shadow	14	12	2	34	17	34
San Francisco Bay Seals	14	10	4	35	15	30
Colorado Springs Stampede	14	9	5	20	12	25
Puget Sound Hammers	14	8	6	31	23	24
Willamette Valley Firebirds	14	5	9	21	31	15
Bellingham Orcas	14	3	11	17	50	9
Southern Division						
Central Coast Roadrunners	14	12	2	38	16	34
San Diego Top Guns	14	9	5	28	22	25
Arizona Phoenix	14	7	7	32	31	21
Tucson Amigos	14	7	7	24	29	21
Fontana Falcons	14	5	9	31	32	15
Southern California Gunners	14	3	11	19	28	9
Central Conference						
Northern Division						
Lexington Bluegrass Bandits	14	10	4	32	18	28
Michigan Madness	14	9	5	22	26	25
Mid Michigan Bucks	14	8	6	24	18	22
Detroit Dynamite	14	8	6	34	19	22
Kalamazoo Kingdom	14	5	9	18	22	15
Grand Rapids Explosion	7	0	7	6	21	0
Southern Division						
Austin Lone Stars	14	10	4	41	17	30
Sioux City Breeze	14	10	4	27	23	26
Omaha Flames	14	8	6	39	22	24
Des Moines Menace	14	7	7	22	21	21
Oklahoma City Heat	14	7	7	22	26	21
Wichita Blue	14	5	9	18	34	15
Eastern Conference						
Northern Division						
Roanoke RiverDawgs	14	10	4	49	26	30
Jackson Chargers	14	8	6	34	24	22
Nashville Metros	14	7	7	34	26	17
Birmingham Grasshoppers	14	4	10	20	33	12
Southern Division						
Cocoa Expos	14	10	4	45	22	28
Orlando Lions	14	9	5	25	28	25
Florida Strikers	14	7	7	31	33	19
West Florida Fury	14	5	9	29	36	15
Miami Tango	14	4	10	29	37	12
South Florida Future	14	0	14	17	63	0

First Round

Premier Six

Michigan 0

Bay 0

Final

Nashville 1, Florida 0

Jackson 1, Cocoa 0

Cocoa 4. Omaha 1

San Francisco Bay 4. Mid

Jackson 3, Nashville 2 (OT

San Francisco Bay 3, Omaha 2 Central Coast 3, Mid Michigan 0

Central Coast 2, Jackson 1 (OT)

Central Coast 1, San Francisco

1996 PDL PLAYOFFS

Western Conference **Northern Division** Semifinals Spokane 2, Puget Sound 1 San Francisco Bay 2, Colorado

Springs 1 Final

San Francisco Bay 2, Spokane 1 Southern Division

Semifinals Central Coast 7, Tucson 0

San Diego 3, Arizona 1

Central Coast 3, San Diego 2 Central Conference

Northern Division Semifinals

Mid Michigan 3, Michigan 0 (OT) Lexington 5, Kalamazoo 4 (SO) Final
Mid Michigan 1, Lexington 0 (SO)
Southern Division

Semifinals
Austin 1, Des Moines 0 (OT Omaha 3, Sioux City 1

Final

Omaha 3, Austin 2 (OT) Eastern Conference

Play-In Nashville 2, Roanoke 1 (OT) Florida 4, West Florida 3 (SO)

1995 PDL STANDINGS

Eastern Division	GP	W	L	GF	GA	BNS	PTS	SW	SL
Cocoa Expos	18	16	2	62	20	44	138	1	0
Richmond Kickers	18	15		47	21	40	128	1	0
Nashville Metros	18	12	6	47	34	41	113	0	0
Jackson Chargers	18	13	5	43	26	36	110	2	0
Birmingham Grasshoppers	18	10	8	45	46	39	97	1	0
Washington Mustangs	18	7	11	30	42	29	73	0	1
Roanoke River Dawgs	18	5	13	40	51	31	59	1	0
Orlando Lions	18	4	14	31	63	25	45	0	1
Columbia Heat	18	4	14	30	47	23	45	0	1
South Florida Future	16	3	13	15	44	14	34	0	1
Central Division									
Sioux City Breeze	18	11	7	55	37	35	101	0	0
Austin Lone Stars	18	10	8	57	30	38	98	0	0
Des Moines Menace	18	10	8	53	37	35	97	0	1
Oklahoma City Slickers	18	7	11	28	51	25	67	1	1
Wichita Blue Angels	18	6	12	32	63	29	65	1	1
Ann Arbor Elites	18	5	13	24	56	23	51	1	1
Grand Rapids Explosion	18	3	15	30	71	27	45	0	0
Arkansas A's	18	2	16	17	67	17	29	0	0
Western Division									
San Francisco All-Blacks	18	17	1	46	24	42	142	1	0
Colorado Springs Stampede		11	7	49	28	36	102	0	0
Tucson Amigos	18	12	6	38	26	32	102	1	0
North Bay Breakers	18	10	8	40	40	36	90	0	0
Puget Sound Hammers	18	10	8	35	28	32	70	1	0
Arizona Cotton	18	7	11	35	50	28	70	0	0
Montclair Falcons	18	6	12	29	42	22	58	1	1
Inland Empire Panteras	18	5	13	24	56	23	53	1	1
Shasta Scorchers	18	1	17	21	73	20	26	0	0

1995 PDL PLAYOFFS

Central Division

Semifinals Sioux City 7, Oklahoma City 0 Des Moines 3, Austin 2 (OT)

Final

Des Moines 1, Sioux City 0

Eastern Division Semifinals Cocoa 3, Jackson 1

Birmingham 3, Nashville 2

Cocoa 3, Birmingham 1

Western Division

Semifinals

Colorado Springs 2, North Bay 0 San Francisco 6, Tucson 2

Final
San Francisco 1, Colorado Springs 0

Championship Semifinals

Cocoa 3, Des Moines 1

Richmond 1, San Francisco 0 (SO) Third Place

San Francisco 4, Des Moines 1

Final

Richmond 3, Cocoa 1

USL soccer.com

1994 USISL STANDINGS

1994 USISL 5	IANUI	V65	•			
Pacific Division	GP	w	L	GF	GA	PTS
San Francisco All Black	s 18 18	15 14	3 4	59	20	134
North Bay Breakers CCV Hydra	18	13	5	55 62	29 31	125 122
Chico Rooks	18	12	6	43	30	108
San Francisco Bay Dial		10	8	42	48	92
Silicon Valley Firebirds Reno Rattlers	18 18	9 7	9 11	42 38	28 45	85 71
Hawaii Tsunami	18	3	15	24	77	40
Santa Cruz Surf	18	2	16	21	61	32
Shasta Scorchers Southwest Division	18	2	16	20	63	31
Los Angeles Cobras	18	16	2	70	32	132
El Paso Patriots	18	13	5	57	28	120
Valley Golden Eagles Montclair Falcons	18 18	12 10	6 8	48 40	40 34	110 94
Arizona Cotton	18	7	11	49	33	79
Tucson Amigos	18	7 7	11	44	43	75
New Mexico Chiles	18 18	3	11 15	32 31	48 84	66 48
Las Vegas Quicksilvers San Diego Top Guns	9	4	5	16	19	37
South Central Division			_			
Tulsa Roughnecks D/FW Toros	18 18	16 12	2 6	52 51	18 40	132 112
San Antonio Pumas	18	11	7	53	30	107
Austin Lone Stars	18	11	7	62	51	106
Texas Lightning Dallas Rockets	18 18	11 9	7 9	60 39	31 48	103 86
Oklahoma City Slickers	18	4	14	28	57	46
Wichita Blue Angels	17	0	17	16	119	16
Midwest Division Minnesota Thunder	18	18	0	61	14	170
Milwaukee Rampage	18	16	2	81	18	161
Milwaukee Rampage Columbus Xoggz	18	11	7	39	37	112
St. Louis Knights Detroit Wheels	18 18	11 9	7 9	46 35	37 38	108 98
Rockford Raptors	18	10	8	36	34	98
Des Moines Menace	18	5	13	37	46	63
Cincinnati Cheetahs	18 18	5 1	13 17	38 15	40 64	59 23
Sioux City Breeze Midsouth Division	10		17	13	04	23
Louisville Thoroughbrea		13	5	53	35	114
New Orleans Gamblers Birmingham Grasshopp	18 ers 18	12 13	6 5	38 36	23 19	107 104
Lexington Bluegrass Ba		10	8	32	25	87
Nashville Metros	18	7	11	43	43	78
Chattanooga Express Arkansas A's	18 18	5 4	13 14	16 22	45 62	54 45
Memphis Jaguars	11	2	9	19	34	29
Northeast Division			_			
Long Island Rough Ride	ers 18 18	13 12	5 6	35 39	19 23	117 110
North Jersey Imperials Cape Cod Crusaders	18	10	8	39	25	98
Jersey Dragons	18	11	7	28	25	98
Delaware Wizards	18	9	9	28	25	89
New York Fever Boston Storm	18 18	7 5	11 13	29 24	32 47	82 65
Connecticut Wolves	18	6	12	14	32	59
Philadelphia Freedom	18	6	12	21	36	58
Atlantic Division	18	16	2	60	22	143
Greensboro Dynamo Charleston Battery	18	14	4	36	15	111
Charlotte Eagles	18	10	8	44	32	95
Raleigh Flyers	18	9	9	33	33	90
Hampton Roads Hurrica Columbia Heat	anes 18 18	10 9	8	32 32	27 39	84 82
Washington Mustangs	18	11	7	33	29	80
Baltimore Bays	18	6	12	26	39	59
Richmond Kickers Southeast Division	18	4	14	21	43	44
Cocoa Expos	17	16	1	69	13	128
Atlanta Magic	17	11	6	44	36	104
Florida Stars	17 17	11 7	6	65	36 46	97
Orlando Lions Boca Raton Sabres	17	6	10 12	50 37	46 48	81 73
Ft. Lauderdale Kicks	17	5	12	25	53	53
South Florida Flamingo	s 17	3	14	19	80	37

1994 USISL PLAYOFFS

1994 USI	5L PLAYOFF5
Pacific Division	
Semifinals	
Chico 1, San Fra North Bay 3, CC	
Final	* -
	Bay (0-1, 2-1, 1-0)
Southwest Divis	sion
Semifinals	
Los Angeles 7, N	
Valley 5, El Paso Final	2
	Valley (0-6, 3-0, 2-0)
South Central D	ivision
Preliminary	
Austin 3, Texas 2 Semifinals	(OT)
Austin 4, Tulsa 1	
D/FW 4, San Ant	onio 3
Final	
D/FW def. Austin	
Midwest Divisio	n
Semifinals Minnesota 3, St.	Louis 2
Milwaukee 1, Col	
Final	
	lilwaukee (3-2, 3-1)
Midsouth Division	on
Semifinals Lexington 4, Loui	sville 1
Birmingham 1, N	
Final	
-	Lexington (2-0, 2-1)
Northeast Divisi Preliminary	on
Jersey 2, Delawa	ire 0
Semifinals	
Long Island 2, Je	rsey 1
North Jersey 1, 0 Final	Cape Cod 0 (CK)
	North Jersey (3-2, 1-0)
Atlantic Division	
Semifinals	
Charleston 4, Ha	
Charlotte 2, Rale Final	ign u
	Charlotte (3-2, 3-1)
Southeast Divis	,
Semifinals	
Cocoa 7, Orlando	1
Atlanta 1, Florida Final	0
Cocoa def. Atlant	a (0-1, 2-0, 5-1)
Sizzlin' Nine	(- :, - :, - :,
	Greensboro 6, Birmingham 1
	D/FW 4, Birmingham 1
	Greensboro 8, D/FW 2
	Charleston 4, Cocoa 2 Charleston 5, Chico 0
(Cocoa 6, Chico 0
Group C:	Minnesota 4, Long Island 2 Los Angeles 3, Minnesota 2 (SO)
	Los Angeles 3, Minnesota 2 (SO) Long Island 8, Los Angeles 2
Semifinals	Long Island o, Los Angeles 2
	ong Jeland 1 (OT)

Greensboro 2, Long Island 1 (OT) Minnesota 5, Charleston 0 Final Greensboro 2, Minnesota 1 (SO)

1993 USISL STANDINGS

B. J.C. Bratalan				٥-	••	DT0
Pacific Division San Jose Hawks	GP 16	W 14	L 2	GF 42	GA 11	PTS 119
Palo Alto Firebirds	16	12	4	50	8	107
San Francisco All Blacks	16	13	3	39	17	106
Chico Rooks	16	11	5	47	29	98
North Bay Breakers	16	8 7	8	37 27	25	79 66
Santa Cruz Surf San Francisco Bay Diablos	16 16	3	9 13	20	42 51	38
East Bay Red Riders	16	2	14	7	52	13
Southwest Division		-	• • •	•	-	
East L.A. Cobras	16	11	5	40	18	101
Standard Falcons	16	10	6	30	33	89
El Paso Patriots	16	10	6	34	16	87
New Mexico Chiles	16	9	7	25	15	73
Tucson Amigos	16 16	8	8 13	23 20	30 42	72 37
Valley Golden Eagles Arizona Cotton	16	3	13	12	43	29
South Central Division			10	12	40	20
Tulsa Roughnecks	16	12	4	33	18	99
Oklahoma City Slickers	16	11	5	34	32	97
Dallas Rockets	16	11	5	34	17	94
San Antonio Pumas	16	8	8	39	35	83
Austin Soccadillos D/FW Toros	16 16	8 5	8 11	30	33 42	69 52
Tyler Lightning	16	5	11	22 22	40	49
Atlantic Division	10	3		22	40	40
Greensboro Dynamo	16	14	2	41	14	114
Delaware Wizards	16	10	6	34	22	88
Raleigh Flyers	16	10	6	31	24	84
Richmond Kickers	16	8	8	30	30	78
Charleston Battery	16	8 7	8 9	27 29	23	72
Connecticut Wolves Baltimore Bays	16 16	5	9 11	28	33 38	68 59
Charlotte Eagles	16	5	11	26	35	52
Columbia Spirit	16	3	13	12	43	32
Southeast Division						
Orlando Lions	16	14	2	46	10	124
Atlanta Lasers	16	10	6	44	34	93
Coral Springs Kicks	16	10	6	42	43	92
Memphis Express Boca Raton Sabres	16 16	9	7 8	49 37	30 31	87 80
Nashville Metros	16	6	10	29	37	60
Chattanooga Railroaders	16	3	13	33	45	52
Southern Challenge Cup						
New Orleans Gamblers	9	6	3	20	17	48
Birmingham Grasshoppers	9	5	4	18	9	45
Jacksonville Fury	9	4	5	15	27	35
Montgomery Capitals	9	2	7	13	38	25

1993 USISL **PLAYOFF5**

Pacific Div. Semifinals San Jose 6, Chico 0 San Francisco All Blacks 3, Palo Alto 2 (OT)

San Jose 3, San Francisco All Blacks 0 Southwest Div.

Semifinals Los Angeles 7, Standard 3 Valley 5, El Paso 2 Final

Los Angeles defeated Valley (0-6, 3-0, 2-0) South Central Div.

Semifinals Tulsa 2, San Antonio 0 Dallas 4, Oklahoma City 0 Final Dallas defeated Tulsa (4-3

Atlantic Div. Preliminary
Richmond 2, Charleston 0 Semifinals Greensboro 4, Richmond 1

(OT), 0-3, 1-0)

Delaware 4, Raleigh 2 Final Greensboro defeated Delaware (5-0, 2-1)

Southeast Div. Semifinals

Atlanta 3, Memphis 2 Boca Raton 4, Coral Springs 1 Final Atlanta defeated Boca Raton (1-0, 3-2)

Sizzlin' Six San Jose 4, East LA 1 Orlando 3, Dallas 1 Greensboro 9, Atlanta 0 Greensboro 4, East LA 0 Orlando 5, Atlanta 1 San Jose 3, Dallas 1 Final

Greensboro 2, Orlando 1

1992 USISL STANDINGS

Southwest Division	GP	W	L	GF	GΑ	BPT	PTS	PKW	PKL
El Paso Patriots	14	12	2	32	15	29	96	0	0
New Mexico Chiles	14	7	7	29	22	24	95	1	2
Tucson Amigos	14	5	9	23	36	20	52	0	1
Arizona Cotton	14	5	9	22	28	20	48	1	0
Southeast Division									
Orlando Lions	14	10	4	37	17	30	94	0	2
Boca Raton Sabres	14	10	4	27	17	26	86	0	0
Atlanta Magic	14	10	4	35	20	29	85	2	0
Memphis Express	14	8	6	34	22	27	77	0	1
Nashville Metros	14	6	8	25	23	21	55	1	0
Chattanooga Railroaders	14	3	11	22	40	19	37	1	1
Gwinnest County Steamers	14	2	12	12	36	11	25	0	1
South Central Conference									
Dallas Rockets	14	13	1	29	13	27	105	1	1
Oklahoma City Warriors	14	7	7	22	24	21	63	0	0
Dallas Americans	14	6	8	21	22	20	56	0	0
San Antonio Generals	14	6	8	27	32	20	54	0	0
Austin Soccadillos	14	5	9	19	27	17	49	0	1
Arkansas Diamonds	14	2	12	13	47	11	21	1	0
Pacific Conference									
Palo Alto Firebirds	14	12	2	32	15	26	94	2	0
North Bay Breakers	14	10	4	32	13	26	86	0	0
San Francisco All Blacks	14	7	7	25	26	23	65	0	0
East Bay Red Riders	14	7	7	25	24	21	63	0	0

1992 USISL PLAYOFFS

First Round

Oklahoma City def. Dallas (0-2, 3-0) Tucson def. New Mexico (2-0, 3-1) Atlanta def. Memphis (5-1, 1-0)

Second Round

Dallas def. Oklahoma City (0-2, 3-1, 2-0) Tucson def. El Paso (1-2 SO, 2-1) Atlanta def. Boca Raton (0-2, 3-0) Palo Alto def. North Bay (0-1, 4-2, 2-0)

Sizzlin' Six

El Paso 3, Atlanta 1 Palo Alto 2, Orlando 0 Tucson 3, Dallas 1 Dallas 3, Atlanta 2 Tucson 2. Orlando 0 Palo Alto 2, El Paso 0

Final

Palo Alto 1, Tucson 0



1991 SISL STANDINGS

Southwest Division New Mexico Chiles El Paso Patriots Colorado Comets Tucson Amigos Phoenix Hearts Lubbock Lazers	GP 16 16 16 16 16	W 11 11 10 7 7	L 5 5 6 9 9 15	GF 38 34 35 20 27 7	GA 18 20 23 23 26 74	BP 30 27 30 17 21 7	Pts 96 95 88 61 59 13	PKW 0 1 1 1 2 0	PKL 0 2 0 2 0 0
Tex-Oma Division Richardson Rockets Fort Worth Kickers Tulsa Renegades San Antonio Generals Oklahoma City Warriors Austin Sockadillos	16 16 16 16 16	10 11 8 8 7 5	6 5 8 9 11	40 30 39 32 29 37	27 18 28 29 40 42	33 26 28 28 25 31	97 92 76 72 67 63	0 1 1 2 0	2 1 1 0 0 2
Southeast Division Memphis Rogues Atlanta Quicksilver Arkansas Diamonds Nashville Metros Atlanta Express	16 16 16 16	12 9 8 7 4	4 7 8 9 12	31 41 30 30 20	36 31 30 35 40	30 35 26 23 19	98 89 76 63 47	2 0 0 1	0 0 1 0 2



1991 SISL PLAYOFFS

Quarterfinals

Memphis def. Atlanta Quicksilver (1-2, 2-0,1-0) Richardson def. Tulsa (3-0, 3-0) New Mexico 1, Colorado 0 (OT) Fort Worth def. El Paso (3-0, 2-3, 2-1)

Semifinals

New Mexico def. El Paso (0-1 (PK), 4-1, 3-0) Richardson 2, Fort Worth 1

Einal

Richardson 3, New Mexico 0

1990 SISL STANDINGS

Western Conference		GP	w	L	GF	GA	PTS
Lubbock Lazers		14	11	3	52	28	101
Colorado Comets		14	12	2	38	17	100
Phoenix Hearts		14	8	6	39	29	76
Tucson Amigos		14	7	7	29	20	68
Albuquerque Gunners		14	3	11	17	51	35
Permian Basin Shooting Stars	14	2	12	20	43	31	
Eastern Conference							
Tulsa Renegades		14	12	2	45	17	106
Austin Sockadillos		14	8	6	45	27	85
San Antonio Generals		14	10	4	38	25	85
Richardson Rockets		14	7	7	38	22	70
North Texas United		14	7	7	36	30	68
Arkansas Diamonds		14	6	8	26	34	60
Waco Kickers		14	1	13	9	54	15
Oklahoma City		6	1	5	7	25	13



1990 SISL PLAYOFFS

Quarterfinals

Colorado def. Lubbock (5-1, 5-2) Richardson def. Tulsa (1-2, 1-0, 3-1) Austin def. San Antonio (0-1, 4-1, 3-2) Tucson def. Phoenix (2-1, 2-1)

Semifinals

Richardson def. Austin (2-1, 5-1) Colorado def. Tucson (2-0, 1-0)

Final

Colorado declared champion on basis of having best overall record





2010 W-League Honors MVP: Scoring Champion: Goal Scoring Champion: Assist Leader: GAA Champion: Rookie of the Year Goalkeeper of the Year: Defender of the Year: Coach of the Year: Executive of the Year:
Organization of the Year:

2009 W-League Honors MVP: Scoring Champion: Goal Scoring Champion: Assist Leader: GAA Champion: U19 Player of the Year: Goalkeeper of the Year: Defender of the Year: Coach of the Year: Executive of the Year:

Organization of the Year:

2008 W-League Honors MVP: Scoring Champion: Goal Scoring Champion: Assist Leader: GAA Champion: U19 Player of the Year: Goalkeeper of the Year: Defender of the Year: Coach of the Year: Executive of the Year Organization of the Year:

2007 W-League Honors MVP. Scoring Champion: Goal Scoring Champion: Assist Leader: GAA Champion: U19 Player of the Year: Goalkeeper of the Year: Defender of the Year: Coach of the Year: Executive of the Year: Organization of the Year:

2006 W-League Honors MVP. Scoring Champion: Goal Scoring Champion: Assist Leader: Goalkeeper of the Year: U19 Player of the Year: Defender of the Year: Coach of the Year: Executive of the Year: Organization of the Year:

2005 W-League Honors MVP: Scoring Champion: Goal Scoring Champion: Assist Leader:

Goalkeeper of the Year: U19 Player of the Year: Defender of the Year: Coach of the Year Executive of the Year: Organization of the Year:

2004 W-League Honors Scoring Champion: Goal Scoring Champion: Assist Leader: Goalkeeper of the Year: Rookie of the Year: U19 Player of the Year: Defender of the Year: Coach of the Year: Executive of the Year: Organization of the Year: Kelly Parker Kelly Parker Kelly Parker Veronica Boquete Alyssa Whitehead Rashidah Sherman Alvssa Whitehead Sue Weber Hubert Busby, Jr. Lyndelle Phillips

Buffalo

Buffalo

Buffalo

Buffalo

Charlotte

New York

Long Island

Vancouver

Vancouver

Hudson Valley

FC Indiana

FC Indiana

FC Indiana

FC Indiana

Washington

Hudson Valley

Hudson Valley

Quebec City

Atlanta

Ottawa

Atlanta

Atlanta

Atlanta

Pali

FC Indiana

Connecticut

Tampa Bay

Long Island

FC Indiana Pali

Jersey

Jersey

Jersey

Jersey

Atlanta

Toronto

Atlanta

Atlanta

Michigan

Cleveland

Toronto

Atlanta

Charlotte

Detroit

Ottawa

Toronto

Ottawa

Detroit

New Jersey

New Jersey

New Jersey

New Jersey

Charlotte

Mile High

Western Mass

Western Mass

Western Mass

Western Mass

Western Mass

Richmond

San Diego

Hampton Roads

Atlanta

New York

Charlotte

Angelika Johansson Laura Del Rio Laura Del Rio Monica Ocampo Shannon Lynn Chante Sandiford Michelle Betos Brittany Taylor Fabien Cottin John Puah

Sarah Steinmann Sarah Steinmann Sarah Steinmann Laura Del Rio Valerie Henderson Fortuna Velaj Mallori Lofton-Malachi Sue Weber Tony Anglin Anton Maksimov

Lara Dickenmann Lara Dickenmann Lara Dickenmann Lara Dickenmann Melanie Wilson Adrienne Ruhe Lischke Melanie Wilson Jaclyn Raveia Elio Bello Marcie Laumann

Kristi Swaving Kelly Shimmin Kelly Shimmin Keri Sarver Justine Bernier Katie Schoepfer Leslie Gaston John Natale Ethan Allen

Melissa Dobbyn Rhian Wilkinson Kim Warner Kacey White Rhian Wilkinson Karina LeBlanc Melissa Dobbyn Cat Reddick Lee Horton Lisa Rosson-Medina

Kelly Parker Ottawa Marinette Pichon Marinette Pichon New Jersey W New Jersey W Michelle French Seattle Leisha Alcia Ottawa Caitlin Munoz Boston Nicole Krzysik New Jersey LS Sasha Andrews Vancouver Rene Tadal Rochester Laura Fedrigo Detroit Vancouver

MVP-Scoring Champion: **Goal Scoring Champion:**

> Goalkeeper of the Year: Rookie of the Year: Defender of the Year Coach of the Year Executive of the Year: Organization of the Year:

MVP: Scoring Champion: Goal Scoring Champion: Assist Leader: Goalkeeper of the Year: Rookie of the Year: Defender of the Year-Coach of the Year: Executive of the Year:

2001 W-1 Honors MVP-Scoring Champion: Goal Scoring Champion: Assist Leader: **GAA Champion:** Goalkeeper of the Year: Rookie of the Year: Defender of the Year: Coach of the Year Executive of the Year: Organization of the Year:

MVP: Scoring Champion: Goal Scoring Champion: Assist Leader: GAA Champion: Goalkeeper of the Year: Rookie of the Year: Defender of the Year: Coach of the Year: Executive of the Year: Organization of the Year:

2000 W-1 Honors Scoring Champion: Goal Scoring Champion:

Goalkeeper of the Year: Rookie of the Year: Defender of the Year: Coach of the Year:

Archie Moylan Courage Award

Scorer Champion: **Goal Scoring Champion:** Assist Leader

MVP:

Goalkeeper of the Year: Rookie of the Year: Defender of the Year: Coach of the Year: Executive of the Year: Organization of the Year:

MVP: Scoring Champion: Goal Scoring Champion: Assist Leader: Goalkeeper of the Year:

Phehe Trotman Jeanette Akerlund Kelly Parker Jeanette Akerlund Carrie Kveton Rhian Wilkinson Meredith Flaherty Stacey Stocco Fanta Cooper Mike Nesci John Pugh

Vancouver

Ottawa

Ottawa

Ottawa

Boston

Ottawa

Boston

Chicago

Chicago

Ottawa

Hampton Roads

Hampton Roads

Kansas City

Kansas City

Kansas City

No. Virginia

Long Island

Charlotte

Arizona

Toronto

Toronto

Toronto

Toronto

Boston

Boston

Boston

Boston

Memphis

Memphis Memphis

Memphis

Cincinnati

Cincinnati

Charlotte

Memphis

Boston

Chicago

Chicago Hampton Roads

Raleigh

Raleigh

Chicago

Raleigh

Raleigh

Long Island

Ottawa Long Island

Long Island

Kansas City

Chicago Northern Virginia

Vancouver

Hampton Roads

Hampton Roads

Charlotte

Hampton Roads

New York

Maribel Dominguez Maribel Dominguez Jessica Reifer Maribel Dominguez Kathy Hoverman Elizabeth Baidu Deanna Kreidel Emma Haves Rick Kelsev

Tina Blaskovic Tina Blaskovic Tina Blaskovic Robyn Brady Michelle Gademans Angela Harrison Kelly Golebiowski Josha Krueger Peter Bradley Marcie Laumann

Missy Gregg Missy Gregg Missy Gregg Margaret Saurin Stephanie Weisenfeld Riki-Ann Serrins Katie Barnes Jen Davin Lee Horton Dennis Strickland

Kerry Connors Charmaine Hooner Margaret Tietjen Charmaine Hooper Angela Hucles Nicole Roberts Kim Yankowski Daniele Dion Lisa Boggs Nel Fettig Phil Schools

Kim Gamble

Marcie Lauman - Hampton Roads Piranhas 2000 W-2 Honors

> Noelle Meeke Noelle Meeke Noelle Meeke Rachel LeDuc Emma Mead Kara Bryan Amanda Matthews Daniele Dion Nkiru Okosieme Sue Woodson Hank Leung Tim & Marie Schweitzer

New York New York New York Springfield New Hampshire Indiana Springfield Chicago Charlotte Springfield Northern Virginia Northern Virginia

Chicago Atlanta Atlanta Raleigh Chicago

Charlotte

2003 W-League Honors

Assist Leader: 2002 W-League Honors

Organization of the Year:

2001 W-2 Honors

Assist Leader:

Executive of the Year: Organization of the Year:

1999 W-1 Honors

Danielle Dion Kerry Gragg Kerry Gragg Kim Yankowski Danielle Dion

USLsoccer.com



Coach of the Year: Executive of the Year: Organization of the Year: Greg Muhr Maryanne Fitts Chicago NJ Lady Long Island Defender of the Year: Coach of the Year: Organization of the Year: Ingrid Wagner Kim Shaw

Cleveland Cleveland Fort Collins

1999 W-2 Honors

Scoring Champion: Goal Scoring Champion: Assist Leader: Goalkeeper of the Year: Coach of the Year: Executive of the Year: Organization of the Year: Joy Aschenbrener Jessica Reifer Jessica Reifer Noelle Meeke Julie Podhrasky Charlie Naimo David Bertram

Indiana New York New York New York North Texas C Jersey Jacksonville Springfield

1997 W-League Honors Scoring Champion: Goal Scoring Champion: Assist Leader: Goalkeeper of the Year: Defender of the Year: Coach of the Year: Organization of the Year:

Debbie Keller Jenny Crawford Jenny Crawford Pauline MacDonal Kim Wvant Dawn Crow Michael Sabatelle Rockford Atlanta Atlanta Atlanta Long Island Charlotte Atlanta Boston

Philadelphia

1998 W-1 Honors MVP:

Scoring Champion: Goal Scoring Champion: Assist Leader: Goalkeeper of the Year: Defender of the Year: Coach of the Year: Organization of the Year: Charmaine Hooper Charmaine Hooper Charmaine Hooper Kim Yankowski Kim Wyant Nel Fettig Bill Paladino

Chicago Chicago Chicago Raleigh Long Island Raleigh Raleigh Charlotte

Scoring Champion: Goal Scoring Champion: Assist Leader: Goalkeeper of the Year: Coach of the Year: 1995 W-League Honors

1996 W-League Honors

MVP:

Ottawa

Hudson Valley

FC Indiana

Chicago Ottawa

Toronto

Chicago Ottawa FC Indiana

Buffalo

Ottawa

Atlanta

Roston

FC Indiana

Minnesota

Hudson Valley

Tampa Bay Hudson Valley

Hudson Valley

Washington

Washington

Charlotte

Atlanta

Atlanta

Seattle Pali

Seattle

Colorado

Vancouver

Pali

Pali

Marci Miller Chicago Chicago Marci Miller Mikka Hansen Kim Wyant Carolyn Rice

Kristen Kurzyneowski

Denver Long Island Maryland

1998 W-2 Honors MVP:

Scoring Champion: Goal Scoring Champion: Assist Leader: Goalkeeper of the Year:

Jessica Reifer Nicki Kelly Kristen Kurzvnowski Nickie Kelly Amy Pseja

New York New Jersey New Jersey New Jersey New Jersey

D

Scoring Champion: Goalkeeper of the Year: Coach of the Year: Laurie Hill Charmaine Hooner Kim Wyant Peter Collins Jr.

Southern Rockford Long Island Long Island

2010 W-League All-League Team G Alyssa Whitehead Ch D Sue Weber Lor D Christie Shaner Pa D Gabriella Toulouse Wa Sarah Wagenfuhr Kelly Parker Megan Tomlinson Gabriela Demoner Rashidah Sherman М Melissa Tancredi Omolyn Davis

Charlotte Long Island Pali Washington Colorado Rush Buffalo Atlanta Hudson Valley New York Vancouver Washington

2010 W-League All-Eastern Conf. Team G Alyssa Whitehead Charlotte D Sue Weber Long Islan

n Gabriella Toulouse Leigh Victory Jasmine Johnson Megan Tomlinson M Gabriela Demoner Rashidah Sherman Katie Ryan Omolyn Davis

Charlotte Long Island Washington North Jersey Tampa Bay Atlanta Hudson Valley New York NJ Rangers Washington

Vancouve

2010 W-League All-Central Conf. Team G Justine Bernier Toronto

Marie-Eve Nault Ottawa Aivi Luik Pascale Pinard Ottawa D Kim Brandao Buffalo Kelly Parker Kara Kabellis Buffalo Chicago Brooke Barbuto Rochester Jodie Taylor Amber Hearn Ottawa Ottawa Veronica Boquete Buffalo

2010 W-League All-Western Conf. Team Katie Hultin Seattle

Christie Shaner Sarah Wagenfuhr Colorado Rush Martina Franko Vancouver Robyn Gayle Justi Baumgardt-Yamada Sophie Schmidt Vancouver Seattle Vancouver Cathrine Paaske-Sorensen Melissa Tancredi М Pali Vancouver Cherelle Khassal Santa Clarita

2009 W-League All-League Team

Jodi-Ann Robinson

G Michelle Betos Ashleigh Gunning Ria Percival Atlanta Hudson Valley Ď Ottawa Brittany Taylor Gemma Davidson Hudson Valley Chicago М Michelle French Seattle Rosa Tantillo Nikki Washington Buffalo M Pali FC Indiana

Amber Hearn Angelika Johansson

2009 All-Central Conference Team Shannon Lynn Jenny Jeffers Ria Percival Clare Rustad Gemma Davidson Jennifer Hance Fatima Leyva Rosa Tantillo Laura Del Rio Amber Hearn Carolina Smith

2009 All-Eastern Conference Team

Michelle Betos Casey Brown Ashleigh Gunning G Philisha Lewis Brittany Taylor Lindsay Ozimek Christine Rife Megan Tomlinson Angelika Johansson Jen Parsons Brittany Tegeler

2009 All-Western Conference Team G Katie Hultin Seattle D Jenea Gibbons Los Angeles

Kelli Smith Leah Tapscott Michelle French Tobin Heath Nikki Marshall Carmelina Moscato Nikki Washington Jodi Ann Robinson

Vancouver 2008 W-League All-League Team

Mallori Lofton-Malachi Marie-Eve Nault Tampa Bay FC Indiana Laval Long Island Minnesota Seattle Cindy Walsh Sue Weber Chelsea Cline Michelle French Washington Lori Lindsey Jill Oakes Shay Powell Ottawa Sarah Steinmann Christie Welsh Atlanta Washington

2008 All-Central Conference Team Erin Kane Ashley Kennedy

Marie-Eve Nault Cindy Walsh Jen Buczkowski D

Chicago Ottawa FC Indiana Laval Chicago

Alicia Donaldson Toronto Julianne Sitch FC Indiana Brittany Bisnott Laura Del Rio Toronto FC Indiana Shay Powell Ottawa

2008 All-Eastern Conference Team G D D Mallori I ofton-Malachi Tampa Bay Fanta Cooper Therese Luckner Jersey Boston Sue Weber Long Island Stacey Bishop Lori Lindsey Tampa Bay Washington Tina Murphy Charlotte Lyndsey Patterson Sarah Steinmann Atlanta Atlanta Fortuna Velaj Christie Welsh Connecticut Washington

2008 All-Western Conference Team

Valerie Henderson Kendall Fletcher Pali Pali Amy LePeilbet Afton Sauer Katrin Schmidt Pali Real Colorado Vancouver Seattle Real Colorado Michelle French Katie Hooker Jill Oakes Pali Danesha Adams Katie Erikkson Tiffeny Milbrett Fort Collins

2007 W-League All-League Team G Melanie Wilson Atlanta

Francesca DeCristoforo Long_Island Lisa Gomez San Diego Jaclyn Raveia Richmond Formiga Lori Lindsay Tina Murphy Jersev Washington М Kelly Parker Ottawa Lara Dickenmann Tiffenv Milbrett Jersey Vancouver Jen Parsons Richmond

2007 All-Central Conference Team

Atlanta Cocoa Minnesota Melanie Wilson Rhonda Jones Krystle Kallman Jaclyn Raveia Amanda Cinalli D Richmond Cleveland Michigan Lauren Hill Tara Minnax Tina Murphy Christine Latham Atlanta Charlotte Atlanta Darcel Mollon Charlotte Richmond

2007 All-Eastern Conference Team

G Robin Jones New Jersey
D Francesca DeCristoforo Long island Nikki Krzysik



M	Lexi Marton Ashley Banks Formiga	Toronto Northern Virginia
M F F	Lori Lindsay Kelly Parker Ali Andrzejeski Lara Dickenmann Adrienne Ruhe Lischke	Jersey Washington Ottawa Washington Jersey Toronto

2007 All-Western Conference Team G Sophia Perez San Diego San Diego Ď Lisa Gomez Jill Oakes Vancouve Afton Sauer Real Colorado Katie Antongiovanni Mile High

Michelle French Kaitlin Miyake Seattle San Diego М Sophie Schmidt Tiffeny Milbrett Vancouver Vancouver Lvndsev Patterson Seattle ulie Williford Fort Collins

2006 W-League All-League Team

Justine Bernier Toronto Lady Ď Leslie Gaston Holly Gault Beth McNamara Atlanta Minnesota New Jersey Seattle Sounders D M Michelle French Formiga Diana Matheson M New Jersey Ottawa Fury Ashley Swinehart Kelly Shimmin Charlotte Lády Western Mass Christine Sinclair Vancouver Kristi Swaving Michigan

2006 All-Central Conference Team

Erin Switalski G Cocoa Atlanta Leslie Gaston Holly Gault Minnesota Claire Sykes Jen Buczkowski D M Cocoa M Tina Murphy Charlotte Ashley Swinehart Sandra Anger Charlotte Richmond Jennifer Parsons Richmond Kristi Swaving Michigan Darcel Mollon Charlotte

2006 All-Eastern Conference Team stine Bernier

Beth McNamara New Jersey Robyn Gayle Margaret Tietjen Ottawa Western Mass Lara Dickenmann Diana Matheson Angela Hucles Kelly Shimmin Formiga Katie_Schoepfer

Lisa Stoia

New Jersey Ottawa Roston Western Mass New Jersey Western Mass Boston

Mile High

New Jersey

Detroit Central Florida

Ottawa

Atlanta

Detroit

Toronto

2006 All-Western Conference Team Erin McLeod Katie Mivake Vancouver San Diego Mile High Raydan Phillips Katherine Reynolds Seattle Andrea Neil Vancouver Michelle French Seattle Malia Arrant Katie Antongiovanni Seattle Mile High Christine Sinclair Tiffeny Milbrett Ymara Guante Vancouver FF Vancouver Mile High

2005 W-League All-League Team G Karina LeBlanc New Je D Angela Donato London New Jersey London Charlotte New Jersey

Keeley Dowling Cat Reddick M M M Katie Antongiovanni Kelly Parker Melissa Tancredi Kacey White Melissa Dobbyn Kim Warner

F Kelly Wilson 2005 All-Central Confere G Kathryn Cumming Charlotte ce Team Detroit Angela Donato Keeley Dowling Heather Mitts London Charlotte Central Florida Cassie Barbaresi Bradenton Marci Miller Atlanta Melissa Tancredi Atlanta Claire Ward M Fort Wayne

Melissa Dobbyn Danielle Fotopoulos

Kelly Wilson Charlotte 2004 W-League All-League Team

Leisha Alcia Ottawa Sasha Andrews Thori Bryan Vancouver Carolina Chicago New Jersey W Fanta Cooper Anne Makinen Lindsay Browne Asheville

M Michelle French M Kelly Smith F Kelly Parker Marinette Pichon Ashley Swinehart

Seattle New Jersey W Ottawa New Jersey W Charlotte 2004 All-Central Conference Team

Cindy Bennett Thori Bryan Hampton Roads n Carolina Fanta Cooper Jaclyn Raveia Chicago Hampton Roads Lindsay Browne Kendall Fletcher Asheville Splash Carolina Hampton Roads Fort Wayne Lindsay Vanderspiegel Jennifer Walz M Tina Murphy Ashley Swinehart Amy Warner Charlotte

Fort Wayne

2004 All-Eastern Conference Team

Leisha Alcia Nicole Krzysik Anne Makinen Ottawa New Jersey LS New Jersey W Western Mass Western Mass Jen Tietjen-Prozzo Kat Lindner New Jersey W М Kelly Smith Stacey Stocco Amy Walsh Boston Montreal Caitlin Munoz Kelly Parker Marinette Pichon Boston Ottawa New Jersey W

2004 All-Western Conference Team

Erin McLeod Vancouver DDD Sasha Andrews Vancouver Amy Apps Kaitlyn Miyake Vancouver Seattle Katie Antongiovanni Michelle French Mile High Seattle Edmonton M Monique Gjini Andrea Neil M Vancouver Amber Allen Martina Franko Vancouver Brenda Mueller Spattle

2010 Scoring Leaders
Rank Points GP Player Name
1 27 7 Parker, Kelly Buffalo 23 Sherman, Rashidah New York 10 11 Taylor, Jodie Ryan, Katie 19 19 5 18 17 17 12 5 9 Demoner, Gabriela Boquete, Veronica Heatherson, Ann-Marie Hudson Valley ĕ Buffalo Buffalo 12 9 11 Davis, Omolyn French, Mele Washington Buffalo 9 16 16 Chicago New Jersey Wildcats Hudson Valley New Jersey Wildcats Campbell, Sara 15 14 12 Fuccello, Jessica Acevedo, Jackie Rossi, Kylee 12 14 6 Lenczyk, Meghan Gunning, Ashleigh 14 13 Washington 13 13 Charlotte Atlanta Tomlinson, Megan 10 Newfield, Alexa Tancredi, Melissa Klotz, Chelsea 17 Atlanta 8 Vancouver Tampa Bay New York 19 10 Brown, Rebecca

2010 Goal Scoring

Rank Goals GP Player Name Parker, Kelly Sherman, Rashidah 11 2 10 9 Ryan, Katie 4 10 Taylor, Jodie 88777 Demoner, Gabriela 6 French, Mele 9 11 Heatherson, Ann-Marie Campbell, Sara Davis, Omolyn 10 Lenczyk, Meghan

Ottawa New Jersey Rangers

Team New York

New Jersey Rangers Ottawa Hudson Valley Buffalo Buffalo Chicago Washington Washington

2010 Assist Leader

Rank	Assists	GP	Player Name	Team
1	7	5	Boquete, Veronica	Buffalo
2	6	12	Kabellis, Kara	Chicago
	6	12	Miwa, Yui	New York
4	5	7	Parker, Kelly	Buffalo
	5	8	Newfield, Alexa	Atlanta
	5	12	Tirelli, Alicia	Hudson Valley
7	4	9	Huecker, Samantha	Charlotte
	4	12	Anderson-Hammond, Jo	
	4	12	Bouchelle, Julia	Washington
	4	12	Percival, Ria	Ottawa

2010 Goalkeeping Leaders

Rank	GAAs	GP	Player Name	Team
1	0.410	10	Whitehead, Alyssa	Charlotte
2	0.420	12	Phillips, Jasmine	Ottawa
3	0.444	8	Bernier, Justine	Toronto
4	0.651	8	Weiss, Jacqueline	Washington
5	0.692	9	Tajonar-Alonso, Pamela	Buffalo
6	0.700	10	Betos, Michelle	Atlanta
7	0.769	7	Thompson, Ashley	Hudson Valley
8	0.800	10	Kane, Erin	Chicago
9	0.818	11	Leblanc, Cynthia	Laval
10	1 000	8	Chamberlain Siobhan	Vancouver

*minimum 550 minutes played



*Deducted points

W-LEAGUE HISTORY

2010 W-LEAGUE STANDINGS

Central Conference Great Lakes Division Ottawa Fury Toronto Lady Lynx Laval Comets Quebec City Amiral Rochester Ravens Hamilton FC Rage	Pts 27 24 21 20 7 3	GP 12 12 12 12 12 12	W 8 7 6 6 2 1	L 1 2 3 4 9	T 3 3 2 1 0	GF 25 15 17 16 8 5	GA 5 6 10 12 24 29
Midwest Division Buffalo Flash Chicago Red Eleven Kalamazoo Outrage Cleveland Internationals London Gryphons	Pts 32 26 13 10 5	GP 12 12 12 12 12	W 10 8 4 3	L 0 2 7 8 9	T 2 2 1 1 2	GF 48 32 18 16 7	5 8 26 39 43
Eastern Conference Atlantic Division Atlanta Silverbacks Charlotte Lady Eagles Tampa Bay Hellenic Hampton Rds. Piranhas No. Virginia Majestics	Pts 22 17 16 8 6	GP 10 10 10 10 10	W 7 5 2 2	L 2 3 4 6 8	T 1 2 1 2 0	GF 22 15 12 7 6	GA 7 4 13 21 25
Northeast Division Hudson Valley Quickstrike Washington FC New Jersey Wildcats LI Rough Riders NJ Rangers New York Magic North Jersey Valkyries	Pts 33 31 22 21 12 9 0	GP 12 12 12 12 12 12 12	W 11 10 7 7 4 3 0	L 1 1 4 5 8 9	T 0 1 1 0 0 0	GF 26 29 22 23 16 23 5	9 7 16 14 30 30 30
Western Conference Vancouver Whitecaps Pali Blues Seattle Sounders Colorado Rush Santa Clarita Blue Heat *Colorado Force (-4)	Pts 22 12 12 12 12 7	GP 10 10 10 10 10	W 6 3 2 2 2 2	L 0 4 2 2 6 3	T 4 3 6 6 2 5	GF 20 16 12 10 6 11	9 14 12 12 16 12

2010 W-LEAGUE PLAYOFFS

Central Conference Conference Playoffs Divisional Rd - July 21 Laval 0 :: 2 Toronto Semifinals - July 24 Toronto 0 :: 3 Buffalo Chicago 0 :: 2 Ottawa Final - July 25 Ottawa 0 :: 1 Buffalo

Eastern Conference Semifinals - July 23 (Atlanta) New Jersey 1 :: 5 Atlanta Charlotte 3 :: 2 Washington Final - July 24 Charlotte 0 :: 1 Atlanta

Western Conference Final - July 24 Pali 1 :: 2 Vancouver

W-League Semifinals July 29 - Santa Clarita Atlanta 1 :: 3 Buffalo Vancouver 3 :: Husdon Valley 1

Third Place July 31 Atlanta

W-League Championship July 31 Vancouver 1 :: 3 Buffalo





2009 W-LEAGUE STANDINGS

Central Conference Great Lakes Division Ottawa Fury Buffalo Flash Quebec City Amiral Laval Comets Toronto Lady Lynx London Gryphons Hamilton Avalanche Rochester Ravens Midwest Division FC Indiana Lionesses Chicago Red Eleven Minnesota Lightning Cleveland Internationals Fort Wayne Fever	Pts 35 30 28 22 22 11 11 1 Pts 32 31 23 14 11	GP 14 14 14 14 14 14 16 GP 12 12 12	W 11 9 7 6 3 3 0 W 10 7 4 3	L 1 2 4 6 4 9 9 13 L 0 1 3 6 7	T 2 3 1 1 4 2 2 1 T 2 1 2 2 2	GF 40 40 29 22 25 23 14 5 GF 63 37 37 15	GA 9 10 17 16 17 33 35 61 GA 2 6 11 28 40
Kalamazoo Outrage	8	12	2	8	2	11	39
West Michigan Firewomen Eastern Conference	1	12	U	11	1	5	61
Atlantic Division	Pts	GP	w	L	т	GF	GA
Atlanta Silverbacks Tampa Bay Hellenic Charlotte Lady Eagles Hampton Roads Piranhas Cary Lady Clarets Northern Virginia Majestics Richmond Kickers Destiny	31 27 21 18 16 4	12 12 12 12 12 12 12 12	10 8 6 6 5 1	1 1 3 6 6 10	1 3 3 0 1 1	24 24 19 24 24 3 8	3 7 13 18 23 21 41
Northeast Division Hudson Valley Quickstrike Lady Blues Washington Freedom Boston Renegades New Jersey Wildcats Long Island Rough Riders Connecticut Passion (-3) New York Magic Western Mass Lady Pioneers (-3) Western Conference	37 25 22 19 8 6 0 Pts	GP 14 14 14 14 14 14 14 GP	W 12 12 7 7 6 3 1 1	L 0 1 3 6 7 9 10 13 L	T 2 1 4 1 1 2 3 0 T 2	GF 40 49 35 17 28 18 8 GF	9 9 16 21 26 33 45 44 GA
Pali Blues Colorado Force Seattle Sounders Real Colorado Cougars Vancouver Whitecaps Ventura County Fusion	30 18 15 15 14 10	12 12 12 12 12 12	9 4 3 4 3 2	0 2 3 5 4 6	3 6 6 3 5 4	26 16 12 16 15 13	9 13 15 15 19 22

^{*} Deducted points for use of ineligible/illegal player(s)

2009 W-LEAGUE PLAYOFF5

Central Conference

July 22 Divisional Round Buffalo 5 :: 0 Quebec City

Conference Semifinals (Lafayette, Ind.)

July 24 Indiana 3 :: 0 Buffalo Ottawa 4 :: 2 Chicago

Conference Final July 26 Ottawa 2 :: 1 Indiana

Eastern Conference

Conference Semifinals (Atlanta, Ga.) July 24

Washington 2 :: 1 Tampa Bay Charlotte 2 :: 1 Atlanta

Conference Final July 25

Washington 2 :: Charlotte 1

Western Conference

Conference Final (Los Angeles) July 25 Pali 5 :: 2 Colorado Force

W-League Championships

Semifinals
July 31 (Newburgh, N.Y.)
Pali 4 :: 0 Hudson Valley
August 1 (Germantown, Md.)
Washington 0 (3) :: SO :: 0 (1) Ottawa

Final August 7 (Germantown, Md.) Pali 2 :: 1 Washington

2008 W-LEAGUE STANDINGS

2000 W 22/1002 2							
Central Conference Midwest Division FC Indiana Lionesses Chicago Gaels Minnesota Lightning Cleveland Internationals Michigan Hawks Kalamazoo Outrage Fort Wayne Fever West Michigan Firewomen Northern Division Ottawa Fury Toronto Lady Lynx Laval Comets Rochester Rhinos Hamilton Avalanche Western Mass Lady Pioneers London Gryphons Vermont Lady Voltage Eastern Conference Atlantic Division	Pts 40 33 29 26 13 8 7 4 Pts 39 34 28 20 18 11 11 1	GP 14 14 14 14 13 13 GP 14 14 14 14 14 14 14	W 13 11 9 8 4 2 2 1 W 13 11 9 6 5 3 3 0 W	L 0 3 3 4 9 10 10 11 L 1 2 4 6 6 6 9 9 13 L	T 1 0 2 2 2 1 1 T 0 1 1 2 3 2 2 1 T	GF 67 39 32 31 12 6 16 11 GF 140 39 18 19 18 15 5	GA 3 9 19 23 33 36 39 52 GA 7 14 17 33 21 34 35 44 GA
Atlanta Silverbacks	40	14	13	0	1	50	6
Charlotte Lady Eagles	34	14	11	2	1	44	13
Tampa Bay Hellenic	26	14	8	4	2	27	16
Hampton Roads Piranhas Carolina RailHawks	22 22	14 14	7 7	6	1	28 22	19 19
Richmond Kickers Destiny	18	14	6	8	Ó	18	28
Carolina Dynamo	14	14	4	8	2	23	30
Bradenton Athletics	6	14	2	12	0	11	52
West Virginia Illusion	3	14	1	13	0	6	46
Northeast Division	Pts	GP	w	Ļ	T	GF	GΑ
Washington Freedom Long Island Rough Riders	35 29	14 14	11 9	1	2	32 28	7 13
Boston Renegades	29	14	9	3	2	32	12
Jersey Sky Blue	26	14	8	4	2	14	10
Connecticut Passion	23	14	7	5	2	24	23
Northern Virginia Majestics	14	14	3	6	5	17	23
New York Magic New Jersey Wildcats	13 8	14 14	3	7 10	4	14 17	23 35
Fredericksburg Lady Gunners	1	14	0	13	1	5	37
Western Conference		14	U	13		3	31
Western Comerence	Pts	GP	w	L	т	GF	GA
Pali Blues	36	12	12	0	0	39	4
Vancouver Whitecaps	24	12	7	2	3	21	18
Seattle Sounders	19 18	12 12	5	3	4	19 15	11 19
Real Colorado Cougars Fort Collins Force	18	12	5 3	6	3	15	19
Las Association Co	- 12	12	4	0	2	44	10

2008 W-LEAGUE PLAYOFF5

Central Conference

Los Angeles Legends

Ventura County Fusion

Conference Playoffs
Divisional Rd - July 23
Laval 2:: 0 Toronto
Semifinals - July 25 (Indiana)
Laval 1:: 5 FC Indiana
Chicago 2:: 3 Ottawa
Final - July 27
Ottawa 3:: OT:: 4 FC Indiana

Eastern Conference
Divisional Rd - July 23
Boston 0 :: 1 Long Island
Semifinals - July 25 (Atlanta)
Long Island 0 :: 1 Atlanta
Charlotte 5 :: OT :: 5 Washington
Final - July 26

Washington 2 :: OT :: 1 Atlanta

Final - July 26 Seattle 1 :: 0 Vancouver W-League Semifinals July 31 - Virginia Beach

July 31 - Virginia Beach Seattle 0 :: 1 FC Indiana Washington 0 :: 2 Pali Third Place

August 2 Seattle 0 :: 2 Washington W-League Championship

August 2 FC Indiana 1 :: 2 Pali



2007 W-LEAGUE STANDINGS

Central Conference Atlantic Division Atlanta Silverbacks Richmond Kickers Destiny Charlotte Lady Eagles Cocoa Expos Hampton Roads Piranhas Bradenton Athletics Fredericksburg Lady Gunners Midwest Division Minnesota Lightning Michigan Hawks Cleveland Internationals Chicago Gaels London Gryphons Fort Wayne Fever West Michigan Firewomen	Pts 28 28 26 18 7 4 4 Pts 31 25 24 22 12 5 4	GP 12 12 12 11 11 11 11 GP 12 12 12 12 12	W 9 9 8 5 2 1 1 W 10 8 8 7 4 1 1	L 22 23 8 9 9 L 13 4 4 8 9 10	T 1 1 2 3 1 1 1 T 1 0 1 0 2 1	GF 25 25 31 20 9 6 GF 27 27 30 39 19 8 7	GA 10 10 10 8 22 32 33 GA 8 13 16 17 41 27 35
Eastern Conference Northeast Division Washington Freedom Jersey Sky Blue Northern Virginia Majestics Boston Renegades New Jersey Wildcats Long Island Rough Riders New York Magic Western Mass Lady Pioneers	Pts 37 36 22 21 19 17 6 4	GP 14 14 14 14 14 14 14	W 12 12 7 7 5 5	L 1 2 6 7 5 7 10 12	T 1 0 1 0 4 2 3	GF 48 48 28 19 16 20 8	GA 10 6 26 31 13 24 32 54
Northern Division Ottawa Fury Toronto Lady Lynx Laval Comets Rochester Raging Rhinos Hamilton Avalanche Vermont Lady Voltage Western Conference San Diego Sunwaves	Pts 34 23 22 15 6 6 Pts 25	GP 12 12 12 12 12 12 12 12	W 11 7 7 5 2 2 W 8	L 0 3 4 7 10 10 L 3	T 1 2 1 0 0 0 T 1	GF 47 29 35 21 11 9 GF 28	9 16 10 28 42 47 GA
Seattle Sounders Vancouver Whitecaps Fort Collins Force Mile High Edge Real Colorado Cougars	22 21 13 11 11	12 12 12 12 12	7 6 4 3 3	4 3 7 7 7	1 3 1 2 2	21 24 18 16 11	14 17 31 26 18

2007 W-LEAGUE PLAYOFFS

Central Conference

Conference Playoffs

Semifinals - July 27 (Minnesota) Michigan 0 :: 4 Atlanta

Richmond 2 :: OT :: 4 Minnesota Final - July 28 Atlanta 5 :: 2 Minnesota

Eastern Conference Divisional Playoffs

Northern Division - July 25

Laval 1 :: 3 Toronto Northeast Division - July 25

Northern Virginia 1 :: 3 Jersey

Conference Playoffs

Semifinals - July 28 (Ottawa) Toronto 1 :: 6 Washington

Jersey 0 :: 4 Ottawa

Final - July 29

Washington 1 :: 0 Ottawa Western Conference

Final - July 30 (San Diego) Seattle 2 :: 1 San Diego

W-League Semifinals August 3 - Rochester, NY Seattle 1 :: 4 Atlanta

Rochester 0 :: 3 Washington Third Place

August 5 Rochester 1 :: 2 Seattle

W-League Championship

August 5 - Rochester, NY Atlanta 1 :: 3 Washington

2006 W-LEAGUE STANDINGS

Central Conference Atlantic Division Charlotte Lady Eagles Richmond Kickers Destiny Cocoa Expos Central Florida Krush Atlanta Silverbacks Hampton Roads Piranhas Bradenton Athletics Carolina Dynamo Women Midwest Division Michigan Hawks Minnesota Lightning Cleveland Internationals Chicago Gaels Cincinnat Ladyhawks London Gryphons Fort Wayne Fever West Michigan Firewomen	Pts 30 28 28 23 19 16 11 6 Pts 32 29 28 24 18 13 11 6	GP 14 14 14 14 14 14 14 14 14 14 14 14	W 10 9 9 7 6 5 2 1 W 10 9 9 7 5 4 3 2	L 4 4 4 5 7 8 7 10 L 2 3 4 4 6 9 9 12	T 0 1 1 2 1 1 5 3 T 2 2 1 3 3 1 2 0	GF 32 31 17 25 23 18 12 7 GF 41 34 36 29 33 28 16 9	GA 144 133 166 211 177 288 277 29 GA 133 19 222 19 333 45 37 38
Eastern Conference Northeast Division New Jersey Wildcats Western Mass Lady Pioneers Boston Renegades Long Island Lady Riders Northern Virginia Majestics New York Magic South Jersey Banshees New Hampshire Lady Phantoms Northern Division Ottawa Fury Toronto Lady Lynx Laval Comets Hamilton Avalanche Vermont Lady Voltage Rochester Raging Rhinos Sudbury Canadians Western Conference Vancouver Whitecaps Seattle Sounders Mile High Edge Real Coloradd Cougars Fort Collins Force San Diego Gauchos Women	Pts 42 23 1 29 23 15 14 7 2 Pts 31 12 0 Pts 34 18 14 11 9	GP 14 14 14 14 14 14 12 12 12 12 12 12 12 12 12 12 12 12 12	W 14 10 9 7 5 4 2 0 W 10 7 6 6 6 4 4 4 0 W 11 5 4 3 3 2	L 0 3 3 3 5 9 8 11 12 L 1 1 3 5 7 8 12 L 0 4 6 4 7 7	T 0 1 2 2 2 0 2 1 2 T 1 4 3 3 1 1 1 0 0 0 T 1 3 2 2 5 2 3	GF 61 43 52 28 20 10 4 GF 38 37 30 20 22 2 2 GF 38 21 22 25 51 51 51 51 51 51 51 51 51 51 51 51 51	GAA 3 106 177 288 266 50 966 GAA 7 4 133 255 244 300 588 GAA 7 188 233 27 25 35

2006 W-LEAGUE PLAYOFFS

Central Conference Conference Playoffs

Semifinals - July 28 (Charlotte)
Richmond 2 :: 0 Michigan
Minnesota (4) 1 :: PK :: 1 (5) Charlotte

Final - July 31

Richmond 0 :: 1 Charlotte

Eastern Conference

Divisional Playoffs Northern Division - July 26

Toronto 2 :: 3 Ottawa

Northeast Division - July 26

Long Island 1 :: 0 Boston Northern Virginia 0 :: 1 Long Island

Conference Playoffs

Semifinals - July 29 (New Jersey) Western Mass 0 :: 3 Ottawa

Long Island 2 :: OT :: 3 New Jersey

Final - July 30 Ottawa 3 :: 2 New Jersey

Western Conference

Final - July 30 (Seattle) Mile High 0 :: 1 Seattle

W-League Semifinals

August 4 - Vancouver, BC

Charlotte 1 :: 2 Ottawa Seattle 0 :: 5 Vancouver

Third Place August 6

Seattle 1 :: 0 Charlotte

W-League Championship

August 6 Ottawa 0 :: 3 Vancouver

VAN: Sinclair (Milbrett) 33

VAN: Franko 45 VAN: Andrews (Franko) 74



2005 W-LEAGUE STANDINGS

Central Conference Atlantic Division Charlotte Lady Eagles Central Florida Krush Atlanta Silverbacks Richmond Kickers Destiny Hampton Roads Piranhas Northern Virginia Majestics Bradenton Athletics Carolina Dynamo Midwest Division Detroit Jaguars Cleveland Internationals London Gryphons Cincinnati Ladyhawks Fort Wayne Fever Chicago Gaels West Michigan Firewomen	Pts 34 33 25 18 15 15 Pts 33 27 26 19 15 14 10	GP 14 14 14 14 14 14 16 17 18 18 18 18 18 18 18 18 18 18 18 18 18	W 11 18 65 54 1 W 11 98 65 43	L 2 3 5 8 6 9 7 11 L 3 5 4 7 9 8 10	T 1 0 1 0 3 0 3 2 T 0 0 2 1 0 2 1	GF 37 32 30 20 28 22 10 GF 38 36 31 33 24 27 21	GA 11 13 20 23 29 33 25 37 GA 13 20 18 40 36 38 45
Eastern Conference Northeast Division New Jersey Wildcats Boston Renegades Long Island Lady Riders Western Mass Lady Pioneers New York Magic New Hampshire Lady Phantoms (-3) South Jersey Banshees Northern Division Ottawa Fury Women Toronto Lady Lynx Vermont Lady Voltage Sudbury Canadians Rochester Ravens Western Conference Vancouver Whitecaps Arizona Heatwave Mille High Mustangs Denver Lady Coulgars Seattle Sounders Fort Collins Force San Diego Gauchos	Pts 399 224 222 16 6 3 Pts 39 33 21 9 9 Pts 39 31 30 22 16 7 0	GP 14 14 14 14 14 14 14 14 14 14 14 14 14	W 13 9 8 7 5 3 1 W 13 11 7 3 3 W 13 10 10 7 5 2 0	L 1 5 6 6 8 8 11 13 7 11 11 L 1 3 4 6 8 8 11 14	T 0 0 0 0 1 1 1 0 0 0 T 0 0 1 1 1 1 0 0	GF 57 43 24 17 19 16 GF 64 42 15 40 40 26 21 40 40 26 13 4	GA 2 2 3 14 16 26 56 57 GA 7 16 21 50 6 GA 4 17 20 4 27 44 59

2005 W-LEAGUE PLAYOFFS

Conference Playoffs Semifinals - July 30 (Cincinnati) Central Florida 3 :: 2 Detroit Cleveland 2 :: 6 Charlotte Final - July 31 Central Florida 1 :: 0 Charlotte Fastern Conference Divisional Playoffs Northern Division - July 27 Vermont 0 :: 6 Toronto Northeast Division - July 27 Western Mass 1 :: 3 Long Island New York 0 :: 4 Boston
Conference Playoffs
Semifinals - July 30 (Ottawa)
Boston 1 :: 2 Toronto Long Island 1 :: 5 Ottawa Final - July 31
Toronto 0 :: 2 Ottawa Western Conference Final - July 30 (Vancouver) Arizona 0 :: 4 Vancouver W-League Semifinals August 5 - Trenton, New Jersey Vancouver 1 :: 2 New Jersey Central Florida 1 :: 2 Ottawa Third Place August 7 Central Florida 1 :: 3 Vancouver W-League Championship August 7 Ottawa 0 :: 3 New Jersey NJ: Unitt (Welsh) 13 NJ: White (penalty) 62

NJ: O'Reilly (White) 70

2004 W-LEAGUE STANDINGS

Central Conference Atlantic Division Hampton Roads Piranhas Charlotte Lady Eagles Asheville Splash Richmond Kickers Destiny Carolina Dynamo Women Northern Virginia Majestics Bradenton Athletics Midwest Division	Pts 37 34 24 17 16 7	GP 14 14 14 14 14 14 14	W 12 11 7 5 5 2 2	L 1 2 4 7 8 11	T 1 1 3 2 1 1 1 1	GF 30 45 32 32 24 17 18	GA 8 16 13 29 35 44 53
Chicago Cobras Fort Wayne Fever Women Detroit Jaguarrationals Women Cleveland Internationals Women Cincinnatt Ladyhawks Windy City Bluez West Michael Edge Women London Gryphons St Louis Archers	37 31 24 21 12 12 3 3	13 13 13 13 13 13 13 13 2	12 10 8 7 4 4 1 1	0 2 5 6 9 9 12 2	1 1 0 0 0 0 0 0	42 48 33 27 14 21 6 4	12 16 18 16 28 39 36 16
Eastern Conference New England Division Boston Renegades Western Mass Lady Pioneers New Hampshire Lady Phantoms Rhode Island Lady Stingrays North Central Division	Pts 30 21 9 6	GP 14 14 14 14	W 10 7 3	L 4 7 11 12	T 0 0 0	GF 56 30 13 10	GA 28 23 40 68
North Central Division Ottawa Fury Montreal Xfreme Rochester Ravens Toronto Inferno Sudbury Canadians Northeast Division	39 33 24 9 3	14 14 14 14 14	13 11 8 3	1 3 6 11 13	0 0 0 0	68 57 33 18 15	7 19 26 38 77
New Jersey Wildcats Long Island Lady Riders New Jersey Lady Stallions New York Magic South Jersey Banshees	42 33 30 9 6	14 14 14 14 14	14 11 10 3 2	0 3 4 11 12	0 0 0 0	76 48 44 13 13	5 29 22 47 65
Western Conference Vancouver Whitecaps Women Seattle Sounders Women Edmonton Aviators Women Denver Lady Cougars Arizona Heatwave Mile High Mustangs Calgary Wildfire Fort Collins Force	40 34 23 19 19 15 6	14 14 14 14 14 14 14 14	13 11 7 6 6 4 2	0 2 5 7 7 7 12 10	1 1 2 1 1 3 0 3	57 44 21 24 25 18 13 18	11 12 16 25 36 34 41 45

2004 W-LEAGUE PLAYOFFS

Central Conference Division Finals
Charlotte 2 :: 0 Hampton Roads
Fort Wayne 2 :: 3 Chicago Conference Final Charlotte 1 :: OT :: 2 Chicago Eastern Conference Division Finals Rochester 0 :: 3 Montreal Rochester 0 :: 3 Montreal
New Jersey LS 0 :: OT :: 1 Long Island
Western Mass 0 :: OT :: 1 Boston
Conference Semifinals
Montreal 5 :: OT :: 4 Long Island
Boston 0 :: 2 New Jersey W Conference Final Montreal 5 :: 6 New Jersey W Western Conference Conference Final Seattle 0 :: 1 Vancouver **Championship Tournament** @ Ottawa, Ontario August 7-8 Semifianals Chicago 1 :: 2 Vancouver Ottawa 1 :: 2 New Jersey W Third Place Chicago 0 :: 1 Ottawa

W-League Championship Vancouver (4) 0 :: PK :: 0 (2) New Jersey W



2003 W-LEAGUE STANDINGS

Central Conference Atlantic Division	Pts	GP	w	L	т	GF	GA
Hampton Roads Piranhas	36	12	12	0	0	33	5
Charlotte Lady Eagles	27	12	9	3 7	0	35	11
Northern Virginia Majestics	15	12	5		0	16	21
Asheville Splash	9	12	3	9	0	14	24
Greensboro Twisters	6	12	2	10	0	8	34
Midwest Division	0.4	40	40				_
Chicago Cobras	31	12	10	1	1	33	8
Northern Kentucky TC Stars	17 15	12 12	5 4	5 5	2	16 11	21 15
Columbus Lady Shooting Stars	13	12	4	7	ა 1	12	17
Cincinnati Ladyhawks	10	12	3	8	1	18	29
Windy City Bluez	10	12	3	0		10	29
Eastern Conference							
Northeast Division				_	_		
New Jersey Lady Stallions	33	14	11	3	0	36	11
Long Island Lady Riders	27	14	9	5	0	35	21
New Jersey Wildcats	21	14	7	7	0	29	20
New York Magic	21	14	7	7	0	33	25
South Jersey Banshees [^]	0	14	1	13	0	8	48
Northern Division	40		40	_	_		_
Boston Renegades	40 34	14	13	0	1	60 61	5 9
Ottawa Fury Toronto Inferno		14 14	11	2 7	1		31
	19 9	14	6 3	11	0	32 21	53
New Hampshire Lady Phantoms Rochester Ravens	1	14	0	11	1	4	96
		14	U	13	- 1	4	90
Western Conference							
Vancouver Whitecaps Women	31	12	10	1	1	51	10
Seattle Sounders Women	25	12	8	3	1	35	8
Denver Lady Cougars	20	12	6	4	2	36	24
Arizona Heatwave	18	12	6	6	0	21	24
Fort Collins Force	10	12	3	8	1	16	39
Mile High Mustangs	1	12	0	11	1	5	62

Note: ^ denotes forfeited match and three point deduction

2003 W-LEAGUE PLAYOFFS

Central Conference
Division Finals
Northern Kentucky 1 :: 9 Chicago
Northern Virginia 1 :: 4 Charlotte
Conference Final
Charlotte 1 :: 3 Chicago
Eastern Conference
Division Finals
Ottawa 3 :: 2 Boston
Long Island 1 :: 3 New Jersey
Conference Final
New Jersey 2 :: 4 Ottawa
Western Conference
Conference Final
Seattle (3) 2 : PK :: 2 (1) Vancouver
Championship Tournament
@ Virginia Beach, VA
August 8 & 10
Semiffinals

Ottawa 0 :: 3 Chicago Seattle 1 :: 4 Hampton Roads Third Place Seattle 4 :: 1 Ottawa

ВΡ

8

5

3

8

5

0

0

8

4

1

11

4 4

4 0

Championship Chicago 0 : OT : 1 Hampton Roads

2002 W-LEAGUE STANDINGS

Central Conference Atlantic Division	Pts	Pt%	GP	w	L	т	GF	GA	GD	
Charlotte Lady Eagles	56	0.80	14	12	2	ò	42	15	27	
Northern Virginia Majestics	43	0.61	14	9	5	ō	32	24	8	
Hampton Roads Piranhas	42	0.60	14	8	5	1	36	21	15	
Jacksonville Jade	34	0.49	14	7	6	1	40	38	2	
Greensboro Twisters	23	0.33	14	5	7	2	14	18	-4	
Asheville Splash	15	0.21	14	3	9	2	11	27	-16	
Tampa Bay Extreme	13	0.19	14	2	10	2	14	41	-27	
Midwest Division					_	_				
Kansas City Mystics	52	0.80	13	11	2	0	45	16	29 21	
Memphis Mercury	50	0.77	13	10	2	1	41	20 18	14	
Chicago Cobras Windy City Bluez	42 31	0.65	13 13	9	6	0	32 26	25	14	
Cincinnati Ladyhawks	19	0.40	13	4	9	0	21	31	-10	
Northern Kentucky TC Stars	8	0.29	13	2	11	0	9	26	-17	
Kentucky Fillies	Ô	0.00	4	Ô	4	0	0	18	-18	
Eastern Conference	-			-		-	-			
Northeast Division										
Long Island Lady Riders	48	0.69	14	11	3	0	35	13	22	
New York Magic	45	0.64	14	9	3	2	44	21	23	
Maryland Pride	38	0.54	14	7	5	2	48	30	18	
New Jersey Wildcats	33	0.47	14	7	6	1	29	21	8	
New Jersey Lady Stallions	26	0.37	14	5	8	1	33	28	5	
South Jersey Banshees	13	0.19	14	3	11	0	21	39	-18	
Rochester Ravens	1	0.01	14	0	14	0	8	101	-93	
Northern Division		0.00	40			_		40	40	
Boston Renegades Toronto Inferno	55 33	0.92	12 12	11 7	1	0	55 26	13 12	42 14	
New Hampshire Lady Phantoms	28	0.55	12	6	6	0	23	29	-6	
Ottawa Fury	26	0.47	12	5	5	2	32	15	17	
Rhode Island Rays	0	0.00	11	n	11	Ô	7	51	-44	
Western Conference	•	0.00	•••	•	•••	•	•	٠.	• • •	
Vancouver Breakers	49	0.82	12	11	1	0	35	11	24	
Denver Lady Cougars	46	0.77	12	10	2	ñ	32	14	18	
Arizona Heatwaye	37	0.62	12	8	4	Ô	30	19	11	
Seattle Sounders Select	33	0.55	12	7	5	ō	27	16	11	
Mile High Mustangs	15	0.25	12	3	8	1	16	30	-14	
Oklahoma Outrage	16	0.27	12	3	8	1	20	33	-13	
Fort Collins Force	9	0.15	12	2	10	0	14	33	-19	
Albuquerque Crush	6	0.10	12	1	11	0	11	44	-33	

2002 W-LEAGUE PLAYOFFS

Chicago 2 @ Memphis 4 Hampton Roads 3 @ Northern Virginia 2 Conference Semifinals @ Kansas City Memphis 2, Charlotte 4 Hampton Roads 6, Kansas City 0 Conference Final @ Kansas City Hampton Roads 1, Charlotte 2 (OT) Eastern Conference Conference Semifinals Toronto 0 @ Boston 8 New York 1 @ Long Island 3 Conference Final Long Island 2 @ Boston 4 Western Conference First Round @ Denver Seattle 5, Arizona 1 Conference Final @ Denver Seattle 1, Denver 2 (OT) Semifinals @ Vancouver Denver 1, Boston 2 Charlotte 1 (5), Vancouver 1 (4) (PK) Third Place @ Vancouver Denver 0, Vancouver 2 Championship @ Vancouver Saturday, August 9, 2002 Charlotte 0, Boston 3



2001 W-1 STANDINGS

Eastern Conference Maryland Pride Hampton Roads Piranhas Tampa Bay Extreme New Jersey Lady Stallions Jacksonville Jade	GP 14 14 14 14 14	W 13 10 5 5	L 0 2 7 9	T 1 2 2 0 1	GF 32 38 22 19	GA 11 9 22 26 30	BP 6 7 3 3 2	Pts 59 49 25 23 23
Northern Conference Long Island Lady Riders Toronto Inferno Boston Renegades Springfield Sirens Ottawa Fury Laval Dynamites New York Magic Rochester Ravens	14 14 14 14 14 14 14	11 9 9 5 3 2	2 3 2 3 6 10 10	1 2 3 2 3 1 2 0	36 40 40 33 22 22 21 1	11 18 9 14 17 32 36 85	6 9 5 5 3 5 3 0	51 47 44 43 26 18 13 0
Western Conference Vancouver Breakers Texas Odyssey Seattle Sounders Select Women Fort Collins Force Mile High Mustangs Arizona Heatwave	14 14 14 14 14 14	12 7 7 6 5	1 6 3 7 6 9	1 1 4 1 3 0	39 34 19 20 23 18	9 21 15 25 22 30	7 5 2 3 4 3	56 34 34 28 27 23

2001 W-2 STANDINGS

COUL M-C SIVING	443							
Central Conference [^]	GP	w	L	Т	GF	GA	BP	Pts
Chicago Cobras	11	9	2	0	29	6	6	42
Cincinnati Ladyhawks	12	8	3	1	35	20	6	39
Kentucky Fillies	12	7	4	1	22	21	3	32
Indiana Blaze	12	4	7	1	14	17	1	18
Cleveland Eclipse	11	3	7	1	14	23	1	14
Windy City Bluez	12	0	10	2	10	37	0	2
Eastern Conference [^]								
Charlotte Lady Eagles	12	11	1	0	50	9	11	55
South Jersey Banshees	12	7	4	1	23	15	5	34
New Hampshire Lady Phantoms	11	5	6	0	23	35	5	25
Northern Virginia Majestics	12	4	7	1	23	21	4	21
Piedmont Spark	12	4	8	0	19	35	1	17
Rhode Island Rays	9	2	7	0	13	29	2	10
New Jersey Wildcats	10	2	8	0	10	41	0	8
Western Conference								
Memphis Mercury	12	11	1	0	54	12	10	54
Kansas City Mystics	12	7	4	1	27	23	5	34
Oklahoma Outrage	12	6	5	1	36	29	4	29
Denver Lady Cougars	12	5	6	1	29	22	2	23
Houston Tornados	12	0	12	0	1	74	0	0

^{^ -} Denotes standings based on point percentage (points divided by points possible) for unequal games

2001 W-1 PLAYOFFS

Northern Conference Semifinals Boston 4 @ Toronto 1 Springfield 1 @ Long Island 2 Final Boston 3 @ Long Island 1 Eastern Conference Final Tampa Bay 0 @ Maryland 2 Western Conference Final Texas 0 @ Vancouver 3 Semifinals Boston 3, Maryland 0 Vancouver 1, Hampton Roads 0 Final Boston 5, Vancouver 1

2001 W-2 PLAYOFF5

Central Conference
Cincinnati 0 @ Chicago 3
Western Conference
Oklahoma 8 @ Kansas City 5
Eastern Conference
South Jersey 0 @ Charlotte 4
Semifinals
Memphis 3, Chicago 2
Charlotte 3, Oklahoma 1
Final
Final

2000 W-1 STANDINGS

Northern Conference Toronto Inferno	GP 14	W 8	L 5	T 1	GF 24	GA 28	BP 2	Pts 35
Laval Dynamites	14	7	6	i	29	18	6	35
Ottawa Fury	14	6	5	3	21	15	2	29
Rochester Ravens	14	2	12	0	19	40	3	11
Northeastern Conference								
Boston Renegades	14	11	2	1	43	11	7	52
Long Island Lady Riders	14	10	3	1	40	14	7	48
Maryland Pride	14	9	4	1	32	19	6	43
New Jersey Lady Stallions	14	4	9	1	20	29	3	20
Southern Conference								
Raleigh Wings	14	12	0	2	50	7	8	58
Tampa Bay Extreme	14	7	6	1	30	20	6	35
Hampton Roads Piranhas	14	7	6	1	32	21	6	35
Jacksonville Jade	14	3	11	0	11	47	1	13
Western Conference								
Chicago Cobras	14	14	0	0	51	2	10	66
Denver Diamonds	14	9	4	1	49	8	8	45
Fort Collins Force	14	8	5	1	36	21	6	39
North Texas Heat	14	7	7	0	35	25	5	33

2000 W-1 PLAYOFF5

Semifinals
@ Raleigh, North Carolina
Friday, August 11, 2000
Toronto 1 vs. Chicago 3
Boston 0 vs. Raleigh 3
Third Place
@ Raleigh, North Carolina
Sunday, August 13, 2000
Toronto 1 vs. Boston 6
Championship
@ Raleigh, North Carolina
Sunday, August 13, 2000
Raleigh 1 (2) vs. Chicago 1 (4) (PK)



2000 W-2 STANDINGS

Atlantic Conference Charlotte Lady Eagles Atlanta Classics Northern Virginia Majestics Piedmont Spark Delaware Genies	GP 12 12 12 12 12	W 8 7 5 2 2	L 3 4 5 10	T 1 1 2 0 0	GF 24 20 30 25 7	GA 20 21 18 38 46	BP 4 3 5 1	Pts 37 32 27 11 9
Central Conference Indiana Blaze Cincinnati Ladyhawks Cleveland Eclipse Kentucky Fillies Rockford Dactyls	12 12 12 12 12	9 6 4 3 2	2 4 7 7 10	1 2 1 2 0	34 35 26 21 12	20 21 28 30 61	6 6 4 3 3	43 32 21 17 11
Northern Conference Springfield Sirens New Brunswick Power New York Magic New Hampshire Lady Phantoms Rhode Island Rays New Jersey Wildcats	12 12 12 12 12 12	11 6 6 5 4 2	1 5 7 8 10	0 1 1 0 0	35 29 27 23 22 15	19 19 20 37 39 44	6 6 4 4 4 3	50 31 29 24 20 11
Western Conference Oklahoma Outrage Colorado Gold Houston Tornados Austin Lady Lone Stars	12 12 12 12	7 7 3 0	4 4 9 12	1 1 0 0	29 33 13 3	24 18 54 52	5 4 0 0	34 33 12 0

2000 W-2 PLAYOFFS

© Springfield, Massachusetts Friday, August 4, 2000 Charlotte 2 vs. Indiana 1 (OT) Oklahoma 1 vs. Springfield 5 Third Place @ Springfield, Massachusetts Sunday, August 6, 2000 Oklahoma 1 vs. Indiana 2 (OT) Championship @ Springfield, Massachusetts Sunday, August 6, 2000 Charlotte 1 vs. Springfield 2

1999 W-1 STANDINGS

Northern Conference	GP	w	L	SW	SL	GF	GA	BP	Pts
Maryland Pride	14	10	4	0	1	43	16	7	48
Long Island Lady Riders	14	10	4	1	1	30	12	7	46
Boston Renegades	14	11	3	2	1	35	12	4	45
New Jersey Lady Stallions	14	9	5	1	2	39	21	4	40
Laval Dynamites	14	5	9	0	1	19	28	3	24
Delaware Genies	14	2	12	2	0	5	47	0	4
Southern Conference									
Raleigh Wings	14	13	1	1	0	51	5	8	58
Atlanta Classics	14	10	4	0	0	52	21	8	48
Tampa Bay Extreme	14	8	6	1	0	20	28	3	33
Charlotte Speed	14	4	10	0	1	19	45	2	19
Jackson Calypso	14	1	13	0	0	8	52	1	5
Central Conference									
Chicago Cobras	14	14	0	0	0	54	4	10	66
Denver Diamonds	14	12	2	0	0	36	10	10	55
Fort Collins Force	14	6	8	0	1	18	28	1	26
Toronto Inferno	14	3	11	0	0	24	40	3	15
Rochester Ravens	14	2	12	0	1	10	38	1	10

1999 W-1 PLAYOFF5

Divisional Playoffs
Long Island 1 @ Maryland 4
Tampa Bay 0 @ Atlanta 1
Denver 0 @ Chicago 1
W-1 Championship
Friday August 13, 1999
@ Raleigh, North Carolina
Atlanta 1, Chicago 4
Maryland 1, Raleigh 4
Sunday August 15, 1999
@ Raleigh, North Carolina
Third Place
Atlanta 0, Maryland 3
Championship
Raleigh 2, Chicago 2 (SO)

1999 W-2 STANDINGS

North Conference	GP 12	W 9	L 3	SW 0	SL 0	GF 27	GA 10	BP 5	PTS 41
Springfield Sirens New York Magic	12	8	4	0	0	45	17	6	38
Central Jersey Splash	12	8	4	Ô	Ö	30	15	5	37
New Jersey Wildcats [^]	12	4	8	Ö	1	29	37	3	17
Rhode Island Ravs	11	3	8	ō	0	11	36	1	13
New Hampshire Lady Phantoms^	12	1	11	1	0	10	61	0	0
South Conference									
Piedmont Spark	12	9	3	0	1	33	22	6	43
Hampton Roads Piranhas	12	8	4	0	0	32	23	7	39
Jacksonville Jade	12	6	6	1	0	20	22	2	24
Miami Gliders [^]	11	4	7	1	0	16	19	3	11
Northern Virginia Majestics	11	0	11	0	0	10	53	0	0
Central Conference									
Midwest Division									
Indiana Blaze	12	8	4	0	0	33	16	7	39
Cleveland Eclipse	12	8	4	0	0	31	18	6	38
Kalamazoo Quest	12	5	7	1	0	15	35	3	21
Rockford Dactyls	12	1	11	0	1	11	35	2	7
Southwest Division									
North Texas Heat	10	8	2	0	1	46	8	7	40
Austin Lady Lone Stars	10	6	4	1	0	23	16	3	25
Houston Tornados	10	2	8	0	0	11	28	1	9

[^] New Jersey & New Hampshire received a three point deduction, Miami six points, due to forfeits

1999 W-2 PLAYOFF5

Hampton Roads 1 @ Piedmont 0.
New York 4 @ Cent. Jersey 3 (SO)
Indiana 0 @ North Texas 1 (OT)
Championships
Friday August 6,1999
@ Springfield, Massachusetts
New York 0, North Texas 1 (SO)
Hampton Roads 3, Springfield 4
Sunday August 8,1999
@ Springfield, Massachusetts
Third Place
Hampton Roads 0, New York 1
Championship
North Texas 5, Springfield 1



1998 W-1 STANDINGS

Northern Conference Boston Renagades Maryland Pride Long Island Lady Riders Delaware Genies New Jersey Wildcats	GP 14 14 14 14	W 11 10 10 5 3	L 3 4 4 9	GF 30 24 31 23 18	GA 14 11 14 27 53	PTS 33 28 24 13 7	SW 0 1 3 1	SL 0 0 0 2
Central Conference Chicago Cobras Denver Diamonds New Jersey Lady Stallions Columbus Ziggx Rochester Ravens Buffalo Ffillies	14 14 14 14 14 6	11 11 11 7 4 0	3 3 7 10 6	54 45 43 34 18 6	15 21 10 31 29 24	33 33 33 21 12 0	0 0 0 0 0	0 0 0 0 2
Southern Conference Raleigh Wings Atlanta Classics Jackson Calypso Tampa Bay Extreme Charlotte Speed	14 14 14 14 14	14 9 6 6 5	0 5 8 8	58 38 25 32 36	9 27 36 24 31	42 27 18 18 15	0 0 0 0	0 0 0 0

1998 W-2 STANDINGS

Northern Conference New York Magic Finger Lakes Heartbreakers	GP 11 12	W 9 6	L 2 6	GF 33 14	GA 2 24	Pts 27 16	SW 0 1	SI 1
Central Jersey Splash	12	5	7	16	19	15	0	0
Connecticut Lady Wolves	12	4	8	11	20	12	0	0
New Hampshire Lady Phantoms	12	5	7	11	32	9	3	0
Rhode Island Rays	12	2	10	11	34	6	0	2
Central Conference								
Cleveland Eclipse	12	9	3	31	20	23	2	0
Fort Collins Force	12	7	5	36	23	21	0	0
Indiana Blaze	12	5	7	17	34	13	1	1
Kalamazoo Quest	12	4	8	14	44	10	1	0
Rockford Dactyls	12	2	10	18	30	6	0	3
Southern Conference								
Miami Gliders	12	9	3	51	18	27	0	0
Hampton Roads Piranhas	12	5	7	21	28	13	1	0
Alabama Angels	12	2	10	7	62	6	0	0
Orlando Ladyhawks	12	0	12	4	61	0	0	0

1998 W-1 PLAYOFF5

Conference Finals Northern Conference Maryland 2, Long Island 1 Southern Conference Raleigh 2, Atlanta 1 Central Conference New Jersey 1, Chicago 0 Semifinals Raleigh 5, Maryland 0 Boston 2, New Jersey 0 Third Place Game New Jersey 1, Maryland 0 (SO) W-1 Championship Raleigh 4, Boston 3

1998 W-2 PLAYOFF5

Conference Finals
Northern Conference
New York 1, Finger Lakes 0
Central Conference
Fort Collins 1, Cleveland 0
Semifinals
Hampton Roads 2, New York 1
Fort Collins 4, Miami 0
Third Place
New York 3, Miami 0
Championship
Fort Collins 3, Hampton Roads 1

1997 W-LEAGUE STANDINGS

West Division California Storm Denver Diamonds NorCal Shockwaves Silicon Valley Red Devils San Francisco Night Hawks Fort Collins Force	GP 10 10 10 10 10	W 9 9 5 4 2	L 1 1 5 6 8	GF 27 25 20 15 14	GA 12 5 17 17 23 37	PTS 27 25 13 12 6 1	SW 0 1 1 0 0	SL 0 0 1 2 0
Midwest Division Chicago Cobras Columbus Ziggx Indiana Blaze Rockford Dactyls Cleveland Eclipse Madison Freeze	10 10 10 10 10 10	9 6 5 4 1	1 4 5 5 6 9	24 26 28 21 17	8 22 20 16 27 36	27 16 15 15 12 3	0 1 0 0 0	0 0 1 0 0
Northeast Division Long Island Lady Riders Rochester Ravens Boston Renegades Connecticut Lady Wolves New York Magic Buffalo Ffillies Rhode Island Rays	10 10 10 10 10 10	9 8 7 4 3 3	1 2 3 6 7 7	19 23 23 26 15 14 7	5 12 13 19 18 26 33	25 24 21 12 9 9	1 0 0 0 0	1 0 0 0 1 0
Mid-Atlantic Division Maryland Pride Hampton Roads Piranhas Delaware Genies Central Jersey Splash Philadelphia Frenzy New Jersey Wildcats	9 10 10 9 10	8 7 6 4 3	1 3 4 5 7 8	24 20 19 22 12	12 14 15 15 23 29	22 21 18 12 3 3	1 0 0 0 0	0 0 0 1 0
South Division Atlanta Classics Carolina Speed Dallas Lightning Tampa Bay Extreme Jackson Calypso Mississippi Guif Coast Chaos Alabama Angels	10 10 9 10 10 9	7 7 6 5 5 3	3 3 5 5 6 8	30 20 25 17 17 8 12	8 10 14 16 24 15 28	21 19 16 15 15 7 6	0 1 1 0 0 1	2 0 0 0 0 1

1997 W-LEAGUE PLAYOFF5

Divisional Playoffs West Division Long Island 1, Boston 0 (SO) Mid-Atlantic Division Maryland 7, Hampton Roads 0 **South Division** Atlanta 1. Carolina 0 **Midwest Division** Chicago 2, Columbus 1 (OT) **West Division** California 5, NorCal 1 Swizzlin' Six Long Island 1, Maryland 0 California 2, Atlanta 0 Chicago 5, Rochester 0 Maryland 3, Chicago 2 California 3, Long Island 2 Rochester 1, Atlanta 0 Third Place Maryland 4, California 3 W-League Championship Long Island 2, Chicago 1 (SO)



1996 W-LEAGUE STANDINGS

Western Conference	GP	W	L	GF	GA	Pts	SW
Denver Diamonds	10	8	2	23	8	24	0
Nitemares of Southern California	10	7	3	24	15	21	0
Silicon Valley Red Devils	10	7	3	26	20	19	1
Sacramento Storm	10	6	4	20	18	18	0
San Francisco Night Hawks	9	4	5	11	15	12	0
NorCal Shockwaves	10	1	9	11	23	1	1
Central Conference							
Dallas Lightning	10	9	1	41	10	27	0
Chicago Cobras	10	8	2	35	11	24	0
Columbus Ziggx	10	7	3	27	15	21	0
Rockford Dactyls	9	4	5	21	23	12	0
Cleveland Eclipse	5	3	2	17	10	9	0
Madison Freeze	6	2	4	9	16	6	0
Buffalo Ffillies	10	0	10	6	41	0	0
Eastern Conference							
Maryland Pride	10	9	1	34	11	27	0
Long Island Lady Riders	10	7	3	18	9	21	0
Connecticut Lady Wolves	10	6	4	20	14	18	0
Rochester Ravens	10	7	3	20	11	17	2
Hampton Roads Piranhas	10	5	5	16	12	15	0
Boston Renegades	9	5	4	14	12	13	1
New Jersey Wildcats	10	5	5	19	26	13	1
Philadelphia Frenzy	10	4	6	16	18	12	0
Alabama Angels	5	3	2	11	9	9	0
Rhode Island Lady Rays	10	1	9	13	32	3	0

1996 W-LEAGUE PLAYOFFS

Swizzlin' Six Denver 3, Columbus 1 Maryland 1, Chicago 0 Dallas 4, Rockford 0 Chicago 3, Denver 0 Columbus 1, Dallas 0 (SO) Maryland 4, Rockford 0 W-League Championship Maryland 3, Dallas 0

1995 W-LEAGUE STANDINGS

Western Division	GP	W	L	GF	GA	PTS	SW	SL
Southern California Nitemares	9	7	2	31	12	64	0	0
San Francisco Wings	9	7	2	20	12	62	0	0
Sacramento Storm	9	5	4	22	17	49	0	0
San Diego Lady Top Guns	9	2	7	16	20	24	0	1
Arizona Heatwave	8	2	6	5	25	15	1	0
Central Division								
Rockford Dactyls	9	8	1	38	5	72	0	0
Texas Lightning	8	6	2	31	12	56	0	0
Cincinnati Leopards	9	5	4	22	26	49	0	0
Columbus Ziggx	10	5	5	24	26	47	0	0
Eastern Division								
Long Island Lady Riders	10	9	1	30	11	78	1	0
Pennsylvania Freedom	10	7	3	11	10	53	1	1
Connecticut Lady Wolves	10	4	6	16	16	52	1	1
Massachusetts Bay Crusaders	10	6	4	20	14	49	2	1
Boston Tornado	10	4	6	16	17	44	0	2
Baltimore Lady Bays	9	4	5	16	14	37	0	0
Hampton Roads Piranhas	6	0	6	7	26	7	0	0
Rhode Island Rays	9	0	9	2	22	2	0	0

1995 W-LEAGUE PLAYOFF5

Swizzlin' Six Southern California 3, Rockford 0 Texas 1, Pennsylvania 0 Long Island 0, Cincinnati 0 Rockford 2, Pennsylvania 1 Long Island 1, Texas 0 Southern California 2, Cincinnati 0 W-League Championship Long Island 2, Southern California 0







2010 Champions

U20 U17 U16

U16 U15 U14 U13

2009 Champions U20 U17 U16

U15

U14

U13 2008 Champions U20 U17 U16 U15

U14 U13 **2007 Champions** U20

U17 U16 U15 U14 U13 2006 Champions

U20 U17 U16 U15 U14 U13

2005 Champions U19

U18 U17 U16 U15 U14 U13

2004 Champions U19 U17 U16

U15 U14 2003 Champions

U19 U17 U16 U15 U14

2002 Champions U17 U16

U15 U14 **2001 Champions** U18

U16 U14 2000 Champions

U16 U15

U14 1999 Champions

U15 U14 Boys

Columbus Crew Juniors TSF Academy Ironbound SC Coquitlam Metro-Ford SC Chicago Magic Chicago Magic

New York Red Bulls Schulz Academy Coastal WFC RSL Florida Schulz Academy

Chicago Fire TSF Academy Mountain WFC West Coast FC Cal Odyssey Diablo SC

West Pines United

PDA Chicago Magic Los Angeles Football Club

Arsenal FC Arsenal FC Weston SC

West Kendall HC United Schulz Academy Chicago Magic Chicago Magic Cal Odyssey

HC United MPS Boston Bulldogs Storm Academy MetroStars Schulz Academy De Anza SC Michigan Wolves

Ruckus SC Chicago Magic Chicago Magic Charlotte SC Schulz Academy

Cleveland Force Jrs West Kendall Santa Rosa United Chicago Magic Chicago Magic

CASL New York Freedoms Fremont SC CASL

Boston Bulldogs FC Delco DC United

Super Nova & SYCSO (weather) West Kendall Optimist CASI

Central Jersey Riptide Atlanta Fire Girls

Orlia Princeton Soccer Ottawa Fury Washington Freedom Washington Freedom Northern Virginia Majestics Kings Soccer Academy

Triangle FC Cleveland Internationals Coastal WFC Quickstrike Seacoast United Northern Virginia Majestics

Triangle FC MPS Cape Cod Chicago Magic Arsenal FC Atlanta Silverbacks CASL

Parsippany SC
Ohio Elite Soccer Academy
Cleveland Internationals
Cleveland Internationals
Santa Clarita United
Cleveland Internationals

Washington Freedom West Coast FC Chicago Magic Real Southern California Washington Crossfire Arsenal FC

Northern Virginia Majestics Black Watch SC Match Fit Academy Parsippany SC Chicago Magic Match Fit Academy Cleveland Internationals

Cape Cod Lady Crusaders Boston Renegades Mustang SC Seacoast United Cleveland Internationals

Intense Soccer Academy Cape Cod Lady Crusaders Parsippany SC Mustang SC

PDA

Northern Virginia Maiestics

UMBRO - A LONG HISTORY WITH USL

Umbro's involvement with USL since 1996 will continue into 2011 as the two organizations continue a new partnership following the sale of USL by Nike.

Umbro was acquired by Nike at the beginning of 2008, and Nike maintained Umbro as its own unique identity and brand as it has done with other subsidiaries such as Converse, Cole Haan and Hurley.

Formerly a part owner of USL, Umbro had reaffirmed its commitment to United Soccer Leagues in 1999 and 2006 when it announced Umbro International, Ltd. had purchased an additional 30 percent of USISL, Inc. stock on both occasions. The apparel manufacturers had been involved with the ownership of USL since first acquiring partial ownership in 1996.

Umbro, one of the world's leading international brands of soccer uniforms, footwear, equipment and soccer-related apparel, is the proud sponsor and official equipment supplier of United Soccer Leagues.

Founded in 1924, Umbro built a strong reputation as supplier to the world's best soccer teams and leading grass roots sponsor of the game in the United States. Umbro and its double diamond logo are recognized on all seven continents, in the sport's largest arenas, which are home to the world's greatest soccer teams.

Umbro's vast knowledge of the equipment needs of soccer players, its commitment to excellence, and its dedication to producing the very best soccer products are major factors in the company's emergence as a complete soccer resource and one of the leading soccer apparel companies in the United States.

USL PARTNERSHIP



United Soccer Leagues have been proud partners with Fox Soccer Channel for nine years, featuring broadcasts on America's premier soccer network.

In 2011, USL's broadcast package of games will feature 10 USL PRO regular season matches, two USL PRO playoff matches and the championship games for USL PRO, the PDL and the W-League. The USL on FSC schedule also includes monthly episodes of the behind



Utilizing four major hubs in the United States, England, Brazil and the Far East (Hong Kong), the company is structured as a multi-national organization, a key to making an impact on a truly international sport.

Umbro's knowledge of what it takes to play soccer, along with its long association with the world's best players, has positively influenced the company's ability to produce high-performance soccer products.

Well-positioned as a technological leader, Umbro has also been highly successful in spearheading soccer performance fabrics for match play and training sessions. Umbro uniforms are built with superior moisture transportation qualities, making them equally comfortable in autumn weather, when most of the world plays soccer, to the hot, humid environments that surround the World Cup.

Umbro was the first company to take fabric made from recycled materials and put it on the professional playing field.

The name Umbro is derived from the original name of the business – Humphreys Brothers. In 1924, Harold and Wallace Humphreys started their company with \$50 in capital, two sewing machines, a slot-knife cutter and a delivery motorcycle.

the-scenes show USL Breakaway in 2011.Other official 2011 partnerships include Prozone Sports, Demosphere, Patchworks and Constant Contact.



Constant Contact



MLS DIRECTORY



420 5th Avenue, 7th Floor • New York, NY 10018 www.mlsnet.com • P: (212) 450-1200 • F: (212) 450-1300

MSL/SOCCER UNITED MARKETING EXECUTIVES

Commissioner - Don Garber
Major League Soccer President - Mark Abbott
Soccer United Marketing President - Kathy Carter

MLS/SUM COMMUNICATIONS

Sr. VP, Marketing & Communications - Dan Courtemanche (212) 450-1225, dan.courtemanche@mlsnet.com
Director, Communications - Will Kuhns (212) 450-1206, will.kuhns@mlsnet.com
Manager, International Communications - Marisabel Munoz (212) 450-1262, marisabel.munoz@mlsnet.com

Manager, Sports Communications - Lauren Brophy (212) 450-1227, lauren.brophy@mlsnet.com

Chicago Fire P.R. Contacts:

Brendan Hannan - (708) 496-6764 bhannan@chicago-fire.com

Chivas USA

P.R. Contact:s Eduard Cauich - (310) 630-4554 ecauich@cdchivasusa.com David Lindholm - (310) 630-4552 dlindholm@cdchivasusa.com

Colorado Rapids

P.R. Contacts: Jason Gilham - (303) 727-3508 jgilham@dsgpark.com

Columbus Crew

P.R. Contacts: Dave Stephany - (614) 447-4190 dstephany@thecrew.com Marco Rosa - (614) 447-4176 MRosa@TheCrew.com

D.C. United P.R. Contacts:

Doug Hicks - (202) 587-5448 dhicks@dcunited.com Boris Flores - (202) 587-5452 bflores@dcunited.com Kyle Sheldon - (202) 587-5450 ksheldon@dcunited.com Alex Caulfield - (202) 587-5429 ACaulfield@dcunited.com

FC Dallas

P.R. Contacts: Leigh Anne Gullett - (469) 365-0054 Igullett@fcdallas.net Jason Minnick - (469) 365-0068 JMinnick@fcdallas.net

Houston Dynamo

P.R. Contacts:
Rocky Harris - (713) 560-3290
rharris@houstondynamo.com
Lester Gretsch - (713) 276-7522
lgretsch@houstondynamo.com
Jordley @houstondynamo.com
jyardley@houstondynamo.com

Sporting Kansas City

P.R. Contacts: Rob Thomson - (913) 387-3405 rthomson@sportingkc.com Dave Borchardt - (913) 387-3423 dborchardt@sportingkc.com Kurt Austin - (913) 387-3417 KAustin@sportingkc.com

Los Angeles Galaxy

P.R. Contacts:
Patrick Donnelly - (310) 630-2214
pdonnelly@lagalaxy.com
Justin Pearson - (310) 630-2216
jpearson@lagalaxy.com
Jaime Cardenas - (310) 630-2215
jcardenas@lagalaxy.com

New England Revolution

P.R. Contacts: Lizz Summers - (508) 549-0496 lizzs@revolutionsoccer.net Alex Kantor - (508) 549-0468 AlexK@revolutionsoccer.net Missy Wade - (508) 384-4372 MissyW@revolutionsoccer.net

Red Bull New York

P.R. Contacts:
Jurgen Mainka - (973) 268-7247
Jurgen Mainka@newyorkredbulls.com
Ernesto Motta - (201) 583-7030
emotta@newyorkredbulls.com
Robert Sierra - (201) 583-7064
rsierra@newyorkredbulls.com
Brian Tsao - (201) 583-7016
btsao@newyorkredbulls.com
Mike Antonaccio - (201) 583-7057
michael.antonaccio@newyorkredbulls.com

Philadelphia Unior

P.R. Contacts:
Carl Cherkin - (610) 497-6285
ccherkin@mlsphilly2010.com
Aimee Cicero - (610) 497-8186
acicero@philadelphiaunion.com
Cristina Maillo-Belda - (610) 497-8187
cmaillo-belda@philadelphiaunion.com

Portland Timbers

P.R. Contacts: Chris Metz - (503) 553-5433 CMetz@pgepark.com Mark Kostic - (503) 553-5415 MKostic@pgepark.com

Real Salt Lake

P.R. Contacts: Trey Fitz-Gerald - (801) 924-8583 tfitz@realsaltlake.com John Koluder - (801) 924-8584 jkoluder@realsaltlake.com

San Jose Earthquakes

P.R. Contacts: Jed Mettee - (408) 556-7723 jmettee@sjearthquakes.com Frank Stranzl - (408) 556-7774 FStranzl@sjearthquakes.com

Seattle Sounders FC

P.R. Contacts: Frank MacDonald - (425) 203-8310 frankm@soundersfc.com Mike Ferris - (425) 203-8304 MikeFe@soundersfc.com suzanne Lavender - (425) 203-8024 suzannel@seahawkssoundersfc.com

Toronto FC

P.R. Contacts: Luke Wileman - (416) 815-5400 x 5375 LWileman@torontofc.ca Mike Masaro - (416) 815-5400 x 5375 MMasaro@torontofc.ca

Vancouver Whitecaps FC

P.R. Contacts: Jason Macnaughton - (604) 669.9283 x2287 jmacnaughton@whitecapsfc.com Nathan Vanstone - (604) 629-2251 nvanstone@whitecapsfc.com



WPS DIRECTORY



1000 Brannan St., Suite 401 • San Francisco, CA 94103 www.womensprosoccer.com • P: (415) 553-4466 • F: (415) 553-445

WPS EXECUTIVES

CEO - Anne-Marie Eileraas

Chief Financial Officer - Kristina Hentschel

Operations - Melanie Fitzgerald

(415) 542-6388, melanie.fitzgerald@womensprosoccer.com

PR Consultant - Robert Penner

(415) 796-2135, robert.penner@womensprosoccer.com

Managing Editor / Internet Producer – Kat Galsim

(240) 899-5518, kat.galsim@womensprosoccer.com

Atlanta Beat

P.R. Contact: Christa Mann - (678) 298-4780 cmann@theatlantabeat.com

Boston Breakers

P.R. Contact: Ryan Wood - (877) 439-2732 rwood@bostonbreakers.com

MagicTalk SC

TBD

Philadelphia Independence

P.R. Contact:

Kim Rollins - (302) 521-6495 dani.collins@wpsphillyindependence.com

Sky Blue

P.R. Contact:

John Archibald - (423) 544-9030 jarchibald@skybluesoccer.com

Western New York Flash

P.R. Contact:

Alex Sahlen - (716) 310-5206 alexsahlen@yahoo.com

FEDERATION DIRECTORIES



Canadian Soccer Association

237 Metcalfe Street Ottawa ON K2P 1R2

media@soccercan ca • www.canadasoccer.com

P: (613) 237-7678 • F: (613) 237-1516

Administration

General Secretary - Peter Montopoli

Director of Communications - Richard Scott Marketing Manager - Dominic Martin



Federation of Puerto Rican Football

392 Juan B. Rodríguez PO Box 360556 • Parque Central Hato Rey

San Juan, Puerto Rico 00918

info@fedefutbolpr.com • www.fedefutbolpr.com

P: 787.765.2895 • F: 787.767.2288 Administration

Presidente - Fric Labrador Rosa

Secretario General - Frankie Gautier



Bermuda Football Association

48 Cedar Avenue

P.O. Box HM 745 · Hamilton, Bermuda bfa@northrock.bm • www.bermudafa.com

P: 441.295.2199 • F: 441.295.0773

Administration

President - Larry Mussenden General Secretary - David Sabir



United States Soccer Federation

1801 South Prairie Avenue

Chicago, IL 60616

(first initial)(last name)@ussoccer.org • www.ussoccer.com

P: (312) 808-1300 • F: (312) 808-1301

Administration President - Sunil Gulati

Executive Vice President - Mike Edwards

Chief Executive Officer / Secretary General - Dan Flynn

Communications

Senior Manager of Communications - Neil Buethe

Men's National Team Press Officer - Michael Kammarman Women's National Teams Press Officer (@ HDC) - Aaron Heifetz

Communications Coordinators - David Applegate, Elizabeth Sanchez, Kate McMaster, Phillip Faniola

At Large Council Members - US Soccer Federation

American Youth Soccer Organization (AYSO)

P: 800-USA-AYSO

F: 310-643-5310 www.soccer.org

Soccer Association for Youth (SAY)

P: 513-769-3800

F: 769-0500 www.savsoccer.org

United States Specialty Sports Association

www.usssa.com

US Power Soccer www.powersoccerusa.net



PDL & W-LEAGUE PLAYERS SELECTED IN PRO DRAFTS

MI 5

The USL Premier Development League saw another large group of its alumni make the move into professional soccer with 37 of the 54 players selected in the 2011 Major League Soccer SuperDraft having previously played in the PDL.

A remarkable eight of the first 10 selections in the draft had PDL experience including No.2 selection and Hermann Trophy winner Darlington Nagbe, formerly of the Cleveland Internationals, who will head to the Portland Timbers. No.3 selection Perry Kitchen, who spent the 2010 season with the Chicago Fire Premier and was considered by many the best overall prospect in this year's draft, was then taken by D.C. United.

Nagbe was also one of two former Internationals taken in the top 10 with midfielder Michael Nanchoff going to the Vancouver Whitecaps with the eighth pick.

The Michigan Bucks also had a pair of players selected in the top 10 with Zarek Valentin heading to Chivas USA with the fourth selection and Kofi Sarkodie going to the Houston Dynamo with the seventh selection

Also selected in the top 10 were AJ Soares of the Orange County Blue Star, taken with the No.6 pick by the New England Revolution, former Carolina Dynamo standout Jalil Anibaba, selected by the Chicago Fire with the ninth pick, and former Reading United AC forward CJ Sapong, selected by Sporting Kansas City with the 10th pick.

Others taken in the first round were former Chicago Fire Premier defender Rich Balchan, taken by the Columbus Crew with the 12th selection, Reading United AC forward Corey Hertzog, taken with the 13th pick by the New York Red Bulls, and former Carolina Dynamo defender Eddie Ababio, taken with the 18th pick by the reigning MLS champion Colorado Rapids.

WP5

The USL W-League saw four of its alumni selected in the opening five selections and had 13 players taken overall as Women's Professional Soccer held its 2011 Draft in Baltimore.

Leading the way was a trio of outstanding players from the Pali Blues, with U.S. Women's National Team member Alex Morgan being the top pick overall by expansion franchise the

Western New York Flash. Joining Morgan in the top five selections were former Richmond Kickers Destiny standout Sinead Farrelly, taken by the Philadelphia Independence with the second selection. Then came Morgan's Pali Blues teammates Christen Press, the Mac Hermann Trophy-winner being selected by the Washington Freedom with the No.4 pick, and Lauren Fowlke, picked fifth by the Independence.

Keelin Winters of the Real Colorado Cougars was also taken in the first round, selected with the No.6 pick by the Boston Breakers. The W-League also saw players taken in each of the other three rounds, including the Washington Freedom Futures duo of Omolyn Davis and Meghan Lenczyk, taken by the Freedom and the Atlanta Beat respectively.

The Hudson Valley Quickstrike also had a pair of players selected with Whitney Palmer and Amanda Da Costa being selected by the Breakers and Freedom respectively. Others taken included former Cleveland Internationals player Rose Augustin, who along with Fowlkes helped Notre Dame win the NCAA Championship last month, who will join Morgan with the Flash.

Also selected were former Carolina Dynamo standout Caitlin Farrell and former Cary Clarets standout Bianca D'Agostino, both headed to join the Independence, and former Tampa Bay Hellenic goalkeeper Katie Fraine, who is headed to join the Freedom.





USL MAKING A DIFFERENCE KIDS KICKING CANCER



A cancer diagnosis for a child can translate into missing typical childhood experiences, such as playing soccer, that are often taken for granted. Due to treatment and other various factors, some children may find it challenging to participate in sports teams and athletic events with their friends and family. However, exercise and activity can lead to a healthier lifestyle for kids – physically and emotionally – and frequently aid childhood and adolescent cancer survivors in their development. USL has teamed up with Iris S. & Bert L. Wolstein's Kids Kicking Cancer program in an effort to provide children with this opportunity.

United Soccer Leagues recognizes and understands the importance of the outstanding work being done by Kids Kicking Cancer, and has chosen to offer its unwavering support to this much-needed program.

Although the initiative has expanded since its founding to include golf, tennis, basketball, and swimming, the Kids Kicking Cancer program began with a soccer clinic in 2006. To this point, UH-Rainbow Babies and Children's Hospital has been the primary host of this annual soccer event in Cleveland for the past four years. With the support and reach of USL, which has teams in more than 100 markets, the Kids Kicking Cancer program will collaborate with USL clubs to expand the initiative across North America. The clinics at the local level will continue to serve the same purpose: encouraging cancer patients to be active and to recognize the health benefits of physical activity.



ABOUT IRIS S. & BERT L. WOLSTEIN S KIDS KICKING CANCER PROGRAM

Iris S. & Bert L. Wolstein's Kids Kicking Cancer (http://www.rainbowbabies.org/kkc) program emerged from a generous \$1 million gift from Iris S. Wolstein, in memory of her husband Bert L. Wolstein, and a tradition was born. It is the largest gift UH Rainbow Babies & Children's Hospital (http://www.rainbowbabies.org) in Cleveland, Ohio has ever received to address physical fitness in chronically ill children. Kids Kicking Cancer allows UH Rainbow Babies & Children's Hospital, in partnership with the University Hospitals Ireland Cancer Center, to offer a series of annual athletic skills clinics for children on and off treatment for cancer.

In addition to offering free soccer, golf, tennis, basketball and swimming clinics, Kids Kicking Cancer presents an annual 12-week exercise program to encourage physical activity and fitness at home year-round. Pediatric sports medicine experts and licensed physical therapists incorporate athletic conditioning; registered dieticians teach proper diet and nutrition; and skilled therapists lead group psychosocial support and lessons in self-esteem, confidence and self-awareness.





24:7:365 DEDICATED TO THE GAME



FOX STIFFE COM

B f

