

LIVE

WWW.USLLIVE.COM



USL PRO

1715 N. Westshore Blvd., Suite 825 Tampa, FL 33607

P: 813.963.3909 F: 813.963.3807

THE DEVELOPMENT LEADER

USL PRO is the strongest, best operated and most experienced North American men's professional soccer league below MLS, both on and off the field. In 2013 USL PRO begins a groundbreaking, multi-year partnership with MLS that will enhance the development of professional players in North America, strengthen the competition in both leagues, and establish a solid foundation for future collaboration. Focused on franchise stability and longevity, USL PRO will feature 13 teams participating in the 2013 season, including expansion teams in Phoenix and Tampa. The league is focused on aggressive but deliberate growth by adding teams fully capable of meeting USL and US Soccer standards, which are located in markets that further promote regional league play. In addition to league play, USL PRO teams will compete in the Lamar Hunt U.S. Open Cup as well as various domestic and international exhibitions. USL PRO is the longest-standing pro league affiliate member of US Soccer.

ACKNOWLEDGEMENTS

Special Thanks: USL Staff, U.S. Soccer, Major League Soccer, Canadian Soccer Association, CONCACAF Photography Thanks for Media Guide and USLsoccer.com - MLS, USSF, CSA, Getty Images

© 2013 United Soccer Leagues, LLC, All rights reserved.

* ALL SCHEDULES IN ET & SUBJECT TO CHANGE

© 2013 United Soccer Leagues, LLC, All rights reserved. Confidential: do not copy or redistribute.



TABLE OF CONTENTS

Growing the Game
USL PRO USL PRO
MLS Partnership 33 MLS Directory 34-35 Stabilizing Force 36-37
GENERAL INFO 2013USLPRORules 39-40 USLHallofFame 41-44 USL PRO History 45-46

 USSF D2 PRO League
 47

 USL-1 History
 48-60

 USL-2 History
 61-71

 USL Partners
 72

 Federation Directories
 73





GROWING THE GAME

When USL launched its outdoor program in 1989, there were only 19 professional soccer teams in the country and no organized lower divisions for the sport. That eight-team USL outdoor league has grown into the 65-team Premier Development League while USL has developed into one of the most sophisticated sports organizations in the U.S. and Canada. Today, USL oversees the development of players, coaches, referees and administrators that participate in six different leagues that encompass more than 100 men's and women's franchises and more than 500 youth teams.



Always a pioneer in the sport, USL launched the W-League in 1995 - long

before women's professional soccer was born - and created the first national youth league with the Super Y-League in 1999. In 2013 USL will, through a partnership with IMG Academy, set a new standard for youth soccer with the debut of the Next Generation Series, which will change the way players, coaches, parents and clubs view youth development.

USL has seen many of its players go on to represent their countries in international competition. During the current 2014 World Cup qualifying tournament, the U.S. Men's National Team will feature many players who have developed through the USL system including Tim Howard, Jozy Altidore, Geoff Cameron, Graham Zusi and Sacha Kljestan. Canada continues to be led by 2011MLS Most Valuable Player Dwayne De Rosario. The list includes veterans who got their break in the professional game in the USL First Division, such as De Rosario with the Richmond Kickers, to Premier Development League products like Cameron, Zusi and Kljestan.

Leading the charge as the first generation of Super Y-League alums to reach the world stage was Altidore. The vertically-integrated structure of USL has been in place for a decade and the dividends of the early years are already beginning to show. With USL and Major League Soccer teams focused on growing the game through a dedicated pyramid of soccer leagues from the youth ranks to the pros, future generations will continue to improve, year after year and tournament after tournament.

The dedication USL has shown to the women's game through the W-League has paid off for not only the U.S. and Canadian Women's National Teams, but also for players from other countries. At the 2011 Women's World Cup in Germany, 62 former W-League players took to the field, including the United States' Abby Wambach, Christie Rampone and Alex Morgan, Canada's Christine Sinclair and Japan's Homare Sawa, who was named the FIFA Women's World Player of the Year after leading her nation to victory.

In January of 2013, the Major League Soccer SuperDraft saw 27 former PDL and super-20 League players selected, including No. 1 selection Andrew Farrell of the River City Rovers and IMG Academy Bradenton, and the NWSL Draft featured 17 former W-League players, including No. 1 selection Zakiya Bywaters of the LA Strikers.



USLSOCCER.COM

USLsoccer.com is a network of league-specific websites, providing fans of each of USL's leagues a distinctly branded home base on the web. The USL Soccer Network features a distinct USLsoccer.com home page encompassing all of USL's professional and amateur leagues, and it offers unique sites for each league as well. Redesigned in 2010, the sites offer easier navigation, new and improved content options and a unique league brand for soccer fans to connect with while continuing to provide all the latest news, scores and features from throughout USL.

The six stand-alone sites feature USL PRO, the MISL, the PDL, the W-League, the Next Generation Series and USL Youth Development. An easy-to-use drop down box allows fans to navigate back and forth between the various league sites on the USL Soccer Network.

Fans visiting the USL PRO, MISL, PDL, W-League, NGS and Youth Development sites will receive the latest news and notes regarding each league as well as team and player information, schedules, stats and standings. The "News" tab offers fans access to all the scores and highlights from national and international events featuring USL clubs, such as the Lamar Hunt U.S. Open Cup.

The "Events" tab is where fans can go for features and info about annual USL events such as the Super Y-League North American Finals, men's and women's player combines and the Super Y-League ODP showcases.



JOIN US NOW!



USL PRO on Facebook www.facebook.com/USLPRO



USL PRO on Twitter @USLPRO



YouTube Channel www.youtube.com/ UnitedSoccerLeagues



USL on UNATION http://www.unation.com/USLsoccer

EXPANDING INTERNATIONAL HORIZONS


USL has long been a leader when it comes to international influence of players, clubs, and executives in North America. Given the organization's unique landscape of clubs from the youth to professional ranks, USL provides many opportunities for foreign clubs to develop affiliations and partnerships with its franchises.

Identifying talented players and creating new commercial opportunities is a priority for clubs around the world, and USL provides clubs the best platform to connect these opportunities with clubs that desire to have a presence in North America.

In 2008, USL embarked on an international development initiative to connect USL clubs with foreign counterparts. As part of this initiative, USL partnered with Beswicks Sports, the specialist sports division of the United Kingdom-based legal group Beswicks. As USL's representative in the UK to broker partnerships between British football clubs and USL franchises, Beswicks Sports has been able to open up new avenues for clubs from across the Atlantic to make new professional partnerships.

The partnership with Beswicks Sports paid immediate dividends for USL, formalizing affiliations with English clubs such as Burnley and Stoke City FC. In addition, Beswicks was integral to the hiring of former West Ham United player Anthony Hudson when he took the coaching reins at Real Maryland FC of the USL Second Division for the 2009 season.





More recently, Beswicks helped broker the deal that led to UK-based VisionPro Sports Institute's 2011 partnership with USL, resulting in plans for a boys academy and the announcement of new teams in USL PRO, the PDL, the W-League and the Super-20 League.

"Forming strategic partnerships with European professional clubs is something we recognize is vital to our growth in the future, at the league and club level," USL Senior Director of International Development Francisco Marcos said.

"The interest levels in USL and its various leagues have never been higher throughout Europe," said Gary Mellor, partner at Beswicks. "European clubs recognize that USL provides them with unequalled access to North American young talent as well as the opportunity to forge strategic partnerships and the commercial opportunities that follow."



LEAGUE ALIGNMENT

Antigua Barracuda FC
Charleston Battery
Charlotte Eagles
Dayton Dutch Lions
Harrisburg City Islanders
Los Angeles Blues
Orlando City Lions
Phoenix FC Wolves
Pittsburgh Riverhounds
Richmond Kickers
Rochester Rhinos
VSI Tampa Bay FC
Wilmington Hammerheads



2013 IMPORTANT DATES

March23	USLPROSeasonOpens
May7	U.S.OpenCupPlay-InRound
May14	U.S.OpenCupRound1
May21	U.S.OpenCupRound2
May28	U.S.OpenCupRound3
June12	U.S.OpenCupRound4
June26	U.S.OpenCupQuarterfinals
July30	USLPRORosterFreeze

August7......U.S.OpenCupSemifinals
August17......USLPRORegularSeasonEnds
August23-25.....USLPROQuarterfinals
August30-Sept.1....USLPROSemifinals
September6-8.....USLPROChampionship
October1-2......USLOpenCupFinal
December12-15...USLAnnualGeneralMeeting

NUROCK SOCCER HOLDINGS

NuRock Soccer Holdings acquired USL from NIKE in August of 2009. Based in Atlanta, NuRock is led by Rob Hoskins and Alec Papadakis.

As Chairman of NuRock, Hoskins is one of the country's largest and most respected real estate developers in residential housing, and brings his valuable management and branding experience to the soccer industry. Papadakis, Chief Executive Officer and Managing Partner of NuRock Soccer Holdings, is a franchise attorney who played soccer both collegiately and professionally in the U.S.

USL's day-to-day operations take place at its corporate headquarters in the thriving Westshore Business District, adjacent to Tampa International Airport. In addition to new headquarters, NuRock Soccer Holdings has enhanced the USL business model with the additions of experienced team services staff in the areas of league operations, creative services, communications & new media, marketing, franchise & sponsorship sales, and registration.

EXECUTIVE MANAGEMENT

Chairman	Rob Hoskins
Chief Executive Officer	Alec Papadakis
President	Tim Holt

USL COMMUNICATIONS

Director of Communications	Jay Preble
Director, New Media	Seth Witkowicz
Coordinator, Communications	Nicholas Murray

USL CONTACT INFORMATION

USL PRO 1715 N. Westshore Boulevard, Suite 825 Tampa, FL 33607

P: (813)963-3909 F: (813)963-3807

USLPRO.uslsoccer.com



PHONE

NAME & TITLE

Alec Papadakis, Chief Executive Officer Tim Holt, President

Casey Armstrong, Director, Creative Services
Elizabeth Eastman, Player Reg./AGM Coordinator
Chris Economides, Sr. Director, USL PRO & MISL
Brad Freeman, Controller
Chris Keeney, Regional Representative
Peter Mellor, National Technical Director
Nicholas Murray, Coordinator, Communications
Nick Papadakis, Director of Commercial Services
Jay Preble, Director, Communications
Steven Short, Dir., League Growth & Partnership
David Wagner, Legal Counsel, Pro Leagues Ops Dir.
David Winner, Regional Representative
Seth Witkowicz, Director, New Media

EMAIL

alec.papadakis@uslsoccer.com 813.963.3909 tim.holt@uslsoccer.com 813.269.1348 casey.armstrong@uslsoccer.com 813.269.1358 elizabeth.eastman@uslsoccer.com 813.269.1352 chris.economides@uslsoccer.com 813.269.1355 brad.freeman@uslsoccer.com 813.269.1344 chris.keeney@uslsoccer.com 832.457.4845 813.269.1342 peter.mellor@uslsoccer.com 813.269.1350 nicholas.murray@uslsoccer.com nick.papadakis@uslsoccer.com 813.849.0583 jay.preble@uslsoccer.com 813.269.1343 steven.short@uslsoccer.com 813.269.1359 david.wagner@uslsoccer.com 813.269.1341 david.winner@uslsoccer.com 813.466.9892 seth.witkowicz@uslsoccer.com 813.269.1345

ALEC PAPADAKIS - CHIEF EXECUTIVE OFFICER

As Chief Executive Officer of USL, Papadakis serves as USL's top executive as well as a managing owner. Also the Chief Executive Officer and Managing Partner of NuRock Soccer Holdings, Papadakis has 35 years of domestic and international experience as a franchise attorney.

As a player in the North American Soccer League for the Atlanta Chiefs and the Boston Minutemen, Papadakis had a long, successful career in the United States at the collegiate and professional level, earning numerous accolades. He played in Atlanta for three seasons, the first two with the Chiefs and the third with the Apollos, appearing in 39 games. He finished his career with the Boston Minutemen in 1974. His teams captured conference regular season championships in 1971 and 1974.



Papadakis attended Hartwick College (New York) where he was a threetime First Team All-American. He received his law degree in 1976 at the University of Akron, where he also served as an assistant soccer coach.

TIM HOLT - PRESIDENT

Tim Holt joined USL in 1999 originally serving as the A-League & Super Y-League Operations Director. He added the responsibilities of overseeing the operations of all USL senior leagues in 2002 and was named Vice President in 2004. Holt became President following the acquisition of USL by NuRock Soccer Holdings in 2009.

Holt's numerous responsibilities include the day-to-day management of USL business operations, developing and implementing the strategic plan for all USL leagues, the supervision of compliance with league regulations and policies, franchise relations, personned management and regular communication with the leadership of the US, Canada, Bermuda and Antigua & Barbuda Federations. During his period of leadership with USL, the organization has become the largest system of elite soccer leagues in North America.



Holt served on the US Soccer Federation (USSF) Board of Directors from 2003-06, and is currently Co-Chairman of the Lamar Hunt US Open Cup Committee. Holt also serves USSF as a member of its Professional Council and has been a member of its Credentials and Open Cup Disciplinary Committees. From 2005-09, he was the Men's Professional Representative on the National Soccer Coaches Association of America (NSCAA) Board of Directors. In 2006, Holt was named one of Soccer America's 'Rising Stars,' recognizing the top American soccer executives under the age of 35, and has an extensive network of relationships at all levels of American soccer.

A native of suburban Philadelphia and product of the respected FC DELCO youth club in eastern Pennsylvania, Holt is a member of the Radnor (PA) High School Soccer Hall of Fame and still ranks amongst the school's all-time top leading scorers. Holt graduated from Penn State University with a BS in Management and went on to earn his Masters Degree in Sport Administration at Florida State University.

LEAGUE DIRECTORS

CHRIS ECONOMIDES – SENIOR DIRECTOR, USL PRO AND MISL

A member of the USL Hall of Fame as a Builder, the former co-owner and co-founder of both the Rochester Rhinos and Carolina RailHawks joined USL in November of 2008. He was a regular member of the USL-1 Executive Committee and helped guide the Rhinos to four league and Open Cup championships. His success helped earn recognition on Street & Smith's Sports Business Journal's Top 40 Under 40 list of sports executives in 1999 and the 2001 USL-1 Executive of the Year honor.



DAVID WAGNER – LEGAL COUNSEL & PRO LEAGUES OPERATIONS DIRECTOR

Wagner joined USL in June 2010 and works with Chris Economides on USL PRO and MISL operations while also overseeing the company's legal department, administering all of USL's franchise documents, contracts and trademarks. Wagner, who served as a league operations intern for USL in 2008, obtained his law degree in 2010 from Syracuse University College of Law and his Bachelor of Science in Business Administration in 2007 from SUNY Geneseo. He received a master's in Media Management from Syracuse University's S.I. Newhouse School of Public Communications. He also interned with the operations department of the Kansas City Wizards of MLS in 2009.



TEAM SERVICES STAFF

CASEY ARMSTRONG - DIRECTOR, CREATIVE SERVICES

Armstrong joined USL in March, 2010 after three years as a creative designer for the NFL's Tampa Bay Buccaneers. She manages and designs USL print and graphics projects while working with team marketing and communications representatives to provide enhanced support and guidance for all team creative projects. She has also developed style guides and templates for team use in operations, marketing and communications, and assists expansion franchises in brand creation. Prior to joining the Buccaneers Armstrong served as senior graphic designer for Westgate Resorts. A graduate of the University of Central Florida (Graphic Design), Armstrong founded Jet Set Designs in 2003.



ELIZABETH EASTMAN – PLAYER REGISTRAR & AGM COORDINATOR

A graduate of Sacred Heart University's John F. Welch College of Business (Fairfield, CT), Eastman joined the USL staff in 2011. She earned a Bachelor of Science in both Sport Management and Business Administration at Sacred Heart, and was a John F. Welch Scholar, Gold Medal recipient in Sport Management, and a member of the NCAA Division I women's soccer team and women's softball team. Eastman previously worked with the American Hockey League's Bridgeport Sound Tigers, the U.S. Soccer Federation's Referee Program, and Sacred Heart University's Athletics Department.



CHRIS KEENEY - REGIONAL REPRESENTATIVE, SOUTHWEST

Respected soccer executive Chris Keeney was named USL's Southwest Regional Representative in May, 2012. Keeney is Founder and CEO of A3 Sports Consulting, which serves as a USL-endorsed team services agency. In his role with USL, Keeney works and collaborates with local and regional soccer organizations and businesses to support, promote and grow the USL pyramid of development at all levels through grassroots efforts. Currently managing partner of FC Tucson of the USL PDL, Keeney is a 17-year veteran of professional sports having previously worked for the Columbus Crew, Real Salt Lake and D.C. United of the MLS and the NFL's Houston Texans. Keeney received his MS in Marketing from Florida State University in 1992 and an MBA from George Mason University in 1996.



BRAD FREEMAN - CONTROLLER

Freeman joined USL as controller in 2011 and oversees all accounting, human resources and IT functions for the organization. After graduating from Florida State University, Freeman joined Vestal & Wiler in Orlando then later Deloitte & Touche in Tampa where he serviced clients in the manufacturing, real estate development, utilities, hospitality, and insurance industries. Freeman later became the Florida Controller for Anthony & Sylvan Pools, a national manufacturer of pools.



PETER MELLOR - NATIONAL TECHNICAL DIRECTOR

A former professional goalkeeper and longtime member of the U.S. National Team coaching staff, Mellor became USL's first national technical director in February of 2010. A staff coach with the United States Soccer Federation since 1992, Mellor manages the technical aspects of USL's player development programs and assists USL teams in scouting, development and advancement of players. A professional goalkeeper for two decades, Mellor played 17 years in the top three tiers of English professional soccer with Manchester City, Burnley, Fulham, Hereford United and Portsmouth, as well as a stint playing in the NASL in 1981 for the Edmonton Drillers. He also served as the England LI-23 National Team goalkeeper from 1969-70. Mellor also played for Fulham



U-23 National Team goalkeeper from 1969-70. Mellor also played for Fulham against West Ham in the prestigious 1975 FA Cup Final at Wembley stadium in London England.

Mellor's acclaim in the USA, however, is for his coaching. He joined the U.S. National Team staff in 1992 and became one of the foremost goalkeeping instructors in the United States. He has worked with every level of the US Men's National Team program and was an assistant and goalkeeping coach with the U17 residency program from 1999-2003, and was an assistant coach for the 2000 USA Men's Olympic Team which finished fourth in Australia. In 2003 Mellor then moved on to an assistant coach position with Real Salt Lake (MLS).

NICHOLAS MURRAY - COORDINATOR, COMMUNICATIONS

Murray joined USL in 2010 from The Tampa Tribune, where he spent eight years as both a freelance sports reporter and staff member. While there he served as the beat writer for the USSF Division 2-Pro League while also being the lead writer for prep soccer and an assistant editor. Murray has covered multiple Florida high school championship games, SYL North American Finals and Disney Soccer Showcases. He also covered the 2009 NCAA Division II Men's and Women's Final Four. Murray has contributed to ESPN HS, and had his work has appeared in the Newark Star-Ledger, the Daytona Beach News-Journal, the Austin American-Statesman, the Miami Herald, the Fort Lauderdale Sun-Sentinel and the Manchester Evening News (England).



NICK PAPADAKIS - DIRECTOR OF COMMERCIAL SERVICES

Papadakis joined USL in 2012 and is manages all purchasing of equipment and merchandise at USL events. He is also responsible for managing, negotiating and arranging housing for all teams and guests attending USL events. Papadakis graduated from Hartwick College in Oneonta, New York where he excelled in soccer, was twice named an All American and was inducted into the school's soccer hall of fame. He is also a member of the Winnipeg, Canada sports Hall of Fame. After college Papadakis played seven years professionally with the Atlanta Chiefs and also played for the Canadian National Team. In 1976 he opened a soccer retail store in Atlanta, Georgia and by 1985 the company had grown to one of the largest soccer retail outlets in the country with 33 company and franchise stores.



JAY PREBLE - DIRECTOR, COMMUNICATIONS

Preble joined USL as director of communications in 2010 after 13 years in a similar role with the Tampa Bay Lightning of the National Hockey League. He oversees the development of strategic communications plans for all USL leagues and teams as well as USL's team services plan to increase media relations efforts. He also serves as USL's main contact for national and international media. A 1992 graduate of the University of South Florida (Mass Communications/Public Relations), the South Florida native also previously worked as a sports writer for The Tampa Tribune and The Associated Press. He is a board member for Countryside High School Girls Soccer, and serves as a volunteer PR representative for Chargers SC in Clearwater, Fla.



STEVEN SHORT - DIRECTOR, LEAGUE GROWTH & PARTNERSHIPS

Short joined USL in 2010 and is focused on driving USL's expansion into current and new markets. In addition to league growth, Short is also responsible for effectively partnering with external businesses in order to promote USL. A native of Louisville, Kentucky, Short previously served as a marketing assistant with multiple organizations including the University of Tennessee Athletic Department and Electronic Arts, and served as an event management intern with Disney Sports Attractions. He is a graduate of the University of Tennessee where he earned a Master of Science in Sport Management ('05) and a Bachelor of Science in Communications and Public Relations ('03).



DAVID WINNER - REGIONAL REPRESENTATIVE, TEXAS/MID-SOUTH

Highly respected youth, college and professional coach David Winner joined USL in July of 2011 as a regional representative for the Texas/Mid-South region, including New Mexico, Oklahoma, Louisiana and Arkansas. In his role, Winner works and collaborates with local and regional soccer organizations and businesses to support, promote and grow the USL pyramid of development at all levels through grassroots efforts. Winner played professionally in both USL and MLS from 1996-2001, and is a longtime club, high school, college and professional coach. Winner was a member of the 1994 University of Tampa NCAA Division II national championship squad.



SETH WITKOWICZ - DIRECTOR, NEW MEDIA

Witkowicz joined the USL staff in early June of 2008 and was named director, new media in 2010. In addition to managing the social media efforts of USL and its teams, Witkowicz oversees all broadcasting efforts for the league. A native of Lincoln, Nebraska, the University of Nebraska graduate completed his graduate studies at the University of Miami and St. Gregory the Great Seminary in Seward, Nebraska. He previously served a three-year stint as the director of communications with the American Council of Engineering Companies in Lincoln and had a two-year stop in Miami as a Public Relations Associate with the Miami-Dade County Health Department.



ABOUT THE U.S. SOCCER FEDERATION

As the governing body of soccer in all its forms in the United States, U.S. Soccer has played an integral part in charting the course for the sport in the USA for 100 years. In that time, the Federation's mission statement has been clear and simple: to make soccer, in all its forms, a preeminent sport in the United States and to continue the development of soccer at all recreational and competitive levels.

U.S. Soccer is celebrating its Centennial in 2013, and over the course of a century the sport's exponential growth has been nothing short of remarkable.

From a viewership standpoint, nearly 20 million Americans watched the Round of 16 match at the 2010 FIFA World Cup on television. Soccerspecific stadiums have opened their doors to resounding success. The National Training Center in Carson, Calif., in its 10th year of existence, has been a valuable facility for all levels, including the U.S. Soccer Development Academy, which kicked off at the state-of-the-art complex with much fanfare in 2007.

In 1989, the U.S. Men's National Team had not played in a World Cup in 40 years and the U.S. Women's program was in its early stages. U.S. Soccer was playing games in small stadiums that did not reach capacity, few matches were televised, soccer-specific stadiums were yet to be created and there were no high-level professional outdoor leagues.

Since that time, the state of U.S. Soccer has evolved significantly. Entering 2013, the U.S. MNT played in six consecutive FIFA World Cups and advanced to the quarterfinals at the 2002 event. U.S. Soccer is a world leader in women's soccer at every level, and the U.S. WNT has won two FIFA Women's World Cups and four Olympic Gold Medals – an accomplishment that no other country on the men's and women's side has reached in Olympic competition. The United States has also hosted three World Cups with the support of its members and strong organizational abilities.

Professionally, Major League Soccer continues to grow in popularity and prestige with 19 teams throughout North

America, as well as increasing attendance and viewership. Also of significant importance, MLS features 14 clubs competing in 13 soccer-specific stadiums. On the women's side, the U.S. Soccer Federation is administering the launch of the National Women's Soccer League in 2013. U.S. Soccer is subsidizing the salaries of up to 24 U.S. WNT players while the Canadian Soccer Association and Federation of Mexican Football are doing the same for up to 16 players.

From a coaching standpoint in the United States, more classes are continually being offered around the country, and the number of licensed, well-educated trainers and managers is larger than ever. The education level among coaches has been tailored to match the expanding pool of talent in the U.S.

U.S. Soccer continues to set positive trends for referees in CONCACAF, with reinvigorated focus on education and training, including the realm of professional referees. In 2012, U.S. Soccer and MLS created the Professional Referee Organization (PRO) to manage the referee program in professional soccer leagues in the U.S. and Canada. The creation of PRO has been designed to increase the quality of officiating in U.S. and Canadian professional leagues, develop more professional quality officials at a younger age and develop officials who will represent the United States and Canada in FIFA competitions.

Participation in soccer continues at high levels among both youth and adults, with more than 4.3 million registered players among the 24 million participants in the sport, according to the FIFA Big Count.

For more information on all U.S. Soccer programs, visit the official organization website at ussoccer. com.

U.S. SOCCER FEDERATION - HISTORY

Throughout the 100-year history of U.S. Soccer, the organization has been known by three different names:

U.S. Foot Ball Association - 1913-1944

U.S. Soccer Football Association - 1945-1973

U.S. Soccer Federation - 1974-Current

Landon Donovan scores game winning goal against Algeria in 2010 FIFA World Cup



The Dewar Cup is awarded to the tournament champion

2012 U.S. OPEN CUP REVIEW

Both the Charlotte Eagles and Dayton Dutch Lions made club history in the 2012 U.S. Open Cup, joining the Harrisburg City Islanders in the quarterfinals of the competition in another outstanding year for USL clubs in the historic competition's 99th edition.

The Eagles, celebrating their 20th season in 2012, had never advanced beyond the third round in their history, nor defeated MLS opposition. That changed when goals by Daryl Roberts and Nate Thornton earned their side a 2-0 victory against FC Dallas in the third round. That victory was the second of three consecutive in the Lone Star State for the Eagles, who defeated the El Paso Patriots in the second round before beating the San Antonio Scorpions in the fourth round to reach the quarterfinals.

Dayton also had never defeated MLS opposition, and the Dutch Lions were up against it trailing the Columbus Crew by a goal in their third-round contest at Crew Stadium entering the final 15 minutes. The introduction of Kyle Knotek off the bench made the difference, however, as the winger assisted on goals by Jan-Gerrit Bartels and Gibson Bardsley to earn a 2-1 victory, delighting the traveling support at Crew Stadium.



Dayton went on to end the Cup dreams of the PDL's standard-bearer in the tournament, the Michigan Bucks, who had sprung a surprise of their own as they took a dramatic 3-2 victory against the Chicago Fire in the third round. Hosting the MLS club at Ultimate Soccer Arenas, Nate Boyden tied the game with 11 minutes remaining before Nermin Crnkic scored in extra time to give his side its second victory against an MLS club in the competition.

Michigan appeared to have a chance for more drama when it faced Dayton in the fourth round, with Anthony Grant's goal tying Eli Garner's opener for the Dutch Lions. Joel DeLass scored what proved to be the gamewinner for the Dutch Lions from the penalty spot, however, sending his side to its first quarterfinal appearance.

Harrisburg reached the quarterfinals for the third time in the club's history, earning a thrilling penalty shootout victory against the New England Revolution in the third round after playing to a 3-3 draw after extra time. The Revolution appeared to have clinched the tie at the midway point of extra time, taking a three-goal lead in the opening 15 minutes, but Harrisburg roared back, Brian Ombiji getting the first goal before Sainey Touray made it 3-2 in the 117th minute. J.T. Noone was then on hand in the final minute to tie the game, and when New England's Benny Feilhaber had his effort saved by Nick Noble in the fifth round of the shootout, the City Islanders advanced.

Harrisburg's extra time magic continued in the fourth round against the New York Red Bulls, with Touray and Lucky Mkosana each scoring to give their side a 3-1 victory. The run came to an end against the Philadelphia Union, however, as did Charlotte's against Chivas USA and Dayton's against eventual champion Sporting Kansas City.

HOME TEAM

2:1 (AET) Richmond Kickers (USL PRO)

1:5 Seattle Sounders (MLS) 1:0 (AET) Portland Timbers (MLS)

2:1 (AET) BC Offiled (MLS)
2:1 (AET) Michigan Bucks (PDL)
0:2 Sporting Kansas City (MLS)

HOME TEAM

0.2 Sporting Ratios City (WLS) 2:1 (AET) San Antonio Scorpions (NASL) 0:5 Seattle Sounders (MLS) 0:1 San Jose Earthquakes (MLS)

Richmond Kickers (USL PRO) Carolina RailHawks (NASL) Tampa Bay Rowdies (NASL) Charleston Battery (USL PRO) Philadelphia Union (MLS) Michigan Bucks (PDL) Columbus Crew (MLS)

Columbus Crew (MLS)
Sporting Kansas City (MLS)
FC Dallas (MLS)
San Antonio Scorpions (NASL)
Real Salt Lake (MLS)
Ventura County Fusion (PDL)
San Jose Earthquakes (MLS)
Seattle Soundars (MLS)

SCORE HOME TEAM
1:3 (AET) Harrisburg City Islanders (USL PRO)
2:1 Carolina RailHawks (NASL)
2:1 (AET) DC United (MLS)

Philadelphia Union (MLS) Sporting Kansas City (MLS) Chivas USA (MLS) San Jose Earthquakes (MLS)

HOME TEAM Seattle Sounders (MLS)

Philadelphia Union (MLS)

2012 CHAMPIONSHIP ΔWΔΥ ΤΕΔΜ

1ST ROUND

May 16 May 15 May 15	Croatian Eagles (USASA) NY Greek American Atlas (USASA Jacksonville United (NPSL) Long Island Rough Riders (PDL) Carolina Dynamo (PDL) Jersey Shore Boca (USASA) Mississippi Brilla (PDL) Brooklyn tallians (NPSL) Des Moines Menace (PDL) KC Athletics (USASA) ASC New Stars (USASA) ATK Rayados (USASA) Fresno Fuego (PDL) Ventura County Fusion (PDL) PSA Elite (USASA) Cal FC (USASA)	0:1 11:2 2:1 2:0 1:3 0:6 0:1 AET 3:2 3:1 AET 3:1 2:4 AET 1:3 2:0 6:2 AET 3:1 3:1	Chicago Fire PDL (PDL) Reading United (PDL) Orlando City U23s (PDL) Orlando City U23s (PDL) Cesonic Lehigh Valley (NPSL) Aegean Hawks (USASA) Michigan Bucks (PDL) Georgia Revolution (NPSL) GPS Portland Phoenix (PDL) Milwaukee Bavarians (NPSL) Real Colorado Foxes (PDL) Laredo Heat (PDL) El Paso Patriots (PDL) SU Turlock Express (USCS) Fullerton Rangers (NPSL) Portland Timbers U23s (PDL) Kitsap Pumas (PDL)
2ND ROUND May 22 May 22 May 22 May 22 May 22	AWAY TEAM Tampa Bay Rowdies (NASL) Dayton Dutch Lions (USL PRO) Long Island Rough Riders (PDL) Michigan Bucks (PDL) Cal FC (USASA)	3:0 2:1 0:2 1:0 4:0	HOME TEAM Jacksonville United (NPSL) Chicago Fire PDL (PDL) Harrisburg City Islanders (USL PI Pittsburgh Riverhounds (USL PR Wilmington Hammerheads (USL
PRO) May 22	PSA Elite (USASA)	0:6	Carolina RailHawks (NASL)
	Fresno Fuego (PDL)	2:7	Fort Lauderdale Strikers (NASL)
	KC Athletics (USASA)	0:7	Orlando City SC (USL PRO)
	Reading United (PSASA)	1:2	Charleston Battery (USL PRO)
	Richmond Kickers (USL PRO)	4:0	Aegean Hawks (USASA)
	Atlanta Silverbacks (NASL)	1:0	Georgia Revolution (NPSL)
	Brooklyn Ballans (NPSL)	0:3	Rochester Rhinos (USPPO)
	Ventura County Fusion (PDL)	3:1 AET	Los Angeles Blues (USL PRO)
	Minnesota Stats (NASL)	2:0	Des Moines Menace (PDL)
	Laredo Heat (PDL)	0:2	Sal Antonio Scorpions (NASL)
	Charlotte Eagles (USL PRO)	1:0	El Paso Patriots (PDL)
3RD ROUND	AWAY TEAM	SCORE 3:3 (3:4 P	HOME TEAM
May 29	New England Revolution (MLS)		K) Harrisburg City Islanders (USL

1:2 0.3 2:3 (AET) 2:1

2:3 2:0 0:1 3:1 1:0

SCORE

SCORE

2:5

SCORE

3RD ROUND	AWAY TEAM
May 29	New England Revolution (MLS
PRÓ)	,
May 29	DC United (MLS)
May 29	Los Angeles Galaxy (MLS)
May 29	Colorado Rapids (MLS)
May 29	New York Red Bulls (MLS)
May 29	Rochester Rhinos (USL PRO)
May 29	Chicago Fire (MLS)
May 29	Dayton Dutch Lions (USL PRO
May 29	Orlando City SC (USL PRO)
May 29	Charlotte Eagles (USL PRO)
May 29	Houston Dynamo (MLS)
May 29	Minnesota Stars FC (NASL)
May 29	Chivas USA (MLS)
May 29	Fort Lauderdale Strikers (NASI
May 30	Atlanta Silverbacks (NASL)
May 30	Cal FC (USASA)

4TH ROUND	AWAY TEAM
June 5	New York Red Bulls (MLS)
June 5	Chivas USA (MLS) `
June 5	Philadelphia Union (MLS)
June 5	Dayton Dutch Lions (USL PRO)
June 5	Colorado Rapids (MLS)
June 5	Charlotte Eagles (USL PRO)
June 5	Cal FC (USASA) `
June 5	Minnesota Stars FC (NASL)

June 26	Harrisburg City Islanders (USL PRO)
June 26	Dayton Dutch Lions (USL PRO)
June 26	Charlotte Eagles (USL PRO)
June 26	Seattle Sounders (MLS)

SEMIFINALS

July 11 July 11

FINΔI AWAY TEAM August 8

Quarterfinalists from USL since 1996

- Harrisburg City Islanders 2012, 2010, 2009, 2007
- Charlotte Eagles 2012
 Dayton Dutch Lions 2012
- Charleston Battery 2010, 2009, 2008, 2007, 2004, 1999 Rochester Rhinos - 2009, 2005, 2004, 1999, 1996
- Wilmington Hammerheads 2009, 2003
- Seattle Sounders 2008, 2007, 2003, 1996
 Richmond Kickers 2007, 2004, 2001
 Minnesota Thunder 2005, 2004

- Crystal Palace Baltimore 2008 Carolina RailHawks - 2007
- Milwaukee Rampage 2002
- Pittsburgh Riverhounds 2001 · Staten Island Vipers - 1999

A1A/AV TE 4 84

AWAY TEAM Chivas USA (MLS) SCORE Sporting Kansas City (MLS) 2:0

SCORE Seattle Sounders (MLS) 1:1 (2:3 PK)

HOME TEAM Sporting Kansas City (MLS) Nashville Metros - 1998

· San Francisco Seals - 1997

Long Island Rough Riders - 1997
 Chicago Stingers - 1997

· Carolina Dynamo - 1996

Semifinalists from USI since '96

Richmond Kickers - 2011
 Rochester Rhinos - 2009, 1999, 1996
 Charleston Battery - 2008, 2004, 1999
 Seattle Sounders - 2008, 2007

Carolina RailHawks - 2007
 Minnesota Thunder - 2005

San Francisco Seals - 1997

AMAZING RUNS

Rochester Raging Rhinos

Rochester 1, New York (PDL) 1 OT Round 3: Rochester 2, New York (PDL) 1 OT Round 3: Rochester 1, Chicago (MLS) 0 Quarterfinals: Rochester 2, Dallas (MLS) 1 OT Semifinals: Rochester 3, Columbus (MLS) 2 Final: Rochester 2, Colorado (MLS) 0

1996 U.S. Open Cup Round 2: Rochester 2, Fort Myers (PDL) 0 Quarterfinals: Rochester 4, Tampa Bay (MLS) 3 Semifinals: Rochester 3, Colorado (MLS) 0 Final: D.C. United (MLS) 3, Rochester 0

Charleston Battery

2008 U.S. Open Cup Round 1: Charleston 3, ASC (USASA) 0 Round 2: Charleston 2, Charlotte (USL-2) 1 Round 3: Charleston 1 (4), Houston (MLS) 1 (3) PK Quarterfinals: Charleston 3, Dallas (MLS) 1 PRO) PRO) Final: Charleston 1 (4), Seattle (USL-1) 1 (3) PK Final: Charleston 1, DC (MLS) 2

Richmond Kickers

2011 U.S. Open Cup First Round: Richmond 4, Dayton (USL PRO) 1 Second Round: Richmond 4, Pittsburgh (USL PRO) 1 Third Round: Richmond 2, Columbus (MLS) 1 Quartefrinais: Richmond 2, Kanasa City (MLS) 0 Semifinals: Chicago (MLS) 2, Richmond 1

1995 U.S. Open Cup Round 1: Richmond 6, Maryland (USASA) 4 Quarterflinals: Richmond 2, Atlanta (USL-2) 3 Final: Richmond 1 (4), El Paso (PDL) 1 (2) PK

San Francisco Seals 1997 U.S. Open Cup Round 1: SF Bay 4, Inter SC (USASA) 0 Round 2: SF Bay 1, Seattle (USL-1) 0 Round 3: SF Bay 1, Seattle (USL-1) 0 Round 3: SF 2; Kansas Cty (MLS) 1 Quarterfinals: SF Bay 2, San Jose (MLS) 1 Semifinals: D.C. (MLS) 2, SF Bay 1

Minnesota Thunder

2005 U.S. Open Cup Round 2: Minnesota 2, Chicago (PDL) 1 Round 3: Minnesota 6, Salt Lake (MLS) 4 OT Round 4: Minnesota 4, Colorado (MLS) 1 Quarterfinals: Minnesota 3, Kansas City (MLS) 1 Semifinals: Minnesota 2, Los Angeles (MLS) 5

Des Moines Menace

Des Morines Meriace 2005 U.S. Open Cup Round 1: Des Moines 1 (4), Pittsburgh (USL-2) 1 (2) PK Round 2: Des Moines 3, Charleston (USL-1) 2 Round 3: Des Moines 5, Atlanta (USL-1) 1 Round 4: Des Moines 1, Kansas City (MLS) 6 Semifinals: D.C. (MLS) 2, SF Bay 1

Carolina Dynamo 2006 U.S. Open Cup Round 1: Carolina 4, Cape Cod (PDL) 3 Round 2: Carolina 1, Richmond (USL-2) 0 Round 3: Carolina 3, Seattle (USL-1) 2 OT Round 4: Carolina 2, Houston (MLS) 4

Seattle Sounders

Seattle Sourners 2007 U.S. Open Cup Round I: Seattle 4, Banat Arsenal (USASA) 1 Round 2: Seattle 2, Portland (USL-1) 1 Round 3: Seattle 3, Chivas USA (MLS) 1 Quartefrinals: Seattle 5, Colorado (MLS) 0 Semifinals: Dallas (MLS) 2, Seattle 1

Finalists from USL since '96

· Rochester Rhinos - 1999, 1996

· Charleston Battery - 2008

All-time Champions From USL

Rochester Rhinos - 1999

Richmond Kickers - 1995

GIVE YOUR FANS THE WEBSITE THEY EXPECT... WITH DEMOSPHERE!

Features include:

- > Professionally designed graphics
- > Update content easily
- > Full hosting and support
- Custom roster & schedule pages direct from USLSoccer.com
- Complete website statistics (great for selling sponsorships!)
- Integrated Ticket Sales
- > Merchandise Sales
- Camp Registration
- > Manage Your Youth Club or Affiliate


Examples of Demosphere-powered USL Clubs



RICHMOND KICKERS



RIVER CITY ROVERS



demosphere.com

facebook.com/demosphere

twitter.com/demosphere







PASSION 🛊 EXCITEMENT 🛊 TRADITION

USL PRO, formed from the merger of USL's First and Second Divisions into a single league property prior to the 2011 season, was designed to help ensure the long-term stability of professional soccer in North America. In 2013 USL PRO embarks on the next chapter in its growth thanks to a groundbreaking partnership with MLS that includes interleague play between USL PRO and MLS Reserve League teams, and the establishment of several exclusive team affiliations. The first MLS-USL PRO affiliations will see direct working relationships between D.C. United and the Richmond Kickers, the New England Revolution and the Rochester Rhinos, the Philadelphia Union and Harrisburg City Islanders, and Sporting Kansas City and Orlando City.

These initial programs will immediately improve professional player development in the United States and Canada. Additional technical and commercial initiatives between the two leagues will be announced as they are finalized in the coming months.

USL PRO is the strongest, best operated and most experienced North American men's professional soccer league below MLS, both on and off the field. Focused on franchise stability and longevity, USL PRO features 13 teams in 2013 and an unprecedented six teams with more than a decade of operational experience. The league is focused on aggressive but deliberate growth by adding teams fully capable of meeting USL and USSF standards, which are located in markets that further promote regional league play.





USL PRO is a national league featuring a regional competition model to build natural rivalries and reduce travel-related costs. The U.S. Soccer Federation-affiliated league benefits from the leadership of the dedicated and experienced professional staff at USL's Tampa headquarters as well as the developmental support of USL's proven

USL's professional staff includes not only experienced league administrators, but also a large staff of sports professionals to assist teams in the areas of franchise development, international partnerships, marketing, ticket sales, corporate sponsorships, communications, new media, broadcast production, web services and player registration.

and integrated system of leagues.

USL also features a full-time National Technical Director, Peter Mellor, to assist teams with player identification and to help create opportunities for player advancement both domestically and internationally. Mellor, a longtime U.S. Soccer Staff Coach, oversees the annual USL Men's Combine at IMG Academy in Bradenton, Florida, which has helped more than 175 players sign professional contracts with USL, MLS and international squads since its debut in 2006.

Beneficiaries of the event include rising star Tom Heinemann, who signed with the Charleston Battery following the 2008 Combine. Heinemann was named MVP of the 2010 USL-2 title game, finished the 2010 season in the USSF D2 League and is now a member of the Vancouver Whitecaps of MLS.

2012 CHAMPIONSHIP

CHARLESTON CLAIMS USL PRO TITLE

The Charleston Battery kept their perfect record in championship games intact at Blackbaud Stadium, capturing the 2012 USL PRO Championship with a 1-0 win against the Wilmington Hammerheads.

Game MVP Jose Cuevas created the only goal the Battery would need to send the crowd of 4,963 home happy, threading a pass through the Wilmington defense in the 74th minute to Mike Azira, who hit a first-time left-footed shot into the far corner from the left side of the penalty area, giving Wilmington keeper Alex Horwath no chance.

It was the fourth title in four trips to the final for Charleston, which also captured championships in 1996, 2003 and 2010. The Battery entered the post-season as the No. 3 seed, and took out No. 6 Harrisburg and No. 2 Rochester to advance to the title game. However, Battery Head Coach Mike Anhaeuser said it was a regular-season contest in Rochester on August 11 that put his squad on track for the title.

"In the beginning of the season after the first three or four games, I really felt like we had a team that could win it," Anhaeuser said. "We had a little hesitation or hiccup in the middle of the season, but when we won that game in Rochester 4-0, and I saw the guys play the way they did, I knew that we could beat anybody."

The No. 5-seed Hammerheads, who reached the championship game after upsetting top-seeded Orlando City in the semifinals, fell just short of capturing their second title.

"I thought [Charleston] deserved to win," Wilmington Head Coach David Irving said. "The occasion may have gotten to us a little bit, but just to get here and the way we played the past few games is a credit to the boys. We just weren't ourselves tonight and we definitely didn't play the way I know we can play."

The teams spent most of the first half feeling each other out through hard tackles and physical play, as both felt the weight of the evening's proceedings. A steady rain and blustery wind hurt both teams' possession for much of the half, and Charleston midfielder Ryan Richter had the first good look at goal in the ninth minute, bending a left-footed shot from the top of box just wide of the far post.

It wasn't until the 40th minute that the first true scoring chance came courtesy of Cuevas – named USL PRO Rookie of the Year on Friday – who flicked a strong header toward the top left corner that was tipped over the bar by Horwath to keep the game scoreless at the half.



Wilmington brought on All-USL PRO Second Team midfielder Bryce Taylor to start the second half to try to boost its offense. It appeared to work as the Hammerheads began to press into the Charleston end more down the left wing, but the Battery soon went back on the attack. They came close once again in the 62nd minute, when Amadou Sanyang met Nicki Paterson's corner perfectly in the Wilmington penalty area, only to see his uncontested header trickle wide of the left post.

After Azira put Charleston into the lead, Wilmington pushed everyone forward and sent ball after ball in the Battery's penalty area, but the veteran defense led by John Wilson and Colin Falvey and backed up by 'keeper Andrew Dykstra, was able to hold tight.







ANTIGUA BARRACUDA FC



PRESIDENT - GORDON DERRICK

gderrick@candyw.ag

DIRECTOR OF SOCCER - FERNANDO ABRAHAM

(268) 770-3056, nandoabraham@hotmail.com

COMMUNICATIONS DIRECTOR - TROY GIBSON

(268) 724-6823, troygibson12@gmail.com

2013 SCHEDULE

2012 RESULTS

TEAM HISTORY

4/40	-4.01	7
	at Charlotte	7 p.m.
4/19		7:30 p.m.
4/20		7:30 p.m.
5/3		8 p.m.
5/4		7:30 p.m.
5/10		7 p.m.
5/11	at Richmond	7 p.m.
5/24	at Pittsburgh	7 p.m.
5/26	at Dayton	6:30 p.m.
6/7	at Tampa Bay	7:30 p.m.
6/9	at Orlando	7:30 p.m.
6/14	at Richmond	7 p.m.
6/16	at Harrisburg	4 p.m.
6/21	at Rochester	7:35 p.m.
6/23	at Pittsburgh	3 p.m.
7/4	at Los Angeles	10:30 p.m.
7/6	at Phoenix	10:30 p.m.
7/11	at Phoenix	9:30 p.m.
7/13	at Los Angeles	10:30 p.m.
7/15	at San Jose Reserve	es TBD
7/23	at FC Dallas Reserv	es TBD
7/26	at Dayton	7 p.m.
7/28	at Rochester	4:05 p.m.
8/10	at Charlotte	7 p.m.
8/15	at Charleston	7:30 p.m.
8/17	at Wilmington	7:30 p.m.
	9	

4/6	Pittsburgh	L 1-0
4/8	Pittsburgh	W 3-1
4/26	Charlotte	W 3-2
4/28	Charlotte	L 2-0
5/2	at Wilmington	L 3-0
5/4	at Charleston	L 4-0
5/11	Orlando	L 1-0
5/13	Orlando	L 2-1
6/15	at Charleston	L 3-0
6/17	at Orlando	L 2-0
6/29	Charleston	L 2-0
7/1	Charleston	W 1-0
7/4	at Rochester	L 4-1
7/7	at Harrisburg	D 1-1
7/12	Los Angeles	L 3-0
7/14	Los Angeles	L 2-0
7/27	at Pittsburgh	L 4-1
7/29	at Dayton	L 3-1
8/3	at Richmond	L 2-0
8/4	at Charlotte	L 4-0
8/9	at Los Angeles	W 2-1
8/11		L 1-0
8/17	Richmond	L 1-0
8/19	Richmond	W 2-1

Year	League	W-L-T	Pts.	PO
2012	USL PRO	5-18-1	16	-
2011	USL PRO	9-13-2	29	-

Contact Information: Antigua Barracuda FC Sticky Wicket Grounds Pavilion Drive St. John's, Antigua www.antiguabarracudafc.com

www.antiguabarracudarc.com
Facebook: www.facebook.com/Antigua-Barracuda-FC

Twitter: @AnuBarracudaFC

Stadium: Sticky Wicket Grounds Pavilion Drive St. John's, Antigua Capacity: 10,000 Surface: Grass Size: 110 x 75





CHARLESTON BATTERY



Head Coach Mike Anhaeuser

PRESIDENT - ANDREW BELL

(843) 971-4625 ext. 210, Andrew.Bell@CharlestonBattery.com DIRECTOR OF MARKETING AND PR – WHITNEY WOODS (843) 971-4625 ext. 201 whitney@charlestonbattery.com

DIRECTOR OF SALES - AMY GEGE

(843) 971-4625 ext. 206 amy.gege@charlestonbattery.com
DIRECTOR OF TICKET SALES – SUZANNE BRANDON

(843) 971-4625 ext. 218 suzanne.sudzina@charelstonbattery.com

ACCOUNTING/FOOD AND BEVERAGE MANAGER – LUCY MCLANE

(843) 971-4625 ext. 217 lucy.mclane@charlestonbattery.com

2013 SCHEDULE 2012 F

2012 RESULTS

TEAM HISTORY

	at Richmond	7 p.m.
4/20	Antigua	7:30 p.m.
4/27	Pittsburgh	7:30 p.m.
5/1	at Harrisburg	7 p.m.
5/3	at Dayton	7 p.m.
5/11	Wilmington	7:30 p.m.
5/14	at Charlotte	7 p.m.
5/19	at Houston Reserve	s TBD
5/25	Rochester	7:30 p.m.
5/31	Harrisburg	7:30 p.m.
6/5	Charlotte	7:30 p.m.
6/8	Houston Reserves	7:30 p.m.
6/15	at Pittsburgh	7 p.m.
6/16	at Rochester	4:05 p.m.
6/22	Tampa Bay	7:30 p.m.
7/5	Orlando	7:30 p.m.
7/11	at Orlando	7:30 p.m.
7/13	at Tampa Bay	7:30 p.m.
7/19	Dayton	7:30 p.m.
7/24	Phoenix	7:30 p.m.
7/27	Los Angeles	7:30 p.m.
8/2	at Wilmington	7:30 p.m.
8/3	Richmond	7:30 p.m.
8/8	at Los Angeles	10:30 p.m.
8/10	at Phoenix	10:30 p.m.
8/15	Antigua	7:30 p.m.

4/17 4/27 5/4 5/12	Rochester Reading Los Angeles New York at Pittsburgh	W 2-1 L 2-1 W 3-0 W 1-0 W 4-0 L 1-0 W 2-1+ W 1-0 L 2-0+ W 3-1 W 1-0
6/9 6/15	at Orlando Antigua	L 2-1 W 3-0
6/23		W 3-1
6/29		W 2-0
7/1	at Antigua	L 1-0
7/6	Charlotte	L 2-0
7/7	at Charlotte	L 1-0
7/14	Wilmington	W 3-1
7/19	Orlando	L 2-1
7/27	at Orlando	L 4-0
8/3	Wilmington	D 2-2
8/4	at Wilmingto	L 2-1
8/8	at Harrisburg	L 3-0
8/11		W 4-0
	Dayton	D 0-0
8/25		W 2-1*
8/31		W 1-1 (4-3 SO
9/8	Wilmington	W 1-0*

		U.S	. C	ре	n	Cup	
*	1	191	DE	2	D	lavo	ď

Year	League	W-L-T	Pts.	PO
2012	USL PRO	12-10-2	38	Champs
2011	USL PRO	10-9-5	35	Div. Semi
2010	USL-2	11-4-5	38	Champs
2009	USL-1	14-5-11	53	Qt. Fnls.
2008	USL-1	11-12-7	40	Qt. Fnls.
2007	USL-1	8-14-6	30	-
2006	USL-1	13-8-7	46	Semi.
2005	USL-1	9-14-5	32	-
2004	USL-1	7-15-6	27	-
2003	USL-1	15-6-7	52	Champs
2002	USL-1	19-3-6	89	Cnf. Semi
2001	USL-1	16-9-1	73	1st Rnd.
2000	USL-1	18-8-2	87	Cnf. Semi
1999	USL-1	15-13	68	Cnf. Qt.
1998	USL-1	12-16	34	Cnf. Qt.
1997	USL-1	12-16	32	Cnf. Fnl.
1996	USL-2	12-4	34	Champs
1995	USL-2	17-3	146	Sel. Six
1994	PDL	14-4	111	Semi.
1993	PDL	8-8	72	1st Rnd.

Contact Information: 1990 Daniel Island Drive Charleston, SC 29492 www.charlestonbattery.com Phone: (843) 971-4625 Fax: (843) 856-6958

Facebook: www.facebook.com/charleston.battery

Twitter: @Chas Battery

Stadium: 1990 Daniel Island Drive Charleston, SC, 29492 Phone: (843) 971-4625 Capacity: 5,113 Surface: Grass, 120x75



PRESIDENT - PAT STEWART

(704) 841-8644 ext. 50, pstewart@maisoccer.com

GM - TOM ENGSTROM

(704) 841-8644 ext. 13, tengstrom@charlotteeagles.com

ASSISTANT GM - BENJAMIN RESSLER

(704) 841-8644 ext. 27, bressler@charlotteeagles.com

DIRECTOR OF OPERATIONS – ALLAN COURTRIGHT

(704) 841-8644 ext. 30, acourtright@charlotteeagles.com

HEAD COACH - MARK STEFFENS

(704) 841-8644 ext. 22, msteffens@charlotteeagles.com

ASSISTANT COACH - STEVE SHAK

(704) 841-8644 ext. 16, sshak@charlotteeagles.com

ASSISTANT COACH - DAVE DIXON

(704) 841-8644, ddixon@charlotteeeagles.com

2013 SCHEDULE

2012 RESULTS

TEAM HISTORY

4/13	Antiqua	7 p.m.
4/19	Rochester	7 p.m.
4/23	Orlando	7 p.m.
4/26	Pittsburgh	7 p.m.
5/4		7 p.m.
5/14	Charleston	7 p.m.
5/23	at Phoenix	10:30 p.m.
5/25	at Los Angeles	10:30 p.m.
6/1	Harrisburg	8 p.m.
6/5	at Charleston	7:30 p.m.
6/14	Chicago Reserves	7 p.m.
6/21	Tampa Bay	7 p.m.
6/22	Wilmington	7:30 p.m.
6/28	at Dayton	7 p.m.
6/29	at Chicago Reserve	s TBD
7/4	at Pittsburgh	7 p.m.
7/6	at Rochester	7:05 p.m.
7/13	Wilmington	8 p.m.
7/20		7 p.m.
7/24	Los Angeles	7 p.m.
7/27	Phoenix	7 p.m.
8/2	Richmond	7 p.m.
8/7	at Harrisburg	7 p.m.
		7 p.m.
		7:30 p.m.
8/17	at Orlando	7:30 p.m.

4/7	Orlando	L 2-0
4/13	Dayton	D 0-0
4/17	Charleston	L 3-0
4/20	Harrisburg	L 2-1
4/26	at Antigua	L 3-2
4/28	at Antigua	W 2-0
5/4	at Harrisburg	W 2-1
5/5	at Rochester	L 1-0
5/11	Rochester	L 1-0
5/19	Wilmington	D 1-1
5/22	at El Paso	W 1-0+
5/26	at Orlando	L 2-1
5/29	at Dallas	W 2-0+
6/5	at San Antonio	W 2-1+
6/9	at Richmond	L 1-0
6/16	Richmond	W 4-1
6/26	at Chivas USA	L 2-1+
6/28	Los Angeles	W 3-2
7/6	at Charleston	W 2-0
7/7	Charleston	W 1-0
7/14	Pittsburgh	W 2-0
7/27	Richmond	W 1-0
7/28	at Richmond	L 2-1
8/4	Antigua	W 4-0
8/10	at Pittsburgh	W 3-0
8/11	at Dayton	W 1-0
8/19	Wilmington	L 2-1

+- U.S. Open Cup

Year	League	W-L-T	Pts.	PO
2012	USL PRO	11-10-3	36	
2011	USL PRO	9-9-6	33	
2010	USL-2	5-8-7	22	
2009	USL-2	8-5-7	31	Final
	USL-2	13-2-5	44	Final
2007	USL-2	11-7-2	35	Semi.
2006	USL-2	8-4-8	32	Final
2005	USL-2	13-5-2	41	Champs
2004	USL-2	14-4-2	44	Final
2003	USL-1	6-15-7	25	
2002	USL-1	10-14-4	50	1st Rnd.
2001	USL-1	14-10-2	66	1st Rnd.
2000	USL-2	11-4-3	54	Champs
1999	USL-2	14-4-0	63	Semi.
1998	USL-2	11-7-0	31	Qt. Fnls.
1997	USL-2	12-6-0	32	Final
1996	USL-2	12-4-0	36	Final
1995	USL-2	14-6-0	126	Cnf. Fnl.
1994	PDL	10-8-0	95	Div. Fnl.
1993	PDL	5-11-0	52	

Contact Information: Charlotte Eagles 1020 Crews Rd Ste N Charlotte, NC 28215 www.charlotteeagles.com Phone: (704) 841-8644 Fax: (704) 841-8652

Facebook: Facebook.com/charlotteeaglesSC

Twitter: @charlotteeagles

Stadium: Queen's University Sports Complex 2229 Tyvola Rd. Charlotte, NC 28210 Phone: (704) 337-2560 Capacity: 600

Surface: Turf, 120x76





DAYTON DUTCH LIONS



Patrick Bal

PRESIDENT – MIKE MOSSEL
m.mossel@dutchlionsfc.com
HEAD COACH – PATRICK BAL
(937) 760-7128, p.bal@daytondutchlionsfc.com
BUSINESS MANAGER – TONY COCKERHAM
(937) 681-1366, t.cockerham@daytondutchlionsfc.com
BUSINESS DEVELOPMENT – KOEN DRIESSEN
(937) 760-6067, k.driessen@daytondutchlionsfc.com
MARKETING MANAGER/PR - LAURIE SMALLEY
(937) 344-3478, l.smalley@daytondutchlionsfc.com
OPERATIONS - SAM FELTNER

(937) 310-1066, s.feltner@daytondutchlionsfc.com

2013 SCHEDULE

2012 RESULTS

TEAM HISTORY

4/20	Pittsburgh	7:30 p.m.	
	at Tampa Bay		
		7:30 p.m.	
		7 p.m.	
		7:30 p.m.	
		7 p.m.	
		6:30 p.m.	
6/2		6:30 p.m.	
	Columbus Reserves		
		6:30 p.m.	
		10:30 p.m.	
6/23	at Los Angeles		
		7 p.m.	1
7/4		7 p.m.	1
7/6	Richmond	7:30 p.m.	1
7/13	at Columbus Reserv	es TBD	1
7/14	Orlando	6:30 p.m.	1
7/19	at Charleston	7:30 p.m.	1
7/20	at Charlotte	7 p.m.	1
7/24	at Harrisburg	7 p.m.	1
7/26	Antigua	7 p.m.	
8/2	at Rochester	7:35 p.m.	
8/4	Wilmington	6:30 p.m.	
	at Wilmington		
		7 p.m.	
8/17	Harrisburg	7:30 p.m.	

4/13	at Charlotte	D 0-0
4/21	at Pittsburgh	L 2-0
4/28	Rochester	L 1-0
5/5	Richmond	D 1-1
5/11	Los Angeles	L 1-0
5/18	at Rochester	D 1-1
5/19	at Harrisburg	L 4-0
5/22	at Chicago (PDL)	W 2-1+
5/26	Rochester	D 2-2
5/29	at Columbus	W 2-1+
6/2	Charleston	L 1-0
6/5	at Michigan	W 2-1+
6/9	Pittsburgh	D 1-1
6/15	at Los Angeles	L 1-0
6/17	at Los Angeles	L 1-0
6/23	Wilmington	W 4-0
6/26	at Kansas City	L 3-0+
6/29	Orlando	D 2-2
7/4	Pittsburgh	W 1-0
7/7	at Rochester	L 2-0
7/13	at Harrisburg	D 0-0
7/18	Harrisburg	W 2-1
7/20	at Wilmington	L 2-0
7/21	at Richmond	L 2-1
7/29	Antigua	W 3-1
8/11	Charlotte	D 2-2
8/17	at Orlando	D 1-1
8/18	at Charleston	D 0-0

+- U.S. Open Cup

Year	League	W-L-T	Pts.	PO
2012	USL PRO	4-10-10	22	
2011	USL PRO	2-16-6	12	
2010	PDL	8-3-5	29	

Contact Information: Dayton Dutch Lions FC LLC 8 N Elm Street West Carrollton, Ohio 45449 United States Phone: 937-530-2123 Fax: 937-530-2210

www.daytondutchlionsfc.com

Facebook: http://www.facebook.com/DaytonDutchLionsFC

Twitter: @DaytonDutchLion

Stadium: Miami Valley South Stadium 3737 Upper Bellbrook Road Bellbrook, Ohio, 45305 Capacity: 4,000 Surface: Turf, 120 x 70



Standaro

HARRISBURG CITY ISLANDERS



Head Coach Bill Becher

PRESIDENT – ERIC PETTIS GENERAL MANAGER – JOHN GREGG

john@cityislanders.com

DIR. OF CORPORATE MARKETING – PATRICE PETTIS

SO)+

patrice@cityislanders.com

OFFICE MANAGER - BRIAN OSBORNE

brian@cityislanders.com

HEAD COACH - BILL BECHER

bill@cityislanders.com

2013 SCHEDULE 2012 RESULTS

CHEDOLE EO IE RESULTS

4/16	Pittsburgh	7:00
4/23	at Pittsburgh	7:00
4/30	Rochester	7:00
5/7	at FC New York	7:30
5/14	Richmond	7:00
5/22	Orlando City	3:00
5/28	at Charleston	7:30
6/4	Charleston	7:00
6/8	Dayton	7:00
6/11	at Rochester	7:00
6/17	at Richmond	7:00
6/24	at Los Angeles	10:30
6/26	at Los Angeles	8:00
6/2	Charlotte	7:00
6/6	River Plate	7:00
6/10	Dayton	3:00
6/15	at Charlotte	8:00
6/16	at Wilmington	7:30
6/23	Los Angles	7:00
6/27	at Dayton	7:30
6/30	Wilmington	7:00
8/5	FC New York	7:00
8/10	at Charlotte	7:00
8/12	at Orlando City	7:35

4/21 5/4 5/12 5/16 5/19 5/22	Long Island	W 2-1 D 0-0 L 2-1 D 2-2 D 0-0 W 4-0 W 2-0+
	Rochester New England	W 1-0 W 3-3 (4-3
	Richmond	W 3-3 (4-3 D 1-1
	New York	W 3-1+
	Wilmington	L 2-0
	Rochester	W 2-1
	at Orlando	L 3-0
	at Philadelphia	L 5-2+
	at Rochester	W 2-1
7/6		W 3-2
7/7		W 3-2 D 1-1
	Dayton	D 0-0
	at Dayton	L 2-1
7/20		W 2-0
	Los Angeles	W 2-0
	Orlando	L 4-2
	Charleston	W 3-0
8/11		L 2-1
	at Los Angeles	D 2-2
	at Los Angeles	W 1-0
	at Charleston	L 2-1*

⁺⁻ U.S. Open Cup
*- USL PRO Playoffs

TEAM HISTORY

Year	League	W-L-T	Pts.	PO
2012	USL PRO	10-7-7	37	Qt. Fnls.
2011	USL PRO	10-7-7	37	Final
2010	USL-2	4-9-7	19	
2009	USL-2	9-7-4	31	Semi.
2008	USL-2	7-3-10	31	1st Rnd.
2007	USL-2	11-4-5	38	Champs
2006	USL-2	8-9-3	27	
2005	USL-2	12-3-5	41	Semi.
2004	USL-2	10-7-3	33	Qt. Fnls.

Contact Information: 2090 Linglestown Rd. Suite 201 Harrisburg, Pa. 17110 www.cityislanders.com Phone: (717) 441-4625 Fax: (717) 441-4626

Facebook: www.facebook.com/Harrisburg-City-Islanders

Twitter: @City_Islanders

Stadium: Skyline Sports Complex 201 Championship Way Harrisburg, Pa. 17011 Capacity: 2,200 Surface: Grass, 110x72



Head Coach Jesus Rico-Sanz

OWNER - ALI MANSOURI GENERAL MANAGER - WARREN BARTON (714) 739 9041 out 204 warren barten@bluesesses

(714) 738-8011 ext. 204, warren.barton@bluessoccerclub.com

DIRECTOR OF SALES & MARKETING - SEM IBRAHIM

(626) 675-0532, sem@bluessoccerclub.com HEAD COACH - JESUS RICO-SANZ

(714) 738-8011 ext. 200, jesus@bluessoccerclub.com

ASSISTANT COACH - STEVE GONZALEZ

steve@bluessoccerclub.com

2013 SCHEDULE

2012 RESULTS

TEAM HISTORY Year League W-L-T Pts. F

ı			
ı	3/23	Phoenix	10:30 p.m.
ı	4/2	Tampa Bay	10:30 p.m.
ı	4/7	Los Angeles Reserv	es7 p.m.
ı	4/10	Orlando	10:30 p.m.
ı	4/14	at Phoenix	9 p.m.
ı	4/19	at Orlando	7:30 p.m.
ı	4/21	at Tampa Bay	6:30 p.m.
ı	4/26	Wilmington	10:30 p.m.
ı	5/5	Pittsburgh	6 p.m.
ı	5/7	at Los Angeles Res	ervesTBD
ı	5/17	at Richmond	7 p.m.
ı	5/18	at Wilmington	7:30 p.m.
ı	5/25	Charlotte	10:30 p.m.
ı	5/31	at Rochester	7:35 p.m.
ı	6/2		6:30 p.m.
ı	6/23	Dayton	7 p.m.
ı	7/4		10:30 p.m.
ı	7/6	at Pittsburgh	7 p.m.
ı	7/10	at Harrisburg	7 p.m.
ı	7/13	Antigua	10:30 p.m.
ı	7/21		4 p.m.
ı	7/24		7 p.m.
ı	7/27	at Charleston	7:30 p.m.
ı	8/3		10:30 p.m.
ı	8/8	Charleston	10:30 p.m.
ı	8/17	Rochester	11 p.m.
ı			
ĺ			

Rochester	L 1-0
Rochester	L 2-0
Wilmington	W 2-1
Wilmington	D 2-2
at Dayton	W 1-0
at Pittsburgh	W 3-0
Ventura County	L 3-1+
at Orlando	D 1-1
at Charleston	L 1-0
Dayton	W 1-0
Dayton	W 1-0
at Charlotte	L 3-2
at Wilmington	L 4-2
at Richmond	L 1-0
Orlando	L 1-0
Orlando	L 4-0
at Antigua	W 3-0
at Antigua	W 2-0
at Rochester	L 1-0
at Harrisburg	L 2-0
at Pittsburgh	W 2-0
Antigua	L 2-1
Antigua	W 1-0
Harrisburg	D 2-2
Harrisburg	L 1-0
	Rochester Wilmington at Dayton at Pittsburgh Ventura County at Orlando at Charleston Dayton Dayton at Charlotte at Wilmington at Richmond Orlando orlando at Antigua at Antigua at Harrisburg at Pittsburgh Antigua Harrisburg

2012	USL PRO	9-12-3	30	1
2011	USL PRO	8-7-9	33	Div. Semi

+- U.S. Open Cup

Contact Information: 801 East Chapman Avenue Suite 101 Fullerton, CA 92831 www.labluesprosoccer.com

Phone: (714) 738-8011 Facebook: www.facebook.com/losangelesblues

Twitter: @LABLUESPRO

Stadium: Titan Stadium 800 North State College Blvd. Fullerton, CA 92834 Phone: (714) 738-8011 Capacity: 10,000 Surface: Grass, 75x120





ORLANDO CITY



Head Coach Adrian Heath

PRESIDENT- PHIL RAWLINS

(407) 478-4071 (ext: 312), prawlins@orlandocitysoccer.com CHAIRMAN- JOHN BONNER

(407) 478-4031 (ext: 311), jbonner@orlandocitysoccer.com

DIR OF COMMUNITY RELATIONS- KAY RAWLINS

(407) 478-3979 (ext: 302), krawlins@orlandocitysoccer.com DIR OF OPERATIONS- ALEX WOLF

(407) 478-4012 (ext: 305), awolf@orlandocitysoccer.com

DIR. OF CORPORATE SALES- JEFF GARCIA

(407) 478-4093 (ext: 316), jgarcia@orlandocitysoccer.com

VP OF MARKETING- TERESA TATLONGHARI

(407) 478-4104 (ext: 321), ttatlonghari@orlandocitysoccer.com

MEDIA RELATIONS MANAGER- CHRIS JONES

(407) 478-4167 (ext: 319), cjones@orlandocitysoccer.com HEAD COACH- ADRIAN HEATH

(407)-478-3981 (ext: 303), aheath@orlandocitysoccer.com

2013 SCHEDULE

2012 RESULTS

TEAM HISTORY

4/7	at Phoenix	10:30 p.m.
4/10	at Los Angeles	10:30 p.m.
4/14	Rochester	7:30 p.m.
4/19	Los Angees	7:30 p.m.
4/23	at Charlotte	7 p.m.
4/27	Dayton	7:30 p.m.
4/30	Orlando	7:30 p.m.
5/4	Antigua	7:30 p.m.
5/12	at Seattle Reserves	5 p.m.
5/17	at Harrisburg	7 p.m.
5/18	at Rochester	7:05 p.m.
5/25	Wilmington	7:30 p.m.
6/7	Phoenix	7:30 p.m.
6/9	Antigua	7:30 p.m.
6/29	Richmond	7:30 p.m.
7/3	at Wilmington	7:30 p.m.
7/5	at Charleston	7:30 p.m.
7/11	Charleston	7:30 p.m.
7/14	at Dayton	6:30 p.m.
7/17	at Pittsburgh	7 p.m.
7/20	Harrisburg	7:30 p.m.
8/3	Pittsburgh	7:30 p.m.
8/4	at Tampa Bay	7 p.m.
8/11	Seattle Reserves	7:30 p.m.
8/14	at Richmond	7 p.m.
8/17	Charlotte	

at Charlotte	W 2-0
Wilmington	W 4-1
at Richmond	W 2-0
Richmond	D 0-0
Pittsburgh	W 3-2
at Antigua	W 1-0
at Antigua	W 2-1
K.C. Athletics	W 7-0+
Los Angeles	D 1-1
Charlotte	W 2-1
at Kansas City	L 3-2+
at Wilmington	L 3-1
Charleston	W 2-1
Antigua	W 2-0
Harrisburg	W 3-0
at Dayton	D 2-2
at Pittsburgh	D 1-1
at Los Angeles	W 1-0
at Los Angeles	W 4-0
Rochester	W 4-0
at Charleston	W 2-1
Wilmington	D 1-1
Charleston	W 4-0
at Harrisburg	W 4-2
at Orlando	W 1-0
Dayton	D 1-1
Wilmington	L 4-3*
	Wilmington at Richmond Richmond Pittsburgh at Antigua at Antigua K.C. Athletics Los Angeles Charlotte at Kansas City at Wilmington Charleston Antigua Harrisburg at Dayton at Pittsburgh at Los Angeles Rochester at Charleston Wilmington Charleston at Harrisburgh at Los Angeles Rochester at Charleston Wilmington Charleston at Harrisburg at Orlando Dayton

⁺⁻ U.S. Open Cup

rear	League	VV-L-I	PIS.	PU
2012	USL PRO	17-1-6	57	Semi. Fnls.
2011	USL PRO	15-3-6	51	Champ
2010	USD2	15-7-8	53	Qt. Fnls.
2009	USL-1	5-17-8	23	

Contact Information:
Orlando City SC
1201 S Orlando Ave
Suite 202
Winter Park, FL 32825
www.orlandocitysoccer.com
Phone: (855) ORL-CITY
Facebook: www.facebook.com/orlandocitysoccer
Twitter: @OrlandoCitySC
Youtube: Youtube.com/OrlandoCitySC
Instagram: instagram.com/orlandocitysoccer

Stadium: Florida Citrus Bowl 1610 West Church Street Orlando, Fl. 32805 Phone: (407) 423-2476 Capacity: 65, 437 Surface: AstroTurf GameDay Grass 3D

^{*-} USL PRO Playoffs





Head Coach Dave Robertson

2013 SCHEDULE

3/23		10:30 p.m.
3/30	Tampa Bay	10:30 p.m.
4/7	Orlando	10:30 p.m.
4/14	Los Angeles	9 p.m.
4/22	at RSL Reserves	9 p.m.
4/28	Wilmington	9 p.m.
5/3	Pittsburgh	10:30 p.m.
5/9	at Pittsburgh	7 p.m.
5/11	at Dayton	7:30 p.m.
5/23	Charlotte	10:30 p.m.
5/31	at Richmond	7 p.m.
6/1	at Wilmington	7:30 p.m.
6/7	at Orlando	7:30 p.m.
6/9	at Tampa Bay	7 p.m.
6/15	RSL Reserves	10:30 p.m.
6/21	Dayton	10:30 p.m.
6/28	at Harrisburg	7 p.m.
6/29	at Rochester	7:05 p.m.
7/6	Antigua	10:30 p.m.
7/11	Antigua	9:30 p.m.
7/19	Richmond	10:30 p.m.
7/24	at Charleston	7:30 p.m.
7/27	at Charlotte	7 p.m.
8/1	Harrisburg	10:30 p.m.
8/10	Charleston	10:30 p.m.
8/16	Rochester	10:30 p.m.

CHAIRMAN – ERIC CORNWELL
(602) 795-6623, Eric@PhoenixFC.com
PRESIDENT – TIM THOMAS
(602) 795-6623, Tim@PhoenixFC.com
MANAGING DIRECTOR – RUI FILIPE BENTO
(602) 795-6623, Rui@PhoenixFC.com
HEAD COACH – DAVE ROBERTSON
(602) 795-6623, Dave@PhoenixFC.com
JASON PRITCHETT – VP, GENERAL COUNSEL
(602) 795-6623, Jason@PhoenixFC.com
DIRECTOR OF OPERATIONS – SHAWN

(602) 795-6623, Shawn@PhoenixFC.com
DIRECTOR OF BUSINESS DEVELOPMENT -

TIM DONALD

DIEDTRICH

(602) 795-6623, Tim.Donald@PhoenixFC.com

COMMUNITY AND PLAYER RELATIONS -ERIKA MARTINEZ

(602) 795-6623, Erika@PhoenixFC.com

GAME OPERATIONS – JEFF GOLNER

(602) 257-5602, Jeff@AgencyG.com

PUBLIC & MEDIA RELATIONS – JEFF GOLNER (602) 725-3471, Jeff@AgencyG.com

INAUGURAL SEASON

Contact Information: Phoenix FC 1100 E University Dr., Suite 101, Tempe, AZ 85281

www.PhoenixFC.com Phone: (602) 795-6623 Fax: (602) 235-0204

Facebook: www.facebook.com/PhoenixFCWolves

Twitter: @PhoenixFCWolves

Stadium: Sun Devil Soccer Stadium 655 S. Athletes Pl. Tempe, AZ 85287 Phone: (602) 795-6623 Capacity: 4,682 Surface: Grass, 120 x 75





PITTSBURGH RIVERHOUNDS



CEO – JASON KUTNEY (412)539-1191 • jkutney@greentreesportsplex.com TECHNICAL DIRECTOR – GENE KLEIN (412)539-1191 • gklein@riverhounds.com HEAD COACH – JUSTIN EVANS (412)539-1191 • jevans@riverhounds.com

TEAM OPERATIONS – JOHN ROTZ (412)539-1191 • jrotz@riverhounds.com

GAMEDAY OPERATIONS – SEAN WEST (412)539-1191 • swest@greentreesportsplex.com

2013 SCHEDULE

2012 RESULTS

TEAM HISTORY

4/6	at Richmond	7 p.m.
4/13	Harrisburg	8 p.m.
4/20	at Dayton	7:30 p.m.
4/26	at Charlotte	7 p.m.
4/27	at Charleston	7:30 p.m.
5/3	at Phoenix	10:30 p.m
5/5	at Los Angeles	6 p.m.
5/9	Phoenix	7 p.m.
5/18	Dayton	7 p.m.
5/24	Antigua	7 p.m.
6/1	Rochester	7 p.m.
6/7	Toronto Reserves	7 p.m.
6/15	Charleston	7 p.m.
6/21	at Harrisburg	7 p.m.
6/23		3 p.m.
7/4	Charlotte	7 p.m.
7/6	Los Angeles	7 p.m.
7/17	Orlando	7 p.m.
7/20	Wilmington	7 p.m.
7/28	at Toronto Reserves	TBD
8/2	at Tampa Bay	7:30 p.m.
8/3	at Orlando	7:30 p.m.
8/9	at Rochester	7:35 p.m.
	Tampa Bay	3:30 p.m.
8/14		7:30 p.m.
8/17	Richmond	7 p.m.

4/6	at Antigua	W 1-0
4/8	at Antigua	L 3-1
4/21	Dayton	W 2-0
4/27	at Charleston	L 1-0
4/28	at Wilmington	L 1-0
5/5	at Orlando	L 3-2
5/12	Los Angeles	L 3-0
5/16	at Harrisburg	D 0-0
5/18	Richmond	D 1-1
5/22	Michigan	L 1-0+
5/31	Charleston	L 3-1
6/9	at Dayton	D 1-1
6/17	Rochester	D 1-1
6/22	Wilmington	W 2-1
6/30	Orlando	D 1-1
7/4	at Dayton	L 1-0
7/6	Harrisburg	L 3-2
7/13	at Richmond	L 3-1
7/14	at Charlotte	L 2-0
7/20	Harrisburg	L 2-0
7/21	at Rochester	L 2-0
7/27	Antigua	W 4-1
7/31	Los Angeles	L 2-0
8/10	Charlotte	L 3-0
8/18	at Rochester	L 1-0

+- U.S. Open Cup

Year	League	W-L-T	Pts.	PO
2012	USL PRO	4-15-5	17	
2011	USL PRO	7-11-6	27	Div. Semi
2010	USL-2	7-5-8	29	Semi.
2009	USL-2	6-10-4	22	
2008	USL-2	4-10-6	18	
2007	DNP	-	-	
2006	USL-2	8-6-6	30	Semi.
2005	USL-2	6-11-3	21	-
2004	USL-2	17-2-1	52	Semi.
2003	USL-1	15-9-4	49	-
2002	USL-1	8-15-5	50	-
2001	USL-1	10-12-4	50	Qt. Fnls.
2000	USL-1	10-14-4	49	1
1999	USL-1	16-12-0	72	-

Contact Information: 600 Iron City Drive Pittsburgh, PA 15205 www.riverhounds.com info@riverhounds.com P: (412)539-1191 F: (412)250-0090

Facebook: www.facebook.com/PittsburghRiverhounds

Twitter: @PGHRiverhounds

Stadium: Highmark Stadium 510 W. Station Square Drive Pittsburgh, PA 15219 Capacity: 3,500 Surface: Turf. 110 x 70





RICHMOND KICKERS



DIRECTOR OF SOCCER - LEIGH COWLISHAW 804-938-1883, lcowlishaw@richmondkickers.com **GENERAL MANAGER - SHELLEY SOWERS** 804-938-1887 - ssowers@richmondkickers.com **DIRECTOR OF SALES – HUNTER LEEMON** 804-644-5425 x 301 - hleemon@richmondkickers.com **DIRECTOR OF TICKET SALES - MARK JOHNSON** 804-644-5425 x 311 - mjohnson@richmondkickers.com **CLUB ADMINISTRATOR – EMILY CARNAHAN** 804-644-5425 x 310 - emily@richmondkickers.com

2013 SCHEDULE

2012 RESULTS

TEAM HISTORY League W-L-T Pts.

4/6		7 p.m.
4/13	Charleston	7 p.m.
4/20	Rochester	7 p.m.
5/3	at Wilmington	7:30 p.m.
5/4	Charlotte	7 p.m.
5/11	Antigua	7 p.m.
5/17	Los Angeles	7 p.m.
5/24	Harrisburg	7 p.m.
5/31	Phoenix	7 p.m.
6/8	Wilmington	7 p.m.
6/14	Antigua	7 p.m.
6/22	Van. Reserves	7 p.m.
6/29	at Orlando	7:30 p.m.
6/30	at Tampa Bay	7:35 p.m.
7/6	at Dayton	7:30 p.m.
7/12	at Rochester	7:35 p.m.
7/13	at Harrisburg	7 p.m.
7/19		10:30 p.m.
7/21		4 p.m.
7/23		TBD
7/28		5 p.m.
8/2		7 p.m.
8/3		7:30 p.m.
8/10	Dayton	7 p.m.
8/14	Orlando	7 p.m.
8/17	at Pittsburgh	7 p.m.

4/7	Charleston	L 2-1
4/14	at Charleston	W 2-1
4/21	Orlando	L 2-0
4/28	at Orlando	D 0-0
5/5	at Dayton	D 1-1
5/12	Harrisburg	D 2-2
5/18	at Pittsburgh	D 1-1
5/22		W 4-0+
5/26	Wilmington	W 3-1
5/29	D.C. United	L 2-1+
6/1	at Harrisburg	D 1-1
6/2	at Rochester	W 1-0
6/9	Charlotte	W 1-0
6/15	at Wilmington	L 2-1
6/16	at Charlotte	L 4-1
6/23	Rochester	L 3-2
7/3	Los Angeles	W 1-0
7/7	at Wilmington	L 1-0
7/13	Pittsburgh	W 3-1
7/21	Dayton	W 2-0
7/27	at Charlotte	L 1-0
7/28	Charlotte	W 2-1
8/3	Antigua	W 2-0
8/11		W 2-1
	at Antigua	W 1-0
8/19	· · · · · · · · · · · · · · · · · · ·	L 2-1
8/25	Wilmington	L 3-2*

2011	USLFRU	12-7-0	*1	Fillal
2010	USL-2	9-5-6	33	Final
2009	USL-2	11-3-6	39	Champs
2008	USL-2	14-4-2	44	Semi.
2007	USL-2	12-3-5	31	Final
2006	USL-2	13-3-4	43	Champs
2005	USL-1	10-9-9	39	Final
2004	USL-1	17-8-3	54	Qt. Fnls.
2003	USL-1	12-9-7	43	-
2002	USL-1	13-9-6	65	Final
2001	USL-1	16-7-3	76	Qt. Fnls.
2000	USL-1	20-7-1	84	Cnf. Semi
1999	USL-1	17-11-0	69	2nd Rnd.
1998	USL-1	21-7-0	57	Cnf. Semi
1997	USL-1	15-13-0	45	Div. Semi
1996	USL-2	10-8-0	28	Final
1995	PDL	15-3-0	128	Champs
1994	PDL	4-14-0	44	-
1993	PDL	8-8-0	78	Div. Semi

+- U.S. Open Cup *- USL PRO Playoffs

Contact Information: 2001 Maywill Street

Suite 203

Richmond, VA 23230 www.richmondkickers.com Phone: 804-644-5425 Fax: 804-591-2680

Facebook: www.facebook.com/richmondkickers

Twitter: @RichmondKickers

Stadium: Richmond City Stadium 3201 Maplewood Avenue Richmond, VA 23221 Capacity: 22,600 Surface: Grass, 117 x 72





ROCHESTER RHINOS



Head Coach Jesse Myers

4/13 at Tampa Bay

4/14 at Orlando

4/19 at Charlotte

4/20 at Richmond

4/27 at Harrisburg

5/10 at Wilmington

5/31 Los Angeles

6/14 Tampa Bay

6/16 Charleston

at Dayton

Charlotte

7/21 at Montreal ReservesTBD

6/21 Antigua

6/29 Phoenix

7/12 Richmond

7/19 Wilmington

Dayton

8/16 at Phoenix

Pittsburgh

8/17 at Los Angeles

7/28 Antigua

at Pittsburgh

5/4 Harrisburg

5/18 Orlando 5/25 at Charleston

6/1

6/7

7/4

7/6

8/2

8/9

OWNER & CEO - ROB CLARK PRESIDENT AND COO - PAT ERCOLI (585)454-3000 x. 104 / percoli@rhinossoccer.com

VICE PRESIDENT - DAVID CIESLINSKI

(585)454-3000 x. 111 / davec@rhinossoccer.com

HEAD COACH - JESSE MYERS

(585)454-3000 x.110 / jmyers@rhinossoccer.com

ASSISTANT COACH - WILLIAM SEDGEWICK

(585)454-3000 x. 121 / bsedgewick@rhinossoccer.com

2013 SCHEDULE

7:30 p.m.

7:30 p.m.

7 p.m.

7 p.m.

7 p.m.

7:05 p.m.

7:30 p.m. 7:05 p.m.

7:30 p.m. 7:35 p.m.

7:35 p.m.

4:05 p.m.

7:35 p.m.

7:05 p.m.

7:05 p.m.

7:35 p.m.

7:35 p.m.

4:05 p.m.

7:35 p.m.

7:35 p.m.

11 p.m.

10:30 p.m.

7 p.m.

7 p.m.

Montreal Reserves 7:35 p.m.

2012 RESULTS

4/14	at Los Angeles	W 1-0
4/20	at Los Angele	W 2-0
4/28	at Dayton	W 1-0
5/5	Charlotte	W 1-0
5/11	at Charlotte	W 1-0
5/12	at Charleston	W 1-0
5/18	Dayton	D 1-1
5/22	Brooklyn	W 3-0+
5/25	at Harrisburg	L 1-0
5/26	at Dayton	D 2-2

5/29 at Philadelphia Richmond L 1-0 D 1-1 Wilmington 6/15 at Harrisburg L 2-1 6/17 at Pittsburgh D 1-1 6/23 at Richmond W 3-2

6/30 Harrisburg L 2-1 7/4 Antigua W 4-1 7/7 Dayton W 2-0 7/12 at Wilmington D 0-0 7/14 at Orlando L 4-0 7/21 Pittsburgh

7/27 Los Angeles 8/3 Orlando 8/11 Charleston 8/18 Pittsburgh 8/31 Charleston

6/2

6/8

W 2-0 W 1-0 L 1-0 L 4-0 W 1-0 L 1-1 (4-3 SO)*

+- U.S. Open Cup *- USL PRO Playoffs

TEAM HISTORY

Year	League	W-L-T	Pts.	PO
2012	USL PRO	12-7-5	41	Semi.
2011	USL PRO	12-8-4	40	Final
2010	USD2	16-8-6	54	Qt. Fnls.
2009	USL-1	11-9-10	43	Qt. Fnls.
2008	USL-1	11-9-10	43	Semi
2007	USL-1	12-10-6	42	1st Rnd.
2006	USL-1	13-4-11	50	Final
2005	USL-1	15-7-6	51	Semi.
2004	USL-1	15-10-3	48	Div. Fnl.
2003	USL-1	15-7-6	51	Semi.
2002	USL-1	17-8-3	72	Semi.
2001	USL-1	16-6-4	74	Champs
2000	USL-1	17-9-2	75	Champs
1999	USL-1	22-6-0	92	Final
1998	USL-1	24-4-0	70	Champs
1997	USL-1	14-14-0	42	1st Rnd.
1996	USL-2	14-13-0	36	Final

Contact Information: Rochester Rhinos 460 Oak Street Rochester, N.Y., 14608 www.rhinossoccer.com davec@rhinossoccer.com P: (585)454-3000

F: (585)454-7000 Facebook: www.facebook.com/rochesterrhinos

Twitter: @RochesterRhinos

Stadium: Sahlen's Stadium 460 Oak Street Rochester, N.Y., 14608 Opened: 2006 Capacity: 12,500 Surface: Turf, 120 x 77





2013 SCHEDULE

3/30	at Phoenix	10:30 p.m.
4/2	at Los Angeles	10:30 p.m.
4/7	at Portland Res.	TBD
4/13	Rochester	7:30 p.m.
4/21	Los Angeles	6:30 p.m.
4/26	Dayton	8 p.m.
4/30	at Orlando	7:30 p.m.
5/3	Antigua	8 p.m.
5/26	Wilmington	7:30 p.m.
6/1	Portland Reserves	7:30 p.m.
6/7	Antigua	7:30 p.m.
6/9	Phoenix	7:30 p.m.
6/14	at Rochester	7:35 p.m.
6/16	at Dayton	6:30 p.m.
6/21	at Charlotte	7 p.m.
6/22	at Charleston	7:30 p.m.
6/30	Richmond	7:35 p.m.
7/13	Charleston	7:30 p.m.
7/19	Harrisburg	7:30 p.m.
7/26	at Wilmington	7:30 p.m.
7/28	at Richmond	5 p.m.
8/2	Pittsburgh	7:30 p.m.
8/4	Orlando	7 p.m.
8/10	at Harrisburg	7 p.m.
8/11	at Pittsburgh	3:30 p.m.
8/16	Charlotte	7:30 p.m.

HEAD OF OPERATIONS NORTH AMERICA - JOHN MITCHELL

(813) 304-3647, john.mitchell@vsi-fc.com

HEAD OF BUS. DEVELOPMENT N. AMERICA - GARETH ALEXANDER

(813) 304-3636, gareth.alexander@vsi-fc.com

DIRECTOR OF SOCCER - CLAY ROBERTS

(813) 340-2396, clay.roberts@vsi-fc.com

COMMUNICATIONS & GAME-DAY OPS CTR - KATHY DRURY

(813) 615-2182, kathy.drury@vsi-fc.com

DIRECTOR OF PERFORMANCE - OWEN "MAC" MCCARTHY

(813) 615-2182, mac.mccarthy@vsi-fc.com

HEAD COACH - MATT WESTON

(813) 352-2020, matt.weston@vsi-fc.com

ASSISTANT COACH- JOEL HARRISON

(813) 728-6321, joel.harrison@vsi-fc.com

INAUGURAL SEASON

Contact Information: VSI Tampa Bay FC 13112 Telecom Drive Temple Terrace, FL 33607 www.vsi-fc.com

Phone: (813) 615-2182 Fax: (813) 977-2678

Facebook: www.facebook.com/vsitampabayfc

Twitter: vsitampabayfc Pinterest: vsitampabayfc Stadium:
Plant City Stadium
1900 S Park Rd,
Plant City, FL 33563
Phone: (813) 864-0100
Capacity: 6,700
Surface: Grass





Head Coach David Irving

HEAD COACH - DAVID IRVING

(910) 777-2111 ext. 12, coachirving@wilmingtonhammerheads.com

GENERAL MANAGER - MATT SADLER

(910) 777-2111 ext. 11, gm@wilmingtonhammerheads.com

MARKETING AND PR MANAGER -

DANIELLE DORANTICH

(910) 777-2111 ext. 14, marketing@wilmingtonhammerheads.com

OPERATIONS MANAGER - DANIELLE OSBORNE

(910) 777-2111 ext.13, operations@wilmingtonhammerheads.com

TICKET SALES REPRESENTATIVE -AMANDA BLACKWELL

(910) 777-2111 ext. 15, tickets@wilmingtonhammerheads.com

2013 SCHEDULE

2012 RESULTS

TEAM HISTORY

4/19	Antigua	7:30 p.m.
4/26	at Los Angeles	10:30 p.m.
4/28	at Phoenix	9 p.m.
5/3	Richmond	7:30 p.m.
5/10	Rochester	7:30 p.m.
5/11	at Charleston	7:30 p.m.
5/18	Los Angeles	7:30 p.m.
5/25	at Orlando	7:30 p.m.
5/26		7:30 p.m.
6/1	Phoenix	7:30 p.m.
6/5	at Harrisburg	7 p.m.
6/8	at Richmond	7 p.m.
6/15	NYRB Reserves	7:30 p.m.
6/22	Charlotte	7:30 p.m.
6/30	at NYRB Reserves	TBD
7/3	Orlando	7:30 p.m.
7/6	Harrisburg	7:30 p.m.
7/13	at Charlotte	8 p.m.
7/19	at Rochester	7:35 p.m.
7/20	at Pittsburgh	7 p.m.
7/26	Tampa Bay	7:30 p.m.
8/2	Charleston	7:30 p.m.
8/4	at Dayton	6:30 p.m.
8/9	Dayton	7:30 p.m.
8/14		7:30 p.m.
8/17	Antigua	7:30 p.m.

4/15	at Orlando	L 4-1
4/21	Harrisburg	D 0-0
4/28	Pittsburgh	W 1-0
5/2	Antigua	W 3-0
5/4	at Los Angeles	L 2-1
5/6	at Los Angeles	D 2-2
5/19	Charlotte	D 1-1
5/22	Cal FC	L 4-0+
5/26	at Richmond	L 3-1
6/2	Orlando	W 3-1
6/8	at Rochester	D 1-1
6/9	at Harrisburg	W 2-0
6/15	Richmond	W 2-1
6/22	at Pittsburgh	L 2-1
6/23	at Dayton	L 4-0
6/30	Los Angeles	W 4-2
7/7	Richmond	W 1-0
7/12	Rochester	D 0-0
7/14	at Charleston	L 3-1
7/20	Dayton	W 2-0
7/25	at Orlando	D 1-1
8/3	at Charleston	D 2-2
8/4	Charleston	W 2-1
8/18	Charlotte	L 1-0
8/19	at Charlotte	W 2-1
8/25	at Richmond	W 3-2*
8/31	at Orlando	W 4-3*
9/8	at Charleston	L 1-0*

+- U.S. Open Cup

USL PRO Playoffs

Year	League	W-L-T	Pts.	PO
2012	USL PRO	10-7-7	37	Final
2011	USL PRO	14-7-3	45	Div. Semi
2010	DNP	1	1	1
2009	USL-2	12-3-5	41	Semi.
2008	USL-2	4-9-7	19	-
2007	USL-2	4-9-7	19	-
2006	USL-2	4-9-7	19	1
2005	USL-1	12-6-2	38	Semi.
2004	USL-2	10-6-3	33	Qt. Fnls.
2003	USL-2	11-6-3	36	
2002	USL-2	14-4-2	69	Final
2001	USL-2	11-7-0	50	Cnf. Fnl.
2000	USL-2	13-4-1	60	Cnf. Qt.
1999	USL-2	14-4-0	59	Cnf. Fnl.
1998	USL-2	8-10-0	24	Dv. Semi
1997	USL-2	9-9-0	25	-
1996	USL-2	7-9-0	19	Semi.

Contact Information: Wilmington Hammerheads 420 Raleigh Street, Suite E Wilmington, NC 28412 www.wilmingtonhammerheads.com

Phone: (910) 777-2111 Fax: (910) 777-2112

Facebook: www.facebook.com/hammerheadsoccer

Twitter: @wilmhammerheads

Stadium: Legion Stadium 2221 Carolina Beach Road Wilmington, NC 28401 (910) 341-4604 Capacity: 6,000 Surface: Artificial turf; 120 x 70



USL PRO. MLS ENTER INTO GROUNDBREAKING PARTNERSHIP

Major League Soccer and USL PRO announced a groundbreaking, multi-year partnership in early 2013 that will enhance the development of professional players in North America, strengthen the competition in both leagues, and establish a solid foundation for future collaboration.

For 2013, the partnership will include interleague play between USL PRO and MLS Reserve League teams, and the establishment of several exclusive team affiliations. The first MLS-USL PRO affiliations will see direct working relationships between D.C. United and the Richmond Kickers, the New England Revolution and the Rochester Rhinos, the Philadelphia Union and Harrisburg City Islanders, and Sporting Kansas City and Orlando City.


These initial programs will immediately improve professional player development in the United States and Canada. Additional technical and commercial initiatives between the two leagues will be announced as they are finalized in the coming months.

"This partnership represents the first step in a long-term alliance between MLS and USL PRO to connect domestic professional soccer through a system that benefits player development, competition and the overall business of our sport," MLS Executive Vice President of Player Relations & Competition Todd Durbin said. "Over the past several years, USL PRO has made great strides in restructuring in a manner that serves to complement the objectives of MLS. This is a win-win for all involved and it demonstrates our strong commitment to growing North American professional soccer at all levels."

Each club affiliation will be customized to meet the needs of the respective teams, but all will include at least four players on long-term loan from the MLS parent club to its USL PRO affiliate. Those MLS teams with formal USL PRO affiliates will not participate in the 2013 MLS Reserve League. Neither MLS nor USL PRO clubs are required to enter into an affiliation, and specific affiliations will be announced in the coming days.

Each of the 13 USL PRO teams will compete in two interleague games against MLS Reserve teams. With the exception of Antigua, which will play both of its games at MLS Reserve teams, USL PRO teams have been paired with a single MLS team to play a home and home series. All interleague games will count in both the official USL PRO and MLS Reserve League standings. Details of the fixtures will be announced in conjunction with the forthcoming release of the official 2013 USL PRO schedule.





"USL PRO has for the past several years been the most sophisticated and competitive professional soccer league under MLS," USL CEO Alec Papadakis said. "This new partnership with MLS will elevate and strengthen the level of competition for domestic professional soccer while simultaneously creating a more sustainable financial model for team owners. As a result, we expect this partnership will forge a seamless system for the development of players and coaches, and promote the expansion of professional soccer into new North American markets."

MLS DIRECTORY

Major League Soccer

420 5th Avenue, 7th Floor • New York, NY 10018

www.mlssoccer.com • P: (212) 450-1200 • F: (212) 450-1300

MLS/SOCCER UNITED MARKETING EXECUTIVES

Don Garber - Commissioner

Mark Abbott - President, Major League Soccer

Kathy Carter - President, Soccer United Marketing

Howard Handler - Chief Marketing Officer

Sean Prendergast - Chief Financial Officer

J. Todd Durbin - Executive Vice President, Player Relations & Competition

JoAnn Neale - Executive Vice President, Human Resources, Administration & Social Responsibility

Nelson Rodriguez - Executive Vice President, Competition, Technical & Game Operations

Bill Ordower - Senior Vice President & General Counsel

Maribeth Towers - Senior Vice President, Consumer Products

David Wright - Senior Vice President, Global Sponsorship

MLS/SUM COMMUNICATIONS

Dan Courtemanche

Executive Vice President, Communications

(212) 450-1225, dan.courtemanche@mlssoccer.com

Marisabel Munoz

Senior Director, International Communications

(212) 450-1262, marisabel.munoz@mlssoccer.com

Will Kuhns

Director. Communications

(212) 450-1206, will.kuhns@mlssoccer.com

Sean Dennison

Director, Corporate Communications

(212) 450-1223, sean.dennison@mlssoccer.com

Lauren Brophy

Manager, Communications

(212) 450-1227, lauren.brophy@mlssoccer.com

Susan Marschall

Coordinator, Communications

(212) 450-1292, Susan.Marschall@mlssoccer.com

Vicky Mercado

Coordinator, International Communications

(212) 450-1222, Vicky.Mercado@mlssoccer.com

MLS CLUB COMMUNICATION CONTACTS

Chicago Fire

Brendan Hannan - (708) 496-6764 bhannan@chicago-fire.com

Chivas USA

Rodrigo Ochoa – (310) 630-3619 rochoa@cdchivasusa.com Alejandro Arpiza – (310) 630-4583 aarpiza@cdchivasusa.com

Colorado Rapids

David Lindholm – (303) 727-3503 Dlindholm@dsgpark.com Rachel Sweeney – (303) 727-3508 RSweeney@dsgpark.com

Columbus Crew

Alex Caulfield - (614) 447-4190 acaulfield@thecrew.com

D.C. United

Ryan Tronovich - (202) 587-5429 RTronovitch@dcunited.com Sarah Lerner – (202) 587-5440 slerner@dcunited.com

FC Dallas

Leigh Anne Gullett - (469) 365-0054 Igullett@fcdallas.net Jason Minnick - (469) 365-0068 JMinnick@fcdallas.net

Houston Dynamo

Lester Gretsch - (713) 276-7522 Igretsch@houstondynamo.com Matt Pedersen – (713) 276-7520 MPedersen@houtsondynamo.com

Sporting Kansas City

Rob Thomson - (913) 387-3405 rthomson@sportingkc.com Kurt Austin - (913) 387-3417 KAustin@sportingkc.com

Los Angeles Galaxy

Justin Pearson - (310) 630-2216 jpearson@lagalaxy.com Jaime Cardenas - (310) 630-2215 jcardenas@lagalaxy.com

Montreal Impact

Patrick Vallee – (514).328.3668, Ext. 227 Patrick.Vallee@impactmontreal.com Eric Forest - 514.328.3668 Ext. 267 eric.forest@impactmontreal.com

New England Revolution

Lizz Summers - (508) 549-0496 lizzs@revolutionsoccer.net Missy Wade - (508) 384-4372 MissyW@revolutionsoccer.net

Red Bull New York

Brian Tsao - (201) 583-7016 btsao@newyorkredbulls.com

Philadelphia Union

Aimee Cicero - (610) 497-8186 acicero@philadelphiaunion.com Chris Glidden - (610) 497-6213 cglidden@philadelphiaunion.com

Portland Timbers

Chris Metz - (503) 553-5433 CMetz@portlandtimbers.com Mark Kostic - (503) 553-5415 MKostic@portlandtimbers.com

Real Salt Lake

Trey Fitz-Gerald - (801) 924-8583 tfitz@realsaltlake.com Sam Stejskal – (801) 727-2716 SStejskal@realsaltlake.com

San Jose Earthquakes

Jed Mettee - (408) 556-7723 jmettee@sjearthquakes.com Frank Stranzl - (408) 556-7774 FStranzl@sjearthquakes.com

Seattle Sounders FC

Jeff Garza - (425) 203-8021 jeffga@soundersfc.com Suzanne Lavender - (425) 203-8024 suzannel@seahawkssoundersfc.com

Toronto FC

Mike Masaro - (416) 815-5400 x 5375 MMasaro@torontofc.ca

Vancouver Whitecaps FC

Carly Jokic – (604) 669-9283 x2260 CThorsonJokic@whitecapsfc.com Nathan Vanstone - (604) 629-2251 nvanstone@whitecapsfc.com

STABILIZING FORCE

Holt: MLS partnership strengthens USL PRO on and off the field

By Charles Cuttone Executive Editor, Big Apple Soccer

Professional soccer in the United States, especially in lower level leagues, has always lacked stability. USL PRO is hoping to change that thanks to a new agreement with Major League Soccer.

"Not only do we think that this partnership will elevate and strengthen the level of competition on the field for USL PRO, but we also think off the field it helps create a more sustainable financial model for our team owners," said Tim Holt, President of United Soccer Leagues.

"I think we have created an attractive option for players," said Holt. "I think it's one that will help both immediately help boost the level of play and the product that we put on the field, and I think it's also a step in the right direction towards creating a sustainable vibrant business model for professional soccer below MLS--- lower division professional soccer in this country."

The partnership, unveiled in January, calls for a variety of initiatives. MLS teams can directly affiliate with USL PRO clubs, which four already have done, and supply at least four players on long term loan to their affiliate. Those MLS teams with formal USL PRO affiliates will not participate in the 2013 MLS Reserve League. Teams without affiliates will have their reserve teams play against USL PRO teams as part of the regular league schedule.

"What we had announced to date as the initiatives, which tangibly are the interleague play component and the affiliations, it's just the first step or phase in a long term relationship with MLS that beginning in 2014 is going to expand further and become more and more integrated in the years to come," Holt said of the groundbreaking deal.



Holt said the affiliate model is in some ways a hybrid of what sports fans may be familiar with in baseball, where major league teams have minor league affiliates, but also incorporating a European element where top flight clubs have reserve teams playing in a lower division.

"What we are trying to do is borrow models from lower level professional leagues in sports that have worked in the United States and what's worked in soccer abroad and combining those into a new model which can be beneficial. to MLS in terms of supporting its player and market development initiatives but also be very positive for USL PRO in terms of further developing its niche in this country's soccer market," said Holt.

The future plan calls for fully integrating MLS Reserve teams into USL PRO.

"It could be in the very same market in the same stadium (as the MLS team), it could be in the same market in a different slightly smaller venue, but one that still meets the minimum standards of USL PRO. It could be in a satellite market," Holt said of how the reserve team integration might work.

While the agreement helps to provide a clear path to MLS from the lower divisions, it also helps the USL PRO teams stabilize, since some salaries will be borne by the MLS team.

"There is some increased profile and awareness that may come with being a formal affiliate of a Major League Soccer team," Holt said of some initial benefits.

Beyond that, things still need to shake out, but could include MLS and Soccer United Marketing helping with generating revenue for USL PRO.

"We don't know exactly how that could be monetized in terms of revenue generation, with sponsors, with fans, that will be one of the things that we learn a little bit, but I think that's something that we work with," Holt said.

USL PRO has all 11 of the teams that played last year returning for the 2013 season, plus the league has added a team in Phoenix and one in Sacramento that starts play in 2014.

"With our teams it's just a matter of continuing to find ways to generate new revenue and have a model for professional soccer that doesn't

require expenses that are out of whack with what can be generated on the revenue side each and every year.

300000000000000000000000

"I think that's been lower division professional soccer's problem over the last 20 years. Those two things aren't synched. When we restructured USL PRO 2-3 years ago, that was part and parcel of what we were doing, where the league model allowed them to achieve profitability on an annual operating basis, provided they were able to maximize those opportunities — ticket sales, youth programs, sponsorship, etc. — in their markets. We feel like we are getting there each year with more and more teams."

Holt says part of the process included jettisoning teams that could not meet the new standards, while also being more stringent about who was allowed to join the league.

"We've stabilized and now we are starting to experience some growth, and we've added this (MLS) partnership, so there's a lot of momentum going on. The teams feel very positive about the current and future of the league."







GENERAL INFORMATION



AFFILIATIONS

USL is directly affiliated with the United States Soccer Federation (USSF), United States Adult Soccer Association (USASA), the Canadian Soccer Association (CSA), the Antigua & Barbuda Football Association (ABFA) and the Bermudan Football Association (BFA).

ROSTERS

USL PRO rosters consist of 26 players with 18 designated for each game. In addition to the 26 players allowed on the master roster, a team may register as many as 5 academy players. Academy players do not count against the 26 players on the master roster and are allowed to participate in all competitions. To be considered an academy player, all of the following must be in place: a) player is younger than 21 as of the official start date of the current season, b) player cannot compete (or have ever previously have competed) in any NCAA or NAIA university or college soccer program, and c) player has never been signed or registered as a professional soccer player as recognized by FIFA. The academy player must play for a club which conducts its activities within the team's franchise territory or play for a club which has a documented affiliation with the team. Additionally, teams with MLS affiliations may use the academy players of their MLS affiliate. Academy players do count against a team's maximum of seven foreign players.

ROSTER FREEZE

USL PRO has a Roster Freeze Date after which no team may register any new players. For 2013, the date is July 30.

TRANSFER WINDOWS

From the 2011 season and until further notice, FIFA will not register player transfers that take place outside of the following transfer windows:

January 15 through April 15 (primary window)
 July 15 through August 14 (secondary window)

AMATEUR PLAYER DEFINITION

An amateur player is defined by the following: A player who does not receive payment for playing soccer and who has signed an amateur registration form with U.S. Soccer or Canadian Soccer Association. Amateur players may be reimbursed for certain expenses as allowed by USSF/CSA/NCAA rules.

POINT SYSTEM

The standard FIFA (3-1-0) system awards three points for a regulation or overtime victory. In the case of a tie, each team will be awarded one point.

GAME CLOCK

All games are comprised of 90 minutes (two 45-minute halves). No overtime is utilized.

LAWS OF THE GAME

USL PRO adheres to all the Laws of the Game as dictated by FIFA, soccer's international governing body.

SUBSTITUTIONS

Five (5) substitutions are allowed per league game with no re-entry permitted in USL PRO.

STANDINGS TIEBREAKERS

The breaking of ties in the final league standings, playoffs and finals is accomplished by applying the following criteria, listed in order of importance:

The following two guidelines will be followed during the implementation of USL tiebreakers for all ties involving three or more teams:

- 1) The tiebreaker will determine the winner first.
- 2) The tiebreaker will continue to be followed in order to determine the ranking of the remaining teams without restarting from the beginning.
- 1) Head-to-head record based on total points in league games
- 2) Total wins in league games
- 3) Goal difference in league games
- 4) Goals scored in league games
- 5) Total points within smallest grouping. If number of games is unequal, then point percentage will be used.
- 6) Ranking based on points earned against top four group finishers. This tiebreaker will not be used if four or fewer teams comprise the group. If number of games is unequal, then point percentage applies.
- 7) Point percentage outside/smallest division or conference in League games
- 8) Total points in all regular season and Open Cup Qualifying games combined. If number of games is unequal, then point percentage applies
- FIFA Fair Play Team with fewest disciplinary points in League games. (If number of games is unequal, points will be divided by games played to arrive at a common basis for comparison.)

10) Lottery conducted by USL at league office Point Percentage: number of total points earned / maximum possible points (3 per game)

* Should more than two teams involved have played each other an UNEQUAL number of times, this tiebreaker will be skipped.

*Group: term used to describe the primary unit in which a team competes (i.e. PDL – Southwest Division)

*Point Percentage: number of total points earned / maximum possible points (3 per game)

SCHEDULES

USL PRO: Teams will play 26 games in the 2013 season, including a pair of interleague games against MLS Reserve League teams.

PLAYOFF5

The 2013 USL PRO Playoffs will include the top eight finishers in the table, with the quarterfinals (No. 1 vs. No. 8, No. 2 vs. No. 7, etc.) set for the weekend of August 23-25. The semifinals featuring the four remaining teams will be played the following weekend, with the 2013 USL PRO Championship set for the weekend of September 6-8. All playoff rounds feature a single-game knockout format and teams will not be re-seeded following each round.

SINGLE PLAYOFF MATCHES

During postseason play, single games tied after regulation will be followed by two 15-minute overtime periods played in their entirety. If still tied, FIFA kicks from the penalty mark are used to determine the winner.





TEN SELECTED FOR USL HALL OF FAME THREE CLUBS ALSO HONORED

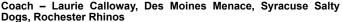
Ten men and women who have proven to be highly influential in North American soccer were chosen for induction into the USL Men's, Women's and MISL Hall of Fame wings in 2012. These individuals were recognized for helping to make USL and the MISL a success through the years because of their tremendous efforts and personal sacrifices made on behalf of the sport of soccer in North America. Additionally, three USL clubs were honored as 10+ Clubs after having completed 10 years in the PDL.

Honorees were chosen through a vote of current Hall of Fame members, USL teams and the USL Hall of Fame Committee.

2012 USL MEN'S HALL OF FAME INDUCTEES

Builder - Bill Rudisill, Wilmington Hammerheads

Rudisill oversaw some of the greatest successes in the Hammerheads' history as the club's owner, with Wilmington winning the USL Second Division championship in 2003, a year that also saw it reach the quarterfinals of the U.S. Open Cup. After the Hammerheads went on hiatus in 2010, he then returned to lead the club into USL PRO in 2011, which saw the Hammerheads average more than 4,000 fans a game, continuing his outstanding commitment to soccer in the Wilmington area. The success continued in 2012 as the Hammerheads reached the USL PRO Championship, falling against the Charleston Battery.



Calloway, the all-time wins leader for the Des Moines Menace, found success as a manager in USL at both the professional and PDL levels. The PDL Coach of the Year in 2002 when he led the Menace to an undefeated regular season, Calloway won an APSL title with San Francisco Bay in 1991 and also took the USL First Division's Syracuse Salty Dogs and Rochester Rhinos to the verge of championships in his time in the professional ranks. He spent 1996-97 in MLS as coach of the San Jose Clash.



One of the most enduring players in USL's professional divisions, Swinehart joined the Charlotte Eagles in 1998 after a season each with the Hampton Roads Mariners (1996) and the Indiana Blast (1997), and remained in Charlotte for 12 seasons, calling it quits in 2009. With the exception of two brief loans to the Richmond Kickers, Swinehart spent his entire professional career with the Eagles, tallying 125 career goals in 228 appearances. The Eagles reached the playoffs in all but one of Swinehart's seasons, capturing USL Second Division titles in 2000 and 2005 and reaching the final on four other occasions. Swinehart was named the MVP of the 2000 championship game, and in 2001, after the Eagles moved up to the USL First Division, he was named to the All-League First Team. He was named to the USL-2 All-League First Team in 2005, 2006 and 2008, and in 2008 he was also named the USL-2 MVP.







2012 USL WOMEN'S HALL OF FAME INDUCTEES

Builder - John Pugh, Ottawa Fury

In July 2002, Pugh acquired the Ottawa Fury Soccer Club and transformed a single W-League franchise into a club that boasts W-League, PDL, Super Y-League and academy teams along with several grassroots programs. Since Pugh took over the Fury, the W-League team has captured nine consecutive division titles, five conference championships and has made seven Final Four appearances with four trips to the Championship Game. The club captured its first championship at home in 2012. Internationally, more than 50 Fury players have been capped by their respective countries. In 2010, the Fury U17 Girls captured the Super Y-League North American Championship, highlighting the success of the Club's Youth Academy which has seen more than 85 players earn NCAA scholarships. Pugh is currently a member of the USL W-League Executive Committee, the OSA Technical Committee and was a member of the Site Organizing Committee for the Ottawa portion of the 2007 FIFA U20 World Cup.



Coach - Nino DePasquali, New York Magic

The man behind the bench for all 16 of the Magic's W-League seasons, DePasquali has led the club to the conference quarterfinals in 2002 and 2003 and the final four in 1998, and 1999. The Magic were division champions in 1998. A native of Roma, Italy, his professional career spanned more than 15 years having played for Roma and and Brescia in Italy, Cologne in Germany, San Gallo in Switzerland and Real Betis in Spain. In 2005, he was inducted into the Hall of Fame for the Eastern New York State Amateur Soccer Association.



Coach – Charlie Naimo, Pali Blues, Central Jersey, Jersey Sky Blue, New Brunswick, NJ Wildcats

Head coach of the Pali Blues, Naimo directed his squad to yet another title game in 2012, falling against Ottawa in the final. Naimo spearheaded the Blues to a cumulative 21-0-3 record in 2008 and 2009, capturing a pair of titles in the club's first two years without experiencing defeat. Naimo spent the 2007 season coaching Jersey Sky Blue of the W-League with the team finishing 12-2 in the regular season before falling to the Ottawa Fury in the conference semifinal. Naimo first put on the head coaching hat in 1998 with the New Jersey Splash, receiving W-League Coach of the Year accolades in 1999. After a stop with the New Brunswick Power, he took over a struggling New Jersey Wildcats club and orchestrated an entire reconstruction of the organization. In his three seasons with the team, Naimo compiled a 41-1 regular season record, leading the club to regular season titles in 2004 and 2006 while winning the W-League championship in 2005. In 2005 the Wildcats were named the USL Franchise of the Year, and Naimo won the W-League Coach of the Year award in 2006.



2012 MISL HALL OF FAME INDUCTEES

Builder - Earl Foreman

The driving force behind the creation of the MISL in 1977, Foreman served as the league's commissioner from 1978-85 and again from 1989-92. Along with Ed Tepper, Foreman introduced a league that featured six teams that played a 24-game schedule from December, 1978 to March of the following year. Under Foreman's leadership the MISL blossomed into a 14-team league averaging 9,000 a game with nationally televised games on ESPN and CBS.

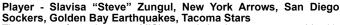


Coach - Ron Newman, San Diego Sockers

A member of the National Soccer Hall of Fame, Newman led the Sockers to eight MISL titles in nine years, posting a career regular season record of 286-158. His teams only lost one playoff series in nine years and carried an 80-37 playoff record. Newman won the 1987-88 MISL Coach of the Year award, and is credited with revolutionizing how the game was played.

Player - Hector Marinaro, Cleveland Crunch, Cleveland Force, Los Angeles Lazers, Minnesota Strikers

Marinaro began his MISL career as a sparingly used defender for the Cleveland Force in 1983, and after brief stops with the Minnesota Strikers and Los Angeles Lazers, he became one of the MISL's great scoring stars upon his return to Cleveland in 1989. With the Crunch (renamed the Force in 2002), Marinaro tallied an amazing 1,099 goals in 533 games from 1989-2004. He led the MISL in scoring during the 1987-88 and 1991-92 seasons.



The owner of nearly every MISL record thanks to a memorable 11-year career, Zungul, known as "The Lord of All Indoors," scored 652 goals and added 471 assists for a total of 1,123 points in 423 games. He added another 189 points in 77 playoff games while winning eight championships with the New York Arrows and San Diego Sockers. Named MISL MVP six times, Zungul also captured the championship series MVP nod four times. Amongst his most impressive feats are his 108-goal season in 1980-81, a 76-game point scoring streak from 1978-81, and scoring three goals in 37 seconds in a game in 1982.







2012 USL 10+ CLUBS

BYU Cougars

The BYU Cougars were a unique addition to the PDL in 2003, becoming the first team owned and operated by a university to join the league. BYU entered the PDL with a strong pedigree, having already dominated the Collegiate Club Soccer Championships for a decade, winning national championships in 1993, 1995, 1996, 1997, 1998, 1999, and 2001. The team enjoyed its best PDL season in 2007, posting a 13-1-2 record to claim the Northwest Division title before falling to Fresno in the Western Conference Final.

Fresno Fuego

The Fuego have been one of the PDL's great success stories since joining the league in 2003, routinely packing thousands of fans into Chukchansi Park to always be at the top of the league's attendance rankings. On the field, the Fuego have never endured a losing season, compiling an impressive 96-45-23 mark, three division titles and a trip to the conference final in 2011.

West Virginia Chaos

Founded in 2003, the West Virginia Chaos have provided West Virginia soccer talent with an opportunity for advancement for the past 10 seasons. Among the chaos alums who have moved on to play professionally is West Virginia native Chase Harrison of the Philadelphia Union. The Chaos are on the upswing recently, having put together back-to-back winning seasons in 2011 and 2012, narrowly missing out on a playoff berth this past summer.

USL HALL OF FAME INDUCTEES

USL MEN'S HALL OF FAME

RI III NFRS

2002 Lynn Agee Anthony Bakker Mike Balson Joe Brown **Enrique Cervantes** Neil Macpherson Giles Malone Francisco Marcos Pat Parker Devinder Sandhu

2003 Brian Davidson Tom Enastrom Neil Farnsworth Bill George Chuck Jacob **Buzz Lagos** 2004

Richard Stottler

Jere Irwin Bob Lenarduzzi Jeff Robbins Joey Saputo Larry Smyth Hector Vega 2005 Jim DeDeus

Steve Donner Dan Duggan Jim Duggan Frank DuRoss Chris Economides Chris Keenan Stephanie Keenan Cookie Ketcham Bobby Lennon Shawn McDonald 2006

Steve Clamp Bruno Hartrell Nicole Hartrell Cliff Simmons 2008 Mo Sheta

2010 Betsy McAdams 2011 Kyle Krause

2012 Bill Rudisill

COACHES

2002 Pat Ercoli Bob Gansler Dennis Viollet 2003 **Buzz Lagos**

2004 **Bret Hall** 2007 Mark Steffens 2009

Leigh Cowlishaw 2010 Bob Lilley 2011 David Irving 2012 Laurie Calloway

PLAYERS

2002 Chris Armas Brian McBride Tony Sanneh 2003

Mark Baena 2006 Marcelo Balboa Mike Cook Steve Famiglietta Saeed Kadkhodaian Manny Lagos Chris Melton Greg Nichols David Swissler 2007

Giovanni Savarese Rob Ukrop 2008 Amos Magee Pat Onstad 2009

Paul Conway Scott Schweitzer 2010

Doug Miller 2012

Dustin Swinehart

RI III NFRS

USL WOMEN'S HALL OF FAME

2004

Doc Laumann Marcie Laumann 2005 Vincent Baldino Jill McCabe 2006

Lyndelle Phillips Amy Snider 2011 Tim Schweitzer 2012

John Puah **COACHES**

2003 Bill Palladino 2011 Lee Horton 2012 Nino DePasquali

Charlie Naimo **PLAYERS**

2002

Charmaine Hooper 2003 Kim Wyant 2006 Julie Foudy 2011 Florence Omagbemi

Christine Sinclair

MISL HALL OF FAME

BUILDERS

2011 Ed Hale. Sr. 2012

Earl Foreman

COACHES 2011 Keith Tozer

2012

Ron Newman

PLAYERS

2011 Tatu 2012

Hector Marinaro Steve Zungul

10+ CLUBS

Albuquerque Geckos*, 2002

Austin Lone Stars*, 2002 Boston Renegades, 2005 Bradenton Academics, 2007 Brooklyn Knights, 2008 BYU Cougars, 2012 Cape Cod Crusaders, 2003 Carolina Dynamo*, 2002 Cascade Surge, 2004 Central Florida Kraze, 2008 Charleston Battery, 2002 Charlotte Eagles, 2002 Charlotte Lady Eagles, 2009 Chicago Fire PDL, 2010 Cocoa Expos, 2002 Connecticut Wolves, 2002 Des Moines Menace, 2003 DFW Tornados*, 2002 El Paso Patriots*, 2002 Fort Collins Force, 2006 Fresno Fuego, 2012 Hampton Roads Piranhas, 2004 Indiana Invaders, 2007 Kalamazoo Kingdom, 2005 Kansas City Brass, 2007 Long Island Lady Riders, 2004 Long Island Rough Riders, 2003 Michigan Bucks, 2005 Minnesota Thunder, 2003 Montreal Impact, 2003 Nashville Metros*, 2002 New Hampshire Phantoms, 2005 New Jersey Wildcats, 2005 New York Magic, 2006

Northern Virginia Majestics, 2008 Northern Virginia Royals, 2007 Ocean City*, 2006 Orange County Blue Star, 2010 Ottawa Fury, 2009 Pittsburgh Riverhounds, 2010

Reading Rage, 2005

Rhode Island Stingrays, 2004 Richmond Kickers, 2002 Rochester Raging Rhinos, 2005 Rochester Rhinos Women*, 2005

Seattle Sounders, 2003 Seattle Sounders Women, 2010 Southern California Seahorses, 2010 Spokane Shadow, 2004

Thunder Bay Chill, 2009 Toronto Lynx, 2006 Vancouver Whitecaps*, 2002 Vancouver Whitecaps Women, 2010 Vermont Voltage, 2007

West Michigan Edge*, 2004 Westchester Flames, 2008 Western Mass Pioneers, 2007 West Virginia Chaos, 2012 Wilmington Hammerheads, 2005

* Most current name of franchise

Yakima Reds. 2004

2012 USL PRO HONORS

Scoring Champion Dennis Chin, Orlando City

Goal Scoring Champion Dennis Chin, Orlando City

Assist Champion JC Banks, Rochester Rhinos

GAA Champion Miguel Gallardo

Most Valuable Player Kevin Molino, Orlando City

Rookie of the Year

Jose Cuevas, Charleston Battery

Coach of the Year

Adrian Heath, Orlando City

Defender of the Year Troy Roberts, Rochester Rhinos

Goalkeeper of the Year Kristian Nicht, Rochester Rhinos

Rank	Name	Team	Games	Points
1.	Dennis Chin	Orlando	24	24
2.	Corey Hertzog	Wilmington	17	23
3.	NIcki Paterson	Charleston	24	22
4.	Matt Luzunaris	Orlando	18	20
5.	JC Banks	Rochester	22	18
	Jose Cuevas	Charleston	22	18
7.	Lucky Mkosana	Harrisburg	16	16
	Andriy Budnyy	Wilmington	19	16
9.	Chris Agorsor	Richmond	21	15
10.	Bright Dike	Los Angeles	10	14
	Matt Kassel	Pittsburgh	18	14
12.	Darryl Roberts	Charlotte	17	13
	Yann Ekra	Harrisburg	21	13
	Andrew Hoxie	Rochester	21	13
	Kevin Molino	Orlando	23	13
	Jamie Watson	Orlando	23	13
	Bryce Taylor	Wilmington	24	13
18.	Dáne Kelly	Charleston	17	12
	Jorge Herrera	Charlotte	18	12
	Matt Delicate	Richmond	19	12

2012 Goal Scoring Leaders

2012 Scoring Leaders

Rank	Name	Team	Games	Goals
1.	Dennis Chin	Orlando	24	11
2. 3.	Nicki Paterson	Charleston	24	10
3.	Corey Hertzog	Wilmington	17	9
	Matt Luzunaris	Orlando	18	9
5.	Andriy Budnyy	Wilmington	19	8
6.	Lucký Mkosána	Harrisburg	16	7
	Jose Cuevas	Charleston	22	7
8.	Bright Dike	Los Angeles	10	6
	Darryl Roberts	Charlotte	17	6
	Matt Kassell	Pittsburgh	18 6	

2012 Assist Leaders

Rank	Name	Team	Games	Assists
1.	JC Banks	Rochester	22	8
2.	Kevin Molino	Orlando	23	7
3.	Corey Hertzog	Wilmington	17	5
4.	Sallieu Bundu	Charleston	16	4
	Sainey Touray	Harrisburg	18	4
	Tony Donatelli	Charleston	20	4
	Luke Boden	Orlando	21	4
	Jose Cuevas	Charleston	22	4
	Mauricio Salles	Charlotte	22	4
	Jason Pelletier	Harrisburg	23	4

2012 GAA Leaders

Rank	Name	Team	Games	GAA
1.	Miguel Gallardo	Orlando	21	0.780
2.	Kristian Nicht	Rochester	22	0.909
3.	Eric Reed	Charlotte	20	1.000
	Andrew Dykstra	Charleston	19	1.000
5.	Ronnie Pascale	Richmond	24	1.128
6.	Matt Williams	Dayton	24	1.215
7.	Nick Noble	Harrisburg	24	1.273
8.	Alex Horwath	Wilmington	22	1.333
9.	Hunter Gilstrap	Pittsburgh	22	1.590
10.	Molvin James	Antigua	16	2.342
		-		

^{*}Minimum 1200 minutes played

2012 USL PRO STANDINGS

Team	GP	w	L	т	GF	GA	GD	Pts
Orlando	24	17	1	6	50	18	+32	57
Rochester	24	12	7	5	27	23	+4	41
Charleston	24	12	10	2	36	26	+10	38
Richmond	24	11	8	5	31	27	+4	38
Wilmington	24	10	7	7	34	32	+2	37
Harrisburg	24	10	7	7	34	29	+5	37
Charlotte	24	11	10	3	34	26	+8	36
Los Angeles	24	9	12	3	26	29	-3	30
Dayton	24	4	10	10	20	29	-9	22
Pittsburgh	24	4	15	5	20	39	-19	17
Antigua	24	5	18	1	16	50	-34	16

^{*} received one point deduction for use of inelegible player

2012 USL PRO PLAYOFFS

Quarterfinals

Charleston 2, Harrisburg 1 Wilmington 3, Richmond 2

Semifinals

Charleston 1, Rochester 1 (Charleston won 4-3 in penalty shootout) Wilmington 4, Orlando 3

Final

Charleston 1, Wilmington 0

USL PRO ALL-LEAGUE TEAMS

2012 All League First Team

GK Kristian Nicht Rochester П Josh Rife Charlotte П Troy Roberts Rochester П Rob Valentino Orlando City П William Yomby Richmond J.C. Banks MF Rochester ME Kevin Molino Orlando City Nicki Paterson ME Charleston Orlando City Dennis Chin Charlesto Jose Cuevas Wilmington Corey Hertzog

2012 All League Second Team

GK Miguel Gallardo Orlando City D Kieron Bernard Orlando City П Erlys Garcia Los Angeles П Quentin Griffith Antigua Orlando City П Jerome Mechack MF Joel DeLass Davton ME Matt Kassel Pittsburgh MF Bryce Taylor Wilmington F Bright Dike Los Angeles F Orlando City Matt Luzunaris Lucky Mkosana Harrisburg

2011 USL PRO HONORS

Scoring Champion

Jhonny Arteaga, F.C. New York

Goal Scoring Champion

Jhonny Arteaga, F.C. New York

Assist Champion

Tadeu Terra, F.C. New York

GAA Champion Miguel Gallardo, Orlando City

Most Valuable Player Lawrence Olum, Orlando City

Rookie of the Year

Luke Mulholland, Wilmington Hammerheads

Coach of the Year

Adrian Heath, Orlando City

Defender of the Year Rob Valentino, Orlando City

Goalkeeper of the Year Miguel Gallardo, Orlando City

2011 USL PRO STANDINGS

American Division	GP	w	L	Т	GF	GA	Pts
Orlando City	24	15	3	6	36	16	51
Wilmington Hammerheads	24	14	7	3	42	30	45
Richmond Kickers	24	12	7	5	35	21	41
Charleston Battery	24	10	9	5	24	25	35
Charlotte Eagles	24	9	9	6	32	29	33
Antigua Barracuda	24	9	13	2	32	32	29
National Division	GP	w	L	Т	GF	GA	Pts
National Division Rochester Rhinos	GP 24	W	L	T 4	GF 31	GA 23	Pts 40
			8 7	T 4 7			
Rochester Rhinos Harrisburg City Islanders Los Angeles Blues	24	12 10 8			31	23	40
Rochester Rhinos Harrisburg City Islanders Los Angeles Blues Pittsburgh Riverhounds	24 24	12 10	7	7 9 6	31 37	23 30	40 37 33 27
Rochester Rhinos Harrisburg City Islanders Los Angeles Blues	24 24 24	12 10 8	7	7	31 37 34	23 30 29	40 37 33
Rochester Rhinos Harrisburg City Islanders Los Angeles Blues Pittsburgh Riverhounds	24 24 24 24	12 10 8 7	7 7 11	7 9 6	31 37 34 23	23 30 29 32	40 37 33 27

^{*} received one point deduction for use of inelegible player

2011 USL PRO PLAYOFFS

American Division Semifinals

Orlando City 3, Charleston Battery 1 Richmond Kickers 0, Wilmington Hammerheads 0 Richmond wins in penalty shootout 5-4

National Division Semifinals

Rochester Rhinos 4, Pittsburgh Riverhounds 0 Harrisburg City Islanders 3, Los Angeles Blues 2

American Division Final

Orlando City 3, Richmond Kickers 0

National Division Final

Harrisburg City Islanders 2, Rochester Rhinos 1

USL PRO Championship

Orlando City 2, Harrisburg City Islanders 2 Orlando City wins in penalty shootout 3-2

2011 Scoring Leaders

2011 Scoring Leaders								
Rank	Points	GP	Player Name	Team				
1	27	21	Jhonny Arteaga	New York				
2	23	23	Luke Mulholland	Wilmington				
	23	24	Matthew Delicate	Richmond				
4	22	20	Andriy Budnyy	Wilmington				
5	21	24	Jose Ángulo	Harrisburg				
4 5 6	20	21	Jainey Touray	Harrisburg				
7	19	17	Jamie Watson	Orlando				
8	18	22	Maxwell Griffin	Orlando				
9	17	19	Chris Banks	Wilmington				
10	16	13	Cesar Rivera	Los Angeles				
	16	23	George Davis IV	Dayton				
	16	23	Andrew Welker	Harrisburg				
	16	24	Nicholas Paterson	Charleston				
14	15	22	Salieu Bundu	Charlotte				
	15	24	Jorge Herrera	Charlotte				
16	13	24	Darren Toby	Charlotte				
17	12	21	Jason Yeisley	Pittsburgh				
	12	22	Andrew Hoxie	Rochester				
	12	23	Jeremy Deighton	Pittsburgh				

2011 Goal Scoring Leaders

Rank	Goals	GP	Player Name	Team			
1	13	21	Jhonny Arteaga	New York			
2	10	24	Matthew Delicate	Richmond			
3	9	22	Maxwell Griffin	Orlando			
	9	23	Luke Mulholland	Wilmington			
	9	24	Jose Angulo	Harrisburg			
6	8	17	Jamie Watson	Orlando			
	8	20	Andriy Budnyy	Wilmington			
	8	23	Andrew Welker	Harrisburg			
9	7	19	Chris Banks	Wilmington			
	7	21	Sainey Touray	Harrisburg			
	7	23	Salieu Bundu	Charlotte			
	7	23	George Davis	Dayton			

2011 Assist Leaders

2011	ASSIST L	eade	rs	
Rank	Assists	GP	Player Name	Team
1	8	20	Tadeu Terra	New York
2	7	24	Jorge Herrera	Charlotte
3	6	20	Andriy Budnyy	Wilmington
	6 6 5	21	Sainey Touray	Harrisburg
5 6	5	23	Luke Mulholland	Wilmington
6	4	13	Cesar Rivera	Los Angeles
	4	15	Quinton Griffith	Antigua
	4	16	Brian Ombiji	Harrisburg
	4	18	Akeem Priestley	Los Angeles
	4	20	Tom Parratt	Wilmington
	4	21	J.T. Noone	Harrisburg
	4	23	Stanley Nyazamba	Richmond
	4	23	Tony Donátelli	Rochester
	4	24	Sascha Goerres	Richmond
	4	24	Jimmy Banks	Rochester
	4	24	Nicholas Paterson	Charleston
	4	24	Thomas Grav	Pittsburgh

2011 GAA Leaders

o, .,o			
GAAs	GP	Player Name	Team
0.681	21	Miguel Gallardo	Orlando
0.846	11	Andrew Dykstra	Charleston
0.913	23	Ronnie Pascale	Richmond
0.956	23	Neal Kitson	Rochester
1.166	18	Brock Duckworth	Wilmington
1.200	20	Oscar Dautt	Los Angeles
1.208	24	Eric Reed	Charlotte
1.210	19	Keita De Castro	Antigua
1.300	20	Chase Harrison	Harrisburg
1.304	12	Hunter Gilstrap	Pittsburgh
	0.681 0.846 0.913 0.956 1.166 1.200 1.208 1.210 1.300	0.681 21 0.846 11 0.913 23 0.956 23 1.166 18 1.200 20 1.208 24 1.210 19 1.300 20	0.681 21 Miguel Gallardo 0.846 11 Andrew Dykstra 0.913 23 Ronnie Pascale 0.956 23 Neal Kitson 1.166 18 Brock Duckworth 1.200 20 Oscar Dautt 1.208 24 Eric Reed 1.210 19 Keita De Castro Chase Harrison

^{*}Minimum 1200 minutes played

<u>USL PRO ALL-LEAGUE TEAMS</u>

2011 All League First Team

GK - Miguel Gallardo, Orlando City

D – Nelson Akwari, Los Angeles Blues D – Gareth Evans, Wilmington Hammerheads

D – Rob Valentino, Orlando City

D – William Yomby, Richmond Kickers

MF – Yordany Alvarez, Orlando City MF – Jorge Herrera, Charlotte Eagles

MF – Luke Mulholland, Wilmington

Hammerheads

F – Jhonny Arteaga, F.C. New York F – Matt Delicâte, Richmond Kickers

F – Maxwell Griffin, Orlando City

2011 All-League Second Team

GK – Neal Kitson, Rochester Rhinos

D – George Dublin, Antigua Barracuda

D - Colin Falvey, Charleston Battery

D - Kyle Hoffer, F.C. New York

D – Troy Roberts, Rochester Rhinos MF – Lewis Neal, Orlando City

MF – Lawson Robinson, Antigua Barracuda

MF – Jamie Watson, Orlando City

F – Jose Angulo, Harrisburg City Islanders F – George Davis IV, Dayton Dutch Lions

F – Jason Yeisley, Pittsburgh Riverhounds

Team	GP	w	L	т	GF	GA	GD	Pts
Carolina Railhawks	30	13	9	8	44	32	+12	47
Vancouver Whitecaps	30	10	5	15	32	22	+10	45
Montreal Impact	30	12	11	7	36	30	+6	43
Miami FC	30	7	11	12	37	49	-12	33
AC St. Louis	30	7	15	6	32	48	-16	29
Crystal Palace Baltimore	30	6	18	6	24	55	-31	24
Team	GP	w	L	т	GF	GA	GD	Pts
Rochester Rhinos	30	16	8	6	38	24	+14	54
Austin Aztex	30	15	7	8	53	40	+13	53
Portland Timbers	30	13	7	10	34	23	+11	49
NSC Minnesota Stars	30	11	12	7	32	36	-4	40
Puerto Rico Islanders	30	9	11	10	37	35	+2	37
FC Tampa Bay 1991 APSL Honors	30	7	12	11	41	46	-5	32

PLAYOFFS

Quarterfinals

Minnesota 0, Carolina 0 Carolina 4, Minnesota 0 (Carolina wins 4-0 on aggregate)

Montreal 2, Austin 0 Montreal 3, Austin 2 (Montreal wins 5-3 on aggregate)

Vancouver 2, Portland 0 Portland 1, Vancouver 0 (Vancouver wins 2-1 on aggregate)

Puerto Rico 2, Rochester 0 Rochester 2, Puerto Rico 1 (Puerto Rico wins 3-2 on aggregate)

Semifinals

Montreal 1, Carolina 0 Carolina 2, Montreal 0 (Carolina wins 2-1 on aggregate)

Puerto Rico 0, Vancouver 0 Puerto Rico 2, Vancouver 0 (Puerto Rico wins 2-0 on aggregate)

Final

Puerto Rico 2, Carolina 0 Carolina 1, Puerto Rico 1 (Puerto Rico wins 3-1 on aggregate)



Puerto Rico

Portland Montreal Minnesota

Vancouver Charleston

Vancouver Portland
Puerto Rico
Portland
Portland

ortland

2009 USL First Division Honors

MVP MVP: Scoring Champion: Goal Scoring Champion: Assist Leaders:

GAA Champion: Rookie of the Year: Goalkeeper of the Year: Defender of the Year: Coach of the Year: Executive of the Year: Organization of the Year:

2008 USL First Division Honors

MVP MVP: Scoring Champion: Goal Scoring Champion: Assist Leader: GAA Champion: ASSIST Leader:
GAA Champion:
Rookie of the Year:
Goalkeeper of the Year:
Defender of the Year:
Coach of the Year:
Executive of the Year:
Organization of the Yea

Joey Gjertsen Alex Afonso Alex Afonso Jonathan Steele Matt Jordan Osvaldo Alonso Bill Gaudette Cristian Arrieta Colin Clarke Andrew Bell

2007 USL First Division Honors

Scoring Champion: Goal Scoring Champions:

MVP:

Assist Leader:
GAA Champion:
Rookie of the Year:
Goalkeeper of the Year:
Defender of the Year:
Coach of the Year:
Executive of the Year:
Organization of the Year:

2006 USL First Division Honors Greg Sutton
Romario
Cam Weaver
Romario
Cam Weaver
Zinho
Greg Sutton
Cam Weaver
Gabriel Gervais
Mike Anhaeuser
Matthew Ford

MVP: Scoring Champions:

Goal Scoring Champions: Assist Leader: Goalkeeper of the Year: Rookie of the Year: Defender of the Year: Coach of the Year: Executive of the Year: Organization of the Year:

2005 USL First Division Honors

2005 USL First Division H MVP: Scoring Champion: Goal Scoring Champion: Assist Leader: Goalkeeper of the Year: Rookie of the Year: Defender of the Year: Coach of the Year: Executive of the Year: Organization of the Year:

2004 A-League Honors MVP: Scoring Champion: Goal Scoring Champions:

Assist Leader: Goalkeeper of the Year: Rookie of the Year: Defender of the Year: Coach of the Year: Executive of the Year: Organization of the Year:

2003 A-League Honors

MVP: Scoring Champion: Goal Scoring Champion: Assist Leader:

Goalkeeper of the Year: Rookie of the Year: Defender of the Year: Coach of the Year: Executive of the Year: Organization of the Year:

2002 A-League Honors

MVP: Scoring Champion: Goal Scoring Champion:

Assist Leader:

Goalkeeper of the Year: Rookie of the Year: Defender of the Year: Young Defensive PoY: Young Offensive PoY: Coach of the Year: Executive of the Year: Organization of the Year:

Ricardo Sanche: Wes Knight Dusty Hudock Marcus Haber Steve Cronin Cristian Arrieta Gavin Wilkinson Merrit Paulson

Cristian Arrieta Mandjou Keita Charles Gbeke Ricardo Sanchez

Vancouver Miami Miami Puerto Rico Montreal Charleston Puerto Rico Puerto Rico Puerto Rico Puerto Rico Charleston Puerto Rico

Sebastien Le Toux Dan Antoniuk Sebastien Le Toux Charles Gbeke Seattle Seattle Atlanta Seattle Montreal Charles Guere Dan Antoniuk Josh Wicks Jay Needham Josh Wicks David Hayes Gavin Wilkinson Bart Wiley Atlanta Portland
Puerto Rico
Portland
Atlanta
Portland Seattle Charleston

> Montreal Miami Seattle Miami Seattle Miami Montreal

Seattle Montreal Charleston Rochester Jason Jordan Jason Jordan Jason Jordan Hugo Alcaraz-Cuellar Greg Sutton Dan Kennedy Taylor Graham Nick De Santis Paul Sterbenz

Vancouver Vancouver Portland Montreal Puerto Rico Seattle Montreal Richmond Rochester

Montreal

Portland

Montreal Portland Montreal Portland

Portland

Virginia Beach Virginia Beach Portland

Greg Sutton
Dante Washington
Dante Washington
Alan Gordon
Hugo Alcarez-Cuellar
Greg Sutton
Alan Gordon
Gabe Gervais
Bobby Howe
Jim Taylor

Thiago Martins Thiago Martins Thiago Martins Greg Howes Ricardo Villar Greg Sutton David Testo Gabe Gervais Bob Lilley Adrien Hanauer Pittsburah Pittsburgh Pittsburgh Milwaukee Pittsburgh Montreal Richmond Montreal Montreal Seattle Minnesota

Leighton O'Brien McKinley Tennyson Fadi Afash McKinley Tennyson Eduardo Sebrango John Menyongar Leighton O'Brien Dusty Hudock Niki Budalic Mark Watson Destin Makumbu McKinley Tennyson Brian Schmetzer Jim Froslid

Seattle Portland Portland Portland Montreal Minnesota Seattle Charleston Toronto Charleston Milwaukee Portland Seattle Minnesota Charleston

2001 A-League Honors

MVP: Scoring Champion: Goal Scoring Champion: Assist Leader: GAA Champion: Goalkeeper of the Year: Rookie of the Year: Defender of the Year: Coach of the Year: Executive of the Year: Organization of the Year:

2000 A-League Honors MVP:

Scoring Champion: Goal Scoring Champion:

Assist Leader: Goalkeeper of the Year: Rookie of the Year: Defender of the Year: Coach of the Year: Executive of the Year: Organization of the Year:

1999 A-League Honors

MVP: Scoring Champion: Goal Scoring Champion: Assist Leader Assist Leader:
Goalkeeper of the Year:
Rookie of the Year:
Defender of the Year:
Coach of the Year:
Executive of the Year:
Organization of the Year:
USL Progress Award:

1998 A-League Honors

MVP: Scoring Champion: Goal Scoring Champion: Assist Leader: Goalkeeper of the Year: Rookie of the Year: Defender of the Year: Defender of the Year: Coach of the Year:

1997 A-League Honors

MVP: MVP: Scoring Champion: Goal Scoring Champion: Assist Leader: Goalkeeper of the Year: Rookie of the Year: Coach of the Year:

1996 APSL Honors

MVP: MVP: Scoring Champion: Goal Scoring Champion: Assist Leader:

Goalkeeper of the Year: Rookie of the Year: Coach of the Year:

1995 APSL Honors

MVP: MVP: Scoring Champion: Goal Scoring Champion: Assist Leader:

Goalkeeper of the Year: Rookie of the Year: Defender of the Year: Referee of the Year: Coach of the Year:

1994 APSL Honors MVP: Scoring Champion:

Goal Scoring Champion: Assist Leader: Goalkeeper of the Year: Rookie of the Year: Coach of the Year:

1993 APSL Honors

MVP: Scoring Champion: Goal Scoring Champion: Assist Leader: Goalkeeper of the Year: Rookie of the Year: Coach of the Year:

1992 APSL Honors

MVP: Scoring Champion:
Goal Scoring Champion:
Assist Leader:
Goalkeeper of the Year:
Rookie of the Year:
Coach of the Year:
1991 APSL Honors

Paul Conway Paul Conway, 47 Paul Conway, 27 Jaymie Baylle, 11 Jon Busch, 0.60 Jon Busch Robbie Aristidemo Rick Titus Dale Mitchell Chris Economides

Digital Takawira Digital Takawira, 42 Paul Conway, 42 Paul Conway, 17 Greg Howes, 17 John Menyongar, 17 Temoc Suarez, 11 Scott Vallow Greg Howes Scott Cannon Neil Megson Bob Lenarduzzi

John Swallen Niali Thompson, 47 Mark Baena, 20 Niali Thompson, 20 John Sulentic, 19 John Swallen Greg Simmonds Scott Schweitzer Paul Riley Bill Manning

Mark Baena Mark Baena, 51 Mark Baena, 24 John Ball, 15 Pat Onstad Mike Burke Scott Schweitzer Pat Ercoli

Doug Miller Doug Miller, 51 Doug Miller, 18 Garret Kusch, 10 Dusty Hudock Stern John

Wolde Harris, 42 Doug Miller, 18 Wolde Harris, 8 Casten Siersbaek, 8 Paulo Ceccarelli Wolde Harris Lorne Donaldson

Peter Hattrup, 30 Peter Hattrup, 30 Peter Hattrup, 11 Peter Hattrup, 8 Paul Dougherty, 8 Marcus Hahnemann Giuliano Oliviero John Doyle Esfandiar Baharmast Alan Hinton

Paulinho Paulinho, 27 Paul Wright, 27 Paul Wright, 12 Shawn Medved, 11 Marcus Hahnemann Jason Dunn Alan Hinton

Paulinho Paulinho, 37 Paulinho, 15 Hector Marinaro, 12 Jim St. Andre Jason Devos Ken Fogarty

Taifour Diane Jean Harbor, 30 Jean Harbor, 13 Ralph Black, 8 Mark Dodd Taifour Diane Ricky Hill

Charleston Charleston Charleston Nashville Hershey Hershey Toronto Vancouver Vancouver Rochester

Milwaukee Milwaukee Milwaukee Charleston Charleston Seattle Minnesota Charleston Rochester Seattle Richmond Seattle Vancouver Richmond

Minnesota Vancouver Seattle Vancouver Vancouver Minnesota Hershey Rochester Long Island Minnesota Pittsburgh Atlanta

Seattle Seattle Seattle Seattle Staten Island Rochester

Charleston Rochester Rochester Rochester Rochester Rochester Vancouve Seattle New Orleans

Colorado Colorado Rochester Colorado Colorado Montreal Colorado Colorado

Seattle Seattle Seattle Seattle Montreal Seattle Vancouver Atlanta

Seattle

Los Angeles Los Angeles Los Angeles Los Angeles Seattle Seattle Seattle Seattle

Los Angeles Los Angeles Los Angeles Toronto Colorado Montreal Tampa Bay

Colorado Tampa Bay Tampa Bay Tampa Bay Colorado Colorado Tampa Bay

MVP MVP: Scoring Champion: Goal Scoring Champion: Assist Leader: Goalkeeper of the Year: Rookie of the Year: Coach of the Year:

MVP-

Jean Harbor Jean Harbor, 45 Jean Harbor, 45 Jean Harbor, 17 Jean Harbor, 11 Mark Dougherty Ezekiel Doe Gary Hindley 1990 ASI Conference Honors Phillip Gyau Mike Masters, 32 Mike Masters, 14 David Byrne, 10 Dale Caya Steve Pittman Thomas Rongen

Maryland Maryland Maryland Maryland S.F. Bay Colorado

Maryland

Maryland Albany Albany Tampa Bay Penn-Jerséy Fort Lauderdale

Colorado

Seattle Seattle Portland

1989 WSL Honors MVP: Scoring Champion: Goal Scoring Champion: Assist Leader: Goalkeeper of the Year:

1988 WSL Honors MVP: Scoring Champion: Goal Scoring Champion: Assist Leader:

Goalkeeper of the Year:

Kasey Keller Jerome Watson, 27 Steve Corpening, 11 Jerome Watson, 7 Kasey Keller

Marcelo Balboa Scott Benedetti, 16 Scott Benedetti, 8 Justin Fashanu, 4 Eddie Henderson, 4 Jeff Koch

Portland San Diego San Francisco San Diego Portland

San Diego F.C. Portland F.C. Portland Los Angeles Seattle Seattle

1990 WSL Conference Honors

MVP:

Scoring Champion:
Goal Scoring Champion:
Assist Leader:
Goalkeeper of the Year:
Rookie of the Year:
Coach of the Year:

MVP: Scoring Champion: Goal Scoring Champion: Assist Leader: Goalkeeper of the Year:

Mark Dodd Chance Fry, 39 Chance Fry, 17 John Bain, 10 Mark Dodd

USL FIRST DIVISION ALL-LEAGUE TEAMS

2009 All League First Team Portland Charleston Puerto Rico Charleston Portland Steve Cronin GDDDDDMMMFFF Nelson Akwari Cristian Arrieta Matt Bobo David Hayes Daniel Paladini Carolina Portland Minnesota Daniel Paladini Ryan Pore Ricardo Sanchez Charles Gbeke Mandjou Keita Johnny Menyongar Vancouver Portland Rochester

2009 All League Second Team Bill Gaudette
Stephen deRoux
Cameron Knowles
John Krause
Mark Schulte
Martin Nash
Lawrence Olum
Jonathan Steele
David Testo
Marlon James
Eddie, Johnson Puerto Rico Montreal Portland Puerto Rico Carolina Vancouver Minnesota Puerto Rico Montreal Vancouver Eddie Johnson Austin

2008 All League First Team

Bill Gaudette Puerto Rico Puerto Rico GDDDDDMMMMFF Cristian Arrieta Taylor Graham David Hayes Nevio Pizzolitto Seattle Atlanta Montreal Charleston Minnesota Osvaldo Alonso Stephen deRoux Martin Nash Jonathan Steele Alex Afonso Macoumba Kandji Vancouver Puerto Rico Miami Atlanta

2008 All League Second Team

Matt Jordan Montreal
Wesley Charles
Takashi Hirano Vancouve
Cameron Knowles
Scott Palguta Rocheste
Leonardo Di Lorenzo Montreal GDDDDDMMMMFF Vancouver Vancouver Portland Rochester Johnny Menyongar Ricardo Sanchez Matt Watson Sebastien Le Toux Rochester Minnesota Carolina Seattle Eduardo Sebrango Vancouver

2007 All League First Team

Josh Wicks
Gabriel Gervais
David Hayes
Cameron Knowles
Stephen Armstrong
Andrew Gregor
Martin Nash Portland GDDDMMM Montreal Atlanta Portland Charleston Portland Martin Nash Zinho Dan Antoniuk Vancouver MFFF Miami Atlanta Rochester Hamed Diallo Sebastien Le Toux Seattle

2007 All League Second Team Matt Jordan Montreal
Taylor Graham Seattle
Steve Klein Vancouver
Scot Thompson Marco Velez Puerto Rico
Leonardo Di Lorenzo Montreal
Brian Farber Minnesota G Kupono Low Carolina

M Johnny Menyongar F Charles Gbeke F Roger Levesque

2006 All League First Team

06 All League First 1
Greg Sutton
Gabriel Gervais
Geordie Lyali
Mauricio Segovia
Andrew Gregor
Ben Hollingsworth
Luke Kreamalmeyer
Zinho
Joey Gjertsen
Romario
Cam Weaver

2006 All League Second Team

Scott Vallow Kenney Bertz Matt Bobo GDDDDDMMMFFF Steve Klein Vancouver
Nevio Pizzolitto Montreal
Jeff Clarke Vancouver
Leonardo Di Lorenzo Montreal Rodrigo Rios Gavin Glinton Alen Marcina Greg Simmonds

2005 All League First Team US AII League First Team
Greg Sutton Montreal
Gabe Gervais Montreal
Taylor Graham Seattle
Scot Thompson Portland
Mugo Alcaraz-Cuellar Portland
Mauro Biello Montreal
Tseve Vieln Kontreal
Fabian Dawkins Atlanta
Jason Jordan Ancouver
Mauricio Salles Puerto Ricc

105 All League Secor Preston Burpo Ben Hollingsworth Peter Luzak Nevio Pizzolitto Darren Caskey Jeff Matteo Rodrigo Rios Petter Villegas Dan Antoniuk Johnny Menyongar Melvin Tarley GDDDMMMMFFF

GDDDMMMMFFF Peter Luzak Mauro Biello Sandro Grande
Sandro Grande
Alex Pineda-Chacon
Johnny Torres
Byron Alvarez
Alan Gordon
Wontreal
Atlanta
Milwaukee
Portland
Portland Dante Washington

Gabriel Gervais

2004 All A-League Second Team GDDD

Joe Warren Craig Demmin Nevio Pizzolitto Mark Watson

Rochester

Montreal Montreal Vancouver Puerto Rico Seattle Charleston Portland Miami Vancouver Miami

Seattle

Rochester Rochester Atlanta Atlanta Charleston Puerto Rico Virginia Beach

Atlanta Vancouver Puerto Rico

2005 All League Second Team

Seattle Charleston Richmond Montreal Virginia Beach Minnesota Atlanta Puerto Rico Portland Minnesota Minnesota

2004 All A-League First Team Greg Sutton Dustin Branan

Montreal Minnesota Montreal Richmond Montreal Montreal Virginia Beach

Minnesota Rochester Montreal Charleston

M Hugo Alcarez-Cuellar Portland Justin Evans Alfredo Valente Richie Williams Mac Cozier Ali Gerba Greg Howes Charleston Vancouver Richmond Atlanta Toronto Milwaukee

2003 All A-League First Team Greg Sutton
Gabe Gervais
Danny Jackson
John Wilson
Roland Aguilera
Marco Ferruzzi
Andrew Gregor
Ricardo Villar
Thiago Martins
Doug Miller
Dante Washington Montrea GDDDM Montreal Seattle Charleston Virginia Beach Richmond Seattle Pittsburgh Pittshurgh Rochester Virginia Beach

2003 All A-League Second Team

03 All A-League Se Rich Cullen Scott Schweitzer Steve Shak Alan Woods Ted Chronopoulos Oliver Heald Ze Roberto David Testo Byron Alvarez Greg Howes Kevin Jeffrey Seattle Rochester Minnesota Charleston Charleston Vancouver Montreal Richmond Portland Milwaukee Richmond

2002 All A-League First Team

Dusty Hudock Gabriel Gervais Destin Makumbu Charleston Montreal Milwaukee Mark Watson Charleston Mark Watson Andrew Gregor Leighton O'Brien Brian Piesner Lenin Steenkamp Brian Ching Eduardo Sebrango Seattle Seattle M F F Rochester Seattle McKinley Tennyson Portland

2002 All A-League Second Team

OZ All A-League S Preston Burpo Craig Demmin Linval Dixon Mark Schulte Mauro Biello Luis DaGama Jose Gomez Steve Kindel Fadi Afash Josh Henderson John Menyongar Seattle Rochester Charleston Minnesota Montreal El Paso Charlotte Vancouver Portland Richmond Minnesota

2001 All A-League First Team

01 All A-League First
Jon Busch
Scott Schweitzer
Rick Titus
Gilbert Jean-Baptiste
Philipe Godoy
Stoian Mladenov
Leighton O'Brien
Ternoc Suarez
Paul Conway
Kevin Jeffrey
Dustin Swinghart GDDDMMMMFF Hershey Rochester Vancouver Charleston

Dustin Swinehart

Milwaukee Rochester Seattle Connecticut Charleston Richmond Charlotte

20	01 All A-League Seco	ond Team
G		Portland
	James Wall	Nashville
	Brent Sancho	Portland
D	Jason Annicchero	Atlanta
M	John Ball	Charleston
M		Rochester
M		Richmond
M	Steve Kindel	Vancouver
F	Jacob Fenger	Nashville
F	Digital Takawira	Milwaukee
F	Rodrigo Costa	Indiana

20	00 All A-League First	t Team
G	Scott Vallow	Rochester
Ď	Chris Fox	Richmond
5	Craig Demmin	Rochester
D M	Scoff Cannon	Richmond
D	Scott Schweitzer	Rochester
M	Brian Loftin	Milwaukee
M	Yari Allnutt	Rochester
M	Stoian Mladenov	Minnesota
F	Paul Conway	Charleston
F	Darren Sawátzky	Seattle
F	Digital Takawira	Milwaukee

2000 All A-League Second Team		
G	Theo Zagar	Toronto
D	Gilbert Jean-Baptiste	Charleston
D	Adrian Serioux '	Toronto
D	David Banks	San Diego
D	Rick Titus	Vancouver
M	Lenin Steenkamp	Rochester
M	Gerard Lucey '	Long Island
M	Martin Nash '	Rochester
F	Dwayne DeRosario	Richmond
F	John Menyongar	Minnesota
F	Grea Howes	Seattle

19	1999 All A-League First Team		
G	John Swallen	Minnesota	
D	Scott Schweitzer	Rochester	
D	Craig Demmin	Rochester	
D	Tenywa Bonseu	Pittsburgh	
Ď		Minnesota	
M		San Diego	
M	Mac Cozier	Jacksonville	
M	Mauro Biello	Rochester	
F	Mark Baena	Seattle	
	Ernest Inneh	Staten Island	
F	Niall Thompson	Vancouver	

	Pat Onstad	Rochester	
D	Jose Vasquez	Orange Cour	
D	John Coughlin	Minnesota	
D	Gilbert Jean-Baptiste	Charleston	
M	Ian Russell .	Seattle	
M	John Sulentic	Vancouver	
M	Marvin Oliver	Staten Island	
F	Jamel Mitchell	Hershey	
F F F	Paul Conway	Charleston	
F	Darko Kolic *	Long Island	
_	Opandi Lowe	Dichmond	

1998 All A-League First Team		
G Pat Onstad D Scott Schweitzer D Gabe Eastman D Craig Demmin M Yari Allnutt M John Ball M Mauro Biello M Lee Tschantret F Arnos Magee Darren Tilley F Mark Baena	Rochester Rochester Nashville Rochester Rochester Staten Island Montreal Hershey Minnesota Rochester Seattle	

1998 All A-League Second Team		
G	Joe Cannon	San Diego
Ď	Carl Fletcher	Montreal
D M M M M F F	Steve MacDonald	Vancouver
D	Omid Namazi	Staten Island
М	Kevin Anderson	Minnesota
М	Jason Cairns	Cincinnati
М	Antonio Robles	San Diego
М	Kirk Wilson	El Paso
F	Gary Glasgow	New Orleans
F	Mike Burke	Charleston
F	Josh Wolfe	US Pro-40

19	1997 All A-League First Team		
GDDDDMMMFF	Dusty Hudock John Limniatis Scott Schweitzer Mark Watson Travis Rinker Yari Allnutt Mauro Biello Garret Kusch Mark Baena Doug Miller	Seattle Montreal Carolina Seattle Long Island Carolina Montreal Vancouver California Rochester	
F	Stern John	New Orlea	

1997 All A-League Second Team		
GDDDDMMMFFF	Paolo Ceccarelli Don Gramenz Robert Rosario Bill Sedgewick Dan Anguelov John Smith Nick DeSantis Domenic Mobilio Stever Patterson Darren Tilley Mike Gailey	Montreal Minnesota Carolina Montreal Richmond Nashville Montreal Vancouver Colorado Montreal Seattle

19	1996 All A-League Team		
D M M M	Carlos Llamosa John Limniatis Rene Rivas Wade Webber	Montreal New York Montreal Rochester Seattle Montreal Colorado Vancouver Colorado Rochester Vancouver	

1995 All A-League Team		
G	Marcus Hahnemann	Seattle
Ď	Dan Calichman	New York
Ď	John Doyle	Atlanta
D	Robin Fraser	Colorado
Ď M	Steve Trittschuh	Montreal
M	Geoff Aunger	Vancouve
M	Paul Dougherty	Montreal
M	Peter Hattrup	Seattle
M	Giuliano Oliviero	Vancouve
F	Lloyd Barker	Montreal
F	Lloyd Barker Staale Soebye	Atlanta

G	Marcus Hahnemann	Seattle
D	Robin Fraser	Colorado
D	Robin Fraser Neil Megson Danny Pena Steve Trittschuh Ted Eck	Seattle
D	Danny Pena	Los Angeles
D	Steve Trittschuh	Fort Lauderdale
M	Ted Eck	Colorado
M	Shawn Medved	Seattle
M	Dale Mitchell	Vancouver
M	Paulinho Chance Fry Paul Wright	Los Angeles
F	Chance Fry	Seattle
F	Paul Wright	Los Angeles

19	1994 All A-League Second Team		
G	Pat Harrington	Montreal	
D	Jeff Agoos	Los Angeles	
D	Billy Crook	Seattle	
D	James Dunn	Seattle	
D	Robert Lipp Nick Dasovic	Colorado	
Μ	Nick Dasovic	Montreal	
	Jason Farrell	Seattle	
Μ	Dave Hoggan	Seattle	
Μ	Dominic Kinnear	Fort Lauderdal	
F	Jean Harbor	Montreal	
F	Jason Dunn	Spattle	

19	1993 All A-League First Team				
	Paul Dolan	Vancouver			
	Patrice Ferri	Montreal			
D	Robin Fraser	Colorado			
D	Danny Pena	Los Angeles			
Ď	Mark Watson	Vancouver			
M	Paul Dougherty	Tampa Bay			
M	Ted Eck	Colorado 1			
M	Ivor Evans	Vancouver			
M	Paulinho	Los Angeles			
Ë	Paul Wright	Los Angeles			
F	Taifour Diane	Colorado			

•	ranour Biano	00.0.00			
19	1993 All A-League Second Team				
G	lan Feuer	Los Angeles			
	Jason Devos	Montreal			
D	Steve MacDonald	Vancouver			
D		Colorado			
D	Mark Santel	Colorado			
M	Chad Ashton	Colorado			
M	Bryan Haynes	Colorado			
M	Piérre Morice	Tampa Bay			
M	Steve Trittschuh	Tampa Bay			
F	Domenic Mobilio	Vancouver			

F Hector Marinaro

19	1992 All A-League First Team					
	Steve Pittman Steve Trittschuh Ricky Hill Dominic Kinnear Jorge Salazar	Tampa Bay Colorado San Francisco Fort Lauderda Tampa Bay Tampa Bay San Francisco San Francisco Tampa Bay Colorado Tampa Bay				

1992 All A-League Second Team

3	Mark Dodd John Doyle Troy Edwards Derek Van Rheenan	Colorado
)	John Doyle	San Francisco
)	Trov Edwards	Fort Lauderdale
)	Derek Van Rheenan	San Francisco
)	Arturo Velazco	Miami
Л	Chad Ashton	Colorado
Л	Diego Mandagaran	Miami
Л	Kim Roentved	Colorado
-	Ezekiel Doe	Miami
-	Kim Roentved Ezekiel Doe Ted Eck	Colorado
	Peter Isaacs	San Francisco

G	Mark Dougherty	San Francisco
D	Marcelo Balboa	San Francisco
D	Troy Dayak	San Francisco
D	Danny Pena	San Francisco
D	Derek Van Rheenan	San Francisco
M	Ramiro Borja	Albany
M	Kevin Sloan	Marvland
M F F	Townsend Qin	San Francisco
F	Ezekiel Doe	Colorado
F	Jean Harbor	Maryland
F	Derek Sanderson	Fort Lauderdale

	o i Ali A-Lougue oc	cona ream
G	Scoop Stanisic	Albany
	Robin Fraser	Colorádo
	Paul Mariner	Albany
D	Jimmy McGeough	Albaný
D	Chris Reif	Maryland
M	Marcelo Carrera	Tampa Bay
M	Paul Dougherty	Fort Laudérdale
M	Dominic Kinnear	San Francisco
F	Chance Frv	San Francisco
F	Chance Fry Brian Haynes	Maryland
_	Malin Mandage	Albani

19	1990 All ASL Conf. First Team					
G	Dale Caya	Penn-Jersey				
D	Brian Ainschough	Penn-Jersey				
D	George Gelnovatch	Penn-Jersey				
D	Paul Mariner	Albany				
D	Steve Pittman	Fort Lauderdale				
M	Chico Borja	Albany				
M	Chico Borja David Byrne Marcelo Carrera	Tampa Bay				
М	Marcelo Carrera	Fort Laudérdale				
E	Dan Donigan	Penn-Jersey				
E	Dan Donigan Philip Gyau Jean Harbor	Maryland *				
F	Jean Harbor	Maryland				

19	1990 All ASL Conf. Second Team					
G	Arnie Mausser	Fort Lauderdal				
B	Jimmy McGeough	Fort Lauderdal				
K	Chris Reif	Maryland				
K	Thomas Rongen	Fort Lauderdal				
D	Dave Smyth Paul Dougherty	Albany Orlando				
M	Eric Eichmann	Fort Lauderdal				
	Pat O'Kelly	Penn-Jersey				
F	Mike Masters	Albany				
Ė	Bruce Murray	Washington S				
-	Druce Manay	vvasnington o				

199	0 All WSL Conf. Firs	t Team
GΙ	Mark Dodd	Colorado
D I	Marcelo Balboa	San Francisco
D,	John Doyle Robin Fraser	San Francisco
DΙ	Robin Fraser	Colorado
DΙ	Danny Pena	Los Angeles
M I	Danny Pena Dominic Kinnear	Los Angeles San Francisco
M I	Fran O'Brien	Seattle
M	George Pastor Chance Fry Mark Kerlin	Salt Lake
F (Chance Fry	Seattle
FI	Mark Kerlin	Arizona
	Tourne and Oin	Can Francisco

19	90 All WSL Conf. Se	cond Team
G	Anton Nistl	San Diego
D	Steve Eise	Colorado
D	Paul Krumpe	Santa Barbara
Ď	Derek Van Rheenan	
D	Wade Webber	Seattle
M	John Bain	Portland
М	Mike Fox	California
М	Jeff Rogers	Arizona
M	Dzung Tran	Salt Lake
F	Scott Benedetti	Portland
F	Paul Wright	San Diego

1989 ASL All-League Neil Cowley Winston DuBose Dehinde Akinlotan Ricardo Alonso GGDDDDDMMMMFFFFF Beilinde Akilioda Ricardo Alonso Eric Hawkes Ronald Simmons Steve Trittschuh Osvaldo Ardiles John Harkes Willington Ortiz Tab Ramos Paul Riley Chico Borja Michael Brady John Kerr Jr Steve Kinsley Steve Wegerle

Washington S Tampa Bay Boston ort Lauderdale Fort Lauderdale Maryland Washington D Tampa Bay Fort Lauderdale Albany Miami Miami New Jersey Albany Washington D Washington S Fort Lauderdale Tampa Bay

1989 All WSL First Team

Kasey Keller Marcelo Balboa John Doyle Cle Kooiman GDDDDDMM Mike Lapper John Bain Chris Henderson Dominic Kinnear MFFF Scott Benedetti Jeff Hooker Mark Kerlin

1989 All WSL Second Team Todd Elias Steve Boardman Troy Dayak Grant Gibbs GDDDDMMFFFF Arturo Velazco
Jim Gabarra
Jerome Watson
Steve Corpening
Brent Goulet Eddie Henderson Wesley Wade

Portland San Diego San Francisco California Los Angeles Portland Seattle San Francisco Portland Los Angeles Arizona

Arizona San Diego San Francisco Seattle San Diego Los Angeles San Diego San Francisco Seattle Seattle

1988 ASL All-League

Winston DuBose Alan Rough Brian Ainscough Troy Edwards Ross Irwin Ross Irwin Lou Karbiener George Lidster Sonny Askew Dirceu Guimaraes

Boston Orlando Washington S Washington S Miami Dirceu Guimarae Andy Harrison Ray Hudson Steve Powell Rob Ryerson Jorge Acosta Joaquin Canales Elvis Comrie Teofilo Cubillas Miami Albany Fort Lauderdale Albany Maryland New Jersey Washington D Maryland Fort Lauderdale MMMFFFFFF Steve Wegerle Tampa Bay

1988 All WSL First Team Portland San Diego Seattle Seattle Seattle San Diego San Jose Seattle Los Angeles San Jose Los Angeles Seattle

Todd Strobeck
Marcelo Balboa
Grant Gibbs
Jeff Stock
Arturo Velazco
Tomas Boy
Peter Hattrup
Billy Thompson
Abuelo Cruz
Justin Fashanu
Eddie Henderson

1988 All WSL Second Team

188 All WSL Secon
Bobby Ammann
Mario Gonzalez
Daryl Green
Danny Pena
Martin Vasquez
Chris Dangerfield
Dzung Tran
Jerome Watson
Scott Benedetti
Chance Fry
John Sissons GDDDDDMMMFFF John Sissons

Los Angeles
San Diego
Seattle
Los Angeles
California
San Jose
San Jose
San Diego
Portland
Seattle
San Diego

Tampa Bay Orlando New Jersey Miami

San Diego San Diego San Jose Seattle San Jose San Jose San Jose Seattle Portland

1987 All WSL First Team 87 All WSL First
Anton Nistl
Steve Boardman
Barney Boyce
Daryl Green
Robby Zipp
Jadir
George Pastor
Geoff Wall
Brent Goulet
Tim Martin
Joe Mihaljevic

San Jose San Jose 1987 All WSI Second Team G Mike Lane
D Marcelo Balboa
D Eric Barfield
D Arturo Velazco
D Chris Wentzien
M Steve Black Los Angeles Los Angeles San Diego Los Angeles San Diego San Jose San Diego Steve Black John Hamel California Portland Richard Torres Scott Benedetti John Gerard John Sissons San Diego

M F F F Los Angeles 1986 All WSL First Team 1986 All WSL First Team

G Lorenzo Caccialanza Hollywood
D Dale Ervine
D Paul Krumpe
D Hollywood
D Martin Vasquez
Hollywood
M Paul Caligiuri
M Dennis Gunnel
Hugo Perez
F Chance Fry
Left Hooker
F Mark Miller
F Orland

1986 All WSL Second Team 186 All WSL Second Todd Strobeck Mark Arquette Jens-Ole Knudsen Scott Murray Tim Schulz Drew Ferguson Doug Swanson Tim Bartro Robs Ongaro Robby Ryerson Dzung Tran Portland Hollywood Hollywood Hollywood Los Angeles Edmonton Hollywood Seattle Ongaro San Diego San Jose



2009 USL FIRST DIVISION STANDINGS

	Pts	GP	w	L	Т	GF	GA
Portland Timbers	58	30	16	4	10	45	19
Carolina RailHawks	55	30	16	7	7	43	19
Puerto Rico Islanders	53	30	15	7	8	44	31
Charleston Battery	53	30	14	5	11	33	21
Montreal Impact	43	30	12	11	7	32	31
Rochester Rhinos	43	30	11	9	10	34	32
Vancouver Whitecaps	42	30	11	10	9	42	36
Minnesota Thunder	31	30	7	13	10	39	44
Miami FC Blues	29	30	8	17	5	26	52
Austin Aztex (-2)*	21	30	5	17	8	28	51
Cleveland City Stars	19	30	4	19	7	22	52

^{*} received one point deduction for use of inelegible player

2009 FIRST DIVISION PLAYOFFS

Quarterfinals

September 24 & 27

Carolina 0 :: 1 Vancouver Vancouver 0 :: 0 Carolina Agg: Vancouver 1 :: 0 Carolina

Puerto Rico 1 :: 2 Rochester Rochester 1 :: 4 Puerto Rico Agg: Puerto Rico 5 :: 3 Rochester

Charleston 0 :: 2 Montreal Montreal 2 :: 1 Charleston Agg: Montreal 4 :: 1 Charleston

Semifinals

October 1 & 4

Portland 1 :: 2 Vancouver Vancouver 3 :: 3 Portland Agg: Vancouver 5 :: 4 Portland

Puerto Rico 1 :: 2 Montreal Montreal 2 :: 1 Puerto Rico Agg: Montreal 4 :: 2 Puerto Rico

USL First Division Championship

October 10 & 17

Montreal 3 :: 2 Vancouver Vancouver 1 :: 3 Montreal Agg: Montreal 6 :: 3 Vancouver

2009 Scoring Leaders

Rank	Points	GP	Player Name	Team
1	29	29	Keita, Mandjou	Portland
2	25	28	Arrieta, Cristian	Puerto Rico
	25	28	Gbeke, Charles	Vancouver
4	23	26	Menyongar, Johnny	Rochester
5	22	23	Pore, Ryan	Portland
	22	27	Sanchez, Ricardo	Minnesota
7	20	30	Haber, Marcus	Vancouver
8	18	17	James, Marlon	Vancouver
9	17	22	Addlery, Nicholas	Puerto Rico
	17	25	Brown, Roberto	Montreal
	17	27	Tarley, Melvin	Minnesota
12	16	12	Richardson, Gregory	Carolina
	16	17	Terminesi, Marco	Minnesota
14	14	16	Kabwe, Joseph	Carolina
	14	22	Johnson, Eddie	Austin
	14	25	Josten, George	Portland
	14	28	Paladini, Daniel	Carolina
	14	29	Patterson, Randi	Charleston
19	13	19	Bundu, Sallieu	Carolina
	13	28	Olum, Lawrence	Minnesota

2009	2009 Goal Scoring Leaders											
Rank	Goals	GP	Player Name	Team								
1	12	28	Gbeke, Charles	Vancouver								
2	11	26	Menyongar, Johnny	Rochester								
	11	29	Keita, Mandjou	Portland								
4	10	23	Pore, Ryan	Portland								
	10	28	Arrieta, Cristian	Puerto Rico								
6	9	17	James, Marlon	Vancouver								
7	8	22	Addlery, Nicholas	Puerto Rico								
	8	27	Tarley, Melvin	Minnesota								
	8	30	Haber, Marcus	Vancouver								
10	7		Two players tied									

2009 Assist Leaders

Rank	Assists	GP	Player Name	Team
1	8	27	Sanchez, Ricardo	Minnesota
	8	29	Knight, Wesley	Vancouver
3	7	29	Keita, Mandiou	Portland
4	6	25	Brown, Kyle	Austin
	6	28	Ball, John	Rochester
	6	28	Fitzpatrick, Tiger	Rochester
7	5		Five players tied	

21

2009	GAA LE	aders	5	
Rank	GAAs	GP	Player Name	Team
1	0.279	18	Hudock, Dustin	Charleston
2	0.533	15	Patterson, Caleb	Carolina
3	0.681	28	Cronin, Steve	Portland
4	0.733	15	Reed, Eric	Carolina
5	0.740	27	Gaudette, Bill	Puerto Rico
3	1.127	19	Vallow, Scott	Rochester
7	1.200	30	Nolly, Jay	Vancouver
	1.200	20	Jordan, Matthew	Montreal
9	1.535	29	Platter, Nicolas	Minnesota
10	1.555	14	Gallardo, Miguel	Austin

^{*}Minimum 1200 minutes played

2008 USL FIRST DIVISION STANDINGS

	Pts	GP	W	L	Т	GF	GA
Puerto Rico Islanders	54	30	15	6	9	43	23
Vancouver Whitecaps	53	30	15	7	8	34	28
Montreal Impact	42	30	12	12	6	33	28
Rochester Rhinos*	41	30	11	10	9	35	32
Charleston Battery	40	30	11	12	7	34	36
Seattle Sounders	40	30	10	10	10	37	36
Minnesota Thunder	39	30	10	11	9	40	38
Carolina RailHawks	37	30	9	11	10	34	43
Miami FC Blues	34	30	8	12	10	28	34
Atlanta Silverbacks	34	30	8	12	10	37	50
Portland Timbers	31	30	7	13	10	26	33

^{*} received one point deduction for use of inelegible player

2008 FIRST DIVISION PLAYOFFS

First Round

September 26 & 28

Charleston 0 :: 2 Rochester Rochester 0 :: 1 Charleston Agg: Rochester 2 :: 1 Charleston

Montreal 1 :: 2 Seattle Seattle 1 :: 3 Montreal Agg: Montreal 4 :: 3 Seattle Minnesota 0 :: 2 Vancouver Vancouver 3 :: 4 Minnesota Agg: Vancouver 5 :: 4 Minnesota

Semifinals

October 3 & 5

Puerto Rico 0 :: 2 Rochester Rochester 0 :: 2 Puerto Rico Agg: Puerto Rico 3 :: 2 Rochester (Series Overtime)

Vancouver 0 :: 1 Montreal Montreal 0 :: 2 Vancouver Agg: Vancouver 2 :: 1 Montreal

USL First Division Championship

October 12

Puerto Rico 1 :: 2 Vancouver

2007 USL FIRST DIVISION STANDINGS

	Pts	GP	w	L	<u> </u>	GF	GA
Seattle Sounders	54	28	16	6	6	37	23
Portland Timbers	51	28	14	5	9	32	18
Montreal Impact	50	28	14	6	8	32	21
Atlanta Silverbacks	43	28	12	9	7	40	30
Rochester Raging Rhinos	42	28	12	10	6	39	36
Puerto Rico Islanders	40	28	10	8	10	35	34
Vancouver Whitecaps	39	28	9	7	12	27	24
Carolina RailHawks	32	28	8	12	8	24	34
Miami FC Blues	31	28	9	15	4	31	41
Charleston Battery	30	28	8	14	6	32	39
Minnesota Thunder	26	28	5	12	11	32	35
California Victory	19	28	4	17	7	17	43

2007 FIRST DIVISION PLAYOFFS

Quarterfinals

September 14 & 16

Seattle 2 :: 0 Carolina Carolina 0 :: 1 Seattle Agg: Seattle 3 :: 0 Carolina

Puerto Rico 2 :: 3 Montreal Montreal 0 :: 3 Puerto Rico Agg: Puerto Rico 5 :: 3 Montreal

Portland 0 :: 1 Vancouver Vancouver 0 :: 3 Portland Agg: Portland 3 :: 1 Vancouver

Rochester 1 :: 2 Atlanta Atlanta 1 :: 1 Rochester Agg: Atlanta 3 :: 2 Rochester

Semifinals

September 21 & 23

Seattle 2 :: 1 Puerto Rico Puerto Rico 1 :: 0 Seattle Series OT Puerto Rico 1 :: 1 Seattle Penalties Puerto Rico 2 :: 4 Seattle

Portland 1 :: 1 Atlanta Atlanta 0 :: 0 Portland Series OT Atlanta 0 :: 0 Portland Penalties Atlanta 3 :: 1 Portland

USL First Division Championship September 29

Atlanta 0 :: 4 Seattle

2006 USL FIRST DIVISION STANDINGS

	Pts	GP	W	L	Т	GF	GA
Montreal Impact	51	28	14	5	9	31	15
Rochester Raging Rhinos	50	28	13	4	11	34	21
Charleston Battery	46	28	13	8	7	33	25
Vancouver Whitecaps	46	28	12	6	10	40	28
Miami FC	39	28	11	11	6	47	44
Puerto Rico Islanders	38	28	10	10	8	38	36
Seattle Sounders	37	28	11	13	4	42	48
Atlanta Silverbacks	35	28	10	13	5	36	42
Virginia Beach Mariners	32	28	8	12	8	26	37
Toronto Lynx	32	28	8	12	8	30	36
Portland Timbers	27	28	7	15	6	25	39
Minnesota Thunder	27	28	7	15	6	34	45

2006 FIRST DIVISION PLAYOFFS

First Round

September 15 & 17

Puerto Rico 2 :: 2 Charleston Charleston 1 :: 0 Puerto Rico Agg: Charleston 3 :: 2 Puerto Rico

September 15 & 17 Miami 1 :: 4 Vancouver Vancouver 2 :: 0 Miami

Agg: Vancouver 6 :: 1 Miami

Semifinals

September 22 & 24 Charleston 0 :: 1 Rochester Rochester 0 :: 0 Charleston Agg: Rochester 1 :: 0 Charleston

Semifinals

September 22 & 24 Montreal 0 :: 0 Vancouver Vancouver 0 :: 0 Montreal

Agg: Vancouver 2 :: 0 Montreal (Series Overtime)

USL First Division Championship

September 30

Vancouver 3 :: 0 Rochester

2005 USL FIRST DIVISION STANDINGS

	Pts	GP	W	L	т	GF	GA
Montreal Impact	61	28	18	3	7	37	15
Rochester Raging Rhinos	51	28	15	7	6	45	27
Vancouver Whitecaps	45	28	12	7	9	37	21
Seattle Sounders	44	28	11	6	11	33	25
Portland Timbers	39	28	10	9	9	40	42
Richmond Kickers	39	28	10	9	9	28	30
Puerto Rico Islanders	38	28	10	10	8	46	43
Atlanta Silverbacks	33	28	10	15	3	40	52
Charleston Battery	32	28	9	14	5	27	36
Minnesota Thunder	31	28	7	11	10	37	42
Virginia Beach Mariners	28	28	7	14	7	26	39
Toronto Lynx	17	28	3	17	8	26	50

2005 FIRST DIVISION PLAYOFFS

First Round

September 16 & 18

Vancouver 0 :: 0 Richmond Richmond 0 :: 0 Vancouver Agg: Richmond 0 :: 0 Vancouver Richmond wins in penalties 5-4

Seattle 1 :: 0 Portland Portland 0 :: 2 Seattle Agg: Portland 0 :: 3 Seattle

Semifinals

September 23 & 25

Montreal 2 :: 2 Seattle Seattle 2 :: 1 Montreal Agg: Seattle 4 :: 3 Montreal

Rochester 1 :: 3 Richmond Richmond 1 :: 1 Rochester Agg: Richmond 4 :: 2 Rochester

USL First Division Championship

October 1

Richmond 1 :: 1 Seattle Seattle win penalties 4-3

2004 A-LEAGUE STANDINGS

Eastern Conference	Pts	GP	w		т	GF	GA
Montreal Impact	56	28	17	6	5	36	15
Richmond Kickers	54	28	17	8	3	44	29
Syracuse Salty Dogs	50	28	15	8	5	40	29
Rochester Raging Rhinos	48	28	15	10	3	36	32
Atlanta Silverbacks	45	28	14	11	3	41	38
Virginia Beach Mariners	36	28	11	14	3	43	41
							50
Toronto Lynx	32	28	10	16	2	38	
Charleston Battery	27	28	7	15	6	30	39
Puerto Rico Islanders	21	28	5	17	6	22	48
Western Conference	Pts	GP	w	L	т	GF	GA
Portland Timbers	57	28	18	7	3	58	30
Vancouver Whitecaps	47	28	14	9	5	38	29
Minnesota Thunder	45	28	13	9	6	33	23
Seattle Sounders	43	28	13	11	4	40	34
Milwaukee Wave United	40	28	12	12	4	44	48
Edmonton FC	18	28	4	18	6	19	56
Calgary Mustangs	18	28	4	18	6	30	51

2004 WESTERN CONFERENCE PLAYOFFS

Conference Semifinals Minnesota 0 :: 2 Vancouver Vancouver 1 :: 0 Minnesota

(Vancouver wins series 3-0 on aggregate)

Seattle 1 :: 2 Portland Portland 0 :: 1 Seattle (Series aggregate tied 2-2, Seattle advances 3-2 in series overtime)

Conference Final

Vancouver 0 :: 1 Seattle Seattle 1 :: 1 Vancouver

(Seattle wins series 2-1 on aggregate)

2004 EASTERN CONFERENCE PLAYOFFS

Conference Semifinals

Syracuse 1 :: 0 Richmond Richmond 2 :: 1 Syracuse (Series aggregate tied 2-2, Syracuse advances 5-4 in PKs)

Montreal 1 :: 0 Rochester Rochester 0 :: 1 Montreal

(Montreal wins series 2-0 on aggregate)

Conference Final Montreal 2 :: 0 Syracuse Syracuse 1 :: 1 Montreal

(Montreal wins series 3-1 on aggregate)

2003 A-LEAGUE STANDINGS

Eastern Conferenct

Northeast Division	Pts	GP	W	L	Т	GF	GA
Montreal Impact	54	28	16	6	6	40	21
Rochester Raging Rhinos	51	28	15	7	6	55	36
Pittsburgh Riverhounds	49	28	15	9	4	50	41
Syracuse Salty Dogs	38	28	11	12	5	42	38
Toronto Lynx	37	28	11	13	4	29	38
Southeast Division	Pts	GP	w	L	т	GF	GA
Charleston Battery	52	28	15	6	7	41	27
Virginia Beach Mariners	47	28	14	9	5	51	34
Richmond Kickers	43	28	12	9	7	41	32
Charlotte Eagles	25	28	6	15	7	29	59
Atlanta Silverbacks	19	28	4	17	7	27	48
Western Conference							
Central Division	Pts	GP	W	L	Т	GF	GA
Milwaukee Wave United	54	28	18	10	0	61	32
Minnesota Thunder	53	28	17	9	2	44	28
El Paso Patriots	30	28	9	16	3	33	48
Cincinnati Riverhawks *	24	28	9	19	0	38	62
Indiana Blast	11	28	3	23	2	28	67
Pacific Division	Pts	GP	w	L	т	GF	GA
Seattle Sounders	53	28	16	7	5	45	24
Vancouver Whitecaps	52	28	15	6	7	45	24
Portland Timbers	47	28	15	11	2	39	33
Team Calgary	15	28	4	21	3	16	62

2003 EASTERN CONFERENCE PLAYOFFS

Northeast Division Final

Montreal 1 :: 2 Rochester Rochester 0 :: 0 Montreal

(Rochester wins series 2-1 on aggregate)

Southeast Division Final

Charleston 0 :: 1 Virginia Beach Virginia Beach 1 :: 4 Charleston

(Charleston wins series 4-2 on aggregate)

Conference Final

Charleston 0 :: 0 Rochester Rochester 0 :: 1 Charleston

(Charleston wins series 1-0 on aggregate)

2003 WESTERN CONFERENCE PLAYOFFS

Central Division Final

Minnesota 0 :: 1 Milwaukee Milwaukee 0 :: SOT :: 2 Minnesota

(Minnesota wins series 2-1 on aggregate in Series OT)

Northwest Division Final

Vancouver 0 :: 0 Seattle Seattle (6) 1 :: SPK :: 1 (5) Vancouver

(Series aggregate tied 1-1, Seattle wins 6-5 in Series PK)

Conference Final

Minnesota 1 :: 0 Seattle
Seattle 0 :: 1 Minnesota
(Milwaukee wins series 2-0 on aggregate)

A-League Championship

Saturday, September 20, 2003

Minnesota 0 :: 3 Charleston

^{*} Deducted 3 points for use of illegal players

Pts GP W L T GF GA GD BP

2002 A-LEAGUE STANDINGS

Fastern Conference Northeast Division

Rochester Raging Rhinos	72	28	17	8	3	38	25	13	1
Montreal Impact	72	28	16	9	3	39	29	10	5
Toronto Lynx	48	28	10	13	5	37	35	2	3
Pittsburgh Riverhounds	41	28	8	15	5	39	44	-5	4
Southeast Division	Pts	GP	w	L	Т	GF	GA	GD	BP
Charleston Battery	89	28	19	3	6	46	16	30	7
			19 13	3	6 6	46 44			
Charleston Battery	89	28					16		
Charleston Battery Richmond Kickers	89 65	28 28	13	9	6	44	16 37	30 7	7 7

Central Division	Pts	GP	W	L	Т	GF	GA	GD	BP
Milwaukee Rampage	75	28	16	7	5	48	29	19	6
Minnesota Thunder	70	28	14	9	5	55	35	20	9
Cincinnati Riverhawks*	35	28	8	20	0	35	68	-33	6
Indiana Blast	29	28	6	18	4	29	67	-38	1
Pacific Division	Pts	GP	W	L	Т	GF	GA	GD	BP
Seattle Sounders	107	28	23	4	1	71	27	44	14
Portland Timbers	63	28	13	12	3	47	39	8	8
Vancouver Whitecaps	54	28	11	12	5	41	39	2	5
El Paso Patriots	54	28	10	11	7	38	48	-10	7
Calgary Storm	22	28	4	21	3	26	66	-40	3

Note: Four points for regulation or overtime win, one point for a tie, one bonus point for scoring three or more goals in a game. * Deducted 3 points for use of an illegal player

2002 A-LEAGUE PLAYOFF5

Eastern Conference

First Round

Montreal 0 @ Charlotte 1 Charlotte 0 @ Montreal 1

(Series tied 1-1, Montreal advances 6-5 in pks)

Atlanta 1 @ Richmond 1 Richmond 2 @ Atlanta 1

(Richmond wins 2-1 on aggregate)

Conference Semifinals Rochester 0 @ Montreal 0 Montreal 0 @ Rochester 1

Western Conference

(Rochester wins 1-0 on aggregate) Richmond 1 @ Charleston 2 Charleston 1 @ Richmond 3 (Richmond wins 4-3 on aggregate)

Conference Finals

Rochester 1 @ Richmond 1 Richmond 0 @ Rochester 0

(Series tied 1-1, Richmond advances 9-8 in pks)

Western Conference

First Round Minnesota 2 @ El Paso 1 El Paso 1 @ Minnesota 1 (Minnesota wins 3-2 on aggregate)

Vancouver 1 @ Portland 0 Portland 0 @ Vancouver 1 (Vancouver wins 2-0 on aggregate)

Conference Semifinals Milwaukee 0 @ Minnesota 0 Minnesota 1 @ Milwaukee 2 (Milwaukee wins 2-1 on aggregate)

Seattle 0 @ Vancouver 2 Vancouver 6 @ Seattle 2 (Vancouver wins 8-2 on aggregate)

Conference Finals

Milwaukee 0 @ Vancouver 0 Vancouver 1 @ Milwaukee 1 (Milwaukee wins 2-1 on aggregate in overtime)

A-League Championship Saturday, September 28, 2002

Richmond 1 @ Milwaukee 2 - 2OT

2001 A-LEAGUE STANDINGS

Central Conference	GP	w	L	Т	GF	GA	BP	Pts
Richmond Kickers	26	16	7	3	47	34	9	76
Charleston Battery	26	16	9	1	51	34	8	73
Charlotte Eagles	26	14	10	2	50	41	8	66
Nashville Metros	26	14	10	2	47	48	5	63
Atlanta Silverbacks	26	13	12	1	48	39	6	59
Indiana Blast	26	8	18	0	38	55	3	35
Cincinnati Riverhawks	26	6	20	0	39	80	3	27
Northerm Conference	GP	W	L	Т	GF	GA	BP	Pts
Hershey Wildcats	26	16	7	3	45	20	8	75
Rochester Raging Rhinos	26	16	6	4	43	27	6	74
Pittsburgh Riverhounds	26	10	12	4	39	39	6	50
Montreal Impact	26	10	14	2	29	37	3	45
Connecticut Wolves	26	9	11	6	30	37	1	43
Toronto Lynx	26	7	16	3	20	41	1	32
Long Island Rough Riders*	26	6	16	4	31	50	5	31
Western Conference	GP	W	L	Т	GF	GA	BP	Pts
Vancouver Whitecaps	26	16	8	2	44	33	8	74
San Diego Flash FC	26	14	11	1	55	42	11	68
Milwaukee Rampage	26	14	10	2	45	40	5	63
Portland Timbers	26	13	10	3	41	38	7	62
Seattle Sounders	26	13	12	1	40	39	4	57
Minnesota Thunder	26	9	15	2	29	34	3	41
El Paso Patriots	26	8	14	4	39	42	4	40

Note: Four points for regulation or overtime win, one point for a tie, one bonus point for scoring three or more goals in a game. * Deducted 3 points for use of an illegal player

2001 A-LEAGE PLAYOFFS CONFERENCE PLAYOFFS

First Round

9/20	Charleston 1 @ Pittsburgh 2
9/22	Pittsburgh 3 @ Charleston 1
9/19	Atlanta 0 @ San Diego 2
9/23	San Diego 2 @ Atlanta 2
9/20	Charlotte 0 @ Portland 2
9/22	Portland 3 @ Charlotte 2
9/19	Milwaukee 3 @ Nashville 2
9/22	Nashville 1 @ Milwaukee 0
	Milwaukee wins series in penalty kicks

Quarterfinals

Quarterilliais	
9/26	Rochester 1 @ Pittsburgh 2
9/29	Pittsburgh 0 @ Rochester 3
9/26	Vancouver 0 @ San Diego 2
9/29	San Diego 1 @ Vancouver 4
9/27	Hershey 2 @ Portland 0
9/29	Portland 0 @ Hershey 1
9/28	Richmond 1 @ Milwaukee 2
9/30	Milwaukee 1 @ Richmond 1
	Milwaukee wins series 4-3 in overtime

Semifinals

10/4	Rochester 3 @ Milwaukee 2
10/6	Milwaukee 0 @ Rochester 1
10/3	Hershey 4 @ Vancouver 0
10/6	Vancouver 1 @ Hershey 0

A-League Championship Saturday, October 13, 2000 Hershey 0 @ Rochester 2

2000 A-LEAGUE STANDINGS

Eastern Conference								
Atlantic Division	GP	w	L	Т	GF	GA	BP	Pts
Charleston Battery	28	18	8	2	59	36	13	87
Richmond Kickers	28	20	7	1	42	25	3	84
Hershey Wildcats	28	15	10	3	49	30	7	70
Hampton Roads Mariners	28	14	12	2	44	38	4	62
Raleigh Capital Express	28	12	12	4	48	52	6	58
Atlanta Silverbacks	28	11	14	3	51	42	8	55
Pittsburgh Riverhounds	28	10	14	4	41	43	5	49
Northeast Division	GP	W	L	T	GF	GA	BP	Pts
Long Island Rough Riders	28	16	9	3	54	36	9	76
Rochester Raging Rhinos	28	17	9	2	42	24	5	75
Toronto Lynx	28	13	11	4	35	30	3	59
Montreal Impact	28	12	13	3	34	41	3	54
Boston Bulldogs*	28	9	16	3	32	41	3	39
Connecticut Wolves	28	1	19	8	22	57	1	13
Western Conference								
Central Division	GP	w	L	т	GF	GA	ВР	Pts
Minnesota Thunder	28	20	4	4	74	30	15	99
Milwaukee Rampage	28	18	9	1	69	47	16	89
Indiana Blast	28	9	15	4	40	57	5	45
U.S. Pro-40*	28	8	19	1	35	60	3	33
Tennessee Rhythm	28	6	22	ò	36	103	1	25
Cincinnati Riverhawks	28	2	23	3	25	80	ż	13
Pacific Division	GP	w	Ĺ	Ť	GF	GA	ВP	Pts
Seattle Sounders	28	18	7	3	56	38	10	85
San Diego Flash	28	16	9	3	54	32	8	75
Vancouver 86ers	28	14	11	3	62	41	11	70
El Paso Patriots	28	12	14	2	48	50	7	57
Bay Area Seals	28	12	13	3	42	53	5	56
Orange County Waves	28	12	15	1	44	52	6	55

^{* -} Boston received a three-point deduction due to the use of ineligible players; U.S. Pro-40 received a three-point deduction due to the use of ineligible players

2000 A-LEAGUE PLAYOFF5

Eastern Conference

Conference Quarterfinals Toronto 2 @ Long Island 1 Hampton Roads 1 @ Richmond 2 (OT) Raleigh 0 @ Charleston 1 Hershey 2 @ Rochester 4

Conference Semifinals

Richmond 0 @ Toronto 1 Toronto 1 @ Richmond 0 (Toronto wins 2-0 on aggregate) Charleston 0 @ Rochester 2 Rochester 1 @ Charleston 0 (Rochester wins 3-0 on aggregate)

Conference Finals

Rochester 1 @ Toronto 1 Toronto 0 @ Rochester 1 (Rochester wins 2-1 on aggregate)

Western Conference

Conference Quarterfinals

El Paso 2 @ Milwaukee 3 (OT) Indiana 0 @ Minnesota 7 Vancouver 1 (5) @ San Diego 1 (4) PK Bay Area 1 @ Seattle 2

Conference Semifinals

Minnesota 0 @ Vancouver 3 Vancouver 0 (0) @ Minnesota 3 (1) OT (Minnesota wins 4-3 on aggregate in OT) Seattle 1 @ Milwaukee 2 Milwaukee 2 @ Seattle 1 (Milwaukee wins 4-2 on aggregate)

Conference Finals

Minnesota 4 @ Milwaukee 3 Milwaukee 0 @ Minnesota 5 (Minnesota wins 9-3 on aggregate)

A-League Championship

Saturday, September 30, 2000

Minnesota 1 @ Rochester 3

1999 A-LEAGUE STANDINGS

Western Conference										
Pacific Division	GP	w	L	sw	GF	GA	ВР	Pts	HmAw	L10
San Diego Flash	28	20	8	2	65	30	11	90	13-27-6	7-3
Vancouver 86ers	28	19	9	2	77	31	10	84	11-48-5	8-2
Seattle Sounders	28	19	9	3	56	36	10	81	10- 9 -4	9-1
Orange County Zodiac	28	17	11	4	59	49	10	73	10-57-6	6-4
El Paso Patriots	28	12	16	0	49	59	6	55	8-74-9	5-5
San Francisco Bay Seals	28	9	19	2	38	53	5	41	6-93-10	3-7
Team Sacramento	28	0	28	0	16	91	0	1	0-15-13	0-10
Central Division	GP	w	L	sw	GF	GA	ВР	Pts	HmAw	L10
Minnesota Thunder	28	22	6	4	57	17	6	88	12-30-3	8-2
U.S. Pro-40	28	17	11	2	44	46	4	66	0-017-11	3-7
New Orleans Storm	28	14	14	0	56	61	11	66	9-65-8	4-6
Indiana Blast	28	13	15	2	43	51	5	55	0-64-9	7-3
Milwaukee Rampage	28	13	15	2	44	49	5	54	9-64-9	4-6
Tennessee Rhythm	28	11	17	2	44	52	6	49	9-62-11	3-7
Cincinnati Riverhawks	28	7	21	2	45	71	7	34	4-113-10	1-9
Eastern Conference										
Northeast Division	GP	w	L	sw	GF	GA	ВР	Pts	HmAw	L10
	GP 28	W	L	SW	GF 47	GA 20	BP	Pts 92	HmAw 11-311-3	L10 6-4
Northeast Division Rochester Raging Rhinos Staten Island Vipers										
Northeast Division Rochester Raging Rhinos	28	22	6	2	47	20	7	92	11-311-3	6-4
Northeast Division Rochester Raging Rhinos Staten Island Vipers	28 28	22 19	6 9	2	47 52	20 31	7 9	92 82	11-311-3 9-510-4	6-4 7-3
Northeast Division Rochester Raging Rhinos Staten Island Vipers Long Island Rough Riders Pittsburgh Riverhounds Lehigh Valley Steam	28 28 28 28 28 28	22 19 18 16 15	6 9 10	2 2 3	47 52 57 63 42	20 31 44	7 9 8	92 82 74	11-311-3 9-5 10-4 11-37-7	6-4 7-3 6-4
Northeast Division Rochester Raging Rhinos Staten Island Vipers Long Island Rough Riders Pittsburgh Riverhounds Lehigh Valley Steam Boston Buildogs	28 28 28 28 28 28 28	22 19 18 16 15	6 9 10 12 13 16	2 2 3 1	47 52 57 63 42 49	20 31 44 43	7 9 8 9 6	92 82 74 72 63 61	11-311-3 9-510-4 11-37-7 10-6-8	6-4 7-3 6-4 6-4
Northeast Division Rochester Raging Rhinos Staten Island Vipers Long Island Rough Riders Pittsburgh Riverhounds Lehigh Valley Steam Boston Buildogs Toronto Lynx	28 28 28 28 28 28 28 28	22 19 18 16 15 12	6 9 10 12 13 16 16	2 2 3 1 2	47 52 57 63 42 49 31	20 31 44 43 44 36 37	7 9 8 9 6 8 2	92 82 74 72 63 61 51	11-311-3 9-510-4 11-37-7 10-6-8 10-5-9	6-4 7-3 6-4 6-4 6-4
Northeast Division Rochester Raging Rhinos Staten Island Vipers Long Island Rough Riders Pittsburgh Riverhounds Lehigh Valley Steam Boston Buildogs	28 28 28 28 28 28 28	22 19 18 16 15	6 9 10 12 13 16	2 2 3 1 2 0	47 52 57 63 42 49	20 31 44 43 44 36	7 9 8 9 6	92 82 74 72 63 61	11-31-3 9-510-4 11-37-7 10-6-8 10-5-9 6-86-8	6-4 7-3 6-4 6-4 6-4 5-5
Northeast Division Rochester Raging Rhinos Staten Island Vipers Long Island Rough Riders Pittsburgh Riverhounds Lehigh Valley Steam Boston Buildogs Toronto Lynx	28 28 28 28 28 28 28 28	22 19 18 16 15 12	6 9 10 12 13 16 16	2 2 3 1 2 0	47 52 57 63 42 49 31	20 31 44 43 44 36 37	7 9 8 9 6 8 2	92 82 74 72 63 61 51	11-31-3 9-510-4 11-37-7 10-46-8 10-45-9 6-86-8 8-64-10	6-4 7-3 6-4 6-4 6-4 5-5 5-5
Northeast Division Rochester Raging Rhinos Staten Island Vipers Long Island Rough Riders Pittsburgh Riverhounds Lehigh Valley Steam Boston Bulldogs Toronto Lynx Connecticut Wolves	28 28 28 28 28 28 28 28 28 28	22 19 18 16 15 12 12 7	6 9 10 12 13 16 16 21	2 2 3 1 2 0 1 0	47 52 57 63 42 49 31 32	20 31 44 43 44 36 37 68	7 9 8 9 6 8 2 5	92 82 74 72 63 61 51 34	11-31-3 9-510-4 11-37-7 10-6-8 10-5-9 6-86-8 8-64-10 4-10-11	6-4 7-3 6-4 6-4 5-5 5-5 1-9
Northeast Division Rochester Raging Rhinos Staten Island Vipers Long Island Rough Riders Hitsburgh Riverhounds Lehigh Valley Steam Boston Buldogs Toronto Lynx Connecticut Wolves Atlantic Division	28 28 28 28 28 28 28 28 28	22 19 18 16 15 12 12 7	6 9 10 12 13 16 16 21	2 2 3 1 2 0 1 0	47 52 57 63 42 49 31 32 GF	20 31 44 43 44 36 37 68	7 9 8 9 6 8 2 5	92 82 74 72 63 61 51 34	11-31-3 9-510-4 11-37-7 10-6-8 10-5-9 6-86-8 8-64-10 4-10-11 HmAw	6-4 7-3 6-4 6-4 5-5 5-5 1-9
Northeast Division Rochester Raging Rhinos Staten Island Vipers Long Island Rough Riders Litsburgh Riverhounds Lehigh Valley Steam Boston Bulddogs Toronto Lynx Connecticut Wolves Atlantic Division Hershey Wildcats	28 28 28 28 28 28 28 28 28 28	22 19 18 16 15 12 12 7 W	6 9 10 12 13 16 16 21 L	2 2 3 1 2 0 1 0 SW	47 52 57 63 42 49 31 32 GF	20 31 44 43 44 36 37 68 GA	7 9 8 9 6 8 2 5 BP	92 82 74 72 63 61 51 34 Pts	11-31-3 9-510-4 11-37-7 10-6-8 10-6-9 6-86-8 8-64-10 4-10-11 HmAw 11-36-8	6-4 7-3 6-4 6-4 5-5 5-5 1-9
Northeast Division Rochester Raging Rhinos Staten Island Vipers Long Island Rough Riders Litsburgh Riverhounds Lehigh Valley Steam Boston Bulldogs Toronto Lynx Connecticut Wolves Atlantic Division Hershey Wildcats Richmond Kickers Charleston Battery Atlanta Silverbacks	28 28 28 28 28 28 28 28 28 28 28 28 28 2	22 19 18 16 15 12 12 7 W 17 17 15 15	6 9 10 12 13 16 16 21 L	2 2 3 1 2 0 1 0 SW 2 3 1 3	47 52 57 63 42 49 31 32 GF 54 51 50 43	20 31 44 43 44 36 37 68 GA 33 44	7 9 8 9 6 8 2 5 BP 10 6	92 82 74 72 63 61 51 34 Pts 75 69	11-31-3 9-510-4 11-37-7 10-6-8 10-6-9 6-86-8 8-64-10 4-10-11 HmAw 11-35-8 9-58-6	6-4 7-3 6-4 6-4 6-4 5-5 5-5 1-9 L10 7-3 3-7
Northeast Division Rochester Raging Rhinos Staten Island Vipers Long Island Rough Riders Long Island Rough Riders Pittsburgh Riverhounds Lehigh Valley Steam Boston Bulldogs Toronto Lynx Connecticut Wolves Attantic Division Hershey Wildcats Richmond Kickers Charleston Battery Atlanta Silverbacks Jacksonville Cyclones	28 28 28 28 28 28 28 28 28 28 28 28 28 2	22 19 18 16 15 12 12 7 W 17 17 15 15 13	6 9 10 12 13 16 16 21 L 11 13 13 13 15	2 2 3 1 2 0 1 0 SW 2 3 1 3 1	47 52 57 63 42 49 31 32 GF 54 51 50	20 31 44 43 44 36 37 68 GA 33 44 34	7 9 8 9 6 8 2 5 BP 10 6 6 6 9	92 82 74 72 63 61 51 34 Pts 75 69 68 62 59	11-31-3 9-510-4 11-3-7 10-6-8 10-6-9 6-86-8 8-64-10 4-10-11 HmAw 11-36-8 9-58-6 9-56-8	6-4 7-3 6-4 6-4 6-4 5-5 5-5 1-9 L10 7-3 3-7 5-5 6-4 3-7
Northeast Division Rochester Raging Rhinos Staten Island Vipers Long Island Rough Riders Pittsburgh Riverhounds Lehigh Valley Steam Boston Bulldogs Toronto Lynx Connecticut Wolves Attantic Division Hershey Wildcats Richmond Kickers Charleston Battery Atlanta Silverbacks Jacksonville Cyclones Hampton Roads Mariners	28 28 28 28 28 28 28 28 28 28 28 28 28 2	22 19 18 16 15 12 12 7 W 17 17 15 15 13 15	6 9 10 12 13 16 16 21 11 1 13 13 15 13	2 2 3 1 2 0 1 0 SW 2 3 1 3 1 5	47 52 57 63 42 49 31 32 GF 54 51 50 43 51 46	20 31 44 43 44 36 37 68 GA 33 44 34 39	7 9 8 9 6 8 2 5 BP 10 6 6 6 9 5	92 82 74 72 63 61 51 34 Pts 75 69 68 62	11-31-3 9-510-4 11-3-7 10-4-8 10-4-9 6-8-8 8-64-10 4-10-11 HmAw 11-38-8 9-56-8 9-56-8	6-4 7-3 6-4 6-4 6-4 5-5 5-5 1-9 L10 7-3 3-7 5-5 6-4
Northeast Division Rochester Raging Rhinos Staten Island Vipers Long Island Rough Riders Long Island Rough Riders Pittsburgh Riverhounds Lehigh Valley Steam Boston Bulldogs Toronto Lynx Connecticut Wolves Attantic Division Hershey Wildcats Richmond Kickers Charleston Battery Atlanta Silverbacks Jacksonville Cyclones	28 28 28 28 28 28 28 28 28 28 28 28 28 2	22 19 18 16 15 12 12 7 W 17 17 15 15 13	6 9 10 12 13 16 16 21 L 11 13 13 13 15	2 2 3 1 2 0 1 0 SW 2 3 1 3 1	47 52 57 63 42 49 31 32 GF 54 51 50 43 51	20 31 44 43 44 36 37 68 GA 33 44 34 39 61	7 9 8 9 6 8 2 5 BP 10 6 6 6 9	92 82 74 72 63 61 51 34 Pts 75 69 68 62 59	11-31-3 9-510-4 11-37-7 10-6-8 10-6-9 6-86-8 8-64-10 4-10-11 HmAw 11-35-8 9-58-6 9-56-8 7-76-8	6-4 7-3 6-4 6-4 6-4 5-5 5-5 1-9 L10 7-3 3-7 5-5 6-4 3-7

1999 A-LEAGUE PLAYOFFS

Conference Quarterfinals (Single-game series) Friday, September 10, 1999 Lehigh Valley 1 @ Rochester 2 El Paso 1 @ San Diego 3 U.S. Pro-40 3 @ Vancouver 1

Saturday, September 11, 1999 Richmond 2 @ Staten Island 3 (OT) Charleston 2 @ Hershey 3 Pittsburgh 4 @ Long Island 3 New Orleans 0 @ Minnesota 4 Orange County 3 @ Seattle 6

Conference Semifinals (Rest-of-three series)

(Best-of-three series) Thursday, September 16, 1999 Staten Island 0 @ Hershey 2

Saturday, September 18, 1999 Pittsburgh 2 @ Rochester 6 Staten Island 0 @ Hershey 2 (Hershey wins series 2-0) U.S. Pro-40 0 @ Minnesota 1 (OT) Seattle 0 @ San Diego 6

Monday, September 20, 1999 U.S. Pro-40 0 @ Minnesota 2 (Minnesota wins series 2-0)

Saturday, September 25, 1999 Rochester 0 @ Pittsburgh 1 San Diego 1 @ Seattle 0 (San Diego wins series 2-0) Tuesday, September 28, 1999 Pittsburgh 0 @ Rochester 2 (Rochester wins series 2-1)

Conference Finals (Best-of-three series)

Saturday, October 2, 1999 San Diego 1 @ Minnesota 4

Sunday, October 3, 1999 Rochester 1 @ Hershey 2

Thursday, October 7, 1999 Minnesota 2 @ San Diego 1 (Minnesota wins series 2-0)

Saturday, October 9, 1999 Hershey 0 @ Rochester 1

Monday, October 11, 1999 Hershey 1 @ Rochester 3 (Rochester wins series 2-1)

A-League Championship Game Saturday, October 16, 1999 Rochester 1 @ Minnesota 2

1998 A-LEAGUE STANDINGS

Eastern Conference								
Northeast Division	GP	w	L	GF	GA	Pts	SW	SI
Rochester Raging Rhinos	28	24	4	72	15	70	1	1
Montreal Impact	28	21	7	47	33	47	8	2
Staten Island Vipers	28	16	12	46	37	46	1	1
Long Island Rough Riders	28	17	11	46	35	45	3	1
Worcester Wildfire	28	12	16	37	50	32	2	2
Toronto Lynx	28	9	19	27	42	25	1	2
Connecticut Wolves	28	7	21	32	57	11	5	3
Atlantict Division	GP	W	L	GF	GA	Pts	SW	SI
Richmond Kickers	28	21	7	48	22	57	3	2
Hershey Wildcats	28	19	9	51	31	53	2	1
Hampton Roads Mariners	28	16	12	44	39	46	1	3
Charleston Battery	28	12	16	37	40	34	1	1
Jacksonville Cyclones	28	10	18	36	53	30	0	2
Atlanta	28	7	21	31	67	21	0	1
Raleigh Flyers	28	5	23	31	66	15	0	2
Western Conference								
Pacific Division	GP	W	L	GF	GA	Pts	SW	S
San Diego Flash	28	21	7	58	23	61	1	1
Seattle Sounders	28	18	10	63	28	52	1	0
Orange County Zodiac	28	16	12	49	43	46	1	3
Vancouver 86ers	28	15	13	55	42	41	2	1
U.S. Pro 40	28	11	17	48	65	31	0	0
San Francisco Bay Seals	28	10	18	31	47	28	1	5
California Jaguars	28	6	22	32	95	15	0	1
Cemtral Division	GP	W	L_	GF	GA	Pts	SW	S
Nashville Metros	28	20	8	70	31	56	2	1
Minnesota Thunder	28	19	9	52	33	51	3	1
Milwaukee Rampage	28	17	11	61	39	49	1	3
New Orleans Storm	28	15	13	53	50	43	1	1
Cincinnati Riverhawks	28	11	17	48	65	33	0	0
El Paso Patriots	28	12	16	51	54	30	3	1
Albuquerque Geckos	28	5	23	39	100	15	0	1

1998 A-LEAGUE PLAYOFFS

Eastern Conference Quarterfinals

Rochester 3, Charleston 0 Hershey 2, Hampton Roads 1 (SO) Montreal 3, Staten Island 1 Richmond 1, Long Island 0 (SO)

Semifinals

Hershey def. Richmond (1-0 (SO), 4-2) Rochester def. Montreal (3-2 (SO), 4-1)

Final

Rochester def. Hershey (3-1, 1-0)

Western Conference Quarterfinals

San Diego 4, Vancouver 1 New Orleans 3, Nashville 2 (SO) Minnesota 5, Milwaukee 1 Seattle 2, Orange County 1

Semifinals

Minnesota defeated Seattle (2-1, 2-1)
San Diego def. New Orleans (2-1, 4-3 (SO))

Final

Minnesota def. San Diego (2-1, 2-1)

A-League Final

Rochester 3, Minnesota 1

1997 A-LEAGUE STANDINGS

Eastern Conference

Northeast Division	<u>GP</u>	w	L_	GF	<u>GA</u>	<u>Pts</u>	SW	<u>SL</u>
Montreal Impact	28	21	7	58	19	61	1	1
Long Island Rough Riders	28	16	12	44	36	42	3	2
Rochester Raging Rhinos	28	14	14	56	47	42	0	5
Toronto Lynx	28	14	14	44	43	38	2	0
Connecticut Wolves	28	12	16	31	45	28	4	1
Worcester Wildfire	28	7	21	26	61	19	1	2
Atlantic Division	GP	w	L	GF	GA	Pts	SW	SL
Hershey Wildcats	28	19	9	56	33	55	1	1
Carolina Dynamo	28	18	10	63	33	50	2	2
Richmond Kickers	28	15	13	41	35	45	0	2
Charleston Battery	28	12	16	39	50	32	2	2 2 3 3
Raleigh Flyers	28	12	16	34	52	28	4	
Jacksonville Cyclones	28	5	23	28	73	13	1	1
Western Conference								
Basifia Division	GP	w	L	GF	GA	Pts	SW	SL
Pacific Division	GF							ᇰᆫ
California Jaguars	28	18	10	48	34	52	1	0
							1 2	0
California Jaguars	28	18	10	48	34	52	1	0 3 2
California Jaguars Seattle Sounders Colorado Foxes Vancouver 86ers	28 28 28 28	18 18 16 16	10 10 12 12	48 42 55 50	34 29 49 29	52 50 46 46	1 2 1 1	0 3 2 1
California Jaguars Seattle Sounders Colorado Foxes Vancouver 86ers Orange County Zodiac	28 28 28 28 28 28	18 18 16 16 11	10 10 12 12 17	48 42 55 50 35	34 29 49 29 62	52 50 46 46 31	1 2 1 1	0 3 2 1 0
California Jaguars Seattle Sounders Colorado Foxes Vancouver 86ers	28 28 28 28	18 18 16 16	10 10 12 12	48 42 55 50	34 29 49 29	52 50 46 46	1 2 1 1	0 3 2 1 0 3
California Jaguars Seattle Sounders Colorado Foxes Vancouver 86ers Orange County Zodiac	28 28 28 28 28 28	18 18 16 16 11	10 10 12 12 17	48 42 55 50 35	34 29 49 29 62	52 50 46 46 31 18	1 2 1 1 1 3 SW	0 3 2 1 0 3
California Jaguars Seattle Sounders Colorado Foxes Vancouver 86ers Orange County Zodiac El Paso Patriots	28 28 28 28 28 28 28 GP	18 18 16 16 11 8 W	10 10 12 12 17 20 L	48 42 55 50 35 30 GF 45	34 29 49 29 62 50 GA	52 50 46 46 31 18 Pts	1 2 1 1 1 3 SW	0 3 2 1 0 3 SL
California Jaguars Seattle Sounders Colorado Foxes Vancouver 86ers Orange County Zodiac El Paso Patriots Cemtral Division	28 28 28 28 28 28 28 GP 28	18 18 16 16 11 8 W	10 10 12 12 17 20 L	48 42 55 50 35 30 GF 45 42	34 29 49 29 62 50 GA 42 34	52 50 46 46 31 18 Pts 42 37	1 2 1 1 1 3 SW	0 3 2 1 0 3 SL
California Jaguars Seattle Sounders Colorado Foxes Vancouver 86ers Orange County Zodiac El Paso Patriots Central Division N.O. Riverboat Gamblers Nashville Metros Milwaukee Rampage	28 28 28 28 28 28 28 GP	18 18 16 16 11 8 W 16 17	10 10 12 12 17 20 L	48 42 55 50 35 30 GF 45 42 33	34 29 49 29 62 50 GA 42 34 36	52 50 46 46 31 18 Pts 42 37 36	1 2 1 1 1 3 SW 3 7 3	0 3 2 1 0 3 SL 2 2
California Jaguars Seattle Sounders Colorado Foxes Vancouver Béers Orange County Zodiac El Paso Patriols N.O. Riverboat Gamblers Nashville Metros Milwaukee Rampage Orlando Sundogs	28 28 28 28 28 28 GP 28 28 28 28	18 18 16 16 11 8 W 16 17 14	10 10 12 12 17 20 L 11 14 16	48 42 55 50 35 30 GF 42 33 39	34 29 49 29 62 50 GA 42 34 36 40	52 50 46 46 31 18 Pts 42 37 36 36	1 2 1 1 3 SW 3 7 3 0	0 3 2 1 0 3 SL 2 2
California Jaguars Seattle Sounders Colorado Foxes Vancouver 86ers Orange County Zodiac El Paso Patriots Central Division N.O. Riverboat Gamblers Nashville Metros Milwaukee Rampage Orlando Sundogs Minnesota Thunder	28 28 28 28 28 28 GP 28 28 28 28 28	18 18 16 16 11 8 W 16 17 14 12 13	10 10 12 12 17 20 L 12 11 14 16 15	48 42 55 50 35 30 GF 45 42 33 39 22	34 29 49 29 62 50 GA 42 34 36 40 30	52 50 46 46 31 18 Pts 42 37 36 36 35	1 2 1 1 1 3 SW 3 7 3 0 2	0 3 2 1 0 3 SL 2 2 4 5
California Jaguars Seattle Sounders Colorado Foxes Vancouver Béers Orange County Zodiac El Paso Patriols N.O. Riverboat Gamblers Nashville Metros Milwaukee Rampage Orlando Sundogs	28 28 28 28 28 28 GP 28 28 28 28	18 18 16 16 11 8 W 16 17 14	10 10 12 12 17 20 L 11 14 16	48 42 55 50 35 30 GF 42 33 39	34 29 49 29 62 50 GA 42 34 36 40	52 50 46 46 31 18 Pts 42 37 36 36	1 2 1 1 3 SW 3 7 3 0	0 3 2 1 0 3 SL 2 2

1997 A-LEAGUE PLAYOFFS

Eastern Conference Northeast Division

Semifinals

Long Island def. Rochester (1-0 (SO), 2-1 (SO))

Montreal def. Toronto (2-1, 4-0)

Fina

Long Island def. Montreal (2-1, 0-2, 1-0 (SO))

Atlantic Division

Semifinals
Carolina def. Richmond (2-1, 1-4, 1-0 (SO))
Charleston def. Hersey (2-1 (SO), 1-2 (SO), 1-0 (SO))

Final

Carolina def. Charleston (3-4 (SO), 2-1, 1-0)

Western Conference

Central Division Semifinal

Milwaukee def. Nashville (2-1, 3-0) New Orleans def. Orlando (2-1, 6-2)

Einal

Milwaukee def. New Orleans (2-1 (OT), 4-3)

Pacific Division

Semifinals Seattle def. Colorado (3-0, 2-0)

Vancouver def. California (4-1, 3-2 (SO))

Final

Vancouver def. Seattle (3-0, 0-1 (SO), 2-1 (SO))

Semifinals

Milwaukee def. Van. (3-1, 0-1, 1-0 (SO)) Carolina def. Long Island (2-1, 2-0)

Final

Milwaukee 2, Carolina 1 (SO)

A-League Championship

September 18

Seattle 0 :: 2 Montreal

1996 AMERICAN PROFESSIONAL SOCCER LEAGUE STANDINGS

	GP	w	L	GF	GA	Pts
Montreal Impact	27	21	6	40	18	55
Colorado Foxes	27	16	11	55	33	44
Seattle Sounders	27	16	11	35	25	40
Rochester Raging Rhinos	27	14	13	44	42	36
Vancouver 86ers	27	13	14	38	38	33
New York Fever	27	9	18	30	40	21
Atlanta Ruckus	22	3	19	14	60	9

1996 APSL PLAYOFFS

Semifinals

Seattle def. Colorado (2-1) Rochester def. Montreal (2-1)

Final

Seattle 2 Rochester 0

1995 AMERICAN PROFESSIONAL SOCCER LEAGUE STANDINGS

	GP	w	L	GF	GA	Pts	SW	SL
Montreal Impact	24	17	7	47	27	51	1	1
Seattle Sounders	24	18	6	40	24	51	5	2
Vancouver 86ers	24	10	14	38	43	33	0	3
Atlanta Ruckus	24	13	11	29	41	32	8	1
Colorado Foxes	24	8	16	35	41	29	1	6
New York Centaurs	24	6	18	21	39	20	1	3

1995 APSL PLAYOFFS

Semifinals

Seattle def. Vancouver (1-0, 1-0 (SO)) Atlanta def. Montreal (2-1 (SO), 0-3, 1-0 (SO))

Final

Seattle def. Atlanta (1-2 (SO), 3-0, 2-1 (SO))

1994 AMERICAN PROFESSIONAL SOCCER LEAGUE STANDINGS

	GP	w	L	GF	GA	Pts	sw	SL
Seattle Sounders	20	14	6	38	16	121	0	1
Los Angeles Salsa	20	12	8	36	22	106	1	2
Montreal Impact	20	12	8	27	18	106	2	1
Colorado Foxes	20	12	8	26	26	93	2	0
Ft Lauderdale Strikers	20	8	12	23	33	72	2	3
Vancouver 86ers	20	7	13	25	41	65	1	1
Toronto Rockets	20	5	11	14	33	44	0	0

1994 APSL PLAYOFFS

Semifinals

Colorado def. Seattle (2-0, 1-4, 1-0 (SO)) Montreal def. Los Angeles (2-1, 0-3, 1-0 (SO))

Final

Montreal 1, Colorado 0

1993 AMERICAN PROFESSIONAL SOCCER LEAGUE STANDINGS

	GP	w	L	GF	GA	Pts	SW	SL
Vancouver 86ers	24	15	9	43	35	126	2	1
Colorado Foxes	24	15	9	40	34	121	3	0
Tampa Bay Rowdies	24	12	12	35	47	118	0	1
Los Angeles Salsa	24	12	12	41	37	109	3	3
Toronto Blizzard	24	10	14	35	41	96	0	2
Ft Lauderdale Strikers	24	9	15	39	52	93	1	3
Montreal Impact	24	11	13	28	33	90	2	1

1993 APSL PLAYOFFS

Semifinals

Los Angeles 3, Vancouver 2 (SO)

Colorado 1, Tampa Bay 0

Final

Colorado 3, Los Angeles 1 (OT)

1992 AMERICAN PROFESSIONAL SOCCER LEAGUE STANDINGS

	GP	w	L	GF	GA	Pts
Colorado Foxes	16	11	5	27	18	89
Tampa Bay Rowdies	16	10	6	35	26	87
San Fran. Bay Blackhawks	16	8	8	29	27	73
Fort Lauderdale Strikers	16	7	9	26	24	61
Miami Freedom	16	4	12	17	39	43

1992 APSL PLAYOFFS

Semifinal

Tampa Bay 2, San Francisco Bay 1 Colorado 3, Fort Lauderdale 2 (SO)

Final

Colorado 1, Tampa Bay 0

1991 AMERICAN PROFESSIONAL SOCCER LEAGUE STANDINGS

American Conference	GP	W	L	GF	GA	Pts
Fort Lauderdale Strikers	21	15	6	43	23	117
Albany Capitals	21	10	11	27	32	92
Tampa Bay Rowdies	21	8	13	26	27	69
Penn-Jersey Spirit	21	6	15	28	52	61
Miami Freedom	21	6	15	20	53	52
Western Conference	GP	W	L	GF	GA	Pts
Maryland Bays	21	19	2	55	23	158
S.F. Bay Blackhawks	21	17	4	37	17	126
Colorado Foxes	21	13	8	37	28	111

1991 APSL PLAYOFFS

Semifinals

Albany def. Maryland (2-1 OT, 1-2, 1-0 (PK)) S.F. Bay def. Ft. Lauderdale (1-0 OT, 1-0 OT)

Final

S.F. Bay def. Albany (1-3, 2-0, 1-0 (PK))

1990 WESTERN SOCCER LEAGUE STANDINGS

WSL Conference North	GP	w	L	GF	GA	Pts
S.F. Bay Blackhawks	20	13	7	39	30	104
Salt Lake Sting	20	12	8	39	34	104
Colorado Foxes	20	14	6	22	12	100
Portland Timbers	20	10	10	42	26	99
Seattle Storm	20	10	10	42	35	93
South	GP	w	L	GF	GA	Pts
California Emporers	20	10	10	35	32	89
L.A. Heat	20	11	9	39	29	87
Real Santa Barbara	20	10	10	33	35	85
San Diego Nomads	20	8	12	22	28	67
New Mexico Chiles	20	7	13	25	45	61
Arizona Condors	20	5	15	29	51	59
ASL Conference						
North	GP	w	L	GF	GA	Pts
Maryland Bays	20	15	5	42	29	44
Albany Capitals	20	14	6	35	22	42
Penn-Jersey Spirit	20	13	7	34	23	39
Boston Bolts	20	9	11	27	27	28
Washington Stars	20	7	13	24	28	22
New Jersey Eagles	20	6	14	21	38	17
South	GP	w	L	GF	GA	Pts
Fort Lauderdale Strikers	20	15	5	38	22	45
Tampa Bay Rowdies	20	10	10	32	39	29
Orlando Lions	20	8	12	25	30	24
Miami Freedom	20	8 5	12 15	27 22	29	24 16

1990 PLAYOFFS

WSL Playoffs First Round

L.A. def. Santa Barbara (0-1, 2-1, 1-0) Colorado def. Salt Lake (2-0, 4-1)

Semifinals

L.A. 2, California 0

San Francisco Bay 2, Colorado 1

Final

S.F. Bay def. L.A. (0-2, 2-1 (PK), 1-0)

ASL Playoffs Semifinals

Fort Lauderdale def. Albany (3-2, 2-0)

Maryland def. Tampa Bay (2-1 OT, 4-1)

Final

Maryland def. Fort Lauderdale (3-2, 2-0)

APSL Final

Maryland 2, San Francisco Bay 1

1989 WESTERN SOCCER LEAGUE STANDINGS

North	GP	w	L	GF	GA	Pts Pts
S.F. Bay Blackhawks	16	11	5	37	26	98
Portland Timbers	16	11	5	32	15	92
Seattle Storm	16	10	6	32	23	87
Sacramento Senators	16	3	13	20	43	40
South	GP	w	L	GF	GA	Pts Pts
San Diego Nomads	GP 16	W	<u>L</u>	GF 30	GA 18	Pts 99
			4 6			
San Diego Nomads	16	12		30	18	99
San Diego Nomads L.A. Heat	16 16	12 10	6	30 35	18 19	99 81

1989 AMERICAN SOCCER LEAGUE STANDINGS

Northern Division	GP	W	L	GF	GA	Pts
Washington Stars	20	14	6	19	14	37
Boston Bolts	20	13	7	27	19	37
Albany Capitals	20	11	9	29	19	36
Maryland Bays	20	9	11	28	32	27
New Jersey Eagles	20	6	14	21	35	21
Southern Division	GP	w	L	GF	GA	Pts
Tampa Bay Rowdies	20	12	8	32	25	35
Fort Lauderdale Strikers	20	12	8	33	25	35
Washington Diplomats	20	11	9	32	26	33
Orlando Lions	20	9	11	25	20	30
Miami Sharks	20	3	17	20	51	9

1989 WSL & ASL PLAYOFFS

WSL Playoffs

Semifinals

San Francisco Bay 2, L.A. 1 (PK)

San Diego 2, Portland 1

Final

San Diego 1, San Francisco Bay 0

ASL Playoffs

Sem-finals

Boston def. Tampa Bay (2-0) Fort Lauderdale def. WA Stars (2-0)

Final

Fort Lauderdale def. Boston (2-1)

WSL-ASL Final

Fort Lauderdale 3, San Diego 1



1988 WESTERN SOCCER LEAGUE STANDINGS

	GP	w	L	GF	GA	Pts
Seattle Storm	12	10	2	25	10	83
San Diego Nomads	12	9	3	23	17	76
San Jose Earthquakes	12	7	5	20	19	61
L.A. Heat	12	7	5	20	17	61
California Kickers	12	3	9	17	28	35
F.C. Portland	12	1	11	16	32	22

1988 AMERICAN SOCCER LEAGUE STANDINGS

Northern Division	GP	w	L	GF	GA	Pts
New Jersey Eagles	20	15	5	39	24	45
Maryland Bays	20	12	8	32	31	36
Washington Stars	20	11	9	31	28	33
Boston Bolts	20	9	11	31	33	27
Albany Capitals	20	7	13	26	35	21
Southern Division	GP	w	L	GF	GA	Pts
Southern Division Fort Lauderdale Strikers	GP 20	W	L	GF 46	GA 25	Pts 42
			6 10			
Fort Lauderdale Strikers	20	14	-	46	25	42
Fort Lauderdale Strikers Washington Diplomats	20 20	14 10	10	46 27	25 30	42 30

1988 WSL PLAYOFFS

Semifinals

San Jose 2, San Diego 1 (PK)

Final

Seattle 5, San Jose 1

1988 ASL PLAYOFFS

Semifinals

WA. Diplomats def. New Jersey (2-1) Fort Lauderdale def. Maryland (2-1)

Final

WA Diplomats def. Ft. Lauderdale (2-0)

1987 WESTERN SOCCER ALLIANCE STANDINGS

	GP	w	L	GF	GA	Pts
San Diego Nomads	10	6	4	17	9	31
F.C. Seattle Storm	10	5	5	16	14	31
San Jose Earthquakes	10	5	5	21	13	31
L.A. Heat	10	5	5	9	16	24
F.C. Portland	10	5	5	9	15	24
California Kickers	10	4	6	11	16	23

1987 PLAYOFFS

Semifinal

San Jose 3, Seattle 0

Final

San Diego 3, San Jose 1

1986 WESTERN SOCCER ALLIANCE STANDINGS

				-	~-	•	D4 -
	GP	w	L		GF	GA	Pts
Hollywood Kickers	14	8	2	4	21	13	28
F.C. Seattle Storm	14	6	6	2	20	19	20
F.C. Portland	14	6	6	2	19	22	20
L.A. Heat	14	4	5	5	15	14	17
San Diego Nomads	14	4	6	4	18	20	16
San Jose Earthquakes	14	3	7	4	23	32	13
Edmonton Brick Men	14	3	8	3	18	28	12

1985 WESTERN SOCCER ALLIANCE CHALLENGE SERIES

	GP	w	L	т	GF	GA	Pts
San Jose Earthquakes	7	4	2	1	10	9	13
F.C. Seattle	7	3	3	1	16	11	10
Victoria Riptides	7	3	3	1	13	13	10
F.C. Portland	7	1	4	2	8	16	5



2010 USL	Second	Division	Honors

Lamar Neagle Scoring Champion: I amar Neagle Goal Scoring Champion: Lamar Neagle Assist Leader: Mike Burke Tom Heinemann

GAA Champion: Ronnie Pascale Rookie of the Year: Jeremy Deighton Goalkeeper of the Year: Hunter Gilstrap Defender of the Year: Shintaro Harada Coach of the Year: Mike Anhaeuser Executive of the Year Shelley Sowers Organization of the Year:

2009 USL Second Division Honors Jamie Watson

MVP: Scoring Champion: Goal Scoring Champion: Jamie Watson Matthew Delicate Assist Leader: Kenny Bundy GAA Champion: Chase Harrison Rookie of the Year Tiyi Shipalane Goalkeeper of the Year: Ronnie Pascale Yomby William Defender of the Year Coach of the Year: David Irving Executive of the Year: Pete Medd Organization of the Year

2008 USL Second Division Honors Dustin Swinehart

Mike Burke

Mark Schulte

Tom Enastrom

Stanley Nyazamba

Scoring Champion: Dustin Swinehart Goal Scoring Champion: Dustin Swinehart Assist Leader: GAA Champion: Eric Reed Rookie of the Year: Goalkeeper of the Year: Terry Boss Defender of the Year: Coach of the Year: Mark Steffens Executive of the Year: Organization of the Year:

2007 USL Second Division Honors MVP: Mike Burke

Scoring Champion: Jacob Coggins Goal Scoring Champion: Jacob Coggins Assist Leader: Mike Burke Hunter Gilstrap GAA Champion: Rookie of the Year: Stephen Astwood Goalkeeper of the Year: Ronnie Pascale Defender of the Year: Mark Schulte Coach of the Year: Martin Rennie Executive of the Year: Mark Geissbauer Organization of the Year:

2006 USL Second Division Honors Robert Ssejjemba

MVP-Scoring Champion: Robert Ssejjemba Goal Scoring Champion: Robert Ssejjemba Assist Leader: Chris Carrieri Goalkeeper of the Year: Ronnie Pascale Rookie of the Year: Nowaf Jaman Defender of the Year: Gary Sullivan Coach of the Year: Jon Pickup Executive of the Year: Tom Engstrom Organization of the Year:

2005 USL Second Division League Honors MVP-Jacob Coggins Jacob Coggins

Scoring Champion: Goal Scoring Champion: Jacob Coggins Assist Leader: Neil Krause Goalkeeper of the Year: Chris McClellan Rookie of the Year: Chad Severs Defender of the Year: Josh Rife Coach of the Year: Bill Becher Executive of the Year: Rick Andre Organization of the Year:

2004 USL Pro Soccer League Honors MVP: Jacob Coggins

Scoring Champion: Jacob Coggins Goal Scoring Champion: Jacob Coggins Jacob Coggins Assist Leader: Dustin Swinehart

Goalkeeper of the Year: Chad Sackett Rookie of the Year: Said Ali Defender of the Year: Tim Karalexis Coach of the Year: Mark Steffens Executive of the Year: Tom Engstrom Organization of the Year:

Charleston Charleston Charleston Richmond Charleston Richmond Pittsburgh Pittsburgh Pittsburgh Charleston Richmond Charleston

Wilmington Wilmington Richmond Wilmington Harrisburg Harrisburg Richmond Richmond Wilmington Baltimore Richmond

Charlotte Charlotte Charlotte Richmond Cleveland Richmond Charlotte Cleveland Charlotte Charlotte Cleveland

Richmond Charlotte Charlotte Richmond Cleveland Bermuda Richmond Cleveland Cleveland Cleveland Richmond

Richmond Richmond Richmond Richmond Richmond Cincinnati Long Island Cincinnati Charlotte Richmond

Charlotte Charlotte Charlotte Western Mass Charlotte Harrisburg Charlotte Harrisburg Western Mass Harrisburg

Charlotte Charlotte Charlotte Charlotte Charlotte Utah Pittsburgh Wilmington Charlotte Charlotte Charlotte

2003 USL Pro Select League Honors MVP-Rob Jachym

Scoring Champion: Goal Scoring Champion: Assist Leader: Goalkeeper of the Year: Rookie of the Year: Defender of the Year: Coach of the Year Executive of the Year: Organization of the Year:

Chad Sackett Anthony Bussard David Palmer Joe Brown Derek Yerdon

James Proctor

Nathan Kipp

Carlos Sousa

Chris Agnello

Joe Brown

Fadi Afash

Fadi Afash

BJ McNicol

.I.I Wozniak

Walter Valesky

Mark Manganello

Steve Danbusky

Julio Cesar Dos Santos

Julio Cesar Dos Santos

Rob Jachym

Rob Jachym

James Proctor

Western Mass Western Mass Western Mass Western Mass Utah California Carolina Carolina Wilmington Wilmington

New Jersey

New Jersey

Connecticut

Connecticut

Carolina

Carolina

Wilmington

Rhode Island

Wilmington

Stanislaus

Stanislaus

Stanislaus

Wilmington

Western Mass

Boston

Utah

Utah

Utah

Utah

Western Mass

2002 D3 Pro League Honors Julio-Cesar Dos Santos New Jersey

MVP: Scoring Champion: Goal Scoring Champion: Assist Leader: Goalkeeper of the Year: Rookie of the Year: Defender of the Year: Coach of the Year

Executive of the Year: Organization of the Year: 2001 D3 Pro League Honors MVP-

Scoring Champion: Goal Scoring Champion: Assist Leaders: GAA Champion: Goalkeener of the Year-Rookie of the Year: Defender of the Year: Coach of the Year:

Manuel Brasil Luciano Faccilongo Steve Nicol Executive of the Year: Rick Andre Organization of the Year: 2000 D3 Pro League Honors MVP-

Julio-Cesar Dos Santos New Jersey Scoring Champion: Julio-Cesar Dos Santos New Jersey Goal Scoring Champion: Julio-Cesar Dos Santos New Jersey Assist Leader: Harold Calvo Arizona

Joe Munoz Chico Goalkeeper of the Year: Matt Nelson Cape Cod Rookie of the Year: Fadi Afash Stanislaus Defender of the Year: Adolfo Ovalle Utah Coach of the Year: Robert McCourt New Jersey Executive of the Year: Tom Engstrom Charlotte Organization of the Year: Utah

Luis Orrellana, 56

Luis Orrellana, 24

Gabriel Gentile, 13

Christopher Lewis

Brandon Hearron

Shawn Kowalewski

Toye Oshoniyi

Luis Orrellana

Luis Orrellana, 39

Michael Butler, 39

Luis Orrellana, 15

Michael Butler, 15

Virgil Stevens, 15

Gabe Jones, 12

Daniel Britton

Michael Butler

Mate Kozul

Lovelace Ackah

1999 D3 Pro League Honors Luis Orrellana

MVP: Scoring Champion: Goal Scoring Champion: Assist Leader: Goalkeeper of the Year: Rookie of the Year: Defender of the Year-Coach of the Year

Executive of the Year: Organization of the Year: 1998 D3 Pro League Honors

Scoring Champion: Goal Scoring Champion:

Assist Leader: Goalkeeper of the Year: Rookie of the Year: Defender of the Year: Coach of the Year:

1997 D3 Pro League Honors MVP:

Scoring Champion: Goal Scoring Champion: Assist Leader Goalkeeper of the Year: Rookie of the Year: Defender of the Year: Coach of the Year:

1996 Pro League Honors MVP:

Scoring Champion: **Goal Scoring Champion:** Assist Leader:

Chico Chico Chico Texas

Wilmington Chico Roanoke Paul 'Archie' Movlan Reading Wilmington Western Mass

> Chico Chico Western Mass Chico

Western Mass Tulsa Austin Roanoke Western Mass Chicago

Arizona

Orrett Prendergast Florida Orrett Prendergast, 61 Florida Orrett Prendergast, 29 Florida Luis Orellana, 15 Chico J.J. Wozniak San Francisco

Gabe Eastman Stanislaus New Jersey Omid Namazi Tom Simpson San Francisco Everett

Craig Beeson Philbert Jones, 46 Charlotte Patrick Olalere, 20 Charleston James DeDeus, 15 New Hampshire Goalkeeper of the Year: Rookie of the Year: Coach of the Year:

Organization of the Year:

1996 Select League Honors

MVP: Scoring Champion: Goal Scoring Champion: Assist Leader: Goalkeeper of the Year:

Rookie of the Year: Coach of the Year: Organization of the YearChris Carmiento Juan Sastoque Alan Dicks

Dan Stebbins Dan Stebbins Dan Stebbins Oswaldo Ortiz Scott Garlick Luis Murillo Alan Dicks

Hawaii Dallas/Ft Worth Carolina Reading

> Milwaukee Milwaukee Milwaukee Tampa Bay Carolina Tampa Bay Carolina Minnesota

1995 Pro League Honors

Scoring Champion: Goal Scoring Champion: Assist Leader Goalkeeper of the Year: Rookie of the Year: Coach of the Year:

Giovanni Savarese Flavio Ferri Flavio Ferri Wane Lobring Jim Adams Junior Buzz Lagos

Long Island San Antonio San Antonio Louisville Columbus Tampa Bay Minnesota

2010 USL-2 All-League First Team G Hunter Gilstrap D Dustin Bixler Pittsburgh Harrisburg D Gareth Evans D Shintaro Harada D Yomby William Real Maryland Pittsburgh Richmond M Alioune Gueye Charleston M Jorge Herrera M Luke Vercollone Charlotte Richmond F Matt Delicate Richmond Charleston Charleston Lamar Neagle

2010 USL-2 All-League Second Team G Brian Levey D Anthony Calvano Real Maryland Harrisburg D Greg Dalby D Sascha Gorres Charlotte Richmond D David Hertel Richmond Michael Burke Richmond M Rudolph Mayard Charleston M Jason Pelletier M Darren Toby F Jeremy Deighto Harrisburg Charlotte Jeremy Deighton Pittsburgh Chad Severs Pittsburgh

2009 USL-2 All-League First Team G Ronnie Pascale Richmond Dustin Bixler Harrisburg John Borraio Marvland Shintaro Harada Yomby William Kenny Bundy Mike Burke D M M M Baltimore Richmond Wilmington Richmond Jorge Herrera Tiyi Shipalane Charlotte F Matthew Delicate Richmond Jamie Watson Wilmington

2009 USL-2 All-League Second Team

Chase Harrison Harrishuro Colin Falvey Sascha Gorres Wilmingtor Richmond Andrew Marshall Justin Evans Jamie Franks D M M Baltimore Pittsburgh Wilmington Amaury Nunes Val Teixeira Charlotte Baltimore Damico Coddington Rermuda Chad Severs

М

F

2008 USL-2 All-League First Team Terry Boss Brady Bryant Sascha Gorres Charlotte Charlotte Richmond D D M Mark Schulte Cleveland Steve Shak Charlotte Mike Burke Richmond Floyd Franks Cleveland M F F Shintaro Harada Baltimore Jorge Herrera Charlotte Boyzzz Khumalo Pittsburgh Dustin Swinehart Charlotte

2008 USL-2 All-League Second Team Richmond Ronnie Pascale Dustin Bixler Trevor McEachron Harrisburg Richmond D Federico Molinari Western Mass Ď M Dame Walters Wilmington Trev Alexander Wilmington M Pittsburgh Justin Evans Matthew Mbuta Baltimore Gary Brooks Baltimore Sallieu Bundu Cleveland Jeff Deren

Western Mass

2007 USL-2 All-League First Team Ronnie Pascale Richmond Ď Nelson Akwari Charlotte

Jay Willis Mike Burke Matthew Mbuta M M F Adam Moffat Matt Watson Steven Astwood Gary Brooks Jacob Coggins

2007 USL-2 All-League Second Team

GDD Matt Nelson James Greenslit Shintaro Harada Michael Lookingland Ashleigh Townsend Maciel Everson M Mo Oduor Brian Ombiji Steve Shak M Nigel Codrington Robert Ssejjemba

06 USL-2 All-League First Team

GDD Ronnie Pascale Marc Hubbard Derek Smith Gary Sullivan Mike Burke Sascha Gorres М Everson Maciel Dustin Swinehart Chris Bagley Almir Barbosa Robbert Ssejjemba

2006 USL-2 All-League Second Team

Jordan James Cody Bragg n Kevin Nylen Josh Rife Josh Barton Chris Carrieri M M George Corrie Greg Schroeder Jacob Coggins David Flavius Omar McFarlane

05 USL-2 All-League First Team Chris McClellan Shane Crawford G Josh Rife Derek Smith Gary Sullivan Everson Maciel Derek Popovich M M Dustin Swinehart Jacob Coggins Sumed Ibrahim Rigels Qosa

G Paul Grafer Brandon Curran Nathan Salsi Tiest Sondaal Matt Chulis M Jack Cummings Ishmael Mintah David Schofield M James Gledhill Ryan Miller Chad Severs

G Chad Sackett Tim Karalexis D D M Nathan Salsi Tiest Sondaal Richard Fleming Everson Maciel Derek Potteiger

Western Mass Richmond CP Baltimore Cleveland Richmond Bermuda CP Baltimore Charlotte

D

MM

D

M M M

Harrisburg New Hampshire CP Baltimore Harrisburg Cincinnati Western Mass

Harrisburg Harrisburg Charlotte Richmond

Richmond New Hampshire Cincinnati Long Island Richmond Richmond Western Mass Charlotte Wilmington New Hampshire

Richmond

Cincinnati Pittsburgh Wilmington Charlotte Cincinnati Richmond Wilmington Charlotte Charlotte Pittsburgh Western Mass

Charlotte Charlotte Cincinnati Long Island Western Mass Wilmington Charlotte Charlotte Harrisburg

2005 USL-2 All-League Second Team

Long Island New Hampshire Pittsburgh Cincinnati Long Island Cincinnati Charlotte Harrishurg Wilmington Wilmington

Harrisburg

2004 PSL All-League First Team

Utah Wilmington Pittsburgh Pittsburgh New Hampshire Western Mass Harrisburg

Dustin Swinehart Charlotte Said Ali Jacob Coggins Pittsburgh Charlotte Biorn Hansen New Hampshire

04 PSL All-League Second Team Chris Robinson Wilmer Cahrera Long Island Trevor Persson Josh Rife Charlotte Kenny Bundy Carlo Espinosa Wilmington Long Island Utah Alejandro Gutierrez Alex Tobon-Villa Westchester David Flavius Herculez Gomez Pittsburgh San Diego Evaud Thompson Westchester

2003 PSL All-League

had Sackett Utah Tim Karalevis Wilmington David Palmer Danny Parkin Carolina Westchester Steve Armas Carolina Georges Haba Woitek Krakowiak New York New Jersey Eric Puls Reading Julio-Cesar Dos Santos New York erek Etienne Long Island Rob Jachym Western Mass

2002 USL PRO Select League All-League G

Nathan Kipp Tyler Hughes Wilmington Shalrie Joseph Adolfo Ovalle New York Utah Steve Danbusky Majik Agu Johnnie Keen D M M Connecticut South Jersey Wilmington James Proctor M F F Western Mass Jair Ribeiro Connecticut Julio-Cesar Dos Santos Herculez Gomez New Jersey San Diego Anthony Maher

2001 D3 PRO League All-League Stanislaus JJ Wozniak Luciano Faccilongo Gabe Eastman New Jersey D M M Steve Nicol Roston Manuel Brasil Stanislaus Teofilo Cubillas Wilmington M Joe Munoz Chico Rhode Island Manuel Brito Fadi Afash Utah Mark Manganello Rhode Island Ron Murphy New Hampshire

D M M

М

F

D

М

M

Luis Orellana

2000 D3 PRO League All-League Matt Nelson ape Cod Adolfo Ovalle Kyle Fletcher Utah Western Mass Luciano Faccilongo New Jersey Joe Munoz Eric Puls Chico Reading Dustin Swinehart Julio-Cesar Dos Santos Charlotte New Jersey Jonathan Sogbie Rhode Island Jose Espindola Carolina Fadi Afash Stanislaus

Christopher Lewis

1999 D3 PRO League All-League First Team Wilmington Reading Western Mass Ian Hennessy Paul Kelly Tove Oshinivi Roanoke Joel Ogbunamiri Ryan Leib New Hampshire Charlotte Harold Calvo Eric Puls Ryan Walker Arizona Reading Wilmington Rob Jachym Western Mass

Chico

1999 D3 PRO League All-League Second Team

G	Brandon Hearron	Chico
D	Marc Madeley	Austin
D	Paul Zgalich	South Jersey
D	Joe Stuart	Chico
D	Ted Gillen	New Jersey
M	Marlon Burgess	South Carólin
M	Gabriel Gentile	Texas
M	Matthew Miles	South Jersey
F	Dustin Swinehart	Charlotte
F	Julio-Cesar Dos Santos	New Jersey
F	Edgar Hernandez	Texas

1998 D3 PRO League All-Leagu

100	o Do FNO League A
G	Daniel Britton
D	Lovelace Ackah
D	Ted Gillen
D	David Gouldstone
M	Gabe Jones
M	Jeff Johnson
M	Paulo Dos Santos
M	Mark Phillips
F	Virgil Stevens
F	Michael Butler
F	Luis Orellana

GDDDMMMMFFF

36 D3 PRO League All-Le	eague Second ream
Paul Royal	South Jersey
Danny Mack	Stanislaus
Michael Richardson	Chicago
Joe Stuart	Chico
Don Gaillard	Arizona
Simon Cotton	Delaware
Amarildo Oliviera	Rockford
Bruce Lyn	Miami
Chad Jámes	Cleveland
Joe Carver	Chicago
Phil Karn	Reading1999 D3

PRO	League All-League Seco	nd Team
G	Brandon Hearron	Chico
D	Marc Madeley	Austin
	Paul Zgalich [*]	South Jersey
	Joe Stuart	Chico
	Ted Gillen	New Jersey
M	Marlon Burgess	South Carolina
M	Gabriel Gentile	Texas
M	Matthew Miles	South Jersey
F	Dustin Swinehart	Charlotte
F F F	Julio-Cesar Dos Santos	New Jersey
F	Edgar Hernandez	Texas
	•	

1000 D2 DDO Lacque All Lacque First Toom

122	o Do PRO League All-Leag	Jue First realii
G	Daniel Britton	Roanoke
D		Chicago
	Ted Gillen	New Jersey
D	David Gouldstone	Central Jersey
M	Gabe Jones	Austin
M	Jeff Johnson	Myrtle Beach
M	Paulo Dos Santos	Rhode Island
M	Mark Phillips	Indiana
F F	Virgil Stevens	Tulsa
F	Michael Butler	Western Mass
F	Luis Orellana	Chico

•	Edio Orollaria	011100
199	8 D3 PRO League All-L	eague Second Tea
G	Paul Royal	South Jersey
D	Danny Mack	Stanislaus
D	Michael Richardson	Chicago
D	Joe Stuart	Chico
M	Don Gaillard	Arizona
M	Simon Cotton	Delaware
M	Amarildo Oliviera	Rockford
M	Bruce Lyn	Miami
F	Chad Jámes	Cleveland
F	Joe Carver	Chicago
F	Phil Karn	Reading

2010 SECOND DIVISION STANDINGS

	Pts	GP	w	L	т	GF	GA
Charleston Battery	38	20	11	4	5	35	25
Richmond Kickers	33	20	9	5	6	25	20
Pittsburgh Riverhounds	29	20	7	5	8	25	20
Charlotte Eagles	22	20	5	8	7	23	30
Harrisburg City Islanders	19	20	4	9	7	21	30
Real Maryland Monarchs	18	20	3	8	9	16	22

2010 PLAYOFFS

Semifinal

Richmond 2 :: 0 Pittsburgh

USL Second Division Final

Charleston 2 :: 1 Richmond CHA: Lamar Neagle (Tom Heinemann) 26 CHA: Ian Fuller (Tom Heinemann) 52 RIC: Edson Elcock (Sacha Gorres) 73

2010 SCORING LEADERS

Rank	Points	GP	Player Name	Team
1	25	19	Neagle, Lamar	Charleston
2	24	19	Delicâte, Matthew	Richmond
3	19	20	Heinemann, Tom	Charleston
4	14	18	Herrera, Jorge	Charlotte
	14	18	Severs, Chad	Pittsburgh
6	12	18	Hotchkin, David	Harrisburg
7	11	19	Elcock, Edson	Richmond
8	10	11	Ogunseye, Debola	Charlotte
	10	13	Deighton, Jeremy	Pittsburgh
	10	16	Mayard, Pierre Rudolph	Charleston
	10	18	Weekes, Alex	Pittsburgh
	10	20	Gray, Thomas	Pittsburgh
13	9	19	Hunter, Benjamin	Real Maryland
14	7	13	Nunes, Amaury	Charleston
	7	14	Kouadio-Tobey, Lee	Pittsburgh
	7	19	Burke, Michael	Richmond
	7	20	Bloes, Geoffrey	Harrisburg
18	6	12	Darville, Jamie	Real Maryland
	6	16	Zaher, Michael	Charleston
	6	19	Sheanon, William	Harrisburg

2010 ASSIST LEADERS

Rank	Assists	GP	Player Name	<u>Team</u>
1	5	19	Burke, Michael	Richmond
	5	20	Heinemann, Tom	Charleston
3	4	16	Zaher, Michael	Charleston
	4	20	Gray, Thomas	Pittsburgh
5	3	12	Kasiguran, Kai	Harrisburg
	3	14	Kouadio-Tobey, Lee	Pittsburgh
	3	18	Baker, Matt	Pittsburgh
	3	19	Paterson, Nicholas	Real Maryland
	3	20	Bloes, Geoffrey	Harrisburg
	3	20	Gorres, Sascha	Richmond

2010 GOAL SCORING LEADERS

Rank	Goals	GP	Player Name	Team
1	12	19	Neagle, Lamar	Charleston
2	11	19	Delicâte, Matthew	Richmond
3	7	20	Heinemann, Tom	Charleston
4	6	18	Herrera, Jorge	Charlotte
	6	18	Severs, Chad	Pittsburgh
6	5	11	Ogunseye, Debola	Charlotte
	5	13	Deighton, Jeremy	Pittsburgh
	5	16	Mayard, Pierre Rudolph	Charleston
	5	18	Hotchkin, David	Harrisburg
	5	19	Floock, Edson	Richmond

2010 GOALKEEPING LEADERS

Rani	k GAAs	GP	Player Name	<u>Team</u>
1	0.882	17	Pascale, Ronnie	Richmond
2	1.000	18	Gilstrap, Richard	Pittsburgh
3	1.055	18	Levey, Brian	Real Maryland
4.	1.250	8	Waller, Corbin	Charlotte
5	1.307	15	Melia, Timothy	Charleston

^{*}Minimum 720 minutes played

2009 SECOND DIVISION STANDINGS

	Pts	GP	w	L	т	GF	GA
Wilmington Hammerheads	39	20	12	5	3	42	24
Richmond Kickers	39	20	11	3	6	39	18
Harrisburg City Islanders	31	20	9	7	4	31	23
Charlotte Eagles	31	20	8	5	7	40	28
Real Maryland Monarchs	26	20	8	10	2	22	31
Crystal Palace Baltimore	23	20	6	9	5	16	20
Western Mass Pioneers	23	20	6	9	5	21	34
Pittsburgh Riverhounds	22	20	6	10	4	18	27
Bermuda Hogges	16	20	4	12	4	19	43

2009 PLAYOFFS

First Round Real Maryland 1 :: 3 Charlotte	USL Second Division Championship
	Charlotte 1 :: 3 Richmond
Semifinals	CHA: Diego Martins (Darren
August 22	Toby) 14
	RIC: Edson Elcock (David Bulo
Harrisburg 0 :: OT :: 1 Richmond	RIC: John DiRaimondo 83
Charlotte 1 :: 0 Wilmington	RIC: David Bulow (penalty) 86

vision Richmond

tins (Darren ock (David Bulow) 63 mondo 83

2009 SCORING LEADERS

Rank	Points	GP	Player Name	Team
1	30	16	Watson, Jamie	Wilmington
2	28	20	Delicâte, Matthew	Richmond
3	20	12	Nunes, Amaury	Charlotte
4	19	19	Barbosa, Almir	Western Mas
	19	19	Severs, Chad	Harrisburg
6	18	18	Shipalane, Tiyiselani	Harrisburg
	18	19	Bulow, David	Richmond
	18	19	Herrera, Jorge	Charlotte
9	17	20	Bundy, Kenneth	Wilmington
	17	20	Swinehart, Dustin	Charlotte
11	15	14	Brooks, Gary	Maryland
12	14	18	Martins, Diego	Charlotte
13	13	15	Jerome, Randolph	Pittsburgh
	13	18	Burke, Michael	Richmond
15	12	18	Noviello, Jyler	Wilmington
16	11	20	Fisher, Stephen	Harrisburg
17	10	12	Hufstader, Philip	Wilmington
	10	18	Pelletier, Jason	Harrisburg
	10	18	Teixeira, Valdemar	Baltimore
20	9		Two players tied	

2009 GOAL SCORING LEADERS

Rank	Goals	GP	Player Name	Team
1	13	20	Delicâte, Matthew	Richmond
2	12	16	Watson, Jamie	Wilmington
3	9	12	Nunes, Amaury	Charlotte
	9	19	Barbosa, Almir	Western Mass
	9	19	Bulow, David	Richmond
	9	19	Severs, Chad	Harrisburg
7	7	20	Swinehart, Dustin	Charlotte
8	6		Five players tied	

2009 ASSIST LEADERS

Rank	Assists	GP	Player Name	Team
1	9	20	Bundy, Kenneth	Wilmington
2	7	18	Burke, Michael	Richmond
3	6	16	Watson, Jamie	Wilmington
	6	18	Martins, Diego	Charlotte
	6	18	Shipalane, Tiyiselani	Harrisburg
	6	19	Herrera, Jorge	Charlotte
7	5	12	Klukowski, Yan	Western Mass
	5	17	Gorres, Sascha	Richmond
	5	20	Fisher, Stephen	Harrisburg
10	4		Two players tied	•

2009 GOALKEEPING LEADERS

Rank	GAAs	GP	Player Name	Team
1	0.812	16	Harrison, Chase	Harrisburg
2	0.900	20	Pascale, Ronnie	Richmond
3	1.000	10	Ceus, Steward	Charlotte
	1.000	10	Thorpe, James	Western Mass
5	1.018	20	Rowland, Brian	Baltimore
6	1.279	16	Waltman, Danny	Pittsburgh
7	1.371	13	Sattler, Daryl	Wilmington
8	1.461	13	Kern, Dave	Maryland
9	2.331	11	Williams, Jason	Bermuda
*Minii	mum 900) minu	ites played	





2008 USL SECOND DIVISION STANDINGS

	Pts	GP	w	L	т	GF	GA
Charlotte Eagles	44	20	13	2	5	45	15
Richmond Kickers	44	20	14	4	2	48	20
Cleveland City Stars	37	20	10	3	7	33	16
Crystal Palace Baltimore	34	20	11	8	1	30	30
Harrisburg City Islanders	31	20	7	3	10	33	20
Western Mass Pioneers*	20	20	5	9	6	19	29
Wilmington Hammerheads	19	20	4	9	7	32	33
Pittsburgh Riverhounds	18	20	4	10	6	25	37
Bermuda Hogges	17	20	5	13	2	21	50
Real Maryland Monarchs*	10	20	3	15	2	15	51

^{* 1} point deduction for use of ineligible player

2008 PLAYOFFS

First Round August 13

Harrisburg (6) 2 :: PK :: 2 (7) Baltimore Western Mass 2 :: 4 Cleveland

Semifinals August 16

Baltimore 1 :: 2 Charlotte Cleveland 1 :: OT :: 0 Richmond

USL Second Division Championship August 23

Charlotte 1 :: 2 Cleveland

2007 SECOND DIVISION STANDINGS

	Pts	GP	w	L	т	GF	G/
Richmond Kickers	41	20	12	3	5	37	15
Cleveland City Stars	39	20	10	1	9	31	14
Harrisburg City Islanders	38	20	11	4	5	26	15
Charlotte Eagles	35	20	11	7	2	40	29
Crystal Palace Baltimore	32	20	9	6	5	27	20
Western Mass Pioneers	27	20	7	7	6	25	26
Wilmington Hammerheads	19	20	4	9	7	22	30
Cincinnati Kings	17	20	4	11	5	29	41
New Hampshire Phantoms *	13	20	3	12	5	16	34
Bermuda Hogges	12	20	3	14	3	16	45
* 1 point deduction for use of ineligible	plaver						

2007 PLAYOFFS

Semifinals August 18

Charlotte 1 :: OT :: 2 Richmond

Harrisburg 1 :: OT :: 0 Cleveland

USL Second Division Championship August 25

Harrisburg (8) 1 :: PK :: 1 (7) Richmond HAR: Brian Ombiji (David Schofield) 45 RIC: Ricky Schramm (Mike Burke) 75

2006 SECOND DIVISION STANDINGS

	Pts	GP	w	L	Т	GF	GA
Richmond Kickers	43	20	13	3	4	50	20
Charlotte Eagles	32	20	8	4	8	29	27
Pittsburgh Riverhounds	30	20	8	6	6	27	20
Cincinnati Kings	30	20	9	8	3	28	27
New Hampshire Phantoms*	27	20	9	10	1	27	43
Western Mass Pioneers	27	20	8	9	3	31	28
Harrisburg City Islanders	27	20	8	9	3	34	35
Wilmington Hammerheads	19	20	4	9	7	30	31
Long Island Rough Riders	14	20	3	12	5	15	40

^{* 1} point deduction for use of ineligible player

2006 PLAYOFFS

Semifinals August 18 & 19

Charlotte 4 :: 0 Pittsburgh Pittsburgh 1 :: 2 Charlotte Agg: Charlotte 6 :: 1 Pittsburgh

August 18 & 20

Cincinnati 1 :: 2 Richmond Richmond 0 :: 0 Cincinnati Agg: Richmond 2 :: 1 Cincinnati

USL Second Division Championship August 26

Charlotte 1 :: 2 Richmond

RIC: Ssejjemba (pen.) 9 RIC: Carrieri (Knight) 34 CHA: Spencer 90

2005 SECOND DIVISION STANDINGS

	Pts	GP	w	L	<u>T</u>	GF	<u>GA</u>
Western Mass Pioneers	43	20	13	3	4	41	22
Charlotte Eagles	41	20	13	5	2	44	20
Harrisburg City Islanders	41	20	12	3	5	43	24
Wilmington Hammerheads	38	20	12	6	2	45	23
Cincinnati Kings	26	20	7	8	5	28	23
Long Island Rough Riders	21	20	7	13	0	29	42
Pittsburgh Riverhounds	21	20	6	11	3	32	25
New Hampshire Phantoms	21	20	6	11	3	29	38
Northern Virginia Royals	6	20	2	18	0	16	90

2005 PLAYOFFS

Semifinals

August 18 & 20

Charlotte 0 :: 1 Harrisburg Harrisburg 1 :: 2 Charlotte OT: Harrisburg 0 :: 2 Charlotte Agg: Harrisburg 2 :: OT :: 4 Charlotte

August 17 & 20

Western Mass 0 :: 1 Wilmington Wilmington 1 :: 3 Western Mass Agg: Wilmington 2 :: 3 Western Mass

USL Second Division Championship August 27

Charlotte 2 :: 2 Western Mass CHA: Coggins (Long) 2 WM: McFarlane 43 WM: Fernandes 46 CHA: Meek 90 Charlotte win penalties 5-4

2004 PRO SOCCER LEAGUE STANDING

Atlantic Division	Pts	GP	w	L	т	GF	GA
Pittsburgh Riverhounds	52	20	17	2	1	48	17
Harrisburg City Islanders	33	20	10	7	3	40	25
Long Island Rough Riders	25	20	8	11	1	31	43
Northern Division	Pts	GP	w	L	Т	GF	GA
New Hampshire Phantoms	31	20	10	9	1	46	33
Westchester Flames	27	20	8	9	3	38	43
Western Mass Pioneers	26	20	8	10	2	34	34
Southern Division	Pts	GP	w	L	Т	GF	GA
Charlotte Eagles	44	20	14	L	T	53	19
Charlotte Eagles Wilmington Hammerheads	44 33	20 19	14 10	6	3	53 32	19 20
Charlotte Eagles	44	20	14		2 3 0	53	19
Charlotte Eagles Wilmington Hammerheads	44 33	20 19	14 10	6	3 0 T	53 32 18 GF	19 20 64 GA
Charlotte Eagles Wilmington Hammerheads Northern Virginia Royals* Western Division Utah Blitzz	44 33 6 Pts 36	20 19 19 20	14 10 3 W	6 16 L	3 0 T 3	53 32 18 GF 39	19 20 64 GA 16
Charlotte Eagles Wilmington Hammerheads Northern Virginia Royals* Western Division	44 33 6 Pts	20 19 19	14 10 3	6 16 L	3 0 T	53 32 18 GF	19 20 64 GA

^{* 3} point deduction for use of ineligible player, * 3 point deduction for forfeit

2004 PRO SOCCER LEAGUE PLAYOFFS

Southern Division Final Charlotte 2 :: 2 Wilmington Wilmington 2 :: 3 Charlotte

(Charlotte wins series 5-4 on aggregate)

Western Division Final San Diego 0 :: 1 Utah

Atlantic Division Final
Pittsburgh 4:: 0 Harrisburg
Harrisburg 1:: 3 Pittsburgh
(Pittsburgh wins series 7-1 on aggregate)

Nothern Division Final

New Hampshire only qualified team

League Semifinals Pittsburgh 0 :: 1 Utah New Hampshire 0 :: 1 Charlotte

PSL Championship Saturday, September 4, 2004

Utah (5) 2 :: (PK) :: 2 (4) Charlotte

2003 PRO SOCCER LEAGUE STANDING

Northern Region	Pts	GP	w	L	т	GF	GA
New Hampshire Phantoms	35	20	11	7	2	32	22
Westchester Flames	33	20	11	9	0	36	40
Western Mass Pioneers	25	20	8	11	1	43	35
Atlantic Region	Pts	GP	w	L	т	GF	GA
Long Island Rough Riders	42	20	13	4	3	41	21
New Jersey Stallions	29	20	9	9	2	36	32
New York Freedoms [^]	29	20	8	6	6	30	28
Reading Rage	15	20	5	15	0	24	59
Southerern Region	Pts	GP	w	L	Т	GF	GA
Carolina Dynamo	46	20	14	2	4	45	16
Wilmington Hammerheads	36	20	11	6	3	43	23
Northern Virginia Royals [^]	18	20	6	13	1	20	34
Western Region	Pts	GP	w	L	т	GF	GA
Utah Blitzz	39	20	12	5	3	46	20
California Gold	36	20	11	6	3	39	30
San Diego Gauchos	10	20	3	16	1	19	49

[^] denotes point deducted for use of inelligible player

2003 PRO SOCCER LEAGUE PLAYOFFS

Southern Region Carolina 1 :: 1 Wilmington Wilmington 2 :: 0 Carolina (Wilmington wins series 3-1 on aggregate)

Western Region California 0 :: 1 Utah

Atlantic Region New Hampshire 0 :: 3 Westchester Westchester 2 :: 3 New Hampshire (Westchester wins series 5-3 on aggregate)

Nothern Region New Hampshire 0 :: 3 Westchester Westchester 2 :: 3 New Hampshire (Westchester wins series 5-3 on aggregate)

League Semifinals New Jersey (0) 3 :: PK :: 3 (3) Westchester Wilmington 2 :: 1 Utah

USL-PSL Championship Saturday, August 23, 2002 Westchester 1: 2OT: 2 Wilmington

2002 D3 PRO LEAGUE STANDING

Atlantic Conference	Pts	GP	w	L	Т	GF	GA	GD	BP
Long Island Rough Riders	64	20	13	6	1	54	26	28	11
New York Freedoms	58	20	13	7	0	38	30	8	6
New Jersey Stallions	56	20	12	8	0	44	32	12	8
South Jersey Barons	34	20	7	10	3	30	40	-10	3
Reading Rage	15	20	3	16	1	26	53	-27	2
Northern Conference	Pts	GP	w	L	Т	GF	GA	GD	BP
Western Mass Pioneers	62	20	14	5	1	44	24	20	5
Connecticut Wolves	46	20	10	8	2	32	31	1	4
Westchester Flames	34	20	7	10	3	22	29	-7	3
New Hampshire Phantoms	21	20	4	13	3	20	45	-25	2
Southern Conference	Pts	GP	w		т	GF	GA	GD	ВР
Southern Conterence	<u> FIS</u>						<u> </u>		
Wilmington Hammerheads	69	20	14	4	2	58	25	33	11
				4 6					
Wilmington Hammerheads	69	20	14		2	58	25	33	11
Wilmington Hammerheads Greenville Lions	69 52	20 20	14 11	6	2	58 43	25 26	33 17	11 5
Wilmington Hammerheads Greenville Lions Carolina Dynamo	69 52 46	20 20 20	14 11 9	6 6	2 3 5	58 43 35	25 26 25	33 17 10	11 5 5
Wilmington Hammerheads Greenville Lions Carolina Dynamo Northern Virginia Royals	69 52 46 15	20 20 20 20 20	14 11 9 3	6 6 17	2 3 5 0	58 43 35 26	25 26 25 67	33 17 10 -41	11 5 5 3
Wilmington Hammerheads Greenville Lions Carolina Dynamo Northern Virginia Royals Western Conference	69 52 46 15 Pts	20 20 20 20 20	14 11 9 3	6 6 17 L	2 3 5 0	58 43 35 26 GF	25 26 25 67 GA	33 17 10 -41 GD	11 5 5 3 BP
Wilmington Hammerheads Greenville Lions Carolina Dynamo Northem Virginia Royals Western Conference Utah Blitzz	69 52 46 15 Pts 74	20 20 20 20 20 GP	14 11 9 3 W	6 6 17 L	2 3 5 0 T	58 43 35 26 GF 52	25 26 25 67 GA	33 17 10 -41 GD	11 5 5 3 BP 9
Wilmington Hammerheads Greenville Lions Carolina Dynamo Northern Virginia Royals Western Conference Utah Blitzz San Diego Gauchos	69 52 46 15 Pts 74 48	20 20 20 20 20 GP 20 20	14 11 9 3 W 16 10	6 6 17 L 3 7	2 3 5 0 T 1 3	58 43 35 26 GF 52 38	25 26 25 67 GA 20 29	33 17 10 -41 GD 32 9	11 5 5 3 BP 9 5

Note: Four points for regulation or overtime win, one point for a tie, one bonus point for scoring three or more

goals in a game. *One point deducted for use of ineligible player

2002 D3 PRO LEAGUE PLAYOFFS

Atlantic Conference Conference Final

New York (3) 2 @ Long Island 2 (5) (PK)

Northern Conference Conference Final

Western Mass 2 @ Connecticut 0 Connecticut 3 @ Western Mass 2 (Connecticut wins series 5-4 in points)

Southern Conference First Round

Carolina 1 @ Greenville 0 Western Conference

First Round

Arizona 0 @ San Diego 3 Conference Final San Diego 0 @ Utah 1 (OT)

D3 PRO League Semifinals Utah 1 @ Wilmington 3

Connecticut 0 @ Long Island 3 D3 PRO League Championship Saturday, August 24, 2002 Long Island 2 @ Wilmington 1

Northern Conference	GP	W	L	T	GF	GA	BP	Pts
Boston Bulldogs	18	10	6	2	41	26	8	50
New Jersey Stallions	18	9	7	2	26	25	3	41
New Hampshire Phantoms	18	8	8	2	35	31	7	41
Reading Rage	18	8	8	2	32	33	5	39
Rhode Island Stingrays	18	8	9	1	34	39	5	38
South Jersey Barons	18	6	11	1	35	42	5	30
Western Mass Pioneers	18	6	11	1	29	36	4	29
Southern Conference	GP	W	L	T	GF	GA	BP	Pts
Wilmington Hammerheads	18	11	7	0	39	25	6	50
Carolina Dynamo	18	9	6	3	29	20	5	44
Greenville Lions	18	5	10	3	24	30	4	27
Northern Virginia Royals	18	1	17	0	8	67	0	4
Western Conference	GP	W	L	T	GF	GA	BP	Pts
Utah Blitzz	18	14	3	1	59	22	11	68
Chico Rooks	18	11	6	1	43	25	7	52
Stanislaus United Cruisers	18	10	7	1	32	31	4	45
Arizona Sahuaros*	18	5	11	2	25	39	4	25
Tucson Fireballs	18	5	13	0	40	64	5	25
Northern Nevada Aces	18	4	13	1	24	55	3	20

Note: Four points for regulation or overtime win, one point for a tie, one bonus point for scoring three or more goals in a game. *One point deducted for use of ineligible player

2001 PRO SOCCER LEAGUE PLAYOFFS

Northern Conference Conference Semifinals Boston 6, Reading 0 New Jersey 4, New Hampshire 2 Conference Final Boston 2, New Jersey 0

Southern Conference Conference Semifinals Greenville 2, Carolina 1 Conference Final Greenville 3 (4), Wilmington 3 (3) (PK)

Western Conference Conference Semifinals Stanislaus 2, Arizona 1 Chico 5, Tucson 1 Conference Final Stanislaus 2, Chico 1

D3 PRO Leage Semifinals Greenville 2, Boston 1 (OT) Utah 3, Stanislaus 0

D3 PRO League Championship @ Salt Lake City, Utah Saturday, September 1, 2000 Utah 1, Greenville 0

2000 D3 PRO LEAGUE STANDING

Northern Conference	GP	W	L	Т	GF	GA	BP	Pts
New Jersey Stallions	18	14	3	1	43	21	7	64
South Jersey Barons	18	12	6	0	46	33	9	57
New Hampshire Phantoms	18	10	6	2	30	20	5	47
Reading Rage	18	9	9	0	28	29	4	40
Western Mass Pioneers	18	8	8	2	30	28	4	38
Cape Cod Crusaders	18	7	6	5	29	23	4	37
Delaware Wizards	18	5	12	1	28	46	5	26
Rhode Island Stingrays	18	5	11	2	22	41	2	24
Southern Conference	GP	W	L	Т	GF	GA	BP	Pts
Texas Rattlers	18	14	4	0	43	29	8	64
Wilmington Hammerheads	18	13	4	1	47	19	7	60
Charlotte Eagles	18	11	4	3	47	22	7	54
Carolina Dynamo	18	9	8	1	38	31	5	42
Houston Hurricanes	18	8	9	1	42	41	9	42
Roanoke Wrath	18	6	11	1	24	45	4	29
Northern Virginia Royals	18	6	12	0	30	53	4	28
Austin Lone Stars	18	2	15	1	18	45	2	11
Western Conference	GP	w	L	Т	GF	GA	BP	Pts
Chico Rooks	18	12	6	0	39	28	8	56
Utah Blitzz	18	11	4	3	34	20	7	54
Tucson Fireballs	18	11	5	2	36	27	7	53
Stanislaus United Cruisers	18	9	6	3	29	28	2	41
Riverside County Elite	18	7	10	1	35	32	5	34
Arizona Sahuarós	18	5	12	1	46	53	7	28

2000 PRO SOCCER LEAGUE PLAYOFFS

Northern Conference Conference Semifinals Western Mass 3 @ So. Jersey 2 (OT) Reading 3 @ New Hampshire 2 Conference Final Reading 0 @ Western Mass 4

Southern Conference Conference Semifinals Carolina 4 @ Texas 2 Charlotte 3 @ Wilmington 1 Conference Final Carolina 1 @ Charlotte 4

Western Conference Conference Semifinals Stanislaus United 2 @ Chico 3 (OT) Tucson 0 @ Utah 1 Conference Final Utah 1 @ Chico 0 (OT)

D3 PRO Leage Semifinals New Jersey 1 @ Western Mass 0 Utah 2 @ Charlotte 4

D3 PRO League Championship Saturday, September 9, 2000 New Jersey 0 @ Charlotte 5 Utah 1, Greenville 0





Western Conference											
Pacific Division	GP	w	L	SW	SL	GF	GA	BP	Pts	Hm	Aw
Chico	18	15	3	0	1	53	20	10	71	8-1	7-2
Arizona	18	13	5	0	0	54	30	10	62	5-4	8-1
California	18	13	5	2	0	54	31	11	59	6-3	7-2
Los Angeles	18	5	13	1	0	32	80	5	23	2-7	3-6
Stanislaus	18	4	14	3	3	25	47	3	16	2-7	2-7
Southwest Division	GP	W	L_	SW	SL	GF	GA	BP	Pts	Hm	Aw
Texas	18	14	4	1	2	54	21	9	65	7-2	7-2
Austin	18	8	10	1	1	42	37	8	39	5-4	3-6
Tulsa	18	7	11	0	0	34	53	6	34	4-5	3-6
Houston*	18	5	13	1	2	30	58	5	22	3-6	2-7
Atlantic Conference	GP	W	Ļ	SW	SL	GF	GA	BP	Pts	Hm	Aw
Charlotte	18	14	4	1	0	43	23	9	63	8-1	6-3
Wilmington	18	14	4	1	0	44	17	5	59	8-1	6-3
Carolina	18	12	6	1	0	43	31	8	54	6-3	6-3
Northern Virginia	18	10	8	0	1	33	36	5	46	6-3	4-5
South Carolina	18	9	9	0	1	42	28	7	44	6-3	3-6
Roanoke	18	10	8	2	0	37	40	7	43	6-3	4-5
Myrtle Beach	18	4	14	0	1	27	38	3	20	2-7	2-7
Eastern Shore	18	2	16	1	0	18	81	2	8	1-8	1-8
Northern Conference	GP	w	L	sw	SL	GF	GA	ВР	Pts	Hm	Aw
South Jersey	18	16	2	1	0	63	21	10	72	8-1	8-1
Western Mass	18	14	4	i	Ö	56	28	10	64	8-1	6-3
New Hampshire	18	13	5	Ó	ō	48	27	10	62	9-1	4-4
New Jersey	18	11	7	3	ō	42	32	8	46	5-4	6-3
Reading	18	10	8	ĩ	ō	33	39	7	45	3-6	7-2
Cape Cod	18	7	11	Ó	2	33	29	5	35	4-5	3-6
Delaware	18	6	12	ō	3	31	39	8	35	3-6	3-6
Rhode Island	18	5	13	ŏ	3	38	45	5	28	4-5	1-8
North Jersey	18	5	13	ō	2	42	55	6	28	3-6	2-7
•											

^{*} Received a three-point deduction for use on an inelligible player

1999 D3 PRO LEAGUE PLAYOFF5

Atlantic Conference Conference Semifinals S. Carolina 1 @ No. Virginia 2 (SO) Northern Virginia 0 @ Charlotte 4 Carolina 0 @ Wilmington 1 (OT) Conference Final Wilmington 2 @ Charlotte 3

Northern Conference Conference Semifinals Reading 0 @ Western Mass 4 New Jersey 2 @ New Hampshire 3 Conference Final New Hamp. 0 @ West. Mass 1 (OT)

Western Conference **Conference Semifinals** Arizona 0 @ Chico 1 (SO) Austin 4 @ Texas 8 Conference Final Texas 2 @ Chico 3 (SO)

D3 Pro League Semfinals Chico 1 @ Western Mass 4 South Jersey 3 @ Charlotte 2 (SO)

D3 Pro League National Championship Saturday, September 11, 1999 South Jersey 1 @ Western Mass 2

1998 D3 PRO LEAGUE STANDING

Arizona Sahuaros 18 14 4 67 21 42 0 0 Stanislaus County Cruisers 18 13 5 5 12 37 1 0 Chico Rooks 18 11 7 39 28 31 1 2 Los Angeles Fireballs 18 6 12 21 37 16 0 1 Reno Rattiers 18 5 13 29 51 15 0 1 North Central Division GP W L 36 6 72 24 45 0 0 1 North Central Division GP W L 37 16 39 0 1 0 0 0 Cleveland Caps 18 10 8 31 25 28 1 2 0 0 1 1 6 12 44 5 0 0 1 1 6 </th
Chico Rooks 18 11 7 39 28 31 1 2 Los Angeles Fireballs 18 6 12 21 37 16 1 1 San Fernando V Golden Eagles 18 5 13 29 51 15 0 1 1 Reno Rattlers 18 18 14 23 52 10 0 1 0 North Central Division GP W L GF GA Pts SW SW IS 18 3 5 72 45 0 0 0 0 1 0
Los Angeles Fireballs 18 6 12 21 37 16 1 1 San Fernando V Golden Eagles 18 5 13 29 51 15 0 1 1 Reno Rattlers 18 4 14 23 52 10 1 0 North Central Division GP W L GF GA Pts SW SL Indiana Blast 18 15 3 57 24 45 0 0 Chicago Stingers 18 10 8 31 25 28 1 2 Ckockford Raptors 18 10 8 31 25 28 1 2 South Central Division GP W L GF GA Pts SW SU South Central Division GP W L GF GA Pts SW SU Texas Toros 18 7 11
San Fernando V Golden Eagles 18 5 13 29 51 15 0 1 Reno Rattlers 18 4 14 23 52 15 10 1 0 1 North Central Division GP W L GF GA Pts SW SL Indiana Blast 18 15 3 57 24 45 0 0 0 1 39 0 1 1 39 0 1 3 37 16 39 0 1 3 1 25 28 1 2 2 28 1 2 2 28 1 2 2 2 2 1 2 2 2 1 2 2 2 1 2 2 2 1 2 2 2 1 2 2 2 2 2 1 2 3 3 1 2
Reno Rattlers
North Central Division
Indiana Blast
Chicago Stingers 18 13 5 37 16 39 0 1 Rockford Raptors 18 10 8 31 25 28 1 2 Cleveland Caps 18 10 8 31 25 28 1 2 South Central Division GP W L GF API SW SL Austin Lone Stars 18 13 5 44 24 37 1 0 San Antonio Pumas 18 7 11 26 38 21 0 0 Houston Hurricanes 18 7 11 29 36 17 2 2 Tulsa Roughnecks 18 7 11 29 36 17 2 2 Surveyort-Bossier Lions 18 7 11 29 36 17 2 2 Sulman Breakers 18 17 16 2 25 SW </td
Rockford Raptors 18 10 8 31 25 28 1 2 Cleveland Caps 18 10 8 31 25 28 1 2 South Central Division GP W L GF GA Pts SW SL Austin Lone Stars 18 13 5 46 20 39 0 1 Texas Toros 18 13 5 46 20 39 0 1 San Antonio Pumas 18 7 11 26 38 21 0 0 San Antonio Pumas 18 7 11 26 38 21 0 0 0 Star Roughneck 18 7 11 33 44 46 1 0 5 Streveport-Bossier Lions 18 4 14 45 56 0 0 0 Sultamiest Fiorida Manates 18 17 1<
Supplementable Color Col
South Central Division
Austin Lone Stars 18 13 5 46 20 39 0 1 Texas Toros 18 13 5 44 24 37 1 0 0 San Antonio Pumas 18 7 11 26 38 21 0
Texas Toros 18 13 5 44 24 37 1 0 San Antonio Pumas 18 7 11 26 38 21 0 0 Houston Hurricanes 18 7 11 29 36 17 2 2 Tulsa Roughnecks 18 7 11 33 44 16 0 0 0 Suthreesport-Bossier Lions 18 4 14 45 50 6 0 0 0 Suthreast Floridsinism B 17 16 7 21 50 6 0 0 0 0 Miamil Breakers 18 17 16 72 21 51 0 0 0 Southwest Florida Manatees 18 10 6 62 23 36 0 0 Pensacola Barracudas 18 2 13 21 57 13 1 1
San Antonio Pumas 18 7 11 26 38 21 0 0 Houston Hurricanes 18 7 11 29 36 17 2 2 Tulsa Roughnecks 18 7 11 33 44 16 1 0 Shreveport-Bossier Lions 18 4 14 24 50 6 0 0 0 Sutheast Division GP W L GF GA Pts SW SW SL Orlando Nighthawks 18 17 1 67 21 57 24 0 0 0 0 Outlando Nighthawks 18 12 6 2 23 36 0 0 0 Pensacola Barracudas 18 5 13 21 57 24 0 1 Mid-Atlantic Division GP W L GF GA Pts SW SW SW
Houston Hurricanes
Tulsa Roughnecks 18 7 11 33 44 16 1 0 Shreveport-Possier Livision GP W L GF GA Pts SW SL Miami Breakers 18 17 1 67 21 51 0 0 0 Orlando Nighthawks 18 12 6 62 23 36 0 0 0 Southwest Floridad Manatees 18 8 10 34 57 24 0 1 Pensacola Barracudas 18 12 16 62 23 36 0 0 1 1 7 24 0 1 1 7 24 0 1 2 1 1 1 1 1 1 0 0 0 1 1 1 1 1 0 0 0 0 0 0 0 2 0 0 0 0 0
Shreveport-Bossier Lions
Shreveport-Bossier Lions
Miami Breakers 18 17 1 67 21 51 0 0 Orlando Nighthawks 18 12 6 62 23 36 0 0 Southwest Florida Manatees 18 8 10 34 57 24 0 1 Pensacola Barracudas 18 5 13 21 57 13 1 1 Tallahassee Tempest 18 2 16 12 41 6 0 0 Mid-Atlantic Division GP W L GF GA Pts SW SL South yersey Stallions 18 12 6 40 20 36 0 2
Orlando Nighthawks 18 12 6 62 23 36 0 0 Southwest Florida Manatees 18 8 10 34 57 24 0 1 Pensacola Barracudas 18 5 13 21 57 13 1 1 Tallahassee Terrpest 18 2 16 12 41 6 0 0 Mid-Atlantic Division GP W L GF GA Pts SW SW SW SW SW SW SW 30 0 2 New Jersey Stallions 18 10 8 37 24 30 0 0
Southwest Florida Manatees 18 8 10 34 57 24 0 1 Pensacola Barracudas 18 5 13 21 57 13 1 1 Tallahassee Tempest 18 2 16 12 41 6 0 0 0 Mid-Atlantic Division GP W L GF GA Pts SW SL South Jersey Barons 18 12 6 40 2 36 0 2 New Jersey Stallions 18 10 8 37 24 30 0 1
Pensacola Barracudas 18 5 13 21 57 13 1 1 Itallahassee Tempest 18 2 16 12 41 6 0 0 Mid-Atlantic Division GP W L 26 GA Pts SW SL South Jersey Barons 18 12 6 40 20 36 0 2 New Jersey Stallions 18 10 8 37 24 30 0 1
Tallahassee Tempest 18 2 16 12 41 6 0 0 Mid-Atlantic Division GP W L GF GA Pts SW SL South Jersey Barons 18 12 6 40 20 36 0 2 New Jersey Stallions 18 10 8 37 24 30 0 1
Mid-Atlantic Division GP W L GF GA Pts SW SL South Jersey Baranns 18 12 6 40 20 36 0 2 New Jersey Stallions 18 10 8 37 24 30 0 1
South Jersey Barons 18 12 6 40 20 36 0 2 New Jersey Stallions 18 10 8 37 24 30 0 1
New Jersey Stallions 18 10 8 37 24 30 0 1
Reading Rage 18 10 8 33 19 30 0 0
Central Jersey Riptide 18 11 7 33 19 27 3 1
NY Capital District Alleycats 18 5 13 19 36 15 0 0
Northeast Division GP W L GF GA Pts SW SL
Rhode Island Stingrays 18 11 7 39 33 33 0 0
New Hampshire Phantoms 18 12 6 36 24 32 2 0
Western Mass Pioneers 18 10 8 45 34 30 0 1
Cape Cod Crusaders 18 7 11 23 28 21 0 0
Vermont Voltage 18 3 15 15 54 7 1 1
Atlantict Division GP W L GF GA Pts SW SL
Delaware Wizards 18 14 4 43 16 40 1 2
Myrtle Beach SeaDawgs 18 13 5 42 26 37 1 0
Charlotte Eagles 18 11 7 47 31 31 1 1
Roanoke Wrath 18 10 8 36 19 30 0 2
South Carolina Shamrocks 18 9 9 34 32 25 1 1
Wilmington Hammerheads 18 8 10 33 34 24 0 0
Northern Virginia Royals 18 6 12 28 46 16 1 0
Eastern Shore Sharks 18 0 18 16 90 0 0 0

1998 D3 PRO LEAGUE PLAYOFFS

Semifinals Rhode Island 5, Cape Cod 2 New Hampshire 2, Western Mass 1 Final New Hampshire 3, Rhode Island 2 Mid-Atlantic Division Semifinals Central Jersey 3, South Jersey 2 (OT) Third Place Reading 5, New Jersey 2 Final Central Jersey 3, Reading 0 Atlantic Division First Round Roanoke 5, South Carolina 2 Charlotte 4, Wimington 0 Semifinals Charlotte 8, Myrtle Beach 3 Delaware 3, Roanoke 1 (SO) Southeast Division Preliminary
Orlando 6, Southwest Florida 2 Final Orlando 1. Miami 0 North Central Division

Northeast Division

Preliminary Chicago 3, Rockford 0

Final Chicago 3, Indiana 0 South Central Division

Semifinals Austin 4, Houston 2 Texas 1, San Antonio 0 Final

Austin 1, Texas 0 West Division Semifinals

Arizona 3. Los Angeles 0 Stanislaus County 3, Chico 2 Final Arizona 2. Stanislaus County 1 Quarterfinals

Austin 1, Arizona 0 New Hampshire 3, Central Jersey 0 Chicago 1, Delaware 0 Orlando 3, Charlotte 2 (OT)

Semifinals Chicago 2, Orlando 0

New Hampshire 3, Austin 2 (OT) Orlando 3, Austin 2 Final

Chicago 3, New Hampshire 2 (OT)

West Division	GP	W	L	GF	GA	Pts	SW	SL
San Francisco Bay Seals	18	15	3	41	16	41	2	0
Sacramento Scorpions	18	11	7	39	36	33	0	0
Chico Rooks	18	12	6	38	29	30	3	2
San Fernando V Golden Eagles	18	11	7	30	31	29	2	0
Stanislaus County Cruisers	18	8	10	31	27	24	0	3
Arizona Sahuaros	18	7	11	39	40	19	1	1
Hawaii Tsunami	18	7	11	32	29	19	1	3
Reno Rattlers	18	6	12	28	36	18	0	0
Los Angeles Fireballs	18	3	15	22	40	9	0	2
North Central Division	GP	w	L	GF	GA	Pts	SW	SL
Chicago Stingers	18	13	5	32	19	37	1	0
Indiana Blast	18	8	10	28	31	22	1	1
Cleveland Caps	18	9	9	28	32	21	3	0
Rockford Raptors	18	8	10	32	33	20	2	2
South Central Division	GP	W	L	GF	GA	Pts	SW	SL
Albuquerque Geckos	18	15	3	40	19	41	1	0
Austin Lone Stars	18	12	6	38	28	34	1	0
Houston Hurricanes	18	9	9	35	30	27	0	2
Tulsa Roughnecks	18	9	9	36	40	27	0	0
San Antonio Pumas	18	5	13	23	45	15	0	2
Dallas Toros	18	2	16	22	53	6	0	0
South Atlantic Division	GP	w	L	GF	GA	Pts	SW	SL
Myrtle Beach SeaDawgs	18	15	3	40	19	43	1	0
South Carolina Shamrocks	18	13	5	37	27	35	2	0
Charlotte Eagles	18	12	6	38	21	32	2	1
Florida Strikers	18	10	8	51	34	30	0	0
Wilmington Hammerheads	18	9	9	25	26	25	1	1
Mobile Revelers	18	4	14	25	54	12	0	0
Daytona Tigers	18	3	15	22	53	9	0	0
Mid-Atlantic Division	GP	W	L	GF	GA	Pts	SW	SL
Reading Rage	18	14	4	46	22	40	1	0
Philadelphia Freedom	18	11	7	29	22	31	1	0
Baltimore Bays	18	8	10	30	34	24	0	2
New Jersey Stallions	18	9	9	25	26	23	2	1
Delaware Wizards	18	7	11	23	32	21	0	2
South Jersey Barons	18	5	13	22	28	13	1	3
Northeastl Division	GP	W	L	GF	GA	Pts	SW	SL
North Jersey Imperials	18	12	6	39	21	34	1	0
Rhode Island Stingrays	18	11	7	32	25	31	1	1
New Hampshire Phantoms	18	11	7	36	27	29	2	2
Central Jersey Riptide	18	10	8	26	24	26	2	3
Vermont Wanderers	18	7	11	21	39	19	1	1
NY Capital District Alleycats	18	6	12	25	38	18	0	1
Cape Cod Crusaders	18	5	13	19	32	13	1	1

1997 D3 PRO LEAGUE PLAYOFFS

Northeast Division

Semifinals

Central Jersey 1, North Jersey 0 (SO) New Hampshire 2, Rhode Island 1 (OT)

New Hampshire 2, Central Jersey 0

Mid-Atlantic Division

Semifinals

New Jersey 2, Reading 1

Baltimore 2, Philadelphia 1

Final

Baltimore 3, New Jersey 0

South Atlantic Division Semifinals

Myrtle Beach 5, Florida 1

Charlotte 3, South Carolina 2 Final

Charlotte 4, Myrtle Beach 3 (SO)

North Central Division

Preliminary

Indiana 3, Cleveland 2

Final

Indiana 1, Chicago 0

South Central Division Semifinals

San Antonio 4. Austin 2 Houston 4, Tulsa 1

Final Houston 2. San Antonio 0

West Division

Semifinals

San Francisco Bay 5, San Fernando Valley 0

Chico 6, Sacramento 1

Final

San Francisco Bay 2, Chico 0

Quarterfinals

San Francisco Bay 3, Houston 0 New Hampshire 1, Baltimore 0 OT

Charlotte 6, Indiana 0

Semifinals

Charlotte 4, San Francisco Bay 2

Albuquerque 2, New Hampshire 1 OT

Final

Albuquerque 4, Charlotte 1

1996 SELECT LEAGUE STANDINGS

WESTERN CONFERENCE

Pacific Division	GP	w	L	GF	GA	PTS
California Jaguars	18	12	6	30	21	34
Sacramento Scorpions	18	11	7	23	22	29
El Paso Patriots	18	10	8	30	24	28
New Mexico Chiles	18	9	9	24	24	27
Reno Rattlers	18	6	12	13	33	8
Central Division	GP	W	<u> </u>	GF	GA	PTS
Milwaukee Rampage	18	13	5	36	19	33
Minnesota Thunder	18	10	8	31	16	30
New Orleans R'boat Gamblers	18	9	9	31	36	23
Ohio Xoggz	18	6	12	29	34	16
Chicago Stingers	18	5	13	29	41	13
EASTERN CONFERENCE						
EASTERN CONFERENCE						
North Atlantic Division	GP	W	<u> </u>	GF	GA	PTS
Long Island Rough Riders	18	11	7	39	30	33
Long Island Rough Riders Richmond Kickers	18 18	11 10	7 8	39 34	30 24	33 28
Long Island Rough Riders Richmond Kickers Connecticut Wolves	18 18 18	11 10 11	7 8 7	39 34 37	30 24 31	33 28 25
Long Island Rough Riders Richmond Kickers Connecticut Wolves Delaware Wizards	18 18 18 18	11 10 11 6	7 8 7 12	39 34 37 20	30 24 31 29	33 28 25 16
Long Island Rough Riders Richmond Kickers Connecticut Wolves Delaware Wizards Cape Cod Crusaders	18 18 18 18 18	11 10 11 6 5	7 8 7 12 13	39 34 37 20 24	30 24 31 29 39	33 28 25 16 13
Long Island Rough Riders Richmond Kickers Connecticut Wolves Delaware Wizards	18 18 18 18	11 10 11 6	7 8 7 12	39 34 37 20	30 24 31 29	33 28 25 16
Long Island Rough Riders Richmond Kickers Connecticut Wolves Delaware Wizards Cape Cod Crusaders New Jersey Stallions	18 18 18 18 18 18	11 10 11 6 5 2	7 8 7 12 13 16	39 34 37 20 24 19	30 24 31 29 39 52	33 28 25 16 13 6
Long Island Rough Riders Richmond Kickers Connecticut Wolves Delaware Wizards Cape Cod Crusaders New Jersey Stallions South Atlantic Division	18 18 18 18 18	11 10 11 6 5	7 8 7 12 13 16	39 34 37 20 24	30 24 31 29 39	33 28 25 16 13
Long Island Rough Riders Richmond Kickers Connecticut Wolves Delaware Wizards Cape Cod Crusaders New Jersey Stallions	18 18 18 18 18 18 18	11 10 11 6 5 2 W	7 8 7 12 13 16 L	39 34 37 20 24 19 GF	30 24 31 29 39 52 GA	33 28 25 16 13 6
Long Island Rough Riders Richmond Kickers Connecticut Wolves Delaware Wizards Cape Cod Crusaders New Jersey Stallions South Atlantic Division Carolina Dynamo South Carolina Shamrocks	18 18 18 18 18 18 18 18	11 10 11 6 5 2 W	7 8 7 12 13 16 L 3 6	39 34 37 20 24 19 GF 37 42	30 24 31 29 39 52 GA 15 31	33 28 25 16 13 6 PTS 43 34
Long Island Rough Riders Richmond Kickers Connecticut Wolves Delaware Wizards Cape Cod Crusaders New Jersey Stallions South Atlantic Division Carolina Dynamo South Carolina Shamrocks Hampton Roads Mariners	18 18 18 18 18 18 18 18 18 18	11 10 11 6 5 2 W 15 12 13	7 8 7 12 13 16 L 3 6 5	39 34 37 20 24 19 GF 37 42 32	30 24 31 29 39 52 GA 15 31 15	33 28 25 16 13 6 PTS 43 34 31
Long Island Rough Riders Richmond Kickers Connecticut Wolves Delaware Wizards Cape Cod Crusaders New Jersey Stallions South Atlantic Division Carolina Dynamo South Carolina Shamrocks	18 18 18 18 18 18 18 18	11 10 11 6 5 2 W	7 8 7 12 13 16 L 3 6	39 34 37 20 24 19 GF 37 42	30 24 31 29 39 52 GA 15 31	33 28 25 16 13 6 PTS 43 34

1996 SELECT LEAGUE PLAYOFFS

North Atlantic Division Semifinals California 4, Minnesota 2 First Round Delaware 3, Connecticut 2 Richmond 1, Long Island 0 Final Final

California 2. Richmond 1 (SO)

Long Island 2, Delaware 0 South Atlantic Division

First Round

Hampton Roads 3, South Carolina 2 (SO)

Final

H.R. def. Carolina (1-0 (OT), 0-4, 1-0)

Central Division First Round

Minnesota 5, New Orleans 1

Final

Minnesota def. Milwaukee (3-1, 0-2, 1-0)

Pacific Division

First Round

Sacramento 2, El Paso 1 OT Final

California def. Sacramento (2-0, 2-1)

Select Six

Charleston qualified as Pro Champion Group A:

Richmond 6, Charleston 1

California 3, Charleston 1

California 1, Richmond 0 Minnesota 3, Hampton Roads 2

Group B: Long Island 1, Minnesota 0 Long Island 3, Hampton Roads 2

Western Conference	GP	w	L	GF	GA	PTS
Hawaii Tsunami	16	10	6	31	19	30
Chico Rooks	16	10	6	23	16	28
Everett BigFoot	16	10	6	27	20	24
San Fernando V Golden Eagles	16	10	6	20	22	24
Yakima Reds	16	8	8	29	20	24
Cascade Surge	16	7	9	33	23	21
California Central V Hydras	16	3	13	16	48	9
Camernia Contrar v riyarac		•				·
Central Conference	GP	w	L	GF	GA	PTS
Dallas/Fort Worth Toros	16	9	7	33	31	27
Rockford Raptors	16	9	7	34	28	25
Tulsa Roughnecks	16	8	8	38	34	24
Houston Hurricanes	16	5	11	28	43	15
San Antonio Pumas	16	4	12	23	49	8
Northeast Conference	GP	W	L	GF	GA	PTS
Central Jersey Riptide	16	13	3	44	24	35
North Jersey Imperials	16	11	5	42	26	33
Rhode Island Stingrays	16	10	6	36	20	30
Reading Rage	16	10	6	39	31	28
Philadelphia Freedom	16	10	6	40	25	26
New Hampshire Phantoms	16	9	7	32	40	25
Baltimore Bays	16	5	11	19	34	15
Albany Alleycats	16	4	12	33	44	12
Worcester Wildfire	16	1	15	19	57	1
South Atlantic Conference	GP	w	L	GF	GA	PTS
Charlotte Eagles	16	12	4	49	25	36
Charleston Battery	16	12	4	46	21	34
Wilmington Hammerheads	16	7	9	20	30	19
Washington Mustangs	16	6	10	25	37	18
Mobile Revelers	16	5	11	15	33	11
Chattanooga Express	16	1	15	18	55	3
•						

1996 D3 PRO LEAGUE PLAYOFFS

Conference Playoffs

Northeast Conference

Semifinals

North Jersey 3, Rhode Island 1

Central Jersey 2, Reading 1

Final

North Jersey def. Central Jersey (5-1, 1-0 (SO))

South Atlantic Conference

Semifinals

Wilmington 3, Washington 1 Charlotte 1, Mobile 0

Final

Wilmington 3, Charlotte 0

Central Conference

Semifinals Tulsa 3, Rockford 2 (SO)

Dallas/Fort Worth 1, Houston 0 (SO) Final

Dallas/Fort Worth def. Tulsa (3-1, 1-0)

Western Conference

Semifinals

Chico 3, San Fernando Valley 0

Everett 2, Hawaii 1 Final

Chico 2, Everett 1 (SO)

Sizzlin' Six

Charleston 2, Dallas Fort/Worth 1 Group A Chico 2, Dallas/Fort Worth 1 (OT)

Charleston 2, Chico 1


Group B Wilmington 3, North Jersey 0

Charlotte 6, North Jersey 2 Charlotte 1, Wilmington 0

Semifinals

Charlotte 1, Chico 0 Charleston 2, Wilmington 0

Charleston 3, Charlotte 2 (SO)





1995 D3 PRO L	.EAI	ıUE	51/	ANL	JINE	3			
Northeast Division									
Coastal Conference	GP	W	_L_	GF	GA	BNS	PTS	SW	SL
Long Island Rough Riders	20	19	1	69	20	45	157	1	0
Delaware Wizards	20 20	16 12	4	47 48	22 32	41 39	137 111	0 1	0
Jersey Dragons Cape Cod Crusaders	20	11	8 9	49	33	35	105	0	2
Rhode Island Stingrays	20	5	15	30	56	28	60	1	2
Baltimore Bays	20	4	16	29	64	28	50	1	0
Capital Conference	GP	w	Ĺ	GF	GA	BNS	PTS	sw	SL
New York Fever	20	15	5	43	22	38	124	2	0
North Jersey Imperials	20	13	7	63	35	47	123	0	1
Pennsylvania Freedom	20	12	8	55	44	44	116	1	1
Albany Alleycats	20	9	11	48	51	41	97	0	1
New Hampshire Ramblers	20	10	10	42	32	35	95	1	1
Connecticut Wolves	20	8	12	35	53	29	79	0	1
Boston Storm	20	3	17	25	62	24	42	0	0
Atlantic Division	GP	W	L	GF	GA	BNS	PTS	SW	SL
Charleston Battery	20	17	3	58	16	44	146	1	1
Charlotte Eagles	20	14	6	59	35	45	126	1	0
Raleigh Flyers	20 20	14 13	6 7	49 51	32 36	42 39	126 119	1 0	1
Myrtle Beach Boyz Hampton Roads Mariners	20	13	7	51 51	31	41	119	1	1
Greensboro Dynamo	20	11	9	55	33	43	111	0	Ö
Greensboro Dynamo	20	"	9	55	55	40		U	U
Midwest Division	GP	w	L	0.5	GA	BNS	PTS	sw	SL
East Conference Minnesota Thunder	20	19	1	GF 72	15	49	163	0	0
Chicago Stingers	20	11	9	49	46	39	105	0	0
St. Louis Knights	20	11	9	43	42	34	96	2	0
Cincinnati Cheetahs	20	5	15	36	50	33	67	0	2
Detroit Wheels	20	2	18	25	66	24	29	0	1
West Conference	GP	w	L	GF	GA	BNS	PTS	SW	SL
Milwaukee Rampage	20	17	3	63	24	45	147	0	0
Columbus Xoggz	20	17	3	62	19	46	147	1	0
Louisville Thoroughbreds	20	11	9	50	44	41	107	1	1
Lexington Bandits	20	9	11	42	52	39	89	2	0
Rockford Raptors	20	8	12	36	36	28	78	0	1
Southeast Division	GP	w	L	GF	GA	BNS	PTS	sw	SL
Tampa Bay Cyclones	20	17	3	70	25	47	147	1	0
Mobile Revelers	20	13	7	39	21	34	116	0	2
Chattanooga Railroaders	20	10	10	50	51	40	98	1	0
Ft. Lauderdale Strikers	20	8	12	36	56	32	78	1	0
Florida Stars	20	8	12	36	56	26	76	0	1
South Central Division	GP	W	L	GF	GA	BNS	PTS	SW	SL
El Paso Patriots	20	15	5	67	38	51	141	0	0
D/FW Toros	20	13	7	62	40	44	126	0	2
New Mexico Chiles	20 20	13 13	7 7	54 69	31 46	42 44	120 120	0 1	0
San Antonio Pumas New Orleans Gamblers	20	12	8	41	33	39	113	1	2
Texas Lightning	20	7	13	37	65	33	75	0	0
Tulsa Roughnecks	20	6	14	32	45	31	67	1	1
Western Division									
North Conference	GP	w	L	GF	GA	BNS	PTS	sw	SL
Monterey Bay Jaguars	20	16	4	60	24	46	138	2	0
Chico Rooks	20	14	6	58	34	45	129	0	1
Reno Rattlers	20	13	7	44	23	37	115	1	1
CCV Hydra	20	9	11	42	46	34	90	0	1
San Francisco Bay Diablos		6	14	43	49	34	72	0	3
South Conference	GP	W	_L_	GF	GA	BNS	PTS	SW	SL
Los Angeles Salsa	20	15	5	63	34	47	137	0	0
San Diego Top Guns	20	13	7	47	32	41	115	2	0
Valley Golden Eagles	20	11	9	41	31	34	104	0	2
Las Vegas Quicksilvers	20	3	17	22	55	22	40	0	0
Northern Division	GP	w	Ļ	GF	GA	BNS	PTS	sw	SL
Hawaii Tsumani	20	18	2	69	15	48	154	1	0
Oregon Surge	20	14	6	61	37	47	131	0	0
Everett Bigfoot	20 20	12 9	8 11	38 36	36 30	32 31	102 91	1 0	0
Portland Firebirds Yakima Reds	20	4	16	36 29	60	27	91 51	0	0
ramma Neus	20	7	10	23	00	21	31	U	U

AYOFF5

	1995 D3 PRO LEAGUE PLA
	Atlantic Division Semifinals Myrtle Beach 3, Charleston 0 Raleigh 2, Charlotte 0 Final Myrtle B. def. Raleigh (1-6, 3-1, 2-0)
	Northwest Division First Round Oregon 3, Everett 2 Final Hawaii 2, Oregon 0
	South Central Division Semifinals El Paso 3, San Antonio 2 New Mexico 7, Dallas/Fort Worth 2 Final New Mexico def. El Paso (3-0, 2-1)
•	Southeast Division Semifinals Tampa Bay 4, Ft. Lauderdale 1 Chattanooga 2, Mobile 0 Final Tampa Bay 3, Chattanooga 1
	Northeast Division First Round Jersey 1, Pennsylvania 0 Cape Cod 4, North Jersey 1 Semifinals Delaware 5, Cape Cod 4 (SO) New York 1, Jersey 0 Final
	New York def. Delaware (1-0, 2-0) Midwest Division First Round Chicago 2, St. Louis 1 Columbus 1, Louisville 0 Semifinals Minnesota def. Chicago (2-0, 3-1) Milwaukee def. Columbus (2-1 (SO), 1-0)
	Final Minnesota def. Milwaukee (0-2, 3-2 (OT), 1-0) Western Division First Round Reno 2, Chico 1
•	Semifinals Monterey Bay 2, Reno 1 Los Angeles 5, San Diego 1 Final Monterey Bay def. L.A. (3-2, 2-1)

Sizzlin' Nine Group A:

Long Island 2, Monterey Bay 1 Monterey Bay 8, New Mexico 1

Long Island 4, New Mexico 1 New York 1, Hawaii 0 (SO) Group B: Minnesota 2, Hawaii 0 Minnesota 2, New York 1 (SO)

Tampa Bay 5, Myrtle Beach 3 Milwaukee 3, Tampa Bay 2 Myrtle Beach 4, Milwaukee 2 Group C:

Semifinals

Minnesota 4, Myrtle Beach 3 (OT) Long Island 5, Tampa Bay 2 Final Long Island 2, Minnesota 1

UNITED SOCCER LEAGUES MOVES TO THE NIKE BRAND

Following the sale of the Umbro Brand by NIKE, Inc., the sponsorship of United Soccer Leagues (USL) has transferred from Umbro to Nike, starting with the 2013 season. The sponsorship will continue to involve support of USL PRO teams and events.

USL is the organizer of several soccer leagues with teams in the United States, Canada and the Caribbean. It includes men's and women's leagues. In 2011 it also assumed the operations of the Major Indoor Soccer League.

"We are really excited to be developing the relationship between USL and NIKE, Inc. and

look forward working with USL and member teams to elevate the game of soccer in the U.S," commented U.S. Soccer Sports Marketing Director, Joe Elsmore.

"We are very excited about this new partnership with Nike," USL CEO Alec Papadakis said. "We've gone from a partnership with an iconic soccer brand to a partnership with the world's biggest sports and soccer brand, which is great news for everyone involved with USL. We expect this relationship to benefit all USL clubs, and we are eager to start working with Nike to develop programs that will benefit USL's properties both now and in the future."



USL PARTNERSHIPS

United Soccer Leagues has outstanding partners in various categories which enhance the operations of its leagues and teams. The current partnership roster includes National Guard, The Sport Source, Demosphere, Uni-Sport and Enterprise Rent-A-Car.











Canadian Soccer Association

237 Metcalfe Street
Ottawa, ON K2P 1R2
media@soccercan.ca • www.canadasoccer.com
P: (613) 237-7678 • F: (613) 237-1516
Administration

General Secretary - Peter Montopoli Acting Director of Communications – Michele Dion National Teams Communications Manager – Max Bell



Bermuda Football Association

48 Cedar Avenue
P.O. Box HM 745 • Hamilton, Bermuda
bfa@northrock.bm • www.bermudafa.com
P: 441.295.2199 • F: 441.295.0773
Administration
General Secretary - David Sabir



United States Soccer Federation

1801 South Prairie Avenue Chicago, IL 60616 (first initial)(last name)@ussoccer.org • www.ussoccer.com P: (312) 808-1300 • F: (312) 808-1301 Administration President - Sunil Gulati

Executive Vice President - Mike Edwards Chief Executive Officer / Secretary General - Dan Flynn Communications

Senior Manager of Communications - Neil Buethe Men's National Team Press Officer - Michael Kammarman Women's National Teams Press Officer - Aaron Heifetz Communications Coordinators - David Applegate, Elizabeth Sanchez, Kate McMaster, Phillip Faniola

At Large Council Members - US Soccer Federation

American Youth Soccer Organization (AYSO)

P: 800-USA-AYSO F: 310-643-5310 www.soccer.org

Soccer Association for Youth (SAY)

P: 513-769-3800 F: 769-0500 www.saysoccer.org

United States Specialty Sports Association

www.usssa.com

US Power Soccer www.powersoccerusa.net





NIKE IS A PROUD SPONSOR OF UNITED SOCCER LEAGUES

NIKESOCCER.COM