



INTION

HIGHLIGHTS

& LIVE ACTION



WWW.USLLIVE.COM



PREMIER DEVELOPMENT LEAGUE

1715 N. Westshore Blvd., Suite 825 Tampa, FL 33607 P: 813.963.3909

F: 813.963.3807

THE DEVELOPMENT LEADER

The top developmental men's league in North America, the 2013 PDL features 65 teams within four conferences throughout the United States and Canada. The PDL season consists of 14 regular season matches for each team, seven home and seven away, and provides elite collegiate players the opportunity to taste a higher level of competition while maintaining their eligibility. In addition to league play, PDL teams compete in the Lamar Hunt U.S. Open Cup as well as various exhibitions. The PDL has proven to be an important stepping-stone for top professionals now playing throughout the world.

ACKNOWLEDGEMENTS

Special Thanks: USL Staff, U.S. Soccer, Major League Soccer, Canadian Soccer Association, CONCACAF Photography Thanks for Media Guide and USLsoccer.com - MLS, USSF, CSA, Getty Images

© 2013 United Soccer Leagues, LLC, All rights reserved.

* ALL SCHEDULES IN ET & SUBJECT TO CHANGE

© 2013 United Soccer Leagues, LLC, All rights reserved. Confidential: do not copy or redistribute.

TABLE OF CONTENTS

Growing the Game	3
USL Online	
Expanding International Horizons	5
About PDL	6-7
PDL Staff	8-11
US Soccer Federation	12
US Open Cup	13
Open Cup History	14

PDL

2012 PDL Championship	17
Austin/Baltimore	
Bermuda/BYU	19
Carolina/Central Jersey	20
CFC/Chicago Fire	
Chicago Inferno/Des Moines	22
El Paso/F.A. Euro - NY Magic	23
FC Tucson/Forest City	24
Fort Lauderdale /Fresno	
GPS Portland/Houston	26
IMG Academy/Jersey	27
Kansas City/K-W United	28
Kitsap/LA Misioneros	
Laredo/Long Island	
Michigan/Mississippi	
NJ LUSO/North Sound	
Northern Virginia/OC Blues	33
Ocala/Ocean City	
Oklahoma City/Orlando City	
Ottawa/Panama City Beach	
Portland/Reading	37
Real Boston/Real Colorado	38
River City/SC United	
Seacoast United/Sounders FC	
So. California/So. West Virginia	
Springfield/St. Louis	
SW Florida/Thunder Bay	
Toronto/Vancouver	
Ventura County/Vermont	
Victoria/Virginia Beach	
VSI Tampa Bay/Washington	
West Texas/West Virginia	
Westchester/Western Mass	
M/CA Minninga	50

GENERAL INFO

2013 Rules	52-53
USL Hall of Fame	54-57
PDLHistory	58-77
USL Partners	78
Endoration Directories	





When USL launched its outdoor program in 1989, there were only 19 professional soccer teams in the country and no organized lower divisions for the sport. That eight-team USL outdoor league has grown into the 65-team Premier Development League while USL has developed into one of the most sophisticated sports organizations in the U.S. and Canada. Today, USL oversees the development of players, coaches, referees and administrators that participate in six different leagues that encompass more than 100 men's and women's franchises and more than 500 youth teams.



Always a pioneer in the sport, USL launched the W-League in 1995 - long

before women's professional soccer was born - and created the first national youth league with the Super Y-League in 1999. In 2013 USL will, through a partnership with IMG Academy, set a new standard for youth soccer with the debut of the Next Generation Series, which will change the way players, coaches, parents and clubs view youth development.

USL has seen many of its players go on to represent their countries in international competition. During the current 2014 World Cup qualifying tournament, the U.S. Men's National Team will feature many players who have developed through the USL system including Tim Howard, Jozy Altidore, Geoff Cameron, Graham Zusi and Sacha Kljestan. Canada continues to be led by 2011MLS Most Valuable Player Dwayne De Rosario. The list includes veterans who got their break in the professional game in the USL First Division, such as De Rosario with the Richmond Kickers, to Premier Development League products like Cameron, Zusi and Kljestan.

Leading the charge as the first generation of Super Y-League alums to reach the world stage was Altidore. The vertically-integrated structure of USL has been in place for a decade and the dividends of the early years are already beginning to show. With USL and Major League Soccer teams focused on growing the game through a dedicated pyramid of soccer leagues from the youth ranks to the pros, future generations will continue to improve, year after year and tournament after tournament.

The dedication USL has shown to the women's game through the W-League has paid off for not only the U.S. and Canadian Women's National Teams, but also for players from other countries. At the 2011 Women's World Cup in Germany, 62 former W-League players took to the field, including the United States' Abby Wambach, Christie Rampone and Alex Morgan, Canada's Christine Sinclair and Japan's Homare Sawa, who was named the FIFA Women's World Player of the Year after leading her nation to victory.

In January of 2013, the Major League Soccer SuperDraft saw 27 former PDL and super-20 League players selected, including No. 1 selection Andrew Farrell of the River City Rovers and IMG Academy Bradenton, and the NWSL Draft featured 17 former W-League players, including No. 1 selection Zakiya Bywaters of the LA Strikers.



USLSOCCER.COM

USLsoccer.com is a network of league-specific websites, providing fans of each of USL's leagues a distinctly branded home base on the web. The USL Soccer Network features a distinct USLsoccer.com home page encompassing all of USL's professional and amateur leagues, and it offers unique sites for each league as well. Redesigned in 2010, the sites offer easier navigation, new and improved content options and a unique league brand for soccer fans to connect with while continuing to provide all the latest news, scores and features from throughout USL.

The six stand-alone sites feature USL PRO, the MISL, the PDL, the W-League/W20, the Next Generation Series and USL Youth Development. An easy-to-use drop down box allows fans to navigate back and forth between the various league sites on the USL Soccer Network.

Fans visiting the USL PRO, MISL, PDL, W-League, NGS and Youth Development sites will receive the latest news and notes regarding each league as well as team and player information, schedules, stats and standings. The "News" tab offers fans access to all the scores and highlights from national and international events featuring USL clubs, such as the Lamar Hunt U.S. Open Cup.

The "Events" tab is where fans can go for features and info about annual USL events such as the Super Y-League North American Finals, men's and women's player combines and the Super Y-League ODP showcases.



JOIN US NOW!



PDL on Facebook www.facebook.com/USLPDL



PDL on Twitter @USLPDL



YouTube Channel www.youtube.com/USLPDL



USL on UNATION www.USLnation.com

EXPANDING INTERNATIONAL HORIZONS

USL has long been a leader when it comes to international influence of players, clubs, and executives in North America. Given the organization's unique landscape of clubs from the youth to professional ranks, USL provides many opportunities for foreign clubs to develop affiliations and partnerships with its franchises.

Identifying talented players and creating new commercial opportunities is a priority for clubs around the world, and USL provides clubs the best platform to connect these opportunities with clubs that desire to have a presence in North America.

In 2008, USL embarked on an international development initiative to connect USL clubs with foreign counterparts. As part of this initiative, USL partnered with Beswicks Sports, the specialist sports division of the United Kingdom-based legal group Beswicks. As USL's representative in the UK to broker partnerships between British football clubs and USL franchises, Beswicks Sports has been able to open up new avenues for clubs from across the Atlantic to make new professional partnerships.

The partnership with Beswicks Sports paid immediate dividends for USL, formalizing affiliations with English clubs such as Burnley and Stoke City FC. In addition, Beswicks was integral to the hiring of former West Ham United player Anthony Hudson when he took the coaching reins at Real Maryland FC of the USL Second Division for the 2009 season.





More recently, Beswicks helped broker the deal that led to UK-based VisionPro Sports Institute's 2011 partnership with USL, resulting in plans for a boys academy and the announcement of new teams in USL PRO, the PDL, the W-League and the Super-20 League.

"Forming strategic partnerships with European professional clubs is something we recognize is vital to our growth in the future, at the league and club level," USL Senior Director of International Development Francisco Marcos said.

"The interest levels in USL and its various leagues have never been higher throughout Europe," said Gary Mellor, partner at Beswicks. "European clubs recognize that USL provides them with unequalled access to North American young talent as well as the opportunity to forge strategic partnerships and the commercial opportunities that follow."



CENTRAL CONF.

Great Lakes Division

Chicago Fire Chicago Inferno Forest City London K-W United FC Michigan Bucks River City Rovers Toronto Lynx

Heartland Division

Des Moines Menace Kansas City Brass Real Colorado Foxes Springfield Demize St. Louis Lions Thunder Bay Chill WSA Winnipeg

NORTHEASTERN CONF.

Northeast Division

CFC Azul **GPS Portland Phoenix** Ottawa Fury Real Boston Rams Seacoast United Phantoms Vermont Voltage Western Mass Pioneers

Mid Atlantic Division

Baltimore Bohemians Bermuda Hogges Central Jersey Spartans F.A. Euro – New York Magic Jersey Express Long Ísland Rough Riders NJ LUSO Rangers FC Ocean City Nor'easters Reading United AC Westchester Flames

South Atlantic Division Carolina Dynamo

Northern Virginia Royals SC United Bantams Southern WV King's Warriors Virginia Beach Piranhas West Virginia Chaos

SOLITHEASTERN CONE.

Mid South Division

Austin Aztex El Paso Patriots Laredo Heat Oklahoma City FC Houston Dutch Lions West Texas United Sockers

Southeast Division

Ft. Lauderdale Schulz Acad. IMG Academy Bradenton Mississippi Brilla Ocala Stampede Orlando City U23 Panama City Beach Pirates SW Florida Adrenaline VSI Tampa Bay FC

WESTERN CONE.

Northwest Division

Kitsap Pumas North Sound SeaWolves FC Portland Timbers U-23s Sounders FC U23 Vancouver Whitecaps FC U-23 Victoria Highlanders FC Washington Crossfire

Southwest Division

BYU Cougars FC Tucson Fresno Fuego LA Misioneros FC OC Blues Strikers FC So. Cal. Seahorses Ventura County Fusion

2013 IMPORTANT DATES

May4	PDLSeasonOpens
May7	U.S.OpenCupPlay-InRound
May14	U.S.OpenCupRound1
May21	U.S.OpenCupRound2
May28	U.S.OpenCupRound3
June 12	U.S.OpenCupRound4
June 26	U.S.OpenCupQuarterfinals

July 17	PDLRosterFreeze
July21	PDLRegularSeasonEnds
July 22-28	PDLPlayoffs
August2-4	PDLChampionship
August7	U.S.OpenCupSemifinals
October1-2	U.S.OpenCupFinal
December 12-15	USI Annual General Meeting

NUROCK SOCCER HOLDINGS

NuRock Soccer Holdings acquired USL from NIKE in August of 2009. Based in Atlanta, NuRock is led by Rob Hoskins and Alec Papadakis.

As Chairman of NuRock, Hoskins is one of the country's largest and most respected real estate developers in residential housing, and brings his valuable management and branding experience to the soccer industry. Papadakis, Chief Executive Officer and Managing Partner of NuRock Soccer Holdings, is a franchise attorney who played soccer both collegiately and professionally in the U.S.

USL's day-to-day operations take place at its corporate headquarters in the thriving Westshore Business District, adjacent to Tampa International Airport. In addition to new headquarters, NuRock Soccer Holdings has enhanced the USL business model with the additions of experienced team services staff in the areas of league operations, creative services, communications & new media, marketing, franchise & sponsorship sales, and registration.

EXECUTIVE MANAGEMENT

Chairman	Rob Hoskins
Chief Executive Officer	Alec Papadakis
President	Tim Holt

PDL COMMUNICATIONS

Director of Communications	Jay Preble
Director, New Media	Seth Witkowicz
Coordinator, Communications	Nicholas Murray

PDL CONTACT INFORMATION

United Soccer Leagues 1715 N. Westshore Boulevard, Suite 825 Tampa, FL 33607

P: (813)963-3909 F: (813)963-3807

www.uslsoccer.com

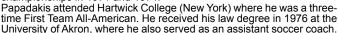


NAME & TITLE	EMAIL	PHONE
Alec Papadakis, Chief Executive Officer Tim Holt, President	alec.papadakis@uslsoccer.com tim.holt@uslsoccer.com	813.963.3909 813.269.1348
Casey Armstrong, Director, Creative Services Ryan Brooks, Senior Director, PDL Elizabeth Eastman, Player Reg./AGM Coordinator Brad Freeman, Controller Chris Keeney, Regional Representative Peter Mellor, National Technical Director Nicholas Murray, Coordinator, Communications Nick Papadakis, Director of Commercial Services Jay Preble, Director, Communications Steven Short, Dir., League Growth & Partnership David Wagner, Legal Counsel, Pro Leagues Ops Dir. David Winner, Regional Representative Seth Witkowicz, Director, New Media	casey.armstrong@uslsoccer.com ryan.brooks@uslsoccer.com elizabeth.eastman@uslsoccer.com brad.freeman@uslsoccer.com chris.keeney@uslsoccer.com peter.mellor@uslsoccer.com nicholas.murray@uslsoccer.com nick.papadakis@uslsoccer.com jay.preble@uslsoccer.com steven.short@uslsoccer.com david.wagner@uslsoccer.com david.winner@uslsoccer.com seth.witkowicz@uslsoccer.com	813.269.1358 813.269.1354 813.269.1352 813.269.1344 832.457.4845 813.269.1342 813.269.1350 813.849.0583 813.269.1343 813.269.1341 813.466.9892 813.269.1345

ALEC PAPADAKIS - CHIEF EXECUTIVE OFFICER

As Chief Executive Officer of USL, Papadakis serves as USL's top executive as well as a managing owner. Also the Chief Executive Officer and Managing Partner of NuRock Soccer Holdings, Papadakis has 35 years of domestic and international experience as a franchise attorney.

As a player in the North American Soccer League for the Atlanta Chiefs and the Boston Minutemen, Papadakis had a long, successful career in the United States at the collegiate and professional level, earning numerous accolades. He played in Atlanta for three seasons, the first two with the Chiefs and the third with the Apollos, appearing in 39 games. He finished his career with the Boston Minutemen in 1974. His teams captured conference regular season championships in 1971 and 1974.





TIM HOLT - PRESIDENT

Tim Holt joined USL in 1999 originally serving as the A-League & Super Y-League Operations Director. He added the responsibilities of overseeing the operations of all USL senior leagues in 2002 and was named Vice President in 2004. Holt became President following the acquisition of USL by NuRock Soccer Holdings in 2009.

Holt's numerous responsibilities include the day-to-day management of USL business operations, developing and implementing the strategic plan for all USL leagues, the supervision of compliance with league regulations and policies, franchise relations, personnel management and regular communication with the leadership of the US, Canada, Bermuda and Antigua & Barbuda Federations. During his period of leadership with USL, the organization has become the largest system of elite soccer leagues in North America.



Holt served on the US Soccer Federation (USSF) Board of Directors from 2003-06, and is currently Co-Chairman of the Lamar Hunt US Open Cup Committee. Holt also serves USSF as a member of its Professional Council and has been a member of its Credentials and Open Cup Disciplinary Committees. From 2005-09, he was the Men's Professional Representative on the National Soccer Coaches Association of America (NSCAA) Board of Directors. In 2006, Holt was named one of Soccer America's 'Rising Stars,' recognizing the top American soccer executives under the age of 35, and has an extensive network of relationships at all levels of American soccer.

A native of suburban Philadelphia and product of the respected FC DELCO youth club in eastern Pennsylvania, Holt is a member of the Radnor (PA) High School Soccer Hall of Fame and still ranks amongst the school's all-time top leading scorers. Holt graduated from Penn State University with a BS in Management and went on to earn his Masters Degree in Sport Administration at Florida State University.

LEAGUE DIRECTOR

RYAN BROOKS - SENIOR DIRECTOR, PDL

Experienced soccer administrator and coach Ryan Brooks joined USL in March of 2013 as Senior Director, PDL. Brooks oversees all operations and management of the PDL and its related events/activities. He also is active in the continued development, strategic planning, and growth of the league. Brooks joined USL after serving as head of recruiting and goalkeeping and assistant coach for the U18 USSF Development Academy team at the highly-respected Shattuck-St. Mary's Soccer Academy. He previously served as assistant coach and director of player development for Real Salt Lake of MLS, where he trained the goalkeepers and oversaw the U16 and U18 academy teams. Brooks played for and graduated from St. John's University, and after graduation he served as an assistant coach at Stevens Institute of Technology (N.J.), Williams College (Mass.), and Hobart College (N.Y.). After a four-month stint studying the Tahuichi Academia in Bolivia, he became the director of coaching education for Super Soccer Stars in New York City, where he oversaw the teaching of 150 professional coaches. Brooks received his Master's Degree in Sports Leadership from Duquesne University. His coaching licenses include the NSCAA Premier and National Goalkeeper Diplomas and the USSF National "B" License.



TEAM SERVICES STAFF

CASEY ARMSTRONG - DIRECTOR, CREATIVE SERVICES

Armstrong joined USL in March, 2010 after three years as a creative designer for the NFL's Tampa Bay Buccaneers. She manages and designs USL print and graphics projects while working with team marketing and communications representatives to provide enhanced support and guidance for all team creative projects. She has also developed style guides and templates for team use in operations, marketing and communications, and assists expansion franchises in brand creation. Prior to joining the Buccaneers Armstrong served as senior graphic designer for Westgate Resorts. A graduate of the University of Central Florida (Graphic Design), Armstrong founded Jet Set Designs in 2003.



ELIZABETH EASTMAN – PLAYER REGISTRAR & AGM COORDINATOR

A graduate of Sacred Heart University's John F. Welch College of Business (Fairfield, CT), Eastman joined the USL staff in 2011. She earned a Bachelor of Science in both Sport Management and Business Administration at Sacred Heart, and was a John F. Welch Scholar, Gold Medal recipient in Sport Management, and a member of the NCAA Division I women's soccer team and women's softball team. Eastman previously worked with the American Hockey League's Bridgeport Sound Tigers, the U.S. Soccer Federation's Referee Program, and Sacred Heart University's Athletics Department.



BRAD FREEMAN - CONTROLLER

Freeman joined USL as controller in 2011 and oversees all accounting, human resources and IT functions for the organization. After graduating from Florida State University, Freeman joined Vestal & Wiler in Orlando then later Deloitte & Touche in Tampa where he serviced clients in the manufacturing, real estate development, utilities, hospitality, and insurance industries. Freeman later became the Florida Controller for Anthony & Sylvan Pools, a national manufacturer of pools.



CHRIS KEENEY - REGIONAL REPRESENTATIVE, SOUTHWEST

Respected soccer executive Chris Keeney was named USL's Southwest Regional Representative in May, 2012. Keeney is Founder and CEO of A3 Sports Consulting, which serves as a USL-endorsed team services agency. In his role with USL, Keeney works and collaborates with local and regional soccer organizations and businesses to support, promote and grow the USL pyramid of development at all levels through grassroots efforts. Currently managing partner of FC Tucson of the USL PDL, Keeney is a 17-year veteran of professional sports having previously worked for the Columbus Crew, Real Salt Lake and D.C. United of the MLS and the NFL's Houston Texans. Keeney received his MS in Marketing from Florida State University in 1992 and an MBA from George Mason University in 1996.



PETER MELLOR - NATIONAL TECHNICAL DIRECTOR

A former professional goalkeeper and longtime member of the U.S. National Team coaching staff, Mellor became USL's first national technical director in February of 2010. A staff coach with the United States Soccer Federation since 1992, Mellor manages the technical aspects of USL's player development programs and assists USL teams in scouting, development and advancement of players. A professional goalkeeper for two decades, Mellor played 17 years in the top three tiers of English professional soccer with Manchester City, Burnley, Fulham, Hereford United and Portsmouth, as well as a stint playing in the NASL in 1981 for the Edmonton Drillers. He also served as the England



U-23 National Team goalkeeper from 1969-70. Mellor also played for Fulham against West Ham in the prestigious 1975 FA Cup Final at Wembley stadium in London England.

Mellor's acclaim in the USA, however, is for his coaching. He joined the U.S. National Team staff in 1992 and became one of the foremost goalkeeping instructors in the United States. He has worked with every level of the US Men's National Team program and was an assistant and goalkeeping coach with the U17 residency program from 1999-2003, and was an assistant coach for the 2000 USA Men's Olympic Team which finished fourth in Australia. In 2003 Mellor then moved on to an assistant coach position with Real Salt Lake (MLS).

NICHOLAS MURRAY - COORDINATOR, COMMUNICATIONS

Murray joined USL in 2010 from The Tampa Tribune, where he spent eight years as both a freelance sports reporter and staff member. While there he served as the beat writer for the USSF Division 2-Pro League while also being the lead writer for prep soccer and an assistant editor. Murray has covered multiple Florida high school championship games, SYL North American Finals and Disney Soccer Showcases. He also covered the 2009 NCAA Division II Men's and Women's Final Four. Murray has contributed to ESPN HS, and had his work has appeared in the Newark Star-Ledger, the Daytona Beach News-Journal, the Austin American-Statesman, the Miami Herald, the Fort Lauderdale Sun-Sentinel and the Manchester Evening News (England).



NICK PAPADAKIS - DIRECTOR OF COMMERCIAL SERVICES

Papadakis joined USL in 2012 and is manages all purchasing of equipment and merchandise at USL events. He is also responsible for managing, negotiating and arranging housing for all teams and guests attending USL events. Papadakis graduated from Hartwick College in Oneonta, New York where he excelled in soccer, was twice named an All American and was inducted into the school's soccer hall of fame. He is also a member of the Winnipeg, Canada sports Hall of Fame. After college Papadakis played seven years professionally with the Atlanta Chiefs and also played for the Canadian National Team. In 1976 he opened a soccer retail store in Atlanta, Georgia and by 1985 the company had grown to one of the largest soccer retail outlets in the country with 33 company and franchise stores.



JAY PREBLE - DIRECTOR, COMMUNICATIONS

Preble joined USL as director of communications in 2010 after 13 years in a similar role with the Tampa Bay Lightning of the National Hockey League. He oversees the development of strategic communications plans for all USL leagues and teams as well as USL's team services plan to increase media relations efforts. He also serves as USL's main contact for national and international media. A 1992 graduate of the University of South Florida (Mass Communications/Public Relations), the South Florida native also previously worked as a sports writer for The Tampa Tribune and The Associated Press. He is a board member for Countryside High School Girls Soccer, and serves as a volunteer PR representative for Chargers SC in Clearwater, Fla.



STEVEN SHORT - DIRECTOR, LEAGUE GROWTH & PARTNERSHIPS

Short joined USL in 2010 and is focused on driving USL's expansion into current and new markets. In addition to league growth, Short is also responsible for effectively partnering with external businesses in order to promote USL. A native of Louisville, Kentucky, Short previously served as a marketing assistant with multiple organizations including the University of Tennessee Athletic Department and Electronic Arts, and served as an event management intern with Disney Sports Attractions. He is a graduate of the University of Tennessee where he earned a Master of Science in Sport Management ('05) and a Bachelor of Science in Communications and Public Relations ('03).



DAVID WAGNER – LEGAL COUNSEL & PRO LEAGUES OPERATIONS DIRECTOR

Wagner joined USL in June 2010 and works with Chris Economides on USL PRO and MISL operations while also overseeing the company's legal department, administering all of USL's franchise documents, contracts and trademarks. Wagner, who served as a league operations intern for USL in 2008, obtained his law degree in 2010 from Syracuse University College of Law and his Bachelor of Science in Business Administration in 2007 from SUNY Geneseo. He received a master's in Media Management from Syracuse University's S.I. Newhouse School of Public Communications. He also interned with the operations department of the Kansas City Wizards of MLS in 2009.



DAVID WINNER - REGIONAL REPRESENTATIVE, TEXAS/MID-SOUTH

Highly respected youth, college and professional coach David Winner joined USL in July of 2011 as a regional representative for the Texas/Mid-South region, including New Mexico, Oklahoma, Louisiana and Arkansas. In his role, Winner works and collaborates with local and regional soccer organizations and businesses to support, promote and grow the USL pyramid of development at all levels through grassroots efforts. Winner played professionally in both USL and MLS from 1996-2001, and is a longtime club, high school, college and professional coach. Winner was a member of the 1994 University of Tampa NCAA Division II national championship squad.



SETH WITKOWICZ - DIRECTOR, NEW MEDIA

Witkowicz joined the USL staff in early June of 2008 and was named director, new media in 2010. In addition to managing the social media efforts of USL and its teams, Witkowicz oversees all broadcasting efforts for the league. A native of Lincoln, Nebraska, the University of Nebraska graduate completed his graduate studies at the University of Miami and St. Gregory the Great Seminary in Seward, Nebraska. He previously served a three-year stint as the director of communications with the American Council of Engineering Companies in Lincoln and had a two-year stop in Miami as a Public Relations Associate with the Miami-Dade County Health Department.



U.S. SOCCER FEDERATION

ABOUT THE U.S. SOCCER FEDERATION

As the governing body of soccer in all its forms in the United States, U.S. Soccer has played an integral part in charting the course for the sport in the USA for 100 years. In that time, the Federation's mission statement has been clear and simple: to make soccer, in all its forms, a preeminent sport in the United States and to continue the development of soccer at all recreational and competitive levels.

U.S. Soccer is celebrating its Centennial in 2013, and over the course of a century the sport's exponential growth has been nothing short of remarkable.

From a viewership standpoint, nearly 20 million Americans watched the Round of 16 match at the 2010 FIFA World Cup on television. Soccerspecific stadiums have opened their doors to resounding success. The National Training Center in Carson, Calif., in its 10th year of existence, has been a valuable facility for all levels, including the U.S. Soccer Development Academy, which kicked off at the state-of-the-art complex with much fanfare in 2007.

In 1989, the U.S. Men's National Team had not played in a World Cup in 40 years and the U.S. Women's program was in its early stages. U.S. Soccer was playing games in small stadiums that did not reach capacity, few matches were televised, soccer-specific stadiums were yet to be created and there were no high-level professional outdoor leagues.

Since that time, the state of U.S. Soccer has evolved significantly. Entering 2013, the U.S. MNT played in six consecutive FIFA World Cups and advanced to the quarterfinals at the 2002 event. U.S. Soccer is a world leader in women's soccer at every level, and the U.S. WNT has won two FIFA Women's World Cups and four Olympic Gold Medals – an accomplishment that no other country on the men's and women's side has reached in Olympic competition. The United States has also hosted three World Cups with the support of its members and strong organizational abilities.

Professionally, Major League Soccer continues to grow in popularity and prestige with 19 teams throughout North

America, as well as increasing attendance and viewership. Also of significant importance, MLS features 14 clubs competing in 13 soccer-specific stadiums. On the women's side, the U.S. Soccer Federation is administering the launch of the National Women's Soccer League in 2013. U.S. Soccer is subsidizing the salaries of up to 24 U.S. WNT players while the Canadian Soccer Association and Federation of Mexican Football are doing the same for up to 16 players.

From a coaching standpoint in the United States, more classes are continually being offered around the country, and the number of licensed, well-educated trainers and managers is larger than ever. The education level among coaches has been tailored to match the expanding pool of talent in the U.S.

U.S. Soccer continues to set positive trends for referees in CONCACAF, with reinvigorated focus on education and training, including the realm of professional referees. In 2012, U.S. Soccer and MLS created the Professional Referee Organization (PRO) to manage the referee program in professional soccer leagues in the U.S. and Canada. The creation of PRO has been designed to increase the quality of officiating in U.S. and Canadian professional leagues, develop more professional quality officials at a younger age and develop officials who will represent the United States and Canada in FIFA competitions.

Participation in soccer continues at high levels among both youth and adults, with more than 4.3 million registered players among the 24 million participants in the sport, according to the FIFA Big Count.

For more information on all U.S. Soccer programs, visit the official organization website at ussoccer. com.

U.S. SOCCER FEDERATION - HISTORY

Throughout the 100-year history of U.S. Soccer, the organization has been known by three different names:

U.S. Foot Ball Association - 1913-1944

U.S. Soccer Football Association - 1945-1973

U.S. Soccer Federation - 1974-Current

Landon Donovan scores game winning goal against Algeria in 2010 FIFA World Cup



The Dewar Cup is awarded to the tournament champion

2012 U.S. OPEN CUP REVIEW

Both the Charlotte Eagles and Dayton Dutch Lions made club history in the 2012 U.S. Open Cup, joining the Harrisburg City Islanders in the quarterfinals of the competition in another outstanding year for USL clubs in the historic competition's 99th edition.

The Eagles, celebrating their 20th season in 2012, had never advanced beyond the third round in their history, nor defeated MLS opposition. That changed when goals by Daryl Roberts and Nate Thornton earned their side a 2-0 victory against FC Dallas in the third round. That victory was the second of three consecutive in the Lone Star State for the Eagles, who defeated the El Paso Patriots in the second round before beating the San Antonio Scorpions in the fourth round to reach the quarterfinals.

Dayton also had never defeated MLS opposition, and the Dutch Lions were up against it trailing the Columbus Crew by a goal in their third-round contest at Crew Stadium entering the final 15 minutes. The introduction of Kyle Knotek off the bench made the difference, however, as the winger assisted on goals by Jan-Gerrit Bartels and Gibson Bardsley to earn a 2-1 victory, delighting the traveling support at Crew Stadium.



Dayton went on to end the Cup dreams of the PDL's standard-bearer in the tournament, the Michigan Bucks, who had sprung a surprise of their own as they took a dramatic 3-2 victory against the Chicago Fire in the third round. Hosting the MLS club at Ultimate Soccer Arenas, Nate Boyden tied the game with 11 minutes remaining before Nermin Crnkic scored in extra time to give his side its second victory against an MLS club in the competition.

Michigan appeared to have a chance for more drama when it faced Dayton in the fourth round, with Anthony Grant's goal tying Eli Garner's opener for the Dutch Lions. Joel DeLass scored what proved to be the game-winner for the Dutch Lions from the penalty spot, however, sending his side to its first quarterfinal appearance.

Harrisburg reached the quarterfinals for the third time in the club's history, earning a thrilling penalty shootout victory against the New England Revolution in the third round after playing to a 3-3 draw after extra time. The Revolution appeared to have clinched the tie at the midway point of extra time, taking a three-goal lead in the opening 15 minutes, but Harrisburg roared back, Brian Ombiji getting the first goal before Sainey Touray made it 3-2 in the 117th minute. J.T. Noone was then on hand in the final minute to tie the game, and when New England's Benny Feilhaber had his effort saved by Nick Noble in the fifth round of the shootout, the City Islanders advanced.

Harrisburg's extra time magic continued in the fourth round against the New York Red Bulls, with Touray and Lucky Mkosana each scoring to give their side a 3-1 victory. The run came to an end against the Philadelphia Union, however, as did Charlotte's against Chivas USA and Dayton's against eventual champion Sporting Kansas City.

SCORE

HOME TEAM

2012 CHAMPIONSHIP ΔWΔΥ ΤΕΔΜ

1ST ROUND

May 15	Croatian Eagles (USASA) NY Greek American Atlas (USASA) Jacksonville United (NPSL) Long Island Rough Riders (PDL) Carolina Dynamo (PDL) Jersey Shore Boca (USASA) Mississippi Brilla (PDL) Brooklyn Italians (NPSL) Des Moines Menace (PDL) KC Athletics (USASA) ASC New Stars (USASA) ATK Rayados (USASA) Fresno Fuego (PDL) Ventura County Fusion (PDL) PSA Elite (USASA) Cal FC (USASA)	0:1 11:2 2:1 2:0 1:3 0:6 0:1 AET 3:1 3:1 AET 3:1 AET 3:1 2:4 AET 1:3 2:0 6:2 AET 3:1 3:1	Chicago Fire PDL (PDL) Reading United (PDL) Orlando City U23s (PDL) Orlando City U23s (PDL) CC Sonic Lehigh Valley (NPSL) Aegean Hawks (USASA) Michigan Bucks (PDL) Georgia Revolution (NPSL) GPS Portland Phoenix (PDL) Milwaukee Bavarians (NPSL) Real Colorado Foxes (PDL) Laredo Heat (PDL) El Paso Patriots (PDL) SU Turlock Express (USCS) Fullerton Rangers (NPSL) Portland Timbers U23s (PDL) Kitsap Pumas (PDL)
2ND ROUND May 22 May 22 May 22 May 22 May 22 PRO)	AWAY TEAM Tampa Bay Rowdies (NASL) Dayton Dutch Lions (USL PRO) Long Island Rough Riders (PDL) Michigan Bucks (PDL) Cal FC (USASA)	3:0 2:1 0:2 1:0 4:0	HOME TEAM Jacksonville United (NPSL) Chicago Fire PDL (PDL) Harrisburg City Islanders (USL PI Pittsburgh Riverhounds (USL PR Wilmington Hammerheads (USL
May 22 May 22	PSA Elite (USASA) Fresno Fuego (PDL) KC Affiletics (USASA) Reading United (PDL) Richmord Kickers (NASL) Alfanta Silverbacks (NASL) Brooklyn tallans (NPSL) Ventura County Fusion (PDL) Minnesota Stara (NASL) Laredd Heat (PDL) Charlotte Eagles (USL PRO)	0:6 2:7 0:7 1:2 4:0 1:0 0:3 3:1 AET 2:0 0:2 1:0	Carolina RailHawks (NASL) Fort Lauderdale Strikers (NASL) Orlando City SC (USL PRO) Charleston Battery (USL PRO) Aegean Hawks (USASA) Georgia Revolution (NASL) Rochester Rhinos (UL PRO) Los Angeles Blues (USL PRO) Des Moines Menace (PDL SA Antonio Scorpions (NASL) El Paso Patriots (PDL)
3RD ROUND May 29	AWAY TEAM New England Revolution (MLS)	SCORE 3:3 (3:4 PI	HOME TEAM K) Harrisburg City Islanders (USL

May : PRO		AWAY TEAM New England Revolution (MLS
May	29 29 29 29 29 29 29 29 29 29 29	DC United (MLS) Los Angeles Galaxy (MLS) Colorado Ragids (MLS) New York Red Bulls (MLS) Rochester Rhinos (USL PRO) Chicago Fire (MLS) Chicago Fire (MLS) Chicago Fire (MLS) Chicago Fire (MLS) Charlot (MSL C (USL PRO) Charlot (MSL C (USL PRO) Houston Dynamo (MLS) Minnesota Stars FC (MASL) Chivas USA (MLS) Fort Lauderdale Strikers (MAS Atlanta Silverbacks (MASL)
May		Cal FC (USASA)

4TH ROUND	AWAY TEAM
June 5	New York Red Bulls (MLS)
June 5	Chivas USA (MLS)
June 5	Philadelphia Union (MLS)
June 5	Dayton Dutch Lions (USL PRO)
June 5	Colorado Rapids (MLS)
June 5	Charlotte Eagles (USL PRO)
June 5	Cal FC (USASA) `
June 5	Minnesota Stars FC (NASL)

OHARTERS AWAY TEAM

June 26	Harrisburg City Islanders (USL PRO)
June 26	Dayton Dutch Lions (USL PRO)
June 26	Charlotte Eagles (USL PRO)
June 26	Seattle Sounders (MLS)

SEMIFINALS

AWAY TEAM Chivas USA (MLS) July 11 July 11

FINΔI AWAY TEAM Seattle Sounders (MLS) 1:1 (2:3 PK) August 8

Sporting Kansas City (MLS) SCORE

Quarterfinalists from USL since 1996 Harrisburg City Islanders - 2012, 2010, 2009, 2007 Charlotte Eagles - 2012
 Dayton Dutch Lions - 2012

 Charleston Battery - 2010, 2009, 2008, 2007, 2004, 1999 Rochester Rhinos - 2009, 2005, 2004, 1999, 1996

Wilmington Hammerheads - 2009, 2003

Seattle Sounders - 2008, 2007, 2003, 1996
Richmond Kickers - 2007, 2004, 2001
Minnesota Thunder - 2005, 2004

 Crystal Palace Baltimore - 2008 Carolina RailHawks - 2007

Milwaukee Rampage - 2002

 Pittsburgh Riverhounds - 2001 Staten Island Vipers - 1999

2:1 (AE1) Richmond Rickers (USL PRO) 1:2 Carolina RaillFawks (NASL) 3:1 Tampa Bay Rowdies (NASL) 3:0 Charleston Battery (USL PRO) 0:3 Philadelphia Union (MLS) 2:3 (AET) Michigan Bucks (PDL) 2:1 Columbus Crew (MLS) 0) 2:3 2:0 0:1

3:1 1:0

SCORE

2:5

1:0

2:0

Seattle Sounders (MLS) (AET) Portland Timbers (MLS)

SCORE HOME TEAM
1:3 (AET) Harrisburg City Islanders (USL PRO)
2:1 Carolina RailHawks (NASL)
2:1 (AET) DC United (MLS) SCORE 2:1 (AET) BC Offiled (MLS)
2:1 (AET) Michigan Bucks (PDL)
0:2 Sporting Kansas City (MLS) 0.2 Sporting Ratisas City (WLS) 2:1 (AET) San Antonio Scorpions (NASL) 0:5 Seattle Sounders (MLS) 0:1 San Jose Earthquakes (MLS)

Columbus Crew (MLS)
Sporting Kansas City (MLS)
FC Dallas (MLS)
San Antonio Scorpions (NASL)
Real Salt Lake (MLS)
Ventura County Fusion (PDL)
San Jose Earthquakes (MLS)
Seattle Soundars (MLS)

2:1 (AET) Richmond Kickers (USL PRO)

HOME TEAM

Philadelphia Union (MLS)
Sporting Kansas City (MLS)
Chivas USA (MLS)
San Jose Earthquakes (MLS)

HOME TEAM Seattle Sounders (MLS)

SCORE Philadelphia Union (MLS)

> HOME TEAM Sporting Kansas City (MLS)

Nashville Metros - 1998

· San Francisco Seals - 1997 Long Island Rough Riders - 1997
 Chicago Stingers - 1997

· Carolina Dynamo - 1996

Semifinalists from USL since '96

Richmond Kickers - 2011
 Rochester Rhinos - 2009, 1999, 1996
 Charleston Battery - 2008, 2004, 1999
 Seattle Sounders - 2008, 2007

Carolina RailHawks - 2007
 Minnesota Thunder - 2005

San Francisco Seals - 1997

AMAZING RUNS

Rochester Raging Rhinos

Rochester 1, New York (PDL) 1 OT Round 2: Rochester 2, New York (PDL) 1 OT Round 3: Rochester 1, Chicago (MLS) 0 Quarterfinals: Rochester 2, Dallas (MLS) 1 OT Semifinals: Rochester 3, Columbus (MLS) 2 Final: Rochester 2, Colorado (MLS) 0

1996 U.S. Open Cup Round 2: Rochester 2, Fort Myers (PDL) 0 Quarterfinals: Rochester 4, Tampa Bay (MLS) 3 Semifinals: Rochester 3, Colorado (MLS) 0 Final: D.C. United (MLS) 3, Rochester 0

Charleston Battery

2008 U.S. Open Cup Round 1: Charleston 3, ASC (USASA) 0 Round 2: Charleston 2, Charlotte (USL-2) 1 Round 3: Charleston 1 (4), Houston (MLS) 1 (3) PK Quarterfinals: Charleston 3, Dallas (MLS) 1 PRO) PRO) Final: Charleston 1 (4), Seattle (USL-1) 1 (3) PK Final: Charleston 1, DC (MLS) 2

Richmond Kickers

2011 U.S. Open Cup First Round: Richmond 4, Dayton (USL PRO) 1 Second Round: Richmond 4, Pittsburgh (USL PRO) 1 Third Round: Richmond 2, Columbus (MLS) 1 Quarteffinais: Richmond 2, Kanasa City (MLS) 0 Semifinals: Chicago (MLS) 2, Richmond 1

1995 U.S. Open Cup Round 1: Richmond 6, Maryland (USASA) 4 Quarterflinals: Richmond 2, Atlanta (USL-2) 3 Final: Richmond 1 (4), El Paso (PDL) 1 (2) PK

San Francisco Seals 1997 U.S. Open Cup Round 1: SF Bay 4, Inter SC (USASA) 0 Round 2: SF Bay 1, Seattle (USL-1) 0 Round 3: SF Bay 1, Seattle (USL-1) 0 Round 3: SF 2; Kansas Cty (MLS) 1 Quarterfinals: SF Bay 2, San Jose (MLS) 1 Semifinals: D.C. (MLS) 2, SF Bay 1

Minnesota Thunder

2005 U.S. Open Cup Round 2: Minnesota 2, Chicago (PDL) 1 Round 3: Minnesota 6, Salt Lake (MLS) 4 OT Round 4: Minnesota 4, Colorado (MLS) 1 Quarterfinals: Minnesota 3, Kansas City (MLS) 1 Semifinals: Minnesota 2, Los Angeles (MLS) 5

Des Moines Menace

Des Morines Meriace 2005 U.S. Open Cup Round 1: Des Moines 1 (4), Pittsburgh (USL-2) 1 (2) PK Round 2: Des Moines 3, Charleston (USL-1) 2 Round 3: Des Moines 5, Atlanta (USL-1) 1 Round 4: Des Moines 1, Kansas City (MLS) 6 Semifinals: D.C. (MLS) 2, SF Bay 1

Carolina Dynamo 2006 U.S. Open Cup Round 1: Carolina 4, Cape Cod (PDL) 3 Round 2: Carolina 1, Richmond (USL-2) 0 Round 3: Carolina 3, Seattle (USL-1) 2 OT Round 4: Carolina 2, Houston (MLS) 4

Seattle Sounders

Seattle Sourius: 2007 U.S. Open Cup Round 1: Seattle 4, Banat Arsenal (USASA) 1 Round 2: Seattle 2, Portland (USL-1) 1 Round 3: Seattle 3, Chivas USA (MLS) 1 Quartefrinals: Seattle 5, Colorado (MLS) 0 Semifinals: Dallas (MLS) 2, Seattle 1

Finalists from USL since '96

· Rochester Rhinos - 1999, 1996 · Charleston Battery - 2008

All-time Champions From USL

Rochester Rhinos - 1999

Richmond Kickers - 1995

GIVE YOUR FANS THE WEBSITE THEY EXPECT... WITH DEMOSPHERE!

Features include:

- > Professionally designed graphics
- > Update content easily
- > Full hosting and support
- Custom roster & schedule pages direct from USLSoccer.com
- Complete website statistics (great for selling sponsorships!)
- Integrated Ticket Sales
- Merchandise Sales
- > Camp Registration
- > Manage Your Youth Club or Affiliate


Examples of Demosphere-powered USL Clubs



RICHMOND KICKERS



RIVER CITY ROVERS



demosphere.com

facebook.com/demosphere

twitter.com/demosphere





2012 CHAMPIONSHIP

FC LONDON CLAIMS PDL CHAMPIONSHIP



Forest City London claimed its first PDL Championship as Jordan Ayris scored a second-half goal to lift his side to a 2-1 victory against the Carolina Dynamo at Macpherson Stadium in Greensboro, N.C. Ayris, an All-Central Conference selection, used his quick feet to capitalize on a scramble in the Dynamo penalty area to score the game-winning goal.

The victory capped a remarkable run by London through the playoffs that saw the club not only win its first playoff game, but defeat the Thunder Bay Chill, Michigan Bucks and Sounders FC U23 on the way to the championship game.

"It's been great, all the boys are great on the pitch, off the pitch we're good friends, they couldn't be more welcoming," Ayris said. "Coming in with the boys who had been here last year, or for two or three years, made it easy for me to come in."

FC London opened nervously, with goalkeeper Reece Richardson almost being made to pay for a poor clearance by Hakan Ilhan in the third minute, the UNC-Greensboro forward's chip going just over the empty goal. FC London settled soon, though, and was able to hold possession better than the Dynamo in the first 20 minutes.

Carolina that took the lead in the 26th minute, however, as it sprang forward on a counter-attack after a turnover in midfield, and Ilhan's pass split the defense to find Donnie Smith, who timed his run perfectly as London's back four looked for an offside flag. The UNC-Charlotte standout easily rounded Richardson and tucked his finish into the back of the net

London was able to get back on even terms quickly, as the Dynamo's goal spurred it forward

in greater numbers. They were rewarded for their pressure as Bryan Da Cruz sent in a good cross from the left that was flicked goalward by Ayris. A Dynamo defender headed away, but the ball came to Carl Haworth as he cut through the penalty area and hit a perfect right-footed volley into the right corner of the net.

The Dynamo almost retook the lead through Smith moments later, but his volleyed effort went high and wide of the goal off Shane Malcolm's cross, leaving the game tied 1-1 at the break. The Dynamo continued to have most of the play to start the second half, with Ilhan and Smith trying to combine with Malcolm on the right side, but it was Haworth who produced the first big save as his rifled shot from 25 yards out was parried away by Peyton Ford.

The decisive moment came with 14 minutes to go as London got a free kick about 35 yards from goal. The Dynamo were able to clear the initial free kick, but Tyler Hemming picked up possession on the right side and cut back onto his left foot. The center back floated a cross into the penalty area, and the ball landed at the feet of Ayris, who flicked the ball quickly onto his left foot and finished tidily.

The Dynamo threw everything forward in the closing stages, and almost grabbed a late equalizer when substitute Mamadee Nyepon broke into the left side of the penalty area, only for Richardson to make an outstanding save with his left foot. Despite Carolina's pressure, FC London was able to hold on and claim a remarkable victory.

"It's unbelievable," FC London coach Martin Painter said. "I'm so proud of the players and what we've accomplished. It's been a challenging season, we've had our ups and downs, and we came together and fought through adversity and put in strong performances these last four games, tonight especially because Carolina's a great team, it's fantastic."





Head Coach Paul Dalglish

2013 SCHEDULE

5/11	at Oklahoma City	8:30 p.m
5/18	Houston	8:30 p.m
5/25	Laredo	8:30 p.m
6/1	Oklahoma City	8:30 p.m
6/8	at Houston	8:30 p.m
6/15	El Paso	8:30 p.m
6/18	at Houston	8:30 p.m
6/22	at Oklahoma City	8:30 p.m
6/29	Houston	8:30 p.m
7/3	at Laredo	9:15 p.m
7/5	West Texas	8:30 p.m
7/13	Oklahoma City	8:30 p.m
7/18	at West Texas	8:30 p.m
7/20	at El Paso	9:30 p.m

CHAIRMAN - DAVID MARKLEY

dmarkley@austinaztex.com

CO-OWNER - RENE VAN DE ZANDE

rene@austinaztex.com

DIRECTOR OF OPERATIONS - RIC GRANRYD

(512) 402-2892, ric@austinaztex.com

MARKETING AND COMMUNICATIONS COORDINATOR –
JEFF BURNS

jburns@austinaztex.com

ASSISTANT COACH - MANUEL BUENTELLO

mbuentello@austinaztex.com

DIRECTOR OF FAN RELATIONS - ED EASTON

ed@austinaztex.com

Year	League	W-L-T	Points	PO
2012	PDL	9-5-2	29	Cnf. Fnl.

Contact Information: 2720 Bee Caves Rd, Suite 220 Austin, TX 78746 P: (512) 402-2892 F: (512) 732-0556

www.austinaztex.com info@austinaztex.com Facebook: www.facebook.com/

AustinAztex Twitter: @AustinAztex

Stadium: House Park 1301 Shoal Creek Blvd, Austin, TX 78701 Surface: Artificial Turf Dimensions: 120 x 66





BALTIMORE BOHEMIANS



Head Coach Steve Nichols

2013 SCHEDULE

5/18	at Long Island	7:30 p.i
5/26	at New Jersey	5 p.m.
5/29	Central Jersey	7 p.m.
6/8	Ocean City	7 p.m.
6/10	Jersey	7 p.m.
6/12	Westchester	7 p.m.
6/16	at Jersey	7 p.m.
6/19	at New York	7:30 p.i
6/22	New York	7 p.m.
6/28	at Bermuda	7 p.m.
7/7	at Reading	5 p.m.
7/13	Long Island	7 p.m.

7/17 New Jersey

7/21 at Ocean City

MANAGING MEMBER - LOUIS ANGELOS (410)649-2000, langelos@lawpga CLUB PRESIDENT - PHILIP TIRABASSI (410)302-9863, pnt@baltimorebohemians.com STADIUM MANAGER, EX DIRECTOR OF PARK -JOHN MCHUGH

(443)807-1767,jmchugh@cedarlanesports.org
MEMBER, DIR. OF TEAM SERVICES & OPS - JAMES
TIRABASSI

(410)322-2056, james.tirabassi@baltimorebohemians.com MEMBER. DIRECTOR OF MARKETING & MEDIA

RELATIONS - JOSEPH TIRABASSI

(410)322-0862, info@baltimorebohemians.com

DIRECTOR OF COMMUNITY RELATIONS -

DAVID SCHROEDER

(410)375-3718 DavidS@bacchusimportersltd.com

	44-L-1	Points	PU
2012 PDL	5-7-4	19	

Contact Information: 100 N. Charles Street, 22nd floor, Baltimore, MD 21202 P. (443)980-B014 www.baltimorebohemians.com info@baltimorebohemians.com Facebook; facebook.com/ baltimorebohemians Twitter: @baltimorebohs

Stadium: Ridley Athletic Complex 2221 West Cold Spring Lane Baltimore, MD 21211 Capacity: 6,000 Surface: Turf, 120x75

7 p.m. 7 p.m.





BERMUDA HOGGES



Head Coach Devarr Boyles

OWNER & GENERAL MANAGER - PAUL SCOPE

(441)505-4541, Paul_Scope@jltpark.bm

OFFICE MANAGER - LINDSEY LEMAN

(441)294-4541, Lindsey_Leman@jltpark.bm

REGISTRAR & PR - IAN RAWLINS

(441)295-2199, IRawlins@bermudafootball.com

2013 SCHEDULE

5/31	Reading	7 p.m.
6/2	New Jersey	5 p.m.
6/5	at Westchester	7:30 p.r
6/7	at New York	7:30 p.r
6/11	at Long Island	7:30 p.r
6/13	at New Jersey	7:30 p.r
6/15	at Jersey	7 p.m.
6/21	Central Jersey	7 p.m.
6/23	Long Island	5 p.m.
6/28	Baltimore	7 p.m.
	New York	5 p.m.
7/4	at Ocean City	6 p.m.
7/6	at Central Jersey	6 p.m.
7/12	Jersey	7 p.m.

Year	League	W-L-T	Points	PO
2012	PDL	4-10-2	14	-
2011	PDL	4-9-3	15	
2010	PDL	4-11-1	13	
2009	USL-2	4-12-4	16	-
2008	USL-2	5-13-2	17	
2007	USL-2	3-14-2	11	

Contact Information: 41 Cedar Ave., Hamilton HM12 Bermuda Paul Scope@iltpark.bm P: (441)505-1100 F: (441)292-4496

Bermuda Athletic Association (BAA) Field PO Box HM190, Hamilton HM AX Bermuda Surface: Turf Dimensions: 110 x 70





BYU COUGARS



Head Coach Chris Watkins

OWNER - BRIGHAM YOUNG UNIVERSITY **HEAD COACH - CHRIS WATKINS**

cwatkins@byu.edu

AST. COACH/RECRUITING COORDINATOR -CHAD SACKETT

chadmsackett@yahoo.com

ASSISTANT COACH - BRANDON GILLIAM

byusoccer0@yahoo.com

GM/TRAINER - DENIECE OATES

Deniece.oates@gmail.com

2013 SCHEDULE

5/7 at OC Blues

5/9	at Fresno	10 p.m.
5/11	at Ventura County	10 p.m.
5/18	at Real Colorado	9 p.m.
5/31	LA Misioneros	9:30 p.n
6/1	Fresno	9:30 p.r
6/8	Real Colorado	9:30 p.n
6/14	So. California	9:30 p.r
6/27	at So. California	10 p.m.
6/29	at LA Misioneros	8 p.m.
7/4	Tucson	9:30 p.r
7/6	OC Blues	9:30 p.n
7/12	Ventura County	9:30 p.r
7/20	at Tucson	10:30 p

	Year	League	W-L-T	Points	PO
	2012	PDL	6-8-2	20	
	2011	PDL	4-8-4	16	
	2010	PDL	4-10-2	14	
	2009	PDL	7-5-4	25	
	2008	PDL	7-6-3	24	
	2007	PDL	13-1-2	41	Cnf. Fnl.
	2006	PDL	9-6-1	28	Cnf. Fnl.
	2005	PDL	8-7-1	25	
ĺ	2003-04	PDL	10-24-2		

Contact Information: 206 SFH Brigham Young University Provo, UT 84602 www.byusoccer.com cwatkins@byu.edu P: (801)422-8733 F: (801)422-0699 Twitter: @byusoccer

Stadium: South Stadium 1000 North 150 Fast Provo, UT 84602 Capacity: 3,000 Surface: Grass Dimensions: 120 x 75





CAROLINA DYNAMO



Head Coach Marc Nicholls

2013 SCHEDULE

5/11 Virginia Beach 7 p.m. 7 p.m. 5/18 at Northern Virginia 6/8 Northern Virginia 6/11 at West Virginia 7:30 p.m. 6/15 Southern WV 7 p.m. 6/19 at Virginia Beach 7 p.m. 6/22 SC United 7 p.m. 6/29 Northern Virginia 7 p.m. 7/6 West Virginia 7/9 at SC United 7 p.m. 7:30 p.m. 7/12 at West Virginia 7:30 p.m. 7/13 at Southern WV 7 p.m. 7/17 at Virginia Beach 7 p.m. 7/20 SC United 7 p.m.

GENERAL MANAGER - SCOTT ZAPKO
(336) 669-0841, scottzapko@carolinadynamo.com
HEAD COACH - MARC NICHOLLS
(336) 202-4379, tdgys@bellsouth.net
DIRECTOR, SUPPORTER'S CLUB - GRAHAM MURPHY
Grahammurphy@carolinadynamo.com

Year	League	W-L-T	Pts.	PO
2012	PDL	11-1-4	37	Finalists
2011	PDL	11-4-1	34	Cnf. Semi
2010	PDL	7-5-4	25	
2009	PDL	10-4-2	32	Div. Semi.
2008	PDL	7-7-2	23	-
2007	PDL	11-3-2	35	Cnf. Fnl.
2006	PDL	14-0-2	44	Cnf. Fnl.
2005	PDL	9-6-1	28	-
1993-04	PDL/USL-2	138-60-14		

Contact Information: Carolina Dynamo PO Box 29513 Greensboro, NC 27429 www.carolinadynamo.com Phone: (336) 669-0841 Facebook: www.facebook.com/ carolinadynamo.com Twitter: @Carolina_Dynamo

Stadium: Macpherson Stadium 6105 Townsend Rd Greensboro, NC 27214 Capacity: 3,000 Surface: Grass, 120x75





CENTRAL JERSEY SPARTANS



Head Coach James Quinn

PRESIDENT - SAL AMATO samato@premiersoccergroup.com HEAD COACH – JAMES QUINN james@cjspartans.com OPERATIONS – ANTHONY NIXON

anthonynixon@cjspartans.com

2013 SCHEDULE

5/18 Ocean City 7:30 p.m. 5/25 at Westchester 5/29 at Baltimore 7 p.m. 6 p.m. 6/8 New Jersey 6/12 at Jersey 6/15 Long Island 8 p.m. 6 p.m. 7 p.m. 7 p.m. 6/21 at Bermuda 6/30 at Ocean City 7/6 Bermuda 6 p.m. 7/9 at New York 7 p.m. 7/12 at New Jersey 7:45 p.m. 7/13 Westchester 6 p.m. 7/14 New York 6 p.m. 7/20 Reading 6 p.m.

Year	League	W-L-T	Pts.	PO
2012	PDL	4-10-2	13	1
2011	PDL	4-8-4	16	
2010	PDL	7-5-3	27	

Contact Information: 163 E. Main St #308 Little Falls, NJ 07424 www.cjspartans.com P:(973)389-0878 F:(973)389-8119 Twitter: cjspartans10

Stadium: Ben Cohen Field Rider University 2083 Lawrenceville Road Lawrenceville, N.J. 08648 P: (609)895-5778 Surface: Turf Dimensions: 120x80



Head Coach David Kelly

PRESIDENT/ OWNER – STEVE COXON (203) 691 – 5294, Stephen.Coxon@cfcazul.com GENERAL MANAGER – ROBIN SCHUPPERT (203) 691 – 5294, Robin.Schuppert@cfcazul.com DIRECTOR OF OPERATIONS – JAMIE SHURE (203) 691 – 5294, Jamie.Shure@cfcazul.com HEAD COACH – DAVID KELLY (203) 691 – 5294, David.Kelly@cfcazul.com

2013 SCHEDULE

5/11 at Real Boston 7 p.m. 5/18 Western Mass 8 p.m. 5/3 at Ottawa 7 p.m. 6/1 at Vermont 7 p.m. 6/7 Ottawa 7:30 p.i 6/8 GPS Portland 7:30 p.i 6/16 at Seacoast 7 p.m. 6/22 Seacoast 7:30 p.i 6/29 Western Mass 7:30 p.i 7/12 at Western Mass 7:30 p.i 7/12 at Western Mass 7:30 p.i 7/14 at GPS Portland 6 p.m. 7/20 at Real Boston 7 p.m.			
6/1 at Vermont 7 p.m. 6/7 Ottawa 7:30 p.i 6/8 GPS Portland 7:30 p.i 6/16 Vermont 7:30 p.i 6/16 at Seacoast 7.30 p.i 6/22 Seacoast 7:30 p.i 6/29 Western Mass 7:30 p.i 7/12 at Western Mass 7:30 p.i 7/14 at GPS Portland 6 p.m.	5/18	Western Mass	8 p.m.
6/8 GPS Portland 7.30 p.i 6/15 Vermont 7.30 p.i 6/16 at Seacoast 7p.m. 6/22 Seacoast 7.30 p.i 6/22 Western Mass 7.30 p.i 7/6 Real Boston 7.30 p.i 7/12 at Western Mass 7.30 p.i			
6/15 Vermont 7:30 p.i 6/16 at Seacoast 7 p.m. 6/22 Seacoast 7:30 p.i 6/29 Western Mass 7:30 p.i 7/6 Real Boston 7:30 p.i 7/12 at Western Mass 7:30 p.i 7/14 at GPS Portland 6 p.m.	6/7	Ottawa	
6/16 at Seacoast 7 p.m. 6/22 Seacoast 7:30 p.1 6/29 Western Mass 7:30 p.1 7/6 Real Boston 7:30 p.1 7/12 at Western Mass 7:30 p.1 7/14 at GPS Portland 6 p.m.			
6/22 Seacoast 7:30 p.l 6/29 Western Mass 7:30 p.l 7/6 Real Boston 7:30 p.l 7/12 at Western Mass 7:30 p.l 7/14 at GPS Portland 6 p.m.			
6/29 Western Mass 7:30 p.t 7/6 Real Boston 7:30 p.t 7/12 at Western Mass 7:30 p.t 7/14 at GPS Portland 6 p.m.			
7/6 Real Boston 7:30 p.t 7/12 at Western Mass 7:30 p.t 7/14 at GPS Portland 6 p.m.			
7/12 at Western Mass 7:30 p.t 7/14 at GPS Portland 6 p.m.			
7/14 at GPS Portland 6 p.m.			
7/20 at Real Boston 7 p.m.			
	7/20	at Real Boston	7 p.m.

Year	League	W-L-T	Pts.	PO
2012	PDL	6-5-5	23	
2011	PDL	11-3-2	35	Cnf. Semi

Contact Information: CFC Azul 1019 Sherman Ave. Hamden, CT 06514 www.cfcazul.com Phone: (203) 691 – 5294 Fax: (203) 691 – 5294 Faxebook: www.facebook.com/ cfcazul Twitter: @CFCAzul

Stadium: CCSU Soccer Stadium 1615 Stanley Street New Britain, CT 06053 Phone: (203) 691 – 5294 Capacity: 1,000 Surface: Turf, 115x70

CHICAGO FIRE

2001-05



Technical Director Larry Sunderland

TECHNICAL DIRECTOR – LARRY SUNDERLAND (630) 451-5310 – Isunderland@chicago-fire.com PLAYER DEVELOPMENT DIRECTOR – JOHN DORN (708) 496-6641 – jdorn@chicago-fire.com PLAYER DEVELOPMENT MANAGER – KYLE RETZLAFF (262) 565-8555 – kretzlaff@chicago-fire.com STAFF COACH – MARK PRIZANT (239) 738-4284 STAFF COACH – STEVE MORRIS

(414) 243-4996 – smorris1103@gmail.com STAFF COACH – STAN ANDERSON (414) 313-3477 – sanderson@chicago-fire.com

2013 SCHEDULE

5/26	K-W United	12 p.m.
5/28	at Chicago Inferno	8:30 p.m.
6/1	at River City	7 p.m.
6/5	Chicago Inferno	4 p.m.
6/8	at Michigan	7:30 p.m.
6/9	at K-W United	7 p.m.
6/14	at River City	7 p.m.
	Toronto	3 p.m.
	River City	2 p.m.
6/27	London	2 p.m.
7/10	at Toronto	11 a.m.
	at London	8 p.m.
	Michigan	11 a.m.
7/21	Chicago Inferno	6 p.m.

Year	League	W-L-T	Pts.	PO
2012	PDL	6-7-3	21	-
2011	PDL	11-3-2	35	Cnf. Semi
2010	PDL	9-5-2	29	
2009	PDL	10-1-5	35	Final
2008	PDL	8-2-6	30	1st Rnd.
2007	PDL	8-4-4	28	Cnf. Fnl.

72-10-8

Contact Information:
Chicago Fire Soccer Club
7000 S. Harlem Avenue
Bridgeview, IL 60455
www.chicago-fire.com
Phone: (708) 594-7200
Fax: (708) 496-6050
Facebook: http://www.facebook.com/chicagofire
Twitter: @ChicagoFire

Stadium: Toyota Park 7000 S. Harlem Avenue Bridgeview, IL 60455 Phone: (708) 594-7200 Capacity: 20,000 Surface: Grass, 120x75

CHICAGO INFERNO



Head Coach Tony Kees

PRESIDENT - TODD SHORT

(312) 277-7005, todd@infernosc.com

HEAD COACH - TONY KEES

(312) 277-7006, tk@infernosc.com

ASSISTANT COACH - BRIAN COLICCHIA

(312) 277-7007, bc@infernosc.com

MARKETING & OPERATIONS - MATT RIZZO

(312) 277-7003, mr@infernosc.com

2013 SCHEDULE

5/17	Michigan	8:30 p.n
5/25	K-W United	8:30 p.n
5/28	Chicago Fire	8:30 p.n
5/31	at London	8 p.m.
6/2	at Toronto	4 p.m.
	at Chicago Fire	4 p.m.
	Toronto	8:30 p.n
	at Michigan	7:30 p.n
6/25	London	8:30 p.n
	Michigan	8:30 p.n
	at River City	7 p.m.
		7 p.m.
	River City	8:30 p.n
7/21	at Chicago Fire	6 p.m.

Year	League	W-L-T	Pts.	РО
2012	PDL	4-9-3	15	

Contact Information: Chicago Inferno 1020 College Avenue Wheaton, IL 60187 www.infernosc.com Phone: (312) 277-7000 Fax: (312) 277-7001

Facebook: www.facebook.com/ infernosoccer Twitter: @InfernoSoccer

Stadium: Joe Bean Stadium 501 College Avenue Wheaton, IL 60187 Phone: (630) 752-5000

Capacity: 2,000 Surface: Artificial Turf, 120x75



DES MOINES MENACE



Head Coach Mike Jeffries

2013 SCHEDULE

OWNER - KYLE KRAUSE GENERAL MANAGER - MATT HOMONOFF

(515) 457-6366, msh@MenaceSoccer.com **HEAD COACH - MIKE JEFFRIES**

(515) 457-6163, mei@MenaceSoccer.com

DIRECTOR OF OPERATIONS – ADAM SMALL

(515) 457-6365, ajs@MenaceSoccer.com

DIRECTOR OF YOUTH ACADEMY AND WOMEN'S TEAM -**ABBY JOHNSON**

(515) 457-6034, abs@MenaceSoccer.com

YOUTH DEVELOPMENT DIRECTOR AND HEAD COACH, **WOMEN'S TEAM - KEVIN SCHALK**

PO

emi

Pts.

(515) 707-4263, kxs@MenaceSoccer.com

W-L-T

5/11 at Springfield 5/11 at Springreid 5/18 Winnipeg 5/25 at St. Louis 5/30 at Winnipeg 6/1 at Thunder Bay 6/5 at Kansas City 6/8 Springfield 8:30 p.n 6 p.m 8 p.m 7:30 p

6/14 Thunder Bay 6/15 Thunder Bay 6/22 Kansas City at St. Louis at Kansas City 7/13 Real Colorado

7/20 St. Louis

1. 1.	2011	PDL	12-4-0	36	Cnf. Se
p.m. 1.	2010	PDL	6-3-7	25	
p.m. p.m.	2009	PDL	11-1-4	37	Cnf. F
p.m. p.m. n. p.m. p.m.	2008	PDL	7-4-5	26	
	2007	PDL	8-7-1	25	
	2006	PDL	10-4-2	32	Cnf. Se
	2005	PDL	12-3-1	37	Cham
	1004.04	DDI	117 77 6		

League

Year

Contact Information: Des Moines Menace 6400 Westown Parkway West Des Moines, IA 50266 www.MenaceSoccer.com Phone: (515) 226-9890 Fax: (515) 226-1596 Facebook: www.facebook. com/dmmenace Twitter: @MenaceSoccer

Stadium: Valley Stadium 4440 Mills Civic Parkway West Des Moines, IA 50265 Capacity: 8,500 Surface: FieldTurf, 120x72



Head Coach Hugo Samano

2013 SCHEDULE

5/11	at West Texas	8:30	n m
	at Oklahoma City	8:30	
5/23	Oklahoma City	9:30	p.m
5/25	Houston	9:30	p.m
6/1	at West Texas	8:30	p.m
6/8	West Texas	9:30	p.m
6/14	at Laredo	9:15	p.m
6/15	at Austin	8:30	p.m
6/22	West Texas	9:30	p.m
6/29	Laredo	9:30	p.m
7/12	at Houston	8:30	p.m
7/13	at Laredo	9:15	p.m
7/18	Laredo	9:30	p.m
7/20	Austin	9:30	p.m

FIRESIDENT/OWNER - ENRIQUE CERVANTES
VICE PRESIDENT - DIANA CERVANTES
(915)771-6620 dicervantes@hotmail.com
MEDIA RELATIONS - DUKE KEITH
(915)630-8852 duke.r.keith@gmail.com
HEAD COACH - HUGO SAMANO
(915) 771-6620

DDECIDENT/OWNED ENDIONE CEDVANTES

Year	League	W-L-T	Points	PO
2012	PDL	7-7-1	23	1
2011	PDL	10-3-3	33	Cnf. Semi.
2010	PDL	6-6-4	19	1
2009	PDL	8-6-2	26	
2008	PDL	8-5-3	27	
2007	PDL	8-6-2	26	Cnf. Semi.
2006	PDL	7-7-2	23	
2005	PDL	11-3-2	35	Final
89-04	USL	157-175-16		

dicervantes@hotmail.com P:(915) 771-6620 F:(915) 778-8802 Facebook: facebook.com/ chivaselpaso Twitter: ElPasoPatriots Stadium: Patriots Stadium 6941 Industrial El Paso, Texas, 79915 P: (915)771-6620 Capacity: 2,300

Surface: Grass Dimensions: 110 x 68

Contact Information 6941 Industrial Blvd. El Paso, TX 79915

www.elpasopatriots.com



000000000000 . EURO - NEW YORK MAGIC



Head Coach Joe Balsamo

2013 SCHEDULE

E/40	at Name James	
	at New Jersey	6 p.m.
5/19	at Jersey	5 p.m.
5/26	Reading	6 p.m.
6/1	Long Island	7:30 p.n
6/7	Bermuda	7:30 p.n
6/9	at Reading	5 p.m.
6/15	Westchester	4 p.m.
6/19	Baltimore	7:30 p.n
6/22	at Baltimore	7 p.m.
6/30	at Bermuda	5 p.m.
7/9	Central Jersey	7 p.m.
7/12	Ocean City	7 p.m.
7/14	at Central Jersey	6 p.m.
7/17	at Westchester	7:30 p.n

PRESIDENT & CO-OWNER - JOE BALSAMO

(917) 379-4080 joe.balsamo@faeuro.com

VICE PRESIDENT & CO-OWNER - LYNDELLE PHILLIPS (646) 641-9250 tolliverp@aol.com

EXECUTIVE DIRECTOR - MARCO BALSAMO

(917) 640-8481 marco.balsamo@faeuro.com

ASSISTANT COACH - ANGELO ORLANDO

angelo.orlando@faeuro.com

GOALKEEPING TRAINER - ROSARIO CANDELA

rosario.candela@faeuro.com

DIRECTOR OF FOOTBALL OPERATIONS - BEN MARCU

(718) 704-3918 ben.marcu@faeuro.com

INAUGURAL SEASON Contact Information:
F.A. Euro - New York Magic (New York F.A. Euro)
1809 78th Street
1809 78th Street

Brooklyn, NY 11214 www.faeuro.com

www.faeuro.com Phone: (718) 331-6308 Fax: (718) 331-6308 Facebook: www.facebook.com/FAEuro Twitter: @FAEuro

Stadium: Aviator Sports Center 3159 Flatbush Ave Brooklyn, NY 11234 P: (718) 758-7500 Surface: Turf



Head Coach Rick Schantz

2013 SCHEDULE

5/12 at LA Misioneros 5/18 So. California 10:30 p.m. 5/25 at Ventura County 10 p.m. 5/26 at OC Blues . 10 p.m. 6/1 at So. California . 10 p.m. 6/6 OC Blues 10:30 p.m. Fresno . 10:30 p.m. 6/11 at So. California 10 p.m. 6/22 at Fresno . 10 p.m. 6/28 Ventura County 10:30 p.m

10:30 p.m

9:30 p.m.

10:30 p.m

10:30 p.m.

6/30 Ventura County

7/4 at BYU 7/13 LA Misioneros

7/20 BYU

MANAGING MEMBER, HEAD COACH - RICK SCHANTZ (520) 390-8852, rick@fctucson.com

MANAGING MEMBER, GENERAL MANAGER -JON PEARLMAN

(520) 440-3855, jonathan@fctucson.com

MANAGING MEMBER. CHIEF BUSINESS OFFICER -**CHRIS KEENEY**

(832) 457-4845, chris@fctucson.com

MANAGING MEMBER, CHIEF LEGAL OFFICER -GREG FOSTER

(520) 270-7650, greg@fctucson.com

ASSISTANT GENERAL MANAGER (TEAM ADMIN) -KATE NORTON

(724) 331-7135, kate@fctucson.com

MEDIA RELATIONS MANAGER - H. JOSE BOSCH

(540) 435-6097, jbosch@fctucson.com

Year	League	W-L-T	Points	PO
2012	PDL	9-3-4	31	Cnf. Semi.
2011	PDL	9-5-2	29	1st Round

Contact Information: 3600 S. Country Club Road Tucson AZ 85713 www.fctucson.com Phone: (520) 334-1115 Facebook: www.facebook.com/FCTucson Twitter: @FC Tucson YouTube: www.youtube.com/ FCTucsonSoccer

Stadium: Kino North Field 5 3600 S. Country Club Road Tucson, AZ 85513 Phone: (520) 334-1115 Capacity: 1,480 Surface: Grass, 116x75

REST CITY LONDON



Head Coach Martin Painter

GENERAL MANAGER - MELINDA MAIKA (519)200-7120, Melinda@fclondon.ca PRESIDENT - IAN CAMPBELL

(310)947-6164, icampbell@fclondon.ca **MEDIA RELATIONS - JOE FARINA**

(519)671-5929, jfarina@fclondon.ca

2013 SCHEDULE

5/18 at River City 7 p.m. 7 p.m. 5/22 at Toronto 5/31 Chicago Inferno 8 p.m. 6/6 River City 8 p.m. 6/12 at K-W United 6/14 Michigan 7 p.m. 8 p.m. 6/21 K-W United 8 p.m. 6/25 at Chicago Inferno 8:30 p.m. 6/27 at Chicago Fire 2 p.m. Toronto 8 p.m. 7:30 p.m.

7/10 at Michigan

7/14 at Toronto

7/19 K-W United

7/12 Chicago Fire

Year	League	W-L-T	Points	PO
2012	PDL	7-5-4	25	Champs
2011	PDL	9-5-2	29	1st Round
2010	PDL	10-1-5	35	Cnf. Semi.
2009	PDL	8-3-5	29	Div. Semi.

Contact Information: 515 Richmond Street PO BOX 11 London, ON N6A4V3 www.fclondon.ca info@fclondon.ca P: (519)200-7120 F: (519)645-0781 Facebook:

www.facebook.com/fclondon Twitter: @fclondon

Stadium: German-Canadian Club 1 Cove Road London, Ontario, N6A 4V3 Capacity: 1,000 Surface: Grass Dimensions: 105 x 65

8 p.m.

4 p.m.

8 p.m.





FORT LAUDERDALE SCHULZ ACADEMY



Head Coach Josef Schulz

PRESIDENT AND HEAD COACH - DR. JOSEF SCHULZ (561) 414-3790, Jschulz575@aol.com CLUB MANAGER AND ASSISTANT COACH - BRIAN QUINTANA (305) 588-4124, Bq4hf@hotmail.com

2013 SCHEDULE

5/11	at SW Florida	6 p.m
5/23	Mississippi	7 p.m
5/25	at Tampa Bay	7 p.m
6/2	Bradenton	4 p.m
6/11	at Bradenton	4:30
6/17	Ocala	6:30
6/22	at Ocala	7 p.m
6/29	Tampa Bay	6 p.m
7/3	Orlando	6:30
7/7	Panama City Beach	4 p.m
7/11	at Mississippi	8 p.m
7/13	at Panama City Beach	8:30
7/18	at Orlando	7 p.m
7/20	SW Florida	6 p.m

Year	League	W-L-T	Points	PO
2012	PDL	3-10-3	12	
2011	PDL	2-11-3	9	
2010	PDL	0-12-2	2	

Contact Information: Ft. Lauderdale Schulz Academy 10707 San Bernardino Way Boca Raton, Ft. 33428 www.Schulz/Socoer/Academy.com Phone: (561) 414-3790 Facebook: www.facebook.com/ schulzacademy.com

Stadium: Lynn University 3601 N Military Trail Boca Raton, FL 33431 (561) 237-7000 Phone: (561) 237-4000 Surface: Grass





Head Coach Scott Alcorn

2013 SCHEDULE

5/4	at LA Misioneros	8:30 p.m
5/9	BYU	10 p.m.
5/24	LA Misioneros	10 p.m.
5/30	Ventura County	10 p.m.
6/1	at BYU	9:30 p.m
6/8	at Tucson	10:30 p.
6/14	at OC Blues	10 p.m.
	OC Blues	10 p.m.
6/22	Tucson	10 p.m.
6/29	at So. California	10 p.m.
7/6	at Ventura County	10 p.m.
7/11	OC Blues	10 p.m.
	So. California	10 p.m.
7/21	at LA Misioneros	8 p.m.

GENERAL MANAGER - JEREMY SCHULTZ
(559)324-9422 • jschultz@fresnogrizzlies.com
DIR. OF CORPORATE SALES - FABRICIO CODECEIRA
(559)320-2543 • fcodeceira@fresnogrizzlies.com
HEAD COACH - SCOTT ALCORN
(559)281-77802 • pamscott@pacbell.net

Year	League	W-L-T	Points	PO
2012	PDL	8-5-3	27	
2011	PDL	13-0-3	42	Cnf. Fnl.
2010	PDL	8-4-4	28	
2009	PDL	6-6-4	22	
2008	PDL	9-5-2	29	Cnf. Semi.
2007	PDL	10-4-2	32	Semi.
2006	PDL	7-7-2	23	
2005	PDL	10-5-1	31	Cnf. Semi.
2003-04	PDL	25-9-2	-	

Contact Information: 1800 Tulare Street Fresno, CA 93721 www.fresnofuego.com P: (559)220-2520 F: (559)264-0795 Facebook: www. facebook.com/profile. php?id=100000197510097 Twitter: @FresnoFuegoFC

Stadium: Chukchansi Park 1800 Tulare Street Fresno, CA 93721 Phone: 559-320-4487 Capacity: 12,500 Surface: Grass Dimensions: 110 x 70





GPS PORTLAND PHOENIX



Head Coach Alistair Bain

GENERAL MANAGER - PAUL BABER

(207)878-5780, pbaber@mainepremiersoccer.com

HEAD COACH - ALLY BAIN

(207)878-5780, abain@mainepremiersoccer.com PDL OPERATIONS MANAGER - NEIL HARRIES (207)878-5780, neil@mainepremiersoccer.com

Year	League	W-L-T	Points	PO
2012	PDL	10-4-2	32	Div. Playoff
2011	PDL	8-3-5	29	1st Rnd.

Contact Information: Maine Premier Soccer 512 Warren Avenue Portland, ME 04103 www.mainenremiersoccer.com Phone: (207)878-5780 Fax: (207)878-5778 Facebook: www.facebook.com/ MPSPortlandPhoenix Twitter: @mainepremsoccer

Stadium: Memorial Stadium - Deering High School 370 Stevens Avenue Portland, ME 04103 Capacity: 1,500 Surface: Turf, 120x80

2013 SCHEDULE

5/18 5/24 6/1 6/8 6/13 6/15 6/22 7/6 7/10	Vermont Seacoast at Western Mass Seacoast at CFC Azul at Seacoast at GPS Portland at Real Boston at Vermont Real Boston	6 p.m. 6 p.m. 7:30 p.m. 6 p.m. 7:30 p.m. 7 p.m. 6 p.m. 7 p.m. 6 p.m. 7 p.m. 6 p.m. 7 p.m.
7/13	Real Boston	6 p.m.
	CFC Azul at Ottawa	6 p.m. 7 p.m.
7/20	at Vermont	7 p.m.



HOUSTON DUTCH LIONS



Technical Director Hans van Arum

2013 SCHEDULE

5/11	Laredo	8:30 p.m
5/18	at Austin	8:30 p.m
5/23	at West Texas	8:30 p.m
5/25	at El Paso	9:30 p.m
5/30	Oklahoma City	8:30 p.m
6/8	Austin	8:30 p.m
6/15	at Oklahoma City	8:30 p.m
6/18	Austin	8:30 p.m
6/21	at Laredo	8:30 p.m
6/29	at Austin	8:30 p.m
7/5	Oklahoma City	8:30 p.m
7/7	West Texas	8:30 p.m
7/40	ELD	0.00

PRESIDENT - MARTIN KROEZE

m.kroeze@texasdutchlionsfc.com

VICE PRESIDENT - ROBBERT KROEZE

(713) 498-4499, r.kroeze@texasdutchlionsfc.com

HEAD COACH PDL - HANS VAN ARUM

h.vanarum@texasdutchlionsfc.com

TECHNICAL DIRECTOR - MARCO PRUIS

(713) 498-3888, m.pruis@texasdutchlionsfc.com

DIRECTOR OF YOUTH ACADEMY - DAVY ZWAARD

(713) 992-0745, d.zwaard@texasdutchlionsfc.com

BUSINESS MANAGER - DENNIS KROEZE

(713) 498-1038, d.kroeze@texasdutchlionsfc.com

Year	League	W-L-T	Points	PO
2012	PDL	5-9-2	17	
2011	PDL	12-2-2	38	Semifinals

Contact Information: Houston Dutch Lions FC 28030 FM 2978 road #101 Magnolia, TX 77354 www.texasdutchlionsfc.com Phone: (281) 989-7593 Facebook: www.facebook.com/ TexasDutchLions

Woodforest Bank Stadium 19115 David Memorial Drive Shenandoah, TX, 77385 Capacity: 9600 Surface: Artificial, 120x70

Twitter: @DutchLionsTexas

8:30 p.m

7/20 at Oklahoma City



IMG ACADEMY BRADENTON



Head Coach Scott Dean

2013 SCHEDULE

5/26 5/29 6/2	at Orlando Ocala Orlando at Fort Lauderdale	7 p.m. 4:30 p.m 4:30 p.m 4 p.m.
6/11	at Panama City Beach Fort Lauderdale Tampa Bay	8:30 p.m 4:30 p.m 4:30 p.m
6/18 6/23	at Tampa Bay Mississippi	7 p.m. 4:30 p.m
7/3	at SW Florida SW Florida at Ocala	6 p.m. 4:30 p.m 7 p.m.
7/13	at Mississippi Panama City Beach	8 p.m. 4:30 p.m

PRESIDENT - MATTHEW BAEHR

(941) 752-2677, Matthew.Baehr@imgworld.com

HEAD COACH - SCOTT DEAN

(941) 752-7360, Scott.Dean@imgworld.com

ASSISTANT COACH – SCOTT BOWERS

(941) 752-2679, Scott.Bowers@imgworld.com

OPERATIONS - DION DANIELS

(941) 752-2674, Dion.Daniels@imgworld.com

Year	League	W-L-T	Points	PO
2012	PDL	8-6-2	26	
2011	PDL	8-6-2	26	
2010	PDL	5-5-4	19	
2009	PDL	9-2-5	32	Semi.
2008	PDL	10-2-4	34	Cnf. Semi.
2007	PDL	8-4-4	24	
2006	PDL	11-4-1	34	Cnf. Semi.
2005	PDL	8-8-0	24	
1998-04	PDL	61-52-6		

Contact Information: 5500 34th ST W Bradenton, FL 34210 www.imgacademies.com Phone: (941) 752-2677 Fax: (941) 752-2544 Facebook: www.facebook.com/ IMGACADEMY Twitter: @IMGACADEMY

Stadium: IMG Soccer Complex 5694 47th st w, Bradenton, FL 34210 Phone: (941) 752-2677 Capacity: 2000 Surface: Grass, 120x80





5 p.m.

JERSEY EXPRESS

GENERAL MANAGER - GALI MAIMON P: (917)907-4092, F: (718)451-1915

gali@jerseyexpresssoccer.org or galim1@prodigy.net



Head Coach Jeff Matteo

2013 SCHEDULE

5/19 New York

5/22	Westchester	o p.m.
5/29	New Jersey	8 p.m.
6/5	Ocean City	8 p.m.
6/8	at Westchester	7:30 p.
	at Baltimore	7 p.m.
6/12	Central Jersey	8 p.m.
	Bermuda	7 p.m.
	Baltimore	7 p.m.
	at Ocean City	7 p.m.
6/30	at Reading	5 p.m.
7/12	at Bermuda	7 p.m.
	at Long Island	8 p.m.
7/20	at New Jersey	5 p.m.

Year	League	W-L-T	Points	PO
2012	PDL	10-3-3	33	Div. Semi.
2011	PDL	11-2-3	36	Cnf. Fnl.
2010	PDL	10-3-3	33	Cnf. Semi.
2009	PDL	6-8-2	20	
2008	PDL	8-2-6	30	Cnf. Semi.

Contact Information: 140 Mountain Avenue Suite 303 Springfield, NJ 07081 www.jerseyexpresssoccer.org gall@jerseyexpresssoccer.org or galiml@prodigy.net P: (917)907-4092 F: (718)451-1915

Stadium: New Jersey Institute of Technology (JIIT) 80 Lock Street, Newark NJ, 07103 P: 973-596-5730 Capacity: 2,000 Surface: Turf Dimensions: 110 x 70





KANSAS CITY BRASS



Head Coach Lincoln Roblee

2013 SCHEDULE

5/19 at St. Louis

5/31	at Springfield	8 p.m.
6/5	Des Moines	8 p.m.
6/11	Winnipeg	8 p.m.
6/17	Springfield	8 p.m.
6/20	Real Colorado	8 p.m.
	at Des Moines	8:30 p.
7/2	Thunder Bay	8 p.m.
	at Winnipeg	8 p.m.
7/7	at Winnipeg	3 p.m.
7/9	Des Moines	8 p.m.
7/11	St. Louis	8 p.m.
7/20	at Real Colorado	9 p.m.
7/21	at Real Colorado	4 p.m.

PRESIDENT - EMILIO JOHN (913)488-3331, info@kc-brass.com

VICE PRESIDENT & GENERAL MANAGER -ALAN BLINZLER

(913)488-3331, info@kc-brass.com

GAME DAY OPERATIONS - ROBERT WHITMAN

(913) 687-1014, Robert@kc-brass.com

MEDIA RELATIONS - ROBERT WHITMAN

(913) 687-1014, Robert@kc-brass.com

Year	League	W-L-T	Pts.	PO
2012	PDL	6-9-1	19	-
2011	PDL	4-8-4	16	
2010	PDL	1-12-3	6	
2009	PDL	4-9-5	15	
2008	PDL	6-9-1	19	
2007	PDL	8-3-5	29	
2006	PDL	8-4-4	28	
2005	PDL	8-8-0	24	
1998-04	PDL	39-79-4		

Contact Information: Kansas City Brass P.O. Box 25761 Overland Park, KS 66225-5761 www.kc-brass.com info@kc-brass.com P: (913) 488-3331 F: (913) 451-9607 Facebook: www.facebook.com/pages/ Kansascitybrass Twitter: @kcbrass

Stadium:

Overland Park Soccer Complex 13700 Switzer Road Overland Park KS 66221 Phone: (913) 685-1512 Capacity: 1,000 Surface: Turf



K-W UNITED FC



Head Coach Brett Mosen

2013 SCHEDULE

PRESIDENT - BARRY MACLEAN (519) 651-6385, bmaclean@kwunitedfc.com **DIRECTOR OF FOOTBALL - BRETT MOSEN** (519) 803-8669, bmosen@kwunitedfc.com **DIRECTOR OF OPERATIONS - NIKI BUDALIC** (519) 591-4771, nbudalic@kwunitedfc.com

Year	League	W-L-T	Points	PO
2012	PDL	4-9-3	15	

Contact Information: K-W United FC 1111 Homer Watson Blvd. Kitchener, ON N2C 2P7 Phone: (519) 896-8947 Fax: (519) 896-8959

Facebook: www.facebook.com/

kwunitedfc Twitter: @kwunitedfc

Stadium: University Stadium 81 Seagram Drive Waterloo, ONT

N2L 3B6 Phone: (519) 884-0710 ext. 3427 Capacity: 6,000 Surface: Field Turf, 110 x 73



Head Coach James Ritchie

OWNER - ROBIN WAITE

robin@kitsapsoccerclub.com

HEAD COACH - JAMES RITCHIE

jamesr@kitsapsoccerclub.com

ASSISTANT COACH - DUSTYN BRIM

dustynb@kitsapsoccerclub.com

OFFICE MANAGER - JULIE DIEFENDORF

julied@kitsapsoccerclub.com

2013 SCHEDULE 5/4 at Victoria 8 p.m.

5/4	at Victoria	8 p.m.
5/10	at Vancouver	10 p.m.
5/18	at Washington	10:30 p.m.
5/24	at Sounders U-23	10 p.m.
5/28	at Washington	10:30 p.m.
6/1	Portland	10 p.m.
6/8	Vancouver	10 p.m.
6/15	Portland	10 p.m.
6/21	at Portland	10 p.m.
6/23	Victoria	4 p.m.
6/28	at North Sound	10:30 p.m.
7/3	Washington	10:30 p.m.

Year	League	W-L-T	Points	PO
2012	PDL	10-4-2	32	Div. Playoffs
2011	PDL	12-1-3	35	Champs.
2010	PDL	12-2-2	38	Cnf. Fnl.
2009	PDL	12-1-3	39	Cnf. Fnl.

Contact Information: 4020 Wheaton Way,Ste P Bremerton, WA 98310 www.kitsapsoccerclub.com Phone:360-377-6008 Fax: 360-377-2967 info@kitsapsoccerclub.com

Stadium: Gordon Field (Kitsap County Fairgrounds) 1200 N.W. Fairgrounds Road Bremerton, WA 98311 360-337-5350 capacity: 1800 Field Dimensions: 70X115 furth



North Sound

7/13 Sounders U-23



4 p.m.

10 p.m

LA MISIONEROS FC

000000000

(310)491-8419



Head Coach Ever Moratava

GENERAL MANAGER - CARLOS BARRAGAN
(310)421-6989, theangelesconfrontation@gmail.com
RECEPTIONIST - JANETTE AVELLANEDA
(323)564-2248
GAME DAY OPERATIONS - FREDDY AVELLANEDA

2013 SCHEDULE

_			
ı			
ı		Fresno	8:30
ı	5/12	Tucson	2 p.m
ı	5/18	Ventura County	8:30
ı	5/24	at Fresno	10 p.
ı	5/26	So. California	8 p.m
ı	5/31	at BYU	9:30
ı	6/9	at OC Blues	10 p.
ı	6/15	at Ventura County	10 p.
ı	6/22	at So. California	10 p.

6/30 OC Blues

7/13 at Tucson

7/19 at Ventura County 7/21 Fresno

10 p.m.
10 p.m.
8 p.m.
8 p.m.
10:30 p.m.
10 p.m.
8 p.m.

o.m.

p.m.

n m

Year	League	W-L-T	Points	РО
2012	PDL	5-4-7	22	
2011	PDL	1-13-2	5	
2010	PDL	5-8-3	18	
2009	PDL	9-3-4	31	Div. Semi.
2008	PDL	6-6-4	22	
2007	PDL	6-5-5	23	

Contact Information: 3323 Tweedy Blvd. South Gate, CA, 90280 lamisionerosfc.com freddyav/@aol.com P.(323)564-2248 Facebook: www.facebook.com/ LosanglesMisionerosfc Twitter: @lamisionerosfc

Stadium: 4410 McKinley Ave. Los Angeles, CA 90011 Surface: 110x74 Dimensions: 110x74



Head Coach Fernando Hernandez

2013 SCHEDULE

5/11	at Houston	8:30 p.m.
5/17	West Texas	9:15 p.m.
5/25	at Austin	8:30 p.m.
6/5	West Texas	9:15 p.m.
6/8	at Oklahoma City	9 p.m.
6/14	El Paso	9:15 p.m.
	Houston	9:15 p.m.
6/27	at West Texas	8:30 p.m.
6/29	at El Paso	9:30 p.m.
7/3	Austin	9:15 p.m.
	Oklahoma City	9:15 p.m.
7/13	El Paso	9:15 p.m.
7/18	at El Paso	9:30 p.m.
7/20	at West Texas	8:30 p.m.

GENERAL MANAGER - J.J. VELA (956) 723 – 4700, jjvela@laredoheatsc.com HEAD COACH - FERNANDO HERNANDEZ (956) 723 – 4700

Year	League	W-L-T	Points	РО
2012	PDL	10-3-3	33	Cnf. Semi.
2011	PDL	11-3-2	35	Final
2010	PDL	9-5-2	29	Cnf. Semi.
2009	PDL	7-1-8	29	Cnf. Fnl.
2008	PDL	8-4-4	28	Final
2007	PDL	10-2-4	34	Champs
2006	PDL	14-2-0	42	Final
2005	PDL	9-7-0	27	Cnf. Fnl.
2004	PDL	2-5-1	7	

Contact Information: Laredo Heat Soccer Club 7220-A Bob Bullock Loop, Suite 3A Laredo, TX 78041 www.laredoheatsc.com Phone: (965) 723 – 4700 Fax: (956) 723 – 7663 Facebook: www.facebook. com/laredoheatsc Twitter: @Laredo

Stadium: Texas A&M International University Soccer Complex 5201 University Boulevard Laredo, TX 78041 Capacity: 2,500 Surface: Grass, 116 X 78





m.

.m.

LONG ISLAND ROUGH RIDERS



Head Coach Paul Roderick

PRESIDENT - PETER ZARATIN

(516)-622-3900 ext 20, pzaratin@liroughriders.com VICE PRESIDENT - FLAVIO FERRI

VIOL I REGIDENT - I EAVIOT ERRI

(516)-622-3900 ext. 15, fferri@liroughriders.com

FACILITIES & OPERATIONS - MEGHAN FREY

(516)-622-3900 ext.18, mfrey@globallsportscenters.com

DIRECTOR OF MARKETING - YANIS BEN HAMIDA

(516)-622-3900 ext. 17, ybenhamida@liroughriders.com

HEAD COACH - PAUL RODERICK

(516)-622-3900, proderick@liroughriders.com

2013 SCHEDULE

5/18	Baltimore	7:30 p
6/1	at New York	7:30 p.
	Reading	7 p.m.
6/9	New Jersey	5:30 p
	Bermuda	7:30 p
		7 p.m.
6/19	Ocean City	7 p.m.
6/23	at Bermuda	5 p.m.
6/29	Westchester	7:30 p
	at Westchester	7:30 p
	at Reading	7 p.m.
7/13	at Baltimore	7 p.m.
	Jersey	8 p.m.
7/19	at Ocean City	7 p.m.

	1)4/ L T	D	
Year	League	W-L-T	Points	PO
2012	PDL	6-7-3	21	
2011	PDL	12-1-3	39	Semi.
2010	PDL	8-4-4	28	
2009	PDL	12-2-2	28	Cnf. Semi.
2008	PDL	8-4-4	28	
2007	PDL	7-6-3	23	
2006	PDL	3-12-5	14	-
2005	PDL	7-13-0	21	
94-04	USL-1/USL-2	150-92-12		-

Contact Information: 1425 Old Country Road; Building A Plainview, NY 11803 http://www.liroughriders.com/ Phone: (616)-622-3900 Fax: (616)-622-3901 Facebook: www.facebook. com/LiRoughRidersSoccer Twitter: www.twitter.com/ LiRoughRiders

Stadium: CY Donnelly Stadium Saint Anthony's High School 275 Wolf Hill Road Melville, NY 11747 Phone: (631)-271-2020 Capacity: 3,000

Surface: Field Turf



Head Coach Gary Parsons

2013 SCHEDULE

5/17 at Chicago Inferno

5/25	River City	12 p.m.
6/1	K-W United	7:30 p.m
6/5	at Toronto	11 a.m.
6/8	Chicago Fire	7:30 p.m
6/14	at London	8 p.m.
6/19	Chicago Inferno	7:30 p.m
6/22	at River City	7 p.m.
6/27	Toronto	7:30 p.m
7/2	at Chicago Inferno	8:30 p.m
		7 p.m.
	London	7:30 p.m
7/13	River City	7:30 p.m

CHAIRMAN/ CEO - DAN DUGGAN (216)533-0757, fgap@aol.com **DIRECTOR OF OPERATIONS - SHERWIN CONNELL** (917)325-9345, sconnell@buckssoccer.com **DIRECTOR OF COACHING - GARY PARSONS** (248)563-6691, parsons@oakland.edu

Year	League	W-L-T	Points	РО
2012	PDL	13-1-2	41	Cnf. Fnl.
2011	PDL	12-2-2	38	Cnf. Fnl.
2010	PDL	11-3-2	34	Cnf. Fnl.
2009	PDL	8-5-3	27	
2008	PDL	13-1-2	41	Cnf. Semi.
2007	PDL	11-2-3	36	Final
2006	PDL	9-4-3	30	Champs
2005	PDL	11-4-1	34	Cnf. Fnl.
98-04	PDL	105-40-7		-

Contact Information: 867 South Boulevard Pontiac, MI 48341 www.buckssoccer.com sconnell@buckssoccer.com P: (248)334-7460 F: (440)458-8623 Facebook: www.facebook.com/ michiganbucks Twitter: @michiganbucks

Stadium: Ultimate Soccer Arenas 867 South Boulevard Pontiac, MI 48341 P: (248)648-7000 Capacity: 2,000 Surface: Turf Dimensions: 110 x 75





MISSISSIPPI BRILLA



Head Coach Drew Courtney

EXECUTIVE DIRECTOR/GENERAL MANAGER -RUSTY BRYANT

(601) 924-3475 rusty.bryant@msbrillafc.org **DIRECTER OF OPERATIONS - SCOTT TAYLOR** (601) 924-3475 scott.taylor@msbrillafc.org **HEAD COACH - DREW COURTNEY** (601) 924-3475 drew.courtney@msbrillafc.org

ZU	113 SLH	EDULE
5/23	at Fort Lauderdale	7 p.m.
5/25	at SW Florida	6 p.m.
5/31	Ocala	8 p.m.
6/2	Tampa Bay	8 p.m.
6/8	Orlando	8 p.m.
6/13	SW Florida	8 p.m.
6/21	at Tampa Bay	7 p.m.

0/29	Panama City Beach	6 p.m
7/5	at Ocala	7 p.m
7/7	at Orlando	7 p.m
7/11	Fort Lauderdale	8 p.m
7/13	Bradenton	8 p.m

6/25 at Panama City Beach

8:30 p.m

Year	League	W-L-T	Points	PO
2012	PDL	8-7-1	25	
2011	PDL	12-2-2	38	Cnf. Semi.
2010	PDL	11-0-3	36	Cnf. Semi.
2009	PDL	9-1-6	33	Cnf. Semi.
2008	PDL	7-6-3	24	
2007	PDL	6-5-5	23	

Contact Information: PO Box 281 Clinton, MS 39060 www.brillasoccer.org Phone: (601) 924-3475 Fax: (601) 488-0226 Facebook: www.facebook.com/ brillafo

Twitter: @msbrillafc

Stadium: Arrow Field 401 Arrow Drive Clinton, MS 39056 Phone: (601) 924-5656 Capacity: 6,085 Surface: Synthetic, 120 x 66



Head Coach Carlos Rasoilo

DIRECTOR OF OPERATIONS - DANIEL C. RASOILO (732)535-2548, luso@lusosoccer.com

CORPORATE DIRECTOR - ROSA RASOILO

(732)208-5817, rrasoilo22@gmail.com

TEAM MANAGER - ROBERT FREDERICKS luso@lusosoccer.com

MARKETING MANAGER - GINA VILAR (908)230-3970

2013 SCHEDULE

5/12	New York	6 p.m.
	at Reading	6 p.m.
5/26	Baltimore	5 p.m.
5/29	at Jersey	8 p.m.
6/2	at Bermuda	5 p.m.
6/8	at Central Jersey	6 p.m.
6/9	at Long Island	5:30 p.n
6/13	Bermuda	7:30 p.n
6/21	Reading	7:30 p.n
6/23	Westchester	5 p.m.
7/7	at Ocean City	7 p.m.
7/12	Central Jersey	7:45 p.n
7/17	at Baltimore	7 p.m.
7/20	Jersey	5 p.m.

Year	League	W-L-T	Points	PO
2012	PDL	8-5-3	27	
2011	PDL	5-10-1	12	
2010	PDL	5-11-0	15	
2009	PDL	2-12-2	6	
2008	PDL	2-12-2	8	

Contact Information: 996 North Shore Drive Bridgewater, NJ 07192 www.lusosocceracademy.com luso@lusosoccer.com P: (732)882-6204

Stadium: Drew Univeristy 36 Madison Ave, Madison, NJ Surface: Turf





NORTH SOUND SEAWOLVES



Head Coach Ed Moore

2013 SCHEDULE

5/18 Portland

5	at victoria	10 p.111.
5/26	at Vancouver	6 p.m.
5/31	at Portland	2 p.m.
6/5	at Sounders U-23	10:30 p
6/7	Vancouver	10:30 p
	at Victoria	10 p.m.
	at Washington	10:30 p
6/21	Victoria	10:30 p
	Kitsap	10:30 p
	Sounders U-23	7 p.m.
	at Kitsap	4 p.m.
	Washington	10:30 p
7/17	Vancouver	10:30 p

PRESIDENT - ALEX SILVA (206) 898-6183, alex@seawolvesfc.com **HEAD COACH - ED MOORE** (601) 291-4274, edmoore@seawolvesfc.com **GENERAL MANAGER - JIM UNDERHILL** (425) 248-9001 **OFFICE MANAGER - LESLIE PHAN** (206) 898-6183, info@seawolvesfc.com **MARKETING & PARTNERSHIP DEVELOPMENT -**JIM UNDERHILL

Year	League	W-L-T	Points	РО
2012	PDL	4-12-0	12	-
2011	PDL	4-8-4	16	

(425) 428-9001, info@seawolvesfc.com

Contact Information: 13004 Ne 125th Way, Unit A 120 Kirkland, WA 98034 www.seawolvesfc.com info@seawolvesfc.com P: (206)898-6183 F: (425)814-7323 Facebook: www.facebook.com/ SeaWolvesFootballClub Twitter: @seawolvesfc

Stadium Stadium: Edmonds Woodway High School 7600 212th St Sw, Edmonds Wa 98026 Capacity: 2000 Surface: Turf Dimensions: 100 X 55

10:30 p.m.





NORTHERN VIRGINIA ROYALS



GENERAL MANAGER - MO SHETA (703)490-4988, royalsgm@novafc.org

Head Coach TBD

2013 SCHEDULE

5/18	Carolina	7 p.m.
5/25	at Virginia Beach	7 p.m.
5/31	at West Virginia	7:30 p.n
6/1	at West Virginia	7:30 p.n
6/8	at Carolina	7 p.m.
6/15	Virginia Beach	7 p.m.
6/21	West Virginia	7 p.m.
6/28	at SC United	7:30 p.n
6/29	at Carolina	7 p.m.
7/5	Southern WV	7 p.m.
	at Southern WV	7 p.m.
7/14	SC United	7 p.m.
7/20	Southern WV	7 p.m.
7/21	Virginia Beach	7 p.m.

Year	League	W-L-T	Points	PO
2012	PDL	5-7-4	19	
2011	PDL	10-5-1	31	1st Rnd.
2010	PDL	6-6-4	22	
2009	PDL	2-10-4	10	
2008	PDL	3-8-5	14	
2007	PDL	3-11-2	11	
2006	PDL	6-10-0	18	
2005	USL-2	2-18-0	6	
2004	USL-2	35-95-1	1	
98-04	USL-2	35-95-1		

Contact Information:
3075 PS Business Center Drive
Woodbridge VA 22192
www.novafc.org
royalsgm@novafc.org
P: 7037-361-KICK (5425)
F: (571)402-1124
Facebook: www.facebook.com/
northermvirginiaroyals
Twitter: @NovaRoyals

Stadium: Fairfax High School 3501 Rebel Run Fairfax, VA 22030 Surface: Turf Dimensions: 115 x 70





OC BLUES STRIKERS



Head Coach Vishtasp Farhadi

PRESIDENT - MARYAM MANSOURI
MANAGING DIRECTOR - ALI MANSOURI
COMMUNICATIONS MANAGER ALONDRA HERNANDEZ
alondra@bluessoccerclub.com
HEAD COACH -VISHTASP FARHADI
(949) 466-8987, vishtasp@cox.net

2013 SCHEDULE

3/4	veritura County	ιο p.iii.
5/7	BYU	10 p.m.
5/11	So. California	10 p.m.
5/26	Tucson	10 p.m.
6/6	at Tucson	10:30 p
6/9	LA Misioneros	10 p.m.
6/14	Fresno	10 p.m.
6/20	at Fresno	10 p.m.
6/22	at Ventura County	10 p.m.
6/30	at LA Misioneros	8 p.m.
7/6	at BYU	9:30 p.r
7/11	at Fresno	10 p.m.
7/17	at So. California	10 p.m.
7/20	So. California	10 p.m.

Year	League	W-L-T	Points	РО
2012	PDL	2-11-3	9	
2011	PDL	4-10-2	14	

Contact Information: Pali Blues Soccer Club 801 E Chapman Ave Fullerton, CA 92831 bluessoccerclub.com Phone: (310) 777-7897 Facebook: facebook.com/ PaliBluesSoccer Twitter: @PaliBluesPDL

Stadium: Edison High School 21400 Magnolia Street Huntington Beach, CA 92646 Surface: Grass



Head Coach Cheyne Roberts

2013 SCHEDULE

5/17 at Tampa Bay

6/2 at Panama City Beach 6/6 SW Florida

6/17 at Fort Lauderdale

6/22 Fort Lauderdale

Bradenton

6/20 Panama City Beach

5/26 at Bradenton 5/31 at Mississippi

6/14 at Orlando

6/29 Orlando

7/5 Mississippi

7/13 SW Florida

7/18 Tampa Bay

OWNER - BILL REED

352-867-8899, billreed@cvillc.com

OWNER - TED STRAWBRIDGE

352-427-3232, ted@gspcocala.com

HEAD COACH - CHEYNE ROBERTS

352-804-0132, c.roberts@ocalastampede.com

Year League W-L-T Points PO 2012 PDL 11-3-2 35 Cnf. Semi.

Contact Information:
Ocala Stampede
524 S Pine Ave.
Ocala, FL. 34471
www.ocalastampede.com
Phone: (352) 804-0132
Fax: (352) 804-0132
Faxebook.com/
OcalaStampede
Twitter: @ocalaStampede

Stadium: Trinity Catholic High School Stadium 2600 SW 42nd Street Ocala, FL 34471 Phone:(352) 622-9025 Fax: (352) 861-8164





4:30 p.m.

8:30 p.m.

7 p.m. 6:30 p.m.

8 p.m

7 p.m.

7 p.m.

7 p.m.

7 p.m.

7 p.m.

7 p.m.

6 p.m.

7 p.m.

OCEAN CITY FC NOR'EASTERS



Head Coach Tim Oswald

PRESIDENT - GIANCARLO GRANESE GENERAL MANAGER - NEIL HOLLOWAY nholloway@oceancityfc.com DIRECTOR OF OPERATIONS - DAN ASH

dash@oceancityfc.com

DIRECTOR OF COMMUNICATIONS - STEVE THURLBY

sthurlby@oceancityfc.com
HEAD COACH - TIM OSWALD

toswald@verizon.net

ASSISTANT HEAD COACH - KEVIN NUSS

knuss@oceancityfc.com

2013 SCHEDULE

5/18	6 p.m.	
6/1	at Westchester	7:30 p.m
6/5	at Jersey	8 p.m.
6/8	at Baltimore	7 p.m.
6/15	at Reading	7 p.m.
6/19	at Long Island	7 p.m.
6/23	Jersey	7 p.m.
	Central Jersey	7 p.m.
7/4	Bermuda	6 p.m.
7/7	New Jersey	7 p.m.
7/12	at New York	7 p.m.
7/14	Reading	7 p.m.
7/19	Long Island	7 p.m.
7/21	Baltimore	7 p.m.

Year	League	W-L-T	Points	PO
2012	PDL	13-3-0	39	Cnf. Semi.
2011	PDL	2-6-8	14	
2010	PDL	5-6-5	20	
2009	PDL	9-4-3	30	Conf. Fnl.
2008	PDL	6-5-5	23	
2007	PDL	9-3-4	31	Cnf. Semi.
2006	PDL	6-4-6	24	
2005	PDL	12-3-1	37	Cnf. Semi.
97-04	USL	83-54-9		

Contact Information: 200 6th Street Ocean City, NJ 08226 www.oceancityfc.com Phone: (609) 525-9999 Fax: (609) 399-4784 Facebook: www.facebook.com/ oceancityfc Twitter: @oceancityfc

Stadium: Carey Stadium 6th Street & Boardwalk Ocean City, NJ, 08226 Capacity: 3,500 Surface: Grass



Head Coach Jimmy Hampton

MANAGING PARTNER - DEBRAY AYALA

(405)232-7223, dayala@soldoutstrategies.com

MANAGING PARTNER - BRAD LUND (405)232-7223, blund@soldoutstrategies.com

ASSISTANT GENERAL MANAGER - DAVIS HUDIBURG

(405)232-7223, dhudiburg@oklahomacityfc.com

DIRECTOR OF OPERATIONS - BRENNA SKILLERN

(405)232-7223, bskillern@oklahomacityfc.com

HEAD COACH - JIMMY HAMPTON

(405)232-7223, jhampton@oklahomacityfc.com

2013 SCHEDULE

	Austin	8:30 p.m.
	El Paso	8:30 p.m.
5/23	at El Paso	9:30 p.m.
5/25	at West Texas	8:30 p.m.
5/30	at Houston	8:30 p.m.
6/1	at Austin	8:30 p.m.
6/8	Laredo	8:30 p.m.
6/15	Houston	8:30 p.m.
6/22	Austin	8:30 p.m.
6/29	West Texas	9 p.m.
7/5	at Houston	8:30 p.m.
7/11	at Laredo	9:15 p.m.
7/13	at Austin	8:30 p.m.
7/20	Houston	8:30 p.m.

INAUGURAL SEASON

Contact Information: 414 NW 4th Street, #120 Oklahoma City, OK 73102 admin@oklahomacityfc.com Phone: (405) 232-7223 www.oklahomacityfc.com Facebook: www.facebook.com/ oklahomacityfc Twitter: @OklahomaCityFC

Stadium: Stars Field NW 27th Street and Florida Avenue Oklahoma City, OK 73106 Phone: (405) 208-5000 Capacity: 1,000 Surface: Grass, 120x80



ONLANDO OTTO CITY

ORLANDO CITY U23



Head Coach Paul Shaw

PRESIDENT- PHIL RAWLINS

407-478-4071, prawlins@orlandocitysoccer.com

HEAD COACH - PAUL SHAW (407)-478-4086, pshaw@orlandocitysoccer.com

ODEDATIONS AND CASTDO

OPERATIONS - MIKE CASTRO

(386) 228-5291, mcastro@orlandocitysoccer.com

2013 SCHEDULE

5/19	Bradenton	7 p.m.
5/22	Tampa Bay	7 p.m.
5/25	at Panama City Beach	8:30 p.m
5/29	at Bradenton	4:30 p.m
6/1	at SW Florida	6 p.m.
6/8	at Mississippi	8 p.m.
6/14	Ocala	7 p.m.
6/19	SW Florida	7 p.m.
6/22	Panama City Beach	7 p.m.
6/29	at Ocala	7 p.m.
7/3	at Fort Lauderdale	6:30 p.m
7/7	Mississippi	7 p.m.
7/13	at Tampa Bay	7 p.m.
7/18	Fort Lauderdale	7 p.m.

Year	League	W-L-T	Points	PO
2012	PDL	8-3-5	29	Semi.
2011	PDL	11-3-2	35	Cnf. Semi.

Contact Information:
Orlando City Soccer Club
1201 S. Orlando Ave
Winter Park, FL 32789
www.orlandocitysoccer.com
Phone- 855-675-2489
Facebook- www.facebook.com/
orlandocitysoccer
Twitter-@OrlandoCitySC

Stadium: Seminole Soccer Complex 1900 Seminole Soccer Loop Sanford, FL 32771 Phone: 407-321-5264 Capacity: 3,666 Surface: Grass, 120x75



Head Coach Stephen O'Kane

2013 SCHEDULE

5/24 Real Boston 7 p.m. 5/31 CPC Azul 7 p.m. 6/1 Western Mass 7 p.m. 6/7 at CFC Azul 7:30 p.r 6/8 at Western Mass 7:30 p.r 6/15 at CPS Portland 6 p.m. 6/15 at Real Boston 7 p.m. 6/19 Vermont 7 p.m. 6/26 Vermont 7 p.m. 7/6 at Seacoast 7 p.m. 7/7 at Seacoast 7 p.m. 7/12 Seacoast 7 p.m. 7/19 GPS Portland 7 p.m.			
6/8 at Western Mass 7:30 p. n 6/15 at GPS Portland 6 p.m. 6/16 at Real Boston 7 p.m. 6/19 Vermont 7 p.m. 6/26 Vermont 7 p.m. 6/29 at Vermont 7 p.m. 7/6 at Seacoast 7 p.m. 7/12 Seacoast 7 p.m.	5/31	CFC Azul	7 p.m.
6/15 at GPS Portland 6 p.m. 6/16 at Real Boston 7 p.m. 6/19 Vermont 7 p.m. 6/26 Vermont 7 p.m. 6/29 at Vermont 7 p.m. 7/6 at Seacoast 7 p.m. 7/12 Seacoast 7 p.m. 7/12 Seacoast 7 p.m.	6/7	at CFC Azul	7:30 p.r
6/16 at Real Boston 7 p.m. 6/19 Vermont 7 p.m. 6/26 Vermont 7 p.m. 6/29 at Vermont 7 p.m. 7/6 at Seacoast 7 p.m. 7/17 at Seacoast 7 p.m. 7/12 Seacoast 7 p.m.	6/8	at Western Mass	7:30 p.r
6/19 Vermont 7 p.m. 6/26 Vermont 7 p.m. 6/29 at Vermont 7 p.m. 7/6 at Seacoast 7 p.m. 7/7 at Seacoast 7 p.m. 7/12 Seacoast 7 p.m.	6/15	at GPS Portland	6 p.m.
6/26 Vermont 7 p.m. 6/29 at Vermont 7 p.m. 7/6 at Seacoast 7 p.m. 7/17 at Seacoast 7 p.m. 7/12 Seacoast 7 p.m.	6/16	at Real Boston	7 p.m.
6/29 at Vermont 7 p.m. 7/6 at Seacoast 7 p.m. 7/7 at Seacoast 7 p.m. 7/12 Seacoast 7 p.m.	6/19	Vermont	7 p.m.
7/6 at Seacoast 7 p.m. 7/7 at Seacoast 7 p.m. 7/12 Seacoast 7 p.m.	6/26	Vermont	7 p.m.
7/7 at Seacoast 7 p.m. 7/12 Seacoast 7 p.m.	6/29	at Vermont	7 p.m.
7/12 Seacoast 7 p.m.	7/6	at Seacoast	7 p.m.
	7/7	at Seacoast	7 p.m.
7/19 GPS Portland 7 p.m.	7/12	Seacoast	7 p.m.
	7/19	GPS Portland	7 p.m.

OWNER & CEO – JOHN PUGH

(613)265-4543, johnpugh@sympatico.ca

DIRECTOR OF OPERATIONS - MELANIE RUTHERFORD

(613)812-1410, mrutherford@bellnet.ca

DIRECTOR OF COMMUNICATION & MARKETING -**GRAEME IVORY**

(613)878-3321, graeme.ivory@gmail.com

PDL HEAD COACH - STEPHEN O'KANE

(613)816-7379, stephen@designeffex.com

PDL ASSISTANT COACH - JASON WHITING

(613)720-5250, jasonwhiting2001@hotmail.com

PDL MANAGER - MARC LAPOINTE

(613)851-1192, marclapointe@rogers.com

Year	League	W-L-T	Points	PO
2012	PDL	10-3-3	33	Cnf. Fnl.
2011	PDL	4-7-5	17	
2010	PDL	11-2-3	36	Cnf. Fnl.
2009	PDL	12-0-4	40	Div. Fnl.
2008	PDL	9-4-3	30	
2007	PDL	3-8-5	13	
2006	PDL	7-6-3	24	
2005	PDL	9-7-0	27	

Contact Information: Ottawa Fury Soccer Club 458 MacLaren St. Floor 2 Ottawa, ON K1R 5K6 www.ottawafury.com Phone: (613) 235-3879 Fax: (613) 567-3879 Facebook: www.facebook.com/ OttawaFurvSC

Twitter: @OttawaFurySC

Stadium:

Algonquin College Soccer Complex 1385 Woodroffe Ave. Building Z Ottawa, ON K2G 1V8 Phone: (613) 727-4723 ext. 6584 Capacity: 1200 Surface: Field Turf, 110x70



PANAMA CITY BEACH PIRATES



Head Coach Greg DeVito

CO-OWNER - JILL HOLT

(850)527-6918, jholt@PanamaCityBeachPirates.com **CO-OWNER - AMY DALTON**

(850)319-5885, adalton@PanamaCityBeachPirates.com CO-OWNER - EEHAB KENAWY, M.D.

(850)527-7899, Kenawy@PanamaCityBeachPirates.com **HEAD COACH - GREG DEVITO**

(404)432-3018, gdevito@panamacitybeachpirates.com

2013 SCHEDULE

5/25	Orlando	8:30 p.m.
5/31	Tampa Bay	8:30 p.m.
6/2	Ocala	8:30 p.m.
6/7	Bradenton	8:30 p.m.
6/15	SW Florida	8:30 p.m.
6/20	at Ocala	7 p.m.
6/22	at Orlando	7 p.m.
6/25	Mississippi	8:30 p.m.
6/29	at Mississippi	8 p.m.
7/7	at Fort Lauderdale	4 p.m.
7/9	at SW Florida	7 p.m.
7/13	Fort Lauderdale	8:30 p.m.
7/19	at Bradenton	4:30 p.m.
7/21	at Tampa Bay	7 p.m.

Year	League	W-L-T	Points	PO
2012	PDL	6-7-3	21	1

Contact Information: 17320 Panama City Beach Parkway, Suite 204, Panama City Beach, FI 32413 www.PanamaCityBeachPirates.com

info@PanamaCityBeachPirates.com P: (850)249-2469 F: (850)441-3003

Facebook: www.facebook.com/ PanamaCityBeachPirates Twitter: @PCBeachPirates

Stadium: Mike Gavlak Stadium 550 Alf Coleman Road Panama City Beach, FI 32413 Surface: Grass Dimensions: 120 x 70



PORTLAND TIMBERS U-23S



Head Coach Jim Rilatt

GENERAL MANAGER – GAVIN WILKINSON TIMBERS U-23S HEAD COACH – JIM RILATT (503) 804-4912, jrilatt@portlandtimbers.com

SOCCER OPERATIONS COORDINATOR – AARON LEWIS

(503) 553-5570, alewis@portlandtimbers.com

MEDIA RELATIONS MANAGER - MARC KOSTIC

(503) 553-5415, mkostic@portlandtimbers.com

2013 SCHEDULE

5/16	Sounders U-23	2 p.m.
5/18	at North Sound	4 p.m.
5/23	Vancouver	2 p.m.
5/31	North Sound	2 p.m.
3/1	at Kitsap	10 p.m
6/5	at Washington	10 p.m
6/9	at Sounders U-23	5 p.m.
6/15	at Kitsap	10 p.m
6/21	Kitsap	10 p.m
6/28	Washington	10 p.m
6/30	Victoria	10 p.m

Year	League	W-L-T	Points	PO
2012	PDL	10-4-2	32	Cnf. Semi.
2011	PDL	6-6-4	22	
2010	PDL	16-0-0	48	Champs.
2009	PDL	11-3-2	35	Cnf. Semi.

Contact Information: Portland Timbers U-23s 1844 SW Morrison St. Portland, OR 97205 www.portlandtimbers.com/u-23s Phone: (503) 553-5400 Facebook: www.facebook.com/ PortlandTimbers Twitter: @TimbersFC

Stadium: JELD-WEN Field 1844 SW Morrison St. Portland, OR 97205 Phone: (503) 553-5400 Capacity: 20,438 Surface: FieldTurf, 110x74



7/13 at Victoria

7/16 Sounders U-23

.

10:30 p.m

10 p.m.

READING UNITED AC



Head Coach Brendan Burke

2013 SCHEDULE

5/11 Westchester

5/19	New Jersey	6 p.m.
5/26	at New York	6 p.m.
5/31	at Bermuda	7 p.m.
6/5	at Long Island	7 p.m.
6/9	New York	5 p.m.
6/15	Ocean City	7 p.m.
6/21	at New Jersey	7 p.m.
6/26	at Westchester	7:30 p.
6/30	Jersey	5 p.m.
7/7	Baltimore	5 p.m.
	Long Island	7 p.m.
7/14	at Ocean City	7 p.m.
7/20	at Central Jersey	6 p.m.

PRESIDENT & GM - ARTHUR W. AUCHENBACH III
(610)927-4474, art@readingunitedac.com
VICE PRESIDENT & TECHNICAL DIR. - TROY SNYDER
(484)332-0840, troy@readingunitedac.com
HEAD COACH - BRENDAN BURKE
brendan@readingunitedac.com

ASSISTANT GM - RYAN LINEAWEAVER (610)914-6971, ryan@readingunitedac.com

Year	League	W-L-T	Pts.	PO
2012	PDL	11-2-3	36	Conf. Semi.
2011	PDL	12-2-2	38	1st Rnd.
2010	PDL	10-2-4	34	Semi.
2009	PDL	13-1-2	41	Div. Fnl.
2008	PDL	11-3-2	35	Semi.
2007	PDL	7-5-4	25	
2006	PDL	6-8-2	20	
2005	PDL	6-8-2	20	
96-04	USL	77-82-5		

Contact Information: 60 Park Road Reading, PA 19609 www.readingunitedac.com P; (610)927-4474 F: (610)927-3940 Facebook: www.facebook. com/pages/Reading-United-AC/236232551461 Twitter: @readingunited YouTube: www.youtube.com/ readingunited

Stadium: Don Thomas Stadium 201 East 37th Street Reading, Pa., 19606 Capacity: 3,000 Surface: Sprintturf Dimensions: 120 X 75



REAL BOSTON RAMS



Head Coach Jim Costa

2013 SCHEDULE

5/11 CFC Azul 5/18 Vermont 7 p.m. 5/24 at Ottawa 7 p.m. 5/25 at Vermont 7 p.m. 5/30 at Seacoast 7 p.m. 6/14 at Western Mass 6/16 Ottawa 7:30 p.m. 7 p.m 6/19 Western Mass 7 p.m. 6/22 GPS Portland 7 p.m. 6/30 Seacoast 7 p.m. 7/6 at CFC Azul 7:30 p.m. 7/13 at GPS Portland 6 p.m 7/19 at Western Mass 7:30 p.m. 7/20 CFC Azul 7 p.m.

PRESIDENT - MICHAEL MADDEN

mmadden@bostonrams.com

GENERAL MANAGER – JOHN BARATA

ibarata@bostonrams.com

DIRECTOR OF OPERATIONS/MEDIA -

JONATHAN FONSECA

ifonseca@bostonrams.com

GAMEDAY OPERATIONS - AARON MILLMAN

amillman@bostonrams.com

HEAD COACH - JIM COSTA

jcosta@bostonrams.com

INAUGURAL SEASON

Contact Information: Real Boston Rams www.bostonrams.com Facebook: www.facebook.com/ RealBostonRams Twitter: @RealBostonRams

Stadium: Weymouth High School One Wildcat Way Weymouth, MA 02190 Phone: (781) 337-7500 Surface: Turf



REAL COLORADO FOXES



Head Coach Lorne Donaldson

2013 SCHEDULE

9 p.m.

5/18 BYU

St. Louis

6/2 St. Louis 3 p.m. 6/8 at BYU 9:30 p.m 6/20 at Kansas City 8 p.m. 6/22 at St. Louis 6 p.m. 6/29 at Winnipeg 6/30 at Winnipeg 8 p.m. 3 p.m. 7/6 Springfield 9 p.m. 7/7 9 p.m. Springfield 7/11 at Springfield 8:30 p.m. 8:30 p.m. 7/13 at Des Moines 7/20 Kansas City 9 p.m. 7/21 Kansas City 4 p.m.

GENERAL MANAGER - DAN BONIFAZI

(720)290.4985, DanB@rcfoxes.com

ASST. DIRECTOR OF OPERATIONS - MISSY FOLEY

MissyF@rcfoxes.com

ASST. GAME DAY OPS/TICKET SALES -

MAUREEN BROWN

MaureenB@rcfoxes.com

HEAD COACH - LORNE DONALDSON

(303) 694-6882 x209, LorneD@realcolorado.net

ASSISTANT COACH - KEVIN ROBSON

KevinR@rcfoxes.com

ASSISTANT COACH - MARLEY WILSON

MarleyW@rcfoxes.com

Year	League	W-L-T	Points	PO
2012	PDL	8-4-4	28	Div. Semi.
2011	PDL	11-2-3	36	
2010	PDL	7-3-6	27	
2009	PDL	8-5-3	27	Cnf. Fnl.

Contact Information: 8200 South Akron Street Suite 122 Centennial, CO 80112 www.rcfoxes.com P: (303)694-6882 F: (303)694-4803 Facebook: www.facebook. com/pages/Real-Colorado-Foxes/113317832046575

Stadium: Shea Stadium 3270 Redstone Park Circle Highlands Ranch, CO 80129 Capacity: 3,000 Turf: 120 x 75

Twitter: @RCFoxes



RIVER CITY ROVERS



Head Coach Muhamed Fazlagic

2013 SCHEDULE

5/23 K-W United 7 p. 5/25 at Michigan 12	
5/25 at Michigan 12	
	ш.
C/d Chicago Fire	p.m.
6/1 Chicago Fire / p.	m.
6/6 at London 8 p.	m.
6/7 at K-W United 7 p.	m.
6/9 at Toronto 4 p.	m.
6/14 Chicago Fire 7 p.	m.
6/19 at Chicago Fire 2 p.	m.
6/22 Michigan 7 p.	m.
6/29 Toronto 7 p.	m.
7/11 Chicago Inferno 7 p.	
7/13 at Michigan 7:30	p.n
7/19 at Chicago Inferno 8:30	p.n

HEAD COACH/TECHNICAL DIRECTOR MUHAMED FAZLAGIC
(502) 295-7864, Muhamed@roversoccer.com
EXECUTIVE DIRECTOR - PETER LAVENTIS
(502) 420-4003, peter@roversoccer.com
FINANCE DIRECTOR - DOUG SPURR
(502)608-2702, doug@roversoccer.com
MARKETING DIRECTOR - MARY NIETO

HEAD COACH & TECHNICAL DIRECTOR -

Year League W-L-T Points PO

2-8-6

(502) 245-9908, mary@roverssoccer.com

MUHAMED FAZLAGIC

PDL

Contact Information: 15102 Meadow Farms Court Louisville, KY 40245 www.roverssoccer.com peter@overssoccer.com P: (502)419-8582 F: (502)412-1297 Facebook: www.facebook.com/ roverssoccer Twitter: @RiverCityRovers

Stadium: Martha Layne Collins High School 801 Discovery Blvd. Shelbyville, KY 40065 (502) 647-1160



+

SC UNITED BANTAMS



Head Coach Gary Winchester

2013 SCHEDULE

5/23 5/25	Virginia Beach at West Virginia at Southern WV Virginia Beach	7:30 p.m. 7:30 p.m. 7 p.m. 7:30 p.m.
	West Virginia	7:30 p.m.
	West Virginia	5 p.m.
	Southern WV at Southern WV	7:30 p.m. 7 p.m.
	at Carolina	7 p.m. 7 p.m.
	Northern Virginia	7:30 p.m.
7/9		7:30 p.m.
	at Virginia Beach	5:30 p.m.
	at Northern Virginia at Carolina	7 p.m. 7 p.m.

PRESIDENT - MARK RIDDLE
mark@palmettofc.com
REGISTRAR - MONICA BEEBE
Mbeebe6072@gmail.com
VP OF OPERATIONS - ROB STRICKLAND
(803) 530-5554; robert.strickland@firstcitizensonline.com
DIRECTOR OF OPERATIONS - STEVE FREIBURGER
(803) 467-8931; steve.freiburger@schneider-electric.com

Year	League	W-L-T	Points	РО
2012	PDL	4-5-7	19	
2011	PDL	7-6-3	24	Cnf. Semi.

Contact Information: 420 West Cambridge Ave Greenwood, SC 29646 www.palmettofc.com mark@palmettofc.com P: (864)922-5050 F: (864)942-0011 Facebook:

Facebook: www.facebook.com/ pages/Palmetto-FC-Batnams/298843650161732 Twitter: @palmettobantams

Stadium: Jeff May Athletic Complex (Lander University) 501 Montague Greenwood, S.C. 29646 Surface: Grass Dimensions: 120 x 70



Head Coach Iain Scott

2013 SCHEDULE

5/18 at GPS Portland

at GPS Portland

5/30 Real Boston

6/8 Vermont 6/13 GPS Portland

6/16 CFC Azul

7/6 Ottawa

6/22 at CFC Azul

Ottawa

7/12 at Ottawa

7/13 at Vermont

7/21 Western Mass

6/28 at Western Mass

6/30 at Real Boston

OWNER/GENERAL MANAGER - JIM DEDEUS

(603)765-0281, j.dedeus@att.net

ADMINISTRATOR - BEV HOULE

(603)759-5602, nhphantoms96@gmail.com

MEDIA - KELLY KELLY

(978)239-2192, kkelly@seacoastunited.org

Year	League	W-L-T	Points	PO
2012	PDL	5-6-5	20	
2011	PDL	7-6-3	24	Cnf. Semi.

Contact Information: 142 State Route 111 Hampstead, NH 03841 hphantoms.com or seacoastunited.org P: (603)329-4422 F: (603)329-8234 Twitter: @SeacoastUnited

Stadium: Portsmouth High School 50 Andrew Jarvis Dr. Portsmouth, NH 03801 Surface: Turf Dimensions: 100 x 60

PDL



6 p.m.

7 p.m. 7 p.m. 7 p.m.

7:30 p.m.

7:30 p.m.

7 p.m.

7 p.m.

7 p.m.

7 p.m.

7 p.m.

7 p.m.

SOUNDERS FC U23



Head Coach Darren Sawatzky

2013 SCHEDULE

ı	5/16	at Portland	2 p.m.
ı		at Victoria	4 p.m.
ı	5/24	Kitsap	10 p.m.
ı	5/31	Washington	11 p.m.
ı	6/2	Vancouver	5 p.m.
ı	6/5	North Sound	10:30 p.
ı	6/9	Portland	5 p.m.
ı	6/15	Washington	11 p.m.
ı	6/21	at Vancouver	10 p.m.
ı	6/30	at Washington	9 p.m.
ı	7/4	at North Sound	7 p.m.
ı	7/7	Victoria	5 p.m.
ı	7/13	at Kitsap	10 p.m.
ı	7/16	at Portland	10 p.m.

OWNER - LANE SMITH

(206)575-1470, LaneS@soundersu23.com

OWNER - CLIFF MCELROY

(206)575-1470, CliffM@soundersu23.com

GENERAL MANAGER/HEAD COACH - DARREN SAWATZKY

(206) 267-7425, DarrenS@SoundersU23.com

TECHNICAL DIRECTOR - MIKE JENNINGS

MikeJ@Soundersu23.com

COMMUNICATIONS DIRECTOR - JON BILLINGS

(206)575-1470, JonB@SoundersU23.com

Year	League	W-L-T	Pts.	PO
2012	PDL	11-2-3	36	Semi. Fnl.
2011	PDL	1-10-5	8	
2010	PDL	6-7-3	21	
2009	PDL	4-4-8	20	
2008	PDL	3-8-5	14	
2007	PDL	5-6-5	20	
2006	PDL	13-3-0	39	Cnf. Semi.
2005	PDL	11-4-1	34	Cnf. Semi.
2001-04	PDL	42-26-6		

Contact Information: 364 Upland Drive Tukwila WA 98188 www.SoundersU23.com Fax: (206) 267-7418/ Fax 206-575-1475 Facebook: https://www. facebook.com/soundersu23 Twitter: @Soundersu23

Stadium Sunset Chev Stadium 1707 Main Street, Sumner WA 98390 253.891.5500 Capacity: 3,300 Surface: Field Turf, 116x70





SOUTHERN CALIFORNIA SEAHORSES



Todd Elkins

Head Coach

2013 SCHEDULE

5/26 at LA Misioneros 8 p.m. 6/1 Tucson 10 p.m. 6/8 at Ventura County 10 p.m. 6/11 Tucson 10 p.m.	3/11	at OC blues	ιυ p.iii.
6/1 Tucson 10 p.m. 6/11 Tucson 10 p.m. 6/11 Tucson 10 p.m. 6/14 at BYU 9:30 p.m 6/19 Ventura County 10 p.m. 6/22 LA Misioneros 10 p.m. 6/22 Fresno 10 p.m. 6/23 Fresno 10 p.m. 7/13 at Fresno 10 p.m. 7/17 OC Blues 10 p.m.	5/18	at Tucson	10:30 p.r
6/8 at Ventura County 10 p.m. 6/11 Tucson 10 p.m. 6/14 at BYU 9:30 p.m 6/18 Ventura County 10 p.m. 6/22 LA Misioneros 10 p.m. 6/22 Fresno 10 p.m. 6/29 Fresno 10 p.m. 7/13 at Fresno 10 p.m. 7/17 OC Blues 10 p.m.	5/26	at LA Misioneros	8 p.m.
6/11 Tucson 10 p.m. 6/14 at BYU 9:30 p.m 6/19 Ventura County 10 p.m. 6/22 LA Misioneros 10 p.m. 6/27 BYU 10 p.m. 6/29 Fresno 10 p.m. 7/17 OC Blues 10 p.m.	6/1	Tucson	10 p.m.
6/14 at BYU 9:30 p.m 6/19 Ventura County 10 p.m. 6/22 LA Misioneros 10 p.m. 6/27 BYU 10 p.m. 6/29 Fresno 10 p.m. 7/13 at Fresno 10 p.m. 7/17 OC Blues 10 p.m.	6/8	at Ventura County	10 p.m.
6/19 Ventura County 10 p.m. 6/22 LA Misioneros 10 p.m. 6/27 BYU 10 p.m. 6/29 Fresno 10 p.m. 7/13 at Fresno 10 p.m. 7/17 OC Blues 10 p.m.	6/11	Tucson	10 p.m.
6/22 LA Misioneros 10 p.m. 6/27 BYU 10 p.m. 6/29 Fresno 10 p.m. 7/13 at Fresno 10 p.m. 7/17 OC Blues 10 p.m.	6/14	at BYU	9:30 p.m
6/27 BYU 10 p.m. 6/29 Fresno 10 p.m. 7/13 at Fresno 10 p.m. 7/17 OC Blues 10 p.m.	6/19	Ventura County	10 p.m.
6/29 Fresno 10 p.m. 7/13 at Fresno 10 p.m. 7/17 OC Blues 10 p.m.	6/22	LA Misioneros	10 p.m.
7/13 at Fresno 10 p.m. 7/17 OC Blues 10 p.m.	6/27	BYU	10 p.m.
7/17 OC Blues 10 p.m.	6/29	Fresno	10 p.m.
	7/13	at Fresno	10 p.m.
7/20 at OC Blues 10 p.m.	7/17	OC Blues	10 p.m.
	7/20	at OC Blues	10 p.m.

HEAD COACH - TODD ELKINS
(626)394-9017, toddelkins12@aol.com
GENERAL MANAGER - MARK SCHROCK
(562)458-0909, mark.schrock@seahorsesoccer.com
SMT DIRECTOR - BILL GALIPAULT
(714)726-0425 hill galinault@seahorsesoccer.com

Year	League	W-L-T	Pts.	PO
2012	PDL	3-10-3	12	
2011	PDL	8-5-3	27	
2010	PDL	6-7-3	21	
2009	PDL	4-4-8	20	
2008	PDL	3-8-5	14	
2007	PDL	5-6-5	20	
2006	PDL	13-3-0	39	Cnf. Semi.
2005	PDL	11-4-1	34	Cnf. Semi.
2001-04	PDL	42-26-6	1	

14752 Beach Blvd. Suite #104 La Mirada, CA 90638 www.seahorsesoccer.com P: (714)739-8375 F: (714)739-8377 debby.schrock@seahorsesoccer. Facebook: www.facebook.com/ Twitter: @seahorsesoccer Stadium: Biola University 13800 Biola Ave. La Mirada, CA 90638 P: (562)903-6000 Capacity: 400 Surface: Turf Dimensions: 110 x 70

Contact Information



SOUTHERN WEST VIRGINIA KING'S WARRIORS



Head Coach Scott Reitnour

2013 SCHEDULE

5/18	West Virginia	7 p.m.
5/25	SC United	7 p.m.
5/28	at West Virginia	7:30 p.m.
6/14	at SC United	7:30 p.m.
6/15	at Carolina	7 p.m.
6/18	West Virginia	7 p.m.
6/21	SC United	7 p.m.
7/29	Virginia Beach	7 p.m.
7/5	at Northern Virginia	7 p.m.
7/6	at Virginia Beach	7 p.m.
7/12	Northern Virginia	7 p.m.
7/13	Carolina	7 p.m.
	at Virginia Beach	7 p.m.
7/20	at Northern Virginia	7 p.m.

PRESIDENT - DR. JAMES BLUME

(304)466-9080, wvkingswarriors@yahoo.com

SPECIAL CONSULTANT AND MEDIA RELATIONS **DIRECTOR - TIM DONELLI**

(704)236-1398, timdonelli@me.com

HEAD COACH - SCOTT REITNOUR

(304)466-9080, sreitnour@wesed.org

DIRECTOR OF OPERATIONS - JOSHUA SHIMMEL

C: (810)956-6217, O: (304)466-9080,

wvkingswarriors@yahoo.com

Year	League	W-L-T	Points	РО
2012	PDL	4-10-2	14	

Contact Information: Southern West Virginia King's Warriors 15473 SR 12 Forest Hill, WV 24935

www.wvkingswarriors.org Phone: (304) 466-9080 Fax: (304) 466-9083 Facebook: www.facebook.com/

kingswarriorssc Twitter: @kingswarriorssc

Stadium: Paul Cline Memorial Youth Sports Complex 196 Joe Smith Rd Beckley, WV 25801 Phone: (304) 252-0715 Capacity: 3,000 Surface: Grass, 120x80



Head Coach Armen Tonianse

PRESIDENT - PAUL HARRISON (417)827-7502, pharrison@vankeppel.com SECRETARY - BRENDA TURNBULL (417)844-9765, abcturn@cebridge.net DIRECTOR OF COACHING - CHRIS HANLON (515) 556-5400, chris@demizesoccer.com

HEAD COACH – ARMEN TONIANSE (573) 721-5537, armen@demizesoccer.com

2013 SCHEDULE

5/11 Des Moines

5/17	St. Louis	8 p.m.
5/31	Kansas City	8 p.m.
6/8	at Des Moines	8:30 p.m.
6/13	Winnipeg	8:30 p.m.
6/14	Winnipeg	8:30 p.m.
6/17	at Kansas City	8 p.m.
6/21	at Thunder Bay	7:30 p.m.
6/22	at Thunder Bay	7:30 p.m.
6/29	Thunder Bay	8:30 p.m.
7/6	at Real Colorado	9 p.m.
7/7	at Real Colorado	9 p.m.
7/11	Real Colorado	8:30 p.m.
7/13	at St. Louis	6 p.m.

Year	League	W-L-T	Points	РО
2012	PDL	5-7-4	19	
2011	PDL	1-13-3	6	
2010	PDL	1-12-3	6	
2009	PDL	2-13-1	7	
2008	PDL	0-16-0	0	
2007	PDL	4-11-1	12	

Contact Information: 709 Berry Lane, Willard, MO 65781 www.demizesoccer.com pharrison@vankeppel.com P: (417)827-7502 Twitter: @DemizeSoccer

Stadium: Cooper Stadium 709 Berry Lane, Willard MO 65781 Surface: Turf Dimensions: 115 x 70





ST. LOUIS LIONS



Head Coach Tony Glavin

2013 SCHEDULE

5/17	at Springfield	8 p.m.
5/19	Kansas City	3 p.m.
5/25	Des Moines	6 p.m.
6/1	at Real Colorado	9 p.m.
6/2	at Real Colorado	3 p.m.
6/7	at Thunder Bay	7:30 p.m.
6/8	at Thunder Bay	7:30 p.m.
6/16	Winnipeg	6 p.m.
6/22	Real Colorado	6 p.m.
6/30	Thunder Bay	6 p.m.
7/6	Des Moines	6 p.m.
7/11	at Kansas City	8 p.m.
	Springfield	6 p.m.
7/20	at Des Moines	8:30 p.m.

PRESIDENT – TONY GLAVIN
(636) 939-5115, tonyglavin@sbcglobal.net
GENERAL MANAGER – JIM SHIPLEY

(314) 308-3545, james.p.shipley@monsanto.com & jshipley@stllions.com

OPERATIONS - CHRISTINA STEINLAGE (636) 939-5151, christina.tgsc@sbcglobal.net

DIRECTOR OF MARKETING - BETH CAUSEY

(636) 939-5151, brcausey@gmail.com MARKETING - MICHELLE SETZER

(636)-939-5151, michelle.tgsc@att.net

Year	League	W-L-T	Points	РО
2012	PDL	3-11-2	11	
2011	PDL	4-7-5	13	
2010	PDL	5-7-4	19	
2009	PDL	6-4-6	24	
2008	PDL	7-5-4	25	
2007	PDL	10-6-0	30	Cnf. Semi.
2006	PDL	7-3-6	27	

Contact Information: St. Louis Lions PO Box 17 Cottleville, MO 63338-0017 www.stillions.com Phone: (636) 939-5151 Fax: (636) 939-4117 Facebook: www.facebook.com/ StLouisLionsSC

Stadium: Tony Glavin S

Twitter: @StLouisLions

Tony Glavin Soccer Complex #2 Woodlands Parkway Cottleville, MO 63338 Phone: (636) 939-5151 Capacity: 1,500 Surface: Grass, 120x80





SW FLORIDA ADRENALINE



Head Coach Mick Whitewood

2013 SCHEDULE

5/25 6/1 6/6	Fort Lauderdale Mississippi Orlando at Ocala at Tampa Bay	6 p.m. 6 p.m. 6 p.m. 7 p.m. 7 p.m.
6/13 6/15	at Mississippi at Panama City Beach	8 p.m. 8:30 p.
6/29 7/3	at Orlando Bradenton at Bradenton	7 p.m. 6 p.m. 4:30 p.
7/9 7/13	Tampa Bay Panama City Beach Ocala at Fort Lauderdale	6 p.m. 7 p.m. 6 p.m. 6 p.m.
		-

PRESIDENT - JEFF BUTZKE (703) 628-8449, Jeff@advainc.com

GENERAL MANAGER - TERESA HOWE

(239) 240-7614, Thowe@swfloridasoccer.com **HEAD COACH - MICK WHITEWOOD**

(239) 244-6795, Mwhitewood@swfloridasoccer.com

ASST. COACH - FELIX ACOSTA

(239) 699-3612, Facosta@swfloridasoccer.com

EXECUTIVE DIRECTOR – JOHN ROBINSON

(239) 849-0283, info@johnrobinsonsoccer.com

INAUGURAL SEASON

Contact Information: SWFI Adrenaline 4100 Evans Ave., Suite 5 Fort Myers, FL 33901 www.SWFLAdrenaline.com Phone: (239) 218-5673 Fax: (239) 218-5673 Facebook: www.facebook.com/#!/

swfladrenaline Twitter: twitter.com/swfladrenaline

Stadium:

Barron Collier High School 5600 Cougar Drive Naples, FL 34109 (239) 377-1200 Capacity: 4,500 Surface: Turf. 120x68





Head Coach Tony Colistro

2013 SCHEDULE

5/25	at Winnipeg	8 p.m.
5/26	at Winnipeg	6 p.m.
6/1	Des Moines	7:30 p.m.
6/7	St. Louis	7:30 p.m.
6/8	St. Louis	7:30 p.m.
6/14	at Des Moines	8:30 p.m.
6/15	at Des Moines	8:30 p.m.
6/21	Springfield	7:30 p.m.
6/22	Springfield	7:30 p.m.
6/29	at Springfield	8:30 p.m.
6/30	at St. Louis	6 p.m.
7/2	of Kongoo City	0 0 00

7/19 Winnipeg

7/20 Winnipeg

GENERAL MANAGER - JOHN MARKELLO
jmarrello@paclinic.com
TECHNICAL DIRECTOR - WILSON NETO
wrneto@yahoo.com.br
YOUTH DIRECTOR - SAVERIO LENTO
savchill@tbaytel.net

Year	League	W-L-T	Points	PO
2012	PDL	13-2-1	40	Cnf. Semi.
2011	PDL	12-2-2	38	Semifinals
2010	PDL	12-2-2	38	Finals
2009	PDL	8-3-5	29	Div. Semi.
2008	PDL	13-2-1	40	Champs
2007	PDL	10-3-3	33	Cnf. Semi.
2006	PDL	2-11-3	9	
2005	PDL	6-9-1	19	
2000-04	PDL	36-52-4		

Contact Information: 191 Hazelwood Drive Thunder Bay, ON P7G1Y5 www.thunderbaychill.com tbchill@tbaytel.net P: (807)623-5911 F: (807)623-0433 Facebook: www.facebook.com/ thunderbaychill Twitter: @thunderbaychill

Stadium: Chapples Soccer Park 520 Chapples Park Drive Thunder Bay, Ont., P7E 6P2 P: (807)626-6542 Capacity - 2,000 Surface: Grass Dimensions: 115 x 70

7:30 p.m





TORONTO LYNX



Head Coach Duncan Wilde

2013 SCHEDULE

5/22	London	7 p.m.
6/2	Chicago Inferno	4 p.m.
6/5	Michigan	11 a.m
6/9	River City	4 p.m.
6/14	at Chicago Inferno	8:30 p.
	at Chicago Fire	3 p.m.
6/23	K-W United	4 p.m.
	at Michigan	7:30 p.
6/29	at River City	7 p.m.
7/5	at London	8 p.m.
	at K-W United	7 p.m.
710	Chicago Fire	11 a.m
	London	4 p.m.
7/21	at K-W United	7 p.m.

HEAD COACH - DUNCAN WILDE dwilde@torontolynxsoccerclub.com **OPERATIONS - KIM ASHTON** kim@torontolynxsoccerclub.com **COMMUNITY AFFAIRS - CASEY WILDE**

Year	League	W-L-T	Points	РО
2012	PDL	6-8-2	20	
2011	PDL	5-9-2	17	
2010	PDL	4-11-1	13	
2009	PDL	2-13-1	7	
2008	PDL	8-6-2	26	Cnf. Semi.
2007	PDL	6-6-4	22	
2006	USL-1	8-12-8	32	
2005	USL-1	3-17-8	17	
1997-04	USL-1	86-118-18		

Contact Information: Toronto Lynx 2040-14 Marine Drive Oakville, Ontario L5B2Y9 www.torontolynxsoccerclub.com Phone: (905) 469-8783 Fax: (905) 279-1424 Twitter: @TorontoLynxSC

Stadium: Centennial Stadium 56 Centennial Park Road Toronto, ON M9C 5N3 Capacity: 2200 Surface: 118.2 x 59.4, TURF

10 p.m.

2 p.m.

m.

VANCOUVER WHITECAPS FC U-23



Head Coach Stuart Neely

2013 SCHEDULE

5/10 Kitsap 5/17 Victoria

5/23 at Portland

5/26 North Sound 6 p.m. 5/31 at Victoria 10 p.m 6/2 at Sounders U-23 5 p.m. 10:30 p.m. 6/7 at North Sound 6/8 at Kitsap 10 p.m. 6/12 at Washington 10 p.m. 6/21 Sounders U-23 10 p.m. 6/28 Victoria 10 p.m. 7/12 Portland 10 p.m. 7/14 Washington 7 p.m. 7/17 at North Sound 10:30 p.m.

PRESIDENT - BOB LENARDUZZI

blenarduzzi@whitecapsfc.com
DIRECTOR, SOCCER DEVELOPMENT -**DAN LENARDUZZI**

dlenarduzzi@whitecapsfc.com

SENIOR MANAGER, HIGH PERFORMANCE -DAVE IRVINE

dirvine@whitecapsfc.com
ADMINISTRATOR, HIGH PERFORMANCE -**ALANA PARNO**

aparno@whitecapsfc.com

COMMUNICATIONS COORDINATOR - BRANDON TIMKO

btimko@whitecapsfc.com

HEAD COACH - STUART NEELY

sneely@whitecapsfc.com

Year	League	W-L-T	Pts.	PO
2012	PDL	7-6-3	24	
2011	PDL	8-5-3	27	
2010	PDL	4-9-3	15	
2009	PDL	6-7-3	21	
2008	PDL	11-4-1	34	Semi.

Contact Information: Contact Information: Vancouver Whitecaps FC 550 – 375 Water Street Vancouver, BC V6B 5C6 www.whitecapsfc.com Phone: (604) 669-9283 Fax: (604) 684-5173 Facebook: www.facebook.com/ whitecapsfc Twitter: www.twitter.com/ whitecapsfc and www.twitter. com/whitecapsmatch

Stadium: Thunderbird Stadium University of British Columbia University of British Columbia (UBC) 6288 Stadium Road Vancouver, BC V6T 1Z4 Phone: (604) 827-4142 Capacity: 5,000 Surface: Artificial turf, 120x76



VENTURA COUNTY FUSION



Head Coach Rudy Ybarra

2013 SCHEDULE

E/A	at OC Blues	10 p.m.
5/11		10 p.m.
5/18	at LA Misioneros	8:30 p.m
5/25	Tucson	10 p.m.
5/30	at Fresno	10 p.m.
	So. California	10 p.m.
	LA Misioneros	10 p.m.
6/19	at So. California	10 p.m.
	OC Blues	10 p.m.
6/28	at Tucson	10:30 p.r
6/30	at Tucson	10:30 p.r
7/6	Fresno	10 p.m.
7/12	at BYU	9:30 p.m
7/19	LA Misioneros	10 p.m.

GENERAL MANAGER - RANBIR SHERGILL

rshergill@vcfusion.com

DIRECTOR OF SOCCER - GRAHAM SMITH

gsmith@vcfusion.com

HEAD COACH - RUDY YBARRA

rudy@vcfusion.com

ASSISTANT GENERAL MANAGER -

BRIAN NOWAKOWSKI

brian@vcfusion.com

DIRECTOR OF PLAYER PERSONNEL -

GREG ALTOUNIAN

greg@vcfusion.com

Year	League	W-L-T	Pts.	PO
2012	PDL	12-2-2	38	Cnf. Fnl.
2011	PDL	10-0-6	36	Cnf. Semi.
2010	PDL	11-4-1	34	Cnf. Semi.
2009	PDL	7-2-7	28	Champs
2008	PDL	8-5-3	27	
2007	PDL	9-4-3	30	

Contact Information: Ventura County Fusion 701 E. Santa Clara St., Suite 42 Ventura, Calif. 93001

P: (805) 830-8027 F: (805) 277-9743 Facebook: www.facebook.com/ vcfusion Twitter: @VCFusion

Stadium: Ventura College Sportsplex 4667 Telegraph Road, Ventura, Calif. 93003 P: (805) 654-640 Capacity: 5,000 Surface: Turf, 115x75



👺 VERMONT VOLTAGE



Head Coach Bo Vuckovic

2013 SCHEDULE

5/11 at GPS Portland	6 p.m.
5/18 at Real Boston	7 p.m.
5/25 Real Boston	7 p.m.
6/1 CFC Azul	7 p.m.
6/8 at Seacoast	7 p.m.
6/15 at CFC Azul	7:30 p.m.
6/19 at Ottawa	7 p.m.
6/22 at Western Mass	7:30 p.m.
6/26 at Ottawa	7 p.m.
6/29 Ottawa	7 p.m.
7/10 GPS Portland	7 p.m.
7/13 Seacoast	7 p.m.
7/17 Western Mass	6 p.m.
7/20 GPS Portland	7 p.m.

OWNER/PRESIDENT: SLOBODAN VUCKOVIC
(802) 527-1077
PRESIDENT/GM/ HEAD COACH – BO VUCKOVIC
(802) 527-1077, vvoltage@gmail.com
ASSISTANT GM / DIRECTOR OF COACHING AND PLAYER
DEVELOPMENT – MARK BENSON
(802) 527-1077, jrvoltage@gmail.com
OFFICE MANAGER: CHERYL LACLAIR
(802) 527-1077, voltagecamps@gmail.com
PUBLIC RELATIONS / WEB MEDIA: ALFRED KARAM

Year	League	W-L-T	Points	РО
2012	PDL	3-11-2	11	1
2011	PDL	3-7-6	15	
2010	PDL	5-7-4	19	
2009	-	1		
2008	PDL	8-7-1	25	-
2007	PDL	4-9-3	15	
2006	PDL	3-9-4	13	
2005	PDL	7-9-0	21	
2004	PDL	2-15-1	7	
1998-03	PDL/USL-2	54-45-9		

(802) 527-1077, voltagepr@gmail.com

Contact Information: Vermont Voltage 10 Kingman Street, Saint Albans, VT 05478 www.voltagesportsclub.com Phone: (802) 527-1077 Fax: (802) 527-1077 Facebook.titp://www. facebook.com/vermont. voltage Twitter: @vermontvoltage

Stadium: Collins Perley Complex 890 Fairfax Road St. Albans, VT 05478 Phone: (802) 527-1202 Capacity: 1,000 Surface: Grass, 120x75



VICTORIA HIGHLANDERS FC



Head Coach Steve Simonson

GENERAL MANAGER - MARK DEFRIAS

(250) 588-8756, mdefrias@victoriahighlandersfc.com

2013 SCHEDULE

5/A	Kitsap	
5/17	at Vancouver	
5/19	Sounders U-23	
5/25	North Sound	
5/31	Vancouver	
6/8	Washington	
6/14	North Sound	
6/21	at North Sound	
6/23	at Kitsap	
6/28	of Managemen	

10:15 p.m 10 p.m. 10:30 p.m 4 p.m. 10 p.m. 5 p.m. 10 p.m. 5 p.m. 10:30 p.m

10 p.m.

10 p.m.

10 p.m.

4 p.m.

Year	League	W-L-T	Points	PO
2012	PDL	6-6-4	22	
2011	PDL	9-4-3	30	Cnf. Semi.
2010	PDL	7-6-3	24	
2009	PDL	6-6-4	22	

Contact Information: Victoria Highlanders FC 2953 Almartin Place Victoria BC, V9B 421 www.victoriahighlandersfc.com Phone: (260) 590-8432 Facebook: www.facebook.com/ VictoriaHighlandersFC Twitter: @highlandersFC

Stadium: Royal Athletic Park 1014 Caledonia Ave Victoria BC, V8T 1E7 Phone: (250) 361-0373 Capacity: 3,500 Surface: Grass, 120x75



6/30 at Portland

7/13 Portland

7/6 at Washington 7/7 at Sounders U-23

VIRGINIA BEACH PIRANHAS



Head Coach Matt Busch

PRESIDENT - MARCIE LAUMANN (757)572-1592, Marcie@hrpiranhas.com GENERAL MANAGER - KENDRA AUSTON (757)633-8346, Kendra@hrpiranhas.com PDL HEAD COACH - MATT BUSCH (757)472-0657, Matt@hrpiranhas.com

2013 SCHEDULE

:30 p.m. p.m.

':30 p.m.

. :30 p.m.

7 p.m. 5:30 p.m.

p.m.

7 p.m. 3 p.m.

p.m.

p.m.

p.m.

5/11	at Carolina	
5/18	at SC United	7
5/25	Northern Virginia	
6/1	at SC United	-
6/15	at Northern Virginia	
	Carolina	
	West Virginia	8
	at West Virginia	7
6/29	at Southern WV	
7/6	Southern WV	-
	SC United	
	Carolina	
7/19	Southern WV	7
7/21	at Northern Virginia	_

Year	League	W-L-T	Points	РО
2012	PDL	3-10-3	12	
2011	PDL	3-10-3	12	
2010	PDL	4-7-5	17	
2009	PDL	8-5-3	27	
2008	PDL	6-7-3	21	
2007	PDL	14-0-2	44	Cnf. Semi.

Contact Information: Virginia Beach Sportsplex 2181 Landstown Road Virginia Beach, VA 23456 www.hpiranhas.com Phone: (757) 430-3500 Fax: (757) 430-3500 Fax: (757) 430-895 Facebook: www.facebook.com/ htrpiranhas Twitter: @VBPiranhas

Stadium:

2181 Landstown Road Virginia Beach, VA 23456 Phone: (757) 430-3500 Capacity: 10,000 Surface: Turf, 120x75



Head Coach Sheldon Cipriani

2013 SCHEDULE

5/17	Ocala	7 p.m.
5/22	at Orlando	7 p.m.
5/25	Fort Lauderdale	7 p.m.
5/31	at Panama City Beach	8:30 p.n
6/2	at Mississippi	8 p.m.
6/8	SW Florida	7 p.m.
6/14	at Bradenton	4:30 p.n
6/18	Bradenton	7 p.m.
	Mississippi	7 p.m.
	at Fort Lauderdale	6 p.m.
7/6	at SW Florida	6 p.m.
7/13	Orlando	7 p.m.
	at Ocala	7 p.m.
7/21	Panama City Beach	7 p.m.

HEAD OF OPERATIONS NORTH AMERICA - JOHN MITCHELL

(813) 304-3647, john.mitchell@vsi-fc.com HEAD OF BUS. DEV. N. AMERICA -GARETH ALEXANDER

(813) 304-3636, gareth.alexander@vsi-fc.com DIRECTOR OF SOCCER- CLAY ROBERTS

(813) 340-2396, clay.roberts@vsi-fc.com
COMMUNICATIONS & GAME-DAY OPERATIONS CDR KATHY DRURY

(813) 615-2182, kathy.drury@vsi-fc.com DIRECTOR OF PERFORMANCE -

OWEN "MAC" MCCARTHY

(813) 615-2182, mac.mccarthy@vsi-fc.com HEAD COACH - SHELDON CIPRIANI

(336) 601-1169, sheldon.cipriani@vsi-fc.com

Year	League	W-L-T	Pts.	PO
2012	PDL	7-5-4	25	

VSI Tampa Bay FC
13112 Telecom Drive
Temple Terrace, FL 33637
www.vsl-fc.com
Phone: (813) 615-2182
Fax: (813) 977-2678
Facebook: www.facebook.com/vsitampabayfc
Twitter: vsitampabayfc
Tilterest: vsitampabayfc

Stadium: Plant City Stadium 1900 S Park Rd, Plant City, FL 33563 Phone: (813) 864-0100 Capacity: 6,700 Surface: Grass

Contact Information:



Crossfire WASHINGTON CROSSFIRE



Head Coach Nik Besagno

2013 SCHEDULE

10:30 p.m.

10:30 p.m.

5/18 Kitsap

5/28 Kitsap

5/31	at Sounders U-23	11 p.m.
6/5	Portland	10 p.m.
6/8	at Victoria	10:15 p.r
6/12	Vancouver	10 p.m.
6/15	at Sounders U-23	11 p.m.
6/17	North Sound	10:30 p.r
6/28	at Portland	10 p.m.
6/30	Sounders U-23	9 p.m.
7/3	at Kitsap	10:30 p.r
	Victoria	10:30 p.r
	at North Sound	10:30 p.r
7/14	at Vancouver	7 p.m.

GENERAL MANAGER – GARY WHITEHOUSE (425) 922-2617, gary@go-vsi.com ATHLETIC TRAINER – MARIA GARSI mgarsi@hotmail.com HEAD COACH – NIK BESAGNO

Year	League	W-L-T	Pts.	PO
2012	PDL	8-7-1	25	Div. Semi.
2011	PDL	3-8-5	14	
2010	PDL	6-8-2	20	-
2009	PDL	10-3-3	33	Div. Fnl.

Contact Information: Washington Crossfire 12525 Willows Road NE, Suite 100 Kirkland, WA 98034-8786 www.crossfiresoccet.org/ USLPDL/Index_E html gary@go-vsi.com P; 425)821-1741 F; 4(25)820-0702 Facebook: wow. facebook.com/home. php#/lpages/Washington-Crossfire/213598482057452 Twitter: @WACrossfire/DL wittler: @WACrossfire/DL wittler: @WACrossfire/DL

Stadium: Redmond High School 17272 N.E. 104th St. Redmond, WA 98052 Capacity: 1,000 Surface: Turf Dimensions – 120 x 65



Head Coach Warren Cottle

2013 SCHEDULE

5/11	El Paso	8:30 p.m.
5/17	at Laredo	9:15 p.m.
5/23	Houston	8:30 p.m.
5/25	Oklahoma City	8:30 p.m.
6/1	El Paso	8:30 p.m.
6/5	at Laredo	9:15 p.m.
6/8	at El Paso	9:30 p.m.
6/22	at El Paso	9:30 p.m.
6/27	Laredo	8:30 p.m.
6/29	at Oklahoma City	9 p.m.
7/5	at Austin	8:30 p.m.
7/7	at Houston	8:30 p.m.
7/18	Austin	8:30 p.m.
7/20	Laredo	8:30 p.m.

OWNERS - E. MILES PRENTICE & BOB RICHMOND **ASST GM - JEFF VONHOLLE** Majority Owners - E. Miles Prentice & Bob Richmond **GÉNERAL MANAGER - MONTY HOPPEL** mhoppel@midlandrockhounds.org ASST. GM - JEFF VONHOLLE ivonholle@midlandrockhounds.org ASST. GM/SALES - JAMIE RICHARDSON jrichardson@midlandrockhounds.org ASST. GM/OPERATIONS - RAY FIELDHOUSE rfieldhouse@midlandrockhounds.org ASST. GM/MEDIA RELATIONS - GŘEG BERGMAN gbergman@midlandrockhounds.org ĎIR. COMMUNITY RELATIONS - BRIAN SMITH bsmith@midlandrockhounds.org **HEAD COACH - WARREN COTTLE** lcottle@midlandisd.net; wcottle@wtsockers.com

Year	League	W-L-T	Pts.	PO
2012	PDL	3-7-6	15	
2011	PDL	5-11-0	15	
2010	PDL	7-6-3	24	
2009	PDL	8-5-3	27	Div. Fnl.

Contact Information: West Texas Sockers 5514 Champions Dr. Midland, TX 79706 www.wtsockers.com Phone: (432) 520-2255 Fax: (432) 520-8326 Facebook.: www.facebook.com/ wtsockers Twitter: @wtsusockers

Stadium: Grande Communications Stadium 718 Tradewinds Blvd. Midland, TX 79706 Phone: (432) 520-2255 Capacity: 7,500 Surface: Turfgrass, 120x67





WEST VIRGINIA CHAOS

Head Coach Chris Grassie

2013 SCHEDULE

5/18 at Southern WV
5/23 SC United
5/28 Southern WV
5/31 Northern Virginia
6/7 Northern Virginia
6/7 at SC United
6/11 Carolina
6/18 at SC United
6/11 Carolina
6/12 at Northern WV
6/21 at Northern Wriginia
6/22 at Virginia Beach
6/28 Virginia Beach
7/6 at Carolina
7/12 Carolina

7 p.m. 7:30 p.m. 7:30 p.m. 7:30 p.m. 7:30 p.m. 7:30 p.m. 5 p.m.

7:30 p.m. 7 p.m. 7 p.m. 8 p.m. 7:30 p.m. 7 p.m. 7:30 p.m.

GENERAL MANAGER - DAN ROLLINS

(304)552-1653, drollin2@csc.com

Year	League	W-L-T	Points	PO
2012	PDL	8-5-3	27	-
2011	PDL	7-5-4	25	
2010	PDL	6-9-1	19	1
2009	PDL	5-8-3	18	
2008	PDL	1-8-7	10	-
2007	PDL	3-11-2	10	
2006	PDL	6-7-3	21	1
2005	PDL	5-10-1	16	
2003-04	PDL	7-27-2		

Contact Information: 216 Brooks Street Suite 201 Charleston, WV 25301 www.WestVirginiaChaosSoccer.com drollin2@csc.com F: (304)552-1653 F: (304)720-2311 Twitter: @wwachaos

Stadium: Schoenbaum Stadium Coonskin Park 2000 Coonskin Drive Charleston, WV 25301 P: (304)341-8000 Cayacity: 2,000 Surface: Turf Dimensions: 120 x 75





WESTCHESTER FLAMES



Head Coach/GM Gus Skoufis

2013 SCHEDULE

5/11	at Reading	7 p.m.
5/22	at Jersey	8 p.m.
5/25	Central Jersey	7:30 p.n
6/1	Ocean City	7:30 p.n
6/5	Bermuda	7:30 p.n
6/8	Jersey	7:30 p.n
6/12	at Baltimore	7 p.m.
6/15	at New York	4 p.m.
	at NJ Rangers	5 p.m.
6/26	Reading	7:30 p.n
6/29	at Long Island	7:30 p.n
	Long Island	7:30 p.n
	at Central Jersey	6 p.m.
7/17	New York	7:30 p.n

GENERAL MANAGER /HEAD COACH - GUS SKOUFIS
(917)741-8601, guss@westchesterflames.com
DIRECTOR OF OPERATIONS - GUS XIKIS
(516)315-1077, gusx@westchesterflames.com
PRESIDENT - KOSTAS MARANGOUDAKIS
(917)642-8883, kostas@westchesterflames.com
YOUTH ADMINISTRATOR - KATIA DE SOUZA
(914)804-7870, katia@westchesterflames.com
PUBLIC RELATIONS, MARIA MARKOULIS
(347)221-5585, maria@westchesterflames.com

 Year
 League
 W-L-T
 Points
 PO

 2012
 PDL
 2-12-2
 8
 -

 2011
 PDL
 6-6-4
 22
 -

 2010
 PDL
 1-9-6
 9
 -

 2009
 PDL
 3-8-5
 13
 -

 2008
 PDL
 7-7-2
 23
 -

 2007
 PDL
 7-4-5
 26
 -

 2006
 PDL
 10-5-1
 31
 Semi.

 2005
 PDL
 3-13-0
 9
 -

 99-04
 USL-2/PDL
 61-44-9
 - -

Contact Information:
Westchester Flames PO
BOX 36, New Rochelle,
NY 10804
www.westchesterflames.com
info@westchesterflames.com
P: 1877-FLAMES3
F: (718)267-0282
Facebook: www.facebook.

Stadium: Skidelsky Field at City Park 5th Avenue & Potter Avenue New Rochelle, NY 10801 Surface: Turf Dimensions: 110 x 70

com/westchesterflames Twitter: @WFlamesPR

WESTERN MASS PIONEERS



Head Coach Federico Molinari

2013 SCHEDULE

	at CFC Azul	8 p.m.
5/24	GPS Portland	7:30 p.m.
6/1	at Ottawa	7 p.m.
6/8	Ottawa	7:30 p.m.
6/14	Real Boston	7:30 p.m.
6/19	at Real Boston	7 p.m.
6/22	Vermont	7:30 p.m.
6/28	Seacoast	7:30 p.m.
6/29	at CFC Azul	7:30 p.m.
7/6	at GPS Portland	6 p.m.
7/12	CFC Azul	7:30 p.m.
7/17	at Vermont	6 p.m.
7/19	Real Boston	7:30 p.m.
7/21	at Seacoast	7 p.m.

TEAM PRESIDENT - CELSO CORREIA
(413)583-4814, cwmp97@aol.com
GENERAL MANAGER - GREG KOLODZIEY
(413)583-4814, gregk@wmpioneers.com
DIRECTOR OF OPERATIONS - STEVE SCOTT
(413)583-4814, steve.scott@wmpioneers.com
GAME DAY OPERATIONS MANAGER - LUIS VITORINO
(413)583-4814, lfvitorino@yahoo.com
DIRECTOR OF MEDIA RELATIONS - BRANDON SMITH
(413)583-4814, info@wmpioneers.com
PDL HEAD COACH - FEDERICO MOLINARI
(413)583-4814, fmolinari@wmpioneers.com

Year	League	W-L-T	Pts.	РО
2012	PDL	6-4-6	24	
2011	PDL	6-5-5	23	
2010	PDL	4-6-6	18	
2009	USL-2	6-9-5	23	
2008	USL-2	5-9-6	20	
2007	USL-2	7-7-6	27	
2006	USL-2	8-9-3	27	
2005	USL-2	13-3-4	43	

Contact Information: PO Box 457, Ludlow, Mass. 01056 www.wmpioneers.com ops@wmpioneers.com P: (413)583-4814 F: (413)547-6225 Facebook: www.facebook.com/ wm.pioneers.soccer Twitter: @wmpioneers Stadium: Lusitano Stadium 400 Winsor Street, Ludlow, Mass. 01056 P: (413)583-4814 Capacity: 6,500 Surface: Turf

Dimensions: 120 x 70



Head Coach Eduardo Badescu

PRESIDENT/HEAD COACH - EDUARDO BADESCU

eduarso@world-soccer-academy.com

VICE PRESIDENT - CONSTANTIN IGNAT

cignat@wsawinnipeg.com

VICE PRESIDENT - WILLIAM ROSALES

wrosales@wsawinnipeg.com

DIR. OF BUSINESS DEVELOPMENT & OPS - LEE HABER

Ihaber@wsawinnipeg.com

Year	League	W-L-T	Pts.	РО
2012	PDL	3-8-5	14	
2011	PDL	3-12-1	10	

Contact Information: 1411 Dudley Avenue Winnipeg, MB R3M 1P2 www.wsawinnipeg.com P: (204)477-0763 F: (204)477-0763 Twitter: @WSAWinnipeg

Stadium: Winnipeg Soccer Federation 900 Waverly Street Winnipeg, Manitoba, R3M 1P2 P: TBC Capacity: 2,000 Surface: Turf Dimensions: 110 x 70

2013_SCHEDULE

5/18	at Des Moines	8:30 p.m.
5/25	Thunder Bay	8 p.m.
5/26	Thunder Bay	6 p.m.
5/30	Des Moines	8 p.m.
6/11	at Kansas City	8 p.m.
6/13	at Springfield	8:30 p.m.
6/14	at Springfield	8:30 p.m.
6/16	at St. Louis	6 p.m.
6/29	Real Colorado	8 p.m.
6/30	Real Colorado	3 p.m.
7/6	Kansas City	8 p.m.
7/7	Kansas City	3 p.m.
7/19	at Thunder Bay	7:30 p.m.
7/20	at Thunder Bay	7:30 p.m.



GENERAL INFORMATION



AFFILIATIONS

USL is directly affiliated with the United States Soccer Federation (USSF), United States Adult Soccer Association (USASA), the Canadian Soccer Association (CSA), the Antigua & Barbuda Football Association (ABFA) and the Bermudan Football Association (BFA).

ROSTERS

PDL rosters may consist of a maximum of 26 players, with 18 designated for each game. In the PDL, a maximum of eight (8) players may be over the age of 23. The PDL and W-League is permitted a maximum of eight (8) foreign players on rosters.

ROSTER FREEZE

The PDL has a Roster Freeze Date after which no team may register any new players. For 2013, the dates is July 17

TRANSFER WINDOWS

From the 2011 season and until further notice, FIFA will not register player transfers that take place outside of the following transfer windows: - January 15 through April 15 (primary window) - July 15 through August 14 (secondary window)

AMATEUR PLAYER DEFINITION

An amateur player is defined by the following: A player who does not receive payment for playing soccer and who has signed an amateur registration form with U.S. Soccer or Canadian Soccer Association. Amateur players may be reimbursed for certain expenses as allowed by USSF/CSA/NCAA rules.

POINT SYSTEM

The standard FIFA (3-1-0) system awards three points for a regulation or overtime victory. In the case of a tie, each team will be awarded one point.

GAME CLOCK

All games are comprised of 90 minutes (two 45-minute halves). No overtime is utilized.

LAWS OF THE GAME

The PDL adheres to all the Laws of the Game as dictated by FIFA, soccer's international governing body.

SUBSTITUTIONS

Six (6) will be allowed with no re-entry.

STANDINGS TIEBREAKERS

The breaking of ties in the final league standings, playoffs and finals is accomplished by applying the following criteria, listed in order of importance:

The following two guidelines will be followed during the implementation of USL tiebreakers for all ties involving three or more teams:

- 1) The tiebreaker will determine the winner first.
- 2) The tiebreaker will continue to be followed in order to determine the ranking of the remaining teams without restarting from the beginning.
- 1) Head-to-head record based on total points in league games
- 2) Total wins in league games
- 3) Goal difference in league games
- 4) Goals scored in league games
- 5) Total points within smallest grouping. If number of games is unequal, then point percentage will be used.
- 6) Ranking based on points earned against top our group finishers. This tiebreaker will not be used if four or fewer teams comprise the group. If number of games is unequal, then point percentage applies.
- 7) Point percentage outside/smallest division or conference in League games
- 8) Total points in all regular season and Open Cup Qualifying games combined. If number of games is unequal, then point percentage applies
- 9) FIFA Fair Play Team with fewest disciplinary points in League games. (If number of games is unequal, points will be divided by games played to arrive at a common basis for comparison.)
- 10) Lottery conducted by USL at league office Point Percentage: number of total points earned / maximum possible points (3 per game)
- * Should more than two teams involved have

played each other an UNEQUAL number of times, this tiebreaker will be skipped.

*Group: term used to describe the primary unit in which a team competes (i.e. PDL – Southwest Division)

*Point Percentage: number of total points earned / maximum possible points (3 per game)

SCHEDULES

Each team plays 14 games during the regular season.

PLAYOFF5

Eastern Conference:

#1 team from Mid Atlantic Division advances automatically to conference final four.

#2 & #3 teams from Mid Atlantic Division play, with winner advancing to conference final four. #1 & #2 teams from Northeast Division play, with winner advancing to conference final four. #1 & #2 teams from South Atlantic Division play, with winner advancing to conference final four.

Central Conference

Heartland Division - Top two teams advance to conference final four.

Great Lakes Division - Play-in between #2 and #3. Winner advances with #1 seed to conference final four.

Southern Conference

Mid South Division: #1 and #2 advance to conference final four.

Southeast Division: #1 and #2 Advance to conference final four.

Western Conference

Northwest Division: Play-in between #2 and #3. Winner advances with #1 seed to the conference final four.

Southwest Division: #1 and #2 advance to conference final four

SINGLE PLAYOFF MATCHES

During postseason play, single games tied after regulation will be followed by two 15-minute overtime periods played in their entirety. If still tied, FIFA kicks from the penalty mark are used to determine the winner



TEN SELECTED FOR USL HALL OF FAME THREE CLUBS ALSO HONORED

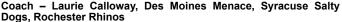
Ten men and women who have proven to be highly influential in North American soccer were chosen for induction into the USL Men's, Women's and MISL Hall of Fame wings in 2012. These individuals were recognized for helping to make USL and the MISL a success through the years because of their tremendous efforts and personal sacrifices made on behalf of the sport of soccer in North America. Additionally, three USL clubs were honored as 10+ Clubs after having completed 10 years in the PDL.

Honorees were chosen through a vote of current Hall of Fame members, USL teams and the USL Hall of Fame Committee.

2012 USL MEN'S HALL OF FAME INDUCTEES

Builder - Bill Rudisill, Wilmington Hammerheads

Rudisill oversaw some of the greatest successes in the Hammerheads' history as the club's owner, with Wilmington winning the USL Second Division championship in 2003, a year that also saw it reach the quarterfinals of the U.S. Open Cup. After the Hammerheads went on hiatus in 2010, he then returned to lead the club into USL PRO in 2011, which saw the Hammerheads average more than 4,000 fans a game, continuing his outstanding commitment to soccer in the Wilmington area. The success continued in 2012 as the Hammerheads reached the USL PRO Championship, falling against the Charleston Battery.



Calloway, the all-time wins leader for the Des Moines Menace, found success as a manager in USL at both the professional and PDL levels. The PDL Coach of the Year in 2002 when he led the Menace to an undefeated regular season, Calloway won an APSL title with San Francisco Bay in 1991 and also took the USL First Division's Syracuse Salty Dogs and Rochester Rhinos to the verge of championships in his time in the professional ranks. He spent 1996-97 in MLS as coach of the San Jose Clash.

Player – Dustin Swinehart, Charlotte Eagles, Hampton Roads Mariners, Indiana Blast

One of the most enduring players in USL's professional divisions, Swinehart joined the Charlotte Eagles in 1998 after a season each with the Hampton Roads Mariners (1996) and the Indiana Blast (1997), and remained in Charlotte for 12 seasons, calling it quits in 2009. With the exception of two brief loans to the Richmond Kickers, Swinehart spent his entire professional career with the Eagles, tallying 125 career goals in 228 appearances. The Eagles reached the playoffs in all but one of Swinehart's seasons, capturing USL Second Division titles in 2000 and 2005 and reaching the final on four other occasions. Swinehart was named the MVP of the 2000 championship game, and in 2001, after the Eagles moved up to the USL First Division, he was named to the All-League First Team. He was named to the USL-2 All-League First Team in 2005, 2006 and 2008, and in 2008 he was also named the USL-2 MVP.







2012 USL WOMEN'S HALL OF FAME INDUCTEES

Builder - John Pugh, Ottawa Fury

In July 2002, Pugh acquired the Ottawa Fury Soccer Club and transformed a single W-League franchise into a club that boasts W-League, PDL, Super Y-League and academy teams along with several grassroots programs. Since Pugh took over the Fury, the W-League team has captured nine consecutive division titles, five conference championships and has made seven Final Four appearances with four trips to the Championship Game. The club captured its first championship at home in 2012. Internationally, more than 50 Fury players have been capped by their respective countries. In 2010, the Fury U17 Girls captured the Super Y-League North American Championship, highlighting the success of the Club's Youth Academy which has seen more than 85 players earn NCAA scholarships. Pugh is currently a member of the USL W-League Executive Committee, the OSA Technical Committee and was a member of the Site Organizing Committee for the Ottawa portion of the 2007 FIFA U20 World Cup.



Coach - Nino DePasquali, New York Magic

The man behind the bench for all 16 of the Magic's W-League seasons, DePasquali has led the club to the conference quarterfinals in 2002 and 2003 and the final four in 1998, and 1999. The Magic were division champions in 1998. A native of Roma, Italy, his professional career spanned more than 15 years having played for Roma and and Brescia in Italy, Cologne in Germany, San Gallo in Switzerland and Real Betis in Spain. In 2005, he was inducted into the Hall of Fame for the Eastern New York State Amateur Soccer Association.



Coach – Charlie Naimo, Pali Blues, Central Jersey, Jersey Sky Blue, New Brunswick, NJ Wildcats

Head coach of the Pali Blues, Naimo directed his squad to yet another title game in 2012, falling against Ottawa in the final. Naimo spearheaded the Blues to a cumulative 21-0-3 record in 2008 and 2009, capturing a pair of titles in the club's first two years without experiencing defeat. Naimo spent the 2007 season coaching Jersey Sky Blue of the W-League with the team finishing 12-2 in the regular season before falling to the Ottawa Fury in the conference semifinal. Naimo first put on the head coaching hat in 1998 with the New Jersey Splash, receiving W-League Coach of the Year accolades in 1999. After a stop with the New Brunswick Power, he took over a struggling New Jersey Wildcats club and orchestrated an entire reconstruction of the organization. In his three seasons with the team, Naimo compiled a 41-1 regular season record, leading the club to regular season titles in 2004 and 2006 while winning the W-League championship in 2005. In 2005 the Wildcats were named the USL Franchise of the Year, and Naimo won the W-League Coach of the Year award in 2006.



2012 MISL HALL OF FAME INDUCTEES

Builder - Earl Foreman

The driving force behind the creation of the MISL in 1977, Foreman served as the league's commissioner from 1978-85 and again from 1989-92. Along with Ed Tepper, Foreman introduced a league that featured six teams that played a 24-game schedule from December, 1978 to March of the following year. Under Foreman's leadership the MISL blossomed into a 14-team league averaging 9,000 a game with nationally televised games on ESPN and CBS.



Coach - Ron Newman, San Diego Sockers

A member of the National Soccer Hall of Fame, Newman led the Sockers to eight MISL titles in nine years, posting a career regular season record of 286-158. His teams only lost one playoff series in nine years and carried an 80-37 playoff record. Newman won the 1987-88 MISL Coach of the Year award, and is credited with revolutionizing how the game was played.

Player - Hector Marinaro, Cleveland Crunch, Cleveland Force, Los Angeles Lazers, Minnesota Strikers

Marinaro began his MISL career as a sparingly used defender for the Cleveland Force in 1983, and after brief stops with the Minnesota Strikers and Los Angeles Lazers, he became one of the MISL's great scoring stars upon his return to Cleveland in 1989. With the Crunch (renamed the Force in 2002), Marinaro tallied an amazing 1,099 goals in 533 games from 1989-2004. He led the MISL in scoring during the 1987-88 and 1991-92 seasons.

Player - Slavisa "Steve" Zungul, New York Arrows, San Diego Sockers, Golden Bay Earthquakes, Tacoma Stars

The owner of nearly every MISL record thanks to a memorable 11-year career, Zungul, known as "The Lord of All Indoors," scored 652 goals and added 471 assists for a total of 1,123 points in 423 games. He added another 189 points in 77 playoff games while winning eight championships with the New York Arrows and San Diego Sockers. Named MISL MVP six times, Zungul also captured the championship series MVP nod four times. Amongst his most impressive feats are his 108-goal season in 1980-81, a 76-game point scoring streak from 1978-81, and scoring three goals in 37 seconds in a game in 1982.







2012 USL 10+ CLUBS

BYU Cougars

The BYU Cougars were a unique addition to the PDL in 2003, becoming the first team owned and operated by a university to join the league. BYU entered the PDL with a strong pedigree, having already dominated the Collegiate Club Soccer Championships for a decade, winning national championships in 1993, 1995, 1996, 1997, 1998, 1999, and 2001. The team enjoyed its best PDL season in 2007, posting a 13-1-2 record to claim the Northwest Division title before falling to Fresno in the Western Conference Final.

Fresno Fuego

The Fuego have been one of the PDL's great success stories since joining the league in 2003, routinely packing thousands of fans into Chukchansi Park to always be at the top of the league's attendance rankings. On the field, the Fuego have never endured a losing season, compiling an impressive 96-45-23 mark, three division titles and a trip to the conference final in 2011.

West Virginia Chaos

Founded in 2003, the West Virginia Chaos have provided West Virginia soccer talent with an opportunity for advancement for the past 10 seasons. Among the chaos alums who have moved on to play professionally is West Virginia native Chase Harrison of the Philadelphia Union. The Chaos are on the upswing recently, having put together back-to-back winning seasons in 2011 and 2012, narrowly missing out on a playoff berth this past summer.

USL HALL OF FAME INDUCTEES

USL MEN'S HALL OF FAME

RI III NFRS

2002 Lynn Agee Anthony Bakker Mike Balson Joe Brown **Enrique Cervantes** Neil Macpherson Giles Malone Francisco Marcos Pat Parker Devinder Sandhu

2003 Brian Davidson Tom Enastrom Neil Farnsworth Bill George Chuck Jacob **Buzz Lagos** 2004

Richard Stottler

Jere Irwin Bob Lenarduzzi Jeff Robbins Joey Saputo Larry Smyth Hector Vega 2005 Jim DeDeus Steve Donner Dan Duggan Jim Duggan Frank DuRoss Chris Economides Chris Keenan Stephanie Keenan

2006 Steve Clamp Bruno Hartrell Nicole Hartrell Cliff Simmons 2008

Cookie Ketcham

Shawn McDonald

Bobby Lennon

2010 Betsy McAdams 2011 Kyle Krause 2012

Bill Rudisill

Mo Sheta

COACHES 2002

Pat Ercoli Bob Gansler Dennis Viollet 2003 **Buzz Lagos** 2004 **Bret Hall** 2007 Mark Steffens

2009

Leigh Cowlishaw 2010 Bob Lilley 2011 David Irving 2012 Laurie Calloway

PLAYERS 2002

Chris Armas Brian McBride Tony Sanneh 2003 Mark Baena 2006 Marcelo Balboa Mike Cook Steve Famiglietta Saeed Kadkhodaian Manny Lagos

Greg Nichols David Swissler 2007 Giovanni Savarese Rob Ukrop 2008

Chris Melton

Amos Magee Pat Onstad 2009 Paul Conway

Scott Schweitzer 2010 Doug Miller 2012 **Dustin Swinehart**

RI III NFRS Doc Laumann

USL WOMEN'S HALL OF FAME

2004

Marcie Laumann 2005 Vincent Baldino Jill McCabe 2006 Lyndelle Phillips Amy Snider 2011 Tim Schweitzer 2012 John Puah

COACHES

2003 Bill Palladino 2011 Lee Horton 2012 Nino DePasquali

Charlie Naimo **PLAYERS**

2002

Charmaine Hooper 2003 Kim Wyant 2006 Julie Foudy 2011 Florence Omagbemi Christine Sinclair

MISL HALL OF FAME

BUILDERS

2011 Ed Hale. Sr. 2012

Earl Foreman

COACHES 2011

Keith Tozer 2012 Ron Newman

PLAYERS

2011 Tatu 2012 Hector Marinaro Steve Zungul

10+ CLUBS Albuquerque Geckos*, 2002 Austin Lone Stars*, 2002 Boston Renegades, 2005 Bradenton Academics, 2007 Brooklyn Knights, 2008 BYU Cougars, 2012 Cape Cod Crusaders, 2003 Carolina Dynamo*, 2002 Cascade Surge, 2004 Central Florida Kraze, 2008 Charleston Battery, 2002 Charlotte Eagles, 2002 Charlotte Lady Eagles, 2009 Chicago Fire PDL, 2010 Cocoa Expos, 2002 Connecticut Wolves, 2002 Des Moines Menace, 2003 DFW Tornados*, 2002 El Paso Patriots*, 2002 Fort Collins Force, 2006 Fresno Fuego, 2012 Hampton Roads Piranhas, 2004 Indiana Invaders, 2007 Kalamazoo Kingdom, 2005 Kansas City Brass, 2007 Long Island Lady Riders, 2004 Long Island Rough Riders, 2003 Michigan Bucks, 2005 Minnesota Thunder, 2003 Montreal Impact, 2003 Nashville Metros*, 2002 New Hampshire Phantoms, 2005 New Jersey Wildcats, 2005 New York Magic, 2006 Northern Virginia Majestics, 2008 Northern Virginia Royals, 2007 Ocean City*, 2006 Orange County Blue Star, 2010 Ottawa Fury, 2009 Pittsburgh Riverhounds, 2010 Reading Rage, 2005 Rhode Island Stingrays, 2004 Richmond Kickers, 2002 Rochester Raging Rhinos, 2005 Rochester Rhinos Women*, 2005 Seattle Sounders, 2003 Seattle Sounders Women, 2010 Southern California Seahorses, 2010 Spokane Shadow, 2004 Thunder Bay Chill, 2009 Toronto Lynx, 2006 Vancouver Whitecaps*, 2002 Vancouver Whitecaps Women, 2010 Vermont Voltage, 2007 West Michigan Edge*, 2004

Westchester Flames, 2008

West Virginia Chaos, 2012

Western Mass Pioneers, 2007

2012 PDL Honors		
MVP:	Sullivan Silva	Thunder Bay
Scoring Champion:	Sullivan Silva	Thunder Bay
Gool Seering Chempion	Dooborn Proun	Reading
Goal Scoring Champion: Goal Scoring Champion:	Cullings Ciles	Thunder Bay
Goal Scoring Champion:	Sullivan Sliva	
Assist Champion:	Jordan Green	Kansas City
Assist Champion:		Michigan
GAA Champion:		Michigan
Rookie of the Year:		Michigan
Goalkeeper of the Year:	Adam Grinwis	Michigan
Defender of the Year:	Kevin Cope	Michigan
Coach of the Year:	Gary Parsons	Michigan
Executive of the Year:	Scott Zapko	Carolina
Organization of the Year:		London
J		
2011 PDL Honors		
MVP:	Milton Blanco	Fresno Fuego
Scoring Champion:	Milton Blanco	Fresno Fuego
Goal Scoring Champion:	Jake Keegan	Westchester Flames
Assist Leader:		Fresno Fuego
GAA Champion:	Stephen Paterson	
		Thunder Bay Chill
Rookie of the Year:	Jake Keegan	Westchester Flames
Goalkeeper of the Year:	Mitch Hildebrandt	Michigan Bucks
Defender of the Year:	Stewart Givens	Michigan Bucks
Coach of the Year:	Gary Parsons	Michigan Bucks
Executive of the Year:	John Marrello	Thunder Bay Chill
Organization of the Year:		Fresno Fuego
2010 PDL Honors		
MVP:	Brent Richards	Portland
Scoring Champion:	Brandon Swartzendr	uber Thunder Bay
Scoring Champion: Goal Scoring Champion:	Brandon Swartzendr	uber Thunder Bay
Assist Leader:	Gustavo Oliveira	Thunder Bay
GAA Champion:	Gustavo Oliveira Jacob Gleeson	Portland
Rookie of the Year:		Portland
Goalkeeper of the Year:		Ironbound
Defender of the Year:		Baton Rouge
Coach of the Year:		
	Jim Rilatt	Portland
Executive of the Year:	Rusty Bryant	Mississippi
Organization of the Year:		Portland
2009 PDL Honors		
MVP:	Aaron Wheeler	Reading
Scoring Champion:	Aaron Wheeler	Reading
Goal Scoring Champion:		Reading
Assist Leader:	Jon Ports	Reading
GAA Champion:	Josh Pantazelos	Mississippi
U19 Player of the Year:	Christian Ibeagha	Cary
Goalkeeper of the Year:	James Maurer	Chicago
Defender of the Year:	Christian Ibeagha	Cary
Coach of the Year:	Casey Mann	Des Moines
Executive of the Year:	David Markley	Austin
Organization of the Year:	,	Des Moines
g		
2008 PDL Honors		
MVP:	Junior Garcia	Yakima
Scoring Champion:	Junior Garcia	Yakima
Goal Scoring Champion:	Junior Garcia	Yakima
Assist Leader:	Fabricio Codeceira	
	Misual Callanda	A. atia
GAA Champion:		Austin Laredo
U19 Player of the Year:		
Goalkeeper of the Year:		Austin
Defender of the Year:	Norberto Papandrea	
Coach of the Year:	Wolfgang Sunholz	
Executive of the Year:	Gali Maimon	Brooklyn
Organization of the Year:		Ocean City
2007 PDL Honors		_
MVP:	Pablo Campos	Fresno
Scoring Champion:	Pablo Campos	Fresno
Goal Scoring Champion:		Fresno
Assist Leader:	Gustavo Oliveira	Thunder Bay
GAA Champion:	Evan Newton	Hampton Roads
U19 Player of the Year:	Evan Newton	Hampton Roads
Goalkeeper of the Year:	Evan Newton	Hampton Roads
Defender of the Year:	David Horst	Hampton Roads
Coach of the Year:	Jon Hall	Hampton Roads

John Cunliffe John Cunliffe Freddy Moojen	Augusta Boulder Boulder Augusta
Nate Jafta Eric Reed PJ Wilson Osei Telesford Joe Brown Dan Duggan	Michigan Southern Californi Fort Wayne Carolina Carolina Michigan Laredo
Daniel Frias Freddy Moojen Freddy Moojen	El Paso Cocoa Cocoa Cape Cod
Cristian Neagu Nathan Pena Bret Hite Kevin Taylor Methembe Ndlovu Mark Geissbauer	Richmond Orange County Spokane Michigan Indiana Cascade BYU
Ruben Mingo Julio Frias-Adame Julio Frias-Adame Mark Rowland Brad Guzan	South Jersey El Paso El Paso DFW Chicago
Justin Moose Bret Hite John Thompson Dan Christian Jim Duggan	Carolina Spokane South Jersey South Jersey Michigan Central Florida
Bo Vuckovic Bo Vuckovic Joseph Ngwenya	Des Moines Vermont Vermont Cape Cod Des Moines
Joseph Kabwe Ben Buerger John O'Hara Eric Vasquez Jose Luis Delgadillo Kenny Farrell Alfredo Guzman	Des Moines Nashville Richmond Central Florida
Tomas Boltnar Tomas Boltnar Tomas Boltnar Tomas Boltnar	Des Moines Des Moines Des Moines Des Moines Vermont
Matt Pickens Tomas Boltnar Denny Clanton Laurie Calloway Stephanie Keenan	Chicago FR Des Moines Chicago FR Des Moines
Beau Brown Beau Brown Beau Brown Chris Veselka Lars Hirschfeld Lars Hirschfeld TJ Rolfing Birch Wylie Bret Hall Paul Gizzi	Lafayette Lafayette Lafayette Lafayette Calgary Calgary Sioux Falls Texas Chicago FR So. California
	John Cunliffe Freddy Moojen Nate Jaffa Eric Reed PJ Wilson Osei Telesford Joe Brown Dan Duggan Daniel Frias Freddy Moojen Freddy Moojen Freddy Moojen Andrew Metcalf Cristian Neagu Nathan Pena Bret Hite Kevin Taylor Methembe Ndlovu Mark Geissbauer Ruben Mingo Julio Frias-Adame Julio Brias-Adame Jul

Jon Hall

Neil Holloway

Hampton Roads

Ocean City Fresno

Coach of the Year: Executive of the Year: Organization of the Year: 2000 PDI Honors

MVP-Scoring Champion: Goal Scoring Champion: Boniventure Maruti Assist Leader: Goalkeeper of the Year: Rookie of the Year: Defender of the Year: Coach of the Year: Executive of the Year: Organization of the Year:

Fabio Fidelwein Arshak Abvanli Arshak Ahvanli Adam Throop Rvan Trout Nate Nelson Joe Malachino Jim Duggan

Sioux City San Fernando Mid Michigan San Fernando Chicago Kalamazoo Yakima Mid Michigan Mid Michigan Yakima

1999 PDL Honors

MVP: Scoring Champion: Goal Scoring Champion: Assist Leader: Goalkeeper of the Year: Rookie of the Year: co-Defender of the Year

Fabio Eidelwein Fabio Eidelwein Fabio Eidelwein Paul Snape Jeremy DoBay David Morris .loe Marks Mark Schulte Tony Vandermeer Jeanne Weeks

Sioux City Sioux City Sioux City Mid Michigan Jackson Abbotsford Spokane Twin Cities Willamette V C. Florida Spokane

Executive of the Year: 1998 PDSI Honors

Coach of the Year:

Scoring Champion: Goal Scoring Champion: Assist Leader: Goalkeeper of the Year: Rookie of the Year: Defender of the Year: Coach of the Year:

Organization of the Year:

Rodrigo Costa Detroit Boniventure Maruti Jackson Boniventure Maruti Jackson Paul Oyuga Jackson Josh Fouts Spokane Brian Ching Spokane Dave Adams Colorado Peter Fuller Jackson

1997 PDSI Honors MVP-Scoring Champion: Goal Scoring Champion: Assist Leader: Goalkeeper of the Year: Rookie of the Year: Defender of the Year: Coach of the Year:

Lester Felician Rodrigo Costa Rodrigo Costa Lester Felician Alan Beilke Rodrigo Costa Craig Demmin Steve Burns

Jackson Detroit Detroit Jackson Central Coast Detroit Jackson Mid Michigan

1996 Premier League Honors MVP:

Scoring Champion: Goal Scoring Champion: Pasi Kinturi Assist Leader: Goalkeeper of the Year: Rookie of the Year Coach of the Year:

Pasi Kinturi Nashville Pasi Kinturi Nashville Nashville Steve Freeman Cocoa Mike LeBerge Colorado Springs Brvan Taylor Central Coast Nuno Piteira Charleston

1995 Premier League Honors

MVP-Scoring Champion: Goal Scoring Champion: Assist Leader: Goalkeeper of the Year: co-Coach of the Year:

1994 USISL Honors

Scoring Champion:

MVP:

Rob Ukrop Gabe Jones Gabe Jones Holger Schneidt Alfredo Estrada Blair Reed Doug Mello Eduartdo Yoldi

Rookie of the Year:

Des Moines San Francisco Manuel Lagos Minnesota Chris Veselka Austin Goal Scoring Champion: Richard Sharpe Cocoa

Assist Leader: Goalkeeper of the Year: Coach of the Year:

Wane Lobring Kyle Krpata Tim Hankinson Louisville San Francisco Charleston

Richmond

Birmingham

Des Moines

Jackson

Austin

Austin

1993 USISL Honors MVP:

Scoring Champion: Sheldon Lee Goal Scoring Champion: Sheldon Lee Assist Leader: Michael Araujo Goalkeeper of the Year: Vince DaSilva Coach of the Year: Mark Dillon

Eddie Radwanski Greensboro Orlando Orlando Coral Springs Palo Alto

1992 USISI Honors

MVP.

Scoring Champion: Goal Scoring Champion: Assist Leader Goalkeeper of the Year: Coach of the Year:

Orlando Sheldon Lee Efren Rodarte FI Paso El Paso Efren Rodarte Cory Kirksnell Nashville Vince DaSilva Palo Alto Joe Silveira Palo Alto

1991 SISI Honors

MVP-Scoring Champion: Goal Scoring Champion: Vladdy Stanojevic Assist Leader: Goalkeeper of the Year: Coach of the Year:

David Pfeil Uwe Balzis Uwe Balzis Jorge Valenzuela Phil Jones

Richardson New Mexico New Mexico New Mexico New Mexico Richardson

1990 SISI Honors MVP.

Scoring Champion: Goal Scoring Champion:

Assist Leader: Goalkeeper of the Year: Coach of the Year:

Craig Lammering Colorado Mark Friederich Lubbock Derek Sholeen Lubbock Chris Veselka Austin Capital Giancarlo Ferruzi San Antonio Craig Lammering Colorado Phil Jones Richardson

1989 SISI Honors

Scoring Champion: Goal Scoring Champion: Assist Leader:

Goalkeeper of the Year: Coach of the Year:

Kelvin Norman Don Gallegos Don Gallegos Chino Melendez Steve Hayes Craig Lammering Ed Eid

Colorado Colorado Colorado Colorado Tulsa Colorado Colorado

2012 PDL All-League Team Adam Grinwis Michigan Max Gunderson Laredo Sebastian Ibeagha Carolina Kevin Cope Michigan D DeAndre Yedlin Seattle M Matt Friesen Kitsap Jordan Green Kansas City Tom Catalano Michigan Thunder Bay Sullivan Silva Deshorn Brown Reading Portland Mark Sherrod

2012 All-Eastern Conf. Team

John McCarthy Ocean City n Patrick Boucher CFC Azul D Marcello Castro Ottawa D Greg Cochrane Reading ח Sebastian Ibeagha Carolina MF Christian Barreiro Baltimore MF Jason Massie GPS Portland Stephen Okai Reading Reading Deshorn Brown F Alencar Junior Worcester David Neuberth Real Maryland

2012 All-Central Conf. Team Adam Grinwis Michigan Sicelo Buthelezi Thunder Bay D Kevin Cope Michigan Lorne Donaldson Real Colorado Peter Nechvatal Kansas City ME Tom Catalano Michigan Bryan Ciesiulka Chicago Kansas City Jordan Green Jordan Ayris Sullivan Oliveira Silva Forest City Thunder Bay Branden Stelmak Cincinnati

2012 All-Southern Conf. Team Alonso Jimenez West Texas GK Taian de Souza Panama City Beach D Oumar Diakhite Orlando City D Max Gunderson Laredo Heat Zack Pope Austin Aztex Juan de Dios Ibarra-Trevino Laredo ME Douglas Dos Santos MF Ocala Kekuta Manneh Austin Ocala Karamba Janneh Chrispin Ochieng Mississippi Kristopher Tyrpak Austin 2012 All-Western Conf. Team Victoria Elliott Mitrou

James Farenhorst	Vancouver			
Stephen Mohn	Kitsap			
Conor Spence	FC Tucson			
DeAndre Yedlin	Seattle			
Ben Fisk	Vancouver			
Matt Friesen	Kitsap			
Francisco Lopez	Ventura County			
Jaime Chavez	LA			
Mark Sherrod	Portland			
Gyasi Zardes	Ventura County			
2011 PDI All League Team				
	Stephen Mohn Conor Spence DeAndre Yedlin Ben Fisk Matt Friesen Francisco Lopez Jaime Chavez Mark Sherrod			

	-	
2011	PDL All-League Team	
G	Mitch Hildebrandt	Michigan
D	Dillon Barna	Ventura Count
D	Wilson Rodrigues Neto	Thunder Bay
D	Stewart Givens	Michigan
D	Daniel Scott	Kitsap
M	Daniel Barrera	Ventura Count
M	Jonathan Mendoza	Central Florida
M	John Sosa	Des Moines
F	Milton Blanco	Fresno
F	Chandler Hoffman	Orange County
F	Jake Keegan	Westchester

2011	All-Eastern Conf. Team			
G	Brian Holt	Reading		
D	Kyle Manscuk	Ottawa		
D	Brian Fekete	MPS Portland		
D	Shawn Foste	Jersey		
D	Matthew Baker	Reading		
M	Jason Massie	MPS Portland		
M	Keishen Bean	Bermuda		
M	Stephen Okai	Reading		
F	Jake Keegan	Westchester		
F	Dominick Sarle	Long Island		
F	Hakan Ilhan	Carolina		
2044	2044 All Control Conf. Toom			

F	Hakan linan	Carolina		
2011	All-Central Conf. Team			
G	Mitch Hildebrandt	Michigan		
D	Kevin Cope	Chicago Fire		
D	Stewart Givens	Michigan		
D	Jonathan Raj	Chicago Fire		
D	Wilson Rodrigues Neto	Thunder Bay		
M	John Sosa	Des Moines		
M	Albert Edward	River City		
M	Thomas Catalano	Michigan		
F	Adam Mena	Indiana		
F	Branden Stelmak	Cincinnati		
F	Brandon Swartzendruber	Thunder Bay		
2011 All-Southern Conf. Team				

2011 All-Southern Conf. Team					
G	Keneil Baker	Central Florida			
D	Hugo Samano Contrera	El Paso			
D	Carlos Ordaz	Laredo			
D	Guilherme Reis	Mississippi			
D	Daniel Sackman	Central Florida			
M	Michael Ariza	Mississippi			
M	Enrique Cervantes	El Paso			
M	Jonathan Mendoza	Central Florida			
F	Moses Aduny	Mississippi			
F	Esteban Bayona	Laredo			
F	Achille Campion	Baton Rouge			
2011 All Western Conf. Team					

2011 All-Western Conf. Team						
G	Bryan Meredith	Kitsap				
D	Dillon Barna	Ventura County				
D	Fernando DeAlba	LA Blues 23				
D	Ryan Kawulok	Portland				
D	Daniel Scott	Kitsap				
M	Daniel Barrera	Ventura County				
M	Nikolas Besagno	Kitsap				
M	Jose Cuevas	Fresno				
F	Brent Richards	Portland				
F	Chandler Hoffman	Orange County				
F	Milton Blanco	Fresno				

20	2010 PDL All-League Team					
G	Ryan Meara	Ironbound				
D	Joe Tait	Baton Rouge				
D	Mark Lee	Kitsap				

D	Matthew Hedges	Reading
	Alexis Pradie	Ottawa
M	Scott Rojo	Carolina
M	Frank Alesci	Ironbound
M	Freddie Braun	Portland
F	Kenny Uzoigwe	Michigan
F	Brent Richards	Portland
F	Moses Aduny	Mississipp
20	10 All-Eastern Conf. Tea	am
G	Ryan Meara	Ironbound
D	Matthew Hedges	Reading

D Alexis Pradie
D Chris Christian
D John Fletcher
M Scott Rojo
M Frank Alésci
M Luke Mulhollan
F Charles Sapong
F Dominic Reinhold
F Will Beague
-

20	10	All-	Cen	tral	Conf	Team
_	_					

2010 All-Central Conf Team					
G	Oscar Moens	Dayton			
D	Stewart Givens	Michigan			
D	Sebastian Stihler	London			
D	Craig Brown	Kalamazoo			
D	Logan McDaniel	Des Moines			
M	Steven Beattie	Cincinnati			
M	Jeremy Warman	Kansas City			
M	Alan McGreal	London			
F	Kenny Uzoigwe	Michigan			
F	Gustavo Oliveira	Thunder Bay			
F	Brandon Swartzendruber	Thunder Bay			

Ottawa Central Jersey Ocean City Carolina Ironbound Reading

Reading NJ Rangers

Ottawa

Kitsap Kitsap Abbotsford Portland Portland Victoria Kitsap Portland Orange County Hollywood

Baton Rouge Bradenton Mississippi Nashville Mississippi Central Florida New Orleans Mississippi Baton Rouge

Atlanta

Team Portland

20	10 All-Western Conf.
G	Jacob Gleeson
D	Mark Lee
D	Daniel Scott
D	Mohammed Aziz
D	Ryan Kawulok
M	Freddie Braun
M	Jordie Hughes
M	Cameron Hepple
F	Brent Richards
	Amani Walker
F	Jaime Chavez

2010 All-Southern Co	onf. Team
G Leif Craddock	West Texas

D	Joe Tait
D	Guilherme Reis
D	William Hunt
D	Ryan McDonald
M	Lucas Paulini
M	Jonathan Mendoza
M	Carl Reynolds
	Moses Aduny
F	Ben Callon
F	Ryan Maloney

•	٠٠,	u		٠,	
20	109	PDI	ΔII-I	eague	Team

G	James Maurer	Chicago
D	Christian Ibeagha	Cary
D	Bonivenger Misiko	Fort Wayne
D	Daniel Scott	Seattle
D	Chris Williams	New Orlean
M	Will Beague	Ottawa
M	Dave Hertel	Michigan
M	Armando Ochoa	Hollywood
F	Tom Oatley	Kalámazoo
F	Debola Ogunseye	Mississippi
F	Aaron Wheeler	Reading

2009 All-Central Conf. Team

G	James Maurer	Chicago
D	Anthony Dibiase	Forest City
D	Bonivenger Misiko	Fort Wayne
D	Wilson Neto	Thunder Bay
D	Brian Wurst	Kansas City
M	Dave Hertel	Michigan
M	Nolan Intermoia	Thunder Bay
Μ	Brad Stisser	Colorado
F	Andre Akpan	Chicago
F	Teal Bunbury	Rochester
F	Tom Oatley	Kalamazoo

2009 All-Eastern Cont. Team		
G	Tunde Ogunbiyi	Ocean City
D	Brien Chamney	Ottawa
D	Christian Ibeagha	Cary
D	Rich Martinez	Long Island
D	Sheanon Williams	Carolina
M	Will Beague	Ottawa
M	Adam Gazda	Reading
	Zach Lloyd	Carolina
	Cody Arnoux	Carolina
F	Adam Arthur	West Virginia
F	Aaron Wheeler	Reading

2009 All-Southern Conf. Team

3	Ryan Cooper	Laredo
)	Jamie Cunningham	Austin

	Dwyane Demmin	Mississippi
D	Thomas Wharf	Panama City
D	Chris Williams	New Orleans
	Danny Galvan	Laredo
M	Greg Mulamba	Laredo
Μ	Gary Stopforth	New Orleans
	Zak Boggs	Bradenton
F	Salvador Luna	Rio Grande V
F	Debola Ogunseye	Mississippi

Valley

2009 All-Western Conf. Team			
G	Dustyn Brim	Kitsap	
D	Nick Cardenas	Ogden	
D	Mark Lee	Kitsap	
D	Daniel Scott	Seattle	
M	Ely Allen	Seattle	
M	Tomislav Colic	So California	
M	Michael Farfan	Los Angeles	
M	Armando Ochoa	Hollywood	
F	Rory Agu	Tacoma	
F	Brent Whitfield	Los Angeles	
F	Ryan Youngblood	Portland	

2000 DDI AII I ----- T----

2008 PDL All-League Team		
G	Miguel Gallardo	Austin
D	Darius Barnes	Cary
D	Mike Holody	Michigan
D	Norberto Papandrea	Austin
M	Will Beague	Ottawa
M	Fabricio Codeceira	Fresno
M	Adam Gazda	Reading
M	Nate Jafta	Michigan
F	Carlos Araujo	Central Florida
	Felix Garcia	Laredo
F	Junior Garcia	Yakima

2008 All-Central Conf. Team

G	Steve Clark	Michigan
D	Terry Alvino	Kalamazoo
	Mike Holody	Michigan
D	David Mueller	St Louis
D	Robert Younger	Chicago
M	Nate Jafta	Michigan
M	Michael Nanchoff	Cleveland
M	Joseph Salem	Des Moines
	Tommy Heinemann	
F	Brandon Swartzendr	uber Thunder Bay

Michigan

Kenny Uzoigwe

2008 All-Eastern Conf. Team		
G	Tomer Chencinski	Newark
	Kalungi Henry	Fredericksburg
D	Graham Munro	Cape Cod
D	Joseph Ruesgen	Newark
M	Will Beague	Ottawa
M	Adam Gazda	Reading
M	Michael Konicoff	Westchester
M	Jeff Matteo	Brooklyn
F	Jerrod Laventure	Newark
F	James Taranto	Reading
F	Michael Todd	Long Island

2008 All-Southern Conf. Team

	Miguel Gallardo	Austin
D	Darius Barnes	Cary
D	Travis Bender	Central Florida
	Dwyane Demmin	Mississippi
D	Norberto Papandrea	Austin
M	Leandro Barros	Baton Rouge
M	Juan Ibarra	Laredo
M	Ryan Roushandel	Atlanta
F	Carlos Araujo	Central Florida
	Zak Boggs	Bradenton
F	Felix Garcia	Laredo

Laredo 2008 All-Western Conf. Team G Frank Logan D Doug Carr

G	Frank Logan	Ventura County
D	Doug Carr	San Francisco
D	Juan Viveros	Yakima
D	Mark Lee	Tacoma
M	Junior Burgos	San Francisco
M	Taylor Canel	San Fernando Valley
M	Fabricio Codeceira	Fresno
N/I	Gagandeen Docanil	\/ancouver

Pablo Campos Fresno Randy Edwini-Bonsu Junior Garcia Yakima Vancouver

2007 PDL All-League Team

G	Evan Newton	Hampton Roads
D	Dwyane Demmin	Mississippi
D	David Horst	Hampton Roads

D Josh Howard	Kansas City	
M Sean Franklin	San Fernando V	
M Bruno Guarda	DFW	
M Nate Jafta	Michigan	
M Ciaran O'Brien	Tacoma	
F Pablo Campos	Fresno	
F Kenny Uzoigwe	Michigan	
F Andrew Wheeler	Hampton Roads	
P Andrew Wheeler Hampton Roads 2007 All-Central Conf Team		

Cape Cod

Brooklyn Hampton Roads

Albany Cape Cod

Virginia

BYU

Boulder

Augusta

Carolina

Fredericksburg

Hampton Roads

20	07 All-Central Conf.	Team
G	Stephen Paterson	Thunder Bay
D	Mike Holody	Michigan
D	Josh Howard	Kansas City
D	Josh White	Kansas City
M	Tomas Boltnar	Des Moines
M	Keith Gorzcyca	Kansas City
M	Nate Jafta	Michigan
M	Jake Stacy	West Michigan
	Tommy Heinemann	St Louis
F	Saidi Isaac	Indiana
F	Kenny Uzoigwe	Michigan

2007 All-Eastern Conf. Team		
G	Evan Newton	Hampton Roads
D		Hampton Roads
D	David Horst	Hampton Roads

G	Evan Newton
D	John Gilkerson
D	David Horst
D	Graham Munro
M	Adrian Bumbut
M	Matia Damiani
M	KK Lima
M	Matt Narode
F	Dwight Barnett
F	Andrew Hoxie
F	Andrew Wheeler

20	07 All-Southern Co	nf. Team
3	Diego Restrepo	Bradenton
)	Dwyane Demmin	Mississippi
)	Jon Leathers	Atlanta
)	Anthony Santiago	Central Florida
N	Bruno Guarda	DFW
N	Juan Ibarra	Laredo
N	Ryan Roushandel	Atlanta
N	Shea Salinas	Carolina
=	Zak Boggs	Bradenton
=	Tony Judice	Baton Rouge
=	Tony Taylor	Central Florida
2007 All-Western Conf. Team		

F	Tony Taylor	Central Florida
20	07 All-Western Conf	. Team
G	Kevin Guppy	San Fernando V
D	Brad Peetoom	Abbotsford
D	Luke Sassano	San Jose
D	Hugh Van Wagenen	BYU
M	Fabricio Codeceira	Fresno
M	Sean Franklin	San Fernando V
M	Ciaran O'Brien	Tacoma
M	Brock Trejo	BYU
F	Pablo Campos	Fresno
F	Mark Draycott	Ventura County
F	Stefan Ostergren	Cascade

2006 PDL All-League Team		
G	Eric Reed	Southern California
D	Osei Telesford	Carolina
D	David Horst	Virginia Beach
D	Mike Mitchinson	Cape Cod
M	Hunter West	Bradenton
M	Nate Jafta	Michigan
M	Tomas Boltnar	Des Moines

F	Randi Patters		Caro
	06 All-Central	Conf.	Tean

Frederick Moojen

M Brock Trejo F John Cunliffe

20	006 All-Central Conf. Team			
	Evan Bush	Chicago		
)	Deno Merrick	St. Louis		
)	Danilo Oliveira	Des Moines		
)	Serghino Sandy	Indiana		
N	Nate Jafta	Michigan		
N	Tomas Boltnar	Des Moines		
N	Josh Tudela	Kalamazoo		
N	Sinisa Ubiparipovic	Chicago		
=	John Cunliffe	Boulder		
=	Jake Stacy	West Michigan		
=	Kenny Uzoiawe	Michigan		

20	06 All-Eastern	Conf Toam
20	ou All-Lastern	Com. ream
G	Brian Levey	Cape Cod

D	David Horst	Virginia Beach
D	Mike Mitchinson	Cape Cod
D	Graham Munro	Cape Cod
M	Matt Lacey	Richmond
M	Jared Kent	Virginia Beach
M	Frederick Schramm	Westchester
M	Geoffrey Cameron	Rhode Island
F	Byron Carmichael	Ocean City
F	David Bulow	Cape Cod
F	Kevin Omokhua	Ottawa

2006 All-Southern Col G Ryan Shaughnessy D Osei Telesford D Anthony Santiago D Darius Barnes D Hugo Samano M Hunter West M Wells Thompson M John Drummond F Frederick Mooien	Laredo Carolina Central Florida Raleigh El Paso Bradenton Carolina Atlanta	
	Atlanta Augusta Carolina	
F Ben Hunter	Carolina	
2006 All-Western Conf. Team		

20	06 All-Western Con
G	Eric Reed
D	Anthony Griffiths
D	James Giebelhaus
D	Ken Ojuka
M	Brock Trejo
M	Fabricio Codeceira
Μ	Lyle Martin
Μ	JT Searles
F	Chris Sardon
F	Cameron Wilson
F	Anthony Hamilton

	=	
20	05 PDL All-Leage Te	eam
G	Nathan Pena	Orange County
D	Kevin Taylor	Michigan
D	John Thompson	Ocean City
D	Josh Westermann	Cascade
М	Tomas Boltnar	Des Moines
M	Daniel Bustos	West Michigan
Μ	Fabricio Codeceira	Fresno
М	Justin Moose	Carolina
F	Daniel Frias	El Paso
F		Cocoa
F	Cristian Neagu	Richmond

	Cristian Neagu	IXICIIII
G D D M M M	05 All-Central Conf. Eric Pogue Liam Girard Kevin Taylor Jed Zayner Tomas Boltnar Daniel Bustos Stephan David	Team Toledo Bouldo Michig Chicas Des M West
M	Ryan McMahen	Michig
F	Kyan McManen Kyle Brown	Chica
F	David Leung	Chica
F	Kyle Perkins	Kansa

	-	-						
20	2005 All-Eastern Conf. Team							
G	Ryan Carr	Ocean City						
D	David Horst	Reading						
D	Kareem Smith	Cape Cod						
D	Stephen Shirley	Richmond						
D	John Thompson	Ocean City						
M	Tony Donatelli	Ocean City						
M	Justin Moose	Carolina						
M	Bo Simic	Vermont						
F	Ruben Mingo	Ocean City						
F	Cristian Neagu	Richmond						
F	Dominic Oduro	Richmond						

2005 All-Southern Conf. Team							
G	Ryan Shaughnessy	Laredo					
D	Daniell Robertson	Central					
D	John Rodrigues	Nashvill					
D	Brad Whitsett	Memphi					
M	Sonny Guadarrama	Austin					
M	Miguel Larrosa	El Paso					
M	Dax McCarty	Ajax Orl					
M	Marcelino Uriarte	Austin					
F	Pablo Araya	New Orl					
F	Daniel Frias	El Paso					
F	Freddy Moojen	Cocoa					

es	Nashville
	Memphis
rama	Austin
a	El Paso
	Ajax Orlando
rte	Austin
	New Orleans
	El Paso
n	Cocoa

Central Florida

2005 All-Western Coi G Nathan Pena D Jose Delgadillo D Jordan Harvey D Josh Westermann M Manuel Brasil M Frabricio Codeceira M Dana McGregor M Dana McGregor M BJ Pugmire F Andriy Budnyy F Brett Hile F Kei Kamara	Orange Fresno Orange Cascad Californ
2004 DDL All Learning	T
2004 PDL All-League G Brad Guzan D Kevin Taylor D John Thompson D Jeremy Tolleson M Mubarike Chisoni M Mubarike Chisoni M Eric Vasquez F David Bulow F Ruben Mingo F Julio Frias	Chicag Michiga South Cascad Indiana South Orange Centra Cape (South El Pase
2004 All-Central Con G Brad Guzan D Mthembe Ndlovu D Erik Nelson D Kevin Taylor M Lubo Bogdanov M Mubarike Chisoni M Jeff Rowland M Josh Simpson F Dan Broxup F Hamid Mehreiosko Kenny Uzoigwe	Chicag Indian Michig Michig Sioux Indian Indian Bould Fort V
2004 All-Eastern Con G John (Stash) Graha D Tim Merritt D John Thompson D Chris Williams M Neil Holloway M Justin Moose M Jose Umana M Gregory Victor F Zico Antunes F David Bulow F Ruben Mingo	
2004 All-Southern Cc G Ryan McIntosh D Christian Cuevas D Greg Devito D Robert Gibbons M Ian Bishop M Robin Chan M Diego Silvy M Eric Vasquez F Lourenzo Andrade F Julio Frias	Centra Ajax (Cocoa Centra New (Cocoa Memo

Southern California

Southern California Yakima Abbotsford

Orange County

Toledo / Chicago

Boulder

Michigan

Chicago

Indiana

Michigan Chicago Chicago

Kansas City

Des Moines West Michigan

Cascade Abbotsford

Bakersfield

BYU

BYU

Fresno

M	Jeremy Tolleson Mubarike Chisoni Neil Holloway Tom Poltl Eric Vasquez David Bulow	Michigan South Jersey Cascade Indiana South Jersey Orange County Central Florida Cape Cod South Jersey El Paso
20	04 All-Central Conf	Toam
G		Chicago
Ď		Indiana
D		Michigan
D	Kevin Taylor	Michigan
M	Lubo Bogdanov Mubarike Chisoni	Sioux Falls
M	Mubarike Chisoni	Indiana
M		Indiana
M		Boulder
F		Fort Wayne
F	Hamid Mehreioskou	
F	Kenny Uzoigwe	Toledo
20	04 All-Eastern Con	f Toam
G		
Ď	Tim Merritt	Carolina
D		South Jersey
	Chris Williams	South Jersey
M	Neil Holloway	South Jersey
M	Justin Moose	Carolina
	Jose Umana	Williamsburg
	Gregory Victor	Albany
F		Rhode Island
F		Cape Cod
F	Ruben Mingo	South Jersey
20	04 All-Southern Co	nf Toam
G		Central Florida
Ď		Ajax Orlando
Ď		Cocoa
	Robert Gibbons	Central Florida
M	Ian Bishop	New Orleans
M		Cocoa
	D	

Orange County

Orange County

Cascade

California

Cascade BYU

Cascade

Spokane Orange County

Chicago

Chicago

G	JUIII (Stasii) Granan	i Reaulity
D	Tim Merritt	Carolina
D	John Thompson	South Jersey
ñ	Chris Williams	South Jersey
	Neil Holloway	
		South Jersey
	Justin Moose	Carolina
	Jose Umana	Williamsburg
	Gregory Victor	Albany
F	Zico Antunes	Rhode Island
F	David Bulow	Cape Cod
F	Ruben Mingo	South Jersey
20	04 All-Southern Cor	of Toam
G		Central Florida
D		Ajax Orlando
	Greg Devito	Cocoa
D		Central Florida
	Ian Bishop	New Orleans
M	Robin Chan	Cocoa
M	Diego Silvy	Memphis
M		Central Florida
F		DFW
F	Julio Frias	El Paso
F	Orville Mullings	Central Florida
	04 All-Western Con	
G		Southern California
D		Orange County
Ď		BYU
	Jeremy Tolleson	
		Cascade
	Fabricio Codeceira	Fresno
	John Palladino	Spokane
М		Orange County
М		Abbotsford
F	Andriy Budnyy	Cascade
F	Edgardo Contreras	Fresno
F	Brett Hite	Spokane
20	03 PDL All-League	Toam
G		Richmond
Ď		Chicago
	Jose Delgadillo	Fresno
D		Memphis
	Tomas Boltnar	Des Moines
	Greg Chevalier	Albany
М	Eric Vasquez	Central Florida
М	Bo Vuckovic	Vermont
F	Zico Antunes	Rhode Island

Jason Hotchkin

Doco Wesseh

Southern California

Thunder Bay

2003 All-Central Conf. Team

Matt Pickens Chicago D Denny Clanton Danny Crew Chicago Columbus D Erik Nelson Mid Michigan Tomas Boltnar

Des Moines Mid Michigan М Knox Cameron М Tighe Dombrowki Chicago Ned Grabavoy Chicago Kansas City Jake Bleyenberg Ken Uzoigwe Toledo Doco Wesseh Thunder Bay

2003 All-Eastern Conf. Team

G John OHara
D Christian Neagu Richmond Richmond Garv Sullivan Brooklyn Rhode Island D Valdemar Texeira

M Graham Albert Greg Chevalier

Clyde Simms Bo Vuckovic M Zico Antunes David Bulow

Joseph Ngwenya Cape Cod

G Daryl Sattler Ď Danny Collins D D Thomas McCallum Ross McLynn Μ Stephen Murray Nashville

M Fric Vasquez M Matt Clark

Williamsburg

Albany Raleigh Vermont Rhode Island Cape Cod

2003 All-Southern Conf. Team

Nashville Cocoa Nashville Memphis

Stephen Pate New Orleans Marcelino Uriarte Austin Central Florida Texas

Mubarike Chisoni Cocoa Memphis

2003 All-Western Conf. Team

Shaun Kalnasy Spokane Jose Luis Delgadillo Fresno Leonard Griffin Orange Orange County Southern California Jacob Ward

Enrique Camarena Cascade Paul Johnson Spokane Thomas Polti М Orange County

Dayton O'Brien

Matt Taylor Orange County Edgardo Contreras Fresno Jason Hotchkin Southern California SpokaneM Jason Kuska

2012 Scoring Leaders

Rank	Name	Team	Games	Points
1.	Sullivan Silva	Thunder Bay	15	32
2. 3.	Deshorn Brown	Reading	13	28
3.	Jordan Green	Kansas City	15	26
	David Neuberth	Real Maryland	15	26
	Juan Velez	Thunder Bay	15	26
6.	Juan de Dios Ibarra	Laredo	16	25
7.	Jack McVey	NJ Rangers	16	24
8.	Stefan Dimitrov	Brooklyn	9	23
	Jordan Ayris	FC London	11	23
	Kris Tyrpa	Austin	13	23
	Zoncher Dennis	Ocean City	14	23
	Joseph Ovenseri	Jersey	14	23
	Mark Sherrod	Portland	16	23
14.	Hakan Ilhan	Carolina	13	22
	Tom Catalano	Michigan	16	22
16.	Alassane Kane	Real Maryland	8	21
	Dillon Tufty	River City	10	21
	Karamba Janneh	Ocala	15	21
19.	Jaime Chavez	LA Misioneros	11	20
	Alencar Junior	Worcester	11	20

2012 Goal Scoring Leaders

Rank		Team	Games	Goals
1.	Deshorn Brown	Reading	13	13
	Sullivan Silva	Thunder Bay	15	13
3.	Zoncher Dennis	Ocean City	14	11
	Joseph Ovenseri	Jersey	14	11
	David Neuberth	Real Maryland	15	11
	Juan de Dios Ibarra		16	11
7.	Stefan Dimitrov	Brooklyn	9	10
	Alencar Junior	Worcester	11	10
	Kekuta Manneh	Austin	12	10
	Kris Tyrpak	Austin	13	10

2012 Assist Leaders

Rank		Team	Games	Assists		
1.	Jordan Green	Kansas City	15	12		
	Tom Catalano	Michigan	16	12		
3.	Francisco Lopez		15	8		
	David Malloy	Panama City Beach	15	8		
	Juan Velez	Thunder Bay	15	8		
	Cameron Vickers		15	8		
	Christian Barreiro	Baltimore	13	7		
	Ryan Smith	River City	14	7		
9.	Jésus Cortes	Austin	13	6		
	Hakan Ilhan	Carolina	13	6		

2012 GAA Leaders

	o, = oaao. o			
Rank	Name	Team	Games	GAA
1.	Adam Grinwis	Michigan	9	0.444
2.	Warren Gross	Western Mass	15	0.600
3.	Emmanuel Martin	Reading	13	0.640
4.	Nils Carlson	Ottawa	13	0.692
	Stephen Paterson		13	0.692
6.	John McCarthy	Ocean City	14	0.725
7.	Rafael Diaz	Jersey	11	0.727
8.	Matthew Sangeloty	/ CFC Azul	14	0.833
9.	Terrance Dieterich		12	0.907
10.	Doug Herrick	Sounders FC U23	14	0.933

^{*}Minimum 1200 minutes played

2012 PDL STANDINGS

CENTRAL CONFERENCE

Northeast Division	GP	w	L	Т	GF	GA	Pts
Ottawa Fury	16	10	3	3	30	14	33
GPS Portland Phoenix Western Mass Pioneers	16 16	10 6	4	6	29 18	17 11	32 24
Worcester Hydra	16	6	5	5	23	19	23
CFC Azul	16	6	5	5	24	14	23
Seacoast United Phantoms	16	5	6	5 5 5	14	20	20
Vermont Voltage	16	3	11	2	21	34	11
Boston Victory	16	3	11	2	6	36	11
South Atlantic Division	GP	w	L	т	GF	GA	Pts
Carolina Dynamo	16	11	1	4	37	10	37
Real Maryland Monarchs	16	8	4	4	33	22	28
West Virginia Chaos	16	8 7	5	3	22	22	27
Nashville Metros	16	7	5 6 8 7	3	24	15	24
Fredericksburg Hotspur	16	6	8	2	23	34	20
Northern Virginia Royals Palmetto FC Bantams	16 16	4	5	7	14 16	23 18	19 19
SWV King's Warriors	16	4	10	2	17	24	14
Virginia Beach Piranhas	16	3	10	3	16	34	12
SOUTHERN CONFERENCE				_			
Southeast Division	GP	w	Ť	<u>T</u>	GF	GA	Pts
Ocala Stampede Orlando City U23	16 16	11 8	3	2	35 31	20 17	35 29
IMG Bradenton Academics	16	8	3 6 5 7	5 2 4	23	14	26
VSI Tampa	16		5	4	23	20	25
Mississippi Brilla	16	7 8	7	1	32	25	25
Panama City Beach Pirates	16	6	7	3	19	19	21
Ft. Lauderdale Schulz Academy	16	3	10	3	10	39	12
FC Jax Destroyers	16	1	11	4	17	36	7

Mid South Division	GP	W	L	Т	GF	GA	Pts
Laredo Heat	16	10	3	3	31	15	33
Austin Aztex	16	9	5 7	2 2 2	40	13	29
El Paso Patriots Texas Dutch Lions	16 16	((2	26 22	24 47	23 17
New Orleans Jesters	16	5 3	9	7	26	34	16
West Texas Sockers	16	3	7	6	18	30	15
West leads Sockers	10	J	,	U	10	30	13
WESTERN CONFERENCE Southwest Division	GP	w	L	т	GF	GA	Pts
Ventura County Fusion	16	12		2	42	13	38
FC Tucson	16	9	2 3 5 4 7	4	21	16	31
Fresno Fuego	16	8	5	3	28	24	27
LA Misioneros FC	16	5	4	7	29	23 27	22
Ogden Outlaws BYU Cougars	16 16	5 6 6 5 3	8	7 3 2 5 3	21 27	25	21 20
Orange County Blue Star	16	5	6	5	30	26	20
Southern California Seahorses	16	3	10	3	21	36	12
Pali Blues	16	2	11	3	16	45	9
				_			
Northwest Division	GP	w	ř	Ť	GF	GA	Pts
Sounders FC U23 Portland Timbers U-23s	16 16	11 10	2	3 2 2	33 35	17 16	36 32
Kitsap Pumas	16	10	4	5	29	18	32
Washington Crossfire	16	8	ż	1	17	21	25
Vancouver Whitecaps FC U-23	16	7	6	3	35	20	24
Victoria Highlanders FC	16	6	6	4	21	18	22
North Sound SeaWolves FC	16	4	12	0	16	40	12
Fraser Valley Mariners	16	0	15	1	4	40	1

^{*}received point deductions

Eastern Conference **Division Playoffs**

Ottawa 3,GPS Portland 2 Reading 3, Jersey 1 Carolina 5, Real Maryland 0

Semifinals

Ottawa 1, Ocean City 0 Carolina 1, Reading 1 (Carolina won 8-7 in penalty shooutout)

Final

Carolina 1, Ottawa 0

Central Conference Semifinals

Michigan 1, Real Colorado 0 FC London 1, Thunder Bay 0

FC London 2, Michigan 1

Southern Conference Semifinals

Orlando U23 2, Laredo 1 Austin 3, Ocala 2

Mid South Division Laredo Heat Chivas El Paso Patriots

Final

Orlando U23 4, Austin 2

Western Conference

Division Playoff Sounders FC U-23 3, Washington 1 Portland 2, Kitsap 1

Semifinals

Ventura County 1, Portland 0 Sounders FC U23 2, Tucson 1

Sounders FC U23 2, Ventura County 0

PDL Semifinals

Carolina 2, Orlando U-23 1 FC London 3, Sounders FC U23 2

PDL Final

FC London 2, Carolina 1

2011 PDL STANDINGS

CENTRAL CONFERENCE							
Great Lakes Division	GP	12	<u>L</u>	Ĭ	<u>GF</u>	<u>GA</u>	Pts 000
Michigan Bucks Chicago Fire Premier	16 16	11	2	2	38 28	9 10	38 35
Forest City London	16	9	3 5 7	5	32	23	29
Indiana Invaders	16	6		3	25	26	21
Akron Summit Assault	16	5	8	3	23	28	18
Hamilton FC Rage	16	5	8	3	20	27	18
Toronto Lynx	16 16	5	9	2 3 3 2 7	15 23	25 33	17 13
Cincinnati Kings River City Rovers	16	2	8	6	16	37	12
Heartland Division	GP	w	L	т	GF	GA	Pts
Thunder Bay Chill	16	12	2	2	31	9	38
Des Moines Menace	16	12	4	0	41	20	36
Real Colorado Foxes Kansas City Brass	16 16	11 4	8	4	49 28	23 36	36 16
St. Louis Lions (-4)	16	4	7	5	25	24	13
WSA Winnipeg	16	3	12	1	15	44	10
Springfield Demize	16	1	23	3	12	45	6
EASTERN CONFERENCE Mid Atlantic Division	GP	w	L	т	GF	GA	Pts
Long Island Rough Riders	16	12	1	3	42	13	39
Reading United AC	16	12	2	2	41	14	38
Jersey Express	16	11	2	3	45	12	36
Westchester Flames	16	6	6	4	25	33	22
Central Jersey Spartans Bermuda Hogges	16 16	4	8	3	24 17	31 31	16 15
Ocean City Nor'easters	16	2	6	8	20	25	14
New Jersey Rangers	16	5	10	ĭ	15	32	12
Brooklyn Knights	16	1	13	2	15	53	5
Northeast Division	GP	W	L	Т	GF	GA	Pts Pts
MPS Portland Phoenix	16	8	3	5	24	11	29
New Hampshire Phantoms Western Mass Pioneers	16 16	7 6	6	3	25 18	20 20	24 23
Ottawa Fury	16	4	5 7	5 5	22	31	17
Vermont Voltage	16	3	7	6	12	21	15
South Atlantic Division	GP	w	Ļ	Ţ	GF	ĢĄ	Pts
Carolina Dynamo	16 16	11 10	4 5	1	37 20	14 13	34 31
Northern Virginia Royals Real Maryland Monarchs	16	8	6	2	29	20	26
West Virginia Chaos	16	7	5	4	32	23	25
Virginia Beach Piranhas	16	3	10	3	13	32	12
Fredericksburg Hotspur	16	2	11	3	10	39	9
SOUTHERN CONFERENCE	GP	w		_	C.F.	C 4	Dtc
Southeast Division Mississippi Brilla	16	12	<u>L</u>	<u>T</u>	GF 39	GA 14	<u>Pts</u> 38
Central Florida Kraze	16	11	3		34	23	35
IMG Bradenton Academics	16	8	6	2	34	27	26
FC Jax Destroyers	16	3	9	4	22	37	13
Nashville Metros	16	3	10	3	15	31	12
Fort Lauderdale Schulz Academy	16	2	11	3	17	30	9

New Orleans Jesters West Texas United Sockers RGV Grandes	16 16 16 16	8 7 5 3	7 7 11 11	1 2 0 2	26 23 20 19	20 27 35 29	25 23 15 11
WESTERN CONFERENCE Southwest Division	GP	w	L	т	GF	GA	Pts
Fresno Fuego Ventura County Fusion Orange County Blue Star Southern California Seahorses BYU Cougars LA Blues 23 Ogden Outlaws Los Angeles Legends	16 16 16 16 16 16	13 10 9 8 4 4 2 1	0 5 5 8 10 10 13	3 6 2 3 4 2 4 2	43 38 45 22 15 17 18 16	15 10 31 24 21 37 36 40	42 36 29 27 16 14 10 5
Northwest Division	GP	W	L	Τ	GF	GΑ	Pts
Kitsap Pumas (-4) Victoria Highlanders Vancouver Whitecaps Residency Portland Timbers U23s Abbotsford Mariners North Sound SeaWolves Washington Crossfire Tacoma Tide	16 16 16 16 16 16	12 9 8 6 4 3 1	1 4 5 6 7 8 8 10	3 3 4 3 4 5 5	42 29 24 34 22 20 22 21	9 16 21 21 25 34 39 49	35 30 27 22 21 16 14 8
*received point deductions							

2011 PDL PLAYOFF5

Central Conference
First Round
Chicago 3, London 0
Semifinals
Thunder Bay 1, Chicago 0
Michigan 3, Des Moines 2, OT
Final
Thunder Bay 2, Michigan 1

Eastern Conference First Round

New Hampshire 1, MPS Portland 0 Jersey 1, Reading 0 Carolina 1, Northern Virginia 0

Semifinals

Long Island 3, New Hampshire 1 Jersey 2, Carolina 1

Final

Long Island 3, Jersey 2

Southern Conference Semifinals

Mississippi 3, Chivas El Paso 0 Laredo 1, Central Florida 0 Final Laredo 2, Mississippi 2 Laredo won on penalties 7-6

Western Conference Semifinals

Fresno 3, Victoria 1 Kitsap 1, Ventura County 0 Final Kitsap 1, Fresno 0

PDL Semifinals

Laredo 4, Long Island 1 Kitsap 3, Thunder Bay 1

PDL Championship Kitsap 1, Laredo 0

0								
Central Conference Great Lakes Division	GP	w	L	т	GF	GA	GD	Pts
Michigan Bucks	16	W	<u>L</u>	T	GF 43	14	GD +29	<u>Pts</u> 35
FC London	16 16	10 8	1	5 5 2	42 20	14 12	+28	35 29
Dayton Dutch Lions Chicago Fire Premier	16	9	5	2	28	12	+8 +16	20
Indiana Invaders	16	8	7 6	1	23 31	25	-2	25 22 13
Cincinnati Kings	16	6	6	4	31	28	+3 -22	22
Toronto Lynx Kalamazoo Outrage	16 16	4	11	1	15	37	-22	13 9
Cleveland Internationals	16	3	13 12	0	17 15	55 41	-38 -26	8
	GP		1		GF		GD	Pts
Heartland Division Thunder Bay Chill Rochester Thunder	16	W	2	2 3	40 22	GA 12	+28	38 33
Rochester Thunder	16	10	3		22	10	+12	33
Real Colorado Foxes Des Moines Menace	16 16	6	3 7	6 7	30	23	+8 +7	27
St. Louis Lions	16	6 5	7	4	26 30 23	18 23 21	+2	27 25 19
Springfield Demize	16	1	12 12	3	10	37	-27 -30	6
Kansas City Brass	16	1	12	3	14	44	-30	6
Eastern Conference								
Mid Atlantic Division	GP 16	W	<u>L</u>	<u>T</u>	GF 40	GA 14	GD +26	<u>Pts</u> 34
Reading United Jersey Express	16	10	3		29	12	+20	33
Central Jersey Spartans	16	8	5	3	31 30	12 23 23	+8	33 27 25
Central Jersey Spartans Carolina Dynamo	16		5	4	30	23	+7	25
Northern Virginia Royals Ocean City Nor'easters	16 16	6 5	6	4	24 23 21	28 25	-4 -2	22 20
West Virginia Chaos	16	6	9	5 1	21	26	-2 -5	19
Hampton Roads Piranhas	16	4	7	5	18	31	-13	17
New Jersey Rangers Bermuda Hogges	16	5	11	0	18	31 37 25	-19	15 13
	16	4	11	1	9	25	-16	
Northeast Division	GP 16	W	<u>L</u>	<u>T</u>	GF 33	GA	GD +23	<u>Pts</u> 36
Ottawa Fury MPS Portland Phoenix	16	11 10	2		37	14	+23	34
Albany BWP Highlanders	16	10	4	4	37 32 25	21 20	+11	34 32 28
Long Island Rough Riders	16	8	4	4	25	20	+5	28
Vermont Voltage Western Mass Pioneers	16 16	5	7 6	4 6	22 17	31	-9 -3	19 18
New Hampshire Phantoms	16	4	9	4	10	20 23	-13	13
Brooklyn Knights Westchester Flames	16	3	12	1	24	42 32	-18	10
Westchester Flames	16	1	9	6	13	32	-19	9
Southern Conference				_				
Mid South Division	GP	w	Ļ	Ţ	GF	GA	GD +17	Pts
Laredo Heat Houston Leones	16 16	9 7 7	5	2	36 24 23	19 20	+17	29 25 25
DFW Tornados	16	7	5	4	23		+4	25
West Texas United Sockers Chivas El Paso Patriots (-3)	16	6	5 5 7 6	3	20	24	-4	21 19
Rio Grande Valley Bravos (-3)	16 16	6	10	4 3	20 18 12	24 21 30	-3 -18	19
· · · · · · · · · · · · · · · · · · ·	GP				GF		GD	
Southeast Division Mississippi Brilla	14	W	0	3 3	41	GA 14	+27	9ts 36 30 22 21
Baton Rouge Capitals	14	9	2	3	30	15	+15	30
Atlanta Blackhawks Central Florida Kraze	14 14	6	4 5	4	27 22	31 17	-4 +5	22
New Orleans Jesters	14	6	6	3	30	22	+8	20
Bradenton Academics	14	6 5	6 5	4	19	15	+4	19
Nashville Metros	14	1	10	3	8	34	-28	6
Fort Lauderdale Schulz Academy	14	0	12	2	5	34	-29	2
Western Conference	c n	14/		_	٥.	٠.	CD.	Die
Northwest Division Portland Timbers U-23s	GP 16	W	0	<u>T</u>	53 38 33	<u>GA</u>	GD +47	Pts 48
Kitsap Pumas Tacoma Tide	16	12	2	2	38	14	+24	38 30
Tacoma Tide	16	9 7	4	2 3 2 3 1	33	20 24	+13	30
Victoria Highlanders	16 16	/	6 8	3	27	24	+4 +4	24 20
Washington Crossfire Vancouver Whitecaps Residency	16	6 4	9	3	35 27 25	31 37	-10	15
Abbotsford Mariners	16	4	11		25	44	-19	15 13
Yakima Reds Spokane Spiders	16 16	4	12 12	0	18 26	42 64	-24 -38	12 8
			12					
Team Ventura County Fusion	GP 16	11 10	4	<u>T</u>	GF 35	GA 12	GD +23	9ts 34 33
Hollywood United Hitmen	16	10	4 3 3 4 7	3	41	20	+23 +21	33
Orange County Blue Star	16	9	3	4	42	24 33	+18	31
Fresno Fuego Southern California Seahorses	16 16	8	7	3	42 42 25	28	+9 -3	31 28 21
Los Angeles Legends	16	5	8	4 3 3 5	27	33	-6	18
Lancaster Rattlers	16	3	8	5	27	33 51	-24	14
BYU Cougars Ogden Outlaws	16 16	4	10 11	2	17 22	27 50	-10 -28	14
Oguen Oullaws	10	2	1.1	J	22	50	-20	9

2010 PDL PLAYOFF5

Central Conference Semifinals

Michigan 2, Rochester 0 Thunder Bay 1, FC London 0

Thunder Bay 2, Michigan 1, OT

Eastern Conference

Semifinals Reading 2, MPS Portland 1 Ottawa 2, Jersey 0

Final

Reading 3, Ottawa 2

Southern Conference Semifinals

Baton Rouge 1, Laredo 1 (Baton Rouge wins 6-5 on penalties) Houston 2, Mississippi 2 (Houston wins 6-5 on penalties)

Final

Baton Rouge 2, Houston 1

Western Conference Semifinals

Portland 2, Hollywood 1 Kitsap 1, Ventura County 1 (Kitsap wins 5-3 on penalties)

Final

Portland 2. Kitsap 1

Semifinals

Thunder Bay 2, Baton Rouge 1 Portland 2, Reading 1

2010 PDL Championship Portland 4, Thunder Bay 1



Central	Conference
---------	------------

Central Conference								
Great Lakes Division	Pts	GP	W	L	Т	GF	GA	
Kalamazoo Outrage	36	16	11	2	3	32	17	
Chicago Fire	35	16	10	1	5	33	12	
Forest City London	29	16	8	3	5	27	16	
Michigan Bucks	27	16	8	5	3	26	22	
Indiana Invaders	19	16	5	7	4	24	25	
Cleveland Internationals	17	16	5	9	2	23	26	
Fort Wayne Fever	17	16	5	9	2	15	26	
Cincinnáti Kings	15	16	4	9	3	17	31	
Toronto Lynx	7	16	2	13	1	18	40	
Heartland Division	Pts	GP	w	L	Т	GF	GΑ	
Des Moines Menace	37	16	11	1	4	35	13	
Thunder Bay Chill	29	16	8	3	5	27	16	
Real Colorado Foxes	27	16	8	5	3	28	19	
St. Louis Lions	24	16	6	4	6	29	25	
Rochester Thunder	17	16	5	9	2	21	25	
Kansas City Brass	15	16	4	9	3	28	37	
Springfield Demize	7	16	2	13	1	10	43	

Eastern Conference

Mid Atlantic Division	Pts	GP	W	L	Т	GF	GA	
Reading Rage	41	16	13	1	2	58	17	
Carolina Dynamo	32	16	10	4	2	38	19	
Cary Clarets	30	16	9	4	3	28	16	
Hampton Roads Piranhas	27	16	8	5	3	23	21	
West Virginia Chaos	18	16	5	8	3	23	37	
Fredericksburg Gunners	12	16	3	10	3	14	35	
Northern Virginia Royals	10	16	2	10	4	18	35	
Virginia Legacy	9	16	1	9	6	14	36	
Northeast Division	Pts	GP	W	L	Т	GF	GA	
Ottawa Fury	40	16	12	0	4	48	8	
Long Island Rough Riders	38	16	12	2	2	32	10	
Ocean City Barons	30	16	9	4	3	31	15	
Brooklyn Knights	24	16	7	6	3	25	20	
Newark Ironbound Express	20	16	6	8	2	38	41	
Rhode Island Stingrays	15	16	4	9	3	23	41	
Westchester Flames	14	16	3	8	5	16	36	
New Hampshire Phantoms New Jersey Rangers	13	16	3	9	4	20	32	
	8	16	2	12	2	14	44	

Southern Conference

Mid South Division	Pts	GP	w	L	т	GF	GA	
Laredo Heat	29	16	7	1	8	29	18	
West Texas United Sockers	27	16	8	5	3	25	19	
Austin Aztex U23s	26	16	7	4	5	32	27	
El Paso Patriots	26	16	8	6	2	27	22	
Rio Grande Valley Bravos	23	16	6	5	5	32	28	
DFW Tornados	19	16	5	7	4	29	33	
Houston Leones	3	16	0	13	3	10	37	
Southeast Division	Pts	GP	W	L	Т	GF	GA	
Mississippi Brilla	33	16	9	1	6	30	12	
Bradenton Academics	32	16	9	2	5	32	14	
New Orleans Jesters	26	16	5	0	11	24	13	
Panama City Pirates	23	16	6	5	5	23	21	
Baton Rouge Capitals	16	16	4	8	4	25	26	
Central Florida Kraze	15	16	4	9	3	18	31	
Nashville Metros	13	16	2	7	7	16	36	
Atlanta Blackhawks	12	16	3	10	3	16	31	

Western Conference

Western Comerciae							
Northwest Division	Pts	GP	W	L	Т	GF	GA
Kitsap Pumas	39	16	12	1	3	40	GA 13
Portland Timbers U23	35	16	11	3	2	43	20
Seattle Wolves	33	16	10	3	3	29	18
Cascade Surge	24	16	7	6		29	26
Victoria Highlanders	22	16	6	6	4	37	25
Vancouver Whitecaps Residency	21	16	6	7	3	26	22
Tacoma Tide	19	16	5	7	4	34	40
Abbotsford Mariners	14	16	4	10	2	28	36
Yakima Reds	11	16	3	11	2	22	49
Spokane Spiders	9	16	3	13	0	12	51
Spokane Spiders Southwest Division	Pts	GP	w	Ĺ	т	GF	
	-						GA 17
Southwest Division Hollywood United Hitmen Los Angeles Legends	Pts 33 31	GP 16 16	W	L	7 3 4	GF 38 34	GA 17 15
Southwest Division Hollywood United Hitmen Los Angeles Legends Ventura County Fusion	9ts 33 31 28	GP 16 16 16	W	L	T 3	38 34 26	GA 17 15 21
Southwest Division Hollywood United Hitmen Los Angeles Legends	Pts 33 31	GP 16 16	10 9 7 7	Ĺ	7 3 4	GF 38 34	GA 17 15
Southwest Division_ Hollywood United Hitmen Los Angeles Legends Ventura County Fusion BYU Cougars Fresno Fuego	9ts 33 31 28 25 22	GP 16 16 16 16 16	10 9 7 7 6	3 3 2 5 6	3 4 7 4 4	38 34 26 21 30	17 15 21 22 28
Southwest Division	9ts 33 31 28 25 22 20	GP 16 16 16 16 16 16	10 9 7 7 6 4	3 3 2 5 6 4	3 4 7 4 4 8	38 34 26 21 30 25	7 15 21 22 28 22
Southwest Division Hollywood United Hitmen Los Angeles Legends Ventura County Fusion BYU Cougars Fresno Fueqo	9ts 33 31 28 25 22	GP 16 16 16 16 16	10 9 7 7 6 4 5	3 3 2 5 6	3 4 7 4 4	38 34 26 21 30	17 15 21 22 28
Southwest Division Hollywood United Hitmen Los Angeles Legends Ventura County Fusion BYU Cougars Fresno Fuego Southern California Seahorses Lancaster Rattlers Orange County Blue Star	9ts 33 31 28 25 22 20	GP 16 16 16 16 16 16	10 9 7 7 6 4 5 5	3 3 2 5 6 4 7	T 3 4 7 4 4 8 4 4	38 34 26 21 30 25 33 20	7 15 21 22 28 22 38 25
Southwest Division Hollywood United Hitmen Los Angeles Legends Ventura County Fusion BYU Cougars Fresno Fuego Southern California Seahorses Lancaster Rattlers	9ts 33 31 28 25 22 20 19	GP 16 16 16 16 16 16	10 9 7 7 6 4 5	3 3 2 5 6 4 7	7 4 7 4 4 8 4	38 34 26 21 30 25 33	7 15 21 22 28 22 38

2009 PDL PLAYOFFS

Divisional Playoffs (host second, * multi-game host)

Great Lakes (July 23 & 25) Forest City 0 :: 1 Chicago Chicago 2 :: 1 Kalamazoo

Heartland (July 24 & 25) Real Colorado 1 :: 0 Thunder Bay Real Colorado 1 :: 2 Des Moines*

Mid Atlantic (July 21 & 25) Cary 3 :: 1 Carolina Cary 2 :: 1 Reading

Northeast (July 22 & 25) Ocean City 2 :: 0 Long Island Ocean City 2 :: OT :: 1 Ottawa

Mid South (July 22 & 25) Austin 1 :: 2 West Texas West Texas 0 :: OT :: 1 Laredo

Southeast (July 24 & 25) New Orleans 0 :: 1 Bradenton Bradenton 3 :: OT :: 2 Mississippi* Northwest (July 23 & 25) Seattle 3 :: 2 Portland Seattle 0 :: OT :: 2 Kitsap

Southwest (July 23 & 25) Ventura County 2 :: 1 Los Angeles Ventura County 3 :: OT :: 1 Hollywood

Quarterfinals/Semifinals July 31 & August 1

Cary 1 :: 0 Des Moines* Ocean City 0 :: 3 Chicago Cary 1 :: OT :: 2 Chicago

Ventura County 2 :: 1 Kitsap Laredo* 1 :: 3 Bradenton Ventura County 6 :: 1 Bradenton

PDL Championship

August 8

Chicago 1 :: 2 Ventura County



Contral	Conference

Central Conference							
Great Lakes Division	Pts	GP	W	Ļ	T	GF	GA
Michigan Bucks Cleveland Internationals	41 33	16 16	13 10	1	2	40 41	13 19 21
Toronto Lvnx	26	16	8	6	2	28	21
Cincinnati Kings West Virginia Chaos	12 10	16 16	3	10 8	3 7	14 17	32 32
Heartland Division	Pts	GP	W	L		GF	GA 17
Thunder Bay Chill Colorado Rapids U-23	40 27	16 16	13 8	2 5	1 3	42	17 25
Des Moines Menace	26 25	16	7 7	4	5 4	34 29 29 23	18
St. Louis Lions Kansas City Brass	25 19	16 16	7 6	4 5 9	4	29	27 30
Springfield Demize	0	16	0	16	ó	8	48
Midwest Division	Pts	GP	W	L	Т	GF	GA
Chicago Fire Kalamazoo Outrage	30 26 22	16 16	8	2	6 2	26 27	12 24
Indiana Invaders	22	16	6	6	4	20	21
Fort Wayne Fever West Michigan Edge	11 10	16 16	2	9 10	5 4	16 18	33 40
Eastern Conference	10	10	-	10	7	10	40
Mid Atlantic Division	Pts	GP	w	L	т	GF	GA
Reading Rage Fredericksburg Gunners	35 24	16	11	3	2	32 27 22	12
	21	16 16	8	8 7	0	27	23 23
Virginia Legacy	16	16	4	8	4	16	31
Virginia Legacy Northern Virginia Royals Richmond Kickers Future	14 12	16 16	3	8	5 6	20 17	31 34 27
New England Division	Pts	GP	w	<u>L</u>	т	GE	GA
Cape Cod Crusaders	31 30	16 16	9	3	4	33 38 28	16
Ottawa Fury Vermont Voltage	25 13	16	8	4 7	3	28	22 30 28
New Hampshire Phantoms Rhode Island Stingrays	13 11	16 16	8 3 2	9	4 5	14 21	28 38
Northeast Division	Pts	GP	w	L	T	GF	GΔ
Brooklyn Knights	34 30	16	10	2	4		GA 17 17
Newark Ironbound Express Long Island Rough Riders	30 28	16 16	8	2	6 4	33 36	17 26
Westchester Flames Ocean City Barons	23 23	16	7	7	2	30	30
Ocean City Barons New Jersey Rangers	23 8	16 16	6	5 12	5	33 33 36 30 29 12	26 30 25 42
rion colocy riangele	-		-		-		
Southern Conference							
Mid South Division	Pts	GP	w	Ļ	Ţ	GF	GΑ
Mid South Division Austin Aztex U23s	31	16	W 10 8	L 5 4	1	GF 25 33	11
Mid South Division Austin Aztex U23s Laredo Heat El Paso Patriots	31 28 27	16 16 16	8	4	1	33 22	11
Mid South Division Austin Aztex U23s Laredo Heat El Paso Patriots Mississippi Brilla Baton Rouge Capitals	31 28 27 24	16 16 16 16	8 7 7	4 5 6	1	33 22 26	11 15 20 23 23
Mid South Division Austin Aztex U23s Laredo Heat El Paso Patriots Mississippi Brilla Baton Rouge Capitals	31 28 27 24 22 21	16 16 16 16 16	8 7 7	4 5 6 8 7	1 4 3 3	33 22 26 20 17	11 15 20 23 23
Mid South Division Austin Aztex U23s Laredo Heat El Paso Patriots Mississippi Brilla Baton Rouge Capitals DFW Tornados New Orleans Shell Shockers	31 28 27 24 22	16 16 16 16	8 7 7	4 5 6 8 7 8	1 4 3 3	33 22 26 20 17	11 15 20 23 23
Mid South Division Austin Aztex U23s Laredo Heat El Paso Patriots Mississipio Brilla Baton Rouge Capitals DFW Tornados New Orleans Shell Shockers Houston Leones Southeast Division	31 28 27 24 22 21 18 11 Pts	16 16 16 16 16 16 16 GP	8 7 7 6 5 3	4 5 6 8 7 8 11	1 4 3 3 1 3 2	33 22 26 20 17 18 17 GF	11 15 20 23 23 20 28 38
Mid South Division Austin Azlex U23s Laredo Heat El Paso Patriots Mississippi Brilla Baton Rouge Capitals DFW Tornados New Orleans Shell Shockers Houston Leones Southeast Division Central Florida Kraze	31 28 27 24 22 21 18 11 Pts	16 16 16 16 16 16 16 GP	8 7 7 6 5 3 W	4 5 6 8 7 8 11 L	1 4 3 3 1 3 2 T	33 22 26 20 17 18 17 GF 38	11 15 20 23 23 20 28 38 GA
Mid South Division Austin Azlex U23s Laredo Heat El Paso Patriots Mississippi Brilla Baton Rouge Capitals DFW Tornados New Orleans Shell Shockers Houston Leones Southeast Division Central Florida Kraze Bradenton Academics Cary RailHawks U23's	31 28 27 24 22 21 18 11 Pts 35 34 29	16 16 16 16 16 16 16 16 16 16 16 16	8 7 7 6 5 3 W 11 10 9	4 5 6 8 7 8 11 L	1 4 3 3 1 3 2 T	33 22 26 20 17 18 17 GF 38 37 40	11 15 20 23 23 20 28 38 GA 13 29
Mid South Division Austin Aztex U23s Laredo Heat El Paso Patriots Mississippi Brilla Baton Rouge Capitals DFW Tornados New Orleans Shell Shockers Houston Leones Southeast Division Central Florida Kraze Bradenton Academics Cary RailHawks U23's Atlanta Silverbacks U23's	31 28 27 24 22 21 18 11 Pts 35 34 29 28	16 16 16 16 16 16 16 16 16 16 16 16	8 7 7 6 5 3 W 11 10 9	4 5 6 8 7 8 11 L 3 2 5 6	1 4 3 3 1 3 3 2 T 2 4 2 1	33 22 26 20 17 18 17 GF 38 37 40 38	11 15 20 23 23 20 28 38 GA 18 13 29 29
Mid South Division Austin Aztex U23s Laredo Heat El Paso Patriots Mississippi Brilla Baton Rouge Capitals DFW Tornados New Orieans Shell Shockers Houston Leones Southeast Division Central Florida Kraze Bradenton Academics Cary Raill-Hawks U23's Atlanta Silverbacks U23's Panama City Pirates	31 28 27 24 22 21 18 11 Pts 35 34 29 28 24 23	16 16 16 16 16 16 16 16 16 16 16 16 16 1	8 7 7 6 5 3 W 11 10 9	4 5 6 8 7 8 11 L 3 2 5 6	1 4 3 3 1 3 3 2 T 2 4 2 1 3 2	33 22 26 20 17 18 17 GF 38 37 40 38	11 15 20 23 23 20 28 38 GA 18 13 29 29 20
Mid South Division Austin Azlex U23s Laredo Heat El Paso Patriots Mississippi Brilla Baton Rouge Capitals DFW Tornados New Orleans Shell Shockers Houston Leones Southeast Division Central Florida Kraze Bradenton Academics Cary RailHawks U23's Atlanta Silverbacks U23's Panama City Pirates Carolina Dynamo Nashville Metros	31 28 27 24 22 21 18 11 Pts 35 34 29 28 24 23 9	16 16 16 16 16 16 16 16 16 16 16 16 16 1	8 7 7 6 5 3 W 11 10 9 7 7 3	4 5 6 8 7 8 11 L 3 2 5 6	1 4 3 3 1 3 3 2 T 2 4 2 1 3 2 0	33 22 26 20 17 18 17 GF 38 37 40 38 35 35	11 15 20 23 23 20 28 38 GA 13 29 29 20 31 42
Mid South Division Austin Aztex U23s Laredo Heat El Paso Patriots Bississippi Brilla Baton Rouge Capitals DFW Tornados New Orleans Shell Shockers Houston Leones Southeast Division Central Florida Kraze Bradenton Academics Cary RailHawks U23's Atlanta Silverbacks U23's Panama City Pirates Carolina Dynamo Nashville Metros Palm Beach Pumas* (-4)	31 28 27 24 22 21 18 11 Pts 35 34 29 28 24 23	16 16 16 16 16 16 16 16 16 16 16 16 16 1	8 7 7 6 5 3 W 11 10 9	4 5 6 8 7 8 11 L	1 4 3 3 1 3 3 2 T 2 4 2 1 3 2	33 22 26 20 17 18 17 GF 38 37 40 38	11 15 20 23 23 20 28 38 GA 18 13 29 29 20
Mid South Division Austin Aztex U/3/s Laredo Heat El Paso Patriots Mississippi Brilla Baton Rouge Capitals DFW Tornados New Orleans Shell Shockers Houston Leones Southeast Division Central Florida Kraze Bradenton Academics Adama Shell Shockers Houston Leones Southeast Division Central Florida Kraze Bradenton Academics Adama Sikerbacks U/2/s Fanama City Pirates Carolina Dynamo Nashville Metros Palm Beach Pumas* (-4) Western Conference	31 28 27 24 22 21 18 11 Pts 35 34 29 28 24 23 9 -1	16 16 16 16 16 16 16 16 16 16 16 16 16 1	8 8 7 7 6 5 3 W 11 10 9 9 7 7 3 1	4 5 6 8 7 8 11 L 3 2 5 6	1 4 3 3 1 3 3 2 T 2 4 2 1 3 2 0 0	33 22 26 20 17 18 17 GF 38 37 40 38 35 35 12 9	11 15 20 23 23 20 28 38 GA 13 29 29 20 31 42 62
Mid South Division Austin Aztes U3'ss Laredo Heat El Paso Patriots Mississippi Brilla Baton Rouge Capitals DFW Tornados New Orleans Shell Shockers Houston Leones Southeast Division Central Florida Kraze Bradenton Academics Cary Raill*Lawks U23's Panama Oly Pirates Cas Will Pirates Cas Mid Metros Palm Beach Pumas* (-4) Western Conference Northwest Division Tacoma Tide	31 28 27 24 22 21 18 11 Pts 35 34 29 28 24 23 9 -1	16 16 16 16 16 16 16 16 16 16 16 16 16 1	8 8 7 7 6 5 3 W 11 10 9 9 7 7 3 1	4 5 6 8 7 8 11 L 3 2 5 6 6 7 13 15 L 4	1 4 3 3 1 3 3 2 T 2 4 2 1 3 2 0 0 0	33 22 26 20 17 18 17 GF 38 37 40 38 35 35 12 9	11 15 20 23 23 20 28 38 GA 18 13 29 20 31 42 62 GA 23
Mid South Division Austin Azlex U23s Laredo Heat El Paso Patriots Mississippi Brilla Baton Rouge Capitals DFW Tornados New Orleans Shell Shockers Houston Leones Southeast Division Central Florida Kraze Bradenton Academics Cary Raill-Hawks U23's Atlanta Silverbacks U23's Atlanta Silverbacks U23's Panama City Pirates Carolina Dynamo Nashville Metros Palm Beach Pumas* (-4) Western Conference Northwest Division Tacoma Tide Vancouver Whitecaps Residency	31 28 27 24 22 21 18 11 Pts 35 34 29 21 21 21 21 21 21 21 22 21 21 21 21 21	16 16 16 16 16 16 16 16 16 16 16 16 16 1	8 8 7 7 6 5 3 W 11 10 9 9 7 7 3 1 W 11 11	4 5 6 8 7 8 11 L 3 2 5 6 6 7 13 15 L 4 4	1 4 3 3 1 3 3 2 T 2 4 2 1 3 2 0 0 0 0 0 0 0 0 0 0 0 0 0 0 0 0 0 0	33 22 26 20 17 18 17 GF 38 37 40 38 35 35 12 9	11 15 20 23 23 20 28 38 GA 18 13 29 20 31 42 62 GA
Mid South Division Austin Azlex U23s Laredo Heat El Paso Patriots Mississippi Brilla Baton Rouge Capitals DFW Tornados New Orleans Shell Shockers Houston Leones Southeast Division Central Florida Kraze Bradenton Academics Cary RailHawks U23's Atlanta Silverbacks U23's Panama City Pirates Carolina Dynamo Nashville Metros Palm Beach Pumas* (-4) Western Conference Northwest Division Tacoma Tide Vancouver Whitecaps Residency Yakima Reds BYU Cougars	31 28 27 24 22 21 18 11 Pts 35 34 29 -1 Pts 34 34 34 34 32 824	16 16 16 16 16 16 16 16 16 16 16 16 16 1	8 8 7 7 6 5 3 W 11 10 9 9 7 7 3 1 W 11 11 19 9 7	45687811 L3256671315 L4466	1 4 3 3 1 3 3 2 T 2 4 2 1 3 2 0 0 0 0 0 0 0 0 0 0 0 0 0 0 0 0 0 0	33 22 26 20 17 18 17 GF 38 37 40 38 35 35 12 9 GF 46 34 31 21	11 15 20 23 23 20 28 8 GA 18 13 29 29 20 31 42 62 GA 23 145 25 25 26 27 27 27 27 27 27 27 27 27 27 27 27 27
Mid South Division Austin Azlex U23s Laredo Heat El Paso Patriots Mississippi Brilla Baton Rouge Capitals DFW Tornados New Orieans Shell Shockers Houston Leones Southeast Division Central Florida Kraze Bradenton Academics Cary Raill-Hawks U23's Atlanta Silverbacks U23's Atlanta Silverbacks U23's Panama City Pirates Carolina Dynamo Nashville Metros Palm Beach Pumas* (-4) Western Conference Morthwest Division Tacoma Tide Vancouver Whitecaps Residency Yakima Reds BYU Cougars Ogden Outlaws Abhotsford Mariners	31 28 27 24 22 21 18 11 Pts 35 34 29 28 24 23 9 -1 Pts 34 28 24 28 28 21 28 28 28 28 28 28 28 28 28 28 28 28 28	16 16 16 16 16 16 16 16 16 16 16 16 16 1	8 8 7 7 6 5 3 W 11 10 9 9 7 7 3 1 W 11 11 19 9 7	45687811 L3256671315 L446688	1 4 3 3 1 3 3 2 T 2 4 2 1 3 2 0 0 0 0 0 0 0 0 0 0 0 0 0 0 0 0 0 0	33 22 26 20 17 18 17 40 38 35 35 12 9 GF 46 34 31 31 18	11 15 20 23 23 20 28 8 GA 18 13 29 29 20 31 42 62 GA 23 145 25 25 26 27 27 27 27 27 27 27 27 27 27 27 27 27
Mid South Division Austin Azlex U23s Laredo Heat El Paso Patriots Mississippi Brilla Baton Rouge Capitals DFW Tornados New Orieans Shell Shockers Houston Leones Southeast Division Central Florida Kraze Bradenton Academics Cary Raill-Hawks U23's Atlanta Silverbacks U23's Atlanta Silverbacks U23's Panama City Pirates Carolina Dynamo Nashville Metros Palm Beach Pumas* (-4) Western Conference Morthwest Division Tacoma Tide Vancouver Whitecaps Residency Yakima Reds BYU Cougars Ogden Outlaws Abhotsford Mariners	31 28 27 24 22 21 18 11 11 Pts 34 29 28 24 23 9 -1 Pts 34 28 24 20 18 18 21 21 21 21 21 21 21 21 21 21 21 21 21	16 16 16 16 16 16 16 16 16 16 16 16 16 1	8 8 7 7 6 5 3 W 11 10 9 9 7 7 3 1 W 11 11 19 9 7	4 5 6 8 7 8 11 L 3 2 5 6 6 7 13 15 L 4 4 6 6 8 8 8	1 4 3 3 1 3 3 2 T 2 4 2 1 3 2 0 0 0 0 0 0 0 0 0 0 0 0 0 0 0 0 0 0	33 22 26 20 17 18 17 40 38 35 12 9 GF 46 34 31 21 18 21 18	11 15 20 23 23 20 28 8 GA 18 13 29 29 20 31 42 62 GA 23 145 25 25 26 27 27 27 27 27 27 27 27 27 27 27 27 27
Mid South Division Austin Azlex U23s Laredo Heat El Paso Patrioto Mississippi Brilia Baton Rouge Capitals DFW Tornados New Orleans Shell Shockers Houston Leones Southeast Division Central Florida Kraze Bradenton Academics Cary RailHawks U23's Atlanta Silverbacks U23's Atlanta Silverbacks U23's Panama City Pirates Carolina Dynamo Nashville Metros Palm Beach Pumas' (-4) Western Conference Northwest Division Tacoma Tide Vancouver Whitecaps Residency Yakima Reds BYU Cougars Ogden Outlaws Abbotsford Mariners Cascade Surge Spokane Spiders	31 28 27 24 22 21 18 11 Pts 35 34 29 28 24 23 9 -1 Pts 34 34 34 28 24 21 21 21 21 21 21 21 21 21 21 21 21 21	16 16 16 16 16 16 16 16 16 16 16 16 16 1	8 8 7 7 6 5 3 W 11 10 9 9 7 7 3 1 W 11 11 9 7 6 5 3 3	4 5 6 8 7 8 11 L 3 2 5 6 6 7 13 5 L 4 4 6 6 8 8 8 11	1 4 3 3 1 3 3 2 7 2 4 2 1 3 2 0 0 0 0 0 0 0 0 0 0 0 0 0 0 0 0 0 0	33 22 26 20 17 18 17 40 38 35 12 9 GF 46 34 31 21 18 26 17 20	11 15 20 23 23 20 28 38 GA 18 13 29 20 31 42 62 GA 23 145 20 21 32 33 42 42 42 42 42 42 43 44 44 44 45 46 46 46 46 46 46 46 46 46 46 46 46 46
Mid South Division Austin Azlex U23s Laredo Heat El Paso Partote Mississippi Brilla Baton Rouge Capitals DFW Tornados New Orleans Shell Shockers Houston Leones Southeast Division Central Florida Kraze Bradenton Academics Cary RailHawks U23's Atlanta Silverbacks U23's Atlanta Silverbacks U23's Panama City Pirates Carolina Dynamo Nashville Metros Palm Beach Pumas' (-4) Western Conference Northwest Division Tacoma Tide Vancouver Whitecaps Residency Yakima Reds SYU Cougars Ogden Outlaws Abbotsford Mariners Cascade Surge Spokane Spiders Southwest Division San Fernando Valley Quakes	31 28 27 24 22 21 18 11 Pts 35 34 29 28 24 23 9 -1 Pts 34 28 24 24 25 26 27 27 28 28 29 20 20 21 21 21 21 21 21 21 21 21 21 21 21 21	16 16 16 16 16 16 16 16 16 16 16 16 16 1	8 8 7 7 6 5 3 W 11 10 9 9 7 7 3 1 W 11 11 9 7 6 5 3 3 W 8	4 5 6 8 7 8 11 L 3 2 5 6 6 7 13 15 L 4 4 6 6 8 8 8 11 L 2	1 4 3 3 1 3 3 2 7 2 4 2 1 3 2 0 0 0 0 0 0 0 0 0 0 0 0 0 0 0 0 0 0	33 22 26 20 17 18 17 40 38 37 40 38 35 35 12 9 GF 46 34 31 21 18 26 17 20 20 20 20 20 20 20 20 20 20 20 20 20	11 15 20 23 23 20 28 38 GA 18 13 29 29 20 31 42 62 GA 23 34 24 25 20 34 34 42 43 43 44 45 46 46 46 46 46 46 46 46 46 46 46 46 46
Mid South Division Austin Aztex U33s Laredo Heat Laredo Heat El Paso Patricis Mississippi Brilla Baton Rouge Capitals DFW Tornados New Orleans Shell Shockers Houston Leones Southeast Division Central Florida Kraze Bradenton Academics Cary Raill+alwis U23's Atlanta Silverbacks U23's Atlanta Silverbacks U23's Allanta Silverbacks U23's Panama Cly Pirates Carolina Dynamo Nashville Metros Palm Beach Purnas' (-4) Western Conference Northwest Division Tacoma Tide Vancouver Whitecaps Residency Yakima Reds BYU Cougars Ogden Outlaws Abbotsford Mariners Cascade Surge Spokane Spiders Southwest Division San Fernando Valley Quakes Fresso Fileso	31 28 27 24 22 21 18 11 Pts 35 28 24 22 39 -1 Pts 34 34 24 20 18 11 Pts 35 34 28 29 28 24 20 11 20 20 11 20 20 20 20 20 20 20 20 20 20 20 20 20	16 16 16 16 16 16 16 16 16 16 16 16 16 1	8 8 7 7 6 5 3 W 11 10 9 9 7 7 3 1 W 11 11 9 7 6 5 3 3 W 8 9	4 5 6 8 7 8 11 L 3 2 5 6 6 7 13 15 L 4 4 6 6 8 8 8 11 L 2	1 4 3 3 1 3 3 2 7 2 4 2 1 3 2 0 0 0 0 0 0 0 0 0 0 0 0 0 0 0 0 0 0	33 22 26 20 17 18 17 40 38 37 40 38 35 35 12 9 GF 46 34 31 21 18 26 17 20 20 20 20 20 20 20 20 20 20 20 20 20	11 15 20 23 23 20 20 28 38 GA 18 29 29 20 31 42 20 21 42 22 31 42 25 43 43 43 43 44 45 45 46 46 46 46 46 46 46 46 46 46 46 46 46
Mid South Division Austin Aztex U33s Laredo Heat El Paso Patriots Mississippi Brilla Baton Rouge Capitals DFW Tornados New Orleans Shell Shockers Houston Leones Southeast Division Central Florida Kraze Bradenton Academics Cary Raill+alwis U23's Atlanta Silverbacks U23's Atlanta Silverbacks U23's Atlanta Silverbacks U23's Panama Cly Pirates Carolina Dynamo Nashville Metros Palm Beach Purnas' (-4) Western Conference Northwest Division Tacoma Tide Vancouver Whiteyask BYU Cougars Ogden Outlaws Abbotsford Mariners Cascade Surge Spokane Spiders Southwest Division San Fernando Valley Quakes Fresso Fuego Ventura County Fusion San Fernando Valley Quakes Fresso Fuego Ventura County Fusion San Fernandos Seals	31 28 27 24 22 21 18 11 Pts 35 34 29 28 24 23 9 -1 Pts 34 28 24 20 18 11 11 Pts 30 10 10 10 10 10 10 10 10 10 10 10 10 10	16 16 16 16 16 16 16 16 16 16 16 16 16 1	8 8 7 7 6 5 3 W 11 10 9 9 7 7 3 1 W 11 11 9 7 6 5 3 3 W 8 9 8	4 5 6 8 7 8 11 L 3 2 5 6 6 7 13 15 L 4 4 6 6 8 8 8 11 L 2	1 4 3 3 1 3 3 2 7 2 4 2 1 3 2 0 0 0 0 0 0 0 0 0 0 0 0 0 0 0 0 0 0	33 226 200 17 18 38 37 40 38 35 31 29 GF 46 43 41 21 82 66 17 20 GF 32 32 32 32 32 42 42 42 42 42 42 42 42 42 42 42 42 42	11 15 20 23 23 22 20 28 38 13 29 20 31 42 62 23 31 42 25 20 21 31 32 31 42 42 31 42 42 31 42 42 43 44 44 44 44 44 44 44 44 44 44 44 44
Mid South Division Austin Azlex U23s Laredo Heat El Paso Patriots Mississippi Brilla Baton Rouge Capitals DFW Tornados New Orleans Shell Shockers Houston Leones Southeast Division Central Florida Kraze Bradenton Academics Cary RailHawks U23's Atlanta Silverbacks U23's Atlanta Silverbacks U23's Panama City Pirates Carolina Dynamo Nashville Metros Palm Beach Pumas' (-4) Western Conference Northwest Division Tacoma Tide Vancouver Whitecaps Residency Yakima Reds BYU Cougars Ogden Outlaws Abbotsford Mariners Cascade Surge Spokane Spiders Southwest Division San Fernando Valley Quakes Fresno Fuego Ventura County Fusion San Fernando Valley Quakes Fresno Fuego Ventura County Fusion San Fernando Valley Quakes Fresno Fuego Ventura County Fusion San Fernando Valley Quakes Fresno Fuego Ventura County Fusion San Fernando Valley Ouakes Fresnos	31 28 27 24 22 11 18 11 Pts 35 34 22 28 24 23 9 -1 Pts 30 18 11 Pts 30 11 11 Pts 30 11 11 11 11 11 11 11 11 11 11 11 11 11	16 16 16 16 16 16 16 16 16 16 16 16 16 1	8 8 7 7 6 5 3 W 11 10 9 9 7 7 3 1 W 11 11 9 7 6 5 3 3 W 8 9 8 8 7	45687811 L3256671315 L4466888811 L255556	1 4 3 3 1 3 3 2 T 2 4 2 1 3 2 0 0 T 1 1 1 3 2 3 5 2 T 6 2 3 3 3	33 226 200 17 18 17 GF 38 340 38 35 512 9 GF 46 34 11 21 18 26 27 20 40 40 40 40 40 40 40 40 40 40 40 40 40	11 15 20 23 23 22 28 8 GA 13 29 29 20 31 42 62 GA 23 34 35 42 42 42 42 42 42 42 42 42 42 42 42 42
Mid South Division Austin Aztav U33s Laredo Heat Mississippi Brilla Bation Rouge Capitals DFW Tornados New Orleans Shell Shockers Houston Leones Southeast Division Central Florida Kraze Bradenton Academics Cary RailHawks U23's Atlanta Silverbacks U23's Atlanta Silverbacks U23's Atlanta Silverbacks U23's Altanta Silverbacks U23's Panama Cly Pirates Carolina Dynamo Nashville Metros Palm Beach Pumars' (-4) Western Conference Northwest Division Tacoma Tide Vancouver Whitecaps Residency Yakima Reds BYU Cougars Ogden Outlaws Abbotsford Mariners Cascade Surge Spokane Spiders Southwest Division San Farensico Seals San Jose Frogs Ventura County Fusion San Farensico Seals San Jose Frogs Los Angeles I geends	31 28 27 24 22 18 18 1 Pts 33 4 22 8 24 23 9 -1 Pts 34 4 22 18 24 20 18 24 26 27 27 28 29 29 20 20 20 20 20 20 20 20 20 20 20 20 20	16 16 16 16 16 16 16 16 16 16 16 16 16 1	8877653 W 1110997731 W 1111976533 W 8988764	45687811 L3256671315 L4466888811 L255556	1 4 3 3 1 3 3 2 T 2 4 2 1 3 2 0 0 T 1 1 1 3 2 3 5 2 T 6 2 3 3 3 4 7	33 226 200 17 18 17 GF 38 37 40 38 35 35 12 9 GF 46 32 31 21 18 26 27 27 28 28 29 29 29 29 29 29 29 29 29 29 29 29 29	11 15 20 23 23 22 28 8 GA 13 29 29 20 31 42 62 GA 23 34 35 42 42 42 42 42 42 42 42 42 42 42 42 42
Mid South Division Austin Aztav U33s Laredo Heat Mississippi Brilla Bation Rouge Capitals DFW Tornados New Orleans Shell Shockers Houston Leones Southeast Division Central Florida Kraze Bradenton Academics Cary RailHawks U23's Atlanta Silverbacks U23's Atlanta Silverbacks U23's Atlanta Silverbacks U23's Altanta Silverbacks U23's Panama Cly Pirates Carolina Dynamo Nashville Metros Palm Beach Pumars' (-4) Western Conference Northwest Division Tacoma Tide Vancouver Whitecaps Residency Yakima Reds BYU Cougars Ogden Outlaws Abbotsford Mariners Cascade Surge Spokane Spiders Southwest Division San Farensico Seals San Jose Frogs Ventura County Fusion San Farensico Seals San Jose Frogs Los Angeles I geends	31 28 27 24 22 21 18 35 34 29 21 29 -1 21 29 -1 21 21 21 21 21 21 21 21 21 21 21 21 21	16616666	8877653 W 1110997731 W 1111976533 W 8988764	45687811 L3256671315 L4466888811 L255556	1 4 3 3 1 3 3 2 T 2 4 2 1 3 2 0 0 T 1 1 1 3 2 3 5 2 T 6 2 3 3 3 4 7	33 226 200 178 177 408 335 355 29 GF 464 331 218 226 207 209 GF 322 324 216 226 227 227 227 227 227 227 227 227 22	11 15 20 23 23 22 28 8 GA 13 29 29 20 31 42 62 GA 23 34 35 42 42 42 42 42 42 42 42 42 42 42 42 42
Mid South Division Austin Azlex U23s Laredo Heat El Paso Patriots Mississippi Brilla Baton Rouge Capitals DFW Tornados New Orleans Shell Shockers Houston Leones Southeast Division Central Florida Kraze Bradenton Academics Cary RailHawks U23's Atlanta Silverbacks U23's Atlanta Silverbacks U23's Panama City Pirates Carolina Dynamo Nashville Metros Palm Beach Pumas' (-4) Western Conference Northwest Division Tacoma Tide Vancouver Whitecaps Residency Yakima Reds BYU Cougars Ogden Outlaws Abbotsford Mariners Cascade Surge Spokane Spiders Southwest Division San Fernando Valley Quakes Fresno Fuego Ventura County Fusion San Fernando Valley Quakes Fresno Fuego Ventura County Fusion San Fernando Valley Quakes Fresno Fuego Ventura County Fusion San Fernando Valley Quakes Fresno Fuego Ventura County Fusion San Fernando Valley Ouakes Fresnos	31 287 242 221 188 35 34 329 288 224 223 9 -1 Pts 34 28 24 20 184 11 Pts 30 29 27 27 27 27 27 27 27 27 27 27 27 27 27	16616666 GP 166166666 GP 1661666666 GP 16616666666 GP	8877653 W 1110997731 W 111976533 W 8988764532	45687811 L3256677315 L4466888811 L25556658810	1 4 3 3 1 3 3 2 T 2 4 2 1 3 2 0 0 T 1 1 1 3 2 3 5 2 T 6 2 3 3 3	33 226 200 17 18 17 GF 38 37 40 38 35 35 12 9 GF 46 32 31 21 18 26 27 27 28 28 29 29 29 29 29 29 29 29 29 29 29 29 29	11 15 20 23 23 220 28 38 13 29 20 31 42 62 23 43 24 25 43 43 62 27 14 17 17 18 18 18 18 18 18 18 18 18 18 18 18 18

2008 PDL PLAYOFFS

Central Conference

Divisional Rd - July 22-23 Toronto 1 :: 2 Cleveland Colorado 1 :: 3 Thunder Bay Kalamazoo 2 :: 0 Chicago Semfinals - July 26 (Michigan) Cleveland 0 :: 2 Thunder Bay Kalamazoo 3 :: 0T :: 1 Michigan

Final - July 27 Kalamazoo 0 :: 4 Thunder Bay

Western Conference

Semifinals - July 26 (Fresno) Vancouver 3 :: OT :: 1 SFV Fresno 0 :: 3 Tacoma Final - July 27 Vancouver 4 :: 1 Tacoma

Eastern Conference

Semifinals - July 25 (Reading)
Newark 2 :: OT :: 4 Reading
Cape Cod (3) 0 :: PK :: 0 (5) Brooklyn
Final - July 27
Brooklyn 0 :: 1 Reading

Southern Conference

Semifinals - July 25 (C Florida) Laredo 2 :: 1 Central Florida Bradenton 1 :: 2 Austin Final - July 26 Laredo 3 :: 1 Austin

PDL Semifinals

August 2 (Thunder Bay) Vancouver 1 :: 2 Thunder Bay August 2 (Laredo) Reading 0 :: 2 Laredo

PDL Championship

August 9 (Laredo) Thunder Bay (4) 1 :: PK :: 1 (1) Laredo



Central Conference								
Great Lakes Division	Pts	GP	W	<u>L</u>	Ť	GF	GA	
Michigan Bucks Chicago Fire Premier	36 28	16 16	8	4	3	48 23	15 17	
West Michigan Edge	23	16	6	5	5	21	24	
Toronto Lynx	22	16	6	6	4	25	21	
Indiana Invaders	17	16	5	9	2	19	31 35	
Cleveland Internationals	16	16		10	1	22	35	
Fort Wayne Fever	13	16	4	11	1	21	38	
Heartland Division Thunder Bay Chill	9ts 33	GP 16	W	3	T	GF 35	GA 17	
St. Louis Lions	30	16	10	6	ŏ	39	24	
Kansas City Brass	29	16	8		5	26	28	
Des Moines Menace	25	16	8 7	3 7 5	1	41	24	
Colorado Rapids U-23	25	16			4	37	22	
Springfield Demize (-1) Sioux Falls SpitFire	12 11	16 16	4	11 11	1	16 15	44 41	
	- ' '	10	J		_	10	41	
Eastern Conference	Pts	GP	w		-	GF	GA	
Mid Atlantic Division Hampton Roads Piranhas	44	16	14	0	<u>T</u>	42		
Ocean City Barons	31	16	9	3	4	33	20	
Virginia Legacy	31 29	16	9 7	5	4	33 28	20	
Reading Rage	25	16	7	5	4	30	29	
Fredericksburg Gunners	23 19	16	7	7 7	2	31 23	22	
Richmond Kickers Future Delaware Dynasty	19	16 16	5	11	4	20	25 35	
Northern Virginia Royals	11	16	3	11	2	15	48	
West Virginia Chaos (-1)	10	16	7 5 3 3	11	2 2 T	20	37	
Northeast Division	Pts	GP	W	L		GF	GA	
Cape Cod Crusaders	33 30	16	9	1	6 3 5	35 31	15	
Brooklyn Knights	30	16	9 7	4	3	31 34	24	
Westchester Flames Long Island Rough Riders	26 24	16 16	4	4 6	2	26	17 22	
Albany Admirals	23	16	7 7	7	3	20	27	
Vermont Voltage	15	16	4	9	3	20	43	
Ottawa Fury	14	16	3	8	5	17	21	
Rhode Island Stingrays	13	16	4	11	1	19	33	
Southern Conference								
Mid South Division	Pts	GP	W	ř	Ţ	GF	<u>GA</u>	
Laredo Heat El Paso Patriots	34 26	16 16	10	6	4	29 19	12 17	
DFW Tornados	24	16	8 7	6	3	22	24	
Mississippi Brilla	23	16	6	5	3 5	30	21	
New Orleans Shell Shockers	20	16	5	6	5 4	28	22	
Baton Rouge Capitals	19	16	5 5 3	7		20	32 31	
Austin Lightning	10	16	3	12	1	13	31	
South Atlantic Division Southeast Division	Pte	GP	w		т	GF	GA	
Carolina Dynamo	Pts 35	16	11	3	<u>T</u>	41	14	
Central Florida Kraze	34 34 28	16	11	4	1	47	21	
Atlanta Silverbacks U23's	34	16	10	2	4	32 39	14	
Bradenton Academics	28	16	8	4	4	39	19	
Cary RailHawks U23's Palm Beach Pumas (-2)	24 11	16 15	7 4	6 10	3	22 20	17	
Nashville Metros	9	16	2	11	3	12	36 32	
Cocoa Expos	2	15	ō	13	3	1	63	
Western Conference								
Northwest Division	Pts	GP	w	L	т	GF	GA	
BYU Cougars	41 32	16	13 10	1	<u>T</u>	37 36	14	
Tacoma Tide	32	16		4	2	36	23	
Abbotsford Rangers	22	16	6	6	4	38 23	23	
Ogden Outlaws	21 18	16 16	6	7 10	0	23	22 49	
Spokane Spiders Yakima Reds	12	16	6	10	3	21	35	
Cascade Surge	11	16	3	11	3 2 T	17	38	
Southwest Division	Dto	GP	Ŵ	Ĺ	Ŧ	GF	ĞĂ	
Fresno Fuego	32	16	10	4	2	41	28	
San Fernando Valley Quakes San Jose Frogs	32 32 31	16	9	2	5 1	33 24	16	
San Jose Frogs		16	10			24	16	
ventura County Fusion	30 23	16 16	9	4 5	3 5 2	27 23	19 25	
Los Angeles Storm San Francisco Seals	20	16	6	8	2	18	23	
Southern California Seahorses	20	16	5	6	5	26	24	
Bakersfield Brigade	18	16	6	10	0	22	29 27	
Orange County Blue Star	13	16	3	9	4	18		
Lancaster Rattlers	7	16	2	13	1	23	48	

2007 PDL PLAYOFFS

Central Conference

Semifinals - July 27 (Michigan) Chicago 3 :: 1 Thunder Bay St Louis 1 :: 4 Michigan Final - July 28 Chicago 0 :: 3 Michigan

Western Conference

Semifinals - July 27 (Fresno) San Fernando Valley 0 :: 2 BYU
Tacoma 1 :: OT :: 4 Fresno
Final - July 28 Fresno 3 :: 0 BYU

Eastern Conference Semifinals - July 27 (Ocean City) Brooklyn (6) 1 :: PK :: 1 (5) Hampton Roads Ocean City 0 :: 5 Cape Cod

Final - July 28 Brooklyn 1 :: 0 Cape Cod

Southern Conference

Semifinals - July 27 (Laredo) El Paso 0 :: 1 Carolina Central Florida 0 :: 3 Laredo Final - July 28 Laredo 2 :: 1 Carolina

PDL Semifinals

August 6 Brooklyn (4) 1 :: PK :: 1 (5) Michigan Fresno 0 :: 1 Laredo

PDL Championship

August 11 Michigan (3) 0 :: PK :: 0 (4) Laredo



Central Conference	D 4-				_	٥-	•
Great Lakes Division Chicago Fire Premier	Pts 42	<u>GP</u> 16	W	2	T	GF 41	<u>GA</u> 15
Michigan Bucks	30	16	9	4	3	38	21
Indiana Invaders	28	16	8	4	4	31	26
Kalamazoo Kingdom	22	16	6	6	4	23	26
West Michigan Edge	21	16	6	7	3 5 3	23	29
Fort Wayne Fever	8	16	1	10	5	18	33
Cleveland Internationals	6	16	1	12		14	45
Heartland Division Boulder Rapids Reserve	Pts 42	GP 16	W 14	2	<u>T</u>	GF 42	GA 14
Des Moines Menace	42 32	16	10	4	0	41	25
Kansas City Brass	28	16	8	4	4	23	17
St. Louis Lions	27	16		3	6	25 21	18
Sioux Falls SpitFire	15	16	4		3	21	30
Colorado Springs Blizzard	12	16	3	10	3	20	36 36
Thunder Bay Chill	9	16	2	11	3	21	36
Eastern Conference	ъ.				-	~-	••
Mid Atlantic Division Virginia Beach Submariners	9ts 31	GP 16	10	5	<u>T</u>	GF 36	GA 19
Virginia Deach Submanners	28	16	8		4		20
Virginia Legacy West Virginia Chaos	21	16	6	4 7	3	31 26	33
Northern Virginia Royals	18	16	6	10	ō	21	41
Richmond Kickers Future	15	16	4	9	3	23	31
New England Division	Pts	GP	w	Ļ	Ţ	GF	GA
Cape Cod Crusaders	44	16	14	0	2	39	10
Ottawa Fury Rhode Island Stingrays	24 20	16 16	7 6	6 8	3 2 3	25 33	24 29
Albany Admirals	15	16	4	9	3	12	24
Vermont Voltage	13	16	3	9	4	16	36
Northeast Division	Pts	ĠP	w	Ĺ	Ť	ĠĚ	ĞĂ
Westchester Flames	31 24	16	10	5	1	37	27
Ocean City Barons	24	16	6	4	6 2	31 21	20
Reading Rage	20	16	6	8	2	21 26	32 36
Delaware Dynasty	17 14	16 16	5 4	10	2	26	36 29
Brooklyn Knights	14	10	4	10	2	21	29
Southern Conference	Dte	GD	۱۸/		т	GE	G۸
Mid South Division	Pts 42	GP	W	<u>L</u>	T	GF 38	GA
	42 25	GP 16 16	W 14 8	L 2 7	0	GF 38 25	19 21
Mid South Division Laredo Heat DFW Tornados El Paso Patriots	42 25 23	16 16 16	14 8 7	7	0 1 2	38 25 28	19 21 18
Mid South Division Laredo Heat DFW Tornados El Paso Patriots New Orleans Shell Shockers	42 25 23 13	16 16 16 16	14 8 7 4	7 11	0 1 2 1	38 25 28 22	19 21 18 33
Mid South Division Laredo Heat DFW Tornados El Paso Patriots New Orleans Shell Shockers Austin Lightning	42 25 23 13 11	16 16 16 16 16	14 8 7 4 3	7 11 11	0 1 2 1 2	38 25 28 22 19	19 21 18 33 45
Mid South Division Laredo Heat DFW Tornados EI Paso Patriots New Orleans Shell Shockers Austin Lightning South Atlantic Division	42 25 23 13 11 Pts	16 16 16 16 GP	14 8 7 4 3 W	7 11 11 L	0 1 2 1 2	38 25 28 22 19 GF	19 21 18 33 45 GA
Mid South Division Laredo Heat DFW Tornados EI Paso Patriots New Orleans Shell Shockers Austin Lightning South Atlantic Division Carolina Dynamo	42 25 23 13 11 Pts	16 16 16 16 GP	14 8 7 4 3 W	7 11 11 L	0 1 2 1 2 T	38 25 28 22 19 GF 41	19 21 18 33 45 GA 12
Mid South Division Laredo Heat DFW Tornados El Paso Patriots New Orleans Shell Shockers Austin Lightning South Atlantic Division Carolina Dynamo Augusta Fireball	42 25 23 13 11 Pts 44 31	16 16 16 16 GP 16	14 8 7 4 3 W 14 9	7 11 11 L 0 3	0 1 2 1 2 T 2 4 4	38 25 28 22 19 GF 41 31	19 21 18 33 45 GA 12 18
Mid South Division Laredo Heat DFW Tornados El Paso Patriots New Orleans Shell Shockers Austin Lightning South Atlantic Division Carolina Dynamo Augusta Fireball Atlanta Silverbacks U23's Raleigh Elite	42 25 23 13 11 Pts 44 31 22 17	16 16 16 16 GP 16 16 16	14 7 4 3 W 14 9 6	7 11 11 L 0 3 6 7	0 1 2 1 2 T 2 4 4	38 25 28 22 19 GF 41 31 27 29	19 21 18 33 45 GA 12 18 27 32
Mid South Division Laredo Heat DFW Tornados El Paso Patriots New Orleans Shell Shockers Austin Lightning South Atlantic Division Carolina Dynamo Augusta Fireball Atlanta Silverbacks U23's Raleigh Elite Nashville Metros	42 25 23 13 11 Pts 44 31 22 17	16 16 16 16 16 16 16 16 16	14 8 7 4 3 W 14 9 6 4 3	7 11 11 L 0 3 6 7 8	0 1 2 1 2 T 2 4 4 5 5	38 25 28 22 19 GF 41 31 27 29 24	19 21 18 33 45 GA 12 18 27 32 35
Mid South Division Laredo Heat DFW Tornados El Paso Patriots New Orleans Shell Shockers Austin Lightning South Atlantic Division Carolina Dynamo Augusta Fireball Atlanta Silverbacks U23's Raleigh Elite Nashville Metros Southeast Division	42 25 23 13 11 Pts 44 31 22 17 14 Pts	16 16 16 16 GP 16 16 16 16 GP	14 8 7 4 3 W 14 9 6 4 3 W	7 11 11 L 0 3 6 7 8 L	0 1 2 1 2 T 2 4 4 5 5	38 25 28 22 19 GF 41 31 27 29 24 GF	19 21 18 33 45 GA 12 18 27 32 35 GA
Mid South Division Laredo Heat DFW Tornados El Paso Patriots New Orleans Shell Shockers Austin Lightning South Atlantic Division Carolina Dynamo Augusta Fireball Atlanta Silverbacks U23's Raleigh Elite Nashville Metros Southeast Division Bradenton Academics	42 25 23 13 11 Pts 44 31 22 17 14 Pts	16 16 16 16 16 16 16 16 16 16 16 16	14 8 7 4 3 W 14 9 6 4 3 W	7 11 11 L 0 3 6 7 8 L	0 1 2 1 2 T 2 4 4 5 5	38 25 28 22 19 GF 41 31 27 29 24 GF	19 21 18 33 45 GA 12 18 27 32 35 GA 28
Mid South Division Laredo Heat DFW Tornados El Paso Patriots New Orleans Shell Shockers Austin Lightning South Atlantic Division Carolina Dynamo Augusta Fireball Atlantia Silverbacks U23's Raleigh Elite Nashville Metros Southeast Division Bradenton Academics Central Florida Kraze	42 25 23 13 11 Pts 44 31 22 17 14 Pts 34 23	16 16 16 16 16 16 16 16 16 GP 16 16 16	14 8 7 4 3 W 14 9 6 4 3 W 11 7	7 11 11 0 3 6 7 8 4 7	0 1 2 1 2 T 2 4 4 5 5 T 1 2	38 25 28 22 19 GF 41 31 27 29 24 GF 44 24	19 21 18 33 45 GA 12 18 27 32 35 GA 28
Mid South Division Laredo Heat DFW Tornados El Paso Patriots New Orleans Shell Shockers Austin Lightning South Atlantic Division Carolina Dynamo Augusta Fireball Atlanta Silverbacks U23's Raleigh Elite Nashville Metros Southeast Division Bradenton Academics Central Florida Kraze Palm Beach Pumas	42 25 23 13 11 Pts 44 31 22 17 14 Pts 34 23 20	16 16 16 16 16 16 16 16 16 16 16 16 16	14 8 7 4 3 W 14 9 6 4 3 W 11 7	7 11 11 0 3 6 7 8 4 7 8 6	0 1 2 1 2 T 2 4 4 5 5 T 1 2	38 25 28 22 19 GF 41 31 27 29 24 GF 44 24 26 39	19 21 18 33 45 GA 12 18 27 32 35 GA 28
Mid South Division Laredo Heat DFW Tornados El Paso Patriots New Orleans Shell Shockers Austin Lightning South Atlantic Division Carolina Dynamo Augusta Fireball Atlantia Silverbacks U23's Raleigh Elite Nashville Metros Southeast Division Bradenton Academics Central Florida Kraze	42 25 23 13 11 Pts 44 31 22 17 14 Pts 34 23	16 16 16 16 16 16 16 16 16 GP 16 16 16	14 8 7 4 3 W 14 9 6 4 3 W	7 11 11 L 0 3 6 7 8 L	0 1 2 1 2 T 2 4 4 5 5	38 25 28 22 19 GF 41 31 27 29 24 GF 44 24	19 21 18 33 45 GA 12 18 27 32 35 GA 28
Mid South Division Laredo Heat DFW Tornados El Paso Patriots New Orleans Shell Shockers Austin Lightning South Atlantic Division Carolina Dynamo Augusta Fireball Atlanta Silverbacks U23's Raleigh Elite Nashville Metros Southeast Division Bradenton Academics Central Florida Kraze Palm Beach Pumas Cocoa Expos Ajax Orlando Prospects	42 25 23 13 11 Pts 44 31 22 17 14 Pts 34 23 20 20	16 16 16 16 16 16 16 16 16 16 16 16 16 1	14 8 7 4 3 W 14 9 6 4 3 W 11 7	7 11 11 0 3 6 7 8 4 7 8 6	0 1 2 1 2 T 2 4 4 5 5 T 1 2	38 25 28 22 19 GF 41 31 27 29 24 GF 44 24 26 39	19 21 18 33 45 GA 12 18 27 32 35 GA 28
Mid South Division Laredo Heat DFW Tornados El Paso Patriots New Orleans Shell Shockers Austin Lightning South Atlantic Division Carolina Dynamo Augusta Fireball Atlanta Silverbacks U23's Raleigh Elite Nashville Metros Southeast Division Bradenton Academics Central Florida Kraze Palm Beach Pumas Cocoa Expos Ajax Orlando Prospects Western Conference Northwest Division	42 25 23 13 11 Pts 44 31 22 17 14 Pts 34 23 20 20 8	16 16 16 16 16 16 16 16 16 16 16 16 16 1	14 8 7 4 3 W 14 9 6 4 3 W 11 7	7 11 11 0 3 6 7 8 4 7 8 6	0 1 2 1 2 T 2 4 4 5 5 T 1 2	38 25 28 22 19 GF 41 31 27 29 24 GF 44 24 26 39	19 21 18 33 45 GA 12 18 27 32 35 GA 28 28 37 35 38
Mid South Division Laredo Heat DFW Tornados El Paso Patriots New Orleans Shell Shockers Austin Lightning South Atlantic Division Carolina Dynamo Augusta Fireball Atlanta Silverbacks U23's Raleigh Elite Nashville Metros Southeast Division Bradenton Academics Central Florida Kraze Palm Beach Pumas Cocoa Expos Ajax Orlando Prospects Western Conference Northwest Division	42 25 23 13 11 Pts 44 31 22 17 14 Pts 34 23 20 20 8	16 16 16 16 16 16 16 16 16 16 16 16 16 1	14 7 4 3 W 14 9 6 4 3 W 11 7 6 5 2 W 9	7 11 11 11 0 3 6 7 8 4 7 8 6 12	0 1 2 1 2 7 2 4 4 5 5 7 1 2 2 5 2 7	38 25 28 22 19 GF 41 31 27 29 24 GF 44 26 39 22 GF 31	19 21 18 33 45 GA 12 18 27 32 35 GA 28 28 37 35 38 GA
Mid South Division Laredo Heat DFW Tornados El Paso Patriots New Orleans Shell Shockers Austin Lightning South Atlantic Division Carolina Dynamo Augusta Fireball Atlanta Silverbacks U23's Raleigh Elite Nashville Metros Southeast Division Bradenton Academics Central Florida Kraze Palm Beach Pumas Cocoa Expos Ajax Orlando Prospects Western Conference Northwest Division Abbotsford Rangers BYU Cougars	42 255 23 13 11 Pts 44 31 22 17 14 Pts 34 23 20 20 8 Pts	16 16 16 16 16 16 16 16 16 16 16 16 16 1	14 7 4 3 W 14 9 6 4 3 W 11 7 6 5 2 W 9	7 11 11 11 0 3 6 7 8 4 7 8 6 12	0 1 2 1 2 T 2 4 4 5 5 5 T 1 2 2 5 2 5 2 1 3 1 3 1 3 1 3 1 3 1 3 1 3 1 3 1 3 1	38 25 28 22 19 GF 41 31 27 29 44 GF 44 26 39 22 GF 39 22	19 21 18 33 45 GA 12 18 27 32 35 GA 28 37 35 38 GA
Mid South Division Laredo Heat DFW Tornados El Paso Patriots New Orleans Shell Shockers Austin Lightning South Atlantic Division Carolina Dynamo Augusta Fireball Atlanta Silverbacks U23's Raleigh Elite Nashville Metros Southeast Division Bradenton Academics Central Florida Kraze Palm Beach Pumas Cocoa Expos Ajax Orlando Prospects Western Conference Northwest Division Brodenton Abotosford Rangers BYU Cougars Yakima Reds	42 25 23 13 11 Pts 44 31 22 17 14 Pts 34 23 20 8 Pts 30 28	16 16 16 16 16 16 16 16 16 16 16 16 16 1	14 7 4 3 W 14 9 6 4 3 W 17 6 5 2 W 9 9 7	7 11 11 0 3 6 7 8 6 4 7 8 6 12 4 6 7	0 1 2 1 2 T 2 4 4 5 5 5 T 1 2 2 5 2 2 5 2 2 5 2 2 5 2 5 2 5 2 5 2	38 25 28 21 19 GF 41 31 27 29 24 26 39 22 GF 31 22 22 28	19 21 18 33 45 GA 12 18 27 32 35 GA 28 28 37 35 38 GA 17 15 24
Mid South Division Laredo Heat DFW Tornados El Paso Patriots New Orleans Shell Shockers Austin Lightning South Atlantic Division Carolina Dynamo Augusta Fireball Atlanta Silverbacks U23's Raleigh Elite Nashville Metros Southeast Division Bradenton Academics Central Florida Kraze Palm Beach Pumas Cocoa Expos Ajax Orlando Prospects Western Conference Northwest Division Abbotsford Rangers BYU Cougars Yakima Reds Ogden Outlaws	42 25 23 13 11 Pts 44 31 22 17 14 Pts 34 23 20 20 8 Pts	16 16 16 GP 16 16 16 GP 16 16 16 16 16 16 16 16 16 16 16 16 16	14 7 4 3 W 11 7 6 5 2 W 9 9 7 5	7 11 11 0 3 6 7 8 4 7 8 6 12 L	0 1 2 1 2 1 2 4 4 5 5 5 T 1 2 2 2 5 2 2 2 2 2 2 2 2 2 2 2 2 2 2 2	38 25 28 22 19 GF 41 31 27 29 24 GF 44 24 26 39 22 GF 31 22 22 22 22 22 24 26 26 27 27 28 29 20 20 20 20 20 20 20 20 20 20 20 20 20	19 21 18 33 45 GA 12 12 18 27 32 35 GA 28 28 28 37 35 35 GA 17 15 24 24 25
Mid South Division Laredo Heat DFW Tornados El Paso Patriots New Orleans Shell Shockers Austin Lightning South Atlantic Division Carolina Dynamo Augusta Fireball Atlanta Silverbacks U23's Raleigh Elite Nashville Metros Southeast Division Bradenton Academics Central Florida Kraze Palm Beach Pumas Cocoa Expos Ajax Orlando Prospects Western Conference Northwest Division Abbotsford Rangers BYU Cougars Yakima Reds Ogden Outlaws Tacoma FC	42 25 23 13 11 Pts 44 31 22 17 14 23 20 20 8 Pts 34 23 20 20 8	16 16 16 GP 16 16 16 16 GP 16 16 16 16 16 16 16 16 16 16 16 16 16	14 7 4 3 W 11 7 6 5 2 W 9 9 7 5 4	7 11 11 0 3 6 7 8 4 7 8 6 12 4 6 7 9 8	0 1 2 1 2 1 2 4 4 5 5 5 T 1 2 2 2 4 4 5 5 2 2 4 4 5 2 5 2 4 4 5 2 5 2	38 25 28 22 19 GF 41 31 27 29 24 GF 44 26 39 22 28 31 22 28 21 21	19 21 18 33 45 GA 12 18 27 32 35 GA 28 28 37 35 35 45 47 15 47 47 47 47 47 47 47 47 47 47 47 47 47
Mid South Division Laredo Heat DFW Tornados El Paso Patriots New Orleans Shell Shockers Austin Lightning South Atlantic Division Carolina Dynamo Augusta Fireball Atlanta Silverbacks U23's Raleigh Elite Nashville Metros Southeast Division Bradenton Academics Central Florida Kraze Palm Beach Pumas Cocoa Expos Ajax Orlando Prospects Western Conference Northwest Division Abbotsford Rangers BYU Cougars Yakima Reds Ogden Outlaws Tacoma FC Cascade Surge	42 25 33 13 11 22 17 14 44 31 22 20 20 8 Pts 34 23 32 30 28 8 23 17 16 16 16 16 16 16 16 17 16 16 17 16 16 16 16 16 16 16 16 16 16 16 16 16	16 16 16 GP 16 16 16 16 16 16 16 16 16 16 16 16 16	14 7 4 3 W 11 9 6 4 3 W 9 7 5 4 3 W 9 7 5 4 3	7 11 11 L 0 3 6 7 8 L 4 7 8 6 12 L 4 6 7 9 8 11	0 1 2 1 2 1 2 4 4 5 5 T 1 2 2 5 2 4 2 4 2 5 7 7 7 7 7 7 7 7 7 7 7 7 7 7 7 7 7 7	38 25 22 19 GF 41 27 29 24 26 GF 31 22 28 21 21 21 41 41 42 46 47 47 47 47 47 47 47 47 47 47 47 47 47	19 21 18 33 45 GA 12 18 27 32 35 GA 28 37 35 38 GA 41 5 41 5 41 5 41 5 41 5 41 5 41 5 41
Mid South Division Laredo Heat DFW Tornados El Paso Patriots New Orleans Shell Shockers Austin Lightning South Atlantic Division Carolina Dynamo Augusta Fireball Atlanta Silverbacks U23's Raleigh Elite Nashville Metros Southeast Division Bradenton Academics Central Florida Kraze Palm Beach Pumas Cocoa Expos Ajax Orlando Prospects Western Conference Northwest Division Abbotsford Rangers BYU Cougars Yakima Reds Ogden Outlaws Tacoma FC Cascade Surge Southwest Division Southern California Seahorses	42 25 33 13 11 22 17 14 44 31 22 20 20 8 Pts 34 23 32 30 28 8 23 17 16 16 16 16 16 16 16 17 16 16 17 16 16 16 16 16 16 16 16 16 16 16 16 16	16 16 16 GP 16 16 16 GP 16 16 16 GP 16 16 16 GP 16 16 16 16 16 16 16 16 16 16 16 16 16	14 8 7 4 3 W 14 9 6 4 3 W 11 7 6 5 2 W 9 9 7 5 4 3 W 13	7 11 11 L 0 3 6 7 8 L 4 7 8 6 12 L 4 6 7 9 8 11 L 3	0 1 2 1 2 1 2 4 4 5 5 T 1 2 2 5 2 4 2 2 4 2 5 7 7 7 7 7 7 7 7 7 7 7 7 7 7 7 7 7 7	38 25 22 19 GF 41 27 29 24 26 GF 31 22 28 21 21 21 41 41 42 46 47 47 47 47 47 47 47 47 47 47 47 47 47	19 21 18 33 45 GA 12 18 27 32 32 33 5 GA 28 28 37 15 24 25 26 44 GA 9
Mid South Division Laredo Heat DFW Tornados El Paso Patriots New Orleans Shell Shockers Austin Lightning South Atlantic Division Carolina Dynamo Augusta Fireball Atlanta Silverbacks U23's Raleigh Elite Nashville Metros Southeast Division Bradenton Academics Central Florida Kraze Palm Beach Pumas Cocoa Expos Ajax Orlando Prospects Western Conference Northwest Division Abbotsford Rangers BYU Cougars Yakima Reds Ogden Outlaws Tacoma FC Cascade Surge Southwest Division Southern California Seahorses	42 25 33 13 11 Pts 44 31 22 23 20 20 8 Pts 8 9 17 16 11 Pts 8 23 30 11 17 17 16 17 17 18 18 19 19 19 19 19 19 19 19 19 19 19 19 19	16 16 GP 16 16 GP 16 16 GP 16 16 GP 16 16 16 GP 16 16 16 16 16 GP 16 16 16 16 GP 16 16 16 GP 16	14 8 7 4 3 W 14 9 6 4 3 W 11 7 6 5 2 W 9 9 7 5 4 3 W 13 10	7 11 11 L 0 3 6 7 8 L 4 7 8 6 12 L 4 6 7 9 8 11 L 3 4	0 1 2 1 2 4 4 5 5 5 T 1 2 2 5 2 5 2 7 1 2 2 4 2 2 4 2 2 4 2 2 4 2 2 4 2 2 4 2 2 4 2 2 4 2 2 4 2 4 2 2 4 2 2 4 2 2 4 2 4 2 2 2 4 2 2 4 2 2 4 2 2 2 2 2 4 2 2 2 2 2 2 2 2 4 2	38 25 28 22 19 GF 41 27 29 24 GF 44 24 26 39 22 28 21 14 GF 31 31 31 31 31 31 31 31 31 31 31 31 31	19 21 18 33 45 GA 28 28 28 28 28 35 GA 25 44 GA 9 9
Mid South Division Laredo Heat DFW Tornados El Paso Patriots New Orleans Shell Shockers Austin Lightning South Atlantic Division Carolina Dynamo Augusta Fireball Atlanta Silverbacks U23's Raleigh Elite Nashville Metros Southeast Division Bradenton Academics Central Florida Kraze Palm Beach Pumas Cocoa Expos Ajax Orlando Prospects Western Conference Northwest Division Abbotsford Rangers BYU Cougars Yakima Reds Ogden Outlaws Tacoma FC Cascade Surge Southwest Division Southern California Seahorses Orange County Blue Star Southern California Seahorses Orange County Blue Star San Fernando Valley Quakes	42 25 33 13 11 Pts 44 31 22 23 20 20 8 Pts 8 9 17 16 11 Pts 8 23 30 11 17 17 16 17 17 18 18 19 19 19 19 19 19 19 19 19 19 19 19 19	16 16 16 GP 16 16 16 GP 16 16 16 16 GP 16 16 16 16 16 16 16 16 16 16 16 16 16	14 8 7 4 3 W 14 9 6 4 3 W 11 7 6 5 2 W 9 9 7 5 4 3 W 13 10 10	7 11 11 L 0 3 6 7 8 L 4 7 8 6 12 L 4 6 7 9 8 11 L 3 4	0 1 2 1 2 1 2 4 4 4 5 5 5 T 1 2 2 2 4 2 2 1 2 2 1 2 1 2 1 2 2 1 2 1	38 25 28 22 19 GF 41 31 27 29 24 GF 39 22 GF 31 21 22 28 21 21 21 21 21 21 21 22 31 31 31 31 31 31 31 31 31 31 31 31 31	19 21 18 33 45 GA 27 32 33 35 GA 28 37 35 38 GA 17 15 24 25 26 44 GA 9 23 28
Mid South Division Laredo Heat DFW Tornados El Paso Patriots New Orleans Shell Shockers Austin Lightning South Atlantic Division Carolina Dynamo Augusta Fireball Atlanta Silverbacks U23's Raleigh Elite Nashville Metros Southeast Division Bradenton Academics Central Florida Kraze Palm Beach Pumas Cocoa Expos Ajax Orlando Prospects Western Conference Northwest Division Brown Congress BYU Cougars Yakima Reds Ogden Outlaws Tacoma FC Cascade Surge Southwest Division Southern California Seahorses Orange County Blue Star San Francisco Seals	42 253 13 11 Pts 44 31 22 20 20 8 Pts 34 23 32 30 20 28 28 23 17 16 11 16 17 18 29 20 20 20 20 21 21 21 21 21 21 21 21 21 21 21 21 21	16 16 16 16 16 16 16 16 16 16 16 16 16 1	14 8 7 4 3 W 14 9 6 4 3 W 11 7 6 5 2 W 9 9 7 5 4 3 W 13 10 10	7 11 11 L 0 3 6 7 8 L 4 7 8 6 12 L 4 6 7 9 8 11 L 3 4	0 1 2 1 2 1 2 4 4 4 5 5 5 T 1 2 2 2 4 2 2 1 2 2 1 2 1 2 1 2 2 1 2 1	38 25 28 22 19 GF 41 31 27 29 24 GF 42 42 26 39 22 GF 31 22 21 21 41 41 42 43 43 43 43 43 43 43 43 43 43 43 43 43	19 21 18 33 45 GA 12 18 27 32 35 GA 28 37 35 28 37 35 26 44 44 GA 28 29 23 22 25 26 46 47 26 47 27 28 28 28 27 28 28 28 28 28 28 28 28 28 28 28 28 28
Mid South Division Laredo Heat DFW Tornados El Paso Patriots New Orleans Shell Shockers Austin Lightning South Atlantic Division Carolina Dynamo Augusta Fireball Atlanta Silverbacks U23's Raleigh Elite Nashville Metros Southeast Division Bradenton Academics Central Florida Kraze Palm Beach Pumas Cocoa Expos Ajax Orlando Prospects Western Conference Northwest Division Abbotsford Rangers BYU Cougars Yakima Reds Ogden Outlaws Tacoma FC Cascade Surge Southwest Division Southern California Seahorses Orange County Blue Star San Fernando Valley Quakes San Francisco Seals Freson Fuego	42 25 33 13 11 Pts 44 31 12 22 17 44 23 34 20 20 8 Pts 30 20 28 8 23 11 11 Pts 22 20 20 20 20 31 21 21 22 23 31 23 24 25 25 25 25 25 25 25 25 25 25 25 25 25	16 16 16 16 16 16 16 16 16 16 16 16 16 1	14 8 7 4 3 W 14 9 6 4 3 W 11 7 6 5 2 W 9 9 7 5 4 3 W 11 10 10 7 7	71111 03678 478612 L 4679811 L 34557	0 1 2 1 2 1 2 4 4 5 5 5 7 1 2 2 5 2 5 2 1 4 2 1 2 1 4 2 1 2 1	38 25 28 22 19 GF 41 31 27 29 24 26 39 22 28 21 14 GF 31 22 28 21 21 21 21 21 21 21 21 21 21 21 21 21	19 21 18 33 45 45 6A 12 12 13 23 25 6A 17 15 24 24 25 26 44 6A 9 9 9 9 9 9 9 9 9 9 9 9 9
Mid South Division Laredo Heat DFW Tornados El Paso Patriots New Orleans Shell Shockers Austin Lightning South Atlantic Division Carolina Dynamo Augusta Fireball Atlanta Silverbacks U23's Raleigh Eilte Nashville Metros Southeast Division Bradenton Academics Central Flordia Kraze Palm Beach Pumas Caco a cpos Ajax Orlando Prospects Western Conference Northwest Division Abbolsford Rangers BYU Cougars Yakima Reds Ogden atlaws PSYU Cougars Yakima Reds Cascade Surge Cascade Surge Southwest Division Southern California Seahorses Orange County Bilue Star San Francisco Seals Fresno Fuego Bakersfield Brigade	42 25 33 13 11 11 22 17 14 44 31 22 20 8 Pts 94 23 32 20 8 Pts 94 17 16 16 17 18 18 19 19 19 19 19 19 19 19 19 19 19 19 19	16 16 16 GP 16 16 16 GP 16 16 16 GP 16 16 16 16 16 16 16 16 16 16 16 16 16	14 8 7 4 3 W 14 9 6 4 3 W 17 6 5 2 W 9 9 7 5 4 3 W 110 10 7 7 7	71111 03678 478612 L 4679811 L 34557	0 1 2 1 2 1 2 4 4 5 5 7 1 2 2 5 2 5 2 1 4 2 1 2 1 2 1 4 2 1 2 1	38 25 28 22 19 41 31 27 29 24 44 24 26 39 22 28 11 44 31 22 28 21 21 43 31 22 24 31 31 31 32 44 33 34 35 36 36 36 37 37 37 37 37 37 37 37 37 37 37 37 37	191 118 333 45 6A 112 118 335 6A 218 27 335 28 28 37 37 15 24 25 26 44 44 9 23 28 28 28 28 28 29 20 20 20 20 20 20 20 20 20 20 20 20 20
Mid South Division Laredo Heat DFW Tornados El Paso Patriots New Orleans Shell Shockers Austin Lightning South Atlantic Division Carolina Dynamo Augusta Fireball Atlanta Silverbacks U23's Raleigh Elite Nashville Metros Southeast Division Bradenton Academics Central Florida Kraze Palm Beach Pumas Cocoa Expos Ajax Orlando Prospects Western Conference Northwest Division Abbotsford Rangers BYU Cougars Yakima Reds Ogden Outlaws Tacoma FC Cascade Surge Southwest Division Southern California Seahorses Orange County Blue Star San Fernando Valley Quakes San Francisco Seals Freson Fuego Bakersfield Brigade Los Angeles Storm	42 23 13 11 Pts 44 41 22 17 14 Pts 34 20 20 8 Pts 30 20 8 Pts 31 11 11 11 12 17 14 14 15 16 16 17 16 17 18 18 18 19 19 19 19 19 19 19 19 19 19	16 16 16 16 16 16 16 16 16 16 16 16 16 1	14 8 7 4 3 W 11 7 6 5 2 W 9 9 7 5 4 3 W 13 10 10 7 7 7 6	71111 L 0 3 6 7 8 L 4 7 8 6 12 L 4 6 7 9 8 11 L 3 4 5 5 7 8 6	0 1 2 1 2 4 4 5 5 5 T 1 2 2 5 2 5 2 1 4 2 1 4 2 1 4 2 1 4 2 1 4 2 1 4 2 1 4 2 1 4 2 1 4 2 1 4 2 1 4 2 1 4 2 1 4 4 2 1 4 1 4	38 25 28 22 19 GF 41 31 27 29 24 26 GF 44 24 26 39 22 28 31 21 21 46 31 31 46 31 46 31 46 46 47 47 48 48 48 48 48 48 48 48 48 48 48 48 48	191 118 33 45 GA 128 27 325 GA 288 237 355 38 GA 175 244 256 44 GA 9 23 282 231 291
Mid South Division Laredo Heat DFW Tornados El Paso Patriots New Orleans Shell Shockers Austin Lightning South Atlantic Division Carolina Dynamo Augusta Fireball Atlanta Silverbacks U23's Raleigh Eilte Nashville Metros Southeast Division Bradenton Academics Central Flordia Kraze Palm Beach Pumas Caco a cpos Ajax Orlando Prospects Western Conference Northwest Division Abbolsford Rangers BYU Cougars Yakima Reds Ogden atlaws PSYU Cougars Yakima Reds Cascade Surge Cascade Surge Southwest Division Southern California Seahorses Orange County Bilue Star San Francisco Seals Fresno Fuego Bakersfield Brigade	42 25 33 13 11 11 22 17 14 44 31 22 20 8 Pts 94 23 32 20 8 Pts 94 17 16 16 17 18 18 19 19 19 19 19 19 19 19 19 19 19 19 19	16 16 16 GP 16 16 16 GP 16 16 16 GP 16 16 16 16 16 16 16 16 16 16 16 16 16	14 8 7 4 3 W 14 9 6 4 3 W 17 6 5 2 W 9 9 7 5 4 3 W 110 10 7 7 7	71111 03678 478612 L 4679811 L 34557	0 1 2 1 2 1 2 4 4 5 5 7 1 2 2 5 2 5 2 1 4 2 1 2 1 2 1 4 2 1 2 1	38 25 28 22 19 41 31 27 29 24 44 24 26 39 22 28 11 44 31 22 28 21 21 43 31 22 24 34 35 35 36 46 37 37 37 37 37 37 37 37 37 37 37 37 37	191 118 333 45 6A 112 118 335 6A 218 27 335 28 28 37 37 15 24 25 26 44 44 9 23 28 28 28 28 28 29 20 20 20 20 20 20 20 20 20 20 20 20 20

2006 PDL PLAYOFF5

Central Conference

Semifinals - July 28 (Des Moines) Michigan 4 :: 0 Boulder

Chicago (5) 3 :: PK :: 3 (3) Des Moines

Final - July 29

Michigan 4 :: 1 Chicago

Western Conference

Semifinals - July 28 (BYU) Abbotsford 2 :: 3 Orange County So. California 1 :: 2 BYU

Final - July 29

BYU (2) 2 :: PK :: 2 (4) Orange County

Eastern Conference

Semifinals - July 28 (Virginia Beach)

Williamsburg 0 :: 3 Cape Cod Westchester 3 :: 1 Virginia Beach

Final - July 29

Westchester 2 :: 1 Cape Cod

Southern Conference

Semifinals - July 28 (Carolina) Augusta 2 :: 3 Laredo

Bradenton 1 :: 0 Carolina

Final - July 29 Bradenton 1 :: 2 Laredo

PDL Semifinals

August 6

Orange County 0 :: 2 Michigan

Westchester 2 :: 3 Laredo

PDL Championship

August 12 Michigan 2 :: 1 Laredo

MIC: Uzoigwe 4 MIC: Shipalane 8

LAR: Macias 17



Central Conference							
Great Lakes Division	Pts	GP	w	L	Т	GF	GA
Chicago Fire Premier	43	16	14	1	1	47	11
Michigan Bucks	34	16	11	4	1	44	17
Indiana Invaders	33	16	11	5	Ŏ	34	21
Fort Wayne Fever	21 20	16 16	7 6	9	0	32 23	46 28
Kalamazoo Kingdom	19	16	6	8	1	30	35
West Michigan Edge Cleveland Internationals	18	16	5	8	3	28	31
Toledo Slayers	8	16	5	12	2	15	53
Heartland Division	Pts	GP	w	L	Ī	GF	ĞΑ
Boulder Rapids Reserve	40	16	13	2	1	53	18
Des Moines Menace	37	16	12	3	1	45	16
Kansas City Brass	24	16	8	8	0	43	38
Thunder Bay Chill	19 16	16 16	6 5	9 10	1	29 24	37 40
Springfield Storm Colorado Springs Blizzard	13	16	4	11	i	20	46
Sioux Falls SpitFire	10	16	3	12	1	25	46
Eastern Conference			•		•		
Mid Atlantic Division	Pts	GP	w	L	т	GF	GA
Richmond Kickers Future	38	16	12	2	2	43	23
Carolina Dynamo	28	16	9	6	1	41	27
Raleigh CASL Elite	27	15	8	4	3	40	29
Augusta Fireball United	18	13	6	7	0	24	25
West Virginia Chaos	16	16	5	10	1	22	45
Williamsburg Legacy Northeast Division	15 Pts	16 GP	4 W	9 L	3 T	23 GF	32 GA
Cape Cod Crusaders	40	16	13	2	1	50	22
Ocean City Barons	37	16	13 12	3	1	47	21
Ottawa Fury	27	16	9		0	42	29
Albany Admirals	25	16	8	7	1	31	29
Vermont Voltage	21	16	7	9	0	28	38
Reading Rage	20	16	6	8	2	27	24
Rhode Island Stingrays	19	16	6	9	1	35	44
Brooklyn Knights (-1)	13	16	4	10	2	25	54
Brooklyn Knights (-1) Westchester Flames						35 25 23	
Brooklyn Knights (-1)	13 9 Pts	16	4 3 W	10 13 L	2 0 T	25	54 47 GA
Brooklyn Knights (-1) Westchester Flames Southern Conference Mid South Division El Paso Patriots	13 9 Pts 35	16 16 GP	4 3 W	10 13 L	2 0 T	25 23 GF 54	54 47 GA 23
Brooklyn Knights (-1) Westchester Flames Southern Conference Mid South Division El Paso Patriots Laredo Heat	13 9 Pts 35 27	16 16 GP 16 16	4 3 W	10 13 L 3 7	2 0 T 2 0	25 23 GF 54 32	54 47 GA 23 26
Brooklyn Knights (-1) Westchester Flames Southern Conference Mid South Division El Paso Patriots Laredo Heat Austin Lightning	13 9 Pts 35 27 23	16 16 GP 16 16 16	4 3 W 11 9 7	10 13 L 3 7 7	2 0 T 2 0 2	25 23 GF 54 32 33	54 47 GA 23 26 36
Brooklyn Knights (-1) Westchester Flames Southern Conference Mid South Division El Paso Patriots Laredo Heat Austin Lightning DFW Tornados	13 9 Pts 35 27 23 22	16 16 GP 16 16 16	4 3 W 11 9 7	10 13 L 3 7 7 8	2 0 T 2 0 2	25 23 GF 54 32 33 27	54 47 GA 23 26 36 31
Brooklyn Knights "(-f) Westchester Flames Southern Conference Mid South Division El Paso Patriois Laredo Heat Austin Lightning DFW Tornados Nashville Metros	13 9 Pts 35 27 23 22 21	16 16 16 16 16 16 16	4 3 W 11 9 7 7 7	10 13 L 3 7 7 8 9	2 0 T 2 0 2 1 0	25 23 GF 54 32 33 27 32	54 47 GA 23 26 36 31 43
Brooklyn Knights "(-f) Westchester Flames Southern Conference Mid South Division El Paso Patriots Laredo Heat Austin Lightning DFW Tornados Nashville Metros New Orleans Shell Shockers	13 9 Pts 35 27 23 22 21 19	16 16 16 16 16 16 16	4 3 W 11 9 7 7 7 6	10 13 L 3 7 7 8 9	2 0 T 2 0 2 1 0 1	25 23 GF 54 32 33 27 32 21	54 47 23 26 36 31 43 31
Brooklyn Knights "(-f) Westchester Flames Southern Conference Mid South Division El Paso Patriois Laredo Heat Austin Lightning DFW Tornados Nashville Metros	13 9 Pts 35 27 23 22 21	16 16 16 16 16 16 16 16 GP	4 3 W 11 9 7 7 7	10 13 L 3 7 7 8 9 9 10 L	2 0 T 2 0 2 1 0	25 23 GF 54 32 33 27 32	54 47 23 26 36 31 43 31 41
Brooklyn Knights "(-f) Westchester Flames Southern Conference Mid South Division El Paso Patriots Laredo Heat Austin Lightning DFW Tornados Nashville Metros New Orleans Shell Shockers Memphis Express Southeast Division Cocoa Expos	9 Pts 35 27 23 22 21 19 16 Pts 35	16 16 16 16 16 16 16 16 GP	4 3 W 11 9 7 7 7 6 5 W	10 13 L 3 7 7 8 9 9 10 L 3	2 0 2 0 2 1 0 1 1 T	25 23 GF 54 32 33 27 32 21 27 GF	54 47 23 26 36 31 43 41 GA 26
Brooklyn Knights "(-f) Westchester Flames Southern Conference Mid South Division El Paso Patriots Laredo Heat Austin Lightning DFW Tornados Nashville Metros New Orleans Shell Shockers Memphis Express Southeast Division Cocoa Expos Central Florida Kraze	13 9 Pts 35 27 23 22 21 19 16 Pts 35 26	16 16 16 16 16 16 16 16 16 16 16 16	4 3 11 9 7 7 7 6 5 W	10 13 2 7 7 8 9 9 10 L 3 6	2 0 2 1 0 1 1 T	25 23 GF 54 32 33 27 32 21 27 GF 40 27	54 47 23 26 36 31 43 31 41 GA 26 19
Brooklyn Knights "(-f) Westchester Flames Southern Conference Mid South Division El Paso Patriots Laredo Heat Austin Lightning DFW Tornados Nashville Metros New Orleans Shell Shockers Memphis Express Southeast Division Cocoa Expos Central Florida Kraze Bradenton Academics	13 9 Pts 35 27 23 22 21 19 16 Pts 35 26 24	16 16 16 16 16 16 16 16 16 16 16 16	4 3 11 9 7 7 7 6 5 W	10 13 7 7 8 9 9 10 L 3 6 8	2 0 T 2 0 2 1 0 1 1 T 2 0	25 23 GF 54 32 33 27 32 21 27 GF 40 27 38	54 47 23 26 36 31 43 31 41 GA 26 19 25
Brooklyn Knights "(-f) Westchester Flames Southern Conference Mid South Division El Paso Patriots Laredo Heat Austin Lightning DFW Tornados Nashville Metros New Orleans Shell Shockers Memphis Express Southeast Division Cocoa Expos Central Florida Kraze Bradenton Academics Palm Beach Pumas	13 9 Pts 35 27 23 22 21 19 16 Pts 35 26 24 12	16 16 16 16 16 16 16 16 16 16 16 16 16 1	4 3 W 11 9 7 7 7 6 5 W 11 8 8 4	10 13 L 3 7 7 8 9 9 10 L 3 6 8 12	2 0 2 1 0 1 1 T 2 0 0	25 23 6F 54 32 33 27 32 21 27 6F 40 27 38 23	54 47 23 26 36 31 43 31 41 GA 26 19 25 44
Brooklyn Knights "(-f) Westchester Flames Southern Conference Mid South Division El Paso Patriots Laredo Heat Austn Lightning DFW Tornados Nashville Melson Stockers Memphis Express Southeast Division Cocoa Expos Central Florida Kraze Bradenton Academics Palm Beach Pumas Ajax Orlando Prospects	13 9 Pts 35 27 23 22 21 19 16 Pts 35 26 24	16 16 16 16 16 16 16 16 16 16 16 16	4 3 11 9 7 7 7 6 5 W	10 13 7 7 8 9 9 10 L 3 6 8	2 0 T 2 0 2 1 0 1 1 T 2 0	25 23 GF 54 32 33 27 32 21 27 GF 40 27 38	54 47 23 26 36 31 43 31 41 GA 26 19 25
Brooklyn Knights "(-f) Westchester Flames Southern Conference Mid South Division El Paso Patriots Laredo Heat Austin Lightning DFW Tornados Nashville Metros New Orleans Shell Shockers Memphis Express Southeast Division Cocoa Expos Central Florida Kraze Bradenton Academics Palm Beach Pumas Ajax Orlando Prospects Western Conference	9 Pts 35 27 23 22 21 19 16 Pts 35 26 24 12	16 16 16 16 16 16 16 16 16 16 16 16 16 1	4 3 W 11 9 7 7 7 6 5 W 11 8 8 4 4	10 13 L 3 7 7 8 9 9 10 L 3 6 8 12	2 0 2 1 0 1 1 T 2 0 0 0 0 0 0 0 0 0 0	25 23 GF 54 32 33 27 32 21 27 GF 40 27 38 23 24	54 47 23 26 36 31 43 31 41 GA 26 19 25 44 51
Brooklyn Knights "(-f) Westchester Flames Southern Conference Mid South Division El Paso Patriots Laredo Heat Austn Lightning DFW Tornados Nashville Metros New Orleans Shell Shockers Memphis Express Southeast Division Cocoa Expos Central Florida Kraze Bradenton Academics Palm Beach Pumas Ajax Orlando Prospects Western Conference Northwest Division	9 Pts 35 27 23 22 21 19 16 Pts 35 26 24 12 12	16 16 16 16 16 16 16 16 16 16 16 16 16 1	4 3 W 11 9 7 7 7 6 5 W 11 8 8 4 4 4 W W	10 13 13 7 7 8 9 9 10 12 12 12	2 0 2 1 0 1 1 T 2 0 0 0 0 0 0 0 0 0 0 0	25 23 GF 54 32 33 27 32 21 27 GF 40 27 38 23 24	54 47 23 26 36 31 43 31 41 GA 26 19 25 44 51
Brooklyn Knights "(-f) Westchester Flames Southern Conference Mid South Division El Paso Patriots Laredo Heat Austn Lightning DFW Tornados Nashville Metros New Orleans Shell Shockers Memphis Express Southeast Division Cocoa Expos Central Florida Kraze Bradenton Academics Palm Beach Pumas Ajax Orlando Prospects Western Conference Northwest Division	9 Pts 35 27 23 22 21 19 16 Pts 35 26 24 12	16 16 16 16 16 16 16 16 16 16 16 16 16 1	4 3 W 11 9 7 7 7 6 5 W 11 8 8 4 4	10 13 L 3 7 7 8 9 9 10 L 3 6 8 12	2 0 T 2 0 2 1 0 1 1 T 2 0 0 0 0 0 0 0 0 0 0 0 0 0 0 0 0 0 0	25 23 GF 54 32 33 27 32 21 27 GF 40 27 38 23 24	54 47 23 26 36 31 43 31 41 GA 26 19 25 44 51
Brooklyn Knights "(-f) Westchester Flames Southern Conference Mid South Division El Paso Patriots Laredo Heat Austin Lightning DFW Tornados Nashville Metros New Orleans Shell Shockers Memphis Express Southeast Division Cocoa Expos Central Florida Kraze Bradenton Academics Palm Beach Pumas Ajax Orlando Prospects Western Conference Northwest Division Cascade Surge Spokane Shadow Yakima Reds	13 9 Pts 35 27 23 22 21 19 16 Pts 35 26 24 12 12 Pts 38 30 15	16 16 16 16 16 16 16 16 16 16 16 16 16 1	4 3 W 11 9 7 7 7 6 5 W 11 8 8 4 4 4 W 12 10 4	10 13 L 3 7 7 8 9 9 10 L 3 6 8 12 12 6 9	2 0 T 2 0 2 1 0 0 1 1 T 2 2 0 0 0 T 2 0 3	25 23 32 27 32 21 27 GF 40 27 38 23 24 GF 47 47	54 47 23 26 36 31 43 31 41 GA 25 44 51 GA 23 25
Brooklyn Knights "(-f) Westchester Flames Southern Conference Mid South Division El Paso Patriots Laredo Heat Austn Lightning DFW Tornados Nashville Misser Stoel Shockers Memphis Express Southeast Division Cocoa Expo Central Florida Kraze Eradenton Academics Palm Beach Pumas Ajax Orlando Prospects Western Conference Northwest Division Cascade Surge Spokane Shadow Yakima Reds Abbotsford Rangers	13 9 Pts 35 27 23 22 21 19 16 Pts 35 26 24 12 12 Pts 38 30 15 9	16 16 16 16 16 16 16 16 16 16 16 16 16 1	4 3 W 11 9 7 7 7 7 6 5 W 11 8 8 4 4 W 12 10 4 3	10 13 13 7 7 8 9 9 10 10 10 10 10 10 10 10 10 10 10 10 10	2 0 T 2 0 2 1 0 0 1 1 T 2 2 0 0 0 T 2 0 3 0	25 23 32 33 27 32 27 GF 40 27 38 23 24 GF 47 38 29 21 21 21 21 21 21 21 21 21 21 21 21 21	54 47 23 26 36 31 41 43 31 41 GA 25 44 51 GA 23 33 33 44 51 45 45 45 45 45 45 45 45 45 45 45 45 45
Brooklyn Knights "(-f) Westchester Flames Southern Conference Mid South Division El Paso Patriots Laredo Heat Austin Lightning DFW Tornados Nashville Metros New Orleans Shell Shockers Memphis Express Southeast Division Cocoa Expos Central Florida Kraze Bradenton Academics Palm Beach Pumas Ajax Orlando Prospects Western Conference Northwest Division Cascade Surge Spokane Shadow Yakima Reds Abbotsford Rangers Southwest Division	13 9 Pts 27 23 22 21 19 16 24 12 12 Pts 38 30 15 9 Pts 9 Pts 9	16 16 16 16 16 16 16 16 16 16 16 16 16 1	11 9 7 7 7 6 5 W 11 8 8 4 4 4 W 12 10 4 3 W	10 13 13 7 7 8 9 9 10 10 10 10 10 10 10 10 10 10 10 10 10	2 0 T 2 0 2 1 0 1 1 T 2 2 0 0 0 T 2 0 3 0 T	25 23 32 33 27 32 27 GF 40 27 38 23 24 GF 47 38 19 21 GF	GA 236 331 433 311 431 431 431 431 431 431 431
Brooklyn Knights "(-f) Westchester Flames Southern Conference Mid South Division El Paso Patriots Laredo Heat Austn Lightning DFW Tornados Nashville Misser Stoel Shockers Memphis Express Southeast Division Cocoa Expos Central Florida Kraze Eradenton Academics Palm Beach Pumas Ajax Orlando Prospects Western Conference Northwest Division Cascade Surge Spokane Shadow Yakima Reds Abbotsford Rangers Southwest Division Orange County Blue Star	13 9 Pts 35 27 23 22 21 19 16 26 24 12 12 Pts 38 30 15 9 Pts 45	16 16 16 16 16 16 16 16 16 16 16 16 16 1	4 3 W 11 9 7 7 7 6 5 W 11 8 8 4 4 4 W 12 10 4 3 W 15	10 13 13 7 7 8 9 9 10 10 10 10 10 10 10 10 10 10 10 10 10	2 0 T 2 0 2 1 0 1 1 T 2 2 0 0 0 T 2 0 3 0 T 0	25 23 32 33 27 32 21 27 6F 40 27 38 23 24 47 38 19 21 46	GA 23 26 31 43 31 41 42 51 44 51 GA 23 33 25 44 GA 8
Brooklyn Knights "(-f) Westchester Flames Southern Conference Mid South Division El Paso Patriots Laredo Heat Austin Lightning DFW Tornados Nashville Metros New Orleans Shell Shockers Memphis Express Southeast Division Cocoa Expos Central Florida Kraze Bradenton Academics Palm Beach Pumas Ajax Orlando Prospects Western Conference Northwest Division Cascade Surge Spokane Shadow Yakima Reds Abbotsford Rangers Southwest Division Orange County Blue Star Orange County Blue Star Southers California Seahorses	13 9 Pts 35 277 23 22 21 19 16 Pts 35 26 42 12 12 Pts 38 30 15 9 Pts 45 45 34	16 16 16 16 16 16 16 16 16 16 16 16 16 1	4 3 W 11 9 7 7 7 6 5 W 11 8 8 4 4 4 W 12 10 4 3 W 15 11	10 13 13 7 7 8 9 9 10 10 10 10 10 10 10 10 10 10 10 10 10	2 0 T 2 0 2 1 0 1 1 T 2 2 0 0 0 T 2 0 3 0 T 0 1	25 23 32 33 27 32 21 27 38 23 24 47 38 24 GF 47 38 21 GF 47 38 39 21 39 30 30 47 47 47 47 47 47 47 47 47 47 47 47 47	GA 236 331 431 431 441 GA 26 19 25 44 51 GA 8 8
Brooklyn Knights "(-f) Westchester Flames Southern Conference Mid South Division El Paso Patriots Laredo Heat Austn Lightning DFW Tornados Nashville Misser Stoel Shockers Memphis Express Southeast Division Cocoa Expos Central Florida Kraze Bradenton Academics Palm Beach Pumas Ajax Orlando Prospects Western Conference Northwest Division Cascade Surge Spokane Shadow Yakima Reds Abbotsford Rangers Southwest Division Orange County Blue Star Southern California Seahorses Fresno Fuego	13 9 Pts 35 27 23 22 21 19 16 26 24 12 12 Pts 38 30 15 9 Pts 45	16 16 16 16 16 16 16 16 16 16 16 16 16 1	4 3 W 11 9 7 7 7 6 5 W 11 8 8 4 4 4 W 12 10 4 3 W 15	10 13 13 7 7 8 9 9 10 10 10 10 10 10 10 10 10 10 10 10 10	2 0 T 2 0 2 1 0 1 1 T 2 2 0 0 0 T 2 0 3 0 T 0	25 23 32 33 27 32 21 27 6F 40 27 38 23 24 47 38 19 21 46	GA 23 23 26 36 31 41 43 31 41 64 51 64 51 64 64 64 64 64 64 64 64 64 64 64 64 64
Brooklyn Knights "(-f) Westchester Flames Southern Conference Mid South Division El Paso Patriots Laredo Heat Austin Lightning DFW Tornados Nashville Metros New Orleans Shell Shockers Memphis Express Southeast Division Cocoa Expos Central Florida Kraze Bradenton Academics Palm Beach Pumas Ajax Orlando Prospects Western Conference Northwest Division Cascade Surge Spokane Shadow Yakima Reds Abbotsford Rangers Southwest Division Orange County Blue Star Orange County Blue Star Southers California Seahorses	13 9 Pts 35 222 21 19 16 Pts 35 26 24 12 12 Pts 38 330 15 9 Pts 45 34 31 25 20	1616	4 3 W 11 9 7 7 7 6 5 W 11 8 8 4 4 4 W 12 10 4 3 W 15 11 10 8 6	1013 L 37789910 L 3681212 L 26913 L 14578	2 0 T 2 0 2 1 0 1 1 T 2 2 0 0 0 T 2 0 3 0 T 0 1 1 1 2	25 23 32 27 32 27 32 27 38 23 24 40 27 38 39 21 27 38 29 21 40 27 38 29 21 27 38 29 20 20 20 20 20 20 20 20 20 20 20 20 20	GA 23 226 36 31 41 41 GA 26 19 25 44 51 GA 8 19 27 27 27 28
Brooklyn Knights "(-f) Westchester Flames Southern Conference Mid South Division El Paso Patriots Laredo Heat Austin Lightning DFW Tornados Nashville Metros New Orleans Shell Shockers Memphis Express Southeast Division Cocoa Expos Central Florida Kraze Bradenton Academics Palm Beach Pumas Ajax Orlando Prospects Western Conference Northwest Division Cascade Surge Spokane Shadow Yakima Reds Abbotsford Rangers Southwest Division Orange County Blue Star Southewst California Seahorses Fresno Fuego BYU Cougars Bakersfield Brigade Nevada Wonders	13 9 Pts 35 27 23 22 21 19 16 Pts 26 24 12 2 12 Pts 45 34 31 25 20 15	16 16 16 16 16 16 16 16 16 16 16 16 16 1	4 3 W 11 9 7 7 7 6 5 W 11 8 8 4 4 4 W 12 10 4 3 W 15 11 10 8 6 5	1013 L377899910L3681212 L26913L1457811	20 T 20210111T 220000 T 2030T 011120	25 23 32 27 32 21 27 GF 40 27 38 23 24 GF 47 38 91 91 GF 46 36 36 36 36 36 36 36 36 36 36 36 36 36	GA 23 26 36 31 43 31 41 GA 26 19 25 44 51 GA 8 19 27 27 27 28 37
Brooklyn Knights "(-f) Westchester Flames Southern Conference Mid South Division El Paso Patriots Laredo Heat Austn Lightning DFW Tornados Nashville Misser Stoel Shockers Memphis Express Southeast Division Cocoa Expos Central Florida Kraze Bradenton Academics Palm Beach Pumas Ajax Orlando Prospects Western Conference Northwest Division Cascade Surge Spokane Shadow Yakima Reds Abbotsford Rangers Southwest Division Orange County Blue Star Southern California Seahorses Fresno Fuego BYU Cougars Bakersfield Brigade Nevada Wonders California Gold	13 9 Pts 35 22 21 19 16 Pts 26 24 12 12 Pts 38 30 15 9 9 Pts 52 20 15 14	166 GP 166166166 166 166 166 166 166 166 166	4 3 W 11 9 7 7 7 7 6 5 W 11 8 8 4 4 W 12 10 4 3 W 15 11 10 8 6 5 4	1013 L 377899910L 368121 L 26913L 145781110	20 T 2021011T 220000 T 2030T 0111202	25 23 32 54 32 27 32 27 6F 40 27 38 23 24 46 30 36 36 46 30 20 20 20 20 20 20 20 20 20 20 20 20 20	GA 23 26 36 31 43 31 43 43 43 26 43 26 44 51 64 64 64 64 64 64 64 64 64 64 64 64 64
Brooklyn Knights "(-f) Westchester Flames Southern Conference Mid South Division El Paso Patriots Laredo Heat Austin Lightning DFW Tornados Nashville Metros New Orleans Shell Shockers Memphis Express Southeast Division Cocoa Expos Central Florida Kraze Bradenton Academics Palm Beach Pumas Ajax Orlando Prospects Western Conference Northwest Division Cascade Surge Spokane Shadow Yakima Reds Abbotsford Rangers Southwest Division Orange County Blue Star Southewst California Seahorses Fresno Fuego BYU Cougars Bakersfield Brigade Nevada Wonders	13 9 Pts 35 27 23 22 21 19 16 Pts 26 24 12 2 12 Pts 45 34 31 25 20 15	16 16 16 16 16 16 16 16 16 16 16 16 16 1	4 3 W 11 9 7 7 7 6 5 W 11 8 8 4 4 4 W 12 10 4 3 W 15 11 10 8 6 5	1013 L377899910L3681212 L26913L1457811	20 T 20210111T 220000 T 2030T 011120	25 23 32 27 32 21 27 GF 40 27 38 23 24 GF 47 38 91 91 GF 46 36 36 36 36 36 36 36 36 36 36 36 36 36	GA 23 26 36 31 43 31 41 GA 26 19 25 44 51 GA 8 19 27 27 27 28 37

^{*} received one-point deduction for use of inelligible player

2005 PDL PLAYOFFS

Central Conference

Semifinals - July 29 (Des Moines) Michigan 4 :: OT :: 1 Boulder Des Moines 3 :: 0 Chicago

Final - July 30 Michigan 1 :: 4 Des Moines

Western Conference

Semifinals - July 30 (So. California) Fresno 1 :: 2 Orange County So. California 1 :: 2 Cascade Final - July 31

Cascade 0 :: 3 Orange County

Eastern Conference Semifinals - July 30 (Ocean City) Raleigh 2 :: 1 Cape Cod Ocean City 4 :: 5 Richmond

Final - July 31 Raleigh 1 :: 2 Richmond Southern Conference

Semifinals - July 30 (El Paso) Laredo 2 :: 1 Cocoa Central Florida 1 :: 2 El Paso Final - July 31 Laredo 0 :: 2 El Paso

PDL Semifinals

August 6 Orange County 1 :: 2 Des Moines Richmond 3 :: 4 El Paso

PDL Championship August 13

Des Moines 0 :: PK :: 0 El Paso Des Moines win penalties 6-5

2004 PDL STANDINGS

Central Conference Great Lakes Division	Pts	GP	w	L	т	GF	GA
Michigan Bucks	35	16	11	3	2	47	16
Fort Wayne Fever	34	16	11	4	1	47	32
Indiana Invaders	33	16	11	5	0	51	34
Kalamazoo Kingdom	26	16	8	6	2	30	25
Toledo Slayers West Michigan Edge	18 12	16 15	6	10 11	0	33 26	36 50
Cleveland Internationals	7	16	2	13	1	19	53
Heartland Division	Pts	GP	w	L	Ť	GF	GA
Chicago Fire Reserves	52	18	17	0	+	73	- GA
Boulder Rapids Reserve	40	18	13	4	1	51	28
Des Moines Menace	36	18	12	6	0	51	29
Thunder Bay Chill	33	18	11	7	0	28	28
St. Louis Strikers Kansas City Brass	21 19	18 18	7 6	11 11	0	34 36	63 60
Colorado Springs Blizzard	17	18	5	11	2	36	48
Sioux Falls SpitFire	16	18	5	12	ī	45	57
Indiana Blast	16	18	5	12	1	38	56
Wisconsin Rebels	7	18	2	15	1	26	71
Eastern Conference							
Mid Atlantic Division	Pts	GP	W		T	GF	GΑ
Carolina Dynamo	34	18	11	6	1	58	37
Williamsburg Legacy	33 31	18 18	11 9	7 5	0 4	35 48	27 31
Richmond Kickers Future Raleigh CASL Elite	23	18	7	9	2	26	44
Chesapeake Dragons	13	18	4	13	ī	35	55
West Virginia Chaos	13	18	4	13	1	25	46
Northeast Division	Pts	GP	W	Ļ	Ţ	GF	GA
South Jersey Barons	46	18	14	0	4	50	15
Cape Cod Crusaders Albany Blackwatch Highlanders	39 39	18 18	13 12	5 3	0 3	45 38	23 15
Rhode Island Stingrays	30	18	10	8	ő	55	34
Reading Rage	26	18	8	8	2	32	25
Brooklyn Knights	25	18	8	9	1	34	39
New Jersey Stallions	13	18	4	13	1	19	43
Vermont Voltage Jersey Falcons *	7 5	18 18	2	15 16	1	11 18	58 68
	5	10	2	10	U	10	00
Southern Conference Mid South Division	Pts	GP	w		т	GF	GA
El Paso Patriots	45	18	15	3	0	64	23
DFW Tornados *	41	18	14	4	Ō	52	19
Memphis Express	36	18	12	6	0	37	23
Nashville Metros	23	18	7	9	2	31	32
New Orleans Shell Shockers * Lafayette Swamp Cats	15 13	18 18	5 4	12 13	1	26 19	54 52
Austin Lightning	9	18	2	13	3	21	46
Laredo Heat	7	8	2	5	1	12	15
Southeast Division	Pts	GP	w	L	Т	GF	GA
Central Florida Kraze	43	18	14	3	1	46	19
Cocoa Expos Ajax Orlando Prospects	35 34	18 18	11 11	5	2	39 47	26 26
Bradenton Academics	24	18	8	10	ó	35	34
Palm Beach Pumas	6	18	2	16	Ö	18	67
Western Conference							
Northwest Division	Pts	GP	w	L	Т	GF	GA 23
Cascade Surge	34	16	11	4	1	40	23
Spokane Shadow	34	16	11	4	1	36	31
Abbotsford Rangers Yakima Reds	13 11	16 16	4	11 11	1	22 27	36 37
Southwest Division	Pts	GP	w	Ľ	2 T	ĞF	ĞA
Orange County Blue Star	39	18	12	3	3	39	21
Fresno Fuego	35	18	11	5 7	2	46	27
Southern California Seahorses	27	18	8		3	41	34
BYU Cougars Nevada Wonders	25 19	18 18	8	9 11	1	36 29	35 44
INCVAUD VVUILUEIS	19	10	U	11		29	44

2004 PDL PLAYOFFS

Central Conference

Semifinals (Fort Wayne) Chicago 3 :: 1 Fort Wayne Michigan 2 :: 3 Boulder

Final Chicago 0 :: OT :: 1 Boulder

Eastern Conference Semifinals (Carolina)

Carolina 3 :: 2 Cape Cod South Jersey 2 :: OT :: 1 Williamsburg Final

Carolina 3 :: 2 South Jersey

Southern Conference Semifinals (Central Florida) Central Florida 4 :: 2 DFW El Paso 4 :: 5 Cocoa

Final

Cocoa 1 :: 3 Central Florida

Western Conference

Semifinals (Fresno) Cascade 1 :: 2 Fresno Orange County 3 :: OT :: 2 Spokane Final

Fresno 2 :: 1 Orange County

PDL Semifiants

Fresno 0 :: 3 Boulder Carolina 1 :: 1 Central Florida (Central Florida wins 2-1 in PKs)

2004 PDL Championship

Saturday, August 7, 2004 Boulder 0 :: 1 Central Florida

Central Conference							
Great Lakes Division	Pts	GP	W	Ť	Ţ	GF	GA
Mid Michigan Bucks	43 35	18	14 11	3	1	40 31	16 19
Indiana Invaders	32	18 18	10		2	29	22
Fort Wayne Fever Kalamazoo Kingdom	29	18	9	6 7	2	32	30
West Michigan Edge	21	18	6	9	3	29	39
Toledo Slayers	9	18	2	13		22	45
Columbus Shooting Stars	8	18	2	14	3 2 T	28	43
Heartland Division	Pts	GP	w	Ľ	Ť	ĞĔ	GĂ
Chicago Fire Reserves	46	18	15	2	1	60	17
Des Moines Menace	37 31	18	12	5 7	1	48	23
Thunder Bay Chill		18	10		1	34	31
Boulder Rapids Reserve	31	18	10	7	1	32	29
Kansas City Brass	21	18	7	11	0	35	48
St. Louis Strikers	21	18	7	11	0	39	53
Sioux Falls SpitFire Wisconsin Rebels	18 1	18 18	6	12 17	0	42 11	48 71
		10	U	17		- 11	/ 1
Eastern Conference	Pts	GP	w	L	т	GF	C 4
Mid Atlantic Division Richmond Kickers Future	43	18	14	3	+	41	<u>GA</u> 12
Williamsburg Legacy	32	18	10	6	2	35	22
Raleigh CASL Elite	26	18	8	8	2	22	23
Chesapeake Dragons	22	18	7	10	ĩ	19	32
West Virginia Chaos	10	18	3	14	1	18	54
Greenville Lions [^]	8	18	3	13	2	23	41
Northeast Division	Pts	GP	W	L	Т	GF	GA
Vermont Voltage	39	18	12	3	3	37	21
Cape Cod Crusaders	38	18	12	4	3	64	30
Brooklyn Knights	36 34	18 18	11 11	4 6	1	46 45	26 28
South Jersey Barons Rhode Island Stingrays	34	18	10	4	4	62	31
Albany Blackwatch Highlanders	19	18	6	11	1	36	43
Jersey Shore Boca	12	12	4	8	ó	23	44
Jersey Falcons	10	18	3	14	ĭ	31	85
Worcester Kings^^	-3	18	1	17	0	21	62
Southern Conference							
Mid South Division	Pts	GP	W	L	T	GF	GA
New Orleans Shell Shockers	48	18	16	2	0	53	18
Memphis Express	35	18	11	5 7	2	48	25
Nashville Metros	33	18	11		0	41	21
Texas Spurs	31 28	18 18	10 9	7 8	1	44 31	28 42
Austin Lightning Houston Toros	11	18	3	13	2	21	60
Louisiana Outlaws	10	18	3	14	1	23	46
Southeast Division	Pts	ĠP	w	ï	Ť	ĞĔ	ĞĂ
Cocoa Expos	27	14	8	3	3	36	27
Central Florida Kraze	23	14	7	5	2	38	26
Bradenton Academics	21	14	6	5	3	32	24
Palm Beach Pumas*	6	14	2	11	1	23	55
Western Conference					_		
Northwest Division	Pts	GP	w	<u>L</u>	Ţ	GF	GA
Spokane Shadow	44 35	18 18	14 11	5	2	38 32	14
Cascade Surge Yakima Reds	28	18	9	8	1	30	27 26
Abbotsford Rangers	12	15	4	11	ó	21	33
Calgary Storm Prospects [^]	4	15	2	12	1	14	31
Southwest Division	Pts	ĠP	w	ï	Ť	ĠĖ	ĞÀ
Fresno Fuego	42	18	14	4	0	50	23
Orange County Blue Star	42	18	14	4	0	52	29
Southern California Seahorses	32	18	10	6	2	34	29
BYU Cougars	7 5	18 18	2	15	1	21	52
Nevada Wonders	5	18	1	15	2	13	51

Note: * denotes point deducted for use of ineligible player; ^ denotes forfeited match(es) and three point deduction

2003 PDL PLAYOFFS

Central Conference

@ Mid Michigan Conference Semifinals Indiana 0 :: 8 Chicago Des Moines 0 :: 1 Mid Michigan Conference Final Chicago 2 :: 0 Mid Michigan

Eastern Conference

@ Vermont Conference Semifinals Cape Cod 4 :: 0 Richmond Williamsburg 2 :: 5 Vermont Conference Final

Cape Cod 4 :: 2 Vermont Southern Conference

@ New Orleans Conference Semifinals Memphis 5 :: 2 Cocoa Central Florida 1 :: 4 New Orleans

Conference Final Memphis 2 :: 0 New Orleans Western Conference

@ Spokane Conference Semifinals Cascade 0 :: 1 Orange County Fresno 1 :: 0 Spokane Conference Final

Fresno 0 :: 2 Orange County PDL Semifinals Orange County 1 :: 3 Chicago Memphis 0 :: 4 Cape Cod

PDL Championship Saturday, August 9, 2003 Cape Cod 2 :: 0 Chicago

2002 PDL STANDINGS

Central Conference					_				
Great Lakes Division Chicago Fire Reserves	Pts 64	GP 18	W 14	3	-	GF 43	GA 15	GD 28	<u>BP</u>
Mid Michigan Bucks	55	18	11	5	2	48	36	12	9
West Michigan Edge Kalamazoo Kingdom	53 43	18 18	11 9	6 8	1	49 37	28 32	21	8
Indiana Invaders	40	18	8	7	3	32	25	5 7	5
Dayton Gemini	18	18	3	12	3	26	48	-22	3 BP
Heartland Division Des Moines Menace	74	GP 18	W 15	0	<u>T</u>	GF 68	GA 19	GD 49	11
Boulder Rapids Reserve	54	18	11	3	4	49	23	26	6
Sioux Falls SpitFire Chicago Eagles Select	45 30	18 18	9	6 11	3	34 37	33 38	1 -1	6 5
Kansas City Brass	27	18	5	12	i	39	56	-17	6
Thunder Bay Chill	26	18	5	12	1	35	58	-23	5
Denver Cougars Wisconsin Rebels	24 4	18 18	4	9 17	5	25 11	45 76	-20 -65	0
Eastern Conference			•		•	• • •		-	•
Mid Atlantic Division	Pts 65	GP 18	W 14	<u>L</u>	T 0	GF 44	GA 26	GD 18	BP 9
Williamsburg Legacy Raleigh CASL Elite	51	18	11	7	0	44 42	35	7	7
Richmond Kickers Future	40	18	9	9	0	40	37	3	4
Chesapeake Dragons Greenville Lions Premier	24 20	18 18	5 4	13 14	0	27 22	44 57	-17 -35	4
Northeast Division	Pts	ĠP	ŵ	ï	Ť	ĞF	ĞA	ĞĎ	ВP
Vermont Voltage	66 58	18 18	14 12	2	2	48 39	18 17	30 22	8
Cape Cod Crusaders Rhode Island Stingrays	40	18	8	9	1	38	38	0	7
Worcester Kings	28	18	6	12	0	29	51	-22	4
Brooklyn Knights Jersey Falcons	27 23	18 18	6 5	12 12	0	23 25	36 42	-13 -17	3
,	23	10	3	12		20	42	-17	-
Southern Conference Mid South Division	Pts	GP	w	L	т	GF	GΑ	GD	BP
Southern Conference Mid South Division Memphis Express	Pts 60	GP 18	W	<u>L</u>	T	GF 45	GA 19	GD 26	BP 10
Southern Conference Mid South Division	Pts	GP	12 12 12 8	L 4 6 8	7 2 0 2	GF	GΑ	GD 26 18 -6	BP 10 8 6
Southern Conference Mid South Division Memphis Express Texas Spurs Austin Lightning Nashville Metros	Pts 60 56 40 36	GP 18 18 18 18	12 12 12 8 7	L 4 6 8 9	T 2 0 2 2	GF 45 48 36 37	GA 19 30 42 34	26 18 -6 3	BP 10 8 6 6
Southern Conference Mid South Division Memphis Express Texas Spurs Austin Lightning Nashville Metros Lousiana Outlaws	Pts 60 56 40 36 28	GP 18 18 18 18 18	12 12 8 7 5	4 6 8 9 12	T 2 0 2 2 1	GF 45 48 36 37 39	GA 19 30 42 34 48	GD 26 18 -6 3 -9	BP 10 8 6 6
Southern Conference Mid South Division Memphis Express Texas Spurs Austin Lightning Nashville Metros Lousiana Outlaws Houston Toros Southeast Division	Pts 60 56 40 36 28 19 Pts	GP 18 18 18 18 18 18 18 GP	12 12 8 7 5 4	4 6 8 9 12 13 L	T 2 0 2 2 1 1 T	GF 45 48 36 37 39 27 GF	9 30 42 34 48 60 GA	GD 26 18 -6 3 -9 -33 GD	BP 10 8 6 7 2 BP
Southern Conference Mid South Division Memphis Express Texas Spurs Austin Lightning Nashville Metros Lousiana Outlaws Houston Toros Southeast Division Tampa Bay Hawks	Pts 60 56 40 36 28 19 Pts 64	GP 18 18 18 18 18 18 18 GP	12 12 8 7 5 4 W	4 6 8 9 12 13 L	T 2 0 2 2 1 1 T T 0	GF 45 48 36 37 39 27 GF 51	9 30 42 34 48 60 GA 27	GD 26 18 -6 3 -9 -33 GD	BP 10 8 6 6 7 2 BP 8
Southern Conference Mid South Division Memphis Express Texas Spurs Austin Lightning Nashville Metros Lousiana Outlaws Houston Toros Southeast Division	Pts 60 56 40 36 28 19 Pts	GP 18 18 18 18 18 18 18 GP	12 12 8 7 5 4 W 14 10 9	4 6 8 9 12 13 4 7 8	T 2 0 2 2 1 1 T	GF 45 48 36 37 39 27 GF	9 30 42 34 48 60 GA	GD 26 18 -6 3 -9 -33 GD	BP 10 8 6 6 7 2 BP 8 7 6
Southern Conference Mid South Division Memphis Express Texas Spurs Austin Lighthing Nashville Metros Lousiana Outlaws Houston Toros Southeast Division Tampa Bay Hawks Bradenton Academics Central Florida Kraze Palm Beach Pumas	Pts 60 56 40 36 28 19 Pts 64 48 43 33	GP 18 18 18 18 18 18 GP 18 18 18	W 12 12 8 7 5 4 W 14 10 9 7	4 6 8 9 12 13 L 4 7 8 11	T 2 0 2 2 1 1 T 0 1 1 0	GF 45 48 36 37 39 27 GF 51 43 34 32	9 30 42 34 48 60 GA 27 31 33 42	26 18 -6 3 -9 -33 GD 24 12 1 -10	BP 10 8 6 6 7 2 BP 8 7 6 5
Southern Conference Mid South Division Memphis Express Texas Spurs Austin Lighthing Nashville Metros Lousiana Outlaws Houston Toros Southeast Division Tampa Bay Hawks Bradenton Academics Central Florida Kraze Palm Beach Pumas Coccoa Expos	Pts 60 56 40 36 28 19 Pts 64 48 43	GP 18 18 18 18 18 18 GP 18 18	12 12 8 7 5 4 W 14 10 9	4 6 8 9 12 13 4 7 8	T 2 0 2 2 1 1 T 0 1 1	GF 45 48 36 37 39 27 GF 51 43 34	9 30 42 34 48 60 GA 27 31 33	26 18 -6 3 -9 -33 GD 24 12 1	BP 10 8 6 6 7 2 BP 8 7 6
Southern Conference Mid South Division Memphis Express Texas Spurs Austin Lightning Nashville Metros Lousiana Outlaws Houston Toros Southeast Division Tampa Bay Hawis Bradenton Academics Central Florida Kraze Palm Beach Pumas Cocoa Expos Western Conference	Pts 60 56 40 36 28 19 Pts 64 48 43 33	GP 18 18 18 18 18 18 GP 18 18 18	W 12 12 8 7 5 4 W 14 10 9 7 4	4 6 8 9 12 13 L 4 7 8 11	T 2 0 2 2 1 1 T 0 1 1 0	GF 45 48 36 37 39 27 GF 51 43 34 32	9 30 42 34 48 60 GA 27 31 33 42 61	26 18 -6 3 -9 -33 GD 24 12 1 -10	BP 10 8 6 6 7 2 BP 8 7 6 5 7
Southern Conference Mid South Division Memphis Express Texas Spurs Austin Lightning Nashville Metros Lousiana Outlaws Houston Toros Southeast Division Tampa Bay Hawke Bradenton Academics Central Florida Kraze Palm Beach Pumas Cocoa Expos Western Conference Northwest Division Spokane Shadow	Pts 60 56 40 36 28 19 Pts 64 48 43 33 24 Pts 53	GP 18 18 18 18 18 18 18 18 18 18 18 18 18	W 12 12 8 7 5 4 W 14 10 9 7 4 W 11	L 4 6 8 9 12 13 L 4 7 8 11 13 L 6	T 2 0 2 2 1 1 T T 0 1 1 T T 1	GF 45 48 36 37 39 27 GF 51 43 34 32 35 GF 39	GA 19 30 42 34 48 60 GA 27 31 33 42 61 GA	26 18 -6 3 -9 -33 GD 24 12 1 -10 -26	BP 10 8 6 6 6 7 2 BP 8 7 6 5 7 BP 8
Southern Conference Mid South Division Memphis Express Texas Spurs Fexas Spurs Austin Lightning Nashville Metros Lousiana Outlaws Houston Toros Southeast Division Tampa Bay Hawks Bradenton Academics Central Florida Kraze Palm Beach Pumas Cocoa Expos Western Conference Northwest Division Spokane Shadow Seattle Sounders Select**	Pts 60 56 40 36 28 19 Pts 64 48 33 24 Pts 53 41	GP 18 18 18 18 18 18 18 18 18 18 18 18 18	W 12 12 8 7 5 4 W 14 10 9 7 4 W 11 9	L 4 6 8 9 12 13 L 4 7 8 11 13 L 6 3	T 2 0 2 2 1 1 T 0 1 1 0 1 T 1 2	GF 45 48 36 37 39 27 GF 51 43 34 32 35 GF 39 33	9 30 42 34 48 60 6A 27 31 33 42 61 61 6A 23 22	26 18 -6 3 -9 -33 GD 24 12 1 -10 -26 GD	BP 10 8 6 6 6 7 2 BP 8 7 6 5 7 BP 8 4
Southern Conference Mid South Division Memphis Express Texas Spurs Austin Lightning Nashville Metros Lousiana Outlaws Houston Toros Southeast Division Tampa Bay Hawke Bradenton Academics Central Florida Kraze Palm Beach Pumas Cocoa Expos Western Conference Northwest Division Spokane Shadow	Pts 60 56 40 36 28 19 Pts 64 48 43 33 24 Pts 53 41 40 26	GP 18 18 18 18 18 18 18 18 18 18 18 18 18	W 12 12 8 7 5 4 W 14 10 9 7 4 W 11 9 9 5	L 4 6 8 9 12 13 L 4 7 8 11 13 L 6 3 9 11	T 2 0 2 2 1 1 T 0 1 1 0 1 T 1 2 0 2	GF 45 48 36 37 39 27 GF 51 43 34 32 35 GF 39 33 31 30	GA 19 30 42 34 48 60 GA 27 31 33 42 61 GA 23 22 32 32 33	GD 26 18 -6 3 -9 -33 GD 24 12 1 -10 -26 GD 16 11 -1	BP 10 8 6 6 7 2 BP 8 7 6 5 7 BP 8 4 4 4
Southern Conference Mid South Division Memphis Express Texas Spurs Austin Lightning Nashville Metros Lousiana Outlaws Houston Toros Southeast Division Tampa Bay Hawks Bradenton Academics Central Florida Kraze Palm Beach Pumas Cocoa Expos Western Conference Northwest Division Spokane Shadow Seattle Sounders Select** Cascade Surge Yakima Reds Calgary Storm Prospects	Pts 60 56 40 36 28 19 Pts 64 48 43 33 24 Pts 53 41 40 26 25	GP 18 18 18 18 18 18 18 18 18 18 18 18 18	W 12 12 8 7 5 4 W 14 10 9 7 4 W 11 9 9 5 5	4 6 8 9 12 13 L 4 7 8 11 13 L 6 3 9 11 10	T 2 0 2 2 1 1 T T 1 2 0 2 3	GF 45 48 36 37 39 27 GF 51 43 32 35 GF 39 33 31 31 30 21	GA 19 30 42 34 48 60 GA 27 31 33 42 61 GA 23 22 32 32 33 44	26 18 -6 3 -9 -33 GD 24 12 1 -10 -26 GD 6 11 -1 -3 -23	BP 10 8 6 6 7 2 BP 8 7 6 5 7 BP 8 4 4 4 4 2
Southern Conference Mid South Division Memphis Express Texas Spurs Fexas Spurs Austin Lightning Nashville Metros Lousiana Outlaws Houston Toros Southeast Division Tampa Bay Hawks Bradenton Academics Central Florida Kraze Palm Beach Pumas Cocoa Expos Western Conference Northwest Division Spokane Shadow Seattle Sounders Select** Cascade Surge Yakima Reds Caligary Storm Prospects Caligary Storm Prospects Southwest Division	Pts 60 56 40 366 28 19 Pts 64 48 33 32 4	GP 18 18 18 18 18 18 18 18 18 18 18 18 18	W 12 12 8 7 5 4 W 14 10 9 7 4 W 11 9 9 5 5 W	4 6 8 9 12 13 L 4 7 8 11 13 L 6 3 9 11 10 L	T 2 0 2 2 1 1 T 0 1 1 0 1 T 1 2 0 2 3 T	GF 45 48 36 37 39 27 GF 51 43 32 35 GF 39 33 31 30 21 GF	GA 19 30 42 34 48 60 GA 27 31 33 42 61 GA 23 22 32 33 44 GA	26 18 -6 3 -9 -33 GD 24 12 1 -10 -26 GD 16 11 -3 -23 GD	BP 10 8 6 6 6 7 2 BP 8 7 6 5 7 BP 8 4 4 4 2 BP
Southern Conference Mid South Division Memphis Express Texas Spurs Texas Spurs Austin Lightning Nashville Metros Lousiana Outlaws Houston Toros Southeast Division Tampa Bay Hawks Bradenton Academics Central Florida Kraze Palm Beach Pumas Cocoa Expos Western Conference Northwest Division Spokane Shadow Seattle Sounders Select** Cascade Surge Yakima Reds Calgary Storm Prospects Southwest Division Chico Rooks So. California Seahorses	Pts 60 56 40 36 28 19 Pts 64 48 43 33 24 Pts 53 41 40 26 25 Pts 50 50	18 18 18 18 18 18 18 18 18 18 18 18 18 1	W 12 12 8 7 5 4 W 14 10 9 7 4 W 11 9 9 5 5 W 13 11	4 6 8 9 12 13 L 4 7 8 11 13 L 6 3 9 11 10 L 4 7	T 2 0 2 2 1 1 T 0 1 1 0 1 T 1 2 0 2 3 T 1 0	GF 45 48 36 37 39 27 GF 51 43 32 35 GF 40 43	9 30 42 34 48 60 GA 27 31 33 42 61 GA 23 22 32 33 44 GA 22 28	26 18 -6 3 -9 -33 GD 24 12 1 -10 -26 GD 6D 11 -3 -23 GD 18 15	BP 10 8 6 6 6 7 2 BP 8 7 6 5 7 BP 8 4 4 4 2 BP 8 6
Southern Conference Mid South Division Memphis Express Texas Spurs Austin Lightning Nashville Metros Lousiana Outlaws Houston Toros Southeast Division Tampa Bay Hawks Bradenton Academics Central Florida Kraze Palm Beach Pumas Cocoa Expos Western Conference Northwest Division Spokane Shadow Seattle Sounders Select** Cascade Surge Yakima Reds Calgary Storm Prospects Southwest Division Chico Rooks So. California Seanorses Orange County Blue Star	Pts 60 56 40 36 28 19 Pts 64 48 43 33 24 Pts 53 41 40 26 25 Pts 65 35 35	GP 18 18 18 18 18 18 18 18 18 18 18 18 18	12 12 8 7 5 4 W 14 10 9 7 4 W 11 9 9 5 5 5 W 11 9 7 1 7	L 4 6 8 9 12 13 L 4 7 8 11 13 L 6 3 9 11 10 L 4 7 9	T 2 0 2 2 1 1 T 0 1 1 0 1 T 1 2 0 2 3 T 1 0 2	GF 45 48 636 37 39 27 GF 51 43 34 43 32 35 GF 40 40 40 40 40 40 40 40 40 40 40 40 40	9 30 42 48 60 GA 27 31 33 42 61 GA 23 22 33 44 GA 228 26	26 18 -6 3 -9 -33 GD 24 12 1 -10 -26 GD 16 11 -1 -3 -23 GD 18 15 3 15 16 17 17 18 18 18 18 18 18 18 18 18 18 18 18 18	BP 10 8 6 6 7 2 BP 8 7 6 5 7 BP 8 4 4 4 2 BP 8 6 5
Southern Conference Mid South Division Memphis Express Texas Spurs Texas Spurs Austin Lightning Nashville Metros Lousiana Outlaws Houston Toros Southeast Division Tampa Bay Hawks Bradenton Academics Central Florida Kraze Palm Beach Pumas Cocoa Expos Western Conference Northwest Division Spokane Shadow Seattle Sounders Select** Cascade Surge Yakima Reds Calgary Storm Prospects Southwest Division Chico Rooks So. California Seahorses	Pts 60 56 40 36 28 19 Pts 64 48 43 33 24 Pts 53 41 40 26 25 Pts 50 50	18 18 18 18 18 18 18 18 18 18 18 18 18 1	W 12 12 8 7 5 4 W 14 10 9 7 4 W 11 9 9 5 5 W 13 11	4 6 8 9 12 13 L 4 7 8 11 13 L 6 3 9 11 10 L 4 7	T 2 0 2 2 1 1 T 0 1 1 0 1 T 1 2 0 2 3 T 1 0	GF 45 48 36 37 39 27 GF 51 43 32 35 GF 40 43	9 30 42 34 48 60 GA 27 31 33 42 61 GA 23 22 32 33 44 GA 22 28	26 18 -6 3 -9 -33 GD 24 12 1 -10 -26 GD 6D 11 -3 -23 GD 18 15	BP 10 8 6 6 6 7 2 BP 8 7 6 5 7 BP 8 4 4 4 2 BP 8 6

Note: Four points for regulation or overtime win, one point for a tie, one bonus point for scoring three or more goals in a game. A Provisional Schedule - not eligible for playoffs, *-One point deduction for using an ineligible player.

2002 PDL PLAYOFF5

Central Conference @ Des Moines Conference Semifinals Mid Michigan 3, Des Moines 1 Boulder 3, Chicago FR 1 Conference Final Boulder 0 (7), Mid Michigan 0 (6) (PK)

Eastern Conference @ Vermont Conference Semifinals

Cape Cod 2, Williamsburg 0 Raleigh 1, Vermont 0 Conference Final Raleigh 0, Cape Cod 1

Southern Conference @ Memphis Conference Semifinals Bradenton 1, Memphis 0 (OT) Texas 2, Tampa Bay 4

Conference Final Bradenton 3, Tampa Bay 2 Western Conference @ Spokane

Conference Semifinals Southern California 2, Spokane 0 Cascade 1, Chico 0 Conference Final

Cascade 2, Southern California 3 PDL Semifinals

Southern California 1 @ Boulder 5 Cape Cod 3 @ Bradenton 2

PDL Championship Saturday, August 10, 2002 Boulder 1 @ Cape Cod 2 (OT)

Central Conference								
Great Lakes Division*	GP	w	L	т	GF	GA	ВР	Pts
Chicago Fire Reserves	20	15	4	1	49	18	11	72
West Michigan Edge*	20	13	7	ò	50	42	10	61
Indiana Invaders	19	9	9	1	37	41	9	46
Mid Michigan Bucks	20	10	9	1	43	46	7	48
Kalamazoo Kingdom	20	9	10	1	47	39	7	44
Dayton Gemini	19	5	14	0	24	48	3	23
Heartland Division	GP	w	L	Т	GF	GA	BP	Pts
Sioux Falls SpitFire	20	17	2	1	54	23	9	76
Des Moines Menace	20	11	7	2	38	23	6	52
Chicago Eagles Select	20	8	10	2	34	34	4	38
Thunder Bay Chill	20	6	13	1	26	48	3	28
Twin Cities Phoenix	20	3	17	0	34	61	3	15
Mid-South Division	GP	W	L	Т_	GF	GA	BP	Pts Pts
Texas Spurs	20	16	3	1	68	22	12	76
Lafayette Lightning	20	13	5	2	50	49	11	65
Louisiana Outlaws	20	7	12	1	40	56	7	36
West Dallas Kings	20	6	14	0	33	49	4	28
Eastern Conference								
Northeast Division	GP	W	L	Т_	GF	GA	BP	Pts
Westchester Flames	20	13	4	3	48	25	10	65
Brooklyn Knights	20	13	6	1	50	27	8	61
Vermont Voltage	20	10	7	3	51	25	8	51
New York Freedoms	20	10	8	2	42	35	8	50
North Jersey Imperials	20	10	7	3	42	40	7	50
Cape Cod Crusaders	20	9	8	3	39	36	5	44
Chesapeake Dragons	20	5 1	13	2	32	48	4	26
Jersey Falcons	20 GP	w	19 L	0 T	19 GF	89 GA	ВP	6 Pts
Southeast Division* Cocoa Expos	20	14	5	1	55	37	9	66
Miami Strike Force	20	13	7	ó	46	38	8	60
Bradenton Academics	19	9	9	1	40	34	6	43
Central Florida Kraze	20	9	11	0	38	36	4	40
Tampa Bay Hawks	20	6	13	1	39	42	6	31
Palm Beach Pumas	19	6	12	1	30	58	4	29
Western Conference		•			-	-	•	
Northwest Division	GP	w	L	т	GF	GA	ВР	Pts
Calgary Storm	20	18	2	ō	47	9	8	80
Seattle Sounders Select	20	15	5	Ö	47	25	8	68
Spokane Shadow	20	12	8	ŏ	42	31	6	54
Cascade Surge	20	7	13	ō	27	42	3	31
Yakima Reds	20	5	14	1	22	49	1	22
Okanagan Predators	20	2	17	1	18	47	1	10
Rocky Mountain Division^	GP	w	L	Т	GF	GA	BP	Pts
Denver Cougars	20	15	4	1	62	29	11	72
Boulder Nova	19	11	8	0	46	35	10	54
Wichita Jets	19	7	12	0	29	52	5	33
Colorado Springs Ascent	19	4	14	1	32	63	6	23
Kansas City Brass	17	2	15	0	27	53	4	12
Southwest Division	GP	W	L	Т	GF	GA	BP	Pts Pts
Orange County Blue Star	20	14	6	0	51	34	10	66
Southern California Seahorses	20	13	6	1	56	29	9	62
Central Coast Roadrunners	20	12	8	0	47	34	8	56
San Fernando Valley Heroes	20	7	11	2	38	43	5	35
San Gabriel Valley Highlanders	20	1	17	2	12	83	1	7

Note: Four points for regulation or overtime win, one point for a tie, one bonus point for scoring three or more goals in a game. * Received a one-point deduction due to the use of

an ineligible player

^- Denotes standings based on point percentage (points divided by points possible) for

2001 PDL PLAYOFFS

Central Conference Conference Semifinals Chicago FR 1, Texas 0 Sioux Falls 3, Lafayette 1 Conference Final Sioux Falls 1, Chicago 0

unequal games

Eastern ConferenceConference Semifinals Westchester 2, Miami 1 Cocoa 3, Brooklyn 2 Conference Final Westchester 3, Cocoa 1

Western Conference Conference Semifinals Seattle 3. Denver 1. Calgary 2, Orange County 1 Conference Final Calgary 3, Seattle 0

PDL Championship @ Des Moines, Iowa **PDL Semifinals**

Calgary 2, Des Moines 1 Westchester 5, Sioux Falls 1 **PDL Third Place** Sioux Falls 1, Des Moines 0

PDL Championship Saturday, August 4, 2001 Westchester 3, Calgary 1

2000 PDL STANDINGS

EUUU PUL SIAN	DIIZ		•					
Eastern Conference								
Northeast Division	GP	W	L	<u>T</u>	GF	GA	BP	Pts
Westchester Flames	18	15	3	0	47	21	10	70
Vermont Voltage	18	11	6	1	37	22	8	53
New York Freedoms	18	10	7	1	45	24	8	49
Brooklyn Knights	18	9	8	1	30	32	4	41
North Jersey Imperials	18	7	11	0	38	49	6	34
New Brunswick Brigade	18	2	15	1	22	55	1_	10
Southeast Division	GP	W	Ļ	Ţ	GF	GA	BP	Pts
Tampa Bay Hawks	18 18	12 11	5 6	1	52 43	35 27	9	58 53
Bradenton Academics	18	11	6	1	38	27	6	53 51
Cocoa Expos Central Florida Kraze	18	10	6	2	36 46	34	8	50
Palm Beach Pumas	18	8	8	2	39	43	7	41
South Florida Future	18	8	10	0	30	43	3	35
Broward County Wolfpack	18	4	12	2	36	56	7	25
Miami Breakers	18	3	14	1	27	46	5	18
	10	J	14		21	40	3	10
Central Conference Great Lakes Division	GP	w	L	т	GF	GA	ВР	Pts
Mid Michigan Bucks	18	14	3	+	64	21	14	71
Dayton Gems	18	9	8	i	37	35	7	44
West Michigan Edge	18	9	9	ó	32	38	7	43
Kalamazoo Kingdom	18	9	9	Ô	37	37	7	43
Indiana Invaders	18	8	10	0	35	43	5	37
Lexington Bluegrass Bandits	18	5	13	0	26	47	5	25
Heartland Division	GP	w	Ľ	Ť	ĞF	ĠΑ	ВP	Pts
Chicago Sockers	18	13	5	0	45	17	10	62
Rockford Raptors	18	9	7	2	38	35	8	46
Des Moines Menace	18	10	8	0	36	28	5	45
Wisconsin Rebels	18	9	8	1	34	25	6	43
Twin Cities Tornado	18	7	9	2	26	33	2	32
Thunder Bay Chill	18	4	13	1	20	49	2	19
Western Conference								
Northwest Division	GP	w	L		GF	GΑ	BP	Pts Pts
Yakima Reds	18	12	5	1	59	29	11	60
Spokane Shadow	18	11	4	3	43	36	7	54
Seattle Sounders Select	18	11	6	1	33	28	6	51
Abbotsford 86ers Select	18	8	9	1	49	44	9	42
Cascade Surge	18	5	11	2	34	38	6	28
Willamette Valley Firebirds	18	3	15	0	28	71	4	16
Rocky Mountain Division	GP	W	ㅗ	Ţ	GF	GA	BP	Pts
Colorado Comets	18	12	5	1	51	29	7	56
Wichita Jets	18	8	8	2	46	60	7	41
Boulder Nova	18	8	9	1	38	32	7	40
Kansas City Brass	18	5	11	2	41	56	6	28
Colorado Springs Ascent	18	5 W	11	2 T	27	46	3	25
Southwest Division	GP		Ļ		GF	GA	BP	Pts
San Fernando V. Heroes	18 18	11 11	7	0	57	48	12 9	56
Central Coast Roadrunners	18	7	7 11	0	51 32	39 43	4	53 32
Nevada Zephyrs San Gabriel V. Highlanders	18	4	14	0	35	66	4	19
•		-						
Provisional Teams Louisiana Outlaws	GP 12	<u>W</u>	<u>L</u> 5	<u>T</u>	GF 25	GA 25	BP 5	<u>Pts</u> 27
Alabama Saints	7	1	4	2	6	14	1	7
Central Jersey Riptide	10	1	9	0	10	31	1	5
* - San Gabriel Valley received a one								
Can Cabillat Valley received a title	Ponit	Jodt	ouoli	.01	JJ6 01	an nie	givie	player

2000 PDL PLAYOFFS

Central Conference @ Arlington Heights, Illinois

Conference Semifinals Friday, August 4, 2000 Rockford 0 vs. Dayton 1 West Michigan 0 vs. Chicago 6

Conference Final Saturday, August 5, 2000 Dayton 0 vs. Chicago 2 Eastern Conference @ Bradenton, Florida

Conference Semifinals Saturday, August 5, 2000 Vermont 2 (2) vs. Tampa Bay 2 (4) (PK)

Bradenton 0 vs. Westchester 1 Conference Final

Sunday, August 6, 2000 Tampa Bay 0 vs. Westchester 1 Western Conference @ Spokane, Washington

Conference Semifinals Saturday, August 5, 2000 San Fernando V 1 vs. Colorado 4 Spokane 0 vs. Yakima 2

Conference Final Sunday, August 6, 2000 Colorado 0 vs. Yakima 1 PDL National Championship @ Saginaw, Michigan

PDL Semifinals Friday, August 11, 2000 Yakima 2 vs. Mid Michigan 5 Chicago 5 vs. Westchester 0 **PDL Third Place**

Saturday, August 12, 2000 Yakima 2 vs. Westchester 5

PDL National Championship Saturday, August 12, 2000 Chicago 1 vs. Mid Michigan 0

Western Conference Northwest Division	GP	w	L	sw	SL	GF	GA	ВР	Pts	Um	A
Willamette Valley Firebirds	16	14	2	0	0	54	20	10	66	8-0	<u>Aw</u> 6-2
Spokane Shadow	16	10	6	0	Ö	36	21	8	48	7-1	3-5
Abbotsford 86ers	16	8	8	ő	1	36	32	7	40	5-3	3-5
Seattle Sounders Select	16	8	8	2	ò	19	32	1	29	5-3	3-5
Yakima Reds	16	6	10	1	1	31	43	6	29	3-5	3-5
Cascade Surge	16	2	14	0	1	19	47	3	12	2-6	0-8
Southwest Division	GP	W	L	SW	SL	GF	GA	BP	Pts	Hm	Aw
San Fernando V Heroes	16	13	3	4	0	53	21	8	52	8-0	5-3
Central Coast Roadrunners	16	8	8	1	1	32	24	7	38	5-3	3-5
Nevada Zephyrs	16	7	9	0	0	26	31	4	32	6-2	1-7
San Gabriel V Highlanders*	16	6	10	0	0	33	51	6	27	5-4	1-6
Silicon Valley Ambassadors		5	11	0	2	23	44	2	24	4-4	1-7
Tucson Amigos	16	3	13	0	2	23	41	1	15	3-5	8-0
Central Conference Heartland Division	GP	w		SW	SL	GF	GA	BP	Pts	Hm	Aw
Twin Cities Tornado	16	14	2	0	0	55	18	9	65	7-1	7-1
Sioux City Breeze	16	13	3	Ö	Ö	52	25	9	61	9-0	4-3
Colorado Comets ^	15	8	7	ō	1	48	33	9	42	5-3	3-4
Des Moines Menace	16	7	9	0	1	33	36	5	34	5-4	2-5
Kansas City Brass	16	6	10	2	0	23	38	4	24	3-4	3-6
Team St. Louis [^]	6	5	1	0	0	28	8	4	24	3-0	2-1
Wichita Blues [^]	11	3	8	0	2	13	43	2	16	3-2	0-6
Colorado Springs Stampede'	15	3	12	2	0	21	52	2	10	2-6	1-6
Great Lakes Division	GP	W	L	SW	SL	GF	GA	BP	Pts	Hm	Aw
Mid Michigan Bucks	16	14	2	1	0	62	14	11	65	7-1	7-1
Chicago Sockers	16	12	4	1	1	41	14	7	54	6-2	6-2
Wisconsin Rebels	16	11	5	1	0	45	37	9	51	5-3	6-2
Indiana Invaders	16	7	9	0	0	34	44	7	35	3-5	4-4
Kalamazoo Kingdom	16	6	10 14	1	1	28 23	45	5 3	28	4-4 2-7	2-6
Rockford Raptors	16 16	2	14	0	0	17	61 49	2	13 5	2-7	0-7 0-8
West Michigan Explosion Eastern Conference	10	2	14	U	U	17	49	2	5	2-0	0-0
Southeast Division	GP	w	L	sw	SL	GF	GA	ВР	Pts	Hm	Aw
Jackson Chargers	16	14	2	0	0	67	12	11	67	8-1	6-1
Cocoa Expos	16	12	4	2	0	58	24	10	54	8-2	4-2
Central Florida Kraze	16	10	6	0	1	47	23	8	49	5-3	5-3
Miami Breakers	16	9	7	1	0	29	32	6	40	5-3	4-4
Bradenton Academics	16	8	8	0	1	28	32	5	38	3-5	5-3
Clarksville Gunners	16	6	10	1	1	28	37	3	26	5-4	1-6
Miami Tango	16	5	11	1	0	25	61	5	23	3-5	2-6
Lexington Bluegrass Bandits Orlando Nighthawks	16	3 1	3 15	0	0 1	17 13	14 63	4 0	16 5	2-1 1-6	1-2 0-9
Northeast Division	GP	w	L	sw	SL	GF	GA	ВР	Pts	Hm	Aw
New York Freedoms	16	11	5	1	1	40	27	9	52	5-3	6-2
Central Jersey Riptide*	16	8	8	0	1	40	28	9	36	5-4	3-4
Brooklyn Knights	16	7	9	2	0	29	42	5	29	4-4	3-5
Westchester Flames	16	7	9	1	0	19	32	3	29	3-4	4-5
Vermont Voltage	16	4	12	0	1	26	42	4	21	4-4	0-8
NY Capital District Shockers		2	14	0	0	18	65	. 1	9	2-6	8-0
^ Colorado and Colorado Springs -	nostno	ned ga	me not	resched	med: L	exinator	Stio	uus and	vvichita	were n	rovi-

Colorado and Colorado Springs - postponed game not rescheduled; Lexington, St. Louis and Wichita were provisional; "Central Jersey received a six-point deduction due to two forfeits; San Gabriel Valley received a three-point deduction due to a forfeit

1999 PDL PLAYOFF5

Central Conference Championship @ Saginaw, Michigan Friday August 6, 1999 Sioux City 2 @ Mid Michigan 1 Chicago 2 @ TwinCitles 0 Saturday August 7, 1999 Chicago 3 @ Sioux City 1

Eastern Conference Championship

@ Jackson, Mississippi Friday August 6, 1999 Brooklyn 1 @ Jackson 9 New York 3 @ Cocoa 1 Saturday August 7, 1999 New York 1 @ Jackson 0

Western Conference Championship @ Glendora, California Saturday August 7, 1999 Willamette V 1 @ C. Coast 0 Abbotsford 2 @ San Fernando 1 Sunday August 8, 1999 Abbotsford 1 @ Willamette Valley 5

PDL National Championship

@ Spokane, Washington Saturday August 14, 1999 New York 0, Chicago 1 Willamette Valley 1, Spokane 2 Sunday August 15, 1999 **Third Place Game** New York 5, Willamette Valley 2

PDL Championship Chicago 3, Spokane 1





Northwest Division	GP	w	L	GF	GA	PTS	SW	SL
Spokane Shadow	16	13	3	62	15	39	0	0
Yakima Reds	16	9	7	40	28	27	0	0
Seattle BigFoot	16	11	5	28	32	27	3	0
Casade Surge	16	9	7	28	28	23	2	2
Okanagan Challenge Seattle Hibernian	8	2	6	6	23	6	0	1
Vancouver 86ers Selects	8	1	6 7	5 11	16 19	6 3	0	2
Abbotsford Action	8	1	7	9	28	1	1	0
	GP	w				-	-	-
Southwest Division	16	15	<u>L</u> 1	GF 44	GA	PTS 43	SW	SL
Silicon Valley Ambassadors San Gabriel V Highlanders	16	11	5	44	20 27	31	1	0
Southern California Chivas	16	7	9	30	26	21	Ó	1
Central Coast Roadrunners	16	5	11	31	39	15	Ö	ó
No. Arizona Prospectors	16	2	14	23	66	4	1	1
Central Division	GP	w	Ľ	GF	GA	PTS	SW	SL
Colorado Comets	16	13	3	40	16	39	0	1
Des Moines Menace	16	11	5	51	27	29	2	- i
Twin Cities Tornado	16	9	7	33	32	27	ō	- 1
Kansas City Brass	16	7	9	42	29	21	ō	- 1
Sioux City Breeze	16	7	9	28	31	17	2	- 1
Colorado Springs Stampede	16	5	11	20	46	13	1	0
Great Lakes Division	GP	w	L	GF	GA	PTS	SW	SL
Detroit Dynamite	16	14	2	45	24	38	2	0
Mid Michigan Bucks	16	11	5	38	19	33	0	1
Kalamazoo Kingdom	16	7	9	30	34	21	0	1
Indiana Invaders	16	7	9	26	33	19	1	0
Fox River Rebels	16	6	10	30	37	18	0	0
Lansing Locomotive	16	3	13	36	42	6	0	1
Grand Rapids Explosion	16	0	16	6	56	0	0	0
Southeast Division	GP	w	<u> </u>	GF	GA	PTS	SW	SL
Jackson Chargers	16	16	0	104	17	48	0	0
Cocoa Expos	16	9	7	41	36	27	0	0
Bradenton Academics	16 16	9		50	42 48	25		0
Alabama Saints Miami Tango	16 16	7	9	40 41	48 39	21 19	0	0
Central Florida Lionhearts	16	6	10	40	55	16	1	0
South Florida Future	16	5	11	28	79	13	1	1

1997 PDL STANDINGS

Northwest Division	GP	w	L	GF	GA	PTS	SW	SL
Spokane Shadow	16	14	2	37	16	42	0	0
Yakima Reds	16	7	9	31	31	21	0	1
Cascade Surge	16	8	8	28	23	20	2	1
Bellingham Orcas	16	6	10	26	40	18	0	1
Puget Sound BigFoot	16	5	11	27	39	13	1	0
Southwest Division	GP	w	L	GF	GA	PTS	SW	SL
San Gabriel V Highlanders	16	12	4	43	20	36	1	0
Central Coast Roadrunners	16	11	5	34	17	31	1	2
Tucson Amigos	16	6	10	19	43	16	1	0
Southern California Chivas	16	6	10	21	36	14	2	0
North Central Division	GP	W	L	GF	GA	PTS	SW	SL
Mid Michigan Bucks	16	12	4	41	24	36	0	1
Detroit Dynamite	16	10	6	41	20	28	1	2
Kalamazoo Kingdom	16	10	6	32	25	26	2	1
Grand Rapids Explosion	16	8	8	35	27	22	1	1
Michigan Madness	16	1	15	11	66	1	1	0
Central Division	GP	w	L	GF	GA	PTS	SW	SL
Lincoln Brigade	16	12	4	34	23	32	2	0
Omaha Flames	16	9	7	39	28	27	0	1
Sioux City Breeze	16	8	8	26	38	24	0	0
Des Moines Menace	16	7	9	29	27	19	1	0
Colorado Springs Stampede	16	6	10	23	33	18	0	1
Twin Cities Tornado	16	5	11	20	39	11	2	1
Mid-South Division	GP	W	L_	GF	GA	PTS	SW	SL
Cincinnati Riverhawks	16	10	6	48	31	30	0	0
Jackson Chargers	16	10	6	50	25	28	1	0
Lexington Bluegrass Bandits	16	10	6	43	20	26	2	3
Alabama Saints	16	5	11	31	34	15	0	1
Chattanooga Express	16	5	11	16	52	13	1	1
Southeast Division	GP	W	L	GF	GA	PTS	SW	SL
Cocoa Expos	16	12	4	46	23	34	1	2
South Florida Future	16	11	5	42	22	31	1	0
West Florida Fury	16	10	6	32	23	26	2	1
Miami Breakers	16	8	8	41	24	24	0	1
SW Florida Manatees	16	0	16	9	74	0	0	0

1998 PDL PLAYOFF5

Southeast Division

Semifinals Jackson 7, Miami 0 Cocoa 4, Bradenton 3

Jackson 8, Cocoa 2

Central Division Semifinals

Kansas City 1, Colorado 0 Des Moines 2, Twin Cities 1 (OT)

Des Moines 3, Kansas City 2 (OT)

Great Lakes Division

Semifinals

Mid Michigan 3, Indiana 0 Detroit 3, Fox River 2 Final

Mid Michigan 2, Detroit 0

Southwest Division

Semifinals

Central Coast 2, Silicon Valley 1 (OT) San Gabriel 2, Southern California 0

Final

San Gabriel 4, Central Coast 2

Northwest Division

Semi-finals Okanagan 2, Spokane 1

Yakima 1, Seattle 0

Final

Yakima 4, Okanagan 1

Round-of-Six

Jackson 3, Mid Michigan 2

Des Moines 3, Cocoa 1 San Gabriel 4, Yakima 2 Semifinals

San Gabriel 3, Des Moines 1

Jackson 2, Kalamazoo 0

Third Place Des Moines 4, Kalamazoo 1

San Gabriel 3, Jackson 2

1997 PDL PLAYOFFS

Southeast Division

Semifinals Cocoa 5, Miami 2

West Florida 4. South Florida 0

Final Cocoa 3, West Florida 1

Mid-South Division

Semifinals Cincinnati 7, Alabama 4

Jackson 1, Lexington 0 (OT)

Jackson 3, Cincinnati 0

Central Division

Semifinals
Des Moines 4, Lincoln 0

Omaha 5, Sioux City 3

Final
Des Moines 6, Omaha 0

North Central Division

Semifinals Kalamazoo 1, Detroit 0 (OT)

Mid Michigan 4, Grand Rapids 3

Mid Michigan 1, Kalamazoo 0 (SO)

Southwest Division Final

San Gabriel Valley 2, Tucson 1

Northwest Division Semifinals

Spokane 5, Bellingham 4 (SO)

Yakima 1, Cascade 0 Final

Spokane 2, Yakima 0

Conference Finals

Cocoa 2, Jackson 1 Mid Michigan 3, Des Moines 0 an Gabriel Valley 1, Spokane 0

Semifinals

Central Coast 2, Mid Michigan 2 Cocoa 1, San Gabriel Valley 0 (SO)

Third Place

San Gabriel Valley 3, Mid Michigan 2

Final

Central Coast 2, Cocoa 1

Western Conference						
Northwest Division	GP	W	L_	GF	GA	PTS
Spokane Shadow	14	12	2	34	17	34
San Francisco Bay Seals	14	10	4	35	15	30
Colorado Springs Stampede	14	9	5	20	12	25
Puget Sound Hammers	14	8	6	31	23	24
Willamette Valley Firebirds	14	5	9	21	31	15
Bellingham Orcas	14	3	11	17	50	9
Southern Division	GP	W	_Ļ_	GF	GA	PTS
Central Coast Roadrunners	14	12	2	38	16	34
San Diego Top Guns	14	9	5	28	22	25
Arizona Phoenix	14	7	7	32	31	21
Tucson Amigos	14	7	7	24	29	21
Fontana Falcons	14	5	9	31	32	15
Southern California Gunners	14	3	11	19	28	9
Central Conference						
Northern Division	GP	W	_Ļ_	GF	GA	PTS
Lexington Bluegrass Bandits	14	10	4	32	18	28
Michigan Madness	14	9	5	22	26	25
Mid Michigan Bucks	14	8	6	24	18	22
Detroit Dynamite	14	8	6	34	19	22
Kalamazoo Kingdom	14	5	9	18	22	15
Grand Rapids Explosion	7	0	7	6	21	0
Southern Division	GP	W	<u> </u>	GF	GA	PTS
Austin Lone Stars	14	10	4	41	17	30
Sioux City Breeze	14	10	4	27	23	26
Omaha Flames	14	8	6	39	22	24
Des Moines Menace	14	7	7	22	21	21
Oklahoma City Heat	14	7	7	22	26	21
Wichita Blue	14	5	9	18	34	15
Eastern Conference						
Northern Division	GP	W	<u> </u>	GF	GA	PTS
Roanoke RiverDawgs	14	10	4	49	26	30
Jackson Chargers	14	8	6	34	24	22
Nashville Metros	14	7	7	34	26	17
Birmingham Grasshoppers	14	4	10	20	33	12
Southern Division	GP	W	Ļ	GF	GA	PTS
Cocoa Expos	14	10	4	45	22	28
Orlando Lions	14	9	5	25	28	25
Florida Strikers	14	7	7	31	33	19
West Florida Fury	14	5	9	29	36	15
Miami Tango	14	4	10	29	37	12
South Florida Future	14	0	14	17	63	0

1996 PDL PLAYOFFS

Western Conference Northern Division

Spokane 2, Puget Sound 1 San Francisco Bay 2, Colorado Springs 1 Final

San Francisco Bay 2, Spokane 1 Southern Division

Semifinals Central Coast 7, Tucson 0 San Diego 3, Arizona 1 Final

Central Coast 3, San Diego 2

Central Conference Northern Division Semifinals

Mid Michigan 3, Michigan 0 (OT) Lexington 5, Kalamazoo 4 (SO) Final

Mid Michigan 1, Lexington 0 (SO) Southern Division Semifinals Austin 1, Des Moines 0 (OT

Omaha 3, Sioux City 1 Final

Omaha 3, Austin 2 (OT) Eastern Conference

Play-In Nashville 2, Roanoke 1 (OT) Florida 4. West Florida 3 (SO) First Round Nashville 1, Florida 0

Jackson 3, Nashville 2 (OT

Premier Six

San Francisco Bay 3, Omaha 2 Central Coast 3, Mid Michigan 0 Jackson 1, Cocoa 0 San Francisco Bay 4, Mid Michigan 0 Central Coast 2, Jackson 1 (OT) Cocoa 4, Omaha 1

Central Coast 1, San Francisco Bay 0

1995 PDL STANDINGS

Eastern Division	GP	W	L	GF	GA	BNS		SW	SL
Cocoa Expos	18	16	2	62	20	44	138	1	0
Richmond Kickers	18	15	3	47	21	40	128	1	0
Nashville Metros	18	12	6	47	34	41	113	0	0
Jackson Chargers	18	13	5	43	26	36	110	2	0
Birmingham Grasshoppers	18	10	8	45	46	39	97	1	0
Washington Mustangs	18	7	11	30	42	29	73	0	1
Roanoke River Dawgs	18	5	13	40	51	31	59	1	0
Orlando Lions	18	4	14	31	63	25	45	0	- 1
Columbia Heat	18	4	14	30	47	23	45	0	- 1
South Florida Future	16	3	13	15	44	14	34	0	1
Central Division	GP	w	L	GF	GA	BNS	PTS	SW	SL
Sioux City Breeze	18	11	7	55	37	35	101	0	0
Austin Lone Stars	18	10	8	57	30	38	98	0	0
Des Moines Menace	18	10	8	53	37	35	97	0	1
Oklahoma City Slickers	18	7	11	28	51	25	67	1	1
Wichita Blue Angels	18	6	12	32	63	29	65	1	1
Ann Arbor Elites	18	5	13	24	56	23	51	1	- 1
Grand Rapids Explosion	18	3	15	30	71	27	45	0	0
Arkansas A's	18	2	16	17	67	17	29	0	0
Western Division	GP	W	L	GF	GA	BNS	PTS	SW	SL
San Francisco All-Blacks	18	17	1	46	24	42	142	1	0
Colorado Springs Stampede		11	7	49	28	36	102	0	0
Tucson Amigos	18	12	6	38	26	32	102	1	0
North Bay Breakers	18	10	8	40	40	36	90	0	0
Puget Sound Hammers	18	10	8	35	28	32	70	1	0
Arizona Cotton	18	7	11	35	50	28	70	0	0
Montclair Falcons	18	6	12	29	42	22	58	1	1
Inland Empire Panteras	18	5	13	24	56	23	53	1	1
Shasta Scorchers	18	1	17	21	73	20	26	0	0

1995 PDL PLAYOFFS

Central Division

Semifinals
Sioux City 7, Oklahoma City 0 Des Moines 3, Austin 2 (OT)

Des Moines 1, Sioux City 0

Eastern Division

Semifinals Cocoa 3, Jackson 1

Birmingham 3, Nashville 2

Cocoa 3, Birmingham 1

Western Division

Semifinals Colorado Springs 2, North Bay 0 San Francisco 6, Tucson 2

Final
San Francisco 1, Colorado Springs 0

Championship

Semifinals
Cocoa 3, Des Moines 1
Richmond 1, San Francisco 0 (SO)

Third Place San Francisco 4, Des Moines 1

Final

Richmond 3, Cocoa 1

1994 USISL STANDINGS

Booific Division	CB	w		C.E.	CA.	PTS
Pacific Division San Francisco All Blacks	<u>GP</u> 18	15	3	<u>GF</u> 59	GA 20	134
North Bay Breakers	18	14	4	55	29	125
CCV Hydra	18	13	5	62	31	122
Chico Rooks	18	12	6	43	30	108
San Francisco Bay Diablos	18 18	10 9	8	42 42	48 28	92 85
Silicon Valley Firebirds Reno Rattlers	18	7	11	38	45	71
Hawaii Tsunami	18	3	15	24	77	40
Santa Cruz Surf	18	2	16	21	61	32
Shasta Scorchers	18	2	16	20	63	31
Southwest Division	GP 18	W		GF_	GA 32	PTS 132
Los Angeles Cobras El Paso Patriots	18	13	5	70 57	28	120
Valley Golden Eagles	18	12	6	48	40	110
Montclair Falcons	18	10	8	40	34	94
Arizona Cotton	18	7	11	49	33	79
Tucson Amigos New Mexico Chiles	18 18	7 7	11 11	44 32	43 48	75 66
Las Vegas Quicksilvers	18	3	15	31	84	48
San Diego Top Guns	9	4	5	16	19	37
South Central Division	GP	w	L	GF	GA	PTS
Tulsa Roughnecks	18	16		52	18	132
D/FW Toros	18	12	6	51	40	112
San Antonio Pumas Austin Lone Stars	18 18	11 11	7 7	53 62	30 51	107 106
Texas Lightning	18	11	7	60	31	103
Dallas Rockets	18	9	9	39	48	86
Oklahoma City Slickers	18	4	14	28	57	46
Wichita Blue Angels	17	0	17	16	119	16
Midwest Division	GP 18	W 18	0	GF 61	GA 14	PTS 170
Minnesota Thunder Milwaukee Rampage	18	16	2	81	18	161
Columbus Xoggz	18	11	7	39	37	112
St. Louis Knights	18	11	7	46	37	108
Detroit Wheels	18	9	9	35	38	98
Rockford Raptors	18	10	8	36	34	98
Des Moines Menace Cincinnati Cheetahs	18 18	5 5	13 13	37 38	46 40	63 59
Sioux City Breeze	18	1	17	15	64	23
Midsouth Division	GP	W	L	GF	GA	PTS
Louisville Thoroughbreads	18	13	5	53	35	114
New Orleans Gamblers Birmingham Grasshoppers	18 18	12 13	6 5	38 36	23 19	107 104
Lexington Bluegrass Bandits	18	10	8	32	25	87
Nashville Metros	18	7	11	43	43	78
Chattanooga Express	18	5	13	16	45	54
Arkansas A's	18	4	14	22	62	45
Memphis Jaguars	11 GP	W	9 L	19 GF	34 GA	29 PTS
Northeast Division Long Island Rough Riders	18	13	5	35	19	117
North Jersey Imperials	18	12	6	39	23	110
Cape Cod Crusaders	18	10	8	39	25	98
Jersey Dragons	18	11	7	28	25	98
Delaware Wizards New York Fever	18 18	9 7	9 11	28 29	25 32	89 82
Boston Storm	18	5	13	24	47	65
Connecticut Wolves	18	6	12	14	32	59
Philadelphia Freedom	18	6	12	21	36	58
Atlantic Division	GP	W	<u> </u>	GF	GA	PTS
Greensboro Dynamo	18 18	16 14	2	60 36	22	143 111
Charleston Battery Charlotte Eagles	18	10	8	36 44	15 32	95
Raleigh Flyers	18	9	9	33	33	90
Hampton Roads Hurricanes	18	10	8	32	27	84
Columbia Heat	18	9	9	32	39	82
Washington Mustangs Baltimore Bays	18 18	11 6	7 12	33 26	29 39	80 59
Richmond Kickers	18	4	14	21	43	44
Southeast Division	GP	w	Ĺ	ĞF	GA	PTS
Cocoa Expos	17	16	1	69	13	128
Atlanta Magic	17	11	6	44	36	104
Florida Stars	17	11	6	65	36	97
Orlando Lions Boca Raton Sabres	17 18	7 6	10 12	50 37	46 48	81 73
Ft. Lauderdale Kicks	17	5	12	25	53	53
South Florida Flamingos	17	3	14	19	80	37
3						

1994 USISL PLAYOFFS

Pacific Divisio	n
Semifinals	
Chico 1, San F North Bay 3, C	
Final	
	h Bay (0-1, 2-1, 1-0)
Southwest Div	ision
Semifinals	Montalair 2
Los Angeles 7, Valley 5, El Pas	
Final	
Los Angeles de	f. Valley (0-6, 3-0, 2-0)
South Central	Division
Preliminary Austin 3, Texas	2 (OT)
Semifinals	2 (01)
Austin 4, Tulsa	
D/FW 4, San A	ntonio 3
Final D/FW def. Aust	in (4-2 2-0)
Midwest Divis	
Semifinals	011
Minnesota 3, S	
Milwaukee 1, C	olumbus 0
Final Minnesota def.	Milwaukee (3-2, 3-1)
Midsouth Divis	
Semifinals	
Lexington 4, Lo	
Birmingham 1, Final	New Orleans 0
	f. Lexington (2-0, 2-1)
Northeast Divi	
Preliminary	
Jersey 2, Delay	vare 0
Semifinals Long Island 2,	Jersey 1
North Jersey 1,	Cape Cod 0 (CK)
Final	
	. North Jersey (3-2, 1-0)
Atlantic Division Semifinals	on
	lampton Roads 1
Charlotte 2, Ra	leigh 0
Final	Charlette (2.2.2.4)
Southeast Div	Charlotte (3-2, 3-1)
Semifinals	ision
Cocoa 7, Orlan	do 1
Atlanta 1, Florid	la 0
Final	nta (0-1, 2-0, 5-1)
Sizzlin' Nine	nta (0-1, 2-0, 3-1)
Group A:	Greensboro 6, Birmingham 1
•	D/FW 4, Birmingham 1
Croup P:	Greensboro 8, D/FW 2
Group B:	Charleston 4, Cocoa 2 Charleston 5, Chico 0
	Cocoa 6, Chico 0
Group C:	Minnesota 4, Long Island 2 Los Angeles 3, Minnesota 2 (SO)
	Los Angeles 3, Minnesota 2 (SO) Long Island 8, Los Angeles 2
Semifinals	
Greensboro 2,	Long Island 1 (OT)
Minnesota 5, C Final	narieston U
	Minnesota 1 (SO)

1993 USISL STANDINGS

Pacific Division	GP	w	Ļ	GF	GΑ	PTS
San Jose Hawks	16	14 12	2	42	11	119
Palo Alto Firebirds San Francisco All Blacks	16 16	13	4	50 39	8 17	107 106
Chico Rooks	16	11	5	47	29	98
North Bay Breakers	16	8	8	37	25	79
Santa Cruz Surf	16	7	9	27	42	66
San Francisco Bay Diablos	16	3	13	20	51	38
East Bay Red Riders	16	2	14	7	52	13
Southwest Division	GP	w	L	GF	GA	PTS
East L.A. Cobras	16	11	5	40	18	101
Standard Falcons	16	10	6	30	33	89
El Paso Patriots	16	10	6	34	16	87
New Mexico Chiles	16	9	7	25	15	73
Tucson Amigos	16	8	8	23	30	72 37
Valley Golden Eagles Arizona Cotton	16 16	3	13 13	20 12	42 43	29
South Central Division	GP	w	L	GF	GA	PTS
Tulsa Roughnecks	16	12	4	33	18	99
Oklahoma City Slickers	16	11	5	34	32	97
Dallas Rockets	16	11	5	34	17	94
San Antonio Pumas	16	8	8	39	35	83
Austin Soccadillos	16	8	8	30	33	69
D/FW Toros	16	5	11	22	42	52
Tyler Lightning	16	5	11	22	40	49
Atlantic Division	GP	w	Ĺ	GF	GA	PTS
Atlantic Division Greensboro Dynamo	GP	14	2	41	GA	PTS 114
Atlantic Division Greensboro Dynamo Delaware Wizards	GP 16 16	14 10	2	41 34	GA 14 22	PTS 114 88
Atlantic Division Greensboro Dynamo Delaware Wizards Raleigh Flyers	GP 16 16 16	14 10 10	2 6 6	41 34 31	GA 14 22 24	PTS 114 88 84
Atlantic Division Greensboro Dynamo Delaware Wizards Raleigh Flyers Richmond Kickers	GP 16 16 16 16	14 10 10 8	2 6 6 8	41 34 31 30	GA 14 22 24 30	PTS 114 88 84 78
Atlantic Division Greensboro Dynamo Delaware Wizards Raleigh Flyers Richmond Kickers Charleston Battery	16 16 16 16 16	14 10 10 8 8	2 6 6 8	41 34 31 30 27	GA 14 22 24 30 23	PTS 114 88 84 78 72
Atlantic Division Greensboro Dynamo Delaware Wizards Raleigh Flyers Richmond Kickers Charleston Battery Connecticut Wolves	GP 16 16 16 16 16 16	14 10 10 8 8 7	2 6 6 8 8	41 34 31 30 27 29	14 22 24 30 23 33	PTS 114 88 84 78 72 68
Atlantic Division Greensboro Dynamo Delaware Wizards Raleigh Flyers Richmond Kickers Charleston Battery Connecticut Wolves Baltimore Bays	16 16 16 16 16 16 16	14 10 10 8 8 7 5	2 6 6 8 9	41 34 31 30 27 29 28	14 22 24 30 23 33 38	PTS 114 88 84 78 72 68 59
Atlantic Division Greensboro Dynamo Delaware Wizards Raleigh Flyers Richmond Kickers Charleston Battery Connecticut Wolves	GP 16 16 16 16 16 16	14 10 10 8 8 7	2 6 6 8 8	41 34 31 30 27 29	14 22 24 30 23 33	PTS 114 88 84 78 72 68
Atlantic Division Greensboro Dynamo Delaware Wizards Raleigh Flyers Richmond Kickers Charleston Battery Connecticut Wolves Baltimore Bays Charlotte Eagles	16 16 16 16 16 16 16 16	14 10 10 8 8 7 5	2 6 6 8 8 9 11 11 13 L	41 34 31 30 27 29 28 26	9 14 22 24 30 23 33 38 35	PTS 114 88 84 78 72 68 59 52
Atlantic Division Greensboro Dynamo Delaware Wizards Raleigh Flyers Richmond Kickers Charleston Battery Connecticut Wolves Baltimore Bays Charlotte Eagles Columbia Spirit Southeast Division Orlando Lions	GP 16 16 16 16 16 16 16 16 16 16 16	14 10 10 8 8 7 5 5 3 W	2 6 6 8 8 9 11 11 13 L	41 34 31 30 27 29 28 26 12 GF	GA 14 22 24 30 23 33 38 35 43 GA	PTS 114 88 84 78 72 68 59 52 32 PTS 124
Atlantic Division Greensboro Dynamo Delaware Wizards Raleigh Flyers Richmond Kickers Charleston Battery Connecticut Wolves Baltimore Bays Charlotte Eagles Columbia Spirit Southeast Division Orlando Lions Atlanta Lasers	GP 16 16 16 16 16 16 16 16 16 16 16 16 16	14 10 10 8 8 7 5 5 3 W	2 6 6 8 8 9 11 11 13 L 2 6	41 34 31 30 27 29 28 26 12 GF	GA 14 22 24 30 23 33 38 35 43 GA	PTS 114 88 84 78 72 68 59 52 32 PTS 124 93
Atlantic Division Greensboro Dynamo Delaware Wizards Raleigh Flyers Richmond Kickers Charleston Battery Connecticut Wolves Baltimore Bays Charlotte Eagles Columbia Spirit Southeast Division Orlando Lions Atlanta Lasers Coral Springs Kicks	GP 16 16 16 16 16 16 16 16 16 16 16 16 16	14 10 10 8 8 7 5 5 3 W 14 10	2 6 6 8 8 9 11 11 13 L 2 6	41 34 31 30 27 29 28 26 12 GF 46 44 42	GA 14 22 24 30 23 33 38 35 43 GA 10 34 43	PTS 114 88 84 78 72 68 59 52 32 PTS 124 93 92
Atlantic Division Greensboro Dynamo Delaware Wizards Raleigh Flyers Richmond Kickers Charleston Battery Connecticut Wolves Baltimore Bays Charlotte Eagles Columbia Spirit Southeast Division Orlando Lions Atlanta Lasers Coral Springs Kicks Memphis Express	GP 16 16 16 16 16 16 16 16 16 16 16 16 16	14 10 10 8 8 7 5 5 3 W 14 10 10 9	2 6 6 8 8 9 11 11 13 L 2 6 6 7	41 34 31 30 27 29 28 26 12 GF 46 44 42 49	GA 14 22 24 30 23 33 38 35 43 GA 10 34 43 30	PTS 114 88 84 78 72 68 59 52 32 PTS 124 93 92 87
Atlantic Division Greensboro Dynamo Delaware Wizards Raleigh Flyers Richmond Kickers Charleston Battery Connecticut Wolves Baltimore Bays Charlotte Eagles Columbia Spirit Southeast Division Orlando Lions Atlanta Lasers Coral Springs Kicks Memphis Express Boca Raton Sabres	GP 16 16 16 16 16 16 16 16 16 16 16 16 16	14 10 10 8 8 7 5 5 3 W 14 10 10 9 8	2 6 6 8 8 9 11 11 13 L 2 6 6 7 8	41 34 31 30 27 29 28 26 12 GF 46 44 42 49 37	GA 14 22 24 30 23 33 38 35 43 GA 10 34 43 30 31	PTS 114 88 84 78 72 68 59 52 32 PTS 124 93 92 87 80
Atlantic Division Greensboro Dynamo Delaware Wizards Raleigh Flyers Richmond Kickers Charleston Battery Connecticut Wolves Baltimore Bays Charlotte Eagles Columbia Sprirt Southeast Division Orlando Lions Atlanta Lasers Coral Springs Kicks Memphis Express Boca Raton Sabres Nashville Metros	GP 16 16 16 16 16 16 16 16 16 16 16 16 16	14 10 10 8 8 7 5 5 3 W 14 10 10 9 8 6	2 6 6 8 8 9 11 11 13 L 2 6 6 7 8 10	41 34 31 30 27 29 28 26 12 GF 46 44 42 49 37 29	GA 14 22 24 30 23 33 38 35 43 GA 10 34 43 30 31 37	PTS 114 88 84 78 72 68 59 52 32 PTS 124 93 92 87 80 60
Atlantic Division Greensboro Dynamo Delaware Wizards Raleigh Flyers Richmond Kickers Charleston Battery Connecticut Wolves Baltimore Bays Charlotte Eagles Columbia Spirit Southeast Division Orlando Lions Atlanta Lasers Coral Springs Kicks Memphis Express Bosca Raton Sabres Nashville Metros Chattanooga Railiroaders	GP 16 16 16 16 16 16 16 16 16 16 16 16 16	14 10 10 8 8 7 5 5 3 W 14 10 9 8 6 3	2 6 6 8 8 9 11 11 13 L 2 6 6 7 8 10 13	41 34 31 30 27 29 28 26 12 GF 46 44 42 49 37 29 33	GA 14 22 24 30 23 33 38 35 43 GA 10 34 43 30 31 37 45	PTS 114 88 84 78 72 68 59 52 32 PTS 124 93 92 87 80 60 52
Atlantic Division Greensboro Dynamo Delaware Wizards Raleigh Flyers Richmond Kickers Charleston Battery Connecticut Wolves Baltimore Bays Charlotte Eagles Columbia Spirit Southeast Division Orlando Lions Atlanta Lasers Coral Springs Kicks Memphis Express Boca Ratlon Sabres Nashville Metros Chatlanodga Railroaders Southern Challenge Cup	GP 16 16 16 16 16 16 16 16 16 16 16 16 16	14 10 10 8 8 7 5 5 3 W 14 10 9 8 6 3 W	2 6 6 8 9 11 11 13 L 2 6 6 7 8 10 13 L	41 34 31 30 27 29 28 26 12 GF 46 44 42 49 37 29 33 GF	GA 14 22 24 30 23 33 38 35 43 GA 10 34 43 30 31 37 45 GA	PTS 114 88 84 78 72 68 59 52 32 PTS 124 93 92 87 80 60 52 PTS
Atlantic Division Greensboro Dynamo Delaware Wizards Raleigh Flyers Richmond Kickers Charleston Battery Connecticut Wolves Baltimore Bays Charlotte Eagles Columbia Spirit Southeast Division Orlando Lions Atlanta Lasers Coral Springs Kicks Memphis Express Boca Raton Sabres Nashville Metros Chattanoga Railroaders Southern Challenge Cup New Orleans Gamblers	GP 16 16 16 16 16 16 16 16 16 16 16 16 16	14 10 10 8 8 7 5 5 3 W 14 10 9 8 6 3 W 6	2 6 6 8 8 9 11 13 L 2 6 6 7 8 10 13 L 3	41 34 31 30 27 29 28 26 12 GF 46 44 42 49 37 29 33 GF	GA 14 22 24 30 23 33 38 35 43 GA 10 34 43 30 31 37 45 GA	PTS 114 88 84 78 68 59 52 32 PTS 124 93 92 87 80 60 52 PTS 48
Atlantic Division Greensboro Dynamo Delaware Wizards Raleigh Flyers Richmond Kickers Charleston Battery Connecticut Wolves Baltimore Bays Charlotte Eagles Columbia Spirit Southeast Division Orlando Lions Atlanta Lasers Coral Springs Kicks Memphis Express Boca Ration Sabres Nashville Metros Chattonoga Railroaders Southern Challenge Cup New Orleans Gamblers Birmingham Grasshoppers	GP 16 16 16 16 16 16 16 16 16 16 16 16 16	14 10 10 8 8 7 5 5 3 W 14 10 10 9 8 6 3 W	2 6 6 8 9 11 11 13 L 2 6 6 7 8 10 13 L 3 4	41 34 31 30 27 28 26 12 GF 46 44 42 49 37 29 33 GF 20 18	GA 14 22 24 30 23 33 38 35 43 6A 10 34 43 30 31 37 45 6A 79	PTS 114 88 84 78 68 59 52 32 PTS 124 93 92 87 80 60 52 PTS 48 45
Atlantic Division Greensboro Dynamo Delaware Wizards Raleigh Flyers Richmond Kickers Charleston Battery Connecticut Wolves Baltimore Bays Charlotte Eagles Columbia Spirit Southeast Division Orlando Lions Atlanta Lasers Coral Springs Kicks Memphis Express Boca Raton Sabres Nashville Metros Chattanoga Railroaders Southern Challenge Cup New Orleans Gamblers	GP 16 16 16 16 16 16 16 16 16 16 16 16 16	14 10 10 8 8 7 5 5 3 W 14 10 9 8 6 3 W 6	2 6 6 8 8 9 11 13 L 2 6 6 7 8 10 13 L 3	41 34 31 30 27 29 28 26 12 GF 46 44 42 49 37 29 33 GF	GA 14 22 24 30 23 33 38 35 43 GA 10 34 43 30 31 37 45 GA	PTS 114 88 84 78 68 59 52 32 PTS 124 93 92 87 80 60 52 PTS 48

Southeast Div.

Atlanta 3, Memphis 2

San Jose 4, East LA 1

Greensboro 9, Atlanta 0 Greensboro 4, East LA 0 Orlando 5, Atlanta 1

Greensboro 2, Orlando 1

Orlando 3, Dallas 1

San Jose 3, Dallas 1

Boca Raton 4, Coral Springs 1

Atlanta defeated Boca Raton

Semifinals

Final

Final

(1-0, 3-2)

Sizzlin' Six

1993 USISL **PLAYOFF5**

Pacific Div. Semifinals

San Jose 6, Chico 0 San Francisco All Blacks 3, Palo Alto 2 (OT)

San Jose 3, San Francisco All Blacks 0

Southwest Div.

Semifinals Los Angeles 7, Standard 3 Valley 5, El Paso 2 Final

Los Angeles defeated Valley (0-6, 3-0, 2-0)

South Central Div. Semifinals

Tulsa 2, San Antonio 0 Dallas 4, Oklahoma City 0 Final Dallas defeated Tulsa (4-3 (OT), 0-3, 1-0)

Atlantic Div. Preliminary Richmond 2, Charleston 0

Semifinals Greensboro 4, Richmond 1 Delaware 4, Raleigh 2 Final

Greensboro defeated Delaware (5-0, 2-1)

1992 USISL STANDINGS

Southwest Division	GP	w	L	GF	GA	BPT	PTS	PKW	PKL
El Paso Patriots	14	12	2	32	15	29	96	0	0
New Mexico Chiles	14	7	7	29	22	24	95	1	2
Tucson Amigos	14	5	9	23	36	20	52	0	1
Arizona Cotton	14	5	9	22	28	20	48	1	0
Southeast Division	GP	W	L	GF	GA	BPT	PTS	PKW	PKL
Orlando Lions	14	10	4	37	17	30	94	0	2
Boca Raton Sabres	14	10	4	27	17	26	86	0	0
Atlanta Magic	14	10	4	35	20	29	85	2	0
Memphis Express	14	8	6	34	22	27	77	0	1
Nashville Metros	14	6	8	25	23	21	55	1	0
Chattanooga Railroaders	14	3	11	22	40	19	37	1	1
Gwinnest County Steamers	14	2	12	12	36	11	25	0	1
South Central Conference	GP	w	L	GF	GA	BPT	PTS	PKW	PKL
Dallas Rockets	14	13	1	29	13	27	105	1	1
Oklahoma City Warriors	14	7	7	22	24	21	63	0	0
Dallas Americans	14	6	8	21	22	20	56	0	0
San Antonio Generals	14	6	8	27	32	20	54	0	0
Austin Soccadillos	14	5	9	19	27	17	49	0	1
Arkansas Diamonds	14	2	12	13	47	11	21	1	0
Pacific Conference	GP	w	L	GF	GA	BPT	PTS	PKW	PKL
Palo Alto Firebirds	14	12	2	32	15	26	94	2	0
North Bay Breakers	14	10	4	32	13	26	86	0	0
San Francisco All Blacks	14	7	7	25	26	23	65	Ó	Ó
East Bay Red Riders	14	7	7	25	24	21	63	0	0
,									

1992 USISL PLAYOFFS

First Round

Oklahoma City def. Dallas (0-2, 3-0) Tucson def. New Mexico (2-0, 3-1) Atlanta def. Memphis (5-1, 1-0)

Second Round

Dallas def. Oklahoma City (0-2, 3-1, 2-0) Tucson def. El Paso (1-2 SO, 2-1) Atlanta def. Boca Raton (0-2, 3-0) Palo Alto def. North Bay (0-1, 4-2, 2-0)

Sizzlin' Six

El Paso 3, Atlanta 1 Palo Alto 2, Orlando 0 Tucson 3, Dallas 1 Dallas 3, Atlanta 2 Tucson 2, Orlando 0 Palo Alto 2, El Paso 0

Final Palo Alto 1, Tucson 0



1991 SISL STANDINGS

Southwest Division	GP	w	L	GF	GA	ВР	Pts	PKW	PKL
New Mexico Chiles	16	11	5	38	18	30	96	0	0
El Paso Patriots	16	11	5	34	20	27	95	1	2
Colorado Comets	16	10	6	35	23	30	88	1	0
Tucson Amigos	16	7	9	20	23	17	61	1	2
Phoenix Hearts	16	7	9	27	26	21	59	2	0
Lubbock Lazers	16	1	15	7	74	7	13	0	0
Tex-Oma Division	GP	W	L	GF	GA	BP	Pts	PKW	PKL
Richardson Rockets	16	10	6	40	27	33	97	0	2
Fort Worth Kickers	16	11	5	30	18	26	92	1	1
Tulsa Renegades	16	8	8	39	28	28	76	1	1
San Antonio Generals	16	8	8	32	29	28	72	2	0
Oklahoma City Warriors	16	7	9	29	40	25	67	0	0
Austin Sockadillos	16	5	11	37	42	31	63	1	2
Southeast Division	GP	W	L	GF	GA	BP	Pts	PKW	PKL
Memphis Rogues	16	12	4	31	36	30	98	2	0
Atlanta Quicksilver	16	9	7	41	31	35	89	0	0
Arkansas Diamonds	16	8	8	30	30	26	76	0	1
Nashville Metros	16	7	9	30	35	23	63	1	0
Atlanta Express	16	4	12	20	40	19	47	0	2



1991 SISL PLAYOFFS

Quarterfinals

Memphis def. Atlanta Quicksilver (1-2, 2-0,1-0) Richardson def. Tulsa (3-0, 3-0) New Mexico 1, Colorado 0 (OT) Fort Worth def. El Paso (3-0, 2-3, 2-1)

Semifinals

New Mexico def. El Paso (0-1 (PK), 4-1, 3-0) Richardson 2, Fort Worth 1

Final

Richardson 3, New Mexico 0

1990 SISL STANDINGS

Western Conference	GP	w	L	GF	GA	PTS
Lubbock Lazers	14	11	3	52	28	101
Colorado Comets	14	12	2	38	17	100
Phoenix Hearts	14	8	6	39	29	76
Tucson Amigos	14	7	7	29	20	68
Albuquerque Gunners	14	3	11	17	51	35
Permian Basin Shooting Stars	14	2	12	20	43	31
Eastern Conference	GP	W	L	GF	GA	PTS
Tulsa Renegades	14	12	2	45	17	106
Austin Sockadillos	14	8	6	45	27	85
San Antonio Generals	14	10	4	38	25	85
Richardson Rockets	14	7	7	38	22	70
North Texas United	14	7	7	36	30	68
Arkansas Diamonds	14	6	8	26	34	60
Waco Kickers	14	1	13	9	54	15
Oklahoma City	6	1	5	7	25	13



Quarterfinals

Colorado def. Lubbock (5-1, 5-2) Richardson def. Tulsa (1-2, 1-0, 3-1) Austin def. San Antonio (0-1, 4-1, 3-2) Tucson def. Phoenix (2-1, 2-1)

Semifinals Richardson def. Austin (2-1, 5-1) Colorado def. Tucson (2-0, 1-0)

Final

Colorado declared champion on basis of having best overall record





UNITED SOCCER LEAGUES MOVES TO THE NIKE BRAND

Following the sale of the Umbro Brand by NIKE, Inc., the sponsorship of United Soccer Leagues (USL) has transferred from Umbro to Nike, starting with the 2013 season. The sponsorship will continue to involve support of USL PRO teams and events.

USL is the organizer of several soccer leagues with teams in the United States, Canada and the Caribbean. It includes men's and women's leagues. In 2011 it also assumed the operations of the Major Indoor Soccer League.

"We are really excited to be developing the relationship between USL and NIKE, Inc. and

look forward working with USL and member teams to elevate the game of soccer in the U.S," commented U.S. Soccer Sports Marketing Director, Joe Elsmore.

"We are very excited about this new partnership with Nike," USL CEO Alec Papadakis said. "We've gone from a partnership with an iconic soccer brand to a partnership with the world's biggest sports and soccer brand, which is great news for everyone involved with USL. We expect this relationship to benefit all USL clubs, and we are eager to start working with Nike to develop programs that will benefit USL's properties both now and in the future."



USL PARTNERSHIPS

United Soccer Leagues has outstanding partners in various categories which enhance the operations of its leagues and teams. The current partnership roster includes National Guard, The Sport Source, Demosphere, Uni-Sport and Enterprise Rent-A-Car.











Canadian Soccer Association

237 Metcalfe Street
Ottawa, ON K2P 1R2
media@soccercan.ca • www.canadasoccer.com
P: (613) 237-7678 • F: (613) 237-1516
Administration

General Secretary - Peter Montopoli Acting Director of Communications – Michele Dion National Teams Communications Manager – Max Bell



Bermuda Football Association

48 Cedar Avenue
P.O. Box HM 745 • Hamilton, Bermuda
bfa@northrock.bm • www.bermudafa.com
P: 441.295.2199 • F: 441.295.0773
Administration
General Secretary - David Sabir



United States Soccer Federation

1801 South Prairie Avenue Chicago, IL 60616 (first initial)(last name)@ussoccer.org • www.ussoccer.com P: (312) 808-1300 • F: (312) 808-1301 Administration President - Sunil Gulati

Executive Vice President - Mike Edwards Chief Executive Officer / Secretary General - Dan Flynn Communications

Senior Manager of Communications - Neil Buethe Men's National Team Press Officer - Michael Kammarman Women's National Teams Press Officer - Aaron Heifetz Communications Coordinators - David Applegate, Elizabeth Sanchez, Kate McMaster, Phillip Faniola

At Large Council Members - US Soccer Federation

American Youth Soccer Organization (AYSO)

P: 800-USA-AYSO F: 310-643-5310 www.soccer.org

Soccer Association for Youth (SAY)

P: 513-769-3800 F: 769-0500 www.saysoccer.org

United States Specialty Sports Association

www.usssa.com

US Power Soccer www.powersoccerusa.net





NIKE IS A PROUD SPONSOR OF UNITED SOCCER LEAGUES

NIKESOCCER.COM