

XB(

2013 W-LEAGUE MEDIA GUIDE

ð

Platinum Eq.

<image>

EEE & LIVE ACTION

711

8

WWW.USLLIVE.COM

비뎌버니뎌버ㄱ드

W*LEAGUE 2013 W-LEAGUE MEDIA GUIDE



W-LEAGUE

1715 N. Westshore Blvd., Suite 825 Tampa, FL 33607 P: 813.963.3909 F: 813.963.3807

THE DEVELOPMENT LEADER

The W-League is the first and longest-standing women's soccer league in North America. The 2013 W-League campaign will feature 25 teams in four regional conferences playing 10-12 regular season matches. Featuring current and former international and professional stars, the W-League also provides elite amateurs the opportunity to compete while maintaining their eligibility as college student-athletes. The league is recognized throughout the world for providing superior competition for female players, while offering affordable family entertainment for fans throughout North America.

ACKNOWLEDGEMENTS

Special Thanks: USL Staff, U.S. Soccer, Major League Soccer, Canadian Soccer Association, CONCACAF Photography Thanks for Media Guide and USLsoccer.com - MLS, USSF, CSA, Getty Images

© 2013 United Soccer Leagues, LLC, All rights reserved.

* ALL SCHEDULES IN ET & SUBJECT TO CHANGE

© 2013 United Soccer Leagues, LLC, All rights reserved. Confidential: do not copy or redistribute.

W*LEAGUE TABLE OF CONTENTS

| Growing the Game | 3 |
|----------------------------------|------|
| USL Online | 4 |
| Expanding International Horizons | 5 |
| AboutW-League | 6-7 |
| W-League Staff | 8-11 |
| US Soccer Federation | 12 |

W-LEAGUE

| 2012 W-League Championship | 15 |
|-----------------------------------|----|
| Atlanta/Bay Area | 16 |
| Carolina Elite/Charlotte | 17 |
| Colorado Rapids/Colorado Rush | 18 |
| Dayton/Fredericksburg | 19 |
| K-W United/LA | 20 |
| Laval/London | 21 |
| Long Island/New Jersey | 22 |
| New York - F.A. Euro/North Jersey | 23 |
| Ottawa/Pali | 24 |
| Quebec City/Santa Clarita | 25 |
| Seattle/Toronto | 26 |
| Virginia Beach/VSI Tampa Bay | 27 |
| Washington Spirit | 28 |
| | |

W-20

| About W-20/Alignment | 30 |
|------------------------------------|----|
| Alliance/BlackWatch/Carolina Elite | 31 |
| Dayton/FASA/Massachusetts | 32 |
| Force/Harrisburg/HarrisburgLDC | 33 |
| Kalamazoo/Keystone/Lake Norman | 34 |
| New Brunswick/No. Va./Ottawa | 35 |
| Parsippany/Reading/SSA | 36 |
| Toronto/Triangle/Washington | 37 |
| WAZA/Western United | 38 |
| 2012 S20 Women's Championship | 39 |
| | |

GENERAL INFO

| 2013 Rules | 41-42 |
|------------------------|-------|
| USL Hall of Fame | 43-46 |
| W-League History | 47-60 |
| USL Partners | 61 |
| Federation Directories | 62 |





W*LEAGUE GROWING THE GAME

When USL launched its outdoor program in 1989, there were only 19 professional soccer teams in the country and no organized lower divisions for the sport. That eight-team USL outdoor league has grown into the 65-team Premier Development League while USL has developed into one of the most sophisticated sports organizations in the U.S. and Canada. Today, USL oversees the development of players, coaches, referees and administrators that participate in six different leagues that encompass more than 100 men's and women's franchises and more than 500 youth teams.

Always a pioneer in the sport, USL officially launched the W-League in 1995 – long before women's professional soccer was born – after a successful trial run during the summer of '94. The elite women's league featured U.S. National Team players as well as some of the top collegiate players in the country.

The rate of W-League expansion and the desire among many owners to take their teams to new heights led to the creation of the W-1 and W-2 leagues beginning in 1998. W-1 consisted of many of the league's clubs that were successful on and off the field with W-2 featuring new and rising franchises.

In 1999 the Raleigh Wings became the first W-League team to repeat as champions when they battled back from two goals down to sneak past the previously undefeated Chicago Cobras in a shootout. The victory capped a 13-1 regular season and gave the Wings an all-time record, including postseason games, of 32-1 in their brief two-year history.

The storylines spilled into the offseason with the 2001 launch of the professional Women's United Soccer Association, which drafted 66 W-League players in the inaugural draft and 11 more in its supplemental draft.

The 2001 season was a landmark year for the W-League, despite the advent of the Women's United Soccer Association. Although a large number of players moved on to WUSA, a new crop of equally talented ladies joined the fray. Two defending champions took to the field in 2002 as the W-League saw its W-1 and W-2 divisions unify to form a single league once again.

The Canadian Women's National Team took a giant leap forward with its stunning run at the 2003 FIFA Women's World Cup, and leading the way were 16 players with W-League experience on the roster of 20, including 11 who played with the three Canadian franchises in 2003. Ottawa Fury goalkeeper Taryn Swiatek grabbed the starting spot in the second game and never let go, posting one brilliant performance after another as Canada reached the semis.

Three of Canada's four goal scorers were W-League alumni as USL Hall of Famer Charmaine Hooper tallied twice, Vancouver Whitecaps 16-year-old phenom Kara Lang also found the back of the net twice and former Whitecap Christine Sinclair finished tied for the team lead with three goals.

Three consecutive one-loss seasons came to disappointing ends for the Vancouver Whitecaps leading into 2004. The Whitecaps responded by refusing to lose at all in 2004, running the table with an unbeaten 13-0-1 record en route to the playoffs and the W-League Championship, becoming the first Canadian team to win a W-League title and the first to win a senior league championship since the Montreal Impact won the A-League in 1994.

In 2006, Super-20 Women was launched as the premier U-20 adult-amateur women's league in North America, providing the necessary platform for top 17- to 20-year-olds in the United States and Canada to compete at an elite level. In 2013 the league was rebranded as W-20 and restructured to also serve as a reserve system for professional and senior adult-amateur women's teams.

In 2009 the United States saw the second incarnation of professional women's soccer in Women's Professional Soccer (WPS) form. After three thrilling yet tumultuous seasons, WPS shut its doors following the completion of the 2012 Olympic Qualifiers.

Entering 2013 North America saw the third professional women's soccer league launched, the National Women's Soccer League (NWSL), and with the management of U.S. Soccer NWSL will be the home to U.S., Canadian, Mexican and other national team stars. Fittingly, the W-League and W-20 continue to offer superior competition and be the development ground for the next professional soccer players throughout North America.

The dedication USL has shown to the women's game through the W-League has paid off for not only the U.S. and Canadian Women's National Teams, but also for players from other countries. At the 2011 Women's World Cup in Germany, 62 former W-League players took to the field, including the United States' Abby Wambach, Christie Rampone and Alex Morgan, Canada's Christine Sinclair and Japan's Homare Sawa, who was named the FIFA Women's World Player of the Year after leading her nation to victory. Additionally, the 2012 London Olympics saw 33 current and former W-League players earn medals. In January of 2013 the NWSL Draft featured 17 former W-League players, including No. 1 selection Zakiya Bywaters of the LA Strikers. W-LEAGUE ONLINE

USLSOCCER.COM

USLsoccer.com is a network of leaguespecific websites, providing fans of each of USL's leagues a distinctly branded home base on the web. The USL Soccer Network features a home page encompassing all of USL's professional and amateur leagues, and it offers unique sites for each league as well. An easy-to-use drop down box allows fans to navigate back and forth between the various league sites on the USL Soccer Network.

WLEAGUESOCCER.COM & W2OSOCCER.COM

The W-League and the newly branded W-20 recently unveiled new websites that will share content as the pair of leagues strategically align operationally to better define the development structure for female soccer players and further the growth of women's soccer in North America.

Fans visiting the W-League and W-20 sites will receive the latest news and notes regarding each league as well as team and player information, schedules, stats and standings. The "News" tab offers fans access to all the scores and highlights from national and international events featuring W-League and W-20 clubs.

JOIN US NOW!



W-League on Facebook Facebook.com/USLWLeague



W-League on Twitter @USLWLeague



YouTube Channel www.youtube.com/ USLWLeague



USL on UNATION www.USLnation.com/WLeague



EXPANDING INTERNATIONAL HORIZONS

EXPANDING INTERNATIONAL HORIZONS

USL has long been a leader when it comes to international influence of players, clubs, and executives in North America. Given the organization's unique landscape of clubs from the youth to professional ranks, USL provides many opportunities for foreign clubs to develop affiliations and partnerships with its franchises.

Identifying talented players and creating new commercial opportunities is a priority for clubs around the world, and USL provides clubs the best platform to connect these opportunities with clubs that desire to have a presence in North America.

In 2008, USL embarked on an international development initiative to connect USL clubs with foreign counterparts. As part of this initiative, USL partnered with Beswicks Sports, the specialist sports division of the United Kingdom-based legal group Beswicks. As USL's representative in the UK to broker partnerships between British football clubs and USL franchises, Beswicks Sports has been able to open up new avenues for clubs from across the Atlantic to make new professional partnerships.

The partnership with Beswicks Sports paid immediate dividends for USL, formalizing affiliations with English clubs such as Burnley and Stoke City FC. In addition, Beswicks was integral to the hiring of former West Ham United player Anthony Hudson when he took the coaching reins at Real Maryland FC of the USL Second Division for the 2009 season.





More recently, Beswicks helped broker the deal that led to UK-based VisionPro Sports Institute's 2011 partnership with USL, resulting in plans for a boys academy and the announcement of new teams in USL PRO, the PDL, the W-League and the Super-20 League.

"Forming strategic partnerships with European professional clubs is something we recognize is vital to our growth in the future, at the league and club level," USL Senior Director of International Development Francisco Marcos said.

"The interest levels in USL and its various leagues have never been higher throughout Europe," said Gary Mellor, partner at Beswicks. "European clubs recognize that USL provides them with unequalled access to North American young talent as well as the opportunity to forge strategic partnerships and the commercial opportunities that follow."





CENTRAL CONFERENCE

K-W United FC Laval Comets London Gryphons Ottawa Fury Quebec City Amiral Toronto Lady Lynx

NORTHEASTERN CONFERENCE

Fredericksburg Impact Long Island Rough Riders New Jersey Wildcats New York Magic - F.A. Euro North Jersey Valkyries Virginia Beach Piranhas Washington Spirit Reserves

SOUTHEASTERN CONFERENCE

Atlanta Silverbacks Carolina Elite Cobras Charlotte Lady Eagles Dayton Dutch Lions VSI Tampa Bay FC

WESTERN CONFERENCE

Bay Area Breeze Colorado Rapids Women Colorado Rush LA Strikers Pali Blues Santa Clarita Blue Heat Seattle Sounders Women

2013 IMPORTANT DATES

| May 11 | W-League Season Opens |
|------------|---------------------------------|
| May 25 | W-20 Season Opens |
| July 10 | W-League Roster Freeze |
| July 14 | W-League Regular Season Ends |
| July 14 | W-20 Regular Season Ends |
| July 19-21 | W-League Conference Tournaments |
| July 25-28 | W-20 Championship |
| | W-League Championship |
| | USL Annual General Meeting |
| | • |

NUROCK SOCCER HOLDINGS

NuRock Soccer Holdings acquired USL from NIKE in August of 2009. Based in Atlanta, NuRock is led by Rob Hoskins and Alec Papadakis.

As Chairman of NuRock, Hoskins is one of the country's largest and most respected real estate developers in residential brings housing, and his valuable management and branding experience to the soccer industry. Papadakis, Chief Executive Officer and Managing Partner of NuRock Soccer Holdings, is a franchise attorney who played soccer both collegiately and professionally in the U.S.

USL's day-to-day operations take place at its corporate headquarters in the thriving Westshore Business District, adjacent to Tampa International Airport. In addition to new headquarters, NuRock Soccer Holdings has enhanced the USL business model with the additions of experienced team services staff in the areas of league operations, creative services, communications & new media, marketing, franchise & sponsorship sales, and registration.

ABOUT W-LEAGUE

EXECUTIVE MANAGEMENT

| Chairman | Rob Hoskins |
|-------------------------|----------------|
| Chief Executive Officer | Alec Papadakis |
| President | Tim Holt |

W-LEAGUE COMMUNICATIONS

| Director of Communications | Jay Preble |
|-----------------------------|-----------------|
| Director, New Media | |
| Coordinator, Communications | Nicholas Murray |

W-LEAGUE CONTACT INFORMATION

United Soccer Leagues 1715 N. Westshore Boulevard, Suite 825 Tampa, FL 33607

P: (813)963-3909 F: (813)963-3807

www.uslsoccer.com

NAME & TITLE

Alec Papadakis, Chief Executive Officer Tim Holt, President

Amanda Duffy, Senior Director, W-League & W-20 Casey Armstrong, Director, Creative Services Elizabeth Eastman, Player Reg./AGM Coordinator Brad Freeman, Controller Chris Keeney, Regional Representative Peter Mellor, National Technical Director Nicholas Murray, Coordinator, Communications Nick Papadakis, Director of Commercial Services Jay Preble, Director, Communications Steven Short, Dir., League Growth & Partnership David Wagner, Legal Counsel, Pro Leagues Ops Dir. David Winner, Regional Representative Seth Witkowicz, Director, New Media

EMAIL

PHONE

| alec.papadakis@uslsoccer.com | 813.963.3909 |
|---------------------------------|--------------|
| tim.holt@uslsoccer.com | 813.269.1348 |
| | |
| amanda.duffy@uslsoccer.com | 813.269.1356 |
| casey.armstrong@uslsoccer.com | 813.269.1358 |
| elizabeth.eastman@uslsoccer.com | 813.269.1352 |
| brad.freeman@uslsoccer.com | 813.269.1344 |
| chris.keeney@uslsoccer.com | 832.457.4845 |
| peter.mellor@uslsoccer.com | 813.269.1342 |
| nicholas.murray@uslsoccer.com | 813.269.1350 |
| nick.papadakis@uslsoccer.com | 813.849.0583 |
| jay.preble@uslsoccer.com | 813.269.1343 |
| steven.short@uslsoccer.com | 813.269.1359 |
| david.wagner@uslsoccer.com | 813.269.1341 |
| david.winner@uslsoccer.com | 813.466.9892 |
| seth.witkowicz@uslsoccer.com | 813.269.1345 |

N★LEAGUE W-LEAGUE STAFF

ALEC PAPADAKIS - CHIEF EXECUTIVE OFFICER

As Chief Executive Officer of USL, Papadakis serves as USL's top executive as well as a managing owner. Also the Chief Executive Officer and Managing Partner of NuRock Soccer Holdings, Papadakis has 35 years of domestic and international experience as a franchise attorney.

As a player in the North American Soccer League for the Atlanta Chiefs and the Boston Minutemen, Papadakis had a long, successful career in the United States at the collegiate and professional level, earning numerous accolades. He played in Atlanta for three seasons, the first two with the Chiefs and the third with the Apollos, appearing in 39 games. He finished his career with the Boston Minutemen in 1974. His teams captured conference regular season championships in 1971 and 1974.



Papadakis attended Hartwick College (New York) where he was a threetime First Team All-American. He received his law degree in 1976 at the University of Akron, where he also served as an assistant soccer coach.

TIM HOLT - PRESIDENT

Tim Holt joined USL in 1999 originally serving as the A-League & Super Y-League Operations Director. He added the responsibilities of overseeing the operations of all USL senior leagues in 2002 and was named Vice President in 2004. Holt became President following the acquisition of USL by NuRock Soccer Holdings in 2009.

Holt's numerous responsibilities include the day-to-day management of USL business operations, developing and implementing the strategic plan for all USL leagues, the supervision of compliance with league regulations and policies, franchise relations, personnel management and regular communication with the leadership of the US, Canada, Bermuda and Antigua & Barbuda Federations. During his period of leadership with USL, the organization has become the largest system of elite soccer leagues in North America.



Holt served on the US Soccer Federation (USSF) Board of Directors from 2003-06, and is currently Co-Chairman of the Lamar Hunt US Open Cup Committee. Holt also serves USSF as a member of its Professional Council and has been a member of its Credentials and Open Cup Disciplinary Committees. From 2005-09, he was the Men's Professional Representative on the National Soccer Coaches Association of America (NSCAA) Board of Directors. In 2006, Holt was named one of Soccer America's 'Rising Stars,' recognizing the top American soccer executives under the age of 35, and has an extensive network of relationships at all levels of American soccer.

A native of suburban Philadelphia and product of the respected FC DELCO youth club in eastern Pennsylvania, Holt is a member of the Radnor (PA) High School Soccer Hall of Fame and still ranks amongst the school's all-time top leading scorers. Holt graduated from Penn State University with a BS in Management and went on to earn his Masters Degree in Sport Administration at Florida State University.



AMANDA DUFFY - SENIOR DIRECTOR, W-LEAGUE & W-20

Duffy took over as senior director of the W-League in September of 2010 after three seasons managing the operations of USL Second Division while also overseeing the operations of USL First Division in 2008. The former W-League player helped guide the Hampton Roads Piranhas to their only league championship as well as 21-game undefeated and 23-game unbeaten streaks. She also played with the Raleigh Wings and Central Florida Krush, and amassed an overall 51-7-3 W-League. Duffy also spent time with the Carolina Courage of WUSA before ending her playing career after one season with Danmarks IF in Sweden. An East Carolina University graduate, Duffy concluded her college career as the leader in career goals and single-season goals as well as career points, and received honors from NSCAA, Soccerbuzz and Conference USA before serving as a graduate assistant coach for the program and earning her Masters Degree in Sports Management. In 2012 she became the first women's soccer player inducted into the ECU Athletics Hall of Fame.



TEAM SERVICES STAFF

CASEY ARMSTRONG - DIRECTOR, CREATIVE SERVICES

Armstrong joined USL in March, 2010 after three years as a creative designer for the NFL's Tampa Bay Buccaneers. She manages and designs USL print and graphics projects while working with team marketing and communications representatives to provide enhanced support and guidance for all team creative projects. She has also developed style guides and templates for team use in operations, marketing and communications, and assists expansion franchises in brand creation. Prior to joining the Buccaneers Armstrong served as senior graphic designer for Westgate Resorts. A graduate of the University of Central Florida (Graphic Design), Armstrong founded Jet Set Designs in 2003.

ELIZABETH EASTMAN - PLAYER REGISTRAR & AGM COORDINATOR

A graduate of Sacred Heart University's John F. Welch College of Business (Fairfield, CT), Eastman joined the USL staff in 2011. She earned a Bachelor of Science in both Sport Management and Business Administration at Sacred Heart, and was a John F. Welch Scholar, Gold Medal recipient in Sport Management, and a member of the NCAA Division I women's soccer team and women's softball team. Eastman previously worked with the American Hockey League's Bridgeport Sound Tigers, the U.S. Soccer Federation's Referee Program, and Sacred Heart University's Athletics Department.

BRAD FREEMAN - CONTROLLER

Freeman joined USL as controller in 2011 and oversees all accounting, human resources and IT functions for the organization. After graduating from Florida State University, Freeman joined Vestal & Wiler in Orlando then later Deloitte & Touche in Tampa where he serviced clients in the manufacturing, real estate development, utilities, hospitality, and insurance industries. Freeman later became the Florida Controller for Anthony & Sylvan Pools, a national manufacturer of pools.







W*LEAGUE W-LEAGUE STAFF

CHRIS KEENEY - REGIONAL REPRESENTATIVE, SOUTHWEST

Respected soccer executive Chris Keeney was named USL's Southwest Regional Representative in May, 2012. Keeney is Founder and CEO of A3 Sports Consulting, which serves as a USL-endorsed team services agency. In his role with USL, Keeney works and collaborates with local and regional soccer organizations and businesses to support, promote and grow the USL pyramid of development at all levels through grassroots efforts. Currently managing partner of FC Tucson of the USL PDL, Keeney is a 17-year veteran of professional sports having previously worked for the Columbus Crew, Real Salt Lake and D.C. United of the MLS and the NFL's Houston Texans. Keeney received his MS in Marketing from Florida State University in 1992 and an MBA from George Mason University in 1996.



PETER MELLOR - NATIONAL TECHNICAL DIRECTOR

A former professional goalkeeper and longtime member of the U.S. National Team coaching staff, Mellor became USL's first national technical director in February of 2010. A staff coach with the United States Soccer Federation since 1992, Mellor manages the technical aspects of USL's player development programs and assists USL teams in scouting, development and advancement of players. A professional goalkeeper for two decades, Mellor played 17 years in the top three tiers of English professional soccer with Manchester City, Burnley, Fulham, Hereford United and Portsmouth, as well as a stint playing in the NASL in 1981 for the Edmonton Drillers. He also served as the Engliand



U-23 National Team goalkeeper from 1969-70. Mellor also played for Fulham against West Ham in the prestigious 1975 FA Cup Final at Wembley stadium in London England.

Mellor's acclaim in the USA, however, is for his coaching. He joined the U.S. National Team staff in 1992 and became one of the foremost goalkeeping instructors in the United States. He has worked with every level of the US Men's National Team program and was an assistant and goalkeeping coach with the U17 residency program from 1999-2003, and was an assistant coach for the 2000 USA Men's Olympic Team which finished fourth in Australia. In 2003 Mellor then moved on to an assistant coach position with Real Salt Lake (MLS).

NICHOLAS MURRAY - COORDINATOR, COMMUNICATIONS

Murray joined USL in 2010 from The Tampa Tribune, where he spent eight years as both a freelance sports reporter and staff member. While there he served as the beat writer for the USSF Division 2-Pro League while also being the lead writer for prep soccer and an assistant editor. Murray has covered multiple Florida high school championship games, SYL North American Finals and Disney Soccer Showcases. He also covered the 2009 NCAA Division II Men's and Women's Final Four. Murray has contributed to ESPN HS, and had his work has appeared in the Newark Star-Ledger, the Daytona Beach News-Journal, the Austin American-Statesman, the Miami Herald, the Fort Lauderdale Sun-Sentinel and the Manchester Evening News (England).



NICK PAPADAKIS - DIRECTOR OF COMMERCIAL SERVICES

Papadakis joined USL in 2012 and is manages all purchasing of equipment and merchandise at USL events. He is also responsible for managing, negotiating and arranging housing for all teams and guests attending USL events. Papadakis graduated from Hartwick College in Oneonta, New York where he excelled in soccer, was twice named an All American and was inducted into the school's soccer hall of fame. He is also a member of the Winnipeg, Canada sports Hall of Fame. After college Papadakis played seven years professionally with the Atlanta Chiefs and also played for the Canadian National Team. In 1976 he opened a soccer retail store in Atlanta, Georgia and by 1985 the company had grown to one of the largest soccer retail outlets in the country with 33 company and franchise stores.



W*LEAGUE W-LEAGUE STAFF

JAY PREBLE - DIRECTOR, COMMUNICATIONS

Preble joined USL as director of communications in 2010 after 13 years in a similar role with the Tampa Bay Lightning of the National Hockey League. He oversees the development of strategic communications plans for all USL leagues and teams as well as USL's team services plan to increase media relations efforts. He also serves as USL's main contact for national and international media. A 1992 graduate of the University of South Florida (Mass Communications/Public Relations), the South Florida native also previously worked as a sports writer for The Tampa Tribune and The Associated Press. He is a board member for Countryside High School Girls Soccer, and serves as a volunteer PR representative for Chargers SC in Clearwater, Fla.

STEVEN SHORT - DIRECTOR, LEAGUE GROWTH & PARTNERSHIPS

Short joined USL in 2010 and is focused on driving USL's expansion into current and new markets. In addition to league growth, Short is also responsible for effectively partnering with external businesses in order to promote USL. A native of Louisville, Kentucky, Short previously served as a marketing assistant with multiple organizations including the University of Tennessee Athletic Department and Electronic Arts, and served as an event management intern with Disney Sports Attractions. He is a graduate of the University of Tennessee where he earned a Master of Science in Sport Management ('05) and a Bachelor of Science in Communications and Public Relations ('03).

DAVID WAGNER - LEGAL COUNSEL & PRO LEAGUES OPERATIONS DIRECTOR

Wagner joined USL in June 2010 and works with Chris Economides on USL PRO and MISL operations while also overseeing the company's legal department, administering all of USL's franchise documents, contracts and trademarks. Wagner, who served as a league operations intern for USL in 2008, obtained his law degree in 2010 from Syracuse University College of Law and his Bachelor of Science in Business Administration in 2007 from SUNY Geneseo. He received a master's in Media Management from Syracuse University's S.I. Newhouse School of Public Communications. He also interned with the operations department of the Kansas City Wizards of MLS in 2009.

DAVID WINNER – REGIONAL REPRESENTATIVE, TEXAS/MID-SOUTH

Highly respected youth, college and professional coach David Winner joined USL in July of 2011 as a regional representative for the Texas/Mid-South region, including New Mexico, Oklahoma, Louisiana and Arkansas. In his role, Winner works and collaborates with local and regional soccer organizations and businesses to support, promote and grow the USL pyramid of development at all levels through grassroots efforts. Winner played professionally in both USL and MLS from 1996-2001, and is a longtime club, high school, college and professional coach. Winner was a member of the 1994 University of Tampa NCAA Division II national championship squad.

SETH WITKOWICZ - DIRECTOR, NEW MEDIA

Witkowicz joined the USL staff in early June of 2008 and was named director, new media in 2010. In addition to managing the social media efforts of USL and its teams, Witkowicz oversees all broadcasting efforts for the league. A native of Lincoln, Nebraska, the University of Nebraska graduate completed his graduate studies at the University of Miami and St. Gregory the Great Seminary in Seward, Nebraska. He previously served a three-year stint as the director of communications with the American Council of Engineering Companies in Lincoln and had a two-year stop in Miami as a Public Relations Associate with the Miami-Dade County Health Department.











ABOUT THE U.S. SOCCER FEDERATION

As the governing body of soccer in all its forms in the United States, U.S. Soccer has played an integral part in charting the course for the sport in the USA for 100 years. In that time, the Federation's mission statement has been clear and simple: to make soccer, in all its forms, a preeminent sport in the United States and to continue the development of soccer at all recreational and competitive levels.

U.S. Soccer is celebrating its Centennial in 2013, and over the course of a century the sport's exponential growth has been nothing short of remarkable.

From a viewership standpoint, nearly 20 million Americans watched the Round of 16 match at the 2010 FIFA World Cup on television. Soccerspecific stadiums have opened their doors to resounding success. The National Training Center in Carson, Calif., in its 10th year of existence, has been a valuable facility for all levels, including the U.S. Soccer Development Academy, which kicked off at the state-of-the-art complex with much fanfare in 2007.

In 1989, the U.S. Men's National Team had not played in a World Cup in 40 years and the U.S. Women's program was in its early stages. U.S. Soccer was playing games in small stadiums that did not reach capacity, few matches were televised, soccer-specific stadiums were yet to be created and there were no high-level professional outdoor leagues.

Since that time, the state of U.S. Soccer has evolved significantly. Entering 2013, the U.S. MNT played in six consecutive FIFA World Cups and advanced to the quarterfinals at the 2002 event. U.S. Soccer is a world leader in women's soccer at every level, and the U.S. WNT has won two FIFA Women's World Cups and four Olympic Gold Medals – an accomplishment that no other country on the men's and women's side has reached in Olympic competition. The United States has also hosted three World Cups with the support of its members and strong organizational abilities. Professionally, Major League Soccer continues to grow in popularity and prestige with 19 teams throughout North



America, as well as increasing attendance and viewership. Also of significant importance, MLS features 14 clubs competing in 13 soccer-specific stadiums. On the women's side, the U.S. Soccer Federation is administering the launch of the National Women's Soccer League in 2013. U.S. Soccer is subsidizing the salaries of up to 24 U.S. WNT players while the Canadian Soccer Association and Federation of Mexican Football are doing the same for up to 16 players.

From a coaching standpoint in the United States, more classes are continually being offered around the country, and the number of licensed, welleducated trainers and managers is larger than ever. The education level among coaches has been tailored to match the expanding pool of talent in the U.S.

U.S. Soccer continues to set positive trends for referees in CONCACAF, with reinvigorated focus on education and training, including the realm of professional referees. In 2012, U.S. Soccer and MLS created the Professional Referee Organization (PRO) to manage the referee program in professional soccer leagues in the U.S. and Canada. The creation of PRO has been designed to increase the quality of officialiting in U.S. and Canadian professional leagues, develop more professional quality officials at a younger age and develop officials who will represent the United States and Canada in FIFA competitions.

Participation in soccer continues at high levels among both youth and adults, with more than 4.3 million registered players among the 24 million participants in the sport, according to the FIFA Big Count.

For more information on all U.S. Soccer programs, visit the official organization website at ussoccer. com.

U.S. SOCCER FEDERATION - HISTORY

Throughout the 100-year history of U.S. Soccer, the organization has been known by three different names:

- U.S. Foot Ball Association 1913-1944
- U.S. Soccer Football Association 1945-1973
- U.S. Soccer Federation 1974-Current



Landon Donovan scores game winning goal against Algeria in 2010 FIFA World Cup

GIVE YOUR FANS THE WEBSITE THEY EXPECT... WITH DEMOSPHERE!

Features include:

- > Professionally designed graphics
- > Update content easily
- > Full hosting and support
- Custom roster & schedule pages direct from USLSoccer.com
- Complete website statistics (great for selling sponsorships!)
- > Integrated Ticket Sales
- > Merchandise Sales
- > Camp Registration
- > Manage Your Youth Club or Affiliate

Examples of Demosphere-powered USL Clubs




RICHMOND KICKERS




RIVER CITY ROVERS

info info indemosphere.com demosphere.com facebook.com/demosphere twitter.com/demosphere









W*LEAGUE 2012 CHAMPIONSHIP

OTTAWA CAPTURES FIRST W-LEAGUE TITLE

The Ottawa Fury gave up a second-minute goal and then spent all of 88 minutes searching for the equalizer in the 2012 W-League Championship.

They found it at the death. Ashley Seal pounced on the rebound as Pali Blues goalkeeper Anna Maria Picarelli could only parry away Katrina-Lee Gorry's free kick, and Seal made no mistake from close range, tying the game at 1-1 moments before the final whistle. After overtime, Ottawa goalkeeper Jasmine Phillips made two diving saves during the penalty kicks to lift the Fury to their first W-League title.

The W-League Championship kicked off on a sunny Sunday afternoon at Algonquin College Soccer Complex and it didn't take long for Pali to edge its way in front as Nikki Washington fired from long range to put the Blues up 1-0 in just the second minute of play. Washington was held out of action during Friday's semifinal and she made an immediate impact on Sunday afternoon. Sarah Huffman played Washington down the right side and she struck a brilliant shot from distance, beating Phillips and into the far netting.

The Blues came into the game searching for their third W-League title while the perennial power Fury were back in the championship game for the second consecutive season.

The Blues continued to press forward early, picking out 2012 Rookie of the Year Lynn Williams at every opportunity. Williams was a constant threat to the Fury back line in the first half with her size and speed despite recovering from a pulled hamstring. Less than 15 minutes into the first half and down a goal, Fury head coach Dom Oliveri brought on 2011 W-League MVP Mallory Outerbridge to boost the attack.

"We felt that we played ourself into the game," Oliveri said. "I think we were very, very nervous and it showed in the first 15 minutes. The message was keep going, keep going. We knew we could break them down if we kept playing. All credit to the players. They gave a great performance."

Ottawa settled nicely with the change and came close to knotting the game at 1-1 as Leni Kaurin played Outerbridge through but couldn't quite keep the ball from going beyond the touch line and the threat came to a halt.

Continuing to press forward, Outerbridge came close for the Fury in the 27th minute. Tina Romagnuolo found Outerbridge with a lovely weighted through-ball behind the Pali defense only to have Cammi Levin come across to break up the shot.

Seven minutes before the halftime whistle Outerbridge had the best chance for the Fury in the first half. Lisa-Marie Woods worked her way into the box and squared across frame past Picarelli to Outerbridge. With an open net in front of her, she couldn't redirect on frame and hit the post, leaving the Pali back line free to breathe a sigh of relief.

Two minutes into the second half Washington almost doubled the Blues' advantage. Elizabeth Eddy played across the box with the ball somehow finding its way through to Washington on the opposite side. Firing low on frame the Ottawa defense cleared off the line to safety.

As in the first half, Pali came out on the front foot with the Fury

weathering the storm to hit back with their own wave of pressure. Woods had the first chance as Kelly Conheeney laid it off to her just outside the box but the shot sailed over Picarelli's crossbar. Moments later, Outerbridge was again at the center of the action, chesting down Woods' cross only to volley over the goal.

Ottawa pushed forward at every opportunity yet couldn't create clear scoring opportunities as the Pali back line was organized and incisive. With the Fury committing so many players forward Pali found space in the counterattack and in the 81st minute Eddy found space in the box but neither Bogus nor Tangorra could get a touch and Phillips saved.

With moments remaining in regulation Woods stepped up to take the free kick just outside the box. Her shot fired past the wall and through to Picarelli who palmed away. Seal collected and fired home to knot the game at the death, sending the W-League Championship into extra time.

Riding the wave of momentum the Fury crashed forward in the first 15 minutes. Gorry almost put the Fury up in the 96th minute with a shot from 30 yards out rattling the crossbar. Pali held firm, though, and snuffed out the Fury attack taking the game to the short intermission. After the break Pali came out on the front foot with Andrews and Lytle both testing Phillips. After 120 minutes, however, the game remained 1-1 and headed to penalty kicks.

Fury youth product Jasmine Phillips made two diving saves and closed out the game 2-1 (4-3) as the Fury won their first W-League Championship in front of their home fans. It was the perfect ending to the script, which began 13 years ago for Fury owner John Pugh.

"It's been a long run," Pugh said. "This is the fourth time [in the championship game] and to do it in front of our own fans and to do it in the manner that we did where we had to come from behind after giving up the early goal... it's unbelievable. It's something this club has strived to do for 10 seasons and finally it's all come true."

"This just means a ton and so much for the club," Oliveri added. "We've had such a great program for so long. We've been in the finals four times and managed to win one. This is great for the club and John Pugh, who's given a great opportunity here to do so many things."

After coming so close for so long the Ottawa Fury have now etched their name in the history books in what was a thrilling finish to a fantastic 2012 W-League season.







PRESIDENT- JOHN LATHAM (404)881-7000, John.Latham@alston.com HEAD COACH – CHRIS ADAMS chris.adams@atlantasilverbacks.com

ATLANTA SILVERBACKS

Head Coach Chris Adams

2013 SCHEDULE

| 5/12 | at Carolina | 2 p.m. |
|------|--------------|----------|
| 5/18 | Charlotte | 7:30 p.m |
| 5/25 | Tampa Bay | 7:30 p.n |
| 6/1 | at Charlotte | 5:30 p.m |
| 6/8 | Carolina | 7:30 p.n |
| | at Tampa Bay | 4 p.m. |
| 6/28 | at Dayton | 5:30 p.m |
| | at Dayton | 5:30 p.m |
| | Dayton | 7:30 p.m |
| 7/12 | Tampa Bay | 7:30 p.n |
| | | |

| League | W-L-T | Points | PO |
|----------|--|---|---|
| W-League | 8-1-3 | 27 | |
| W-League | 9-1-0 | 26 | Champs |
| W-League | 7-2-1 | 22 | Semi. |
| W-League | 10-1-1 | 31 | Cnf. Semi. |
| W-League | 13-0-1 | 40 | Cnf. Semi. |
| W-League | 9-2-1 | 28 | Final |
| W-League | 6-7-1 | 19 | |
| W-League | 8-5-1 | 25 | |
| | W-League W-League W-League W-League W-League W-League | W-League 8-1-3 W-League 9-1-0 W-League 7-2-1 W-League 10-1-1 W-League 13-0-1 W-League 9-2-1 W-League 9-2-1 W-League 6-7-1 | W-League 8-1-3 27 W-League 9-1-0 26 W-League 7-2-1 22 W-League 10-1-1 31 W-League 13-0-1 40 W-League 9-2-1 28 W-League 6-7-1 19 |

Contact Information: Atlanta Silverbacks 3299 Northcresk Rd. Suite 200 Atlanta, Ga 30340 www.atlantasilverbacks.com Phone: (404) 969-4900 Fax: (770) 496-4297 Facebook: www.facebook.com/ AtlantaSilverbacksWomen Twitter: @ATLSilverbacks

Stadium: Atlanta Silverbacks Stadium 3200 Atlanta Silverbacks Way Atlanta, Ga 30340 Capacity: 6,000 Surface: Artificial Turf, 110 x 80



Head Coach TBD

2013 SCHEDULE

| 5/25 | Santa Clarita | 10 p.m. |
|------|--------------------|------------|
| 5/31 | Pali | 10 p.m. |
| 6/2 | Colorado Rush | 10 p.m. |
| 6/11 | Los Angeles | 10 p.m. |
| 6/14 | at Santa Clarita | 8 p.m. |
| 6/16 | at Los Angeles | 10:30 p.m. |
| 6/21 | at Seattle | 10 p.m. |
| 6/25 | at Colorado Rapids | 8 p.m. |
| 6/27 | at Colorado Rush | 9:30 p.m. |
| 7/2 | Colorado Rapids | 10 p.m. |
| 7/7 | at Pali | 8 p.m. |
| 7/14 | Seattle | 6 p.m. |
| | | |

GENERAL MANAGER – MARIA LASHINGER (814) 876-0495, maria@bayareabreeze.com OPERATIONS MANAGER – ANALISA ROBLES (831) 227-3444, analisarobles@bayareabreeze.com DIRECTOR OF MEDIA RELATIONS – JENNIFER TKACH (408) 406-1411, info@bayareabreeze.com

BAY AREA BREEZE

INAUGURAL SEASON

Contact Information: 1475 N. Broadway Suite 400 Walnut Creek, CA 94596 www.bayareabreeze.com Phone: (925) 953-2017 Fax: (925) 954-7014 Email: info@bayareabreeze.com/ BayAreaBreeze Twitter: @BayArea_Breeze Instagram: BayArea_Breeze

Stadium: Kezar Stadium 755 Stanyan Street San Francisco, California Surface: Grass Dimensions: 120 x 75

WLeagueSoccer.com

2013 W-LEAGUE MEDIA GUIDE - 16



Head Coach Sandy Burris

2013 SCHEDULE

| 5/12 | Atlanta | 2 p.m. |
|------|--------------|-----------|
| 5/17 | at Tampa Bay | 7 p.m. |
| 5/19 | at Tampa Bay | 1 p.m. |
| 5/29 | Charlotte | 7:30 p.m. |
| 6/1 | at Dayton | 5:30 p.m. |
| 6/8 | at Atlanta | 7:30 p.m. |
| 6/16 | Dayton | 7 p.m. |
| 6/28 | Charlotte | 7 p.m. |
| 6/30 | Tampa Bay | 1 p.m. |
| 7/13 | at Charlotte | 5:30 p.m. |
| | | |

PRESIDENT – EWELL E. GORDON, III (803) 661-9668, admin@carolinaelitecobras.com VICE PRESIDENT – TERESA GORDON (803) 661-9668, tg@optimalphysicalperformance.com GENERAL MANAGER/HEAD COACH - SANDY BURRIS (803) 747-3058, coachburris@carolinaelitecobras.com **BUSINESS OPERATIONS DIRECTOR – CINDY HUNT** (864) 525-2700, businessoperations@carolinaelitecobras.com ADMINISTRATIVE COORDINATOR – CLAIRE JOYCE (803) 640-1984, admin-management@carolinaelitecobras.com GAME DAY MANAGER - ERIN MINION (803) 397-0812, gamedaymgr@carolinaelitecobras.com MEDICAL DIRECTOR – EVAN EKMAN, MD (803) 376-8882, evanekman@carolinaelitecobras.com

CAROLINA ELITE

COBRAS FC

| Year | League | W-L-T | Points | PO |
|------|----------|-------|--------|----|
| 2012 | W-League | 3-5-4 | 13 | |

Contact Information: Carolina Elite Cobras 720 Oid Clemson Rd, Suite G Columbia, SC 29229 www.carolinaelitecobras.com Phone: (803) 661-9668 Fax: (866) 941-5292 Facebook: www.facebook.com/ CarolinaEliteCobras Twitter: @CC__Cobras

Stadium: MESA Soccer Complex 1020 Anderson Ridge Road Greer, SC, 29651 Phone: (864) 329-1113 Capacity: N/A Surface: Grass, 120x80

AGUE T CHARLOTTE

Cobras



Head Coach Lee Horton

2013 SCHEDULE

| 5/18 | at Atlanta | 7:30 p.r |
|------|--------------|----------|
| 5/25 | at Dayton | 5:30 p.r |
| 5/29 | at Carolina | 7:30 p.r |
| 6/1 | Atlanta | 5:30 p.i |
| 6/7 | at Tampa Bay | 4 p.m. |
| 6/15 | Dayton | 7 p.m. |
| 6/22 | Tampa Bay | 7 p.m. |
| | at Carolina | 7 p.m. |
| | Dayton | 7 p.m. |
| 7/13 | Carolina | 5:30 p.i |
| | | |

m

m

m

PRESIDENT - PAT STEWART (704) 841-8644 ext. 50, pstewart@maisoccer.com GM – JEREMY AUYER (704) 841-8644 ext. 23, aauyer@charlotteeagles.com ASSISTANT GM – HANNAH TURNER (704) 841-8644 ext. 29, hturner@charlotteeagles.com DIRECTOR OF OPERATIONS – ALLAN COURTRIGHT (704) 841-8644 ext. 30, acourtright@charlotteeagles.com HEAD COACH – LEE HORTON (704) 841-8644 ext. 22, lhorton@charlotteeagles.com ASSISTANT COACH – MITCH SANFORD (704) 841-8644 ext. 12, msanford@charlotteeagles.com

| Year | League | W-L-T | Points | PO |
|-------|----------|---------|--------|------------|
| 2012 | W-League | 9-1-2 | 29 | Conf. Fnl. |
| 2011 | W-League | 6-2-2 | 20 | Conf. Fnl. |
| 2010 | W-League | 5-3-2 | 17 | Cnf. Fnl. |
| 2009 | W-League | 6-3-3 | 21 | Cnf. Fnl. |
| 2008 | W-League | 11-2-1 | 34 | Cnf. Semi. |
| 2007 | W-League | 8-2-2 | 26 | |
| 2006 | W-League | 10-4-0 | 30 | Semi. |
| 00-05 | W/W-2 | 51-11-2 | | |

Contact Information: Charlotte Eagles 1020 Crews Rd Ste N Charlotte, NC 28215 www.charlotteeagles.com Phone: (704) 841-8644 Fax: (704) 841-8652 Facebook: www.facebook.com/ charlotteeagles

Stadium: Queen's University Sports Complex 2229 Tyvola Rd. Charlotte, NC 28210 Phone: (704) 337-2560 Capacity: 600 Surface: Turf, 120x76



COLORADO RAPIDS WOMEN

CO FOUNDER/OWNER - AMY SNIDER amy@rapidswomen.com GENERAL ADMINISTRATION – CHELSEA ANDERSON admin@rapidswomen.com SPONSORSHIP & MARKETING – KAITLYN MILLER sponsorship@rapidswomen.com HEAD COACH – DANIEL CLITNOVICI Daniel@rapidswomen.com

Head Coach Daniel Clitnovici

2013 SCHEDULE

| 5/25 | Colorado Rush | 6 p.m. |
|------|------------------|-----------|
| 5/28 | at Colorado Rush | 9:30 p.m. |
| 6/6 | at Pali | 10 p.m. |
| 6/7 | at Los Angeles | 10:30 p.m |
| 6/9 | at Santa Clarita | 8 p.m. |
| 6/14 | Seattle | 8 p.m. |
| 6/16 | Pali | 5 p.m. |
| 6/25 | Bay Area | 8 p.m. |
| 6/27 | Santa Clarita | 8 p.m. |
| 6/30 | at Seattle | 10 p.m. |
| 7/2 | at Bay Area | 10 p.m. |
| 7/11 | Los Angeles | 8 p.m. |
| | | |



Contact Information: P.O. Box 2478, Fort Collins, Colorado 80522 www.forcesoccer.org P: (970)484-4653 Facebook: www.facebook.com/ coloradoforcefc

Stadium: Dick's Sporting Goods Park 6000 Victory Way, Commerce City, CO 80022 Surface: Grass Dimensions: 120 x 80



TECHNICAL DIRECTOR/HEAD COACH – ERIK BUSHEY (303)986-5200 ext. 145, ebushey@coloradorush.com GENERAL MANAGER – DOMINIQUE HOECHERL (303)986-5200 ext. 127, dhoecherl@coloradorush.com PR. COMMUNICATIONS OFFICER – ADAM LOGAN (303) 986-5200 ext. 144, alogan@coloradorush.com

OWNER - JIM MARTIN imsmartin@aol.com



Head Coach Erik Bushey

2013 SCHEDULE

| 5/25 | at Rapids Women | 6 p.m. |
|------|-----------------|-----------|
| 5/28 | Rapids Women | 9:30 p.m. |
| 5/31 | at Seattle | 9 p.m. |
| 6/2 | at Bay Area | 10 p.m. |
| 6/14 | Pali | 9:30 p.m. |
| 6/16 | Seattle | 4 p.m. |
| 6/27 | | 9:30 p.m. |
| 6/29 | Santa Clarita | 9:30 p.m. |
| 7/5 | at Pali | 10 p.m. |
| 7/7 | at Los Angeles | 10:30 p.m |
| 7/9 | | 8 p.m. |
| 7/14 | Los Angeles | 4 p.m. |

| Year | League | W-L-T | Points | PO |
|------|----------|-------|--------|----|
| 2012 | W-League | 5-4-5 | 20 | |
| 2011 | W-League | 6-5-3 | 21 | |
| 2010 | W-League | 2-2-6 | 12 | |

Contact Information: 8101 S. Shaffer Parkway #101 Littleton, CO 80127 www.coloradorush.com Phone: (303)986-5220 Facebook: www.facebook.com/ ColoradoRushSocerClub Twitter: @WearetheRush

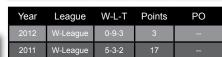
Stadium: Valor Christian High School Stadium 3775 Grace Blvd. Highlands Ranch CO, 80126 Phone: (303)471-3000 Capacity: 3,000 Surface: Turf, 110x75



Head Coach Sid van Druenen

2013 SCHEDULE

| 5/25 | Charlotte | 5:30 p.m |
|------|--------------|----------|
| 6/1 | Carolina | 5:30 p.m |
| 6/8 | at Tampa Bay | 5 p.m. |
| 6/15 | at Charlotte | 7 p.m. |
| 6/16 | at Carolina | 7 p.m. |
| 6/28 | Atlanta | 5:30 p.m |
| 6/30 | Atlanta | 5:30 p.m |
| 7/5 | at Charlotte | 7 p.m. |
| 7/6 | at Atlanta | 7 p.m. |
| 7/14 | Tampa Bay | 4 p.m. |
| | | |



IMPACT

PRESIDENT – MIKE MOSSEL m.mossel@dutchlionsfc.com

SID VAN DRUENEN

BUSINESS MANAGER – TONY COCKERHAM (937) 681 1366, t.cockerham@daytondutchlionsfc.com

(937) 219 5747, s.vandruenen@daytondutchlionsfc.com

TECHNICAL MANAGER – PATRICK BAL (937) 760 7128, p.bal@daytondutchlionsfc.com WOMEN'S PROGRAM DIRECTOR / HEAD COACH –

DAYTON DUTCH LIONS

Contact Information: Dayton Dutch Lions FC LLC 8 North Eim Street West Carrollton, OH 45449 www.dutchlionsfc.com Phone: (937) 530 2123 Faa: (937) 530 2120 Facebook: www.facebook.com/ daytondutchlionsfc Twitter: @DaytonDutchLion

Stadium: Beavercreek High School 2660 Dayton Xenia Rd Dayton, OH 45434 Phone: (937) 429 7547 Capacity: 5,000 Surface: Grass, 120x75

Head Coach Rich Stoneman

2013 SCHEDULE

| 5/11 | at Virginia Beach | 7 p.m. |
|------|-------------------|--------|
| 5/18 | at Long Island | 5 p.m. |
| 5/19 | at New York | 4 p.m. |
| 5/27 | Washington | 5 p.m. |
| 6/2 | New Jersey | 5 p.m. |
| 6/8 | at Washington | 4 p.m. |
| 6/16 | New York | 2 p.m. |
| 6/23 | Long Island | 5 p.m. |
| 6/27 | Virginia Beach | 7 p.m. |
| 6/29 | North Jersey | 7 p.m. |
| 7/6 | at North Jersey | 4 p.m. |
| 7/7 | at New Jersey | 4 p.m. |

GENERAL MANAGER – PETE CINALLI (540) 287-3662, fasagm@fasasoccer.org MEDIA RELATIONS – MARK BUSHMAN (540) 809-3059, soccertalk@hotmail.com WEBSITE – QUENTIN REED (814) 777-3904, qreed@umw.edu OPERATIONS – JULIE MCKEEN (540) 368-5425, fasaofficemanager@yahoo.com HEAD COACH - RICH STONEMAN

FREDERICKSBURG

| Year | League | W-L-T | Points | PO |
|------|----------|-------|--------|----|
| 2012 | W-League | 6-4-2 | 20 | |
| 2011 | W-League | 2-7-1 | 7 | |

Contact Information: Fredericksburg Area Soccer Association (FASA) 3411 Shannon Park Drive, Suite 102 Fredericksburg VA 22408 Fredericksburg Ar2408 Fasa (Fab0) 3368-4225 Fasa (Fab0) 3369-4225 Fasa (Fab0) 239-7608 FASA Facebook: www.facebook.com/ FASAsoccer Fredericksburg Impact Tacebook: Thet/invw.facebook.com/ Fredericksburg-Impact Twitter: @fasa_soccer

Stadium: Fredericksburg Field House Stadium 3411 Shannon Park Drive Fredericksburg, VA 22408 Phone: (540) 361-4717 Capacity: 800-1.000 Surfacet: Total Surfacet: Grass Dimensions: 120 x 74



(ŵ).


UNITED

STREET FC

Head Coach TBD

2013 SCHEDULE

| 5/22 | London | 7 p.m. |
|------|----------------|---------|
| 5/29 | Toronto | 7 p.m. |
| | Ottawa | 3 p.m. |
| 6/9 | Quebec City | 3 p.m. |
| 6/15 | at Toronto | 2 p.m. |
| 6/22 | at Ottawa | 7 p.m. |
| 6/28 | London | 7 p.m. |
| 7/3 | at Toronto | 3:30 p. |
| 7/5 | at London | 7 p.m. |
| 7/7 | Laval | 3 p.m. |
| 7/12 | at Quebec City | 7 p.m. |
| 7/13 | at Laval | 3 p.m. |
| | | |



K-W UNITED FC

(519) 651-6385, bmaclean@kwunitedfc.com
 DIRECTOR OF FOOTBALL - BRETT MOSEN
 (519) 803-8669, bmosen@kwunitedfc.com
 DIRECTOR OF OPERATIONS - NIKI BUDALIC
 (519) 591-4771, nbudalic@kwunitedfc.com

PRESIDENT - BARRY MACLEAN

Contact Information: K-W United FC NI11 Homer Watson Blvd. Kitchener, ON N2C 2P7 Phone: (519) 896-8947 Fax: (519) 806-8959 Facebook: www.facebook.com/ kwunitedfc Twitter: @kwunitedfc

Stadium: Waterloo University Stadium 81 Seagram Drive Waterloo, ONT N2L 386 Phone: (519) 884-0710 ext. 3427 Capacity: 6,000 Surface: Field Turf, 110 x 73



Head Coach Tracey Kevins

2013 SCHEDULE

| 5/18 | at Pali | 10 p.m. |
|------|--------------------|------------|
| 5/27 | at Seattle | 6 p.m. |
| 5/31 | at Santa Clarita | 8 p.m. |
| 6/5 | Seattle | 10:30 p.m. |
| 6/7 | Colorado Rapids | 10:30 p.m. |
| 6/11 | at Bay Area | 10 p.m. |
| | Bay Area | 10:30 p.m. |
| 6/21 | Santa Clarita | 10:30 p.m. |
| 6/29 | Pali | 10:30 p.m. |
| 7/7 | Colorado Rush | 10:30 p.m. |
| 7/11 | at Colorado Rapids | 8 p.m. |
| 7/14 | at Colorado Rush | 4 p.m. |
| | | |

PRESIDENT - STEVE MILLER (661) 373-8293 mgmt@lastrikersfc.com GENERAL MANAGER - VANESSA VALENTINE (818)751-3277 mgmt@lastrikersfc.com HEAD COACH - TRACEY KEVINS tracey.kevins@lastrikersfc.com

LA STRIKERS FC

| Year | League | W-L-T | Points | PO |
|------|----------|-------|--------|----|
| 2012 | W-League | 3-9-2 | 11 | |
| 2011 | W-League | 4-9-1 | 13 | |

Contact Information: LA Strikers 525 E. Seaside Way Suite 101 A Long Beach, CA. 90802 www.lastifkersfc.com Phone: (818) 751-3277 Fax: (562/936-6608 Fax: (562/936-6608 Fax:6604 Fax:fsc Twitter: @lastrikersfc Twitter: @lastrikersfc

Stadium: Occidental College-Jack Kemp Stadium 1600 Campus Rd, Los Angeles, Calif. 90041 Phone: (323) 259 1474 Capacity: 2,400 Surface: Turf

WLeagueSoccer.com

2013 W-LEAGUE MEDIA GUIDE - 20

Cometes LAVAL COMETS

(450) 975-8639 ext 2231, pierre@elecpierremarchand.com

PRESIDENT – PIERRE MARCHAND

HEAD COACH - CINDY WALSH



Head Coach Cindy Walsh

2013 SCHEDULE

| | at London | 1 p.i |
|------|----------------|-------|
| 5/26 | at Toronto | 2:30 |
| 6/2 | Toronto | 3 p.i |
| 6/5 | Quebec City | 7:30 |
| 6/12 | at Ottawa | 7 p. |
| 6/16 | at Quebec City | 3 p. |
| 6/19 | Quebec City | 7:30 |
| 6/23 | London | 3 p.i |
| 6/28 | Ottawa | 7:30 |
| 7/7 | at K-W United | 3 p.i |
| 7/10 | at Ottawa | 7 p. |
| 7/13 | K-W United | 3 p. |
| | | |

| 1 p.m. | ſ | |
|-----------|---|---|
| 2:30 p.m. | | I |
| 3 p.m. | | |
| 7:30 p.m. | | l |
| 7 p.m. | | Ļ |
| 3 p.m. | | I |
| 7:30 p.m. | | ł |
| 3 p.m. | | l |
| 7:30 p.m. | | h |
| 3 p.m. | | I |
| 7 p.m. | | ľ |
| | | |

| Year | League | W-L-T | Points | PO |
|------|----------|-------|--------|------------|
| 2012 | W-League | 6-3-3 | 21 | Cnf. Fnls. |
| 2011 | W-League | 6-4-1 | 20 | Div. Semi. |
| 2010 | W-League | 6-3-3 | 21 | |
| 2009 | W-League | 7-6-1 | 22 | |
| 2008 | W-League | 9-4-1 | 28 | Div. Semi. |
| 2007 | W-League | 7-4-1 | 22 | |
| 2006 | W-League | 6-3-3 | 21 | |

Contact Information: Laval Comets 955, Ave. Bois-de-Boulogne Laval Québec H7J 1E2 www.lavalcometes.com Phone: (450) 975-8839 Fax: (450) 975-8977 Facebook: www.facebook.com/ LavalCometes Twitter: @lavalcometes

Stadium: Centre Sportif Bois-de-Boulogne 955, Ave. Bois-de-Boulogne Laval Québec H7J 1E2 Phone: (450) 975-8639 Capacity: 1 500 Surface: Turf , 105x65

LONDON GRYPHONS



Head Coach Abe Hadzic

2013 SCHEDULE

| at K-W United | 7 p.m |
|----------------|--|
| Laval | 1 p.m |
| Ottawa | 1 p.m |
| at Toronto | 3 p.m |
| Quebec City | 1 p.m |
| at Ottawa | 7 p.m |
| Toronto | 7 p.m |
| at Quebec City | 3 p.m |
| at Laval | 3 p.m |
| K-W United | 7 p.m |
| K-W United | 7 p.m |
| Toronto | 7 p.m |
| | Laval Ottawa at Toronto Quebec City at Ottawa Toronto at Quebec City at Laval K-W United K-W United |

Year League W-L-T Points PO 2012 W-League 0-10-2 2 - 2011 W-League 1-8-3 6 - 2010 W-League 1-9-2 5 - 2009 W-League 3-9-2 11 - 2008 W-League 3-9-2 11 - 2007 W-League 4-8-0 12 - 2006 W-League 4-9-1 13 - 2005 W-League 8-4-2 26 - 2004 W-League 1-2-0 3 -

PRESIDENT – ED LAUTERBACH

HEAD COACH – ABE HADZIC

(519) 681-4400, edwin@caronexecutive.com GENERAL MANAGER – AARON LAUTERBACH (519) 860-4988, atlauterbach@gmail.com

> Contact Information: London Gryphons 75 Greenbier Cres. London, ON N6J 3X7 www.londongryphons.ca Phone: (519) 860-4988 Fax: (519) 861-7050 Facebook: www.facebook.com/ pages/London.Gryphons Twitter: @London.Gryphons

Stadium: North London Athletic Fields 1225 Adelaide St. N. London, ON Capacity: 1,000 Surface: Grass, 110 x 70

I LONG ISLAND ROUGH RIDERS

(516)-622-3900 ext 20, pzaratin@liroughriders.com

(516)-622-3900 ext. 15, fferri@liroughriders.com FACILITIES & OPERATIONS - MEGHAN FREY (516)-622-3900 ext.18, mfrey@globallsportscenters.com DIRECTOR OF MARKETING - YANIS BEN HAMIDA

PRESIDENT - PETER ZARATIN

VICE PRESIDENT - FLAVIO FERRI



Head Coach Steve Cadet

2013 SCHEDULE

| 5/18 | Fredericksburg | 5 p.m. |
|------|-------------------|----------|
| 5/25 | at New York | 4 p.m. |
| 6/1 | New York | 5 p.m. |
| 6/9 | New Jersey | 3 p.m. |
| 6/15 | North Jersey | 5 p.m. |
| 6/20 | at Washington | 7 p.m. |
| 6/22 | at Virginia Beach | 7 p.m. |
| 6/23 | at Fredericksburg | 5 p.m. |
| 6/29 | Washington | 5 p.m. |
| 7/6 | Virginia Beach | 5 p.m. |
| 7/11 | at New Jersey | 7:30 p.n |
| 7/14 | at North Jersey | 4 p.m. |
| | | |

| | Year | League | W-L-T | Points | PO |
|---|------|----------|-------|--------|------------|
| | 2012 | W-League | 9-3-0 | 27 | Cnf. Semi. |
| | 2011 | W-League | 7-1-2 | 23 | Cnf. Semi. |
| | 2010 | W-League | 7-5-0 | 21 | |
| | 2009 | W-League | 6-7-1 | 19 | |
| | 2008 | W-League | 9-3-2 | 29 | Cnf. Semi. |
| I | 2007 | W-League | 5-7-2 | 17 | |

NEW JERSEY WILDCATS

PRESIDENT/HEAD COACH – KEVIN MCDERMOTT

(732) 720-9163, njwildcats1996@aol.com

Contact Information: 1425 Old Country Road; Building A Plainview, NY 11803 http://www.liroughriders.com/ Phone: (516)-622-3900 Facebook: www.facebook. Facebook: www.facebook. com/L/RoughRidersSoccer Twitter: www.twitter.com/ LiRoughRiders

Stadium: CY Donnelly Stadium Saint Anthony's High School 275 Wolf Hill Road Melville, NY 11747 Phone: (631)-271-2020 Capacity: 3,000 Surface: Field Turf



Head Coach Kevin McDermott

2013 SCHEDULE

| 5/22 | North Jersey | 7:45 p.m. |
|------|-------------------|-----------|
| 6/1 | at Virginia Beach | 7 p.m. |
| 6/2 | at Fredericksburg | 7 p.m. |
| 6/8 | Virginia Beach | 2 p.m. |
| 6/9 | at Long Island | 3 p.m. |
| 6/15 | at Washington | 4 p.m. |
| 6/19 | at North Jersey | 8 p.m. |
| 6/22 | New York | 3 p.m. |
| 6/26 | at New York | 8 p.m. |
| 7/6 | Washington | 2 p.m. |
| 7/7 | Fredericksburg | 4 p.m. |
| 7/11 | Long Island | 7:30 p.m. |

| Year | League | W-L-T | Points | PO |
|-------|----------|---------|--------|------------|
| 2012 | W-League | 6-2-4 | 22 | |
| 2011 | W-League | 6-1-3 | 20 | Cnf. Semi. |
| 2010 | W-League | 7-4-1 | 22 | Cnf. Semi. |
| 2009 | W-League | 7-6-1 | 22 | |
| 2008 | W-League | 2-10-2 | 8 | |
| 2007 | W-League | 5-5-4 | 19 | Cnf. Semi. |
| 2006 | W-League | 14-0-0 | 42 | Cnf. Fnl. |
| 2005 | W-League | 13-1-0 | 39 | Champs |
| 96-04 | W-League | 45-63-1 | | |

Contact Information: New Jersey Wildcats 16 Doreen Drive Oceanport, NJ 07757 www.njwildcats.com Phone: (732) 720-9163 Fac: (732) 298-7619 Facebook: http://www. facebook.com/njwildcats1996 Twitter: @NJWildcats1996

Stadium: TCNJ Soccer Complex 2000 Pennington Road Ewing, NJ 08628 Phone: (609) 771-1855 Capacity: 7,500

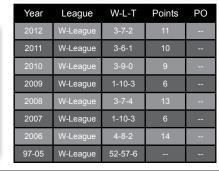
oach (516)-622-3900 ext. 17, ybenhamida@liroughriders.com badet (516)-622-3900, scadet@liroughriders.com



Head Coach Nino DePasquali

2013 SCHEDULE

| 5/11 | at Washington | 4 p.m |
|------|-------------------|-------|
| 5/19 | Fredericksburg | 4 p.m |
| 5/25 | Long Island | 4 p.m |
| 6/1 | at Long Island | 5 p.m |
| 6/5 | at North Jersey | 8 p.m |
| 6/15 | at Virginia Beach | 7 p.m |
| 6/16 | | 2 p.m |
| 6/22 | at New Jersey | 3 p.m |
| 6/26 | New Jersey | 8 p.m |
| 6/30 | Washington | 4 p.m |
| 7/7 | Virginia Beach | 3 p.m |
| 7/13 | North Jersey | 4 p.m |



Contact Information: New York Magic – F.A. Euro 165 East 32nd Street Suite 4–E New York, NY 10016 E-Mail: magiccoach@aol.com www.nymagicsoccer Facebook: www.facebook.com/ newyorkmagicsoccer Twitter: @nymagicsoccer

Stadium: Iona College Mazzella Field 715 North Avenue New Rochelle, NY 10801 Capacity: 2,440 Phone: (914) 633-2000 Surface: Turf, 120x73



Head Coach Mark White

2013 SCHEDULE

| E /00 | | |
|-------|-------------------|----------|
| 5/22 | at New Jersey | 7:45 p.m |
| 6/1 | at Washington | 4 p.m. |
| 6/5 | New York | 8 p.m. |
| 6/9 | Virginia Beach | 11 a.m. |
| 6/15 | at Long Island | 5 p.m. |
| 6/19 | New Jersey | 8 p.m. |
| 6/22 | Washington | 4 p.m. |
| 6/29 | at Fredericksburg | 7 p.m. |
| 6/30 | at Virginia Beach | 7 p.m. |
| 7/6 | Fredericksburg | 4 p.m. |
| 7/13 | at New York | 4 p.m. |
| 7/14 | Long Island | 4 p.m. |
| | | |

GENERAL MANAGER/HEAD COACH - MARK WHITE (973)696-9199; mwhite@tsfacademy.com

NORTH JERSEY

VALKYRIES

N.Y. MAGIC - F.A. EURO

PRESIDENT & CO-OWNER - JOE BALSAMO

(646) 641-9250 tolliverp@aol.com CEO & HEAD COACH - NINO DEPASQUALI

GOALKEEPER COACH - BRAD BOLTON

OPERATIONS MANAGER - ANDI SKINNER

VICE PRESIDENT & CO-OWNER - LYNDELLE PHILLIPS

(917) 379-4080 joe.balsamo@faeuro.com

(646) 239-5911 magiccoach@aol.com ASSISTANT COACH - CALVIN SALMON

Calsa1006@gmail.com

Brad.bolton01@gmail.com

Skinner.andi@gmail.com

| | Year | League | W-L-T | Points | PO |
|---|------|----------|--------|--------|----|
| | 2012 | W-League | 7-3-2 | 23 | |
| i | 2011 | W-League | 3-4-3 | 12 | |
| l | 2010 | W-League | 0-12-0 | 0 | |

Contact Information: 60 Dartmouth Rd, Wayne, NJ 07470 P: (973)696-9199 F: (973)696-9499 MVMhite@tsfacademy.com www.njvalkyries.com Facebook: www.facebook.com/ NorthJerseyValkyries Twitter: @NJValkyries

Stadium: DePaul Catholic High School 1512 Alps Road Wayne, NJ 07470 P: (973)694-3702 Capacity: 2,500 Surface: Turf Dimensions: 110 x 65





Head Coach Dominic Oliveri

2013 SCHEDULE

| 5/24 | at Quebec City | 7 p.m. |
|------|----------------|----------|
| 6/1 | at London | 1 p.m. |
| 6/2 | at K-W United | 3 p.m. |
| 6/8 | at Toronto | 5 p.m. |
| 6/12 | Laval | 7 p.m. |
| 6/15 | London | 7 p.m. |
| 6/22 | K-W United | 7 p.m. |
| 6/28 | at Laval | 7:30 p.m |
| 6/29 | at Quebec City | 3 p.m. |
| 7/7 | Quebec City | 3 p.m. |
| 7/10 | Laval | 7 p.m. |
| 7/13 | Toronto | 7 p.m. |
| | | |



OWNER & CEO – JOHN PUGH (613)265-4543, johnpugh@sympatico.ca **DIRECTOR OF OPERATIONS – MELANIE RUTHERFORD** (613)812-1410, mrutherford@bellnet.ca **DIRECTOR OF COMMUNICATION & MARKETING -GRAEME IVORY** (613)878-3321, graeme.ivory@gmail.com W-LEAGUE HEAD COACH - DOM OLIVERI (613)282-0445, d_oliveri@sympatico.ca

OTTAWA FURY

Year League W-L-T Points PO W-League 12-0-0 Final 2009 W-League Semi. 11-0-1 34 W-League Cnf. Fnl. 00-05 W-League 53-20-9

PALI BLUES

Contact Information Ottawa Fury Soccer Club 458 MacLaren St. Floor 2 Ottawa, ON K1R 5K6 www.ottawafury.com Phone: (613) 235-3879 Fax: (613) 567-3879 Facebook: www.facebook.com/ OttawaFurySC Twitter: @OttawaFurySC

Stadium Algonquin College Soccer Complex 1385 Woodroffe Ave, Building Z Ottawa, ON K2G 1V8 Phone: (613) 727-4723 ext. 6584 Capacity: 1200 Surface: Field Turf, 110x70



Head Coach Charlie Naimo

2013 SCHEDULE

| 5/18 | Los Angeles | 10 p.m. |
|------|--------------------|-----------|
| 5/31 | at Bay Area | 10 p.m. |
| 6/2 | at Santa Clarita | 8 p.m. |
| 6/6 | Colorado Rapids | 10 p.m. |
| 6/9 | Seattle | 6 p.m. |
| 6/14 | at Colorado Rush | 9:30 p.m. |
| 6/16 | at Colorado Rapids | 5 p.m. |
| 6/23 | at Seattle | 6 p.m. |
| 6/29 | at Los Angeles | 10:30 p.m |
| 7/5 | Colorado Rush | 10 p.m. |
| 7/7 | Bay Area | 8 p.m. |
| 7/14 | Santa Clarita | 8 p.m. |
| | | |

PRESIDENT - MARYAM MANSOURI MANAGING DIRECTOR - ALI MANSOURI VICE PRESIDENT/HEAD COACH – CHARLIE NAIMO charlie@bluessoccerclub.com **GENERAL MANAGER - MARIO HERRERA** mario@bluessoccerclub.com **COMMUNICATIONS MANAGER –** ALONDRA HERNANDEZ alondra@bluessoccerclub.com

| Year | League | W-L-T | Points | PO |
|------|----------|--------|--------|-----------|
| 2012 | W-League | 13-0-1 | 40 | Finals |
| 2011 | W-League | 7-1-6 | 27 | |
| 2010 | W-League | 3-4-3 | 12 | Cnf. Fnl. |
| 2009 | W-League | 9-0-3 | 30 | Champs |
| 2008 | W-League | 12-0-0 | 36 | Champs |

Contact Information: Pali Blues Soccer Club 801 F Chapman Ave Fullerton, CA 92831 bluessoccerclub.com Phone: (310) 777-7897 Facebook: facebook.com/ PaliBluesSoccer Twitter: @PaliBlues

Stadium: Stadium by the Sea 15777 Bowdoin Street Los Angeles, CA 90272 Phone: (310) 867- 0977 Capacity: 4,000 Surface: Turf, 110 x 65



Head Coach Samir Ghrib

2013 SCHEDULE

| 5/24 | Ottawa | 7 p.m. |
|------|---------------|----------|
| 6/1 | Toronto | 3 p.m. |
| 6/5 | at Laval | 7:30 p.n |
| 6/8 | at London | 1 p.m. |
| 6/9 | at K-W United | 3 p.m. |
| 6/16 | Laval | 3 p.m. |
| 6/19 | at Laval | 7:30 p.n |
| 6/22 | London | 3 p.m. |
| 6/29 | Ottawa | 3 p.m. |
| 7/6 | at Toronto | 2 p.m. |
| 7/7 | at Ottawa | 3 p.m. |
| 7/12 | K-W United | 7 p.m. |
| | | |

| Year | League | W-L-T | Points | PO |
|------|----------|-------|--------|------------|
| 2012 | W-League | 8-2-2 | 26 | Semi. Fnl. |
| 2011 | W-League | 6-5-1 | 19 | Cnf. Final |
| 2010 | W-League | 6-4-2 | 20 | |
| 2009 | W-League | 9-4-1 | 28 | Cnf. Semi. |

Contact Information: 1173 Charest Ouest, Suite 225 Quebec, QC G1N 2C9 www.amiraldequebec.com Phone: (418) 638-5686 Fax: (418) 683-0860 Facebook: www.facebook.com/ amiralsc Twitter: @QCAmiral

Stadium: College Francois-Xavier-Garneau 1660 Boulevard de l'Entente Quebec, QC G15 4S3 Phone: (418) 688-8310 Capacity: 2,000 Surface: Turf, 105x65



Head Coach Anthony Rodwell

2013 SCHEDULE

| 5/25 5/31 | at Bay Area Los Angeles | 10 p.m. 8 p.m. |
|--------------|----------------------------|-------------------|
| 6/2 | Pali | 8 p.m. |
| 6/7 | Seattle | 8 p.m. |
| 6/9 | Colorado Rapids | 8 p.m. |
| 6/14 | Bay Area | 8 p.m. |
| 6/21 | at Los Angeles | 10:30 p.m |
| 6/27 | at Colorado Rapids | 8 p.m. |
| 6/29 | at Colorado Rush | 9:30 p.m. |
| 7/5 | at Seattle | 10 p.m. |
| 7/9 | Colorado Rush | 8 p.m. |
| 7/14 | at Pali | 8 p.m. |
| | | |

PRESIDENT/OWNER - CARLOS MARROQUIN (661) 635-3211, planetsoccerstore@yahoo.com DIRECTOR OF OPERATIONS - RACHEL SINGER (661) 713-3358

HEAD COACH – ANTHONY RODWELL

SANTA CLARITA

BLUE HEAT

| | Year | League | W-L-T | Points | PO |
|---|------|----------|-------|--------|-----------|
| | 2012 | W-League | 4-6-4 | 16 | |
| I | 2011 | W-League | 8-1-5 | 29 | Cnf. Fnl. |
| Γ | 2010 | W-League | 2-6-2 | 8 | |

Contact Information: 24331 Main Street Newhall, CA 91321 www.scblueheat.com P:(661) 035-3201 Facebook: www.facebook.com/ SantaClaritaBlueHeat Twitter: @SCBlueheat

Stadium: The Masters College 21726 Placertia Canyon Road Santa Clarita, CA 91321 P: (800) 568-6248 Capacity: 2,000 Surface: Turf Dimensions: 120x75

DIRECTOR OF OPERATIONS – JEAN-PHILIPPE PROVOST (418) 254-2877, ipprovost@amir:

AMIRAL

(418) 254-2877, jpprovost@amiraldequebec.ca
COMMUNICATIONS MANAGER – STEPHANE ALAIN
(418) 527-2131, stephane@485marketing.com
FINANCES – JEAN-PASCAL LADROUE
(418) 683-5686 ext. #2, jpladroue@arsq.qc.ca
HEAD COACH – SAMIR GHRIB
(418) 929-4799, sghrib@videotron.ca

QUEBEC CITY AMIRAL



Head Coach Hubert Busby Jr.

2013 SCHEDULE

| 5/31 6/5 6/7 6/9 6/14 | at Los Angeles at Santa Clarita at Pali at Colorado Rapids at Colorado Rush Bay Area Pali Colorado Rapids | 6 p.m. 9 p.m. 10:30 p.m 8 p.m. 6 p.m. 8 p.m. 4 p.m. 10 p.m. 6 p.m. 10 p.m. |
|-----------------------------------|--|---|
| | | |
| 7/5 7/14 | Santa Clarita at Bay Area | 10 p.m. 6 p.m. |



46-21-7

TORONTO LADY LYNX

2001-05

WOMEN

OWNER - LANE SMITH

OWNER-CLIFF MCELROY

SEATTLE SOUNDERS

Phone 206-575-1470 Fax 206-575-1475 , lane.smith@datecinc.net

Phone 206-575-1470 Fax 206-575-1475 , cliff.mcelroy@datecinc.net EXECUTIVE DIRECTOR – JON BILLINGS

DIRECTOR OF COMMUNITY RELATIONS - TEDDY MITALAS

DIRECTOR OF GAME-DAY OPERATIONS - COREY SINSER Phone (206) 445-2097, CoreyS@SoundersWomen.com TEAM PHOTOGRAPHER - JANE GERSHOVICH

Phone (206) 445-2097, JonB@SoundersWomen.com **TECHNICAL DIRECTOR - LESLE GALLIMORE**

Phone (425-770-1687), Teddy@StarfireSports.com

Contact Information: 12 Seahawks Way Renton, WA 98056 www.SoundersWomen.com P: (206) 445-2097 F: (206) 575-1475 Facebook: https:// www.facebook.com/ sounderswomen Twitter: @SoundersWomen

Stadium Starfire Sports Stadium 14800 Starfire Way, Tukwila WA 98188 206.431.3232 Capacity: 4,500 Surface: Field Turf-70 yard-wide X 115 yard-long soccer field



Head Coach Danny Stewart

2013 SCHEDULE

| 5/26 | Laval | 2:30 p.n |
|------|----------------|----------|
| 5/29 | at K-W United | 7 p.m. |
| 6/1 | at Quebec City | 3 p.m. |
| 6/2 | at Laval | 3 p.m. |
| 6/5 | London | 3 p.m. |
| 6/8 | Ottawa | 5 p.m. |
| 6/15 | K-W United | 2 p.m. |
| 6/19 | at London | 7 p.m. |
| 7/3 | K-W United | 3:30 p.n |
| 7/6 | Quebec City | 2 p.m. |
| 7/10 | at London | 7 p.m. |
| 7/13 | at Ottawa | 7 p.m. |

ACADEMY DIRECTOR - DUNCAN WILDE dwilde@torontolynxsoccerclub.com **TECHNICAL DIRECTOR - BILLY STEELE** bsteele@torontolynxsoccerclub.com **OPERATIONS - KIM ASHTON** kim@torontolynxsoccerclub.com **COMMUNITY AFFAIRS - CASEY WILDE HEAD COACH - DANNY STEWART** danny.stewart1@hotmail.com

| Year | League | W-L-T | Points | PO |
|------|----------|--------|--------|------------|
| 2012 | W-League | 6-5-1 | 19 | Cnf. Semi. |
| 2011 | W-League | 6-5-1 | 19 | Div. Semi. |
| 2010 | W-League | 7-2-3 | 24 | Cnf. Semi. |
| 2009 | W-League | 6-4-4 | 22 | |
| 2008 | W-League | 11-2-1 | 34 | 1st Rnd. |
| 2007 | W-League | 7-3-2 | 23 | Cnf. Semi. |
| 2006 | W-League | 7-1-4 | 25 | 1st Rnd. |
| 2005 | W-League | 11-3-0 | 33 | Cnf. Fnl. |

Contact Information 2040-14 Marine Driv Oakville, Ontario I 5B2Y9 www.torontolynxsocce P: (905) 469-8783 ub.com (905) 279-1424 E-Twitter: @TorontoLynxSC

Stadium: Centennial Stadium 56 Centennial Park Road Toronto, ON M9C 5N3 Capacity: 2200 Surface: 118.2 x 59.4. TURF

VIRGINIA BEACH PIRANHAS

PRESIDENT - MARCIE LAUMANN (757)572-1592, Marcie@hrpiranhas.com HEAD COACH – WENDY WADDELL (757)332-0792, Wendy@hrpiranhas.com



Head Coach Wendy Waddell

2013 SCHEDULE

| 5/11 | Fredericksburg | 7 p.m. |
|------|-------------------|--------|
| 5/18 | at Washington | 7 p.m. |
| 6/1 | New Jersey | 7 p.m. |
| 6/8 | at New Jersey | 2 p.m. |
| 6/9 | at North Jersey | 11 a.m |
| 6/15 | New York | 7 p.m. |
| 6/22 | Long Island | 7 p.m. |
| 6/27 | at Fredericksburg | 7 p.m. |
| 6/30 | North Jersey | 7 p.m. |
| 7/6 | at Long Island | 5 p.m. |
| 7/7 | at New York | 3 p.m. |
| 7/13 | Washington | 7 p.m. |



Contact Information: Virginia Beach Piranhas Virginia Beach Sportsplex 2181 Landstown Road Virginia Beach, VA 23456 www.hrpiranhas.com Phone: (757) 430-3500 Facebook: www.facebook.com/ httpiranhas Twitter: @VBPiranhas

Stadium: Virginia Beach Piranhas Stadium 2181 Landstown Road Virginia Beach, VA 23456 Phone: (757) 430-3500 Capacity: 10,000 Surface: Turf, 120x75

Head Coach George Fotopolus

2013 SCHEDULE

| 5/17 | Carolina | 7 p.m. |
|------|--------------|----------|
| 5/19 | Carolina | 1 p.m. |
| 5/25 | at Atlanta | 7:30 p.m |
| 6/7 | Charlotte | 4 p.m. |
| 6/8 | Dayton | 5 p.m. |
| 6/15 | Atlanta | 4 p.m. |
| 6/22 | at Charlotte | 7 p.m. |
| | at Carolina | 1 p.m. |
| 7/12 | at Atlanta | 7:30 p.m |
| 7/14 | at Dayton | 4 p.m. |
| | | |

HEAD OF OPERATIONS NORTH AMERICA - JOHN MITCHELL (813) 304-3647, john.mitchell@vsi-fc.com HEAD OF BUSINESS DEVELOPMENT NORTH AMERICA -GARETH ALEXANDER (813) 304-3636, gareth.alexander@vsi-fc.com DIRECTOR OF SOCCER - CLAY ROBERTS (813) 340-2396, clay.roberts@vsi-fc.com COMMUNICATIONS AND GAME-DAY OPERATIONS COORDINATOR - KATHY DRURY (813) 615-2182, kathy.drury@vsi-fc.com DIRECTOR OF PERFORMANCE - OWEN "MAC" MCCARTHY (813) 615-2182, mac.mccarthy@vsi-fc.com HEAD COACH - GEORGE FOTOPOLUS (813) 235-5645, george.fotopolus@vsi-fc.com

VSI TAMPA BAY FC

| Year | League | W-L-T | Points | PO |
|------|----------|-------|--------|----|
| 2012 | W-League | 3-7-2 | 11 | |

Contact Information: VSI Tampa Bay FC 13112 Telecom Drive Temple Terrace, FL 33637 www.vsi-fc.com Phone: (613) 615-2182 Facebook: www.facebook.com/ vsitampabayfc Twitter: vsitampabayfc Pinterest: vsitampabayfc

Stadium: Plant City Stadium 1900 S Park Rd, Plant City, FL 33563 Phone: (813) 864-0100 Capacity: 6,700 Surface: Grass



Head Coach Mark Parsons

2013 SCHEDULE

| 5/11 | New York | 4 p.m. |
|------|-------------------|--------|
| 5/18 | Virginia Beach | 7 p.m. |
| 5/27 | at Fredericksburg | 5 p.m. |
| 6/1 | North Jersey | 4 p.m. |
| 6/8 | Fredericksburg | 4 p.m. |
| 6/15 | New Jersey | 4 p.m. |
| 6/20 | Long Island | 7 p.m. |
| 6/22 | at North Jersey | 4 p.m. |
| 6/29 | at Long Island | 5 p.m. |
| 6/30 | at New York | 4 p.m. |
| 7/6 | at New Jersey | 2 p.m. |
| 7/13 | at Virginia Beach | 7 p.m. |

WASHINGTON SPIRIT RESERVES

OWNER – BILL LYNCH

blynch@washingtonspirit.com W-LEAGUE GENERAL MANAGER - TIM SCHWEITZER (703) 581-8808, tschweitzer@washingtonspirit.com NWSL GENERAL MANAGER - CHRIS HUMMER (703) 801-6020, chummer@washingtonspirit.com DIRECTOR OF OPERATIONS - ASHLEE COMBER (240) 813-2695, acomber@washingtonspirit.com W-LEAGUE PLAYER RESOURCE MANAGER -REMY DUCOTE (540) 841-4900, rducote@washingtonspirit.com YOUTH DEVELOPMENT - MARIE SCHWEITZER (202) 680-2480, mschweitzer@washingtonspirit.com HEAD COACH - MARK PARSONS mparsons@washingtonspirit.com


| Year | League | W-L-T | Points | PO |
|------|----------|--------|--------|------------|
| 2012 | W-League | 11-0-1 | 34 | Semi. Fnl. |

Contact Information: Washington Spirit 19031 Central Park Circle Boyds, Maryland 20841 www.washingtonspirit.com Phone: (240) 813-2895 Fac: (703) 590-6202 Facebook: www.facebook.com/ washingtonspirit Twitter: @ WashSpirit

Stadium: Maryland Soccerplex 18031 Central Park Circle Boyds, Maryland 20841 Capacity: 5,500 Surface: Grass Dimension: 120x75









ABOUT W-20

Making its debut in 2013, the W-20 league is a rebranding of the premier North American under-20 women's league, previously known as the Super-20 Women. W-20 will align operationally with the W-League and will benefit from the established infrastructure of the first and longest standing women's league in North America, which emphasizes quality ownership, league standards and player development.

Amanda Duffy, senior director of the W-League, will serve in the same role for W-20, and the leagues will share an online home when a new website is unveiled prior to the kickoff of the 2013 seasons.

W-20 will be committed to providing a stabilized platform to aid competitive players from the youth level to the adult-amateur and professional levels. It will also provide a reliable competition structure for these higher level women's teams to utilize for young players requiring increased exposure and development opportunities.

W-20 will also help to maintain consistency in the soccer calendar by operating simultaneously with the W-League, allowing for player promotion opportunities for those ready to play at a higher level. W-20 currently features six teams that serve as reserve teams for W-League clubs, including the Carolina Elite Cobras, the Dayton Dutch Lions, FASA (Fredericksburg Impact), the Ottawa Fury, the Toronto Lady Lynx and the Washington Spirit Academy (Washington Spirit Reserves). The Washington Spirit Reserves of the W-League serve in the same capacity for the Washington Spirit of the National Women's Soccer League (NWSL).

The 2013 W-20 season features 23 teams aligned in four regional divisions - North Atlantic, Midwest, New England and South Atlantic - playing 8-10 regular season matches from May through July, with a national championship set at IMG Academy in Bradenton, Fla.

The Northern Virginia Majestics will travel to face Reading United AC on Saturday, May 18 in the rebranded league's inaugural matchup. The Washington Spirit Academy, which reached the 2012 Women's Super-20 League final as the D.C. United Women, opens its season on June 8 when it hosts Keystone Athletic SC in another important North Atlantic Division matchup.

The regular season closes on Sunday, July 14 when the Carolina Elite Cobras host Southern Soccer Academy and Lake Norman SC travels to face Triangle FC.

2013 W-20 ALIGNMENT

NORTH ATLANTIC MIDWEST DIVISION DIVISION

FASA Harrisburg City Islanders Harrisburg City Islanders/LDC Keystone Athletic SC Northern Virginia Majestics Parsippany SC Reading United AC Alliance Academy Black Dayton Dutch Lions Force Football Club Acad. Kalamazoo Kingdom Toronto Lady Lynx Waza FC East

NEW ENGLAND DIVISION

Black Watch Premier SC FC Stars of Massachusetts New Brunswick Blizzards Ottawa Fury Western United Pioneers

SOUTH ATLANTIC

Carolina Elite Cobras Lake Norman SC Southern Soccer Academy Triangle FC ALLIANCE ACADEMY BLACK

2013 SCHEDULE

| June 22 June 23 June 29 June 29 | Kalamazoo at Toronto at Kalamazoo at Force Waza Dayton at Waza at Dayton Toronto |
|--|--|
| June 30 July 1 | Toronto Force |
| | |

PRIMARY CONTACT – ABRAHM SHEARER ashearer@allianceacademy.net

Venue – TBD

BLACK WATCH PREMIER SC

2013 SCHEDULE

| June 1 June 2 | New Brunswick Ottawa |
|------------------|-------------------------|
| June 8 | at New Brunswick |
| June 9 | at Western Utd. |
| June 15 | at Ottawa |
| June 29 | at Massachusetts |
| July 6 | Massachusetts |
| July 7 | Western Utd. |

PRIMARY CONTACT – SHANIC FINGAR blackwatchpremier@hotmail.com

Venue – TBD



CAROLINA ELITE COBRAS

2013 SCHEDULE

| Kalamazoo |
|--------------|
| at Toronto |
| at Kalamazoo |
| at Force |
| Waza |
| Dayton |
| at Waza |
| at Dayton |
| Toronto |
| Force |
| |

PRIMARY CONTACT – SANDY BURRIS Coachburris@centralsccobras.com

Venue – MESA Soccer Complex

DAYTON DUTCH LIONS

2013 SCHEDULE

| June 2 | |
|-----------|--------------|
| June 3 | Kalamazoo |
| June 9 | at Waza |
| June 11 | at Kalamazoo |
| June 12 | at Force |
| June 23 | at Alliance |
| June 25 | Force |
| June 29 | Alliance |
| July 6 at | Toronto |
| July 7 | Toronto |

PRIMARY CONTACT – SID VAN DRUENEN s.vandruenen@daytondutchlionsfc.com

Venue - Miami Valley Middle School



2013 SCHEDULE

June 1 Keystone June 8 at Parsippany June 9 Reading June 15 Harrisburg/LDC June 22 at Northern Virginia June 29 at Harrisburg

PRIMARY CONTACT – SCOTT CHRISTMAN scottchristman@fasasoccer.org

STARS OF MASSACHUSETTS

Venue – FASA Field Complex



| May 26 | Western Utd. |
|---------|------------------|
| June 1 | Ottawa |
| June 2 | at New Brunswick |
| June 8 | at Western Utd. |
| June 29 | Black Watch |
| June 30 | New Brunswick |
| July 6 | at Black Watch |
| July 7 | at Ottawa |
| | |

PRIMARY CONTACT – MEG LAVNER mlavner@starsofma.org

Venue – TBD



2013 SCHEDULE

| June 2 June 7 | at Waza Toronto |
|------------------|--------------------|
| June 12 | Dayton |
| June 19 | Kalamazoo |
| June 20 | Alliance |
| June 22 | at Toronto |
| June 25 | at Dayton |
| June 27 | at Kalamazoo |
| June 30 | Waza |
| July 1 | at Alliance |

PRIMARY CONTACT – DANNY PRICE price7danny@gmail.com

Venue – West Bloomfield HS

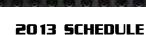
HARRISBURG CITY ISLANDERS

2013 SCHEDULE

June 1ParsippanyJune 7at Harrisburg/LDCJune 8at ReadingJune 15at KeystoneJune 22at WashingtonJune 28Northern VirginiaJune 29FASA

PRIMARY CONTACT – KIM ST. CLAIR kim@cityislanders.com

Venue – Lower Dauphin Middle School



June 1ReadingJune 7HarrisburgJune 15at FASAJune 16WashingtonJune 23at Northern VirginiaJune 26at ParsippanyJune 29Keystone

ACADEMY C /LDC D

PRIMARY CONTACT – KIM ST. CLAIR kim@cityislanders.com

HARRISBURG CITY ISLANDERS

Venue – Lower Dauphin Middle School

KALAMAZOO KINGDOM

2013 SCHEDULE

| June 3 | at Dayton |
|---------|-------------|
| June 9 | Toronto |
| June 11 | Dayton |
| June 13 | at Alliance |
| June 14 | at Waza |
| June 16 | at Toronto |
| June 17 | Alliance |
| June 19 | at Force |
| June 27 | Force |
| July 7 | Waza |

PRIMARY CONTACT – STEPHANIE KEENAN Steph@kicsports.net

Venue – MVP Fieldhouse



2013 SCHEDULE

June 1at FASAJune 8at WashingtonJune 15HarrisburgJune 22at ParsippanyJune 26ReadingJune 29at Harrisburg/LDCJune 30Northern Virginia

PRIMARY CONTACT – STEVE HUNSBERGER shunsberger@bethlehemtwp.com

Venue – Keystone Athletic Fields

AKE NORMAN SC

2013 SCHEDULE

| June 14 June 15 June 16 | Triangle at SSA Carolina |
|-------------------------------|--------------------------------|
| June 22 June 28 | at SSA at Carolina |
| July 8 | Carolina |
| July 10 | Triangle |
| July 13 | SSA |
| July 14 | at Triangle |

PRIMARY CONTACT – JEREMY WEEKS jweeks@lakenormansoccer.com

Venue – Mooresville Field

NEW BRUNSWICK BLIZZARDS

2013 SCHEDULE

SOCCEP: NB.

| May 25 | Western Utd. |
|---------|------------------|
| June 1 | at Black Watch |
| June 2 | Massachusetts |
| June 8 | Black Watch |
| June 8 | Ottawa |
| June 9 | at Ottawa |
| June 30 | at Massachusetts |
| July 6 | at Western Utd. |

PRIMARY CONTACT – KEVIN LAVIGNE kevin.lavigne@soccernb.org

Venue – TBD



2013 SCHEDULE

June 22FASAJune 23Harrisburg/LDCJune 28at HarrisburgJune 29ParsippanyJune 30at KeystoneJuly 6at WashingtonJuly 7at Reading

PRIMARY CONTACT – MARIE SCHWEITZER marietsp@aol.com

Venue – Valley View Park

JTTAWA FURY

2013 SCHEDULE

| June 1 | at Massachusetts |
|---------|------------------|
| June 2 | at Black Watch |
| June 8 | at New Brunswick |
| June 9 | New Brunswick |
| June 15 | Black Watch |
| June 29 | at Western Utd. |
| June 30 | Western Utd. |
| July 7 | Massachusetts |
| | |

PRIMARY CONTACT – MELANIE RUTHERFORD mrutherford@bellnet.ca

Venue – TBD



PARSIPPANY SC

2013 SCHEDULE

| С |
|---|
| |
| |
| |

PRIMARY CONTACT – AL ZALEWSKI al.zalewski@parsippanysoccerclub.org

Venue – Reynolds Soccer Complex

READING UNITED AC

2013 SCHEDULE

| June 1 | at Harrisburg/LDC |
|---------|-------------------|
| | 0 |
| June 9 | at FASA |
| June | at Washington |
| June 20 | Harrisburg |
| June 26 | at Keystone |
| June 30 | Parsippany |
| July 7 | No. Virginia |
| | |

PRIMARY CONTACT – TROY SNYDER troy@readingunitedac.com

Venue – Exeter High School

SOUTHERN SOCCER

ACADEMY

2013 SCHEDULE

June 8at TriangleJune 14at CarolinaJune 15Lake NormanJune 16at TriangleJune 22Lake NormanJune 29TriangleJuly 10CarolinaJuly 13at Lake NormanJuly 14at Carolina

PRIMARY CONTACT – BEN PARKS benparkscobbfc@yahoo.com

Venue – Marathon Soccer Park

WLeagueSoccer.com



2013 SCHEDULE

| June 22 June 29 June 30 July 6 | at Kalamazoo Alliance Kalamazoo Force Waza at Alliance Dayton |
|---|---|
| | , |
| July 7 | at Dayton |

PRIMARY CONTACT – DUNCAN WILDE dwilde@torontolynxsoccerclub.com

Venue - Centennial Park Stadium



2013 SCHEDULE

| June 8 | SSA |
|---------|----------------|
| June 9 | Carolina |
| June 14 | at Lake Norman |
| June 15 | Carolina |
| June 16 | SSA |
| June 29 | at SSA |
| June 30 | at Carolina |
| July 10 | at Lake Norman |
| July 14 | Lake Norman |
| | |

PRIMARY CONTACT – PETE SADIN psadin@sportsendeavors.com

Venue – Middle Creek Park



2013 SCHEDULE

| | Keystone Reading at Harrisburg/LDC |
|---------|--|
| June 17 | at Parsippany |
| June 22 | Harrisburg |
| July 6 | No. Virginia |
| July 7 | at FASA |
| | |

PRIMARY CONTACT – MARIE SCHWEITZER marietsp@aol.com

Venue – Maryland SoccerPlex

WLeagueSoccer.com

WAZARC WAZA FC EAST

2013 SCHEDULE

| June 22 June 29 | at Dayton Force Toronto Dayton Kalamazoo at Alliance at Toronto Alliance at Force |
|--------------------|---|
| | |
| June 30 July 7 | at Force at Kalamazoo |
| oury | at Raiamazoo |

PRIMARY CONTACT – GRONTHINK CHATTERJEE gronthik@wazasl.com

Venue – TBD



2013 SCHEDULE

| June 8 | SSA |
|---------|----------------|
| June 9 | Carolina |
| June 14 | at Lake Norman |
| June 15 | Carolina |
| June 16 | SSA |
| June 29 | at SSA |
| June 30 | at Carolina |
| July 10 | at Lake Norman |
| July 14 | Lake Norman |

PRIMARY CONTACT – EDDIE PIRES epires77@gmail.com

Venue – Middle Creek Park

RAPIDS TAKE 2012 WOMEN'S S20 TITLE

The Colorado Rapids advanced from Group A by scoring three goals per game, but managed to win the 2012 Super-20 League North American Finals championship with a 1-0 win against D.C. United Women at IMG Academy.

The Rocky Mountain Division club kept its second clean sheet of the tournament in defeating D.C. United, thanks in part to strong performances by tournament Most Valuable Player Karisa Price and Safe Hands Award-winner Hannah Clark, the top goalkeeper.

The early morning start did not seem to faze either side. The Rapids were on the front foot early on and D.C. United held well. In only the first minute, Price earned a corner. She then attempted a bicycle kick when the service came her way, but misfired and D.C. cleared.

United did not have many chances in the opening 20 minutes. Price drew a foul not far from the area in the 13th minute and was one of three players to be denied on a rebound by the D.C. United goalkeeper after she fumbled the attempted free kick.

Price was willing to shoot from just about anywhere, it seemed, and for good reason. Her four goals going into Sunday's game were tied for the tournament lead along with D.C. United's Stephanie Hamilton. Price's shot from distance in the 17th minute went just wide of the post, giving the 'keeper something to think about.

Price's next effort came in the 25th minute. She received a pass out wide on the right side of the field and cut inside to unleash a fierce shot that missed the top of the crossbar by less than a foot. In the 26th minute, Price and Anna Evans combined in the DC box with a neat passing play and Evans found the time to put a shot on net.

Despite the United goalkeeper getting a hand to it, the effort reached the back of the net and the Rapids had the desired lead.

It did not take long for the Mid Atlantic Division club to get their next opportunity. Jenna Shaddock sent a cross into the box after the restart that was bungled into the Colorado goalkeeper by her own defender. It was eventually cleared. Evans had a chance much like the one that led to her goal to extend her team's lead, but her shot from the top of the box missed the net.

The Rapids could not sit on their lead against a team that advanced out of Group B with all nine points from three games. Price pounced on a loose, bouncing ball 35 yards from goal and struck a menacing volley that dipped and was earmarked for the back of the net before the United goalkeeper jumped to push it over the crossbar.

DC United had the last opportunity of the half from a corner, but Colorado dealt with it and took the 1-0 lead into the locker room.

Lindsey Lane, wearing the number 10 shirt for DC United, attempted to get her side back into the contest in the 53rd minute with a shot from outside the box that narrowly missed the net. In the 58th minute, United defender Mónica Mendes stood over a free kick and assessed her options. Instead of playing a ball into the box for one of her teammates, she took the opportunity to shoot. Unfortunately, her shot was not on goal, but it did graze the top of the net.

The Finals MVP was everywhere on Sunday, much like her performances in group play. Price ran down every loose ball in the attacking third and used her skill to keep possession when closed down by multiple opponents. In one instance, she flicked the ball over her head and ran around her defender at midfield. The play did not lead to a scoring opportunity, but it showed the little things that she could do on the field.

"I've been watching her all week," USL National Technical Director Peter Mellor said. "I expected her to fall over when the whistle blew at the end of the game, but here she is dancing around."

DC United failed to create any concrete openings in the final quarter of an hour, and the Rapids held on for the win and the championship.

"We've got a lot of character and spirit and never quit," Colorado Rapids Coach Daniel Clitnovici said of his team after the game. "We knew it wasn't going to be an easy game. They're a tough team with a big club and you're always going to expect quality.


"[Karisa Price is] a fantastic player. She's got a lot of heart and she's exactly the type of player that's going to be successful."

After the game, both teams were awarded their medals and the Rapids were given their championship trophy. Price and Clark were given their respective awards, as well, and D.C.'s Hamilton was awarded the Golden Boot Award as top scorer in the Finals. Her hat trick and one assist against TSF Academy on Saturday brought her total to four goals and two assists.

PAST SUPER-20 WOMEN'S CHAMPIONS

2012 Colorado Rapids 2011 Triangle FC 2010 Princeton Soccer 2009 Triangle FC 2008 Triangle FC 2007 Parsippany SC 2006 Washington Freedom







GENERAL INFORMATION

AFFILIATIONS

USL is directly affiliated with the United States Soccer Federation (USSF), United States Adult Soccer Association (USASA), the Canadian Soccer Association (CSA), the Antigua & Barbuda Football Association (ABFA) and the Bermudan Football Association (BFA).

ROSTERS

W-League rosters may consist of a maximum of 26 players, with 18 designated for each game. The

W-League are permitted a maximum of eight (8) foreign players on rosters.

ROSTER FREEZE

Each USL senior league has a Roster Freeze Date after which no team may register any new players. For 2013, the W-League fate is July 10.

TRANSFER WINDOWS

From the 2011 season and until further notice, FIFA will not register player transfers that take place outside of the following transfer windows: - January 15 through April 15

- July 15 through August 14

(secondary window)

AMATEUR PLAYER DEFINITION

An amateur player is defined by the following: A player who does not receive payment for playing soccer and who has signed an amateur registration form with U.S. Soccer or Canadian Soccer Association. Amateur players may be reimbursed for certain expenses as allowed by USSF/CSA/NCAA rules.

POINT SYSTEM

The standard FIFA (3-1-0) system awards three points for a regulation or overtime victory. In the case of a tie, each team will be awarded one point.

GAME CLOCK

All games are comprised of 90 minutes

(two 45-minute halves). No overtime is utilized.

LAWS OF THE GAME

USL adheres to all the Laws of the Game as dictated by FIFA, soccer's international governing body.

SUBSTITUTIONS

Six (6) will be allowed in the W-League with no re-entry.

STANDINGS TIEBREAKERS

The breaking of ties in the final league standings, playoffs and finals is accomplished by applying the following criteria, listed in order of importance: The following two guidelines will be followed during the implementation of USL tiebreakers for all ties involving three or more teams:

1) The tiebreaker will determine the winner first.

2) The tiebreaker will continue to be followed in order to determine the ranking of the remaining teams without restarting from the beginning.

1) Head-to-head record based on total points in league games

- 2) Total wins in league games
- 3) Goal difference in league games
- 4) Goals scored in league games

5) Total points within smallest grouping. If number of games is unequal, then point percentage will be used. 6) Ranking based on points earned against top four group finishers. This tiebreaker will not be used if four or fewer teams comprise the group. If number of games is unequal, then point percentage applies.

7) Point percentage outside/smallest division or conference in League games

8) Total points in all regular season and Open Cup Qualifying games combined. If number of games is unequal, then point percentage applies

9) FIFA Fair Play – Team with fewest disciplinary points in League games. (If number of games is unequal, points will be divided by games played to arrive at a common basis for comparison.)

10) Lottery conducted by USL at league office Point Percentage: number of total points earned / maximum possible points (3 per game)

* Should more than two teams involved have played each other an UNEQUAL number of times, this tiebreaker will be skipped.

*Group: term used to describe the primary unit in which a team competes (i.e. PDL – Southwest Division)

*Point Percentage: number of total points earned / maximum possible points (3 per game)

SCHEDULES

Each team plays 10-12 games during the regular season.

PLAYOFFS

The 2013 W-League season will see 10 teams advance to the postseason with one champion advancing from each conference to the 2013 W-League Championship presented by Nike. The three conference champions will meet July 26-28 in a 'final four' format championship, which will also include a yet-to-be-determined host team. The semifinals will be played on Friday, July 26 with the winners meeting for the 2013 W-League Championship on Sunday, July 28.

• Central Conference Playoffs: The top three seeds from the Central Conference will advance to the Central Conference Championship.

• Eastern Conference Playoffs: The top two seeds from each division advance to the Eastern Conference Championship.

• Western Conference Playoffs: The top two teams meet in a conference championship match.

SINGLE PLAYOFF MATCHES

During postseason play, single games tied after regulation will be followed by two 15-minute overtime periods played in their entirety. If still tied, FIFA kicks from the penalty mark are used to determine the winner.



TEN SELECTED FOR USL HALL OF FAME

THREE CLUBS ALSO HONORED

Ten men and women who have proven to be highly influential in North American soccer were chosen for induction into the USL Men's, Women's and MISL Hall of Fame wings in 2012. These individuals were recognized for helping to make USL and the MISL a success through the years because of their tremendous efforts and personal sacrifices made on behalf of the sport of soccer in North America. Additionally, three USL clubs were honored as 10+ Clubs after having completed 10 years in the PDL.

Honorees were chosen through a vote of current Hall of Fame members, USL teams and the USL Hall of Fame Committee.

2012 USL MEN'S HALL OF FAME INDUCTEES

Builder – Bill Rudisill, Wilmington Hammerheads

Rudisill oversaw some of the greatest successes in the Hammerheads' history as the club's owner, with Wilmington winning the USL Second Division championship in 2003, a year that also saw it reach the quarterfinals of the U.S. Open Cup. After the Hammerheads went on hiatus in 2010, he then returned to lead the club into USL PRO in 2011, which saw the Hammerheads average more than 4,000 fans a game, continuing his outstanding commitment to soccer in the Wilmington area. The success continued in 2012 as the Hammerheads reached the USL PRO Championship, falling against the Charleston Battery.

Coach – Laurie Calloway, Des Moines Menace, Syracuse Salty Dogs, Rochester Rhinos

Calloway, the all-time wins leader for the Des Moines Menace, found success as a manager in USL at both the professional and PDL levels. The PDL Coach of the Year in 2002 when he led the Menace to an undefeated regular season, Calloway won an APSL title with San Francisco Bay in 1991 and also took the USL First Division's Syracuse Salty Dogs and Rochester Rhinos to the verge of championships in his time in the professional ranks. He spent 1996-97 in MLS as coach of the San Jose Clash.

Player – Dustin Swinehart, Charlotte Eagles, Hampton Roads Mariners, Indiana Blast

One of the most enduring players in USL's professional divisions, Swinehart joined the Charlotte Eagles in 1998 after a season each with the Hampton Roads Mariners (1996) and the Indiana Blast (1997), and remained in Charlotte for 12 seasons, calling it quits in 2009. With the exception of two brief loans to the Richmond Kickers, Swinehart spent his entire professional career with the Eagles, tallying 125 career goals in 228 appearances. The Eagles reached the playoffs in all but one of Swinehart's seasons, capturing USL Second Division titles in 2000 and 2005 and reaching the final on four other occasions. Swinehart was named the MVP of the 2000 championship game, and in 2001, after the Eagles moved up to the USL First Division, he was named to the All-League First Team. He was named to the USL-2 All-League First Team in 2005, 2006 and 2008, and in 2008 he was also named the USL-2 MVP.







2012 USL WOMEN'S HALL OF FAME INDUCTEES

Builder – John Pugh, Ottawa Fury

In July 2002, Pugh acquired the Ottawa Fury Soccer Club and transformed a single W-League franchise into a club that boasts W-League, PDL, Super Y-League and academy teams along with several grassroots programs. Since Pugh took over the Fury, the W-League team has captured nine consecutive division titles, five conference championships and has made seven Final Four appearances with four trips to the Championship Game. The club captured its first championship at home in 2012. Internationally, more than 50 Fury players have been capped by their respective countries. In 2010, the Fury U17 Girls captured the Super Y-League North American Championship, highlighting the success of the Club's Youth Academy which has seen more than 85 players earn NCAA scholarships. Pugh is currently a member of the USL W-League Executive Committee, the OSA Technical Committee and was a member of the Site Organizing Committee for the Ottawa portion of the 2007 FIFA U20 World Cup.

Coach – Nino DePasquali, New York Magic

The man behind the bench for all 16 of the Magic's W-League seasons, DePasquali has led the club to the conference quarterfinals in 2002 and 2003 and the final four in 1998, and 1999. The Magic were division champions in 1998. A native of Roma, Italy, his professional career spanned more than 15 years having played for Roma and and Brescia in Italy, Cologne in Germany, San Gallo in Switzerland and Real Betis in Spain. In 2005, he was inducted into the Hall of Fame for the Eastern New York State Amateur Soccer Association.

Coach – Charlie Naimo, Pali Blues, Central Jersey, Jersey Sky Blue, New Brunswick, NJ Wildcats

Head coach of the Pali Blues, Naimo directed his squad to yet another title game in 2012, falling against Ottawa in the final. Naimo spearheaded the Blues to a cumulative 21-0-3 record in 2008 and 2009, capturing a pair of titles in the club's first two years without experiencing defeat. Naimo spent the 2007 season coaching Jersey Sky Blue of the W-League with the team finishing 12-2 in the regular season before falling to the Ottawa Fury in the conference semifinal. Naimo first put on the head coaching hat in 1998 with the New Jersey Splash, receiving W-League Coach of the Year accolades in 1999. After a stop with the New Brunswick Power, he took over a struggling New Jersey Wildcats club and orchestrated an entire reconstruction of the organization. In his three seasons with the team, Naimo compiled a 41-1 regular season record, leading the club to regular season titles in 2004 and 2006 while winning the W-League championship in 2005. In 2005 the Wildcats were named the USL Franchise of the Year, and Naimo won the W-League Coach of the Year award in 2006.

2012 MISL HALL OF FAME INDUCTEES

Builder - Earl Foreman

The driving force behind the creation of the MISL in 1977, Foreman served as the league's commissioner from 1978-85 and again from 1989-92. Along with Ed Tepper, Foreman introduced a league that featured six teams that played a 24-game schedule from December, 1978 to March of the following year. Under Foreman's leadership the MISL blossomed into a 14-team league averaging 9,000 a game with nationally televised games on ESPN and CBS.











Coach - Ron Newman, San Diego Sockers

A member of the National Soccer Hall of Fame, Newman led the Sockers to eight MISL titles in nine years, posting a career regular season record of 286-158. His teams only lost one playoff series in nine years and carried an 80-37 playoff record. Newman won the 1987-88 MISL Coach of the Year award, and is credited with revolutionizing how the game was played.

Player - Hector Marinaro, Cleveland Crunch, Cleveland Force, Los Angeles Lazers, Minnesota Strikers

Marinaro began his MISL career as a sparingly used defender for the Cleveland Force in 1983, and after brief stops with the Minnesota Strikers and Los Angeles Lazers, he became one of the MISL's great scoring stars upon his return to Cleveland in 1989. With the Crunch (renamed the Force in 2002), Marinaro tallied an amazing 1,099 goals in 533 games from 1989-2004. He led the MISL in scoring during the 1987-88 and 1991-92 seasons.

Player - Slavisa "Steve" Zungul, New York Arrows, San Diego Sockers, Golden Bay Earthquakes, Tacoma Stars

The owner of nearly every MISL record thanks to a memorable 11year career, Zungul, known as "The Lord of All Indoors," scored 652 goals and added 471 assists for a total of 1,123 points in 423 games. He added another 189 points in 77 playoff games while winning eight championships with the New York Arrows and San Diego Sockers. Named MISL MVP six times, Zungul also captured the championship series MVP nod four times. Amongst his most impressive feats are his 108-goal season in 1980-81, a 76-game point scoring streak from 1978-81, and scoring three goals in 37 seconds in a game in 1982.







2012 USL 10+ CLUBS

BYU Cougars

The BYU Čougars were a unique addition to the PDL in 2003, becoming the first team owned and operated by a university to join the league. BYU entered the PDL with a strong pedigree, having already dominated the Collegiate Club Soccer Championships for a decade, winning national championships in 1993, 1995, 1996, 1997, 1998, 1999, and 2001. The team enjoyed its best PDL season in 2007, posting a 13-1-2 record to claim the Northwest Division title before falling to Fresno in the Western Conference Final.

Fresno Fuego

The Fuego have been one of the PDL's great success stories since joining the league in 2003, routinely packing thousands of fans into Chukchansi Park to always be at the top of the league's attendance rankings. On the field, the Fuego have never endured a losing season, compiling an impressive 96-45-23 mark, three division titles and a trip to the conference final in 2011.

West Virginia Chaos

Founded in 2003, the West Virginia Chaos have provided West Virginia soccer talent with an opportunity for advancement for the past 10 seasons. Among the chaos alums who have moved on to play professionally is West Virginia native Chase Harrison of the Philadelphia Union. The Chaos are on the upswing recently, having put together back-to-back winning seasons in 2011 and 2012, narrowly missing out on a playoff berth this past summer.

0000

USL HALL OF FAME INDUCTEES

USL MEN'S HALL OF FAME

BUILDERS 2002

Lynn Agee Anthony Bakker Mike Balson Joe Brown Enrique Cervantes Neil Macpherson Giles Malone Francisco Marcos Pat Parker Devinder Sandhu Richard Stottler 2003 Brian Davidson Tom Enastrom Neil Farnsworth Bill George Chuck Jacob Buzz Lagos 2004 Jere Irwin Bob Lenarduzzi Jeff Robbins Joey Saputo Larry Smyth Hector Vega 2005 Jim DeDeus Steve Donner Dan Duggan Jim Duggan Frank DuRoss Chris Economides Chris Keenan Stephanie Keenan Cookie Ketcham Bobby Lennon Shawn McDonald 2006 Steve Clamp Bruno Hartrell Nicole Hartrell Cliff Simmons 2008 Mo Sheta 2010 Betsy McAdams 2011 Kyle Krause 2012 Bill Rudisill

COACHES 2002

Pat Ercoli Pat Ercoli Bob Gansler Dennis Viollet **2003** Buzz Lagos **2004** Bret Hall **2007** Mark Steffens 2009 Leigh Cowlishaw 2010 Bob Lilley 2011 David Irving 2012 Laurie Calloway

PLAYERS

2002 Chris Armas Brian McBride Tony Sanneh 2003 Mark Baena 2006 Marcelo Balboa Mike Cook Steve Famiglietta Saeed Kadkhodaian Manny Lagos Chris Melton Greg Nichols David Swissler 2007 Giovanni Savarese Rob Ukrop 2008 Amos Magee Pat Onstad 2009 Paul Conway Scott Schweitzer 2010 Doug Miller 2012 Dustin Swinehart

USL WOMEN'S HALL OF FAME

BUILDERS

2004 Doc Laumann Marcie Laumann 2005 Vincent Baldino Jill McCabe 2006 Lyndelle Phillips Amy Snider 2011 Tim Schweitzer 2012 John Pugh

COACHES

2003 Bill Palladino 2011 Lee Horton 2012 Nino DePasquali Charlie Naimo

PLAYERS

2002 Charmaine Hooper 2003 Kim Wyant 2006 Julie Foudy 2011 Florence Omagbemi Christine Sinclair

MISL HALL OF FAME

BUILDERS

2011 Ed Hale. Sr. 2012 Earl Foreman

COACHES

2011 Keith Tozer 2012 Ron Newman

PLAYERS

2011 Tatu 2012 Hector Marinaro Steve Zungul

10+ CLUBS

Albuquerque Geckos*, 2002 Austin Lone Stars*, 2002 Boston Renegades, 2005 Bradenton Academics, 2007 Brooklyn Knights, 2008 BYU Cougars, 2012 Cape Cod Crusaders, 2003 Carolina Dynamo*, 2002 Cascade Surge, 2004 Central Florida Kraze, 2008 Charleston Battery, 2002 Charlotte Eagles, 2002 Charlotte Lady Eagles, 2009 Chicago Fire PDL, 2010 Cocoa Expos, 2002 Connecticut Wolves, 2002 Des Moines Menace, 2003 DFW Tornados*, 2002 El Paso Patriots*, 2002 Fort Collins Force, 2006 Fresno Fuego, 2012 Hampton Roads Piranhas, 2004 Indiana Invaders, 2007 Kalamazoo Kingdom, 2005 Kansas City Brass, 2007 Long Island Lady Riders, 2004 Long Island Rough Riders, 2003 Michigan Bucks, 2005 Minnesota Thunder, 2003 Montreal Impact, 2003 Nashville Metros*, 2002 New Hampshire Phantoms, 2005 New Jersey Wildcats, 2005 New York Magic, 2006 Northern Virginia Majestics, 2008 Northern Virginia Royals, 2007 Ocean City*, 2006 Orange County Blue Star, 2010 Ottawa Fury, 2009 Pittsburgh Riverhounds, 2010 Reading Rage, 2005 Rhode Island Stingrays, 2004 Richmond Kickers, 2002 Rochester Raging Rhinos, 2005 Rochester Rhinos Women*, 2005 Seattle Sounders, 2003 Seattle Sounders Women, 2010 Southern California Seahorses, 2010 Spokane Shadow, 2004 Thunder Bay Chill, 2009 Toronto Lynx, 2006 Vancouver Whitecaps*, 2002 Vancouver Whitecaps Women, 2010 Vermont Voltage, 2007 West Michigan Edge*, 2004 Westchester Flames, 2008 Western Mass Pioneers, 2007 West Virginia Chaos, 2012 Wilmington Hammerheads, 2005 Yakima Reds. 2004 * Most current name of franchise

WLeagueSoccer.com

W-LEAGUE HISTORY

2012 W-League Honors MVP:

Scoring Champion: Geal Scoring Champion: Assist Champion: GAA Champion: Rookie of the Year: Goalkeeper of the Year: Defender of the Year: Coach of the Year: Executive of the Year: Organization of the Year:

2011 W-League Honors MVP: Scoring Champion:

Goal Scoring Champion: Assist Champion: GAA Champion: Rookie of the Year: Defender of the Year: Goalkeeper of the Year: Coach of the Year:

Organization of the Year:

2010 W-League Honors MVP: Scoring Champion: Goal Scoring Champion: Assist Leader: GAA Champion: Rookie of the Year: Goalkeeper of the Year: Defender of the Year: Coach of the Year: Executive of the Year: Organization of the Year:

2009 W-League Honors MVP: Scoring Champion: Assist Leader: GAA Champion: U19 Player of the Year: Goalkeeper of the Year: Defender of the Year: Decach of the Year: Executive of the Year: Organization of the Year:

2008 W-League Honors MVP: Scoring Champion: Goal Scoring Champion: Assist Leader: GAA Champion: U19 Player of the Year: Goalkeeper of the Year: Defender of the Year: Coach of the Year: Executive of the Year: Organization of the Year:

2007 W-League Honors

MVP: Scoring Champion: Goal Scoring Champion: Assist Leader: GAA Champion: U19 Player of the Year: Goalkeeper of the Year: Defender of the Year: Executive of the Year: Organization of the Year:

2006 W-League Honors MVP: Scoring Champion: Grace Hawkins Grace Hawkins Grace Hawkins Kristen Edmonds Anna Maria Picarelli Lynn Williams Anna Maria Picarelli Cindy Walsh Charlie Naimo Charlie Naimo

Mallory Outerbridge Mallory Outerbridge Teresa Rynier Jasmine Phillips Sydney Leroux Amanda Fancher Cynthia Jacobo Dominic Oliveri Tim Schweitzer

Kelly Parker Kelly Parker Veronica Boquete Alyssa Whitehead Rashidah Sherman Alyssa Whitehead Sue Weber Hubert Busby, Jr. Lyndelle Phillips

Angelika Johansson Laura Del Rio Laura Del Rio Monica Ocampo Shannon Lynn Chante Sandiford Michelle Betos Brittany Taylor Fabien Cottin John Pugh

Sarah Steinmann Sarah Steinmann Laura Del Rio Valerie Henderson Fortuna Velaj Mallori Lofton-Malachi Sue Weber Tony Anglin Anton Maksimov

Lara Dickenmann Lara Dickenmann Lara Dickenmann Lara Dickenmann Melanie Wilson Adrienne Ruhe Lischke Melanie Wilson Jaclyn Raveia Elio Bello Marcie Laumann

Kristi Swaving Kelly Shimmin Long Island Long Island Long Island New Jersey Pali Pali Laval Pali Pali Seattle

000000000

Ottawa Ottawa Ottawa Ottawa Ottawa Vancover Ottawa Santa Clarita Ottawa Northern Virginia Majestics & D.C. United Women Ottawa Fury Ottawa Fury Ottawa Fury

Buffalo Buffalo Buffalo Charlotte New York Charlotte Long Island Vancouver New York Vancouver

Hudson Valley FC Indiana FC Indiana FC Indiana Washington Atlanta Hudson Valley Quebec City Ottawa Hudson Valley

Atlanta Atlanta Atlanta FC Indiana Pali Connecticut i Tampa Bay Long Island Atlanta FC Indiana Pali

> Jersey Jersey Jersey Atlanta Toronto Atlanta Richmond San Diego Hampton Roads Atlanta

Michigan Western Mass Goal Scoring Champion: Assist Leader: Goalkeeper of the Year: U19 Player of the Year: Defender of the Year: Coach of the Year: Executive of the Year: Organization of the Year:

2005 W-League Honors MVP: Scoring Champion: Goal Scoring Champion: Assist Leader:

Goalkeeper of the Year: U19 Player of the Year: Defender of the Year: Coach of the Year: Executive of the Year: Organization of the Year:

2004 W-League Honors MVP: Scoring Champion: Goal Scoring Champion: Assist Leader: Goalkeeper of the Year: Rookie of the Year: U19 Player of the Year: Defender of the Year: Coach of the Year: Executive of the Year: Organization of the Year:

2003 W-League Honors MVP: Scoring Champion:

Goal Scoring Champion:

Assist Leader: Goalkeeper of the Year: Rookie of the Year: Defender of the Year: Coach of the Year: Executive of the Year: Organization of the Year:

2002 W-League Honors MVP: Scoring Champion: Goal Scoring Champion: Assist Leader: Goalkeeper of the Year: Goalkeeper of the Year: Defender of the Year: Coach of the Year: Executive of the Year: Organization of the Year:

2001 W-1 Honors MVP: Scoring Champion: Goal Scoring Champion: Assist Leader: Goal Keeper of the Year: Rookie of the Year: Defender of the Year: Coach of the Year: Executive of the Year:

2001 W-2 Honors MVP: Scoring Champion: Goal Scoring Champion: Assist Leader: GAA Champion: Goalkeeper of the Year: Rookie of the Year:

Organization of the Year:

Kelly Shimmin Keri Sarver Justine Bernier Katie Schoepfer Leslie Gaston John Natale Ethan Allen

Melissa Dobbyn Rhian Wilkinson Kim Warner Kacey White Rhian Wilkinson Karina LeBlanc Melissa Dobbyn Cat Reddick Lee Horton Lisa Rosson-Medina

Kelly Parker Marinette Pichon Michelle French Leisha Alcia Caitlin Munoz Nicole Krzysik Sasha Andrews Rene Tadal Laura Fedrigo

Phebe Trotman Jeanette Akerlund Kelly Parker Jeanette Akerlund Carrie Kveton Rhian Wilkinson Meredith Flaherty Stacey Stocco Fanta Cooper Mike Nesci John Pugh

Maribel Dominguez Maribel Dominguez Jessica Reifer Maribel Dominguez Kathy Hoverman Elizabeth Baidu Deanna Kreidel Emma Hayes Rick Kelsey

Tina Blaskovic Tina Blaskovic Tina Blaskovic Robyn Brady Michelle Gademans Angela Harrison Kelly Golebiowski Josha Krueger Peter Bradley Marcie Laumann

Missy Gregg Missy Gregg Missy Gregg Margaret Saurin Stephanie Weisenfeld Riki-Ann Serrins Katie Barnes Western Mass Cleveland Toronto Western Mass Atlanta Western Mass Charlotte Western Mass

Detroit Ottawa Toronto New Jersey Ottawa New Jersey Detroit New Jersey Charlotte Mile High New Jersey

Ottawa New Jersey W Seattle Ottawa Boston New Jersey LS Vancouver Rochester Detroit Vancouver

Vancouver Ottawa Ottawa Boston Ottawa Hampton Roads Boston Chicago Otiawa Hampton Roads

Kansas City Kansas City New York Kansas City Hampton Roads No. Virginia Charlotte Long Island Arizona Charlotte

Toronto Toronto Toronto Vancouver Boston Hampton Roads Boston Hampton Roads Boston

Memphis Memphis Memphis Chicago Northern Virginia Cincinnati

EAGUE HISTORY

Defender of the Year: Coach of the Year: Executive of the Year: Organization of the Year:

2000 W-1 Honors MVP-Scoring Champion: Goal Scoring Champion:

Assist Leader:

Goalkeeper of the Year: Rookie of the Year: Defender of the Year: Coach of the Year: Executive of the Year: Organization of the Year:

Archie Moylan Courage Award Marcie Lauman - Hampton Roads Piranhas

2000 W-2 Honors MVP. Scorer Champion: Goal Scoring Champion:

Assist Leader:

Goalkeeper of the Year: Rookie of the Year: Defender of the Year: Coach of the Year: Executive of the Year: Organization of the Year:

1999 W-1 Honors MVP. Scoring Champion: Goal Scoring Champion: Assist Leader: Goalkeeper of the Year: Coach of the Year: Executive of the Year: Organization of the Year:

1999 W-2 Honors MVP: Scoring Champion: Goal Scoring Champion: Cincinnati Charlotte Kansas Citv Memphis

Jen Davin

Lee Horton

Dennis Strickland

Kerry Connors

Margaret Tietien

Angela Hucles

Nicole Roberts

Kim Yankowski

Daniele Dion

Lisa Boggs

Phil Schools

Kim Gamble

Noelle Meeke

Noelle Meeke

Noelle Meeke

Rachel LeDuc

Amanda Matthews

Tim & Marie Schweitzer

Emma Mead

Kara Bryan

Daniele Dion

Nkiru Okosieme

Sue Woodson

Hank Leung

Kerry Gragg

Greg Muhr

Joy Aschenbrener

Jessica Reifer

Jessica Reifer

Nel Fettig

Charmaine Hooper

Charmaine Hooper

Boston Chicago Long Island Chicago Hampton Roads Raleigh Raleigh Chicago Raleigh Raleigh Long Island Ottawa Long Island

New York New York New York Springfield New Hampshire Indiana Springfield Chicago Charlotte Springfield Northern Virginia Northern Virginia Charlotte

Danielle Dion Chicago Atlanta Kerry Gragg Kim Yankowski Atlanta Raleigh Danielle Dion Chicago Chicago Maryanne Fitts NJ Lady Long Island

> Indiana New York New York

Assist Leader: Goalkeeper of the Year: Coach of the Year: Executive of the Year Organization of the Year:

1998 W-1 Honors

Assist Leader:

Scoring Champion:

Goal Scoring Champion:

Goalkeeper of the Year:

Organization of the Year:

Goal Scoring Champion:

Goalkeeper of the Year

Organization of the Year:

1997 W-League Honors

Goal Scoring Champion:

Goalkeeper of the Year:

Organization of the Year:

1996 W-League Honors

Goal Scoring Champion:

Goalkeeper of the Year:

1995 W-League Honors

Goalkeeper of the Year:

Scoring Champion:

Coach of the Year:

Scoring Champion:

Coach of the Year:

Assist Leader:

Defender of the Year:

Coach of the Year:

Defender of the Year:

Coach of the Year:

Scoring Champion:

Assist Leader:

Defender of the Year:

Coach of the Year:

1998 W-2 Honors

Assist Leader

Scoring Champion:

MVP:

MVP.

MVP:

MVP.

MVP:

Noelle Meeke Julie Podhrasky Charlie Naimo David Bertram

New York North Texas C Jersey Jacksonville Sprinafield

Chicago

Chicago

Chicago

Raleigh

Raleigh

Raleigh

Charlotte

New York

New Jersev New Jersey

New Jersev

New Jersey

Cleveland

Cleveland

Rockford

Atlanta

Atlanta

Atlanta

Long Island

Charlotte

Fort Collins

Long Island

Charmaine Hooper Charmaine Hooper Charmaine Hooper Kim Yankowski Kim Wyant Nel Fettig Bill Paladino

Jessica Reifer Nicki Kelly Kristen Kurzvnowski Nickie Kelly Amy Pseia Ingrid Wagner Kim Shaw

Debbie Keller Jenny Crawford Jenny Crawford Pauline MacDonal Kim Wyant Dawn Crow Michael Sabatelle

Marci Miller

Marci Miller

Kim Wyant

Laurie Hill

Kim Wyant

Peter Collins Jr.

Carolyn Rice

Mikka Hansen

Atlanta Boston Philadelphia Kristen Kurzyneowski Chicago Chicago

Denver Long Island Maryland

Southern Charmaine Hooper Rockford Long Island Long Island



WLeagueSoccer.com

2013 W-LEAGUE MEDIA GUIDE - 48

-LEAGUE HISTORY

2012 W-League All-League Team G Anna Maria Picarelli Pa Pali

Pali

Laval

Seattle

Pali

Pali

Long Island Seattle

New Jersev

Long Island Quebec

Long Island

Central S.C. New Jersey

North Jersev

Long Island

Charlotte

D.C. Atlanta

DC

Pali

Pali

Seattle

Colorado

Colorado Pali

Long Island Pali

Ottawa

Toronto

Atlanta

Ottawa

Vancouver

Santa Clarita

Charlotte Charlotte D.C. United

Atlanta

Davton

Atlanta

Ottawa

Toronto I aval

Quebec

Ottawa

Rochester

Hamilton

Ottawa Quebec

Hamilton

Vancouver

Santa Clarita

Pali

Pali

Charlotte

Virginia Beach

North Jersey

Colorado Rush

Seattle

Santa Vancouver

Pali

D Sasha Andrews Vaila Barsley Stephanie Cox D D Cindy Walsh M Yael Averbuch M Sarah Huffman M Veronica Perez F Grace Hawkins F Imen Trodi F Lynn Williams

2012 W-League All-Eastern Conf. Team Charlotte D.C.

G Robyn Jones D Marisa Abegg D Vaila Barslev Valla Barsley Sabbath McKiernan-Allen D D Tabitha Padgett M Yael Averbuch M Ashley Clarke M Hayley Siegel F Kristin Burton F Grace Hawkins F Mikaela Howell

2012 W-League All-Central Conf. Team G Jasmine Phillips Ottawa D Alyscha Motterhead Toronto D Haillie Price D Cindy Walsh D Kathryn Williamson M Catherine Charron-Delage Hamilton Laval Ottawa Laval M Katrina-Lee Gorry M Lisa-Marie Woods Ottawa Ottawa F Nkemjika Ezurike Nathalie Laval Ē Kinley McNicoll Imen Trodi Toronto Quebec

2012 W-League All-Western Conf. Team G Anna Maria Picarelli Pali

Ď Sasha Andrews D Stephanie Cox Michelle Pao D Brooke Spence M Brittany Bock M Sarah Huffman M Veronica Perez F Edite Fernandes F Jenna Richardson F Lynn Williams

2011 W-League All-League Team Santa Clarita

G Cynthia Jacobo D Sue Weber D Sasha Andrews D Amanda Fancher D Christine Exeter M Tiffany Weimer M Megan Tomlinson M Jessica Shufelt F Mallory Outerbridge E Edite Éernandes Ē Lindsey Horan

2011 W-League All-Eastern Conf. Team Atlanta Long Island

G Ashley Baker D Sue Weber D Blakely Mattern D Ashley Swinehart D Marisa Abegg M Megan Tomlinson M Samantha Huecker M Brittany Persaud F Stephanie Goddard F Danielle Schulmann F Tiffini Turpin

2011 W-League All-Central Conf. Team G Jasmine Phillips Ottawa Ottawa

D Amanda Fancher D Christine Exeter D Courtney Maitland Christine Exeter Courtney Maitland D Myriam Bouchard M Jessica Shufelt M Erica Henderson M Samantha Valiant F Mallor Outerbridge F Veronique Laverdiere E Christabel Oduro

2011 W-League All-Western Conf. Team Santa Clarita

| G | Cynthia Jacobo |
|---|-----------------|
| D | Christie Shaner |
| D | Kelsey Hood |
| D | Kensall VanDin |
| D | Sasha Andrews |

M Tiffany Weimer M Rebekah Patrick M Sonhie Reiser F Edite Fernandes F Lindsey Horan F Sydney Leroux

2010 W-League All-League Team G Alyssa Whitehead Ch D Sue Weber Lo D Christie Shaner Pa

- n Gabriella Toulouse
- Sarah Wagenfuhr Kelly Parker M
- Megan Tomlinson Gabriela Demoner M
- Rashidah Sherman Melissa Tancredi Omolyn Davis F

- 2010 W-League All-Eastern Conf. Team G Alyssa Whitehead Charlotte D Sue Weber Long Islar Gabriella Toulouse D D Leigh Victory Jasmine Johnson Megan Tomlinson М
- M Gabriela Demoner Alicia Tirelli Rashidah Sherman
- FFF Katie Ryan Omolyn Davis

- 2010 W-League All-Central Conf. Team G Justine Bernier Toronto D Marie-Eve Nault Ottawa Aivi Luik Pascale Pinard D M M Kim Brandao Kelly Parker Kara Kabellis M Brooke Barbuto Jodie Taylor Amber Hearn F F Veronica Boquete 2010 W-League All-Western Conf. Team Katie Hultin Christie Shaner Sarah Wagenfuhr Martina Franko G Ē D Robyn Gayle Justi Baumgardt-Yamada
- М Sonhie Schmidt Cathrine Paaske-Sorensen Melissa Tancredi M Pali
- F Cherelle Khassal Jodi-Ann Robinson

2009 W-League All-League Team G Michelle Betos Atlanta D Ashleigh Gunning Hudsor Atlanta Hudson Valley р Ria Percival Ottawa Brittany Taylor Gemma Davidson Hudson Valley Chicago D M M Michelle French Seattle Rosa Tantillo Nikki Washington М Buffalo Pali FC Indiana M F F Laura Del Rio Amber Hearn Angelika Johansson F

2009 All-Central Conference Team G Shannon Lynn FC Indiana

Jenny Jeffers Ria Percival Clare Rustad Chicago D Ottawa D M Toronto Gemma Davidson Chicago Jennifer Hance M Ottawa FC Indiana Fatima Leyva M F F Rosa Tantillo Buffalo FC Indiana Ottawa Laura Del Rio Amber Hearn F Carolina Smith Minnesota

2009 All-Eastern Conference Team G Michelle Betos

- Casey Brown Ashleigh Gunning
- Philisha Lewis Brittany Taylor Lindsay Ozimek D D M
- M Christine Rife
- Megan Tomlinson Angelika Johansson M F
- Jen Parsons
- F Brittany Tegeler

Vancouver Colorado Force Seattle Santa Clarita Colorado Rush Vancouver Charlotte

2009 All-Western Conference Team

Seattle

Seattle

Seattle

Pali Real Colorado

Real Colorado

Jersey Washington

Pali

Pali

М

Μ

FFF

G D D

D

M

M

M F

F

Los Angeles

G Katie Hultin

Ď

Ď

M Tobin Heath

Jenea Gibbons Kelli Smith

Leah Tapscott Michelle French

Washingt Colorado Buffalo Atlanta Hudson \ New York Vancouve Washing Long Isla Washingt North Je Tampa Ba

Atlanta

Long Isla Pali

Hudson \ Hudson \ New York NJ Range Washing Ottawa Laval Buffalo Buffalo Chicago Rocheste Ottawa Ottawa Buffalo Seattle Pali

Colorado Vancouve Vancouve Seattle Vancouve Vancouve Santa Cla Vancouve

Ottawa Hudson Valley

Atlanta Boston Hudson Valley

Tampa Bay Hudson Valley Charlotte Atlanta Atlanta Hudson Valley Washington Washington

| nd on Rush | M Tobin Heath M Nikki Marshall M Carmelina Moscato M Nikki Washington F Iris Mora F Jodi Ann Robinson | Pali Colorado Vancouver Pali Vancouver |
|---|--|--|
| /alley er oon nd oon sey ay | 2008 W-League All-Leagu G Mallori Lofton-Malachi D Marie-Eve Nault D Cindy Walsh D Sue (Weber M Chelsea Cline M Michelle French M Juli Cakes F Shay Powell F Shay Powell F Christie Welsh | e Team Tampa Bay FC Indiana Laval Long Island Minnesota Seattle Washington Pali Ottawa Atlanta Washington |
| /alley /alley ers on | 2009 All-Central Conferen G Erin Kane D Ashley Kennedy D Marie-Eve Nault D Cindy Walsh M Jen Buczkowski M Chelsae Cline M Alicia Donaldson M Julianne Sitch F Brittany Bisnott F Laura Del Rio F Shay Powell | ce Team Chicago Ottawa FC Indiana Laval Chicago Minnesota Toronto FC Indiana Ottawa |
| er n Rush er er | 2008 All-Eastern Conferer G Mallori Lofton-Malachi D Fanta Cooper D Therese Luckner D Sue Weber M Stacey Bishop M Lori Lindsey M Tina Murphy M Lyndsey Patterson F Sarah Steinmann F Fortuna Velaj F Christie Welsh | nce Team Tampa Bay Jersey Boston Long Island Tampa Bay Washington Charlotte Atlanta Connecticut Washington |
| er arita er y y | 2008 All-Western Confere G Valerie Henderson D Kendall Fletcher D Amy LePeilbet D Afton Sauer D Katrin Schmidt M Michelle French M Katie Hocker M Jill Oakes F Danesha Adams F Katie Erikkson F Tiffeny Milbrett | nce Team Pali Pali Pali Real Colorac Vancouver Seattle Real Colorac Pali Pali Fort Collins Vancouver |
| y | 2007 W-League All-Leagu G Melanie Wilson D Francesca DeCristoforo D Lisa Gomez D Jaclyn Raveia M Formiga | Atlanta |

Formiga Lori Lindsay Tina Murphy Charlotte Kelly Parker Ottawa Lara Dickenmann Tiffeny Milbrett Jen Parsons Jersey Vancouver Richmond 2007 All-Central Conference Team Melanie Wilson Rhonda Jones Krystle Kallman Atlanta Cocoa Minnesota Jaclyn Raveia Richmond Amanda Cinalli Cleveland Michigan Lauren Hill Tara Minnax Atlanta

Tina Murphy Christine Latham Charlotte Atlanta Darcel Mollon Charlotte Richmond Jen Parsons 2007 All-Eastern Conference Team

|) | Francesca DeCristoforo | Long island |
|---|------------------------|-------------|
|) | Nikki Krzysik | Jersey |
|) | Lexi Marton | Toronto |
| | | |

GUE HISTORY

New Jersey Western Mass

Boston

San Diego Mile High

Vancouver

Seattle

Seattle

Seattle

Mile High

Vancouver Vancouver

Mile High

Charlotte

Bradenton

Fort Wayne

Vancouver

New Jersev W

New Jersey W

New Jersey W

Carolina Chicago

Asheville Seattle

Ottawa

Charlotte

Central Florida Charlotte

Atlanta

Atlanta

Detroit

Central Florida

| F F | Lori Lindsay Kelly Parker Ali Andrzejeski Lara Dickenmann Adrienne Ruhe Lischke | Washington Ottawa Washington Jersey Toronto |
|----------|--|--|
| | | nce Team San Diego Vancouver Real Colorado Mile High Seattle San Diego Vancouver Vancouver Vancouver Seattle Fort Collins |
| GDDDMMMF | 06 W-League All-Leagu Justine Bernier Leslie Gaston Holly Gault Beth McNamara Michelle French Formiga Diana Matheson Ashley Swinehart Kelly Shinmin Christine Sinclair Kristi Swaving | e Team Toronto Lady Atlanta Minnesota New Jersey Seattle Sounders New Jersey Ottawa Fury Charlotte Lady Western Mass Vancouver Michigan |
| G D | 06 All-Central Conferer Erin Switalski Leslie Gaston Holly Gault Claire Sykes | nce Team Cocoa Atlanta Minnesota Cocoa |

Northern Virginia

Jersey Washington

2006 All-

Ashley Banks

Formiga Lori Lindsay

Μ

M

D M M

Μ

М

Rank 1.

2.

4.5.6.7.8.9

12

16

Rank

2. 3. 4.

7

8

9

| 6 | Erin Switalski | Cocoa |
|---|------------------|-----------|
| | Leslie Gaston | Atlanta |
| D | Holly Gault | Minnesota |
| D | Claire Sykes | Cocoa |
| Μ | Jen Buczkowski | Chicago |
| | Tina Murphy | Charlotte |
| М | Ashley Swinehart | Charlotte |
| Μ | Sandra Anger | Richmond |
| F | Jennifer Parsons | Richmond |
| | Kristi Swaving | Michigan |
| F | Darcel Mollon | Charlotte |
| | | |

2006 All-Eastern Conference Team G

2012 Scoring Leaders

Name

Grace Hawkins Veronica Perez Mikaela Howell

Lynn Williams Yael Averbuch

Ashley Clark Maya Hayes

Edite Fernandes Kristin Burton

Nickolette Driesse Laurie Guess

Lianne Sanderson

Michelly Wycinsky

Kristen Edmonds

Kaila Sciascia Leah Fortune

Ashley Herndon Imen Trodi Brooke DeRosa Andrea Lopez

2012 Goal Scoring Leaders Name Grace Hawkins

Veronica Perez Lynn Williams

Kristin Burton Mikaela Howell

Yael Averbuch Ashley Clarke Maya Hayes

Edite Fernandes

Nickolette Driesse

Justine Bernier Beth McNamara Robyn Gayle Toronto New Jersey Ottawa Margaret Tietjen Western Mass Lara Dickenmann New Jersey Diana Matheson Ottawa Angela Hucles Boston Kelly Shimmin Western Mass

Team

Long Island Seattle D.C. United

Pali NJ Wildcats

Santa Clarita

North Jersev

NJ Wildcats North Jersey

Atlanta D.C. United

NJ Wildcats

Long Island

Charlotte D.C. United Quebec City

Long Island NJ Wildcats

Long Island Seattle Pali

Atlanta D.C. United

Santa Clarita

NJ Wildcats 9 11

North Jersev

NJ Wildcats 3

North Jersey 7

Team

Fredericksburg

Atlanta

Games

12

12

11

14 10

11 3 7

11

. 10

7

11

12

8 8 8

10 10

Games 12

14 11

10 12

14

Formiga Katie Schoepfer FFF Lisa Stoia

2006 All-Western Conference Team G Erin McLeod Vancouver

- D Katie Miyake D Raydan Phillips Katherine Reynolds
- Andrea Neil Michelle French M M M
- Malia Arrant
- M F F
- Katie Antongiovanni Christine Sinclair Tiffeny Milbrett Ē Ymara Guante

2005 W-League All-League Team G Karina LeBlanc New Je New Jersey Angela Donato Keeley Dowling London Charlotte Cat Reddick D New Jersev M Katie Antongiovanni Kelly Parker Mile High Ottawa Melissa Tancredi Kacey White Melissa Dobbyn M M F Atlanta New Jersey Detroit F Kim Warner Toronto Kelly Wilson Charlotte

2005 All-Central Conference Team Detroit London G

- Kathryn Cumming Angela Donato Keeley Dowling Heather Mitts
- M Cassie Barbaresi Marci Miller
- M M M Melissa Tancredi Claire Ward

n

- Melissa Dobbyn
- FFF Danielle Fotopoulos Kelly Wilson

- 2004 W-League All-League Team G Leisha Alcia Ottawa D Sasha Andrews Vancou D Thori Bryan Fanta Cooper D Anne Makinen M Lindsay Browne Michelle French
- Kelly Smith Kelly Parker Marinette Pichon
- M F F
- Ē Ashley Swinehart

Points

38

26

25

18 15

15 15 14

13 13

Goals

12 10

9 9

9 8 7

6

6

2004 All-Central Conference Team Ci Th Fa GDDDMMMFFF

D M M

M M F

F

'n

| Cindy Bennett | Hampton Roads |
|-----------------------|------------------|
| Thorí Bryan | Carolina |
| Fanta Cooper | Chicago |
| Jaclyn Raveia | Hampton Roads |
| Lindsay Browne | Asheville Splash |
| Kendall Fletcher | Carolina |
| Lindsay Vanderspiegel | Hampton Roads |
| Jennifér Walz | Fort Wayne |
| Tina Murphy | Charlotte |
| Ashley Swinehart | Charlotte |
| Amy Warner | Fort Wayne |
| | |

2004 All-Eastern Conference Team GDD

| Leisha Alcia | Ottawa |
|----------------------------------|---------------|
| Nicole Krzysik | New Jersey LS |
| Anne Makínen | New Jersey W |
| Jen Tietjen-Prozzo | Western Mass |
| Kat Lindner | Western Mass |
| Kelly Smith | New Jersey W |
| Stacey Stocco | Boston |
| Amy Walsh | Montreal |
| Caitlin Munoz | Boston |
| Kelly Parker | Ottawa |
| Kelly Parker Marinette Pichon | New Jersey W |
| | |

2004 All-Western Conference Team

| G | Erin McLeod | Vanco |
|---|---------------------|---------|
| D | Sasha Andrews | Vanco |
| D | Amy Apps | Vanco |
| D | Kaitlyn Miyake | Seattle |
| М | Katié Antongiovanni | Mile H |
| Μ | Michelle French | Seattle |
| Μ | Monique Gjini | Edmo |
| | Andrea Neil | Vanco |
| | Amber Allen | Vanco |
| F | Martina Franko | Vanco |
| F | Brenda Mueller | Seattle |

ouver uver niver ⊧e ⊣igh nton niver ouver ouver e

2012 Assist Leader

| Rank | Name | Team | Games | Assists |
|------|--------------------|---------------|-------|---------|
| 1. | Kristen Edmonds | NJ Wildcats | 10 | 8 |
| 2. | Mikaela Howard | D.C. United | 12 | 7 |
| 3. | Yael Averbuch | NJ Wildcats | 9 | 6 |
| | Michelle Wycinsky | Fredericksbur | ra11 | 6 |
| | Sarah Huffman | Pali | ĭ13 | 6 |
| 6. | Andrea Lopez | NJ Wildcats | 10 | 5 |
| | Laurie Guess | Atlanta | 11 | 5 |
| | Angelika Uremovich | Hamilto | 11 | 5 |
| 9. | Elizabeth Bogus | Pali | 9 | 4 |
| | Jenna Richardson | Vancouver | 9 | 4 |
| | | | | |

2012 Goalkeeping Leaders

| Rank | Name | Team | Games | GAA |
|------|----------------------|----------------|-------|-------|
| 1. | Anna Maria Picarelli | Pali | 14 | 0.216 |
| 2. | Jasmine Phillips | Ottawa | 10 | 0.439 |
| 3. | Lucy Gillett | Long Island | 7 | 0.605 |
| 4. | Ashley Baker | Atlanta | 9 | 0.686 |
| 5. | Katie Hultin | Seattle | 10 | 0.688 |
| 6. | Robyn Jones | Charlotte | 12 | 0.775 |
| 7. | Marbel Egwuenu | Virginia Beach | 11 | 0.786 |
| 8. | Gurveen Clair | Vancouver | 11 | 1.000 |
| | Valerie Labee | Laval | 8 | 1.000 |
| 10. | Katherine Courter | North Jersey | 11 | 1.039 |

*minimum 550 minutes played

2012 W-LEAGUE STANDINGS

| CENTRAL CONFERENCE | | | | | | | |
|--|----|--------|----|---|----|----|-----|
| CENTRAL CONFERENCE Central Division | GP | w | L | т | GF | GA | Pts |
| Ottawa Fury | 12 | 10 | 2 | 0 | 32 | 8 | 30 |
| Quebec City Amiral | 12 | 8 | 2 | 2 | 23 | 15 | 26 |
| Laval Comets | 12 | 6 | 3 | 3 | 17 | 10 | 21 |
| Toronto Lady Lynx | 12 | 6 | 5 | 1 | 16 | 13 | 19 |
| K-W United FC | 12 | 5 | 5 | 2 | 14 | 15 | 17 |
| Rochester Ravens | 12 | 2 | 10 | 0 | 9 | 22 | 6 |
| London Gryphons | 12 | 0 | 10 | 2 | 10 | 38 | 2 |
| EASTERN CONFERENCE | | | | | | | |
| Atlantic Division | GP | w | L | т | GF | GA | Pts |
| Washington Spirit Reserves | 12 | 11 | 0 | 1 | 37 | 8 | 34 |
| Virginia Beach Piranhas | 12 | 6 | 3 | 3 | 18 | 11 | 21 |
| Fredericksburg Impact | 12 | 6 | 4 | 2 | 27 | 20 | 20 |
| Northern Virginia Majestics | 12 | 2 | 9 | 1 | 7 | 28 | 7 |
| Dayton Dutch Lions | 12 | 0 | 9 | 3 | 10 | 32 | 3 |
| Northeast Division | GP | w | L | т | GF | GA | Pts |
| Long Island Rough Riders | 12 | 9 | 3 | Ó | 37 | 8 | 27 |
| North Jersey Valkyries | 12 | 7 | 3 | 2 | 33 | 12 | 23 |
| New Jersey Wildcats | 12 | 6 | 2 | 4 | 38 | 15 | 22 |
| New York Magic – F.A. Euro | 12 | 3 | 7 | 2 | 18 | 24 | 11 |
| New Jersey Rangers | 12 | 1 | 11 | 0 | 9 | 76 | 3 |
| Southeast Division | GP | w | L | т | GF | GA | Pts |
| Charlotte Lady Eagles | 12 | 9 | 1 | 2 | 29 | 10 | 29 |
| Atlanta Silverbacks | 12 | 8 | 1 | 3 | 36 | 8 | 27 |
| Charlotte Elite Cobras | 12 | 3 | 5 | 4 | 22 | 24 | 13 |
| VSI Tampa Bay FC | 12 | 3 | 7 | 2 | 15 | 31 | 11 |
| FC Jax Destroyers | 12 | 1 | 10 | 1 | 9 | 38 | 4 |
| WESTERN CONFERENCE | | | | | | | |
| Western Division | GP | w | L | т | GF | GA | Pts |
| Pali Blues | 14 | 13 | 0 | 1 | 36 | 3 | 40 |
| Seattle Sounders Women | 14 | 10 | 3 | 1 | 31 | 8 | 31 |
| Colorado Rush | 14 | 5 | 4 | 5 | 18 | 19 | 20 |
| Colorado Rapids Women | 14 | 5 | 5 | 4 | 20 | 23 | 19 |
| Santa Clarita Blue Heat | 14 | 4 | 6 | 4 | 25 | 22 | 16 |
| Vancouver Whitecaps FC | 14 | 3 | 5 | 6 | 15 | 16 | 15 |
| LA Strikers | 14 | 3 1 | 9 | 2 | 19 | 35 | 11 |
| Victoria Highlanders FC | 14 | 1 | 12 | 1 | 7 | 45 | 4 |

2011 W-LEAGUE STANDINGS

| CENTRAL CONFERENCE | | | | _ | | | |
|--|---|---|--|---|--|--|---|
| Great Lakes Division | GP | w | L | Т | GF | GA | Pts |
| Ottawa Fury | 12 | 12 | 0 | 0 | 43 | 5 | 36 |
| Laval Comets | 12 | 6 | 4 | 2 | 21 | 20 | 20 |
| Quebec City Amiral | 12 | 6 | 5 | 1 | 23 | 19 | 19 |
| Toronto Lady Lynx | 12 | 6 | 5 | 1 | 23 | 19 | 17 |
| Hamilton FC Rage | 12 | 3 | 7 | 2 | 16 | 22 | 11 |
| Rochester Ravens | 12 | 2 | 6 | 4 | 12 | 23 | 10 |
| London Gryphons | 12 | 1 | 8 | 3 | 10 | 30 | 6 |
| EASTERN CONFERENCE | | | | | | | |
| Atlantic Division | GP | w | L | Т | GF | GA | Pts |
| *Atlanta Silverbacks (-1) | 10 | 9 | 1 | 0 | 25 | 5 | 26 |
| Charlotte Lady Eagles | 10 | 6 | 2 | 2 | 17 | 6 | 20 |
| Dayton Dutch Lions | 10 | 5 | 3 | 2 | 23 | 16 | 17 |
| Virginia Beach Piranhas | 10 | 5 | 5 | 0 | 23 | 21 | 15 |
| Fredericksburg Impact | 10 | 2 | 7 | 1 | 10 | 29 | 7 |
| Northern Virginia Majestics | 10 | 0 | 9 | 1 | 4 | 25 | 1 |
| | | | | | | | |
| Northeast Division | GP | w | L | т | GF | GA | Pts |
| Long Island Rough Riders | 10 | 7 | 1 | 2 | 30 | 7 | 23 |
| Long Island Rough Riders *New Jersey Wildcats (-1) | 10 10 | 7 6 | 1 1 | 2 3 | 30 15 | 7 8 | 23 20 |
| Long Island Rough Riders *New Jersey Wildcats (-1) DC United Women | 10 10 10 | 7 6 5 | 1 1 3 | 2 3 2 | 30 15 15 | 7 8 9 | 23 20 17 |
| Long Island Rough Riders *New Jersey Wildcats (-1) DC United Women North Jersey Valkyries | 10 10 10 10 | 7 6 5 3 | 1 1 3 4 | 2 3 2 3 | 30 15 15 15 | 7 8 9 14 | 23 20 17 12 |
| Long Island Rough Riders *New Jersey Wildcats (-1) DC United Women North Jersey Valkyries New York Magic | 10 10 10 10 10 | 7 6 5 3 | 1 1 3 4 6 | 2 3 2 3 | 30 15 15 15 15 | 7 8 9 14 22 | 23 20 17 12 10 |
| Long Island Rough Riders *New Jersey Wildcats (-1) DC United Women North Jersey Valkyries | 10 10 10 10 | 7 6 5 3 | 1 1 3 4 | 2 3 2 3 | 30 15 15 15 | 7 8 9 14 | 23 20 17 12 |
| Long Island Rough Riders *New Jersey Wildcats (-1) DC United Women North Jersey Valkyries New York Magic | 10 10 10 10 10 10 | 7 6 5 3 3 0 | 1 1 3 4 9 | 2 3 2 1 1 | 30 15 15 15 14 4 | 7 8 9 14 22 33 | 23 20 17 12 10 0 |
| Long Island Rough Riders *New Jersey Wildcats (-1) DC United Women North Jersey Valkyries New York Magic *New Jersey Rangers (-1) WESTERN CONFERENCE | 10 10 10 10 10 10 | 7 6 5 3 3 0 W | 1 1 3 4 9 L | 2 3 2 3 1 1 T | 30 15 15 15 14 4 GF | 7 8 9 14 22 33 GA | 23 20 17 12 10 0 Pts |
| Long Island Rough Riders *New Jersey Wildcats (-1) DC United Women North Jersey Valkyries New York Magic *New Jersey Rangers (-1) WESTERN CONFERENCE Santa Clarita Blue Heat | 10 10 10 10 10 10 GP 14 | 7 6 5 3 0 0 W 8 | 1 1 3 4 6 9 L | 2 3 2 3 1 1 5 | 30 15 15 14 4 GF 30 | 7 8 9 14 22 33 GA | 23 20 17 12 10 0 Pts 29 |
| Long Island Rough Riders *New Jersey Wildcats (-1) DC United Women North Jersey Valkyries New York Magic *New Jersey Rangers (-1) WESTERN CONFREENCE Santa Clarita Blue Heat Vancouver Whitecaps FC | 10 10 10 10 10 10 10 GP 14 14 | 7 6 5 3 3 0 W 8 8 | 1 3 4 6 9 L 1 2 | 2 3 1 1 T 5 4 | 30 15 15 14 4 GF 30 27 | 7 8 9 14 22 33 GA 12 14 | 23 20 17 12 10 0 Pts 29 28 |
| Long Island Rough Riders *New Jersey Wildcats (-1) DC United Women North Jersey Valkyries New York Magic *New Jersey Rangers (-1) WESTERN CONFERENCE Santa Clarita Blue Heat Vancouver Whitecaps FC Pail Blues | 10 10 10 10 10 10 10 GP 14 14 14 | 7 6 5 3 3 0 W 8 8 7 | 1 3 4 6 9 L 1 2 1 | 2 3 2 3 1 1 5 4 6 | 30 15 15 14 4 GF 30 27 20 | 7 8 9 14 22 33 GA 12 14 10 | 23 20 17 12 10 0 Pts 29 28 27 |
| Long Island Rough Riders *New Jersey Wildcats (-1) DC United Women North Jersey Valkyries New York Magic *New Jersey Rangers (-1) WESTERN CONFERENCE Santa Clarita Blue Heat Vancouver Whitecaps FC Pail Blues Colorado Rush | 10 10 10 10 10 10 10 GP 14 14 14 14 | 7 5 3 3 0 W 8 8 7 6 | 1 1 3 4 6 9 L 1 2 1 5 | 2 3 2 3 1 1 T 5 4 6 3 | 30 15 15 14 4 GF 30 27 20 19 | 7 8 9 14 22 33 GA 12 14 10 18 | 23 20 17 12 10 0 Pts 29 28 27 21 |
| Long Island Rough Riders *New Jersey Wildcats (-1) DC United Women North Jersey Valkyries New York Magic *New Jersey Rangers (-1) WESTERN CONFERENCE Santa Clarita Blue Heat Vancouver Whitecaps FC Pail Blues Colorado Rush Seattle Sounders Women | 10 10 10 10 10 10 10 GP 14 14 14 14 14 | 7 5 3 3 0 W 8 8 7 6 5 | 1 3 4 6 9 L 1 2 1 5 5 | 2 3 2 3 1 1 T 5 4 6 3 4 | 30 15 15 14 4 GF 30 27 20 19 19 | 7 8 9 14 22 33 GA 12 14 10 18 19 | 23 20 17 12 10 0 Pts 29 28 27 21 19 |
| Long Island Rough Riders *New Jersey Wildcats (-1) DC United Women North Jersey Valkyries New York Magic *New Jersey Rangers (-1) WESTERN CONFERENCE Santa Clarita Blue Heat Vancouver Whitecaps FC Pail Blues Colorado Rush Seattle Sounders Women LA Strikers | 10 10 10 10 10 10 10 GP 14 14 14 14 14 | 7 6 5 3 3 0 W 8 8 7 6 5 4 | 1 1 3 4 6 9 L 1 2 1 5 5 9 | 2 3 1 1 T 5 4 6 3 4 1 | 30 15 15 14 4 GF 30 27 20 19 19 17 | 7 8 9 14 22 33 GA 12 14 10 18 19 31 | 23 20 17 12 10 0 Pts 29 28 27 21 19 13 |
| Long Island Rough Riders *New Jersey Wildcats (-1) DC United Women North Jersey Valkyries New York Magic *New Jersey Rangers (-1) WESTERN CONFERENCE Santa Clarita Blue Heat Vancouver Whitecaps FC Pali Blues Colorado Rush Seattile Sounders Women LA Strikers Colorado Force | 10 10 10 10 10 10 10 14 14 14 14 14 14 14 | 7 6 5 3 3 0 W 8 8 7 6 5 4 3 | 1 3 4 6 9 L 1 2 1 5 5 9 9 | 2 3 2 3 1 1 T 5 4 6 3 4 1 2 | 30 15 15 14 4 GF 30 27 20 19 19 17 16 | 7 8 9 14 22 33 33 12 14 10 18 19 31 25 | 23 20 17 12 10 0 Pts 29 28 27 21 19 13 11 |
| Long Island Rough Riders *New Jersey Wildcats (-1) DC United Women North Jersey Valkyries New York Magic *New Jersey Rangers (-1) WESTERN CONFERENCE Santa Clarita Blue Heat Vancouver Whitecaps FC Pail Blues Colorado Rush Seattle Sounders Women LA Strikers | 10 10 10 10 10 10 10 GP 14 14 14 14 14 | 7 6 5 3 3 0 W 8 8 7 6 5 4 | 1 3 4 6 9 L 1 2 1 5 5 9 | 2 3 1 1 T 5 4 6 3 4 1 | 30 15 15 14 4 GF 30 27 20 19 19 17 | 7 8 9 14 22 33 GA 12 14 10 18 19 31 | 23 20 17 12 10 0 Pts 29 28 27 21 19 13 |

*Deducted points

2012 W-LEAGUE PLAYOFF5

EASTERN CONFERENCE Semifinals Charlotte 4, Long Island 0

Washington 3, Virginia Beach 0

Final Washington 3, Charlotte 0

CENTRAL CONFERENCE

Semifinals Quebec City 6, K-W United 1 Laval 3, Toronto 1

Final

Quebec City 1, Laval 1 (Quebec City won 5-4 in a penalty shootout)

WESTERN CONFERENCE Final Pali 1, Seattle 0

r all 1, Seattle 0

National Semifinals Pali 2, Quebec City 0 Ottawa 1, Washington 0

National Final

Ottawa 1, Pali 1 (Ottawa won 4-3 in a penalty shootout)

2011 W-LEAGUE PLAYOFFS

CENTRAL CONFERENCE

Semifinals

Ottawa Fury 4, Toronto Lady Lynx 0 Quebec City Amiral 3, Laval Comets 1

Final

Ottawa Fury 6, Quebec City Amiral

EASTERN CONFERENCE

Semifinals

Charlotte Lady Eagles 2, Long Island Rough Riders 1 Atlanta Silverbacks 3, New Jersey Wildcats 2

Final

Atlanta Silverbacks 1, Charlotte Lady Eagles 0

WESTERN CONFERENCE

Final Vancouver Whitecaps FC 4, Santa Clarita Blue Heat 3

W-LEAGUE SEMIFINALS

Atlanta Silverbacks 3, Vancouver Whitecaps 1 Ottawa Fury 3, Seattle Sounders Women 2

W-LEAGUE CHAMPIONSHIP

Atlanta Silverbacks 6, Ottawa Fury 1

EAGUE HISTORY

2010 W-LEAGUE STANDINGS

| Central Conference | - | | | | _ | | |
|---|---------|-----------------|---------------|---------|---------------|-----------------|----------------|
| Great Lakes Division | 27 | GP 12 | <u>W</u> 8 | 1 | <u>T</u> 3 | <u>GF</u> 25 | <u>GA</u> 5 |
| Ottawa Fury Toronto Lady Lynx | 24 | 12 | 7 | 2 | 3 | 25 15 | 6 |
| Laval Comets | 21 | 12 | 6 | 3 | 3 | 17 | 10 |
| Quebec City Amiral | 20 | 12 | 6 | 4 | 2 | 16 | 12 |
| Rochester Ravens | 7 | 12 | 2 | 9 | ī | 8 | 24 |
| Hamilton FC Rage | 3 | 12 | 1 | 11 | Ó | 5 | 29 |
| Midwest Division | Pts | GP | w | L | т | GF | GA |
| Buffalo Flash | 32 | 12 | 10 | 0 | 2 | 48 | 5 |
| Chicago Red Eleven | 26 | 12 | 8 | 2 | | 32 | 8 |
| Kalamazoo Outrage Cleveland Internationals | 13 | 12 | 4 3 | 7 8 | 1 | 18 | 26 |
| | 10 5 | 12 12 | 3 | 8 | 1 | 16 7 | 39 43 |
| London Gryphons | 5 | 12 | | 9 | 2 | ' | 43 |
| Eastern Conference | - | | | | _ | | |
| Atlantic Division Atlanta Silverbacks | 22 | GP 10 | <u>W</u> 7 | 2 | <u>T</u> | 22 | <u>GA</u> 7 |
| Charlotte Lady Eagles | 17 | 10 | 5 | 3 | 2 | 15 | 4 |
| Tampa Bay Hellenic | 16 | 10 | 5 | 4 | 1 | 12 | 13 |
| Hampton Rds. Piranhas | 8 | 10 | 2 | 6 | 2 | 7 | 21 |
| No. Virginia Majestics | 6 | 10 | 2 | 8 | ō | 6 | 25 |
| Northeast Division | Pts | GP | w | L | т | GF | GA |
| Hudson Valley Quickstrike | 33 | 12 | 11 | 1 | 0 | 26 | 9 |
| Washington FC | 31 | 12 | 10 | 1 | 1 | 29 | 7 |
| New Jersey Wildcats | 22 | 12 | 7 | 4 | 1 | 22 | 16 |
| LI Rough Riders | 21 | 12 | 7 | 5 | 0 | 23 | 14 |
| NJ Rangers | 12 | 12 | 4 | 8 | 0 | 16 | 30 |
| New York Magic | 9 | 12 12 | 3 0 | 9 12 | 0 | 23 | 30 |
| North Jersey Valkyries | 0 | 12 | 0 | 12 | 0 | 5 | 30 |
| Western Conference | Pts | GP | W | L | Т | GF | GA |
| Vancouver Whitecaps | 22 | 10 | 6 | 0 | 4 | 20 | 9 |
| Pali Blues | 12 | 10 | 3 | 4 | 3 | 16 | 14 |
| Seattle Sounders | 12 | 10 | 2 | 2 2 | 6 6 | 12 | 12 |
| Colorado Rush Santa Clarita Blue Heat | 12 8 | 10 10 | 2 2 | 2 | 6 | 10 6 | 12 16 |
| *Colorado Force (-4) | 7 | 10 | 2 | 3 | 5 | 11 | 12 |
| | ' | 10 | 2 | 3 | 5 | | 12 |
| | | | | | | | |

2010 W-LEAGUE PLAYOFFS

Central Conference Conference Playoffs Divisional Rd - July 21 Laval 0 :: 2 Toronto Semifinals - July 24 Toronto 0 :: 3 Buffalo Chicago 0 :: 2 Ottawa Final - July 25 Ottawa 0 :: 1 Buffalo

Eastern Conference Semifinals - July 23 (Atlanta) New Jersey 1 :: 5 Atlanta Charlotte 3 :: 2 Washington Final - July 24 Charlotte 0 :: 1 Atlanta

Western Conference

Final - July 24 Pali 1 :: 2 Vancouver

W-League Semifinals

July 29 - Santa Clarita Atlanta 1 :: 3 Buffalo Vancouver 3 :: Husdon Valley 1

Third Place July 31 Atlanta

W-League Championship July 31 Vancouver 1 :: 3 Buffalo

*Deducted points

2009 W-LEAGUE STANDINGS

| Central Conference | | | | | | | |
|--------------------------------------|-----|----|--------|----|-------------|----|----|
| Great Lakes Division | Pts | GP | w | L | т | GF | GA |
| Ottawa Fury | 35 | 14 | 11 | 1 | 2 | 40 | 9 |
| Buffalo Flash | 30 | 14 | 9 | 2 | 3 | 40 | 10 |
| Quebec City Amiral | 28 | 14 | 9 | 4 | ĭ | 29 | 17 |
| Laval Comets | 22 | 14 | 7 | 6 | 1 | 22 | 16 |
| Toronto Lady Lynx | 22 | 14 | 6 | 4 | 4 | 25 | 17 |
| London Gryphons | 11 | 14 | 3 | 9 | 2 | 23 | 33 |
| Hamilton Avalanche | 11 | 14 | 3 | 9 | 2 | 14 | 35 |
| Rochester Ravens | 1 | 14 | õ | 13 | 1 | 5 | 61 |
| Midwest Division | Pts | ĠP | ŵ | Ľ | Ť | GF | ĠĂ |
| FC Indiana Lionesses | 32 | 12 | 10 | 0 | 2 | 63 | 2 |
| Chicago Red Eleven | 31 | 12 | 10 | 1 | 1 | 37 | 6 |
| Minnesota Lightning | 23 | 12 | 7 | 3 | 2 | 37 | 11 |
| Cleveland Internationals | 14 | 12 | 4 | 6 | 2 2 2 | 15 | 28 |
| Fort Wayne Fever | 11 | 12 | 3 | 7 | 2 | 19 | 40 |
| Kalamazoo Outrage | 8 | 12 | 2 | 8 | 2 | 11 | 39 |
| West Michigan Firewomen | 1 | 12 | 0 | 11 | 1 | 5 | 61 |
| Eastern Conference | | | | | | | |
| Atlantic Division | Pts | GP | w | L | Т | GF | GA |
| Atlanta Silverbacks | 31 | 12 | 10 | 1 | 1 | 24 | 3 |
| Tampa Bay Hellenic | 27 | 12 | 8 | 1 | 3 | 24 | 7 |
| Charlotte Lady Eagles | 21 | 12 | 6 | 3 | 3 | 19 | 13 |
| Hampton Roads Piranhas | 18 | 12 | 6 | 6 | 0 | 24 | 18 |
| Cary Lady Clarets | 16 | 12 | 5 | 6 | 1 | 24 | 23 |
| Northern Virginia Majestics | 4 | 12 | 1 | 10 | 1 | 3 | 21 |
| Richmond Kickers Destiny | 4 | 12 | 1 | 10 | 1 | 8 | 41 |
| Northeast Division | Pts | GP | W | L | Т | GF | GA |
| Hudson Valley Quickstrike Lady Blues | 38 | 14 | 12 | 0 | 2 | 40 | 9 |
| Washington Freedom | 37 | 14 | 12 | 1 | 1 | 49 | 9 |
| Boston Renegades | 25 | 14 | 7 | 3 | 4 | 35 | 16 |
| New Jersey Wildcats | 22 | 14 | 7 | 6 | 1 | 17 | 21 |
| Long Island Rough Riders | 19 | 14 | 6 | 7 | 1 | 28 | 26 |
| Connecticut Passion (-3) | 8 | 14 | 3 | 9 | 2 3 | 18 | 33 |
| New York Magic | 6 | 14 | 1 | 10 | 3 | 8 | 45 |
| Western Mass Lady Pioneers (-3) | 0 | 14 | 1 | 13 | 0 | 8 | 44 |
| Western Conference | Pts | GP | W | L. | T | GF | GA |
| Pali Blues | 30 | 12 | 9 | 0 | 3 | 26 | 9 |
| Colorado Force | 18 | 12 | 4 | 2 | 6 | 16 | 13 |
| Seattle Sounders | 15 | 12 | 3 | 3 | 6 | 12 | 15 |
| Real Colorado Cougars | 15 | 12 | 4 | 5 | 3 | 16 | 15 |
| Vancouver Whitecaps | 14 | 12 | 3 2 | 4 | 5 | 15 | 19 |
| Ventura County Fusion | 10 | 12 | 2 | 6 | 4 | 13 | 22 |

2009 W-LEAGUE PLAYOFFS

Central Conference July 22 Divisional Round Buffalo 5 :: 0 Quebec City

Conference Semifinals (Lafayette, Ind.)

July 24 Indiana 3 :: 0 Buffalo Ottawa 4 :: 2 Chicago

Conference Final July 26 Ottawa 2 :: 1 Indiana

Eastern Conference Conference Semifinals (Atlanta, Ga.) July 24 Washington 2 :: 1 Tampa Bay Charlotte 2 :: 1 Atlanta

Conference Final July 25

Washington 2 :: Charlotte 1

Western Conference Conference Final (Los Angeles) July 25 Pali 5 :: 2 Colorado Force

W-League Championships

Semifinals July 31 (Newburgh, N.Y.) Pali 4 :: 0 Hudson Valley August 1 (Germantown, Md.) Washington 0 (3) :: SO :: 0 (1) Ottawa

Final

August 7 (Germantown, Md.) Pali 2 :: 1 Washington

* Deducted points for use of ineligible/illegal player(s)

2008 W-LEAGUE STANDINGS

| Central Conference | | | | | | | |
|--|----------|----------|---------|----------|----------|----------|----------|
| Midwest Division | Pts | GP | w | L | т | GF | GA |
| FC Indiana Lionesses | 40 | 14 | 13 | 0 | 1 | 67 | 3 |
| Chicago Gaels | 33 | 14 | 11 | 3 | Ó | 39 | 9 |
| Minnesota Lightning | 29 | 14 | 9 | 3 | 2 | 32 | 19 |
| Cleveland Internationals | 26 | 14 | 8 | 4 | 2 | 31 | 23 |
| Michigan Hawks | 13 | 14 | 4 | 9 | 1 | 12 | 33 |
| Kalamazoo Outrage | 8 | 14 | 2 | 10 | 2 | 6 | 36 |
| Fort Wayne Fever | 7 | 13 | 2 | 10 | 1 | 16 | 39 |
| West Michigan Firewomen | 4 | 13 | 1 | 11 | 1 | 11 | 52 |
| Northern Division | Pts | GP | w | <u> </u> | T | GF | GA |
| Ottawa Fury | 39 | 14 | 13 | 1 | 0 | 51 | 7 |
| Toronto Lady Lynx | 34 28 | 14 14 | 11 9 | 2 | 1 1 | 40 39 | 14 17 |
| Laval Comets Rochester Rhinos | 20 | 14 | 9 6 | 4 6 | 2 | 39 18 | 33 |
| Hamilton Avalanche | 18 | 14 | 5 | 6 | 3 | 19 | 21 |
| Western Mass Lady Pioneers | 11 | 14 | 3 | 9 | 2 | 18 | 34 |
| London Gryphons | 11 | 14 | 3 | 9 | 2 | 15 | 35 |
| Vermont Lady Voltage | 1 | 14 | ŏ | 13 | ī | 5 | 44 |
| Eastern Conference | | | | | | | |
| Atlantic Division | Pts | GP | w | L | т | GF | GA |
| Atlanta Silverbacks | 40 | 14 | 13 | 0 | 1 | 50 | 6 |
| Charlotte Lady Eagles | 34 | 14 | 11 | 2 | 1 | 44 | 13 |
| Tampa Bay Hellenic | 26 | 14 | 8 | 4 | 2 | 27 | 16 |
| Hampton Roads Piranhas | 22 | 14 | 7 | 6 | 1 | 28 | 19 |
| Carolina RailHawks | 22 | 14 | 7 | 6 | 1 | 22 | 19 |
| Richmond Kickers Destiny | 18 | 14 | 6 | 8 | 0 | 18 | 28 |
| Carolina Dynamo | 14 | 14 | 4 | 8 | 2 | 23 | 30 |
| Bradenton Athletics | 6 | 14 | 2 | 12 | 0 | 11 | 52 |
| West Virginia Illusion | 3 | 14 | 1 | 13 | 0 | 6 | 46 |
| Northeast Division | Pts | GP | W | <u> </u> | <u>T</u> | GF | GA |
| Washington Freedom | 35 29 | 14 14 | 11 9 | 1 3 | 2 2 | 32 28 | 7 13 |
| Long Island Rough Riders Boston Renegades | 29 | 14 | 9 | 3 | 2 | 20 32 | 12 |
| Jersey Sky Blue | 26 | 14 | 8 | 4 | 2 | 14 | 10 |
| Connecticut Passion | 23 | 14 | 7 | 5 | 2 | 24 | 23 |
| Northern Virginia Majestics | 14 | 14 | 3 | 6 | 5 | 17 | 23 |
| New York Magic | 13 | 14 | 3 | 7 | 4 | 14 | 23 |
| New Jersey Wildcats | 8 | 14 | 2 | 10 | 2 | 17 | 35 |
| Fredericksburg Lady Gunners | 1 | 14 | 0 | 13 | 1 | 5 | 37 |
| Western Conference | | | | | | | |
| | Pts | GP | w | L | Т | GF | GA |
| Pali Blues | 36 | 12 | 12 | 0 | 0 | 39 | 4 |
| Vancouver Whitecaps | 24 | 12 | 7 | 2 | 3 | 21 | 18 |
| Seattle Sounders | 19 | 12 | 5 | 3 | 4 | 19 | 11 |
| Real Colorado Cougars | 18 | 12 | 5 | 4 | 3 | 15 | 19 |
| Fort Collins Force | 12 | 12 | 3 | 6 | 3 | 15 | 19 |
| Los Angeles Legends | 5 4 | 12 12 | 1 1 | 9 10 | 2 1 | 11 9 | 26 32 |
| Ventura County Fusion | 4 | 12 | 1 | 10 | 1 | э | 32 |

2008 W-LEAGUE PLAYOFF5

Central Conference Conference Playoffs Divisional Rd - July 23 Laval 2 :: 0 Toronto Semifinals - July 25 (Indiana) Laval 1 :: 5 FC Indiana Chicago 2 :: 3 Ottawa Final - July 27 Ottawa 3 :: OT :: 4 FC Indiana Eastern Conference Divisional Rd - July 23 Boston 0 :: 1 Long Island Semifinals - July 25 (Atlanta) Long Island 0 :: 1 Atlanta Charlotte 5 :: 0T :: 5 Washington Final - July 26 Washington 2 :: OT :: 1 Atlanta Western Conference Final - July 26 Seattle 1 :: 0 Vancouver W-League Semifinals July 31 - Virginia Beach Seattle 0 :: 1 FC Indiana Washington 0 :: 2 Pali Third Place August 2 Seattle 0 :: 2 Washington W-League Championship August 2 FC Indiana 1 :: 2 Pali





EAGUE HISTORY

2007 W-LEAGUE STANDINGS

| Central Conference | - | | | | _ | | |
|---|----------|-----------------|---------------|-------------|----------|-----------------|-----------------|
| Atlantic Division Atlanta Silverbacks | 28 | GP 12 | <u>W</u> 9 | 2 | <u> </u> | <u>GF</u> 25 | <u>GA</u> 10 |
| Richmond Kickers Destiny | 28 | 12 | 9 | | 1 | 25 | 10 |
| Charlotte Lady Eagles | 26 | 12 | 8 | 2 2 3 | 2 | 31 | 10 |
| Cocoa Expos | 18 | 11 | 5 | 3 | 3 | 20 | 8 |
| Hampton Roads Piranhas | 7 | 11 | 2 | 8 | ĭ | 9 | 22 |
| Bradenton Athletics | 4 | 11 | 1 | 9 | 1 | 9 | 32 |
| Fredericksburg Lady Gunners | 4 | 11 | 1 | 9 | 1 | 6 | 33 |
| Midwest Division | Pts | GP | W | L | Т | GF | GA |
| Minnesota Lightning | 31 | 12 | 10 | 1 | 1 | 27 | 8 |
| Michigan Hawks | 25 | 12 | 8 | 3 | 1 | 27 | 13 |
| Cleveland Internationals | 24 | 12 | 8 | 4 | 0 | 30 | 16 |
| Chicago Gaels | 22 | 12 | 7 | 4 | 1 | 39 | 17 |
| London Gryphons | 12 | 12 | 4 | 8 | 0 | 19 | 41 |
| Fort Wayne Fever | 5 | 12 | 1 | 9 | 2 1 | 8 7 | 27 |
| West Michigan Firewomen | 4 | 12 | 1 | 10 | 1 | | 35 |
| Eastern Conference | - | | | | _ | | |
| Northeast Division | Pts | GP 14 | W 12 | <u> </u> | <u>T</u> | GF | GA |
| Washington Freedom Jersey Sky Blue | 37 36 | 14 | 12 | 2 | ő | 48 48 | 10 6 |
| Northern Virginia Majestics | 22 | 14 | 7 | 6 | 1 | 28 | 26 |
| Boston Renegades | 21 | 14 | 7 | 7 | ò | 19 | 31 |
| New Jersey Wildcats | 19 | 14 | 5 | 5 | 4 | 16 | 13 |
| Long Island Rough Riders | 17 | 14 | 5 | 7 | 2 | 20 | 24 |
| New York Magic | 6 | 14 | 1 | 10 | 3 | 8 | 32 |
| Western Mass Lady Pioneers | 4 | 14 | 1 | 12 | 1 | 9 | 54 |
| Northern Division | Pts | GP | w | L | т | GF | GA |
| Ottawa Fury | 34 | 12 | 11 | 0 | 1 | 47 | 9 |
| Toronto Lady Lynx | 23 | 12 | 7 | 3 | 2 | 29 | 16 |
| Laval Comets | 22 | 12 | 7 | 4 | 1 | 35 | 10 |
| Rochester Raging Rhinos | 15 | 12 | 5 | 7 | 0 | 21 | 28 |
| Hamilton Avalanche | 6 | 12 | 2 | 10 | 0 | 11 | 42 |
| Vermont Lady Voltage | 6 | 12 | 2 | 10 | 0 | 9 | 47 |
| Western Conference | Pts | GP | w | <u> </u> | Ţ | GF | GA |
| San Diego Sunwaves | 25 22 | 12 12 | 8 7 | 3 4 | 1 | 28 21 | 12 14 |
| Seattle Šounders | 22 | | | | | | |
| Vancouver Whitecaps Fort Collins Force | 13 | 12 12 | 6 4 | 3 7 | 3 1 | 24 18 | 17 31 |
| Mile High Edge | 11 | 12 | 3 | 7 | 2 | 16 | 26 |
| Real Colorado Cougars | 11 | 12 | 3 | 7 | 2 2 | 11 | 18 |
| i tear colorado cougars | | 12 | 5 | | 2 | | 10 |

2006 W-LEAGUE STANDINGS

| Central Conference | | | | | | | |
|--|--|--|---|---|--|---|---|
| Atlantic Division | Pts | GP | w | | т | GF | GA |
| Charlotte Lady Eagles | 30 | 14 | 10 | 4 | 0 | 32 | 14 |
| Richmond Kickers Destiny | 28 | 14 | 9 | 4 | ĭ | 31 | 13 |
| Cocoa Expos | 28 | 14 | 9 | 4 | 1 | 17 | 16 |
| Central Florida Krush | 23 | 14 | 7 | 5 | 2 | 25 | 21 |
| Atlanta Silverbacks | 19 | 14 | 6 | 7 | 1 | 23 | 17 |
| Hampton Roads Piranhas | 16 | 14 | 5 | 8 | 1 | 18 | 28 |
| Bradenton Athletics | 11 | 14 | 2 | 7 | 5 | 12 | 27 |
| Carolina Dynamo Women | 6 | 14 | 1 | 10 | 3 | 7 | 29 |
| Midwest Division | Pts | GP | W | <u> </u> | T | GF | GA |
| Michigan Hawks | 32 | 14 | 10 | 2 | 2 | 41 | 13 |
| Minnesota Lightning | 29 | 14 | 9 | 3 | 2 | 34 | 19 |
| Cleveland Internationals | 28 24 | 14 | 9 7 | 4 4 | 1 | 36 | 22 19 |
| Chicago Gaels | 24 18 | 14 14 | 5 | 4 6 | 3 3 | 29 33 | 33 |
| Cincinnati Ladyhawks London Gryphons | 13 | 14 | э 4 | 9 | 3 | 28 | 33 45 |
| Fort Wayne Fever | 11 | 14 | 3 | 9 | 2 | 16 | 37 |
| West Michigan Firewomen | 6 | 14 | 2 | 12 | õ | 9 | 38 |
| Eastern Conference | 0 | 14 | - | 12 | 0 | 0 | 00 |
| Northeast Division | Pts | GP | w | L | т | GF | GA |
| New Jersey Wildcats | 42 | 14 | 14 | 0 | ò | 61 | 3 |
| Western Mass Lady Pioneers | 31 | 14 | 10 | 3 | 1 | 43 | 10 |
| Boston Renegades | 29 | 14 | 9 | 3 | 2 2 | 52 | 16 |
| Long Island Lady Riders | 23 | 14 | 7 | 5 | 2 | 28 | 17 |
| Northern Virginia Majestics | 15 | 14 | 5 | 9 | 0 | 28 | 28 |
| New York Magic | 14 | 14 | 4 | 8 | 2 | 20 | 26 |
| South Jersey Banshees | 7 | 14 | 2 | 11 | 1 | 10 | 50 |
| New Hampshire Lady Phantoms | 2 | | | | | | |
| | | 14 | 0 | 12 | 2 | 4 | 96 |
| Northern Division | Pts | GP | Ŵ | L | Т | GF | ĠĂ |
| Ottawa Fury | Pts 31 | GP 12 | W 10 | L 1 | <u>T</u> | GF 38 | <u>GA</u> 7 |
| Ottawa Fury Toronto Lady Lynx | Pts 31 25 | GP 12 12 | 10 7 | L 1 1 | 1 4 | GF 38 37 | GA 7 4 |
| Ottawa Fury Toronto Lady Lynx Laval Comets | Pts 31 25 21 | GP 12 12 12 12 | 10 7 6 | L 1 1 3 | 1 4 3 | GF 38 37 30 | GA 7 4 13 |
| Ottawa Fury Toronto Lady Lynx Laval Comets Hamilton Avalanche | Pts 31 25 21 19 | GP 12 12 12 12 12 | 10 7 6 6 | L 1 3 5 | 1 4 3 1 | GF 38 37 30 20 | GA 7 4 13 25 |
| Ottawa Fury Toronto Lady Lynx Laval Comets Hamilton Avalanche Vermont Lady Voltage | Pts 31 25 21 19 13 | GP 12 12 12 12 | 10 7 6 | L 1 3 5 7 | T 1 4 3 1 1 | GF 38 37 30 20 12 | GA 7 4 13 |
| Ottawa Fury Toronto Lady Lynx Laval Comets Hamilton Avalanche Vermont Lady Voltage Rochester Raging Rhinos | 9ts 31 25 21 19 | GP 12 12 12 12 12 12 12 | W 10 7 6 6 4 | L 1 3 5 | 1 4 3 1 | GF 38 37 30 20 | GA 7 4 13 25 24 |
| Ottawa Fury Toronto Lady Lynx Laval Comets Hamilton Avalanche Vermont Lady Voltage Rochester Raging Rhinos Sudbury Canadians | Pts 31 25 21 19 13 12 0 | GP 12 12 12 12 12 12 12 12 12 12 | W 10 7 6 4 4 4 0 | L 1 3 5 7 8 12 | T 4 3 1 1 0 0 | GF 38 37 30 20 12 22 2 | GA 7 4 13 25 24 30 58 |
| Ottawa Fury Toronto Lady Lynx Laval Comets Hamilton Avalanche Vermont Lady Voltage Rochester Raging Rhinos Sudbury Canadians Western Conference | Pts 31 25 21 19 13 12 0 Pts | GP 12 12 12 12 12 12 12 12 12 12 12 6P | W 10 7 6 4 4 0 W | L 1 3 5 7 8 12 L | T 4 3 1 0 0 T | GF 38 37 30 20 12 22 2 2 GF | GA 7 4 13 25 24 30 |
| Ottawa Fury Toronto Lady Lynx Laval Comets Hamilton Avalanche Vermont Lady Voltage Rochester Raging Rhinos Sudbury Canadians | Pts 31 25 21 19 13 12 0 | GP 12 12 12 12 12 12 12 12 12 12 12 12 12 | W 10 7 6 4 4 0 W 11 5 | L 1 3 5 7 8 12 L 0 4 | T 4 3 1 1 0 0 T 1 3 | GF 38 37 30 20 12 22 2 2 GF 38 21 | GA 7 4 13 25 24 30 58 GA 7 18 |
| Ottawa Funy Toronto Lady Lynx Laval Comets Hamilton Avalanche Vermont Lady Voltage Rochester Raging Rhinos Sudbury Canadians Western Conference Vancouver Whitecaps Seattle Sounders Mile High Edge | Pts 31 25 21 19 13 12 0 Pts 34 18 14 | GP 12 12 12 12 12 12 12 12 12 12 12 12 12 | W 10 7 6 6 4 4 0 W 11 5 4 | L 1 3 5 7 8 12 L 0 4 6 | T 4 3 1 1 0 0 T 1 3 2 | GF 38 37 30 20 12 22 2 2 GF 38 21 22 | GA 7 4 13 25 24 30 58 GA 7 18 23 |
| Ottawa Funy Toronto Lady Upnx Laval Comets Hamilton Avalanche Vermont Lady Voltage Rochester Raging Rhinos Sudbury Canadians Western Conference Vancouver Whitecaps Seattle Sounders Mile High Edge Real Colorado Cougars | Pts 31 25 21 19 13 12 0 Pts 34 18 14 | GP 12 12 12 12 12 12 12 12 12 12 12 12 12 | W 10 7 6 6 4 4 0 W 11 5 4 3 | L 1 3 5 7 8 12 L 0 4 6 4 | T 4 3 1 1 0 0 T 1 3 2 5 | GF 38 37 30 20 12 22 2 GF 38 21 22 25 | GA 7 4 13 25 24 30 58 GA 7 18 23 27 |
| Ottawa Funy Toronto Lady Lynx Laval Comets Hamilton Avalanche Vermont Lady Voltage Rochester Raging Rhinos Sudbury Canadians Western Conference Vancouver Whitecaps Seattle Sounders Mile High Edge | Pts 31 25 21 19 13 12 0 Pts 34 18 14 | GP 12 12 12 12 12 12 12 12 12 12 12 12 12 | W 10 7 6 6 4 4 0 W 11 5 4 | L 1 3 5 7 8 12 L 0 4 6 | T 4 3 1 1 0 0 T 1 3 2 | GF 38 37 30 20 12 22 2 2 GF 38 21 22 | GA 7 4 13 25 24 30 58 GA 7 18 23 |

2007 W-LEAGUE PLAYOFFS

Central Conference Conference Playoffs Semifinals - July 27 (Minnesota) Michigan 0 :: 4 Atlanta Richmond 2 :: OT :: 4 Minnesota Final - July 28 Atlanta 5 :: 2 Minnesota

Eastern Conference Divisional Playoffs Northern Division - July 25 Laval 1 :: 3 Toronto Northeast Division - July 25 Northern Virginia 1 :: 3 Jersey Conference Playoffs Semifinals - July 28 (Ottawa) Toronto 1 :: 6 Washington Jersey 0 :: 4 Ottawa Final - July 29 Washington 1 :: 0 Ottawa

Western Conference

Final - July 30 (San Diego) Seattle 2 :: 1 San Diego

W-League Semifinals August 3 - Rochester, NY Seattle 1 :: 4 Atlanta Rochester 0 :: 3 Washington Third Place August 5 Rochester 1 :: 2 Seattle W-League Championship August 5 - Rochester, NY Atlanta 1 :: 3 Washington

2006 W-LEAGUE PLAYOFFS

Central Conference Conference Playoffs Semifinals - July 28 (Charlotte) Richmond 2 :: 0 Michigan Minnesota (4) 1 :: PK :: 1 (5) Charlotte Final - July 31 Richmond 0 :: 1 Charlotte Eastern Conference **Divisional Playoffs** Northern Division - July 26 Toronto 2 :: 3 Ottawa Northeast Division - July 26 Long Island 1 :: 0 Boston Northern Virginia 0 :: 1 Long Island Conference Playoffs Semifinals - July 29 (New Jersey) Western Mass 0 :: 3 Ottawa Long Island 2 :: OT :: 3 New Jersey Final - July 30 Ottawa 3 :: 2 New Jersev Western Conference Final - July 30 (Seattle) Mile High 0 :: 1 Seattle W-League Semifinals August 4 - Vancouver, BC Charlotte 1 :: 2 Ottawa Seattle 0 :: 5 Vancouver Third Place August 6 Seattle 1 :: 0 Charlotte W-League Championship August 6 Ottawa 0 :: 3 Vancouver VAN: Sinclair (Milbrett) 33 VAN: Franko 45 VAN: Andrews (Franko) 74

WLeagueSoccer.com

2005 W-LEAGUE STANDINGS

| Central Conference | | | | | | | |
|--|----------|----------|--------|--------|--------|----------|----------|
| Atlantic Division | Pts | GP | w | L | т | GF | GA |
| Charlotte Lady Eagles | 34 | 14 | 11 | 2 | 1 | 37 | 11 |
| Central Florida Krush | 33 | 14 | 11 | 3 | 0 | 32 | 13 |
| Atlanta Silverbacks | 25 | 14 | 8 | 5 | 1 | 30 | 20 |
| Richmond Kickers Destiny | 18 | 14 | 6 | 8 | 0 | 20 | 23 |
| Hampton Roads Piranhas | 18 | 14 | 5 | 6 | 3 | 28 | 29 |
| Northern Virginia Majestics | 15 | 14 | 5 | 9 | 0 | 22 | 33 |
| Bradenton Athletics | 15 | 14 | 4 | 7 | 3 | 12 | 25 |
| Carolina Dynamo | _5 | 14 | 1 | 11 | 2 | 10 | 37 |
| Midwest Division | Pts | GP | W | Ļ | T | GF | GA |
| Detroit Jaguars | 33 | 14 | 11 | 3 | 0 | 38 | 13 |
| Cleveland Internationals | 27 | 14 | 9 | 5 | 0 | 36 | 20 |
| London Gryphons | 26 | 14 | 8 | 4 | 2 | 31 | 18 |
| Cincinnati Ladyhawks | 19 | 14 | 6 | 7 | 1 | 33 | 40 |
| Fort Wayne Fever | 15 14 | 14 14 | 5 4 | 9 8 | 0 2 | 24 27 | 36 38 |
| Chicago Gaels | | 14 | 4 | | 2 | | |
| West Michigan Firewomen | 10 | 14 | 3 | 10 | 1 | 21 | 45 |
| Eastern Conference | _ | | | | _ | | |
| Northeast Division | Pts | GP | W | Ļ | Ţ | GF | GA |
| New Jersey Wildcats | 39 | 14 | 13 | 1 | 0 | 57 | 2 |
| Boston Renegades | 27 24 | 14 14 | 9 8 | 5 6 | 0 | 43 24 | 23 14 |
| Long Island Lady Riders | 24 | 14 | 7 | 6 | 1 | 17 | 14 |
| Western Mass Lady Pioneers New York Magic | 16 | 14 | 5 | 8 | 1 | 19 | 26 |
| New Hampshire Lady Phantoms (-3) | 6 | 14 | 3 | 11 | ò | 14 | 56 |
| South Jersey Banshees | 3 | 14 | 1 | 13 | Ő | 6 | 57 |
| Northern Division | Pts | ĠP | ŵ | L | Ť | ĞF | GA |
| Ottawa Fury Women | 39 | 14 | 13 | 1 | 0 | 64 | 7 |
| Toronto Lady Lynx | 33 | 14 | 11 | 3 | ŏ | 44 | 16 |
| Vermont Lady Voltage | 21 | 14 | 7 | 7 | õ | 21 | 21 |
| Sudbury Canadians | 9 | 14 | 3 | 11 | õ | 15 | 50 |
| Rochester Ravens | 9 | 14 | 3 | 11 | 0 | 14 | 50 |
| Western Conference | Pts | GP | w | L | т | GF | GA |
| Vancouver Whitecaps | 39 | 14 | 13 | 1 | 0 | 47 | 4 |
| Arizona Heatwave | 31 | 14 | 10 | 3 | 1 | 40 | 17 |
| Mile High Mustangs | 30 | 14 | 10 | 4 | 0 | 40 | 20 |
| Denver Lady Cougars | 22 | 14 | 7 | 6 | 1 | 26 | 24 |
| Seattle Sounders | 16 | 14 | 5 | 8 | 1 | 25 | 27 |
| Fort Collins Force | 7 | 14 | 2 | 11 | 1 | 13 | 44 |
| San Diego Gauchos | 0 | 14 | 0 | 14 | 0 | 4 | 59 |
| | | | | | | | |

2004 W-LEAGUE STANDINGS

| Central | Conf | ere | nc |
|---------|------|-----|----|
| | | | |

| Central Conference | | | | | | | | |
|--------------------------------|-----|----|----|----------|----------|----|----|--|
| Atlantic Division | Pts | GP | w | L | Т | GF | GA | |
| Hampton Roads Piranhas | 37 | 14 | 12 | 1 | 1 | 30 | 8 | |
| Charlotte Lady Eagles | 34 | 14 | 11 | 2 | 1 | 45 | 16 | |
| Asheville Splash | 24 | 14 | 7 | 4 | 3 | 32 | 13 | |
| Richmond Kickers Destiny | 17 | 14 | 5 | 7 | 2 | 32 | 29 | |
| Carolina Dynamo Women | 16 | 14 | 5 | 8 | 1 | 24 | 35 | |
| Northern Virginia Majestics | 7 | 14 | 2 | 11 | 1 | 17 | 44 | |
| Bradenton Athletics | 7 | 14 | 2 | 11 | 1 | 18 | 53 | |
| Midwest Division | Pts | GP | w | L | Т | GF | GA | |
| Chicago Cobras | 37 | 13 | 12 | 0 | 1 | 42 | 12 | |
| Fort Wayne Fever Women | 31 | 13 | 10 | 2 | 1 | 48 | 16 | |
| Detroit Jaguars | 24 | 13 | 8 | 5 | 0 | 33 | 18 | |
| Cleveland Internationals Women | 21 | 13 | 7 | 6 | 0 | 27 | 16 | |
| Cincinnati Ladyhawks | 12 | 13 | 4 | 9 | 0 | 14 | 28 | |
| Windy City Bluez | 12 | 13 | 4 | 9 | 0 | 21 | 39 | |
| West Michigan Edge Women | 3 | 13 | 1 | 12 | 0 | 6 | 36 | |
| London Gryphons | 3 | 3 | 1 | 2 | 0 | 4 | 16 | |
| St Louis Archers | 0 | 2 | 0 | 2 | 0 | 1 | 15 | |
| Eastern Conference | | | | | | | | |
| New England Division | Pts | GP | w | L | т | GF | GA | |
| Boston Renegades | 30 | 14 | 10 | 4 | 0 | 56 | 28 | |
| Western Mass Lady Pioneers | 21 | 14 | 7 | 7 | 0 | 30 | 23 | |
| New Hampshire Lady Phantoms | 9 | 14 | 3 | 11 | 0 | 13 | 40 | |
| Rhode Island Lady Stingrays | 6 | 14 | 2 | 12 | 0 | 10 | 68 | |
| North Central Division | Pts | GP | W | L | Т | GF | GA | |
| Ottawa Fury | 39 | 14 | 13 | 1 | 0 | 68 | 7 | |
| Montreal Xtreme | 33 | 14 | 11 | 3 | 0 | 57 | 19 | |
| Rochester Ravens | 24 | 14 | 8 | 6 | 0 | 33 | 26 | |
| Toronto Inferno | 9 | 14 | 3 | 11 | 0 | 18 | 38 | |
| Sudbury Canadians | 3 | 14 | 1 | 13 | 0 | 15 | 77 | |
| Northeast Division | Pts | GP | w | <u> </u> | <u>T</u> | GF | GA | |
| New Jersey Wildcats | 42 | 14 | 14 | 0 | 0 | 76 | 5 | |
| Long Island Lady Riders | 33 | 14 | 11 | 3 | 0 | 48 | 29 | |
| New Jersey Lady Stallions | 30 | 14 | 10 | 4 | 0 | 44 | 22 | |
| New York Magic | 9 | 14 | 3 | 11 | 0 | 13 | 47 | |
| South Jersey Banshees | 6 | 14 | 2 | 12 | 0 | 13 | 65 | |
| Western Conference | Pts | GP | W | L | T | GF | GA | |
| Vancouver Whitecaps Women | 40 | 14 | 13 | 0 | 1 | 57 | 11 | |
| Seattle Sounders Women | 34 | 14 | 11 | 2 | 1 | 44 | 12 | |
| Edmonton Aviators Women | 23 | 14 | 7 | 5 | 2 | 21 | 16 | |
| Denver Lady Cougars | 19 | 14 | 6 | 7 | 1 | 24 | 25 | |
| Arizona Heatwave | 19 | 14 | 6 | 7 | 1 | 25 | 36 | |
| Mile High Mustangs | 15 | 14 | 4 | 7 | 3 | 18 | 34 | |
| Calgary Wildfire | 6 | 14 | 2 | 12 | 0 | 13 | 41 | |
| Fort Collins Force | 6 | 14 | 1 | 10 | 3 | 18 | 45 | |

2005 W-LEAGUE PLAYOFFS

Central Conference Conference Playoffs Semifinals - July 30 (Cincinnati) Central Florida 3 :: 2 Detroit Cleveland 2 :: 6 Charlotte Final - July 31 Central Florida 1 :: 0 Charlotte Eastern Conference Divisional Playoffs Northern Division - July 27 Vermont 0 ::: 6 Toronto Northeast Division - July 27 Western Mass 1 :: 3 Long Island New York 0 :: 4 Boston Conference Playoffs Semifinals - July 30 (Ottawa) Boston 1 :: 2 Toronto Long Island 1 :: 5 Ottawa Final - July 31 Toronto 0 :: 2 Ottawa

Western Conference Final - July 30 (Vancouver) Arizona 0 :: 4 Vancouver

W-League Semifinals August 5 - Trenton, New Jersey

Vancouver 1 :: 2 New Jersey Central Florida 1 :: 2 Ottawa Third Place

August 7

Central Florida 1 :: 3 Vancouver W-League Championship

August 7 Ottawa 0 :: 3 New Jersey NJ: Unitt (Welsh) 13 NJ: White (penalty) 62 NJ: O'Reilly (White) 70

2004 W-LEAGUE PLAYOFF5

Central Conference **Division Finals** Charlotte 2 :: 0 Hampton Roads Fort Wayne 2 :: 3 Chicago Conference Final Charlotte 1 :: OT :: 2 Chicago Eastern Conference **Division Finals** Rochester 0 :: 3 Montreal New Jersey LS 0 :: OT :: 1 Long Island Western Mass 0 :: OT :: 1 Boston Conference Semifinals Montreal 5 :: OT :: 4 Long Island Boston 0 :: 2 New Jersey W Conference Final Montreal 5 :: 6 New Jersey W Western Conference Conference Final Seattle 0 :: 1 Vancouver Championship Tournament @ Ottawa, Ontario August 7-8 Semifianals Chicago 1 :: 2 Vancouver Ottawa 1 :: 2 New Jersey W Third Place Chicago 0 :: 1 Ottawa W-League Championship Vancouver (4) 0 :: PK :: 0 (2) New Jersey W

2003 W-LEAGUE STANDINGS

| Central Conference | | | | | | | |
|------------------------------------|-----|----|----|----|---|----|----|
| Atlantic Division | Pts | GP | w | L | Т | GF | GA |
| Hampton Roads Piranhas | 36 | 12 | 12 | 0 | 0 | 33 | 5 |
| Charlotte Lady Eagles | 27 | 12 | 9 | 3 | 0 | 35 | 11 |
| Northern Virginia Majestics | 15 | 12 | 5 | 7 | 0 | 16 | 21 |
| Asheville Splash | 9 | 12 | 3 | 9 | 0 | 14 | 24 |
| Greensboro Twisters | 6 | 12 | 2 | 10 | 0 | 8 | 34 |
| Midwest Division | Pts | GP | w | L | Т | GF | GA |
| Chicago Cobras | 31 | 12 | 10 | 1 | 1 | 33 | 8 |
| Northern Kentucky TC Stars | 17 | 12 | 5 | 5 | 2 | 16 | 21 |
| Columbus Lady Shooting Stars | 15 | 12 | 4 | 5 | 3 | 11 | 15 |
| Cincinnati Ladyhawks | 13 | 12 | 4 | 7 | 1 | 12 | 17 |
| Windy City Bluez | 10 | 12 | 3 | 8 | 1 | 18 | 29 |
| Eastern Conference | | | | | | | |
| Northeast Division | Pts | GP | w | L | Т | GF | GA |
| New Jersey Lady Stallions | 33 | 14 | 11 | 3 | 0 | 36 | 11 |
| Long Island Lady Riders | 27 | 14 | 9 | 5 | 0 | 35 | 21 |
| New Jersey Wildcats | 21 | 14 | 7 | 7 | 0 | 29 | 20 |
| New York Magic | 21 | 14 | 7 | 7 | 0 | 33 | 25 |
| South Jersey Banshees [^] | 0 | 14 | 1 | 13 | 0 | 8 | 48 |
| Northern Division | Pts | GP | w | L | Т | GF | GA |
| Boston Renegades | 40 | 14 | 13 | 0 | 1 | 60 | 5 |
| Ottawa Fury | 34 | 14 | 11 | 2 | 1 | 61 | 9 |
| Toronto Inferno | 19 | 14 | 6 | 7 | 1 | 32 | 31 |
| New Hampshire Lady Phantoms | 9 | 14 | 3 | 11 | 0 | 21 | 53 |
| Rochester Ravens | 1 | 14 | 0 | 13 | 1 | 4 | 96 |
| Western Conference | Pts | GP | w | L | Т | GF | GA |
| Vancouver Whitecaps Women | 31 | 12 | 10 | 1 | 1 | 51 | 10 |
| Seattle Sounders Women | 25 | 12 | 8 | 3 | 1 | 35 | 8 |
| Denver Lady Cougars | 20 | 12 | 6 | 4 | 2 | 36 | 24 |
| Arizona Heatwave | 18 | 12 | 6 | 6 | 0 | 21 | 24 |
| Fort Collins Force | 10 | 12 | 3 | 8 | 1 | 16 | 39 |
| Mile High Mustangs | 1 | 12 | 0 | 11 | 1 | 5 | 62 |
| | | | | | | | |

Note: ^ denotes forfeited match and three point deduction

2002 W-LEAGUE STANDINGS

| Central Conference | | _ | | | | _ | | | | |
|-----------------------------|-----|------|----|----------|----------|--------|----|-----|-----|--------|
| Atlantic Division | Pts | Pt% | GP | <u>W</u> | <u>L</u> | T | GF | GA | GD | BP |
| Charlotte Lady Eagles | 56 | 0.80 | 14 | 12 | 2 | 0 | 42 | 15 | 27 | 8 |
| Northern Virginia Majestics | 43 | 0.61 | 14 | 9 | 5 | 0 | 32 | 24 | 8 | 7 |
| Hampton Roads Piranhas | 42 | 0.60 | 14 | 8 | 5 | 1 | 36 | 21 | 15 | 9 |
| Jacksonville Jade | 34 | 0.49 | 14 | 7 | 6 | 1 | 40 | 38 | 2 | 5 |
| Greensboro Twisters | 23 | 0.33 | 14 | 5 | 7 9 | 2 | 14 | 18 | -4 | 1 |
| Asheville Splash | 15 | 0.21 | 14 | 3 | | 2 | 11 | 27 | -16 | 1 |
| Tampa Bay Extreme | 13 | 0.19 | 14 | 2 | 10 | | 14 | 41 | -27 | 3 |
| Midwest Division | Pts | Pt% | GP | W | Ļ | T | GF | GA | GD | BP |
| Kansas City Mystics | 52 | 0.80 | 13 | 11 | 2 | 0 | 45 | 16 | 29 | 8 |
| Memphis Mercury | 50 | 0.77 | 13 | 10 | 2 | 1 | 41 | 20 | 21 | 9 |
| Chicago Cobras | 42 | 0.65 | 13 | 9 7 | 3 6 | 1 0 | 32 | 18 | 14 | 5 3 |
| Windy City Bluez | 31 | 0.48 | 13 | | | | 26 | 25 | 1 | |
| Cincinnati Ladyhawks | 19 | 0.29 | 13 | 4 | 9 | 0 | 21 | 31 | -10 | 3 |
| Northern Kentucky TC Stars | 8 | 0.12 | 13 | 2 | 11 | 0 | 9 | 26 | -17 | 0 |
| Kentucky Fillies | 0 | 0.00 | 4 | 0 | 4 | 0 | 0 | 18 | -18 | 0 |
| Eastern Conference | | | | | | | | | | |
| Northeast Division | Pts | Pt% | GP | w | L | Т | GF | GA | GD | BP |
| Long Island Lady Riders | 48 | 0.69 | 14 | 11 | 3 | 0 | 35 | 13 | 22 | 4 |
| New York Magic | 45 | 0.64 | 14 | 9 | 3 | 2 | 44 | 21 | 23 | 7 |
| Maryland Pride | 38 | 0.54 | 14 | 7 | 5 | 2 | 48 | 30 | 18 | 8 |
| New Jersey Wildcats | 33 | 0.47 | 14 | 7 | 6 | 1 | 29 | 21 | 8 | 4 |
| New Jersey Lady Stallions | 26 | 0.37 | 14 | 5 | 8 | 1 | 33 | 28 | 5 | 5 |
| South Jersey Banshees | 13 | 0.19 | 14 | 3 | 11 | 0 | 21 | 39 | -18 | 1 |
| Rochester Ravens | 1 | 0.01 | 14 | 0 | 14 | 0 | 8 | 101 | -93 | 1 |
| Northern Division | Pts | Pt% | GP | w | L | Т | GF | GA | GD | BP |
| Boston Renegades | 55 | 0.92 | 12 | 11 | 1 | 0 | 55 | 13 | 42 | 11 |
| Toronto Inferno | 33 | 0.55 | 12 | 7 | 4 | 1 | 26 | 12 | 14 | 4 |
| New Hampshire Lady Phantoms | 28 | 0.47 | 12 | 6 | 6 | 0 | 23 | 29 | -6 | 4 |
| Ottawa Fury | 26 | 0.43 | 12 | 5 | 5 | 2 | 32 | 15 | 17 | 4 |
| Rhode Island Rays | 0 | 0.00 | 11 | 0 | 11 | 0 | 7 | 51 | -44 | 0 |
| Western Conference | Pts | Pt% | GP | w | L | Т | GF | GA | GD | BP |
| Vancouver Breakers | 49 | 0.82 | 12 | 11 | 1 | 0 | 35 | 11 | 24 | 5 |
| Denver Lady Cougars | 46 | 0.77 | 12 | 10 | 2 | 0 | 32 | 14 | 18 | 6 |
| Arizona Heatwave | 37 | 0.62 | 12 | 8 | 4 | 0 | 30 | 19 | 11 | 5 |
| Seattle Sounders Select | 33 | 0.55 | 12 | 7 | 5 | 0 | 27 | 16 | 11 | 5 |
| Mile High Mustangs | 15 | 0.25 | 12 | 3 | 8 | 1 | 16 | 30 | -14 | 2 |
| Oklahoma Outrage | 16 | 0.27 | 12 | 3 | 8 | 1 | 20 | 33 | -13 | 3 |
| Fort Collins Force | 9 | 0.15 | 12 | 2 | 10 | 0 | 14 | 33 | -19 | 1 |
| Albuquerque Crush | 6 | 0.10 | 12 | 1 | 11 | 0 | 11 | 44 | -33 | 2 |

2003 W-LEAGUE PLAYOFFS

Central Conference **Division Finals** Northern Kentucky 1 :: 9 Chicago Northern Virginia 1 :: 4 Charlotte Conference Final Charlotte 1 :: 3 Chicago Eastern Conference **Division Finals** Ottawa 3 :: 2 Boston Long Island 1 :: 3 New Jersey Conference Final New Jersey 2 :: 4 Ottawa Western Conference Conference Final Seattle (3) 2 : PK : 2 (1) Vancouver Championship Tournament @ Virginia Beach, VA August 8 & 10 Semifinals Ottawa 0 :: 3 Chicago Seattle 1 :: 4 Hampton Roads Third Place Seattle 4 :: 1 Ottawa Championship Chicago 0 : OT : 1 Hampton Roads

2002 W-LEAGUE PLAYOFFS

First Round Chicago 2 @ Memphis 4 Hampton Roads 3 @ Northern Virginia 2 Conference Semifinals @ Kansas City Memphis 2, Charlotte 4 Hampton Roads 6, Kansas City 0 Conference Final @ Kansas City Hampton Roads 1, Charlotte 2 (OT) Eastern Conference Conference Semifinals Toronto 0 @ Boston 8 New York 1 @ Long Island 3 Conference Final Long Island 2 @ Boston 4 Western Conference First Round @ Denver Seattle 5, Arizona 1 Conference Final @ Denver Seattle 1, Denver 2 (OT) Semifinals @ Vancouver Denver 1, Boston 2 Charlotte 1 (5), Vancouver 1 (4) (PK) Third Place @ Vancouver Denver 0, Vancouver 2 Championship @ Vancouver Saturday, August 9, 2002 Charlotte 0, Boston 3

W-LEAGUE HISTORY

2001 W-1 STANDINGS

| Eastern Conference | GP | w | | т | GF | GA | вр | Pts |
|-------------------------------|----|----|----|---|----|----|----|-----|
| Maryland Pride | 14 | 13 | 0 | 1 | 32 | 11 | 6 | 59 |
| Hampton Roads Piranhas | 14 | 10 | 2 | 2 | 38 | 9 | 7 | 49 |
| Tampa Bay Extreme | 14 | 5 | 7 | 2 | 22 | 22 | 3 | 25 |
| New Jersey Lady Stallions | 14 | 5 | 9 | 0 | 19 | 26 | 3 | 23 |
| Jacksonville Jade | 14 | 5 | 8 | 1 | 19 | 30 | 2 | 23 |
| Northern Conference | GP | w | L | Т | GF | GA | BP | Pt |
| Long Island Lady Riders | 14 | 11 | 2 | 1 | 36 | 11 | 6 | 51 |
| Toronto Inferno | 14 | 9 | 3 | 2 | 40 | 18 | 9 | 47 |
| Boston Renegades | 14 | 9 | 2 | 3 | 40 | 9 | 5 | 44 |
| Springfield Sirens | 14 | 9 | 3 | 2 | 33 | 14 | 5 | 43 |
| Ottawa Fury | 14 | 5 | 6 | 3 | 22 | 17 | 3 | 26 |
| Laval Dynamites | 14 | 3 | 10 | 1 | 22 | 32 | 5 | 18 |
| New York Magic | 14 | 2 | 10 | 2 | 21 | 36 | 3 | 13 |
| Rochester Ravens | 14 | 0 | 14 | 0 | 1 | 85 | 0 | 0 |
| Western Conference | GP | W | | Т | GF | GA | BP | Pt |
| Vancouver Breakers | 14 | 12 | 1 | 1 | 39 | 9 | 7 | 56 |
| Texas Odyssey | 14 | 7 | 6 | 1 | 34 | 21 | 5 | 34 |
| Seattle Sounders Select Women | 14 | 7 | 3 | 4 | 19 | 15 | 2 | 34 |
| Fort Collins Force | 14 | 6 | 7 | 1 | 20 | 25 | 3 | 28 |
| Mile High Mustangs | 14 | 5 | 6 | 3 | 23 | 22 | 4 | 27 |
| Arizona Heatwave | 14 | 5 | 9 | 0 | 18 | 30 | 3 | 23 |

2001 W-2 STANDINGS

| Central Conference [^] | GP | w | L | Т | GF | GA | BP | Pts |
|--|---------|-----------|-----------|---------|----------|-----------|---------|-----|
| Chicago Cobras | 11 | 9 | 2 | 0 | 29 | 6 | 6 | 42 |
| Cincinnati Ladyhawks | 12 | 8 | 3 | 1 | 35 | 20 | 6 | 39 |
| Kentucky Fillies | 12 | 7 | 4 | 1 | 22 | 21 | 3 | 32 |
| Indiana Blaze | 12 | 4 | 7 | 1 | 14 | 17 | 1 | 18 |
| Cleveland Eclipse | 11 | 3 | 7 | 1 | 14 | 23 | 1 | 14 |
| Windy City Bluez | 12 | 0 | 10 | 2 | 10 | 37 | 0 | 2 |
| Eastern Conference [^] | GP | w | L | Т | GF | GA | BP | Pt |
| Charlotte Lady Eagles | 12 | 11 | 1 | 0 | 50 | 9 | 11 | 55 |
| South Jersey Banshees | 12 | 7 | 4 | 1 | 23 | 15 | 5 | 34 |
| New Hampshire Lady Phantoms | 11 | 5 | 6 | 0 | 23 | 35 | 5 | 25 |
| Northern Virginia Majestics | 12 | 4 | 7 | 1 | 23 | 21 | 4 | 21 |
| Piedmont Spark | 12 | 4 | 8 | 0 | 19 | 35 | 1 | 17 |
| Rhode Island Rays | 9 | 2 | 7 | 0 | 13 | 29 | 2 | 10 |
| New Jersey Wildcats | 10 | 2 | 8 | 0 | 10 | 41 | 0 | 8 |
| Western Conference | GP | w | L | Т | GF | GA | BP | Pt |
| Memphis Mercury | 12 | 11 | 1 | 0 | 54 | 12 | 10 | 54 |
| Kansas City Mystics | 12 | 7 | 4 | 1 | 27 | 23 | 5 | 34 |
| Oklahoma Outrage | 12 | 6 | 5 | 1 | 36 | 29 | 4 | 29 |
| Denver Lady Cougars | 12 | 5 | 6 | 1 | 29 | 22 | 2 | 23 |
| Houston Tornados | 12 | 0 | 12 | 0 | 1 | 74 | 0 | 0 |
| ^ - Denotes standings based on point per | centage | e (point: | s divideo | d by po | ints pos | sible) fo | r unequ | al |

^ - Denotes standings based on point percentage (points divided by points possible) for unequal games

2000 W-1 STANDINGS

| Northern Conference | GP | w | L | т | GF | GA | BP | Pts |
|---|---|--------------------------------|-------------------------------|------------------------------|---|---------------------------------------|--------------------------------|---|
| Toronto Inferno | 14 | 8 | 5 | 1 | 24 | 28 | 2 | 35 |
| Laval Dynamites | 14 | 7 | 6 | 1 | 29 | 18 | 6 | 35 |
| Ottawa Fury | 14 | 6 | 5 | 3 | 21 | 15 | 2 | 29 |
| Rochester Ravens | 14 | 2 | 12 | 0 | 19 | 40 | 3 | 11 |
| Northeastern Conference | GP | w | L | Т | GF | GA | BP | Pt |
| Boston Renegades | 14 | 11 | 2 | 1 | 43 | 11 | 7 | 52 |
| Long Island Lady Riders | 14 | 10 | 3 | 1 | 40 | 14 | 7 | 48 |
| Maryland Pride | 14 | 9 | 4 | 1 | 32 | 19 | 6 | 43 |
| New Jersey Lady Stallions | 14 | 4 | 9 | 1 | 20 | 29 | 3 | 20 |
| | | | | | | | | |
| Southern Conference | GP | w | L | T | GF | GA | BP | Pt_ |
| Raleigh Wings | GP 14 | W 12 | L0 | <u>T</u> 2 | GF 50 | GA 7 | 8 8 | <u>Pt</u> 58 |
| Raleigh Wings Tampa Bay Extreme | | | 0 6 | 2 1 | | | | |
| Raleigh Wings | 14 | 12 7 7 | | | 50 | 7 | 8 | 58 |
| Raleigh Wings Tampa Bay Extreme | 14 14 | 12 7 | 6 | 1 | 50 30 | 7 20 | 8 6 | 58 35 |
| Raleigh Wings Tampa Bay Extreme Hampton Roads Piranhas | 14 14 14 | 12 7 7 | 6 6 | 1 | 50 30 32 | 7 20 21 | 8 6 6 | 58 35 35 |
| Raleigh Wings Tampa Bay Extreme Hampton Roads Piranhas Jacksonville Jade Western Conference | 14 14 14 14 | 12 7 7 3 | 6 6 | 1 1 0 | 50 30 32 11 | 7 20 21 47 | 8 6 1 | 58 35 35 13 |
| Raleigh Wings Tampa Bay Extreme Hampton Roads Piranhas Jacksonville Jade | 14 14 14 14 GP | 12 7 7 3 W | 6 6 11 L | 1 1 0 T | 50 30 32 11 GF | 7 20 21 47 GA | 8 6 1 BP | 58 35 35 13 Pt |
| Raleigh Wings Tampa Bay Extreme Hampton Roads Piranhas Jacksonville Jade Western Conference Chicago Cobras | 14 14 14 14 GP 14 | 12 7 3 W 14 | 6 6 11 L 0 | 1 1 0 T 0 | 50 30 32 11 GF 51 | 7 20 21 47 GA 2 | 8 6 1 BP 10 | 58 35 35 13 Pt 66 |

2001 W-1 PLAYOFFS

Northern Conference Semifinals Boston 4 @ Toronto 1 Springfield 1 @ Long Island 2 Final Boston 3 @ Long Island 1 Eastern Conference Final Tampa Bay 0 @ Maryland 2 Western Conference Final Texas 0 @ Vancouver 3 Semifinals Boston 3, Maryland 0 Vancouver 1, Hampton Roads 0 Final Boston 5, Vancouver 1

2001 W-2 PLAYOFFS

Central Conference Cincinnati 0 @ Chicago 3 Western Conference Oklahoma 8 @ Kansas City 5 Eastern Conference South Jersey 0 @ Charlotte 4 Semifinals Memphis 3, Chicago 2 Charlotte 3, Oklahoma 1 Final Charlotte 3, Memphis 1

2000 W-1 PLAYOFFS

Semifinals @ Raleigh, North Carolina Friday, August 11, 2000 Toronto 1 vs. Chicago 3 Boston 0 vs. Raleigh 3 Third Place @ Raleigh, North Carolina Sunday, August 13, 2000 Toronto 1 vs. Boston 6

Championship

@ Raleigh, North Carolina Sunday, August 13, 2000 Raleigh 1 (2) vs. Chicago 1 (4) (PK)

EAGUE HISTORY

2000 W-2 STANDINGS

| Atlantic Conference | GP | w | L | т | GF | GA | BP | Pts |
|---|---|---|--|--|---|---|---|--|
| Charlotte Lady Eagles | 12 | 8 | 3 | 1 | 24 | 20 | 4 | 37 |
| Atlanta Classics | 12 | 7 | 4 | 1 | 20 | 21 | 3 | 32 |
| Northern Virginia Majestics | 12 | 5 | 5 | 2 | 30 | 18 | 5 | 27 |
| Piedmont Spark | 12 | 2 | 10 | 0 | 25 | 38 | 3 | 11 |
| Delaware Genies | 12 | 2 | 10 | 0 | 7 | 46 | 1 | 9 |
| Central Conference | GP | w | L | Т | GF | GA | BP | Pts |
| Indiana Blaze | 12 | 9 | 2 | 1 | 34 | 20 | 6 | 43 |
| Cincinnati Ladyhawks | 12 | 6 | 4 | 2 | 35 | 21 | 6 | 32 |
| Cleveland Eclipse | 12 | 4 | 7 | 1 | 26 | 28 | 4 | 21 |
| Kentucky Fillies | 12 | 3 | 7 | 2 | 21 | 30 | 3 | 17 |
| Rockford Dactyls | 12 | 2 | 10 | 0 | 12 | 61 | 3 | 11 |
| | | | | | | | | |
| Northern Conference | GP | w | L | Т | GF | GA | BP | Pts |
| Springfield Sirens | 12 | 11 | L 1 | T | GF 35 | GA 19 | BP 6 | 50 |
| Springfield Sirens New Brunswick Power | 12 12 | 11 6 | 5 | | 35 29 | 19 19 | 6 6 | 50 31 |
| Springfield Sirens | 12 12 12 | 11 6 6 | 5 5 | Ö | 35 29 27 | 19 19 20 | 6 | 50 31 29 |
| Springfield Sirens New Brunswick Power | 12 12 12 12 | 11 6 6 5 | 5 5 7 | 0 1 | 35 29 27 23 | 19 19 20 37 | 6 6 | 50 31 29 24 |
| Springfield Sirens New Brunswick Power New York Magic | 12 12 12 12 12 | 11 6 6 5 4 | 5 5 7 8 | 0 1 1 | 35 29 27 23 22 | 19 19 20 | 6 6 4 4 | 50 31 29 24 20 |
| Springfield Sirens New Brunswick Power New York Magic New Hampshire Lady Phantoms | 12 12 12 12 12 12 12 | 11 6 5 4 2 | 5 5 7 8 10 | 0 1 1 0 0 0 | 35 29 27 23 22 15 | 19 19 20 37 39 44 | 6 6 4 4 3 | 50 31 29 24 20 11 |
| Springfield Sirens New Brunswick Power New York Magic New Hampshire Lady Phantoms Rhode Island Rays New Jersey Wildcats | 12 12 12 12 12 12 12 GP | 11 6 5 4 2 W | 5 5 7 8 10 L | 0 1 1 0 0 0 T | 35 29 27 23 22 15 GF | 19 19 20 37 39 44 GA | 6 4 4 3 BP | 50 31 29 24 20 11 Pts |
| Springfield Sirens New Brunswick Power New York Magic New Hampshire Lady Phantoms Rhode Island Rays New Jersey Wildcats Oklahoma Outrage | 12 12 12 12 12 12 12 GP 12 | 11 6 5 4 2 W 7 | 5 5 7 8 10 L 4 | 0 1 1 0 0 0 T | 35 29 27 23 22 15 GF 29 | 19 19 20 37 39 44 GA 24 | 6 6 4 4 3 BP 5 | 50 31 29 24 20 11 Pts 34 |
| Springfield Sirens New Brunswick Power New York Magic New Hampshire Lady Phantoms Rhode Island Rays New Jersey Wildcats Oklahoma Outrage Colorado Gold | 12 12 12 12 12 12 12 GP 12 12 | 11 6 5 4 2 W 7 7 | 5 5 7 8 10 L 4 4 | 0 1 1 0 0 0 T 1 1 | 35 29 27 23 22 15 GF 33 | 19 19 20 37 39 44 GA 24 18 | 6 6 4 4 3 BP 5 4 | 50 31 29 24 20 11 Pts 34 33 |
| Springfield Sirens New Brunswick Power New York Magic New Hampshire Lady Phantoms Rhode Island Rays New Jersey Wildcats Oklahoma Outrage Colorado Gold Houston Tornados | 12 12 12 12 12 12 12 GP 12 12 12 | 11 6 5 4 2 W 7 7 3 | 5 5 7 8 10 L 9 | 0 1 0 0 0 T 1 1 0 | 35 29 27 23 22 15 GF 29 33 13 | 19 19 20 37 39 44 GA 24 18 54 | 6 6 4 4 3 BP 5 4 0 | 50 31 29 24 20 11 Pts 34 33 12 |
| Springfield Sirens New Brunswick Power New York Magic New Hampshire Lady Phantoms Rhode Island Rays New Jersey Wildcats Oklahoma Outrage Colorado Gold | 12 12 12 12 12 12 12 GP 12 12 | 11 6 5 4 2 W 7 7 | 5 5 7 8 10 L 4 4 | 0 1 1 0 0 0 T 1 1 | 35 29 27 23 22 15 GF 33 | 19 19 20 37 39 44 GA 24 18 | 6 6 4 4 3 BP 5 4 | 50 31 29 24 20 11 Pts 34 33 |

2000 W-2 PLAYOFFS

@ Springfield, Massachusetts Friday, August 4, 2000 Charlotte 2 vs. Indiana 1 (OT) Oklahoma 1 vs. Springfield 5 Third Place

@ Springfield, Massachusetts Sunday, August 6, 2000 Oklahoma 1 vs. Indiana 2 (OT)

Championship @ Springfield, Massachusetts Sunday, August 6, 2000

Charlotte 1 vs. Springfield 2

1999 W-1 STANDINGS

| Northern Conference | GP | w | L | SW | SL | GF | GA | BP | Pts |
|---------------------------|----|----|----|----|----|----|----|----|-----|
| Maryland Pride | 14 | 10 | 4 | 0 | 1 | 43 | 16 | 7 | 48 |
| Long Island Lady Riders | 14 | 10 | 4 | 1 | 1 | 30 | 12 | 7 | 46 |
| Boston Renegades | 14 | 11 | 3 | 2 | 1 | 35 | 12 | 4 | 45 |
| New Jersey Lady Stallions | 14 | 9 | 5 | 1 | 2 | 39 | 21 | 4 | 40 |
| Laval Dynamites | 14 | 5 | 9 | 0 | 1 | 19 | 28 | 3 | 24 |
| Delaware Genies | 14 | 2 | 12 | 2 | 0 | 5 | 47 | 0 | 4 |
| Southern Conference | GP | w | L | SW | SL | GF | GA | BP | Pts |
| Raleigh Wings | 14 | 13 | 1 | 1 | 0 | 51 | 5 | 8 | 58 |
| Atlanta Classics | 14 | 10 | 4 | 0 | 0 | 52 | 21 | 8 | 48 |
| Tampa Bay Extreme | 14 | 8 | 6 | 1 | 0 | 20 | 28 | 3 | 33 |
| Charlotte Speed | 14 | 4 | 10 | 0 | 1 | 19 | 45 | 2 | 19 |
| Jackson Calypso | 14 | 1 | 13 | 0 | 0 | 8 | 52 | 1 | 5 |
| Central Conference | GP | w | L | SW | SL | GF | GA | BP | Pts |
| Chicago Cobras | 14 | 14 | 0 | 0 | 0 | 54 | 4 | 10 | 66 |
| Denver Diamonds | 14 | 12 | 2 | 0 | 0 | 36 | 10 | 10 | 55 |
| Fort Collins Force | 14 | 6 | 8 | 0 | 1 | 18 | 28 | 1 | 26 |
| Toronto Inferno | 14 | 3 | 11 | 0 | 0 | 24 | 40 | 3 | 15 |
| Rochester Ravens | 14 | 2 | 12 | 0 | 1 | 10 | 38 | 1 | 10 |

1999 W-2 STANDINGS

| North Conference | GP | w | L | sw | SL | GF | GA | BP | PTS |
|----------------------------------|----|---|----|----|----|----|----|----|-----|
| Springfield Sirens | 12 | 9 | 3 | 0 | 0 | 27 | 10 | 5 | 41 |
| New York Magic | 12 | 8 | 4 | 0 | 0 | 45 | 17 | 6 | 38 |
| Central Jersey Splash | 12 | 8 | 4 | 0 | 0 | 30 | 15 | 5 | 37 |
| New Jersey Wildcats [^] | 12 | 4 | 8 | 0 | 1 | 29 | 37 | 3 | 17 |
| Rhode Island Rays | 11 | 3 | 8 | 0 | 0 | 11 | 36 | 1 | 13 |
| New Hampshire Lady Phantoms^ | 12 | 1 | 11 | 1 | 0 | 10 | 61 | 0 | 0 |
| South Conference | GP | w | L | SW | SL | GF | GA | BP | Pts |
| Piedmont Spark | 12 | 9 | 3 | 0 | 1 | 33 | 22 | 6 | 43 |
| Hampton Roads Piranhas | 12 | 8 | 4 | 0 | 0 | 32 | 23 | 7 | 39 |
| Jacksonville Jade | 12 | 6 | 6 | 1 | 0 | 20 | 22 | 2 | 24 |
| Miami Gliders [^] | 11 | 4 | 7 | 1 | 0 | 16 | 19 | 3 | 11 |
| Northern Virginia Majestics | 11 | 0 | 11 | 0 | 0 | 10 | 53 | 0 | 0 |
| Central Conference | | | | | | | | | |
| Midwest Division | GP | w | | SW | SL | GF | GA | BP | Pts |
| Indiana Blaze | 12 | 8 | 4 | 0 | 0 | 33 | 16 | 7 | 39 |
| Cleveland Eclipse | 12 | 8 | 4 | 0 | 0 | 31 | 18 | 6 | 38 |
| Kalamazoo Quest | 12 | 5 | 7 | 1 | 0 | 15 | 35 | 3 | 21 |
| Rockford Dactyls | 12 | 1 | 11 | 0 | 1 | 11 | 35 | 2 | 7 |
| Southwest Division | GP | w | L | SW | SL | GF | GA | BP | Pts |
| North Texas Heat | 10 | 8 | 2 | 0 | 1 | 46 | 8 | 7 | 40 |
| Austin Lady Lone Stars | 10 | 6 | 4 | 1 | 0 | 23 | 16 | 3 | 25 |
| Houston Tornados | 10 | 2 | 8 | 0 | 0 | 11 | 28 | 1 | 9 |

^ New Jersey & New Hampshire received a three point deduction, Miami six points, due to forfeits

1999 W-1 PLAYOFF5

Divisional Playoffs Long Island 1 @ Maryland 4 Tampa Bay 0 @ Atlanta 1 Denver 0 @ Chicago 1 W-1 Championship Friday August 13, 1999 @ Raleigh, North Carolina Atlanta 1, Chicago 4 Maryland 1, Raleigh 4 Sunday August 15, 1999 @ Raleigh, North Carolina Third Place Atlanta 0, Maryland 3 Championship Raleigh 3, Chicago 2 (SO)

1999 W-2 PLAYOFF5

Hampton Roads 1 @ Piedmont 0 New York 4 @ Cent. Jersey 3 (SO) Indiana 0 @ North Texas 1 (OT) Championships

Friday August 6,1999 @ Springfield, Massachusetts New York 0, North Texas 1 (SO) Hampton Roads 3, Springfield 4 Sunday August 8,1999 @ Springfield, Massachusetts

Third Place Hampton Roads 0, New York 1 Championship

North Texas 5, Springfield 1

W-LEAGUE HISTORY

1998 W-1 STANDINGS

| Northern Conference | GP | w | | GF | GA | PTS | sw | SL |
|---------------------------|----|----|----|----|----|-----|----|----|
| Boston Renagades | 14 | 11 | 3 | 30 | 14 | 33 | 0 | 0 |
| Maryland Pride | 14 | 10 | 4 | 24 | 11 | 28 | 1 | ō |
| Long Island Lady Riders | 14 | 10 | 4 | 31 | 14 | 24 | 3 | 0 |
| Delaware Genies | 14 | 5 | 9 | 23 | 27 | 13 | 1 | 2 |
| New Jersey Wildcats | 14 | 3 | 11 | 18 | 53 | 7 | 1 | 1 |
| Central Conference | GP | w | L | GF | GA | PTS | SW | SL |
| Chicago Cobras | 14 | 11 | 3 | 54 | 15 | 33 | 0 | 0 |
| Denver Diamonds | 14 | 11 | 3 | 45 | 21 | 33 | 0 | 0 |
| New Jersey Lady Stallions | 14 | 11 | 3 | 43 | 10 | 33 | 0 | 0 |
| Columbus Ziggx | 14 | 7 | 7 | 34 | 31 | 21 | 0 | 0 |
| Rochester Ravens | 14 | 4 | 10 | 18 | 29 | 12 | 0 | 2 |
| Buffalo Ffillies | 6 | 0 | 6 | 6 | 24 | 0 | 0 | 0 |
| Southern Conference | GP | w | L | GF | GA | PTS | SW | SL |
| Raleigh Wings | 14 | 14 | 0 | 58 | 9 | 42 | 0 | 0 |
| Atlanta Classics | 14 | 9 | 5 | 38 | 27 | 27 | 0 | 0 |
| Jackson Calypso | 14 | 6 | 8 | 25 | 36 | 18 | 0 | 0 |
| Tampa Bay Extreme | 14 | 6 | 8 | 32 | 24 | 18 | 0 | 0 |
| Charlotte Speed | 14 | 5 | 9 | 36 | 31 | 15 | 0 | 1 |

1998 W-2 STANDINGS

| Northern Conference | GP | w | L | GF | GA | Pts | SW | SL |
|-----------------------------|----|---|----|----|----|-----|----|----|
| New York Magic | 11 | 9 | 2 | 33 | 2 | 27 | 0 | 1 |
| Finger Lakes Heartbreakers | 12 | 6 | 6 | 14 | 24 | 16 | 1 | 1 |
| Central Jersey Splash | 12 | 5 | 7 | 16 | 19 | 15 | 0 | 0 |
| Connecticut Lady Wolves | 12 | 4 | 8 | 11 | 20 | 12 | 0 | 0 |
| New Hampshire Lady Phantoms | 12 | 5 | 7 | 11 | 32 | 9 | 3 | 0 |
| Rhode Island Rays | 12 | 2 | 10 | 11 | 34 | 6 | 0 | 2 |
| Central Conference | GP | w | L | GF | GA | PTS | SW | SL |
| Cleveland Eclipse | 12 | 9 | 3 | 31 | 20 | 23 | 2 | 0 |
| Fort Collins Force | 12 | 7 | 5 | 36 | 23 | 21 | 0 | 0 |
| Indiana Blaze | 12 | 5 | 7 | 17 | 34 | 13 | 1 | 1 |
| Kalamazoo Quest | 12 | 4 | 8 | 14 | 44 | 10 | 1 | 0 |
| Rockford Dactyls | 12 | 2 | 10 | 18 | 30 | 6 | 0 | 3 |
| Southern Conference | GP | w | L | GF | GA | PTS | SW | SL |
| Miami Gliders | 12 | 9 | 3 | 51 | 18 | 27 | 0 | 0 |
| Hampton Roads Piranhas | 12 | 5 | 7 | 21 | 28 | 13 | 1 | 0 |
| Alabama Angels | 12 | 2 | 10 | 7 | 62 | 6 | 0 | 0 |
| Orlando Ladyhawks | 12 | 0 | 12 | 4 | 61 | 0 | 0 | 0 |

1997 W-LEAGUE STANDINGS

| West Division | GP | w | L | GF | GA | PTS | sw | SL |
|------------------------------|---------|--------|--------|---------|----------|--------|----|--------|
| California Storm | 10 | 9 | 1 | 27 | 12 | 27 | 0 | 0 |
| Denver Diamonds | 10 | 9 | 1 | 25 | 5 | 25 | 1 | 0 |
| NorCal Shockwaves | 10 | 5 | 5 | 20 | 17 | 13 | 1 | 1 |
| Silicon Valley Red Devils | 10 | 4 | 6 | 15 | 17 | 12 | 0 | 2 |
| San Francisco Night Hawks | 10 | 2 | 8 | 14 | 23 | 6 | 0 | 0 |
| Fort Collins Force | 10 | 1 | 9 | 10 | 37 | 1 | 1 | 0 |
| Midwest Division | GP | W | L | GF | GA | PTS | SW | SL |
| Chicago Cobras | 10 | 9 | 1 | 24 | 8 | 27 | 0 | 0 |
| Columbus Ziggx | 10 | 6 | 4 | 26 | 22 | 16 | 1 | 0 |
| Indiana Blaze | 10 | 5 | 5 | 28 | 20 | 15 | 0 | 1 |
| Rockford Dactyls | 10 | 5 | 5 | 21 | 16 | 15 | 0 | 0 |
| Cleveland Eclipse | 10 | 4 | 6 | 17 | 27 | 12 | 0 | 0 |
| Madison Freeze | 10 | 1 | 9 | 13 | 36 | 3 | 0 | 0 |
| Northeast Division | GP | W | L | GF | GA | PTS | SW | SL |
| Long Island Lady Riders | 10 | 9 | 1 | 19 | 5 | 25 | 1 | 1 |
| Rochester Ravens | 10 | 8 | 2 | 23 | 12 | 24 | 0 | 0 |
| Boston Renegades | 10 | 7 | 3 | 23 | 13 | 21 | 0 | 0 |
| Connecticut Lady Wolves | 10 | 4 | 6 | 26 | 19 | 12 | 0 | 0 |
| New York Magic | 10 | 3 | 7 | 15 | 18 | 9 | 0 | 1 |
| Buffalo Ffillies | 10 | 3 | 7 | 14 | 26 | 9 | 0 | 0 |
| Rhode Island Rays | 10 | 1 | 9 | 7 | 33 | 3 | 0 | 0 |
| Mid-Atlantic Division | GP | W | L | GF | GA | PTS | SW | SL |
| Maryland Pride | 9 | 8 | 1 | 24 | 12 | 22 | 1 | 0 |
| Hampton Roads Piranhas | 10 | 7 | 3 | 20 | 14 | 21 | 0 | 0 |
| Delaware Genies | 10 | 6 | 4 | 19 | 15 | 18 | 0 | 0 |
| Central Jersey Splash | 9 | 4 | 5 | 22 | 15 | 12 | 0 | 1 |
| Philadelphia Frenzy | 10 | 3 | 7 | 12 | 23 | 3 | 0 | 0 |
| New Jersey Wildcats | 9 | 1 | 8 | 12 | 29 | 3 | 0 | 0 |
| South Division | GP | W | | GF | GA | PTS | SW | SL |
| Atlanta Classics | 10 | 7 | 3 | 30 | 8 | 21 | 0 | 2 |
| Carolina Speed | 10 | 7 | 3 | 20 | 10 | 19 | 1 | 0 |
| Dallas Lightning | 9 | 6 | 3 | 25 | 14 | 16 | 1 | 0 |
| Tampa Bay Extreme | 10 | 5 | 5 | 17 | 16 | 15 | 0 | 0 |
| Jackson Calypso | 10 | 5 | 5 | 17 | 24 | 15 | 0 | 0 |
| Mississippi Gulf Coast Chaos | 9 10 | 3 2 | 6 8 | 8 12 | 15 28 | 7 6 | 1 | 1 0 |
| Alabama Angels | 10 | 2 | 8 | 12 | 28 | o | U | U |

1998 W-1 PLAYOFF5

Conference Finals Northern Conference Maryland 2, Long Island 1 Southern Conference Raleigh 2, Alaanta 1 Central Conference New Jersey 1, Ohicago 0 Semtifinals Raleigh 5, Maryland 0 Boston 2, New Jersey 0 Third Place Game New Jersey 1, Maryland 0 (SO) W-1 Championship Raleigh 4, Boston 3

1998 W-2 PLAYOFFS

Conference Finals Northern Conference New York 1, Finger Lakes 0 Central Conference Fort Collins 1, Cleveland 0 Semifinals Hampton Roads 2, New York 1 Fort Collins 4, Miami 0 Third Place New York 3, Miami 0 Championship Fort Collins 3, Hampton Roads 1

1997 W-LEAGUE PLAYOFFS

Divisional Plavoffs West Division Long Island 1, Boston 0 (SO) Mid-Atlantic Division Maryland 7, Hampton Roads 0 South Division Atlanta 1. Carolina 0 **Midwest Division** Chicago 2, Columbus 1 (OT) West Division California 5, NorCal 1 Swizzlin' Six Long Island 1, Maryland 0 California 2, Atlanta 0 Chicago 5, Rochester 0 Maryland 3, Chicago 2 California 3, Long Island 2 Rochester 1, Atlanta 0 Third Place Maryland 4, California 3 W-League Championship Long Island 2, Chicago 1 (SO) 00022

1996 W-LEAGUE STANDINGS

| Western Conference | GP | w | | GF | GA | Pte | sw |
|----------------------------------|----|---|----|----|----|-----|----|
| Denver Diamonds | 10 | 8 | 2 | 23 | 8 | 24 | 0 |
| Nitemares of Southern California | 10 | 7 | 3 | 24 | 15 | 21 | 0 |
| Silicon Valley Red Devils | 10 | 7 | 3 | 26 | 20 | 19 | 1 |
| Sacramento Storm | 10 | 6 | 4 | 20 | 18 | 18 | 0 |
| San Francisco Night Hawks | 9 | 4 | 5 | 11 | 15 | 12 | 0 |
| NorCal Shockwaves | 10 | 1 | 9 | 11 | 23 | 1 | 1 |
| Central Conference | GP | W | L | GF | GA | Pts | SW |
| Dallas Lightning | 10 | 9 | 1 | 41 | 10 | 27 | 0 |
| Chicago Cobras | 10 | 8 | 2 | 35 | 11 | 24 | 0 |
| Columbus Ziggx | 10 | 7 | 3 | 27 | 15 | 21 | 0 |
| Rockford Dactyls | 9 | 4 | 5 | 21 | 23 | 12 | 0 |
| Cleveland Eclipse | 5 | 3 | 2 | 17 | 10 | 9 | 0 |
| Madison Freeze | 6 | 2 | 4 | 9 | 16 | 6 | 0 |
| Buffalo Ffillies | 10 | 0 | 10 | 6 | 41 | 0 | 0 |
| Eastern Conference | GP | W | L | GF | GA | Pts | SW |
| Maryland Pride | 10 | 9 | 1 | 34 | 11 | 27 | 0 |
| Long Island Lady Riders | 10 | 7 | 3 | 18 | 9 | 21 | 0 |
| Connecticut Lady Wolves | 10 | 6 | 4 | 20 | 14 | 18 | 0 |
| Rochester Ravens | 10 | 7 | 3 | 20 | 11 | 17 | 2 |
| Hampton Roads Piranhas | 10 | 5 | 5 | 16 | 12 | 15 | 0 |
| Boston Renegades | 9 | 5 | 4 | 14 | 12 | 13 | 1 |
| New Jersey Wildcats | 10 | 5 | 5 | 19 | 26 | 13 | 1 |
| Philadelphia Frenzy | 10 | 4 | 6 | 16 | 18 | 12 | 0 |
| Alabama Angels | 5 | 3 | 2 | 11 | 9 | 9 | 0 |
| Rhode Island Lady Rays | 10 | 1 | 9 | 13 | 32 | 3 | 0 |
| | | | | | | | |

1996 W-LEAGUE PLAYOFFS

Swizzlin' Six Denver 3, Columbus 1 Maryland 1, Chicago 0 Dallas 4, Rockford 0 Chicago 3, Denver 0 Columbus 1, Dallas 0 (SO) Maryland 4, Rockford 0 W-League Championship Maryland 3, Dallas 0

1995 W-LEAGUE STANDINGS

| Western Division | GP | w | L | GF | GA | PTS | sw | SL |
|-------------------------------|----|---|---|----|----|-----|----|----|
| Southern California Nitemares | 9 | 7 | 2 | 31 | 12 | 64 | 0 | 0 |
| San Francisco Wings | 9 | 7 | 2 | 20 | 12 | 62 | 0 | 0 |
| Sacramento Storm | 9 | 5 | 4 | 22 | 17 | 49 | 0 | 0 |
| San Diego Lady Top Guns | 9 | 2 | 7 | 16 | 20 | 24 | 0 | 1 |
| Arizona Heatwave | 8 | 2 | 6 | 5 | 25 | 15 | 1 | 0 |
| Central Division | GP | w | L | GF | GA | PTS | SW | SL |
| Rockford Dactyls | 9 | 8 | 1 | 38 | 5 | 72 | 0 | 0 |
| Texas Lightning | 8 | 6 | 2 | 31 | 12 | 56 | 0 | 0 |
| Cincinnati Leopards | 9 | 5 | 4 | 22 | 26 | 49 | 0 | 0 |
| Columbus Ziggx | 10 | 5 | 5 | 24 | 26 | 47 | 0 | 0 |
| Eastern Division | GP | W | | GF | GA | PTS | SW | SL |
| Long Island Lady Riders | 10 | 9 | 1 | 30 | 11 | 78 | 1 | 0 |
| Pennsylvania Freedom | 10 | 7 | 3 | 11 | 10 | 53 | 1 | 1 |
| Connecticut Lady Wolves | 10 | 4 | 6 | 16 | 16 | 52 | 1 | 1 |
| Massachusetts Bay Crusaders | 10 | 6 | 4 | 20 | 14 | 49 | 2 | 1 |
| Boston Tornado | 10 | 4 | 6 | 16 | 17 | 44 | 0 | 2 |
| Baltimore Lady Bays | 9 | 4 | 5 | 16 | 14 | 37 | 0 | 0 |
| Hampton Roads Piranhas | 6 | 0 | 6 | 7 | 26 | 7 | 0 | 0 |
| Rhode Island Rays | 9 | 0 | 9 | 2 | 22 | 2 | 0 | 0 |

1995 W-LEAGUE PLAYOFF5

Swizzlin' Six Southern California 3, Rockford 0 Texas 1, Pennsylvania 0 Long Island 0, Cincinnati 0 Rockford 2, Pennsylvania 1 Long Island 1, Texas 0 Southern California 2, Cincinnati 0 W-League Championship Long Island 2, Southern California 0





PARTNERSHIPS

UNITED SOCCER LEAGUES MOVES TO THE NIKE BRAND

Following the sale of the Umbro Brand by NIKE, Inc., the sponsorship of United Soccer Leagues (USL) has transferred from Umbro to Nike, starting with the 2013 season. The sponsorship will continue to involve support of USL PRO teams and events.

USL is the organizer of several soccer leagues with teams in the United States, Canada and the Caribbean. It includes men's and women's leagues. In 2011 it also assumed the operations of the Major Indoor Soccer League.

"We are really excited to be developing the relationship between USL and NIKE, Inc. and

look forward working with USL and member teams to elevate the game of soccer in the U.S," commented U.S. Soccer Sports Marketing Director, Joe Elsmore.

"We are very excited about this new partnership with Nike," USL CEO Alec Papadakis said. "We've gone from a partnership with an iconic soccer brand to a partnership with the world's biggest sports and soccer brand, which is great news for everyone involved with USL. We expect this relationship to benefit all USL clubs, and we are eager to start working with Nike to develop programs that will benefit USL's properties both now and in the future."



USL PARTNERSHIPS

United Soccer Leagues has outstanding partners in various categories which enhance the operations of its leagues and teams. The current partnership roster includes National Guard, The Sport Source, Demosphere, Uni-Sport and Enterprise Rent-A-Car.









FEDERATION DIRECTORIES



Canadian Soccer Association

237 Metcalfe Street Ottawa, ON K2P 1R2 media@soccercan.ca • www.canadasoccer.com P: (613) 237-7678 • F: (613) 237-1516 Administration General Secretary - Peter Montopoli Acting Director of Communications – Michele Dion National Teams Communications Manager – Max Bell



Bermuda Football Association

48 Cedar Avenue P.O. Box HM 745 • Hamilton, Bermuda bfa@northrock.bm • www.bermudafa.com P: 441.295.2199 • F: 441.295.0773 Administration General Secretary - David Sabir

United States Soccer Federation



1801 South Prairie Avenue Chicago, IL 60616 (first initial)(last name)@ussoccer.org • www.ussoccer.com P: (312) 808-1300 • F: (312) 808-1301 Administration President - Sunil Gulati Executive Vice President - Mike Edwards Chief Executive Officer / Secretary General - Dan Flynn Communications Senior Manager of Communications - Neil Buethe Men's National Team Press Officer - Michael Kammarman Women's National Teams Press Officer - Aaron Heifetz Communications Coordinators - David Applegate, Elizabeth Sanchez, Kate McMaster, Phillip Faniola

At Large Council Members - US Soccer Federation

American Youth Soccer Organization (AYSO)

P: 800-USA-AYSO F: 310-643-5310 www.soccer.org

Soccer Association for Youth (SAY)

P: 513-769-3800 F: 769-0500 www.saysoccer.org

United States Specialty Sports Association www.usssa.com

US Power Soccer www.powersoccerusa.net





NIKE IS A PROUD SPONSOR OF United Soccer Leagues

NIKESOCCER.COM