

## **WESTCHESTER KNICKS**

### **2019-20 GAME NOTES**

@WCKnicks | #WatchUsRise

#### CONTACT: Ajah Hawley- Alexander | ajah.hawley-alexander@msg.com | (212) 485-7116

#### 2019-20 SCHEDULE/RESULTS

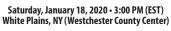
NOVEMBER (2-7) Saturday, November 9 Monday, November 11 Wednesday, November 13 Saturday, November 16 Monday, November 18 Wednesday, November 20 Friday, November 22 Saturday November 23 Tuesday, November 26 Friday, November 29	Raptors Lakeland @ Greensboro @ Oklahoma City Grand Rapids Wisconsin @ Maine Fort Wayne @ Delaware	postponed L, 106-100 W, 116-109 L, 130-114 L, 96-94 L, 96-91 L, 112-106 L, 118-108 W, 105-95 L, 110-93	0-1 1-1 1-2 1-3 1-4 1-5 1-6 2-6 2-7
DECEMBER (6-4) Wednesday, December 4 Saturday, December 7 Wednesday, December 11 Saturday, December 14 Tuesday, December 17 Friday, December 20 Sunday, December 22 Friday, December 27 Saturday, December 28 Monday, December 30	Santa Cruz @ Erie @ Long Island @ Greensboro @ Canton vs. Greensboro vs. Oklahoma City Windy City Erie College Park	W, 104-100 W, 123-106 L, 119-106 W, 123-116 L, 104-90 W, 120-91 W, 100-89 W, 104-92 L, 121-114 L, 108-104	3-7 4-7 5-8 5-9 6-9 7-9 8-9 8-10 8-11
JANUARY (2-2) Thursday, January 2 Saturday, January 4 Tuesday, January 7 Friday, January 10 Saturday, January 11 Sunday, January 18 Sunday, January 19 Tuesday, January 21 Monday, January 27 Saturday, January 25 Friday, January 31	@ College Park @ Windy City Delaware @ Lakeland @ Lakeland Salt Lake City Capital City @ Capital City Raptors Maine @ Maine	W, 113-94 W, 122-108 L, 122-108 L, 122-120 W, 112-106 3:00 PM 7:00 PM 7:00 PM 5:00 PM 7:00 PM	9-11 10-11 10-12 10-13 11-13
FEBRUARY Saturday, February 1 Tuesday, February 4 Thursday, February 6 Saturday, February 8 Tuesday, February 11 Wednesday, February 19 Friday, February 23 Sunday, February 23 Wednesday, February 26 Saturday, February 29	Long Island @ Iowa @ Fort Wayne Canton @ Grand Rapids @ Raptors Fort Wayne Maine Greensboro Wisconsin	7:00 PM 11:30 AM 5:00 PM 7:00 PM 7:30 PM 7:00 PM 3:00 PM 7:00 PM 5:00 PM	
MARCH Friday, March 6 Friday, March 13 Sunday, March 15 Monday, March 16 Thursday, March 19 Saturday, March 21 Sunday, March 22 Wednesday, March 25 Friday, March 27 Saturday, March 28	@ Wisconsin Canton Raptors @ Delaware Delaware @ Raptors @ Capital City @ Erie @ Long Island Long Island	8:00 PM 7:00 PM 3:00 PM 7:00 PM 11:00 AM 2:00 PM 7:00 PM 7:00 PM 5:00 PM	

#### GAME 25: WESTCHESTER KNICKS vs. SALT LAKE CITY STARS

WESTCHESTER KNICKS (11-13)

ESTCHESTER

vs. SALT LAKE CITY STARS (17-6)





	TALE OF THE TAPE														
P	PPG	OPP. PPG	FG%	OPP FG%	3PT%	<b>OPP 3PT%</b>	<b>FT%</b>	RPG	APG	SPG	<b>TO</b>	BLK			
WESTCHESTER 10	08.1	107.1	.461	.431	.365	.343	.678	512	24.3	7.7	16.9	6.5			
SALT LAKE CITY1	10.6	103.6	.481	.435	.375	.295	.735	50.2	23.8	9.3	17.9	4.1			

#### WESTCHESTER KNICKS PREVIOUS STARTERS NO. PPG NAME HT. POS. RPG APG FG% College 1 Kenny Wooten F 6'8 7.7 5.9 3.3\* .660 Oregon 3 Andrew White III G 6'6 13.5 4.3 .454 Syracuse 1.5 7 Zak Irvin Michigan F 6'6 9.9 5.7 2.2 .533 9 Lamar Peters G 6'0 18.1 3.0 6.8 .427 Mississippi Sate 17 Ignas Brazdeikis F 19.8 .477 Michigan 6'7 7.3 2.2 \* denotes BPG NOT APG

QUICI	K HITS									
Derrick Alston is in his first season as head coach.	Lamar Peters broke a franchise record for single game tri- ples (10) as the Knicks beat the Windy City Bulls (1/4/20).									
Kadeem Allen returns as a Two-Way player. Kenny Wooten was signed midseason as a Two-Way.	Kenny Wooten ranks second in the NBA G League with 3.4 BPG. as of 1/4.									
Westchester acquired Amir Hinton, Lamar Peters, VJ King and Kenny Wooten as affiliate players.	The Knicks rank second in the league with 6.9 BPG as of 1/6.									
Excluding the 2019-20 season, Westchester has won at least 28 games in three of its five seasons, last season going 29-21.	In their last five, the Knicks rank seventh in the league with 25.2 APG (as of 1/6).									
Tyler Hall became the Knicks highest draft pick (RD 1 Pick 4) since Jimmer Fredette was selected second overall in 2015.	In their last five, the Knicks rank second in the league with 50.2 RPG (as of 1/6).									
Zak Irvin, Kadeem Allen, Kenny Wooten, VJ King, Amir Hinton, Lamar Peters and Andrew White III each partici- pated with the New York Knicks in Summer League.	Lamar Peters ranks fourth in the league through West- chester's last five with 4.2 APG (as of 1/6).									
INJURY REPORT/BOX SCORE INFO										
TND										

### **2019-20 WESTCHESTER KNICKS ROSTER**

#### ALPHABETICAL

NUMERICAL

No.	Player	Pos.	Ht.	Wt.	<b>Date of Birth</b>	College/Country	Status
0	Kadeem Allen	G	6′1	200	Jan. 15, 1993	Arizona/USA	Two-Way (NYK)
23	Tim Bond	F	6′5	175	Sept. 3, 1995	Eastern Michigan/USA	Returning (via Trade)
34	Josh Cunningham	F	6'7	210	Aug. 11, 1996	Dayton/USA	Available Player Poo
6	Tyler Hall	G	6′4	220	Mar. 25, 1997	Montana State/USA	Draft
14	Amir Hinton	G	6′5	185	Feb. 14, 1997	Shaw/USA	Affiliate
7	Zak Irvin	G	6'6	210	Sept. 5, 1994	Michigan/USA	<b>Returning Rights</b>
13	VJ King	G	6'6	210	Jan. 22, 1997	Louisville/USA	Affiliate
21	JJ Moore	F	6'6	215	May 25, 1991	Rutgers/USA	Returning (via Trade)
9	Lamar Peters	G	6'0	185	June 19, 1998	Mississippi State/USA	Affiliate
3	Andrew White III	F	6'6	220	June 16, 1993	Syracuse/USA	Returning (via Trade)
1	Kenny Wooten	F	6'8	235	April 17, 1998	Oregon/USA	Two-Way (NYK)
1							

Head Coach Assistant Coach Assistant Coach Head Athletic Trainer **Assistant Athletic Trainer** Strength and Conditioning Coach Video Coordinator

Derrick Alston (Dusquesne) Allen Deep (IUP) Lisa C. Willis (UCLA) Bandele Talib Jr. (East Stroudsburg) Yen Pham (Dominican) Mike Atkinson (Missouri Valley) Kris Quintana (St. John's)

No.	Player	Pos.	Ht.	Wt.	Date of Birth	College/Country	Status
0	Kadeem Allen	G	6′1	200	Jan. 15, 1993	Arizona/USA	Two-Way (NYK)
1	Kenny Wooten	F	6'8	235	April 17, 1998	Oregon/USA	Two-Way (NYK)
3	Andrew White III	F	6'6	220	June 16, 1993	Syracuse/USA	Returning (via Trade)
6	Tyler Hall	G	6′4	220	Mar. 25, 1997	Montana State/USA	Draft
7	Zak Irvin	G	6'6	210	Sept. 5, 1994	Michigan/USA	<b>Returning Rights</b>
9	Lamar Peters	G	6'0	185	June 19, 1998	Mississippi State/USA	Affiliate
13	VJ King	G	6'6	210	Jan. 22, 1997	Louisville/USA	Affiliate
14	Amir Hinton	G	6′5	185	Feb. 14, 1997	Shaw/USA	Affiliate
21	JJ Moore	F	6'6	215	May 25, 1991	Rutgers/USA	Returning (via Trade)
23	Tim Bond	F	6′5	175	Sept. 3, 1995	Eastern Michigan/USA	Returning (via Trade)
34	Josh Cunningham	F	6'7	210	Aug. 11, 1996	Dayton/USA	Available Player Pool

Ban-dell Tah-lib

#### PRONUNCIATIONS

#3 Andrew White III #17 Ignas Brazdeikis Derrick Alston Lisa C. Willis Bandele Talib Jr.

Please say "Andrew White the third" or "White the third" for each mention IG-nass Braz-Day-Kiss ALL-stin Please say the "c"

### **2019-20 WESTCHESTER KNICKS SPOTTER'S CHART**



#0 Kadeem Allen (G) Two-Way (NYK)



#1 Kenny Wooten (F) Two-Way (NYK)



#3 Andrew White III (F) Returning (via trade)



#6 Tyler Hall (G) Draft



#7 Zak Irvin (G) Returning Rights



#9 Lamar Peters (G) Affiliate



#13 VJ King (G) Affiliate



#14 Amir Hinton (G) Affiliate



#21 JJ Moore (F) Returning (via trade)



#23 Tim Bond (F) Returning (via trade)



#34 Josh Cunningham (F) Available Player Pool



Derrick Alston Head Coach (first season)



Allen Deep Assistant Coach (first season)



Lisa C. Willis Assistant Coach (first season)

### **DERRICK ALSTON / HEAD COACH**

On August 20, 2019, former Westchester Knicks assistant coach, Derrick Alston, became the franchise's fourth head coach in team history and succeeded Mike Miller who joined the New York Knicks coaching staff.

"I am grateful for the opportunity to become the new head coach of the Westchester Knicks and to continue the development of our young and talented players, both on and off the court." Alston said. "I want to thank Steve Mills, Scott Perry, Craig Robinson and the entire Knicks organization for this opportunity and continued support. I'm eager to get started."

"Derrick has been an integral part of this organization and what we are building in both New York and Westchester," said Craig Robinson, vice president of player development and Westchester Knicks general manager. "His appointment, after an extensive search, is a continuation of the development and success our players have enjoyed. Derrick has a unique vantage point and knows from experience the process of developing into an NBA player. His experience combined with his natural teaching ability and leadership skills make him the ideal coach to carry out the Westchester Knicks vision."

Alston spent the last four seasons as an assistant for Westchester helping guide the franchise to a 108-92 (.540) record. Alston helped Westchester capture its first-ever postseason victory last season.

Before joining the Knicks organization, Alston served as a player development coach with the Houston Rockets for three seasons. He played four years at Duquesne University and was named First Team All-Atlantic 10 in 1994. Selected 33rd overall in the 1994 NBA Draft by the Philadelphia 76ers, Alston spent two seasons with the team (1994-1996) and signed with the Atlanta Hawks prior to the 1996-97 season. Alston played two games with the Hawks in 1996 before moving overseas, spending the next 15 years playing for 13 different teams across six countries. In 1999, he led FCB Barcelona to the Spanish League title while also taking home the Finals MVP award.

Alston graduated from Hoboken High School in Hoboken, N.J. in 1990. Born on August 20, 1972 in the Bronx, N.Y., Derrick and his wife Robin are proud parents of Derrick Jr. and Avery.

### 2019-20 WESTCHESTER KNICKS OVERALL STATISTICS

	R	ECORD:	11 - 13(	(.458)	EA		ANDINGS CONF.: R	5 ANK #10		ATLANTIC	DIV.: RAN	IK #3	PPG:	22ND	RPG:		IE RANK Apg	5 : 18TH		OPG:	: 5TH		
OVERALL	GP	MIN	PTS	w	L	WIN%	6 FGM	FGA	FG%	3PM	3PA	3 <b>P</b> %	FTM	FTA	FT%	OREB	DREB	REB	AST	TOV	STL	BLK	PF +/-
2019-20	24	48.0	108.1	11	13	.458	40.9	88.6	46.1	12.2	33.3	36.5	8.7	12.8	67.8	11.4	34.2	45.6	23.3	16.9	7.7	6.6	21.3 1.0
HOME	10	48.0	103.5	3	7	.300	39.8	88.7	44.9	11.0	32.3	34.1	7.9	12.1	65.3	10.8	34.2	45.0	22.5	18.7	8.5	7.5	21.0 -1.3
ROAD	14	48.0	111.4	8	6	.571	41.6	88.6	47.0	13.0	34.1	38.2	9.2	13.3	69.4	11.9	34.2	46.1	23.8	15.6	7.1	6.0	21.4 2.7
WINS	11	48.0	113.3	11	0	1.000	43.2	88.1	49.0	12.5	32.7	38.1	9.1	13.4	68.0	11.5	36.2	47.7	25.2	16.0	8.2	5.6	21.1 12.7
LOSSES	13	48.0	103.8	0	13	.000	38.9	89.1	43.7	11.9	33.8	35.2	8.3	12.3	67.5	11.3	32.5	43.8	21.6	17.7	7.3	7.5	21.4 -8.8
NOVEMBER	9	48.0	103.4	2	7	.222	38.9	88.7	43.9	12.4	32.3	38.5	8.0	11.6	69.2	11.0	31.2	42.2	21.9	16.2	9.6	7.4	20.6 -4.6
DECEMBER	10	48.0	108.8	6	4	.600	42.0	89.9	46.7	11.1	34.0	32.6	8.6	12.7	67.7	11.2	37.0	48.2	24.1	17.3	6.9	6.7	22.9 4.2
JANUARY	5	48.0	115.2	3	2	.600	42.2	85.6	49.3	13.8	34.0	40.6	10.0	15.2	65.8	12.8	34.2	47.0	23.8	17.6	5.8	4.6	19.2 4.8
0 DAYS REST	3	48.0	111.3	1	2	.333	45.3	95.0	47.7	12.3	34.3	35.9	5.0	8.3	60.0	14.0	30.0	44.0	24.0	13.3	8.3	4.0	19.7 -3.7
1 DAYS REST	7	48.0	104.7	3	4	.429	38.7	85.0	45.5	12.6	34.1	36.8	8.9	12.7	69.7	10.0	35.6	45.6	23.0	19.3	7.9	7.1	22.6 2.1
2 DAYS REST	10	48.0	111.4	5	5	.500	41.5	89.3	46.5	12.6	33.5	37.6	9.2	13.6	67.6	12.0	34.6	46.6	23.8	15.8	7.2	7.2	21.0 2.4
3 DAYS REST	1	48.0	106.0	0	1	.000	40.0	92.0	43.5	15.0	36.0	41.7	7.0	9.0	77.8	13.0	28.0	41.0	21.0	18.0	6.0	8.0	24.0-13.0
4 DAYS REST	2	48.0	104.0	2	0	1.000	40.5	87.0	46.6	8.0	29.5	27.1	10.5	16.5	63.6	10.5	35.5	46.0	20.5	16.5	8.5	5.5	21.0 8.0
6+ DAYS REST	1	48.0	100.0	0	1	.000	39.0	88.0	44.3	10.0	26.0	38.5	9.0	13.0	69.2	9.0	35.0	44.0	22.0	24.0	11.0	5.0	17.0 -6.0
PLAYERS		GP	MIN	PT	S	FGM	FGA	FG%	3PM	3PA	3 <b>P</b> %	FTM	FTA	FT%	OREB	DREB	REB	AST	TOV	STL	BLK	PF	+/-
AMIR HINTON		21	16.2	8.1		3.0	7.9	38.6	0.6	2.5	22.6	0.9	1.2	69.2	0.7	1.5	2.2	1.2	1.0	1.1	0.1	1.7	-0.9
ANDREW WHITE	III	24	31.5	13.	.5	4.9	10.8	45.4	2.3	5.4	41.5	1.0	1.2	82.1	0.3	4.0	4.3	1.5	1.3	0.7	0.1	2.4	-2.6
IGNAS BRAZDEIK	(IS	12	32.7	19.	.8	7.8	16.4	47.7	1.6	4.8	32.8	1.5	2.3	64.3	2.5	4.8	7.3	2.2	2.7	0.7	0.5	2.1	1.8
IVAN RABB		18	28.1	13.	.1	5.3	11.2	47.5	0.4	2.0	22.2	1.3	1.9	65.7	3.3	7.8	11.1	2.7	2.1	0.7	1.5	3.4	1.7
JJ MOORE		24	20.7	10.	.5	3.9	8.0	48.2	1.4	3.3	41.8	0.8	1.4	60.6	1.3	2.5	3.8	0.9	0.8	0.5	0.2	1.6	0.5
JOSH CUNNINGH	IAM	6	6.6	3.7		1.3	2.0	66.7	0.0	0.0	0.0	0.7	0.7	100	1.0	1.0	2.0	0.0	0.3	0.2	0.0	1.2	-1.0
KADEEM ALLEN		13	26.4	11.	.2	4.0	10.6	37.7	1.1	3.8	28.6	1.2	1.3	88.2	0.9	3.8	4.8	4.6	2.5	1.2	0.9	2.4	2.4
KAVIN GILDER-TI	ILBUR	ŕ 4	3.3	0.8	į	0.3	1.3	20.0	0.3	1.3	20.0	0.0	0.3	0.0	0.0	0.8	0.8	0.3	0.0	0.5	0.0	0.3	2.3
KENDALL SMITH		3	12.5	2.0	J.	0.7	2.0	33.3	0.0	0.0	0.0	0.3	0.3	100	0.0	2.0	2.0	2.7	3.0	0.3	0.0	2.0	-6.0
KENNY WOOTEN		23	24.0	7.7		3.0	4.6	66.0	0.0	0.0	0.0	1.0	1.7	57.5	2.0	3.9	5.9	1.2	1.1	0.7	3.4	2.7	1.0
LAMAR PETERS		24	31.1	18.	.1	6.4	14.9	42.7	3.8	8.9	42.1	1.0	1.5	69.4	0.7	2.3	3.0	6.7	3.7	1.3	0.1	3.0	0.9
TIM BOND		18	16.9	6.7		2.7	5.6	48.0	0.7	1.8	39.4	0.4	0.6	70.0	0.4	2.3	2.7	3.1	2.4	0.9	0.7	2.3	-1.3
TYLER HALL		22	21.0	8.5		2.8	6.3	44.6	1.9	4.5	42.0	0.5	0.8	70.6	0.6	2.5	3.1	1.4	0.6	0.5	0.3	1.3	4.0
V.J. KING		13	9.5	3.4	r	1.2	4.2	27.3	0.3	1.7	18.2	0.4	0.5	71.4	0.1	1.7	1.8	0.6	0.2	0.2	0.2	0.6	-2.6
ZAK IRVIN		24	26.9	9.9		4.4	7.9	55.3	0.1	0.8	10.0	0.6	1.0	58.3	1.3	4.5	5.7	2.2	1.5	0.6	0.0	1.4	2.1
PLAYERS		GP	MIN	PT			FGA	FG%	3PM	3PA	3 <b>P</b> %	FTM	FTA	FT%	OREB	DREB	REB	AST	TOV	STL			
AMIR HINTON		21	340	170		64	166	38.6	12	53	22.6	18	26	69.2	15	31	46	25	22	23	2	35	-19
ANDREW WHITE		24	756	324			260	45.4	54	130	41.5	23	28	82.1	7	97	104	37	32	17	3	58	-62
IGNAS BRAZDEIK	(IS	12	392	238			197	47.7	19	58	32.8	18	28	64.3	30	58	88	26	32	8	6	25	22
IVAN RABB		18	506	235			202	47.5	8	36	22.2	23	35	65.7	59	140	199	48	37	13	27	62	
JJ MOORE		24	497	252	2	93	193	48.2	33	79	41.8	20	33	60.6	31	61	92	21	19	13	5	39	12
JOSH CUNNINGH	IAM	6	40	22			12	66.7	0	0	0.0	4	4	100	6	6	12	0	2	1	0	7	-6
KADEEM ALLEN		13	343	145	5	52	138	37.7	14	49	28.6	15	17	88.2	12	50	62	60	33	15	12	31	31
KAVIN GILDER-TI			13	3			5	20.0	1	5	20.0	0	1	0.0	0	3	3	1	0	2	0	1	9
KENDALL SMITH		3	37	6			6	33.3	0	0	0.0	1	1	100	0	6	6	8	9	1	0	6	-18
KENNY WOOTEN		23	552	178			106	66.0	0	1	0.0	23	40	57.5	45	90	135	27	25	15	79	62	23
LAMAR PETERS		24	748	434	1	153	358	42.7	90	214	42.1	25	36	69.4	17	54	71	160	89	32	3	73	22
TIM BOND		18	305	120	)	48	100	48.0	13	33	39.4	7	10	70.0	7	42	49	55	43	16	13	41	-23
TYLER HALL		22	462	187	7	62	139	44.6	42	100	42.0	12	17	70.6	14	54	68	30	13	11	6	29	87
								27.2		22	10.2	~	-					0	2	2	2	0	-34
V.J. KING		13	123	44		15	55	27.3	4	22	18.2	5	7	71.4	1	22	23	8	3	3	2	8	-54

### 2019-20 SALT LAKE CITY STARS OVERALL STATISTICS

	R	ECORD	: 17 - 5(.:	773)	WE		ANDING CONF.:	S RANK #1	:	SOUTHWE	ST DIV.: R	ANK #1	PPG:	14TH	RPG:		JE RANK Apg	S : 17TH		OPG:	1ST		
OVERALL	GP	MIN	PTS	w	L	WIN%	6 FGM	FGA	FG%	3PM	3PA	3 <b>P</b> %	FTM	FTA	FT%	OREB	DREB	REB	AST	TOV	STL	BLK	PF +/
2019-20	23	48.3	110.6	17	6	.739	40.7	84.7	48.1	12.6	33.6	37.5	10.6	14.4	73.5	9.0	34.3	43.3	23.8	17.9	9.8	4.1	21.8 7.0
HOME	12	48.2	113.2	9	3	.750	41.7	84.5	49.3	12.8	33.8	38.0	11.3	14.9	75.4	9.3	33.2	42.5	24.8	17.9	9.3	4.1	22.7 6.
ROAD	11	48.5	107.8	8	3	.727	39.7	84.9	46.8	12.4	33.5	37.0	9.9	13.9	71.2	8.7	35.5	44.3	22.7	17.8	10.5	4.1	20.9 7.4
WINS	17	48.5	112.2	17	0	1.000	41.5	84.2	49.2	12.9	33.9	38.2	10.7	14.6	73.4	8.9	34.8	43.6	24.5	18.2	10.3	4.2	21.5 11.8
LOSSES	6	48.0	106.0	0	6	.000	38.7	86.0	45.0	11.7	32.8	35.5	10.3	14.0	73.8	9.5	33.0	42.5	21.8	16.8	8.5	3.7	22.8 -6.2
NOVEMBER	7	48.3	111.4	5	2	.714	40.7	83.6	48.7	13.1	32.9	40.0	10.4	14.7	70.9	10.6	34.0	44.6	24.1	20.3	10.7	5.3	19.9 4.
DECEMBER	10	48.6	108.2	9	1	.900	40.0	86.2	46.4	11.7	35.0	33.4	10.7	14.1	75.9	9.1	35.8	44.9	23.2	17.4	10.6	4.4	21.4 11.
JANUARY	6	48.0	113.7	3	3	.500	42.0	83.5	50.3	13.5	32.2	42.0	10.7	14.7	72.7	7.2	32.2	39.3	24.5	15.8	7.5	2.2	24.8 2.2
0 DAYS REST	2	48.0	106.5	0	2	.000	36.5	86.0	42.4	11.5	37.0	31.1	14.5	18.5	78.4	11.5	30.5	42.0	19.5	15.5	7.0	3.5	21.0 -9.5
1 DAYS REST	7	48.6	113.9	7	0	1.000	42.1	84.4	49.9	11.6	31.3	37.0	11.4	14.9	76.9	9.3	34.7	44.0	24.3	17.9	10.6	3.9	20.4 11.9
2 DAYS REST	6	48.3	115.2	4	2	.667	42.5	87.2	48.8	13.3	34.5	38.6	11.0	15.7	70.2	8.0	35.2	43.2	25.7	19.0	10.7	4.3	23.7 4.8
3 DAYS REST	4	48.5	103.5	4	0	1.000	38.3	83.8	45.7	13.0	35.5	36.6	9.3	12.5	74.0	9.5	33.3	42.8	21.5	16.3	9.3	3.0	19.8 11.0
4 DAYS REST	1	48.0	127.0	1	0	1.000	49.0	83.0	59.0	21.0	36.0	58.3	5.0	8.0	62.5	10.0	39.0	49.0	28.0	20.0	10.0	2.0	16.0 25.0
5 DAYS REST	2	48.0	102.0	1	1	.500	38.0	79.5	47.8	9.5	29.5	32.2	10.0	13.0	76.9	5.5	34.5	40.0	25.0	18.5	10.5	6.0	24.5 3.0
6+ DAYS REST	1	48.0	98.0	0	1	.000	36.0	85.0	42.4	14.0	36.0	38.9	7.0	13.0	53.8	13.0	33.0	46.0	21.0	19.0	6.0	8.0	31.0 -7.0
PLAYERS		GP	MIN	PTS		FGM	FGA	FG%	3PM	3PA	3 <b>P</b> %	FTM	FTA	FT%	OREB	DREB	REB	AST	TOV	STL	BLK	C PF	+/-
DEONTE BURTON	N	9	13.7	3.3	1	1.1	2.4	45.5	0.2	0.6	40.0	0.4	0.9	50.0	0.0	0.3	0.3	0.9	1.0	0.2	0.2	2.0	) -1.3
ISAAC HAAS		20	16.7	6.9	2	2.7	4.7	56.4	0.0	0.0	0.0	1.0	1.8	55.6	1.6	4.3	5.8	0.8	1.6	0.4	0.6	2.8	3 -0.3
JARRELL BRANT	LEY	20	31.5	18.3	3 6	6.7	13.2	51.0	1.4	4.4	31.0	2.2	3.0	72.9	1.2	6.2	7.4	3.6	3.2	1.8	0.4	2.7	4.6
JUSTIN WRIGHT-	-FOREM	IAN 18	26.7	16.2	2 6	6.1	13.2	45.8	1.9	4.8	39.1	1.6	1.8	87.5	0.4	2.1	2.5	2.5	2.9	0.9	0.2	2.1	3.6
JUWAN MORGAI	N	9	27.2	17.0	) (	6.7	9.6	69.8	1.2	2.2	55.0	1.3	2.0	66.7	3.0	5.3	8.3	2.8	1.0	2.1	1.8	4.1	9.8
KYLE CASTLIN		1	16.6	2.0	1	1.0	3.0	33.3	0.0	0.0	0.0	0.0	1.0	0.0	1.0	2.0	3.0	1.0	0.0	0.0	0.0	0.0	) 2.0
KYLE COLLINSW	ORTH	18	26.4	9.0	13	3.8	7.3	51.9	0.4	1.7	26.7	0.6	1.0	61.1	1.3	4.2	5.5	2.3	1.9	0.7	0.3	2.3	3 1.7
MALIK BENLEVI		18	18.3	4.7	1	1.7	4.7	35.3	1.0	3.2	31.0	0.2	0.4	57.1	0.9	2.9	3.8	0.5	0.6	0.4	0.5	1.3	2.2
MIKE SCOTT		20	21.4	8.5	3	3.3	7.7	42.5	1.1	2.5	42.0	0.7	0.8	87.5	0.7	1.9	2.6	4.0	1.5	0.9	0.1	1.6	i 3.8
MIYE ONI		13	30.5	12.2	2 4	4.0	10.5	38.0	1.8	5.5	32.4	1.6	2.0	80.8	0.5	4.8	5.3	4.2	2.2	1.3	0.8	2.5	5.5
NIGEL WILLIAMS	S-GOSS	11	29.9	15.5	5	5.7	11.5	50.0	1.3	3.3	38.9	1.9	2.4	80.8	0.3	4.0	4.3	5.3	2.5	1.5	0.2	1.9	8.1
PAUL WHITE		11	19.0	10.3	3	3.5	8.1	43.8	1.4	4.1	33.3	1.1	1.4	80.0	1.2	2.8	4.0	1.2	1.0	0.6	0.4	2.5	3.8
RODNEY PRYOR		20	21.4	9.2	13	3.5	7.3	47.3	1.2	3.1	37.7	0.7	0.9	72.2	1.1	2.7	3.8	1.7	1.0	0.9	0.3	2.2	3.9
TREVON BLUIET	т	23	29.3	14.2	2 4	4.8	10.5	46.1	2.7	6.6	41.4	1.2	1.4	84.4	0.3	2.8	3.1	2.7	1.9	1.2	0.2	2.0	) 3.7
WILLIAM HOWA	RD	15	30.4	13.1	4	4.9	8.9	54.5	2.1	4.7	43.7	0.9	1.3	70.0	1.1	4.4	5.5	2.1	1.7	1.6	0.7	2.2	2 4.7
WYATT WALKER		2	3.2	0.0	(	0.0	0.0	0.0	0.0	0.0	0.0	0.0	0.0	0.0	0.0	0.5	0.5	0.0	0.5	0.0	0.0	1.0	) -1.5
PLAYERS		GP	MIN	PTS		FGM	FGA	FG%	3PM	3PA	3 <b>P</b> %	FTM	FTA	FT%	OREB	DREB	REB	AST	тоу	STL	BLK	C PF	+/-
DEONTE BURTON	N	9	123	30	1	10	22	45.5	2	5	40.0	4	8	50.0	0	3	3	8	9	2	2	18	-12
ISAAC HAAS		20	334	137	5	53	94	56.4	0	0	0.0	20	36	55.6	31	85	116	15	32	7	12	56	-6
JARRELL BRANT	LEY	20	629	365	1	134	263	51.0	27	87	31.0	43	59	72.9	23	124	147	71	63	35	8	53	91
JUSTIN WRIGHT-	-FOREM	IAN 18	481	292	1	109	238	45.8	34	87	39.1	28	32	87.5	7	38	45	45	53	16	3	37	64
JUWAN MORGAI	N	9	245	153	6	60	86	69.8	11	20	55.0	12	18	66.7	27	48	75	25	9	19	16	37	88
KYLE CASTLIN		1	17	2	1	1	3	33.3	0	0	0.0	0	1	0.0	1	2	3	1	0	0	0	0	2
KYLE COLLINSW	ORTH	18	475	162	6	68	131	51.9	8	30	26.7	11	18	61.1	23	76	99	42	35	13	6	41	31
MALIK BENLEVI		18	330	84	3	30	85	35.3	18	58	31.0	4	7	57.1	16	52	68	9	11	8	9	23	39
MIKE SCOTT		20	429	170	6	65	153	42.5	21	50	42.0	14	16	87.5	14	38	52	80	30	17	2	32	75
MIYE ONI		13	396	158	4	52	137	38.0	23	71	32.4	21	26	80.8	7	62	69	55	28	17	10	32	71
NIGEL WILLIAMS	S-GOSS	11	329	171	(	63	126	50.0	14	36	38.9	21	26	80.8	3	44	47	58	28	16	2	21	89
PAUL WHITE		11	208	113	3	39	89	43.8	15	45	33.3	12	15	80.0	13	31	44	13	11	7	4	27	42
RODNEY PRYOR		20	428	183	(	69	146	47.3	23	61	37.7	13	18	72.2	21	54	75	33	20	17	5	43	78
TREVON BLUIET	Т	23	674	327	1	111	241	46.1	63	152	41.4	27	32	84.4	6	65	71	61	44	28	4	47	86

### 2019-20 WESTCHESTER KNICKS LAST FIVE GAMES STATISTICS

RECORD	GP	MIN	PTS	FGM	FGA	FG%	3PM	3PA	3 <b>P</b> %	FTM	FTA	FT%	OREB	DREB	REB	AST	TOV	STL	BLK	PF		+/-
3-2	5	48.0	115.2	42.2	85.6	49.3	13.8	34.0	40.6	10.0	15.2	65.8	12.8	34.2	47.0	23.8	17.6	5.8	4.6	19.	2	4.8
PLAYERS		GP	MIN	PTS	FGM	FGA	FG%	3PM	3PA	3 <b>P</b> %	FTM	FTA	FT%	OREB	DREB	REB	AST	тоу	STL	BLK	PF	+/-
AMIR HINTON		3	12.4	6.7	3.0	7.0	42.9	0.7	2.0	33.3	0.0	0.3	0.0	1.0	1.3	2.3	0.3	0.3	1.0	0.0	1.7	-2.7
ANDREW WHITE		5	31.2	10.4	3.8	9.6	39.6	1.6	5.2	30.8	0.6	0.8	75.0	0.6	3.0	3.6	1.2	1.6	0.6	0.0	3.6	4.4
IGNAS BRAZDEI	KIS	2	38.7	22.5	9.0	17.5	51.4	1.5	4.5	33.3	1.5	2.0	75.0	5.5	6.0	11.5	5.0	3.0	0.0	0.0	1.5	3.0
IVAN RABB		3	30.0	13.3	5.7	10.7	53.1	0.0	1.0	0.0	1.3	2.3	57.1	2.7	11.7	14.3	4.7	4.0	0.7	0.7	3.0	10.3
JJ MOORE		5	24.1	11.2	3.8	7.8	48.7	1.2	3.0	40.0	1.4	2.2	63.6	1.2	3.4	4.6	1.2	0.8	0.2	0.6	1.0	1.6
JOSH CUNNINGH	IAM	3	8.4	3.0	1.0	1.3	75.0	0.0	0.0	0.0	0.7	0.7	100	1.3	1.3	2.7	0.0	0.7	0.3	0.0	1.7	-0.7
KENNY WOOTEN		5	29.9	12.8	5.2	7.0	74.3	0.0	0.0	0.0	1.6	3.0	53.3	2.6	4.4	7.0	1.4	1.4	0.4	3.0	3.2	1.0
LAMAR PETERS		5	35.7	24.8	8.2	19.2	42.7	5.6	12.0	46.7	1.8	2.2	81.8	0.2	2.4	2.6	7.2	2.6	0.8	0.0	1.8	4.2
TIM BOND		5	17.7	6.6	2.4	5.6	42.9	0.8	2.2	36.4	0.6	0.8	75.0	0.2	2.8	3.0	3.8	3.8	1.6	0.4	2.0	-0.4
TYLER HALL		5	31.8	16.4	4.8	9.2	52.2	3.6	7.0	51.4	1.6	2.2	72.7	0.8	3.6	4.4	2.0	1.6	1.0	0.2	2.0	4.6
ZAK IRVIN		5	23.7	10.2	4.6	8.8	52.3	0.0	1.0	0.0	0.6	1.2	50.0	2.0	3.6	5.6	2.0	1.2	0.0	0.0	1.2	3.2

### 2019-20 WESTCHESTER KNICKS LAST TEN GAMES STATISTICS

RECORD	SP N	AIN	PTS	FGM	FGA	FG%	3PM	3PA	3 <b>P</b> %	FTM	FTA	FT%	OREB	DREB	REB	AST	TOV	STL	BLK	PF		+/-
6-4	10 4	8.0	111.8	42.1	88.9	47.4	12.3	34.7	35.4	9.2	13.6	67.6	11.7	37.4	49.1	24.1	16.9	6.7	5.0	21.	3	6.5
PLAYERS		GP	MIN	PTS	FGM	FGA	FG%	3PM	3PA	3 <b>P</b> %	FTM	FTA	FT%	OREB	DREB	REB	AST	TOV	STL	BLK	PF	+/-
AMIR HINTON		7	11.0	5.1	2.3	5.6	41.0	0.3	1.6	18.2	0.1	0.6	25.0	0.7	1.0	1.7	0.6	0.4	0.6	0.0	0.9	-4.7
ANDREW WHITE I	I	10	30.9	10.8	3.8	9.6	39.6	1.7	5.2	32.7	0.9	1.1	81.8	0.3	4.2	4.5	1.2	1.2	0.7	0.1	3.1	3.7
IGNAS BRAZDEIKI	S .	5	34.3	22.4	8.6	16.4	52.4	1.2	4.6	26.1	2.4	3.0	80.0	3.4	5.0	8.4	3.6	1.4	0.2	0.2	1.4	8.0
IVAN RABB		8	29.6	13.4	5.8	12.4	46.5	0.3	2.1	11.8	1.0	1.6	61.5	3.6	9.1	12.8	3.6	2.8	1.0	1.3	3.3	5.3
JJ MOORE		10	24.3	11.4	4.3	8.8	48.9	1.3	3.6	36.1	0.9	1.6	56.3	0.9	3.6	4.5	1.4	1.1	0.7	0.3	1.2	2.8
JOSH CUNNINGHA	М	6	6.6	3.7	1.3	2.0	66.7	0.0	0.0	0.0	0.7	0.7	100	1.0	1.0	2.0	0.0	0.3	0.2	0.0	1.2	-1.0
KADEEM ALLEN		3	23.9	7.3	2.0	8.3	24.0	1.3	4.0	33.3	1.0	1.0	100	0.7	5.3	6.0	2.7	2.7	1.3	0.3	2.0	3.3
KENNY WOOTEN		9	25.8	10.1	4.0	5.9	67.9	0.0	0.0	0.0	1.3	2.2	60.0	2.0	4.4	6.4	1.3	1.0	0.3	2.8	3.3	2.1
LAMAR PETERS		10	33.2	20.5	7.0	16.4	42.7	4.3	10.0	43.0	1.5	2.1	71.4	0.4	2.5	2.9	7.9	3.6	1.3	0.0	3.0	7.0
TIM BOND		10	16.7	6.8	2.7	5.5	49.1	0.6	1.9	31.6	0.5	0.7	71.4	0.3	2.3	2.6	3.1	2.9	0.9	0.5	2.6	-1.2
TYLER HALL		10	26.2	13.0	4.3	9.0	47.8	2.8	6.4	43.8	0.8	1.2	66.7	0.6	2.7	3.3	1.8	0.9	0.6	0.4	1.5	4.8
V.J. KING		1	5.8	0.0	0.0	2.0	0.0	0.0	2.0	0.0	0.0	0.0	0.0	0.0	3.0	3.0	0.0	0.0	0.0	0.0	1.0	3.0
ZAK IRVIN		10	25.2	10.3	4.5	8.4	53.6	0.2	1.1	18.2	0.6	1.0	60.0	1.5	5.1	6.6	1.6	1.6	0.4	0.0	1.6	7.9

## 2019 WESTCHESTER KNICKS NBA G LEAGUE WINTER SHOWCASE STATISTICS (2-0)

**MGM RESORTS** 

												<b>`</b>						
						3-POINT				R	EBOU	NDS						
NO	PLAYER	GP-GS	MIN	FGM-FGA	FG%	FGM-FGA	FG%	FTM-FTA	FT%	OFF	DEF	TOT	AST	PF-DQ	STL	TO	BLK	PTS/AVG
17	Brazdeikis, I	2-2	59:59	14-31	0.452	1-10	0.100	6-7	0.857	5	7	12/6.0	8	3-0	0	1	0	40/20.0
9	Peters, L	2-0	50:55	13-24	0.542	10-18	0.556	1-2	0.500	1	10	11/5.5	12	10-0	3	11	0	37/18.5
21	Moore, J	2-0	49:50	11-21	0.524	5-11	0.455	1-1	1.000	0	8	8/4.0	4	3-0	1	1	0	28/14.0
25	Rabb, I	2-2	46:19	11-28	0.393	2-6	0.333	1-2	0.500	8	16	24/12.0	5	7-0	1	3	1	26/13.0
3	White III, A	2-2	64:38	7-16	0.438	3-8	0.375	2-3	0.667	0	10	10/5.0	3	6-0	2	2	1	20/10.0
7	Irvin, Z	2-0	50:00	8-9	0.889	0-0	0.000	2-2	1.000	1	13	14/7.0	2	5-0	0	3	0	20/10.0
6	Hall, T	2-0	34:45	5-15	0.333	2-9	0.222	0-0	0.000	1	2	3/1.5	3	1-0	1	0	1	12/6.0
23	Bond, T	2-0	23:13	5-8	0.625	0-1	0.000	1-2	0.500	1	3	4/2.0	4	6-0	1	2	0	11/5.5
34	Cunningham, J	1-0	04:07	2-3	0.667	0-0	0.000	1-1	1.000	0	1	1/1.0	0	0-0	0	0	0	5/5.0
0	Allen, K	2-2	43:13	2-14	0.143	1-6	0.167	2-2	1.000	0	6	6/3.0	5	2-0	4	4	1	9/4.5
1	Wooten, K	2-2	43:09	2-7	0.286	0-0	0.000	2-2	1.000	2	10	12/6.0	2	8-0	1	2	5	8/4.0
14	Hinton, A	1-0	04:07	2-2	1.000	0-0	0.000	0-0	0.000	0	0	0/0.0	0	0-0	1	1	0	4/4.0
13	King, V	1-0	05:45	0-2	0.000	0-2	0.000	0-0	0.000	0	3	3/3.0	0	1-0	0	0	0	0/0.0
	Team											11				1		
	Westchester Kni	<b>cks</b> 2-10	480:00	82-180	0.456	24-71	0.338	19-24	0.792	19	89	119/59.5	48	52-0	15	31	9	220/110.0
	Team											16				0		
	OPPONENTS	2-10	480:00	63-167	0.377	17-68	0.250	22-37	0.595	16	71	103/51.5	32	42-0	13	31	8	180/90.0
				STRONG	SECOND	HALF PRO	DEI C K	NICKS DI	NST SIM	/ARM	ΔΤ	SHOWCA	SE					
					SECOND	TRUE I INC			121 211	min			- L					

LAS VEGAS, Dec. 20, 2019 – The Westchester Knicks dominated the second half and earned a 120-91 victory over the Greensboro Swarm on Day Two of the 2019 MGM Resorts NBA G League Winter Showcase.

The Knicks shot 56.2 percent from the field and outscored the Swarm 67-48 after halftime to pull away for the win. Westchester also commanded the boards, outrebounding Greensboro 28-15 in the second half.

Lamar Peters went 8-for-12 from the field for 23 points and added six assists for the Knicks in the matchup. The guard has now averaged 20.2 points and 7.6 assists over his last five games. Two-way center Ivan Rabb also added 18 points and 15 rebounds for his fifth double-double of the season.

Two-way forward Robert Franks was a bright spot for the Swarm, coming off the bench for 20 points, while starting forward Jalen McDaniels, on assignment from the Charlotte Hornets, netted 14 points and grabbed 10 boards.

The Knicks (6-9) will wrap up their Winter Showcase on Sunday when they play the Oklahoma City Blue at 1:30 p.m. PT. The Swarm (4-12) will face the Erie Bayhawks on Sunday at 3:30 p.m. PT.

#### DUO OF BRAZDEIKIS AND MOORE LEAD KNICKS TO SECOND WIN AT SHOWCASE

LAS VEGAS, Dec. 22, 2019 – Guard Ignas Brazdeikis and forward JJ Moore each scored 21 points to pace the Westchester Knicks to a 100-89 win over the Oklahoma City Blue on Day Four of the 2019 MGM Resorts NBA G League Winter Showcase.

Moore came off the bench for Westchester and went 8-for-14 from the field and knocked down four of his eight threes in 27 minutes of play. Guard Lamar Peters followed up his strong Winter Showcase debut from Friday (23 points, six assists) with 14 points, seven rebounds and six assists.

Guard Luguentz Dort and forward Kevin Hervey both scored 18 for the Blue.

Westchester improves to 7-9 with the victory while Oklahoma City stands at 5-11.

Lamar Peters was named to the NBA G League Winter Showcase Second-Team

#### WESTCHESTER'S RECORD WHEN... Overall... ..11-13 At home (excludes Showcase) ..... .....3-7 At home (includes Showcase) ..... .....3-7 On the road (excludes Showcase)..... ..4-6 On the road (includes Showcase) ..... 4-6 NBA G League Showcase ..... ....2-0 Against Eastern Conference..... 9-12 Against Western Conference..... ....2-1 After a win ..... .....4-6 After a loss ..... ..7-6 In overtime .... In double overtime..... In triple overtime ..... In postseason ..... Games decided by 1-3 points ..... ..0-2 Games decided by 4-5 points ..... 1-7 Games decided by 6-10 points ..... ..3-4 Games decided by 11-20 points ..... .....6-5 ....1-0 Games decided by 20+ points..... ..11-9 Scoring 100+ points ..... Scoring under 100 points ..... ...0-4 Opponent scores 100+ points ..... 6-11 Opponent scores under 100 points ..... ...4-3 Shooting under 44 percent..... .....1-7 Shooting 44-49 percent ..... Shooting 50-54 percent ..... ..3-1 Shooting 55-59 percent ..... .....1-0 Shooting 60 percent or higher..... 5-2 Outrebound opponent ..... Opponent outrebounds Westchester ..... ...5-11 Rebounds are even.....1-0 Creates more turnovers ..... .7-5 Opponent creates more turnovers ..... 2-4 Turnovers are even ..... 2-4 Opponent scores more points off turnovers..... 5-6 Points off turnovers are even..... ...0-1 Scores more points in the paint ..... 10-5 Opponent scores more points in the paint..... ....2-6 Points in the paint are even..... .....0-1 Scores more 2nd chance points ..... 5-3 Opponent scores more 2nd chance points ..... 5-9 2nd chance points are even..... .....1-1 Scores more fast break points..... ..4-3 Opponent scores more fast break points ......6-10 Fast break points are even .....1-0 Scores more bench points ..... .....8-9 Opponent scores more bench points ..... 3-4 Bench points are even ..... On Monday. 0-2 On Tuesday.. ....1-2 On Wednesday ..... ..2-3 On Thursday ..... ....1-0 On Friday..... ..2-3

#### LAST TIME OUT

LAKELAND, FL – January 11, 2020 – The Westchester Knicks, the official NBA G League affiliate of the New York Knicks, ended a two-game slide with a 112-106 win over the Lakeland Magic, Saturday evening at RP Funding Center.

In a matchup featuring two of the league's best defensive teams, three misses by Lakeland (12-10) and two by Westchester (11-3) prohibited scoring for about the first two minutes. Lamar Peters severed the drought draining a three-pointer at 10:14 to roll out scoring by either team and another less than two minutes later to put the Knicks up two, 6-4. The Magic responded with an 8-0 run that included a three from Hassani Gravett and Andrew Rowsey, the team's premier shooters, to put the hosts ahead by six, 12-6 at 7:17.

Amid a 12-6 run by the Knicks, New York Knicks assignee Ignas Brazdeikis scored seven of the team's points to knot scoring at 18-up at 3:49. Near balanced scoring for the duration of the period saw the two clubs separated by just two points, the Knicks owning the 32-30 lead.

The Knicks opened up an eight-point lead in the second, its largest before the break, in the last two minutes of the half. The Knicks would maintain that threshold heading into the locker-room, 62-54.

Zak Irvin drove to the cup at the 7:11 mark of the third quarter rewarding Westchester its largest lead all game up 17, 75-58. Vic Law and Gravett added eight and seven points, respectively, for the rest of the quarter and the Magic owed just ten points before the fourth began, 90-80.

Kenny Wooten credited a slam but was the only hint of Knicks' offense for about the first five minutes of the final period. Subsequently, the Magic filed 10 points to fill all but two of their deficit at 7:08. Both teams traded baskets for the next two minutes. Westchester opened up another double-digit lead in large part to Wooten adding six points by the 1:33 mark. A pair of three-point heaves and trips to the foul line for Lakeland paled a successful comeback and six-point setback charged Lakeland its only loss of the three-game series.

Brazdeikis registered a double-double made up of team-highs of 21 points, 14 rebounds and matched with five assists. Peters scored 20 points and dished five helpers. Wooten matched his career-high, 18 points, for a third time this season to go along with nine boards.

Law (28) and Rowsey (27) led the Magic in scoring. Roswey nailed four triples.

#### NEW YORK KNICKS SIGN KENNY WOOTEN TO TWO-WAY CONTRACT

NEW YORK – January 14, 2020 – The New York Knicks announced today that the team has signed Westchester Knicks forward Kenny Wooten to a Two-Way contract. Terms of the deal were not disclosed.

Wooten, 6-8, 235 pounds, has appeared in all 24 games for Westchester this season earning 16 starts. In 24 minutes per game, the forward is averaging 7.7 points on 66-percent shooting, 5.9 rebounds and 1.2 assists. Through Westchester's last five, which includes two career-high 18-point performances, Wooten is averaging 15.5 points on 75.7-percent.

As the NBA G League's second-leading shot-blocker, Wooten is raising for 3.43 blocks per game. He is the first player in franchise history with eight games of at least five blocks in a single season. Against Grand Rapids Drive (11/20), Wooten registered a franchise-tying eight rejections to go along with nine points and 10 rebounds.

The Stockton, CA-native was eligible for the 2019 NBA Draft following his sophomore season at Oregon and signed a contract with the New York Knicks on Sep. 9. As a member of the New York Knicks Las Vegas Summer League entry, Wooten averaged 1.8 points, 3.0 rebounds, 2.5 blocks and 13.3 minutes across four games.

Wooten becomes the 11th player in Westchester Knicks history, first under first-year head coach Derrick Alston, to receive an NBA call-up. The Knicks led the NBA G League in call-ups through 2017-19 with nine.

On Saturday .....

On Sunday.....

4-3

.....1-0

#### RECAP - 1/10/20 - at LAKELAND MAGIC

LAKELAND, FL – January 10, 2020 – The Westchester Knicks, the official NBA G League affiliate of the New York Knicks, led the Lakeland Magic for most of the game but last second defensive lapses saw the Magic come away with the 122-120 win Friday evening at RP Funding Center.

After the Magic (12-10) trailed by 12, the Knicks' (10-13) largest advantage all game, less than four minutes into the fourth quarter 100-88, Lakeland outscored Westchester 25-18 over the next seven minutes. Down just five, 118-113 at 2:50, Hassani Gravett nailed a triple for the Magic and JJ Moore cut to the basket for two to help push the Knicks back up four with 82 seconds left.

A defensive breakdown for the Knicks provided Melvin Frazier Jr. a wide open three on the feed from Vic Law which saw the hosts behind just one with 27.1 seconds remaining. After the Magic cashed in on a gifted free-throw which tied the game at 120-up, a half-court inbounds play ultimately saw Law sink a floater as time expired and Lakeland secured the dramatic comeback.

Lakeland capitalized 24 points off of the Knicks 15 turnovers. Lakeland also committed 15 turnovers, but Westchester converted 11 points off the miscues.

Peters led the Knicks in scoring and assists for the 11th and 15th time, respectively, finishing with 29 points and six assists. Peters also swished seven triples, his third game with at least that much. New York Knicks assignee Ignas Brazdeikis scored 21 points on 50-percent, hauled nine boards and dished five dimes. Kenny Wooten tied his career-high with 18 points and grabbed six rebounds.

For the hosts, Andrew Rowsey captured 33 points and five three-pointers. Frazier Jr. ended with 31 points, which included five triples, and eight rebounds.

#### **RECAP - 1/7/19 at DELAWARE BLUE COATS**

WHITE PLAINS, NY – January 7, 2020 – The Westchester Knicks, the official NBA G League affiliate of the New York Knicks, fell 122-109 to the Delaware Blue Coats, Tuesday evening at Westchester County Center.

The Knicks (10-12) shot 52.5-percent from the field and 44.4-percent from deep in the first quarter. Tyler Hall caught fire early going 3-for-3 from the perimeter to lead Westchester with nine in the period. Similar momentum carried them in the second quarter, where Hall also led the Knicks with two three-pointers on perfect shooting. However, just two points separated the clubs at the break in part to Delaware clicking on the outside too (5-for-12 from distance). Knicks led 32-30 after 24 minutes.

In the third quarter, Delaware (12-8) continued to connect from far outscoring the Knicks 15 to 10 points on strictly downtown shooting prowess and containing the hosts to just 21.1-percent from the field. The Blue Coats also benefitted 14 points off of eight Knicks' turnovers while the Knicks failed to convert on Delaware's three miscues. Delaware outscored Westchester 31-18 in the frame and led by five prior to the fourth.

In the final quarter, the Blue Coats went up by as many as 16 points. Without converting at opportunities at the stripe and unable to come up with stops in waning time, Delaware would escape with the 13-point victory.

Hall bested his 20-point career performance from a game ago with 22 tonight. His six three pointers made on the evening is also a personal best. Lamar Peters led the Knicks with 23 points and 11 assists for his double-double. Kenny Wooten raised for seven blocks, one short of his career superlative.

For the visitors, Marial Shayok sank five triples on 50-percent for a team-leading 25 points. Jared Brownridge scored 20 points off the bench.

#### LP IN WINS AND LOSSES (AS OF 12/29)

Lamar Peters is averaging 17.3 ppg on 43.9-percent shooting in wins and 15.8 ppg on 41.8-percent shooting in losses. The point guard is averaging 7.6 apg in wins and only 5.4 assists in losses. From the perimeter, Peters is connecting on 3.9 three pointers on 43.1-percent in victories and just 2.9 three pointers on 39.2-percent in losses. He turns the ball over 4.3 times in losses and 3.9 times in wining outcomes.

#### BENCH MOB (AS OF 1/9)

The Knicks bench has scored 910 points of the team's 2363 points this season. Westchester's reserves account for 38.5-percent of the team's offense. JJ Moore, who has come off the bench for all but one game this season (Erie 12/28), has credited 23.5-percent of the bench's offense (214/910 points). The Knicks bench has also outscored their opponent's reserves 15 of 22 times.

#### STARTER LP VS. RESERVE LP (AS OF 1/9)

As a reserve, Lamar Peters has credited 19.2-percent of Westchester's scoring offense (166/863 points). He averages 18.7 points (206 total) as a starter (11

games) and 15.1 points (166 total) as a reserve (11 games). Westchester is 5-6 when LP comes off the bench and 5-6 when he starts.

#### KNICKS ACQUIRE CUNNINGHAM; WAIVE GILDER-TILBURY

WHITE PLAINS, NY – December 16, 2019 – The Westchester Knicks, the official NBA G League affiliate of the New York Knicks, announced today that the team has acquired forward Josh Cunningham and waived forward Kavin Gilder-Tilbury.

Cunningham, 6'7, 220, attended Bradley (2014-15) and Dayton (2015-19). With the Flyers, Cunningham scored 964 points in three season which slots him 52nd all-time in the program's history. The three-time captain was named to the NABC Second Team All-District and elected to the All-Atlantic 10 Third Team as a junior and senior. The Chicago native led the Flyers in free throw shooting (.623, 94-of-151) and concluded his collegiate career second best all-time with a career field goal percentage of .649 (367-of-574).

Most recently, Cunningham played for Leiden in FIBA Europe Cup averaging 4.0 points, 4.0 rebounds and 0.9 assists.

Gilder-Tilbury, 6'7, 210, was originally picked up by Westchester prior to the start of Training Camp and again on November 22. He averaged 0.8 points, 0.8 rebounds and 0.3 assists in four games played.

#### HOW MANY SHOTS YOU TOOK ... A LOT

Westchester attempted 104 shots against Wisconsin (11/22). Most field goal attempts by Westchester in a regulation (non-OT) game:

- 115 4/03/2015
- 104 3/16/2019
- 104 11/22/2019

#### **WOOT'S BLOCK PARTY**

Against Grand Rapids (11/20), Kenny Wooten, who led Westchester (1-4) in rejections each game previous, registered a franchise-tying eight blocks to go along with nine points and 10 rebounds.

#### SEVEN OR MORE BLOCKS IN A SINGLE GAME IN WESTCHSTER KNICKS HISTORY

PLAYER	DATE	OPPONENT	W/L	BLOCKS
Jordan Bachynski	4/1/15	lowa	L	8
Kenny Wooten	11/20/19	Grand Rapids	L	8
Luke Kornet	11/8/18	Raptors	L	7
Kenny Wooten	1/7/20	Delaware	L	7

#### SEVEN OR MORE MADE THREE-POINTERS IN A SINGLE GAME IN WESTCHSTER KNICKS HISTORY

PLAYER	DATE	OPPONENT	W/L	3PM
Lamar Peters	1/4/20	Windy City	W	10
John Jenkins	11/10/18	Lakeland	W	9
Chasson Randle	12/16/16	Texas	W	9
Andrew White III	11/13/19	Greensboro	W	9
Walker Russell	4/3/15	Delaware	L	8
Nigel Hayes	2/24/18	Raptors	W	7
Luke Kornet	11/18/18	Erie	W	7
Von Wafer	2/22/17	Fort Wayne	W	7
Chasson Randle	12/18/16	Austin	W	7
Andrew White III	11/16/19	Oklahoma City	L	7
Lamar Peters	12/20/19	Greensboro	W	7

#### 2018-19 SEASON HIGHLIGHTS

#### **USA BASKETBALL**

John Jenkins was selected to the USA World Cup Qualifiers for the November games which finished 1-1. Stephen Zimmerman was selected to the USA World Cup Qualifiers for the February games which finished 2-0.

#### **FIRST TRIPLE OVERTIME BATTLE**

On February 28, 2019 the Westchester Knicks (25-18) endured a franchise first triple-overtime battle at the Greensboro Swarm (21-20) but fell, 122-116,

Thursday afternoon at The Fieldhouse.

#### MIKE MILLER EARNS 100th VICTORY

On February 8, 2019 the Westchester Knicks (21-16) topped the visiting Canton Charge (12-22), 112-96, behind a career-high performance from Devon Baulkman Friday evening at Westchester County Center. With the win, then-head coach Mike Miller earned his 100th career victory.

#### **PLAYER OF THE WEEK**

On February 11, Billy Garrett was named the NBA G League Player of the Week as announced by the league Monday afternoon. In a 2-0 week for Westchester, Garrett averaged a team-leading 30.0 points on 51.2-percent shooting, 3.5 rebounds, 7.0 assists, 1.5 steals and drained four triples.

#### TRIPLE-DOUBLE

On March 7, 2019, Kadeem Allen of the Westchester Knicks (27-18), became the second player in franchise history to record a triple-double in a 127-118 win over the Windy City Bulls (27-18) Thursday afternoon at Westchester County Center. Allen, who is a Two-Way Player, registered 16 points on 54.6-percent shooting, a career-high 12 rebounds and 12 assists. His triple-double performance is just the fifth of its kind in Westchester Knicks history.

#### 2018-19 ALL-NBA G LEAGUE DEFENSIVE TEAM

On April 3, 2019, Two-Way Player Kadeem Allen of the Westchester Knicks, was named to the 2018-19 NBA G League All-Defensive Team as announced by the league office Wednesday afternoon.

In 39 games played, Allen, 6'3, 200, ranked top-20 in the G League in steals per game (1.5). His season- high stood at four steals which he registered at Long Island (12/20).

His 5.5 rebounds per game ranked top-30 but top-10 among guards who appeared in at least 39 contests. His 1.1 offensive rebounds slotted him 12th among guards who appeared in at least 39 games.

#### FRANCHISE RECORD BLOWOUT

On November 23, 2018, the Westchester Knicks (7-3), downed the visiting Wisconsin Herd (1-7), 131-75, Friday night at the Westchester County Center. The 56-point margin of the victory set a franchise record while it also marked the first time a team won by 50-plus points since the Raptors 905 dominated Texas, 136-80 on February 5, 2016.

Luke Kornet netted a game-high 25 points on 57.1-percent shooting. The forward also swished five triples on a 71.4-percent shooting clip. New Orleans Flex Assignee Kenrich Williams notched a double-double comprised of 15 points and 13 rebounds, including three on the offensive glass.

#### KNICKS' WIN MAKES HISTORY

On December 5, 2018, the Westchester Knicks (12-3), topped the visiting South Bay Lakers (6-8), 103-89, on Wednesday evening at the Westchester County Center. The win makes seven straight-setting a new franchise record.

New Orleans Pelicans Two-Way Player Trevon Bluiett netted a career-high 29 points on 62.5-percent shooting. The reserve drained a game-high five triples on 45.5-percent shooting. Affiliate player Kadeem Allen reached double-figures for the third consecutive game tallying 19 points. Pelicans Flex Assignee Kenrich Williams added 12 points and 10 rebounds off the bench.

#### FIRST PLAYOFF VICTORY

On March 27, 2019, the Westchester Knicks (30-21), ended the Windy City Bulls' season (27-24), 95-82, in the first round of the 2019 NBA G League Playoffs, Wednesday evening at the Westchester County Center. The postseason win was the first for the franchise.

Billy Garrett (20 points, 12 assists), Jameel Warney (20 points, 14 rebounds) and Zak Irvin (19 points, 14 rebounds) all earned a double-double in the win. New York Knicks assignee, Luke Kornet, added 14 points and nine boards.

#### **OFF SEASON HIGHLIGHTS**

#### MILLER NAMED TO NEW YORK KNICKS COACHING STAFF

The New York Knicks announced August 19, the addition of Westchester Knicks head coach Mike Miller to the Knicks coaching staff. Miller joins the Knicks after four seasons (2015-19) with the Westchester Knicks, the NBA G League affiliate of the New York Knicks.

Miller, 55, joined Westchester as the third head coach in franchise history on October 6, 2015. Miller compiled a 108-92 (.540) record with the team. In 2017-18, Miller guided the Knicks to a franchise-record 32 victories as Westchester finished with the best record in the Eastern Conference and earned the Atlantic Division title for the first time in franchise history. He was named 2017-18 NBA G League Dennis Johnson Coach of the Year.

#### DERRICK ALSTON NAMED WESTCHESTER KNICKS HEAD COACH

The Westchester Knicks, the official NBA G League affiliate of the New York Knicks, named Derrick Alston as the team's new head coach on August 20. Elevated from assistant coach, Alston becomes the fourth head coach in team history and succeeds Mike Miller who recently joined the New York Knicks coaching staff.

"I am grateful for the opportunity to become the new head coach of the Westchester Knicks and to continue the development of our young and talented players, both on and off the court." Alston said. "I want to thank Steve Mills, Scott Perry, Craig Robinson and the entire Knicks organization for this opportunity and continued support. I'm eager to get started."

"Derrick has been an integral part of this organization and what we are building in both New York and Westchester," said Craig Robinson, vice president of player development and Westchester Knicks general manager. "His appointment, after an extensive search, is a continuation of the development and success our players have enjoyed. Derrick has a unique vantage point and knows from experience the process of developing into an NBA player. His experience combined with his natural teaching ability and leadership skills make him the ideal coach to carry out the Westchester Knicks vision."

Alston spent the last four seasons as an assistant for Westchester helping guide the franchise to a 108-92 (.540) record. Alston helped Westchester capture its first-ever postseason victory earlier this year.

#### WESTCHESTER KNICKS ANNOUNCE 2019-20 COACHING STAFF ADDITIONS

The Westchester Knicks, the official NBA G League affiliate of the New York Knicks, and first-year head coach Derrick Alston, announced the hiring of Lisa C. Willis and Allen Deep as assistant coaches on October 28.

"The Westchester Knicks continue to be a vital part of our player development program at the New York Knicks," said Steve Mills, President, New York Knicks. "Today, we've added two talented coaches who will improve our players' skills both on and off the court."

Willis comes to the Knicks following the completion of the NBA's Assistant Coaches Program (ACP), a program formed by the NBA G League's Player Development department, providing an educational conduit for former NBA, WNBA and NBA G League players to coaching and front office opportunities. Current Westchester assistant, Keith Bogans, is also a product of this initiative.

A former fifth overall pick in the 2006 WNBA Draft, Willis played her first two seasons with the Los Angeles Sparks before spending time with the New York Liberty (2007-08). At UCLA (2002-06), the Long Beach, Calif. native was recognized as the nation's best defender by ESPN's Nancy Lieberman. She later graduated as the Bruins' all-time three-point leader and second all-time in then-PAC-10 history and ranked ninth all-time in scoring.

Deep arrives to Westchester by the way of the Maine Red Claws, the official NBA G League affiliate of the Boston Celtics. During his time, two players received an NBA Call-Up including current Knick, Andrew White III, who spent time with the Atlanta Hawks in 2018.

A graduate of Indiana University of Pennsylvania (2008) and the University of Akron (2017), Deep also serves as Support Staff/Player Development Assistant for USA Basketball and has since 2016.

"I am very excited to welcome Allen and Lisa to our Westchester Knicks family," head coach Derrick Alston began. "Lisa has had the benefit of playing professionally and winning at the highest levels. Given Lisa's acumen for the game, there is no doubt in my mind that her transition to the sideline will be seamless."

Alston continued, "Deep has shared spaces with some of the NBA's most esteemed coaches and has experience developing high level guys. Deep also has a great understanding of the NBA and G League landscape and will be a valuable asset for our organization as we continue to develop the next crop of potential NBA players!"

#### KNICKS TRADE RETURNING RIGHTS, DRAFT PICK FOR ANDREW WHITE III

On August 29, the Westchester Knicks, the official NBA G League affiliate of the New York Knicks, traded the returning player rights to Billy Garrett and its 2019 NBA G League Draft second round pick to the Maine Red Claws in exchange for the returning player rights to Andrew White III.

Most recently, White III, 6'7, 210, competed with the New York Knicks' summer league team. Across four games, he averaged 3.8 points on 40-percent shooting, 0.8 rebounds and 0.3 assists in almost nine minutes.

Going undrafted in the 2017 NBA Draft out of Syracuse (2016-17), Nebraska (2015-16) and Kansas (2012-14), the forward spent the last two seasons with Maine, the NBA G League affiliate of the Boston Celtics, the Atlanta Hawks and then-affiliate Erie Bayhawks.

In 2018, White III signed a two-way contract with Atlanta. On February 14, he made his NBA debut, scoring a team-high 15 points in 17 minutes off the bench in a loss to Detroit. In 15 games with the Hawks, he averaged 4.6 points, 2.3 rebounds and 0.4 assists.

With the Red Claws last season, White III started 40 of the 50 games he appeared in averaging 12.9 points on 42.6-percent shooting, 3.8 rebounds, 1.0 assist, 0.5 steals and 0.3 rejections. Knocking down 2.4 triples a game, he shot 37.6-percent from downtown.

#### KNICKS RECEIVE RETURNING RIGHTS TO JJ MOORE FOR PAUL WATSON

On October 15, the Westchester Knicks, the official NBA G League affiliate of the New York Knicks, announced it acquired the returning rights to JJ Moore and the 2019 NBA G League fourth overall pick from the Raptors 905 in exchange for the returning rights to Paul Watson and the 22nd pick in the third round.

JJ Moore, 6'6, 215, last appeared in the G League in 2017-18. Last season, he exhausted one year of his returning rights previously owned by Raptors 905 (originally traded from Long Island Nets) playing for CD Las Animas and Asociacion Deportiva Atenas. Concluding the 2018-19 season with Atenas, Moore averaged 12.5 points on 40.9-percent shooting, 1.2 rebounds and 1.3 assists per game.

Across two seasons (2016-18) with the Long Island Nets, Moore averaged 10.9 points on 46.4-percent shooting, 2.7 rebounds and drained 30.3-percent of his perimeter looks. In 2017, Moore competed in the NBA Summer League with the club's NBA affiliate, the Brooklyn Nets.

The Brentwood, NY native averaged 7.9 points and 2.6 rebounds over his four-year collegiate career with Pittsburgh (2010-13) and Rutgers (2013-14).

#### 2019-20 WESTCHESTER KNICKS TRANSACTIONS

						201	9-20		лсні			II сл.	TAIN D		-									
PLAYER		DATE		TRAM	ISACTI	ON					lgnas	Brazde	ikis			11/23/1	19	Assig	nment	via New	v York K	nicks		
											lgnas	Brazde	ikis			11/26/1	19	Recal	led to N	lew Yor	k Knick	S		
Andrew White III		8/29/	19					ne Red			Kadee	em Alle	n			12/2/19	)	Trans	ferred t	o New Y	York Kn	icks		
JJ Moore		10/15	/19					tors 90			Kadee	em Alle	n			12/2/19	)	Trans	ferred t	o Westo	chester	Knicks		
Ivan Rabb		10/23	/19	Signe	d Two-	Way c	ontract	t via Ne	w York	Knicks	lgnas	Brazde	ikis			12/4/19	)	Assig	nment	via New	v York K	nicks		
											lgnas	Brazde	ikis			12/4/19	)	Recal	led to N	lew Yor	k Knick	S		
2019-20 NBA G LEAGU	E DRAF	Т									Kadee	em Alle	n			12/13/1	19	Trans	ferred t	٥ New ۱	York Kn	icks		
Tyler Hall		10/26	/19	Roun	d 1/Pic	k 4							Tilbury			12/16/1	19	Waive						
Kerwin Roach Jr.		10/26	/19		d 1/Pic						Josh (	Cunning	Jham			12/16/1	19	Acqui	red via	Availab	le Play	er Pool		
Tim Bond		10/26	/19	Trade	acquis	ition v	ria Rio (	Grande	Valley	Vipers	Kadee	em Alle	n			12/17/1	19	Trans	ferred t	o Westo	chester	Knicks		
Kavin Gilder-Tilbury		10/26	/19	Trade	acquis	ition v	ria Rio (	Grande	Valley	Vipers		Brazde				12/17/1		Assig	nment	via New	v York K	nicks		
												Brazde				12/22/1	19	Recal	led to N	lew Yor	k Knick	S		
Abdulai Bundu		10/28		Tryou								ie Bullo				12/26/1					v York K			
Matthew Fisher-Davis		10/28	/19	Tryou	t							ie Bullo				12/26/1		Recal	led via	New Yo	rk Knicl	KS		
Nate Hickman		10/28	/19	Retur	ning R	ights					Kadee	n	12/26/1	19	Trans	ferred t	٥ New ۱	York Kn	icks					
Amir Hinton		10/28	/19				hester	via Nev	<i>w</i> York H	Knicks		Brazde				12/27/1	19	Assig	nment	via New	v York K	nicks		
Zak Irvin		10/28	/19		ning Pl						Kadee	em Alle	n			12/30/1	19	Transferred to Westchester Knicks						
VJ King		10/28	/19	Alloc	Allocated to Westchester via New York Knicks							Brazde	ikis			12/31/1	19	Recalled to New York Knicks						
Lamar Peters		10/28	/19	Alloc	Allocated to Westchester via New York Knicks							em Alle	n			12/31/1	19	Trans	ferred t	o New Y	York Kn	icks		
Kendall Smith		10/28	/19		Tryout							Brazde	ikis			1/10/20		5			v York K			
Tyrius Walker		10/28	/19		ning Pl						Ivan F					1/13/20					k Knicks			
Kenny Wooten		10/28				Westc	hester	via Nev	<i>w</i> York I	Knicks	Kenny Wooten 1/14/20					)			o-Way	Contrac	ct via Ne	w York		
Matthew Fisher-Davis		11/6/		Waiv														Knicks						
Tyrius Walker		11/6/	9	Waiv							Ignas Brazdeikis					1/15/20	)	Recalled via New York Knicks						
Abdulai Bundu		11/6/	9	Waiv	ed							y Woote				1/15/20		Trans	ferred t	o New Y	York Kn	icks		
Nate Hickman		11/6/	9	Waiv								y Woote				1/15/20					chester			
Kavin Gilder-Tilbury		11/6/		Waiv								Brazde				1/16/20					v York K			
Ignas Brazdeikis		11/9/						Knicks	;			em Alle				1/17/20		Trans	ferred t	o Westo	chester	Knicks		
Ignas Brazdeikis		11/10			led to I						lgnas	Brazde	ikis			1/17/20	)	Recal	led via	New Yo	rk Knicl	KS		
Ignas Brazdeikis		11/11						Knicks	5															
Ignas Brazdeikis		11/11	/19		led to I																			
Ignas Brazdeikis		11/18		-		via Ne	w York	Knicks	;															
Kendall Smith		11/22		Waiv																				
Kavin Gilder-Tilbury		11/22		Acqu																				
Ignas Brazdeikis		11/22		Recal	led to I	New Yo	ork Knie	cks																
Ignas Brazdeikis		11/22	/19	Assig	nment	via Ne	w York	Knicks	i															
MARGINS 1	2	3	4	5	6	7	8	9	10	11	12	13	14	15	16	17	18	19	20	21	22	23		
Won By:			1		1	2				1	1		2			1		1						
Lost By:	2	24	1	1	5	1	24		1	24	25	1	1	20	1	1	41	42	42	44	45	10.		
24 Won By:	25	26	27	28	<b>29</b> 1	30	31	32	33	34	35	36	37	38	39	40	41	42	43	44	45	46+		
Lost By:					'																			
200009.																								

### 2019-20 WESTCHESTER KNICKS BOX SCORE BREAKDOWN (LEADERS INCLUDES TIES)

PLAYER		POINTS				JNDS	ASSI	ISTS	BLK STL			SINGLE GAME LEADERS							
	10-19	20-29	30-39	40+	10-15	16+	5-10	11+	5+	5+	DBL-DBL	PTS	REBS	ASTS	STL	BLK	MIN		
Allen	5	2			2		7				1	2	2	6	5	2			
Bond	3						1							2	6	2			
Brazdeikis	3	6	1		2		3				1	6	3	1	2		4		
Hall	8	2					1							1	3	1	1		
Hinton	5	1										1	1	1	5				
Irvin	15						2						4	1	4		1		
King	1														2				
Moore	8	3			1						1	2	1		3	2			
Peters	8	12	1				13	4			4	11		16	9	1	7		
Rabb	14	1			9	1	2				9		14	1	3	4	3		
Smith																			
White III	12	2	2									3	1	1	5		8		
Wooten	8				2				8				1		3	19			

#### **KNICKS TEAM HIGHS**

DOINTC	122	@ Eria (12/7)
POINTS	IZD 122	@ Effe (12/7)
		@ Greensboro (12/14)
FIELD GOALS MADE		
	49	vs. Erie (12/28)
FIELD GOALS ATTEMPTED		vs. Erie (12/28)
3-POINT FG MADE		@ Windy City (1/4)
3-POINT FG ATTEMPTED	43	vs. Wisconsin (11/22)
FREE THROWS MADE		
FREE THROWS ATTEMPTED		@ Windy City (1/4)
		vs. Delaware (1/7)
OFFENSIVE REBOUNDS		
DEFENSIVE REBOUNDS		
TOTAL REBOUNDS	60	@ College Park (1/2)
ASSISTS		
STEALS		vs. Fort Wayne (11/26)
BLOCKED SHOTS		
		@ Greensboro (12/14)
		@ Canton (12/17)
TURNOVERS	24	vs. Lakeland (11/11)
		vs. Delaware (1/7)

#### **KNICKS TEAM LOWS**

		a (
POINTS	90	@ Canton (12/17)
FIELD GOALS MADE		
FIELD GOALS ATTEMPTED		
3-POINT FG MADE		
5-FUINT FG WADE		vs. willuy City (12/27)
3-POINT FG ATTEMPTED		vs. Grand Rapids (11/20)
FREE THROWS MADE		
		vs. Erie (12/28)
FREE THROWS ATTEMPTED		
OFFENSIVE REBOUNDS	6	@ Windy (ity (1/4)
DEFENSIVE REBOUNDS	27	vs. Grand Rapids (11/18)
TOTAL REBOUNDS		
ASSISTS		
STEALS		
BLOCKED SHOTS	0	@ Lakeland (1/11)
TURNOVERS	9	

#### **OPPONENT TEAM HIGHS**

POINTS		
FIELD GOALS MADE	46	
FIELD GOALS ATTEMPTED		@ Windy City (1/4)
3-POINT FG MADE		@Erie (12/7)
3-POINT FG ATTEMPTED	45	@ Erie (12/7)
FREE THROWS MADE		
FREE THROWS ATTEMPTED		vs. Wisconsin (11/22)
OFFENSIVE REBOUNDS		@ Erie (12/7)
DEFENSIVE REBOUNDS	46	@ Delaware (11/29)
TOTAL REBOUNDS		@ Oklahoma City (11/16)
		vs. Grand Rapids (11/20)
ASSISTS		vs. Delaware (1/7)
STEALS		@ Canton (12/17)
BLOCKED SHOTS	8	vs. Šanta Cruz (12/6)
	8	
TURNOVERS		

#### **OPPONENT TEAM LOWS**

POINTS	00	@ Oklahama (ity (12/22)
FIELD GOALS MADE		vs. Fort Wayne (11/26)
		@ College Park (1/2)
FIELD GOALS ATTEMPTED	75	vs. Fort Wayne (11/26)
3-POINT FG MADE	8	
3-POINT FG ATTEMPTED		
FREE THROWS MADE		
FREE THROWS ATTEMPTED		
OFFENSIVE REBOUNDS	6	vs. Fort Wayne (11/26)
DEFENSIVE REBOUNDS		@ Lakeland (1/11)
TOTAL REBOUNDS		@ Lakeland (1/11)
ASSISTS		@ Lakeland (1/11)
STEALS	4	@ Oklahoma City (12/22)
BLOCKED SHOTS		vs. Wisconsin (11/22)
		@ College Park (1/2)
TURNOVERS		

#### KNICKS INDIVIDUAL HIGHS

	115	
POINTS		Andrew White III @ Greensboro (11/13)
FIELD GOALS MADE		Ignas Brazdeikis vs. Grand Rapids (11/18)
FIELD GOALS ATTEMPTED		Ignas Brazdeikis vs. Grand Rapids (11/18)
3-POINT FG MADE		Lamar Peters @ Windy City (1/4)
3-POINT FG ATTEMPTED		Lamar Peters @ Windy City (1/4)
FREE THROWS MADE	6	Amir Hinton vs. Lakeland (11/11)
FREE THROWS ATTEMPTED	7	Amir Hinton vs. Lakeland (11/11)
OFFENSIVE REBOUNDS	7	Ivan Rabb vs. Erie (12/28)
	7	Ignas Brazdeikis @ Lakeland (1/11)
DEFENSIVE REBOUNDS		Ivan Rabb @ College Park (1/2)
TOTAL REBOUNDS		Ivan Rabb @ College Park (1/2)
ASSISTS		Lamar Peters @ Greensboro (12/14)
STEALS	4	Zak Irvin @ Greensboro (11/13)
	4	Kenny Wooten vs. Grand Rapids (11/20)
		Amir Hinton vs. Santa Cruz (12/6)
BLOCKED SHOTS	8	Kenny Wooten vs. Grand Rapids (11/20)
TURNOVERS	8	Ivan Rabb @ Windy City (1/4)
		Tim Bond vs. Delaware (1/7)
MINUTES	44:04	Andrew White III vs. Grand Rapids (11/18)

#### **OPPONENT INDIVIDUAL HIGHS**

	Andrew Rowsey @ Lakeland (1/10)
13	Milton Doyle @ Windy City (1/4)
	Milton Doyle @ Windy City (1/4)
5	Jordan Bone vs. Grand Rapids (11/18)
5	Bryce Brown @ Maine (11/23)
5	Tremont Waters @ Maine (11/23)
	Vlatko Cancar @ Erie (12/7)
5	Devin Cannaday @ Long Island (12/11)
5	Javon Bess vs. Erie (12/28)
5	Milton Doyle @ Windy City (1/4)
5	Marial Shayok vs. Delaware (1/7)
5	Jared Brownridhe vs. Delaware (1/7)
5	
5	Andrew Rowsey @ Lakeland (1/10)
5	Hassani Gravett @ Lakeland (1/10)
18	Milton Doyle @ Windy City (1/4)
9	Jaylen Adams vs. Wisconsin (11/22)
9	Jaylen Adams vs. Wisconsin (11/22)
	Nick Ward @ College Park (1/2)
7	Demajeo Wiggins @ Greensboro (11/13)
	Nick Ward @ College Park (1/2)
12	Kevin Hervey @ Oklahoma City (11/16)
	Juan Toscano-Anderson vs. Santa Cruz (12/6)
12	Henry Ellenson @ Long Island (12/11)
	Donta Hall vs. Grand Rapids (11/20)
16	Kavell Bigby-Williams @ Erie (12/7)
	Jordan Bone vs. Grand Rapids (11/20)
	Josh Gray @ Erie (12/7)
4	Jonathan Kasibabu @ Long Island (12/11)
	Josh Magette vs. Lakeland (11/11)
43:53	Milton Doyle vs. Windy City (12/27)
	33         13         36         5         5         5         5         5         5         5         5         5         5         5         5         5         5         5         5         7         12         12         12         16         13         5         4         9

			201	9-20 WES	ICHESTE	RKNICKS	REGULAR SEAS	ON GAME-BY-G	AME		
Date	Opponent	W/L	Team/Opp	Home	Road	Total	High Scoring	High Rebounds	High Assists	Opponent Scoring	Atte
Nov 11	LAKELAND	L	100-106	0-1	0-0	0-1	Amir Hinton-24	Ivan Rabb-10	Lamar Peters-9	B.J. Johnson-30	1,33
Nov 13	@Greensboro	W	116-109	0-1	1-0	1-1	Andrew White III-39	Zak Irvin-7 Andrew White III-7	Lamar Peters-11	Robert Franks-26	2,07
Nov 16	@Oklahoma City	L	130-114	0-1	1-1	1-2	Andrew White III-32	Amir Hinton-9	Zak Irvin-4	Kevin Hervey-23	2,72
Nov 18	GRAND RAPIDS	L	96-94	0-2	1-1	1-3	Ignas Brazdeikis-36	Zak Irvin-9	Kadeem Allen-8	Sekou Doumbouya-28	110
Nov 20	GRAND RAPIDS	L	96-91	0-3	1-1	1-4	Lamar Peters-21	Kadeem Allen-11	Kadeem Allen-8	Donta Hall-25	100
Nov 22	WISCONSIN	L	112-106	0-4	1-1	1-5	Kadeem Allen-22	Ignas Brazdeikis-11	Lamar Peters-6	Rayjon Tucker-28	218
Nov 23	@Maine	L	118-108	0-4	1-2	1-6	JJ Moore-22	Ivan Rabb-8	Andrew White III- Tim Bond-4	4 Bryce Brown-29	241
Nov 26	FORT WAYNE	W	109-95	1-4	1-2	2-6	Andrew White III-17	Ivan Rabb-8	Kadeem Allen-8	lke Nwamu-20	109
Nov 29	@Delaware	L	110-93	1-4	1-3	2-7	Amir Hinton-15	Ivan Rabb-12	Kadeem Allen-4 Amir Hinton-4	Xavier Munford-21	179
Dec 4	SANTA CRUZ	W	104-100	2-4	1-3	3-7	Kadeem Allen-24 Ignas Brazdeikis-24	Ivan Rabb-8	Lamar Peters-6	Andrew Harrison-23	117
Dec 7	@Erie	W	123-106	2-4	2-3	4-7	Lamar Peters-23	Ivan Rabb-11	Kadeem Allen-6	Jalen Adams-21	203
Dec 11	@Long Island	L	119-106	2-4	2-4	4-8	Lamar Peters-25	Ivan Rabb-14	Lamar Peters-9	Jaylen Hands-28	624
Dec 14	@Greensboro	W	123-116	2-4	3-4`	5-8	Lamar Peters-23	JJ Moore-11	Lamar Peters-14	Caleb Martin-27	921
Dec 17	@Canton	L	104-90	2-4	3-5	5-9	Ignas Brazdeikis-21	Ivan Rabb-8 Zak Irvin-8	Kadeem Allen-5 Lamar Peters-5	Malik Newman-18	214
Dec 20	@ Greensboro	W	120-91	2-4	4-5	6-9	Lamar Peters-23	Ivan Rabb-15	Lamar Peters-6	Robert Franks-20	0
Dec 22	@ Oklahoma City	W	100-89	2-4	5-5	7-9	lgnas Brazdeikis-21 JJ Moore-21	Ivan Rabb-9 Zak Irvin-9	Lamar Peters-6	Luguentz Dort-18 Kevin Hervey-18	0
Dec 27	WINDY CITY	W	104-92	3-4	5-5	8-9	Ignas Brazdeikis-27	Ivan Rabb-15	Lamar Peters-13	PJ Dozier-25	218
Dec 28	ERIE	L	121-114	3-5	5-5	8-10	Lamar Peters-22	Ivan Rabb-13	Lamar Peters-8	Jalen Adams-20 Aubrey Dawkins-20	216
Dec 30	COLLEGE PARK	L	108-104	3-6	5-5	8-11	Lamar Peters-14	Kadeem Allen-12	Lamar Peters-10	Cat Barber-28	167
Jan 2	@College Park	W	113-94	3-6	6-5	9-11	Lamar Peters-21	Ivan Rabb-20	Tyler Hall-7	Nick Ward-17	109
Jan 4	@Windy City	W	122-108	3-6	7-5	10-11	Lamar Peters-31	Ivan Rabb-14	Ivan Rabb-8 Lamar Peters-8	Milton Doyle-34	341
Jan 7	DELAWARE	L	122-109	3-7	7-5	10-12	Lamar Peters-23	Kenny Wooten-10	Lamar Peters-11	Marial Shayok-25	106
Jan 10	@ Lakeland	L	122-120	3-7	7-6	10-13	Lamar Peters-29	Ignas Brazdeikis-9	Lamar Peters-6	Andrew Rowsey-33	117
Jan 11	@ Lakeland	W	112-106	3-7	8-6	11-13	Ignas Brazdeikis 24	lgnas Brazdeikis-24	lgnas Brazdeikis-5 Lamar Peters-5 Tim Bond-5	5 Vic Law-28	125

#### 2019-20 WESTCHESTER KNICKS REGULAR SEASON GAME-BY-GAME TOTALS

TEAM	DATE	FGM	FGA	FG%	3PM	3PA	3 <b>P</b> %	FTM	FTA	FT%	OR	DR	REB	AST	STL	BLK	TO	PF	PTS	+/-
LAKELAND	Nov 11	39	87	44.8	10	26	38.5	9	13	69.2	9	34	43	23	24	12	3	17	100	-6
@ Greensboro	Nov 13	43	84	51.2	16	36	44.4	10	14	71.4	13	30	43	27	19	10	5	22	116	7
@ Oklahoma City	Nov 16	40	95	42.1	14	33	42.4	10	12	83.3	10	30	40	14	10	7	6	28	114	-16
GRAND RAPIDS	Nov 18	37	79	46.8	9	26	34.6	6	10	60.0	9	27	36	21	21	6	5	15	94	-2
GRAND RAPIDS	Nov 20	32	79	40.5	9	23	39.1	10	15	66.7	10	35	45	20	19	11	8	19	91	-5
WISCONSIN	Nov 22	42	104	40.4	16	43	37.2	3	4	75.0	12	37	49	28	15	9	8	29	106	-6
@ Maine	Nov 23	41	91	45.1	14	37	37.8	8	11	72.7	11	29	40	24	9	7	9	20	108	-10
FORT WAYNE	Nov 26	43	87	49.4	14	31	45.2	5	7	71.4	9	29	38	26	13	15	10	18	109	14
@ Delaware	Nov 29	33	87	37.9	10	36	27.8	11	18	61.1	12	28	40	17	13	11	8	17	93	-17
SANTA CRUZ	Dec 4	41	85	48.2	9	33	27.3	9	16	56.3	10	30	40	20	17	9	8	26	104	4
@ Erie	Dec 7	49	91	53.8	14	33	42.4	7	13	53.8	10	34	44	25	15	5	5	13	123	17
@ Long Island	Dec 11	40	92	43.5	15	36	41.7	7	9	77.8	14	28	42	22	18	6	9	24	106	-13
@ Greensboro	Dec 14	46	92	50.0	11	30	36.7	13	16	81.3	17	38	55	34	15	3	10	26	123	7
@ Canton	Dec 17	34	79	43.0	8	32	25.0	8	13	61.5	8	37	45	22	23	8	10	23	90	-14
@ Greensboro	Dec 20	46	93	49.5	16	37	43.2	6	9	66.7	11	46	57	30	13	8	6	24	120	29
@ Oklahoma City	Dec 22	36	87	41.4	8	34	23.5	13	15	86.7	8	43	51	18	17	7	3	28	100	11
WINDY CITY	Dec 27	40	88	45.5	7	26	26.9	12	17	70.6	10	41	51	22	12	8	3	16	104	12
ERIE	Dec 28	49	105	46.7	12	39	30.8	3	8	37.5	14	33	47	27	15	7	5	23	114	-7
COLLEGE PARK	Dec 30	39	86	45.3	11	40	27.5	8	11	72.7	10	40	50	23	22	8	9	26	104	-4
@ College Park	Jan 2	44	98	44.9	12	36	33.3	7	12	58.3	18	42	60	25	14	9	3	24	113	19
@ Windy City	Jan 4	42	76	55.3	19	37	51.4	12	20	60.0	6	37	43	29	20	4	8	19	122	14
DELAWARE	Jan 7	36	82	43.9	13	35	37.1	14	20	70.0	13	34	47	21	24	2	9	21	109	-13
@ Lakeland	Jan 10	44	88	50.0	14	34	41.2	11	16	68.8	13	28	41	21	13	4	3	16	120	-2
@ Lakeland	Jan 11	46	86	53.5	11	27	40.7	4	6	66.7	15	28	43	21	15	11	0	16	112	6

#### 2019-20 OPPONENT REGULAR SEASON GAME-BY-GAME TOTALS

TEAM	DATE	FGM	FGA	FG%	3PM	3PA	3 <b>P</b> %	FTM	FTA	FT%	OR	DR	REB	AST	STL	BLK	TO	PF	PTS	+/-
LAKELAND	Nov 11	39	81	48.1	9	23	39.1	14	17	82.4	7	36	43	24	24	14	6	17	106	6
@ Greensboro	Nov 13	40	88	45.5	15	38	39.5	8	15	53.3	21	26	47	29	23	6	4	23	109	-7
@ Oklahoma City	Nov 16	46	91	50.5	17	41	41.5	11	18	61.1	19	40	59	19	15	7	7	25	130	16
GRAND RAPIDS	Nov 18	38	85	44.7	11	31	35.5	6	9	66.7	16	30	46	25	18	9	7	21	96	2
GRAND RAPIDS	Nov 20	38	93	40.9	9	30	30.0	8	13	61.5	19	40	59	27	18	8	4	24	96	5
WISCONSIN	Nov 22	37	83	44.6	9	35	25.7	19	26	73.1	12	44	56	24	18	7	1	13	112	6
@ Maine	Nov 23	44	89	49.4	16	41	39.0	10	15	66.7	14	38	52	28	17	5	7	17	118	10
FORT WAYNE	Nov 26	30	75	40.0	12	26	46.2	12	13	92.3	6	34	40	19	23	5	3	15	95	-14
@ Delaware	Nov 29	41	91	45.1	11	33	33.3	9	11	81.8	12	46	58	21	19	9	6	25	110	17
SANTA CRUZ	Dec 4	32	81	39.5	11	31	35.5	14	19	73.7	14	36	50	17	19	10	2	26	100	-4
@ Erie	Dec 7	38	97	39.2	18	45	40.0	8	11	72.7	21	36	57	20	19	8	3	23	106	-17
@ Long Island	Dec 11	38	87	43.7	15	39	38.5	19	21	90.5	12	35	47	21	12	10	8	19	119	13
@ Greensboro	Dec 14	42	85	49.4	12	31	38.7	12	20	60.0	9	28	37	27	11	8	5	23	116	-7
@ Canton	Dec 17	34	91	37.4	10	29	34.5	15	22	68.2	15	39	54	15	11	16	3	17	104	14
@ Greensboro	Dec 20	31	87	35.6	9	33	27.3	11	19	57.9	9	34	43	14	13	9	4	20	91	-29
@ Oklahoma City	Dec 22	32	80	40.0	8	35	22.9	11	18	61.1	7	37	44	18	18	4	4	22	89	-11
WINDY CITY	Dec 27	35	88	39.8	4	26	15.4	11	17	64.7	12	39	51	18	16	10	6	21	92	-12
ERIE	Dec 28	40	86	46.5	15	40	37.5	19	23	82.6	10	40	50	26	20	9	5	15	121	7
COLLEGE PARK	Dec 30	34	92	37.0	8	35	22.9	20	22	90.9	15	37	52	20	13	11	4	19	108	4
@ College Park	Jan 2	30	84	35.7	10	32	31.3	13	19	68.4	14	37	51	19	15	7	1	22	94	-19
@ Windy City	Jan 4	40	99	40.4	9	33	27.3	12	13	92.3	15	33	48	19	14	12	1	30	108	-14
DELAWARE	Jan 7	44	92	47.8	17	44	38.6	10	13	76.9	9	30	39	33	13	15	5	30	122	13
@ Lakeland	Jan 10	42	85	49.4	17	38	44.7	12	16	75.0	11	32	43	19	14	10	3	23	122	2
@ Lakeland	Jan 11	41	78	52.6	11	33	33.3	8	9	88.9	8	25	33	13	15	7	5	14	106	-6

						Larges	st lead	Pa	int	2nd C	hance	Fast	break	0ff	TO's	Be	nch
Opponent	Date	W/L	Score	Ties	LC	WCK	Opp	WCK	Орр	WCK	OPP	WCK	OPP	WCK	OPP	WCK	OPP
LAKELAND	Nov 11	L	106-100	9	11	7	13	48	44	14	12	16	23	22	24	35	23
@ Greensboro	Nov 13	W	116-109	0	0	20	0	44	48	15	22	8	9	17	30	24	31
@ Oklahoma City	Nov 16	L	130-114	5	1	6	19	26	52	12	24	9	11	11	11	26	71
GRAND RAPIDS	Nov 18	L	96-94	2	11	16	8	48	46	19	22	7	8	17	19	8	28
GRAND RAPIDS	Nov 20	L	96-91	4	12	13	12	40	52	2	17	9	10	21	16	34	37
WISCONSIN	Nov 22	L	112-106	2	7	3	15	42	56	12	10	11	12	20	16	44	62
@ Maine	Nov 23	L	118-108	4	19	2	20	40	50	13	20	11	13	22	15	57	31
FORT WAYNE	Nov 26	W	109-95	1	0	25	0	46	30	19	11	7	8	27	9	58	28
@ Delaware	Nov 29	L	110-93	5	2	1	29	32	44	12	18	4	9	15	14	61	43
SANTA CRUZ	Dec 4	W	104-100	6	7	8	10	54	36	7	9	8	2	24	25	38	62
@ Erie	Dec 7	W	123-106	1	2	19	14	58	40	15	15	8	2	23	15	66	25
@ Long Island	Dec 11	L	119-106	1	1	2	26	38	44	12	16	4	9	25	24	50	46
@ Greensboro	Dec 14	W	123-116	8	26	10	8	66	50	21	16	4	14	18	20	36	33
@ Canton	Dec 17	L	104-90	1	12	5	19	42	40	7	12	19	17	8	18	38	33
@ Greensboro	Dec 20	W	120-91	1	2	32	6	52	32	12	12	11	3	10	12	61	36
@ Oklahoma City	Dec 22	W	100-89	5	7	14	7	46	40	12	9	8	3	17	11	56	30
WINDY CITY	Dec 27	W	104-92	0	0	17	0	54	50	12	13	8	7	19	10	28	20
ERIE	Dec 28	L	121-114	3	6	8	14	64	50	16	10	13	8	33	21	40	27
COLLEGE PARK	Dec 30	L	108-104	2	1	21	4	50	40	13	19	16	6	18	23	42	21
@ College Park	Jan 2	W	113-94	3	2	24	2	52	34	8	14	9	13	24	11	44	41
@ Windy City	Jan 4	W	122-108	0	0	26	0	40	56	11	21	9	14	18	19	28	47
DELAWARE	Jan 7	L	122-109	7	11	15	16	44	44	17	6	4	15	16	39	37	57
@ Lakeland	Jan 10	L	122-120	8	18	12	8	56	40	19	12	2	14	11	24	35	4
@ Lakeland	Jan 11	W	112-106	1	6	17	6	54	48	20	8	10	10	21	15	28	12


#### 2019-20 WESTCHESTER KNICKS REGULAR SEASON AND POSTSEASON SCORE BY PERIOD

					N	VESTCHE	STER KN	ICKS						OPPOI	NENTS			
Date	Team	W/L	1st	2nd	1st Half	3rd	4th	2nd Half	OT	Total	1st	2nd	1st Half	3rd	4th	2nd Half	OT	Total
Nov 11	LAKELAND	L	23	17	40	27	33	60		100	24	18	42	35	29	64		106
Nov 13	@ Greensboro	W	34	32	66	20	30	50		116	24	26	50	25	34	59		109
Nov 16	@ Oklahoma City	L	29	34	63	31	20	51		114	42	31	73	30	27	57		130
Nov 18	GRAND RAPIDS	L	23	23	46	22	26	48		94	21	19	40	34	22	56		96
Nov 20	GRAND RAPIDS	L	25	27	52	20	19	39		91	22	24	46	18	32	50		96
Nov 22	WISCONSIN	L	19	31	50	24	32	56		106	30	23	53	27	32	59		112
Nov 23	@ Maine	L	35	22	57	21	30	51		108	37	27	64	26	28	54		118
Nov 26	FORT WAYNE	W	33	22	55	30	24	54		109	23	19	42	25	28	54		95
Nov 29	@ Delaware	L	20	28	48	23	22	45		93	26	27	53	30	27	57		110
Dec 4	SANTA CRUZ	W	24	19	43	31	30	61		104	32	21	53	25	22	47		100
Dec 7	@ Erie	W	24	33	57	34	32	66		123	27	34	61	25	20	45		106
Dec 11	@ Long Island	L	19	33	52	30	24	54		106	33	37	70	31	18	49		119
Dec 14	@ Greensboro	W	27	32	59	30	34	64		123	28	33	61	27	28	55		116
Dec 17	@ Canton	L	23	26	49	21	20	41		90	29	19	48	25	31	56		104
Dec 20	@ Greensboro	W	26	27	53	38	29	67		120	20	23	43	23	25	48		91
Dec 22	@ Oklahoma City	W	31	18	49	28	23	51		100	23	28	51	18	20	38		89
Dec 27	WINDY CITY	W	29	24	53	22	29	51		104	18	20	38	24	30	54		92
Dec 28	ERIE	L	21	30	51	30	33	63		114	33	26	59	23	39	62		121
Dec 30	COLLEGE PARK	L	40	30	70	21	13	34		104	26	25	51	26	31	57		108
Jan 2	@ College Park	W	23	30	53	25	35	60		113	19	20	39	22	33	55		94
Jan 4	@ Windy City	W	44	28	72	20	30	50		122	20	35	55	27	26	53		108
Jan 7	DELAWARE	L	34	32	66	18	25	43		109	28	30	58	31	33	64		122
Jan 10	@ Lakeland	L	36	28	64	29	27	56		120	36	29	65	20	37	57		122
Jan 11	@ Lakeland	W	32	30	62	28	22	50		112	30	24	54	26	26	52		106

#### 2019-20 WESTCHESTER KNICKS STARTING LINEUP COMBINATIONS

GAME	DATE	GUARD	GUARD	GUARD/FORWARD	FORWARD	CENTER	RECORD
LAKELAND	Nov 11	LAMAR PETERS	AMIR HINTON	ZAK IRVIN	IGNAS BRAZDEIKIS	IVAN RABB	0-1
@ Greensboro	Nov 13	LAMAR PETERS	AMIR HINTON	ANDREW WHITE III	ZAK IRVIN	KENNY WOOTEN	1-0
@ Oklahoma City	Nov 16	LAMAR PETERS	AMIR HINTON	ANDREW WHITE III	ZAK IRVIN	KENNY WOOTEN	1-1
GRAND RAPIDS	Nov 18	KADEEM ALLEN	ANDREW WHITE III	ZAK IRVIN	IGNAS BRAZDEIKIS	KENNY WOOTEN	0-1
GRAND RAPIDS	Nov 20	KADEEM ALLEN	ANDREW WHITE III	ZAK IRVIN	IGNAS BRAZDEIKIS	KENNY WOOTEN	0-2
WISCONSIN	Nov 22	KADEEM ALLEN	LAMAR PETERS	ANDREW WHITE III	IGNAS BRAZDEIKIS	IVAN RABB	0-1
@ Maine	Nov 23	KADEEM ALLEN	LAMAR PETERS	ANDREW WHITE III	ZAK IRVIN	IVAN RABB	0-1
FORT WAYNE	Nov 26	KADEEM ALLEN	TYLER HALL	ANDREW WHITE III	IGNAS BRAZDEIKIS	IVAN RABB	1-0
@ Delaware	Nov 29	KADEEM ALLEN	TYLER HALL	ANDREW WHITE III	ZAK IRVIN	IVAN RABB	0-1
SANTA CRUZ	Dec 4	KADEEM ALLEN	ANDREW WHITE III	IGNAS BRAZDEIKIS	KENNY WOOTEN	IVAN RABB	1-0
@ Erie	Dec 7	KADEEM ALLEN	TYLER HALL	ANDREW WHITE III	KENNY WOOTEN	IVAN RABB	1-0
@ Long Island	Dec 11	KADEEM ALLEN	TYLER HALL	ANDREW WHITE III	ZAK IRVIN	IVAN RABB	0-2
@ Greensboro	Dec 14	LAMAR PETERS	ANDREW WHITE III	ZAK IRVIN	KENNY WOOTEN	IVAN RABB	1-0
@ Canton	Dec 17	KADEEM ALLEN	ANDREW WHITE III	ZAK IRVIN	IGNAS BRAZDEIKIS	IVAN RABB	0-1
@ Greensboro	Dec 20	KADEEM ALLEN	ANDREW WHITE III	IGNAS BRAZDEIKIS	KENNY WOOTEN	IVAN RABB	2-0
@ Oklahoma City	Dec 22	KADEEM ALLEN	ANDREW WHITE III	IGNAS BRAZDEIKIS	KENNY WOOTEN	IVAN RABB	3-0
WINDY CITY	Dec 27	LAMAR PETERS	ANDREW WHIE III	ZAK IRVIN	IGNAS BRAZDEIKIS	IVAN RABB	1-0
ERIE	Dec 28	LAMAR PETERS	ANDREW WHITE III	ZAK IRVIN	JJ MOORE	IVAN RABB	0-1
COLLEGE PARK	Dec 30	KADEEM ALLEN	TYLER HALL	ANDREW WHITE III	KENNY WOOTEN	IVAN RABB	1-1
@ College Park	Jan 2	LAMAR PETERS	TYLER HALL	ANDREW WHITE III	KENNY WOOTEN	IVAN RABB	1-0
@ Windy City	Jan 4	LAMAR PETERS	TYLER HALL	ANDREW WHITE III	KENNY WOOTEN	IVAN RABB	2-0
DELAWARE	Jan 7	LAMAR PETERS	TYLER HALL	ANDREW WHITE III	KENNY WOOTEN	IVAN RABB	2-1
@ Lakeland	Jan 10	LAMAR PETERS	ANDREW WHITE III	ZAK IRVIN	IGNAS BRAZDEIKIS	KENNY WOOTEN	0-1
@ Lakeland	Jan 11	LAMAR PETERS	ANDREW WHITE III	ZAK IRVIN	IGNAS BRAZDEIKIS	KENNY WOOTEN	1-1

#### 2019 - 20 WESTCHESTER KNICKS LAST FOUR BOX SCORES



 SCORE BY PERIOD
 1
 2
 3
 4
 FINAL

 Blue Coats
 28
 30
 31
 33
 122

 KINCKS
 34
 32
 18
 25
 109

 Inactive: Kinks-Alien (G League - Two-Way)
 Points in the Paint: Blue Coats 4 (22/4), KINCKS 44 (22/4)
 70
 Chance-Points Blue Coats (20), NINCKS 17 (715)

 Job Chance Points Blue Coats (20)-Indices 16 (715), MINCKS 17 (715)
 SharkS 4 (26)
 Technical fouls - Individual

 Blue Coats (2)-Indirectal fouls - Individual
 SharkS 4 (26)
 SharkS 4 (26)
 Technical fouls - Individual

 Blue Coats (2)-Indirectal fouls - Individual
 SharkS 4 (26)
 SharkS 4 (26)
 Technical fouls - Individual

 Blue Coats (2)-Individual
 SharkS 4 (26)
 SharkS 4 (26)
 Technical fouls - Individual

 Blue Coats (2)-Individual
 SharkS 4 (26)
 SharkS 4 (26)
 Technical fouls - Individual

 Start (2)-Individual
 Individual (20)-Individual (20)-Indindividual (20)-Individual (20)-Individual (20)-Individual (20)-I

Biggest Lead: Blue Coats 16, KNICKS 15 Lead Changes: 11 Times Tied: 7

Copyright (c) 2019-2020 NBA Properties, INC. All Rights Reserve

NBA G LEAGUE												C	DFFI	CIA	LS	SCC	RE			ORT BOX
Friday, January 10, 2020 R Officials: #39 CJ Washin							Rey	nolds								c				n: 2:04 ; 1171
VISITOR: Westcheste	r Kni	cks (	10-13 POS		FG	FGA	3P	ЗРА	FT	FTA	OR	DR	тот	۵	PF	ST	то	BS	+/-	PTS
17 Ignas Brazdeikis			F	38:59	8	16	1	4	2	3	4	5	9	5	1	0	4	0	1	21
3 Andrew White III			Ē	26:17	ĭ	6	-i	3	õ	ŏ	ō	3	3	ž	4	ŏ	3	ŏ	-6	3
1 Kenny Wooten			ċ	34:28	8	10	ò	ŏ	2	5	3	3	6	2	2	ĭ	ĭ	2	-4	18
7 Zak Irvin			Ğ	25:36	6	9	ŏ	ŏ	ĩ	1	2	6	8	3	ĩ	ò	ò	õ	5	14
9 Lamar Peters			Ğ	37:23	9	22	7	14	3	3	õ	ĭ	1	6	i	ŏ	ŏ	ŏ	ĭ	29
6 Tyler Hall				28:53	4	8	4	8	2	3	1	3	4	0	1	2	2	0	-1	17
21 JJ Moore				24:22	5	12	1	4	0	0	0	3	3	0	1	1	1	1	-6	11
34 Josh Cunningham				08:28	2	3	0	0	1	1	3	1	4	0	3	0	0	0	2	5
23 Tim Bond				15:34	1	2	0	1	0	0	0	3	3	3	2	0	2	0	-2	2
0 Kadeem Allen				NWT - N	lot V	Vith Te	eam													
14 Amir Hinton				DNP - Ir				nkle												
13 V.J. King				NWT - N	lot V	/ith Te	eam													
25 Ivan Rabb				DNP - Ir	njury	/Illnes	s													
				240:00	44	88	14	34	11	16	13	28	41	21	16	4	13	3	-2	120
					5	0%	41	.2%	68	.8%	TN	REE	8:6		TO	т то	: 15	(24 P	TS)	
HOME: LAKELAND M	AGIC	(12-	10)																	
			POS			FGA		3PA	FT	FTA		DR	TOT				то		+/-	PTS
35 Melvin Frazier Jr.			F	42:26	11	20	5	8	2	2	2	6	8	2	3	3	1	1	10	31
23 Vic Law			F	30:11	7	15	2	9	4	4	0	5	5	2	5	1	0	1	5	24
12 Michale Kyser			с	40:53	3	6	0	1	0	0	5	9	14	5	2	1	0	1	2	6
30 Andrew Rowsey			G	40:15	12	20	5	7	3	3	1	4	5	5	4	1	4	0	7	33
1 Hassani Gravett			G	41:42	9	17	5	10	1	3	0	2	2	2	4	3	4	0	8	24
32 Isaiah Armwood				17:27	0	3	0	0	2	4	2	3	5	0	4	1	4	0	-4	4
7 Jon Davis				14:24	0	4	0	3	0	0	0	2	2	2	0	0	1	0	-10	0
9 Reggis Onwukamuche				12:42	0	0	0	0	0	0	1	1	2	1	1	0	0	0	-8	0
15 Isaac Humphries				DNP -																
5 Justin Jackson				DNP -																
2 BJ Johnson				DNP -																
4 Josh Magette				DNP -																
3 Chuma Okeke				DNP -																
				240:00	42	85 4%	17	38 1.7%	12	16 5%	11	32 1 REE	43	19			14	3 (11 P	2	122
SCORE BY PERIOD 1	2	3	4	FINAL	43	.4 70		.1 76	1	376	IN		5.0		10	110	. 15	(11 P	13)	
Knicks 36 MAGIC 36	28 29	29 20	27 37	120 122																
Inactive: Knicks - Inactive: Magic - Points in the Paint: Knicks 56 (2 2nd Chance Points: Knicks 19 (6 Fast Break Points: Knicks 2 (1/2)	/11). M	AGIC 1	2 (5/10)	5) Biggest Lead Ch Times T	anges	Knick: a: 18	s 12, I	MAGIC	8											
Technical fouls - Individual Knicks (2): Brazdeikis 5:06 2nd , MAGIC (1): Heath 9:42 4th	Brazde	eikis O:	27 4th																	
Technical fouls - Delay Knicks (1) : 2:55 2nd MAGIC (0) : NONE																				
Technical fouls - Defensive Three	e Seco	nds																		

NBA G LEAGUE

-13 109 Saturday, January 4, 2020 Sears Centre, Hoffman Estates, IL Officials: #60 Charles Watson, #38 Greg Dandridge, #72 Marcy Williams


Technical fouls - Defensive Three Seconds Knicks (1) : Irvin 10:03 4th MAGIC (0) : NONE

OFFICIAL SCORER'S REPORT FINAL BOX Game Duration: 2:00 Attendance: 3410

VISITOR: Westchester Knicks	10 11															tione	ance	
VISITOR: Westchester Knicks	POS	MIN	EG	FGA	3P	304	FT	FTA	OP	ΠP	тот	۸	DE	sт	т∩	BS	+/-	PTS
3 Andrew White III	F	27:30	5	10	2	6	<del></del>	1	0	4	4	2	5	0	-1	0	12	14
1 Kenny Wooten	F	31:33	5	6	0	ő	4	5	1	6	7	1	4	0	÷	5	18	16
25 Ivan Rabb	ć	34:04	6	8	ŏ	1	ĩ	2	2	12	14	8	3	1	8	2	16	13
6 Tyler Hall	Ğ	37:38	6	12	4	9	2	4	î	4	5	4	1	ò	2	ō	19	20
9 Lamar Peters	Ğ	37:50	10	20	10	15	1	ĩ	ò	4	4	8	÷	1	2	ŏ	16	31
9 Lanai Peters	u	37.50	10	20	10	15			U	4	4	0			2	U	10	31
7 Zak Irvin		21:14	4	7	0	1	2	3	1	2	3	0	0	0	1	0	0	11
21 JJ Moore		22:04	1	3	ō	1	1	3	ò	2	2	ō	ō	ō	ò	ō	2	4
23 Tim Bond		15:39	3	3	ž	2	ò	ŏ	ŏ	3	3	5	3	ĭ	4	ĭ	2	8
14 Amir Hinton		12:28	2	7	ĩ	2	ŏ	ĭ	ĭ	õ	1	1	2	÷.	1	ò	-15	5
34 Josh Cunningham		DNP - C					•	•	•	•		•	-			•		v
of boon buinningham		240:00		76	19	37	12	20	6	37	43	29	19	4	20	8	14	122
		240.00		.3%		.4%		0%		I REE						(19 F		
HOME: WINDY CITY BULLS (10					0.	.4/0		070							. 20	(101	.0,	
HOME: WINDY CITY BULLS (IC	POS	MIN			~ ~				~ ~					~-				
				FGA		3PA					TOT						+/-	PTS
20 Adam Mokoka	F	13:58	0	2	0	1	0	0	1	0	1	1	5	1	1	0	-16	0
7 Tre'Darius McCallum	F	25:47	4	7	3	5	0	0	0	3	3	2	5	4	2	0	-6	11
17 Ferrakohn Hall	С	15:23	3	5	0	0	0	0	1	2	3	0	4	0	1	0	-7	6
5 Justin Simon	G	33:32	3	12	0	2	2	2	3	2	5	2	3	1	1	0	-14	10
35 Milton Doyle	G	42:45	13	36	5	18	2	3	0	9	9	8	5	1	2	0	-15	34
22 Thomas Wilder		26:39	2	9	0	3	1	1	0	2	2	4	2	1	1	0	1	6
2 V.J. Beachem		30:04	1	5	1	3	1	1	0	5	5	0	0	0	2	0	-14	4
11 Simisola Shittu		31:06	12	19	0	0	4	4	9	9	18	2	2	2	3	1	-4	29
1 Perrion Callandret		18:23	2	3	0	1	2	2	1	1	2	0	3	1	1	0	3	8
8 Dayon Goodman		02:23	0	1	0	0	0	0	0	0	0	0	1	1	0	0	2	0
		240:00	40	99	9	33	12	13	15	33	48	19	30	12	14	1	-14	108
			40	.4%	27	.3%	92	.3%	TN	I REE	1:8		T01	TO	: 15	(18 F	TS)	
SCORE BY PERIOD 1 2 3	4	FINAL																
Knicks 44 28 20	30	122																
BULLS 20 35 27	26	108																
Inactive: Knicks - Allen (G League - Two-Way Inactive: Bulls - Dozier (Injury/Illness - Illness Points in the Paint: Knicks 40 (20/33), BULLS 2nd Chance Points: Knicks 11 (5/6), BULLS 2	), Poirier 56 (28/58	(injury/II)	Injury. ness ·	/IIIness - Inactiv	ve), Śr B	ht Kne trus (In liggest ead Ch	jury/l Lead:	Ilness - Knick	- Knee s 26, E	) IULLS	0							
Fast Break Points: Knicks 9 (4/8), BULLS 14 (6	(7)				т	imes T	ied: 0											
Technical fouls - Individual Knicks (1): Rabb 5:33 2nd BULLS (1): Shittu 3:19 2nd																		

Copyright (c) 2019-2020 NBA Properties, INC. All Rights Reserved

GAME #25: SALT LAKE CITY



## **GUARD** O KADEEM ALLE

NYK/TWO-WAY | ARIZONA | WILMINGTON, NC | 6'1 | 200 | BORN JANUARY 15, 1993

	PTS	RB	AST	FGM	3FGM	FTM	STL	BLK
	24	12	8 (3x)	9	4	4	3 (2x)	3
SEASON	vs. SCW	vs. CPS	last vs. FWN	vs. SCW	vs. WIS	vs. SCW	las @ DEL	vs. WIS
	12/4/19	12/30/19	11/26/19	12/4/19	11/22/19	12/4/19	11/29/19	11/22/19
CAREER	46 vs. LIN 1/23/18	12 (2x) last vs. CPS 12/30/19	13 vs. DEL 1/19/19	16 last vs. LIN 1/23/18	7 vs. RAP 2/12/18	9 (2x) last vs. GRD 12/15/18	6 vs. ERI 12/8/18	3 (3x) last vs. WIS 11/22/19

OR

DR REB AST

T0

STL BLK PF

PTS

+/-

#### 2019-20 GAME-BY-GAME STATISTICS MIN FGM FGA 3PM 3PA 3P% Date FG% Opponent LAKELAND 11/11 DNP - R Knee Sprain 11/13 DNP - R Knee Sprain @ Greensboro Ø Oklahoma City 11/16 DNP - R Knee Sprain GRAND RAPIDS 11/18 29:50 6 12 50.0 1 4 25.0 GRAND RAPIDS 11/20 34:00 25.0 25.0 3 12 1 4 WISCONSIN 11/22 32:53 7 17 41.2 4 11 36.4 @ Maine 11/23 28:11 8 25.0 25.0 2 1 4 FORT WAYNE 11/26 19.20 3 6 50.0 1 1 100 @ Delaware 11/29 25:01 8 50.0 0 0.0 1 SANTA CRUZ 12/431:42 9 64.3 25.0 14 1 4

13 1 100 0 4 4 8 6 0 4 14 1 100 11 9 -15 2 9 0 1 8 4 3 2 2 100 1 1 2 4 1 0 3 3 22 0 100 0 7 -16 1 2 2 0 1 1 2 2 ٥ ٥ 0.0 ٥ 4 4 8 1 3 2 1 7 22 -11 2 50.0 1 4 2 11 1 3 3 100 24 15 4 4 0 6 6 5 0 1 2 1 @ Erie 12/7 27:43 4 14 28.6 0 3 0.0 1 2 50.0 1 4 5 6 4 1 10 19 @ Long Island 12/11 23:23 12 41.7 33.3 0 11 -3 5 0 0 0.0 4 2 6 1 3 1 3 6 1 NWT - Two-Way @ Greensboro 12/142 @ Canton 12/17 19:04 2 8 25.0 0 0.0 1 100 2 1 3 5 1 0 4 6 -3 12/20 19:40 20.0 33.3 7 @ Greensboro 0 0 0 5 1 3 3 2 3 @ Oklahoma City 12/22 23:32 1 9 11.1 0 3 0.0 2 2 100 0 3 3 1 2 2 0 1 6 1 WINDY CITY 12/27 NWT - Two-Way NWT - Two-Way ERIE 12/28 COLLEGE PARK 12/30 100 28:29 4 36.4 50.0 2 10 12 0 @ College Park 1/2 NWT - Two-Way @ Windy City 1/4 NWT - Two-Way DELAWARE 1/7 NWT - Two-Way @ Lakeland 1/10 NWT - Two-Way @ Lakeland 1/11 NWT - Two-Way

FTA

FT%

FTM

2018-19: On January 14, the New York Knicks signed Allen to a Two-Way contract ... At that point, he averaged 13.7 points per game on 46.8-percent shooting and led the team in assists and steals with 5.7 and 1.6 per game, respectively ... With New York, Allen appeared in 19 games, earning one start, averaging 9.9 points, 4.0 assists and 2.7 rebounds ... In Westchester, Allen averaged 15.3 points on 44.7-percent but drained 41.1-percent of his looks from the outside ... He also averaged a team-leading 6.7 assists and 5.5 rebounds per game ... distributed the ball eight or more times on 5 separate occasions this season ... When he did, Westchester was 12-3, and included a career-high 13 assists against Delaware (1/19) ... became the second player in franchise history to record a triple-double in a 127-118 win over the Windy City Bulls (3/7) ... registered 16 points on 54.6-percent shooting, a career-high 12 rebounds and 12 assists ... His triple-double performance was just the fifth of its kind in Westchester Knicks history ... On April 3, Allen was named to the 2018-19 NBA G League All-Defensive Team for the second consecutive season ... In 39 games played he ranked top-20 in the G League in steals per game (1.5) ... His season-high stood at four steals which he registered at Long Island (12/20) ... His 5.5 rebounds per game ranked top-10 among guards who appeared in at least 39 contests ... His 1.1 offensive rebounds slotted him 12th among guards who appeared in at least 39 games ... He also collected 10-plus boards three times this season which included a career-high 14 against Greensboro (2/28) ... He hauled a season-high five on the offensive glass against Oklahoma City Blue (12/8).

2017-18: Named to the NBA G League All-Defensive Team for the 2017-18 season ... Allen was a second round (53rd overall) selection by the Boston Celtics in the 2017 NBA Draft, and played in both Maine and Boston on a Two-Way contract ... With Maine, Allen played in 34 games, and was among the league leaders in steals, averaging 2.2 steals per game ... Allen also averaged 17.7 points, 5.5 rebounds and 5.0 assists ... Allen was also named NBA G League Player of the Week for the week ending on Jan. 28 ... Named to the Midseason All-NBA G League East Team ... With the Celtics, Allen played in 18 games (1 start), averaging 1.1 points, 0.6 rebounds and 0.7 assists in 6.0 minutes per game ... Allen was the ninth Red Claws player to be named to a G League All-Defensive team, and the first since Tim Frazier and Chris Babb were both selected after the 2014-15 season.



## FORWARD #1 KENNY WOOTEN

NYK/TWO-WAY | OREGON | STOCKTON, CA | 6'8 | 235 | BORN APRIL 17, 1998

	PTS	RB	AST	FGM	3FGM	FTM	STL	BLK
SEASON	18 (3x) last @ LAK 1/11/20	10 (2x) last vs. DEL 1/7/20	4 @ GRE 11/13/19	8 (2x) last @ LAK 1/11/20		4 @ WCB 1/4/20	4 vs. GRD 11/20/19	8 vs. GRD 11/20/19
CAREER	18 (3x) last @ LAK 1/11/20	10 (2x) las vs. DEL 1/7/20	4 @ GRE 11/13/19	8 (2x) last @ LAK 1/11/20		4 @ WCB 1/4/20	4 vs. GRD 11/20/19	8 vs. GRD 11/20/19

2019-20 GA	ME-B	/-GAMI	E STATI	STICS																	
Opponent	Date	MIN	FGM	FGA	FG%	3PM	3PA	3 <b>P</b> %	FTM	FTA	FT%	OR	DR	REB	AST	TO	STL	BLK	PF	PTS	+/-
LAKELAND	11/11	16:09	1	3	33.3	0	0	0.0	0	0	0.0	2	3	5	1	2	0	1	1	2	-9
@ Greensboro	11/13	28:02	2	7	28.6	0	0	0.0	0	1	0.0	3	3	6	4	3	1	2	4	4	9
@ Oklahoma City	11/16	22:14	2	2	100	0	0	0.0	0	0	0.0	4	1	5	1	0	0	5	5	4	4
GRAND RAPIDS	11/18	37:05	5	6	83.3	0	0	0.0	2	2	100	3	2	5	2	1	0	4	1	14	23
GRAND RAPIDS	11/20	36:23	3	6	50.0	0	0	0.0	2	5	40.0	4	6	10	2	2	4	8	4	9	-15
WISCONSIN	11/22	7:39	0	0	0.0	0	0	0.0	0	0	0.0	1	1	2	0	1	2	0	1	0	-9
@ Maine	11/23	14:27	1	2	50.0	0	0	0.0	0	1	0.0	1	4	5	1	0	1	2	2	2	6
FORT WAYNE	11/26	19:58	3	4	75.0	0	0	0.0	0	0	0.0	1	5	6	1	1	1	5	3	6	7
@ Delaware	11/29	25:03	5	6	83.3	0	1	0.0	2	2	100	2	2	4	0	0	2	5	1	14	-2
SANTA CRUZ	12/4	24:47	1	1	100	0	0	0.0	0	1	0.0	2	5	7	2	1	0	4	4	2	2
@ Erie	12/7	21:37	2	3	66.7	0	0	0.0	1	2	50.0	0	4	4	0	1	0	1	1	6	-2
@ Long Island	12/11	16:57	0	2	0.0	0	0	0.0	0	0	0.0	1	2	3	0	1	0	5	1	0	0
@ Greensboro	12/14	28:36	7	8	87.5	0	0	0.0	3	4	75.0	2	7	9	2	2	0	4	1	18	4
@ Canton	12/17	20:12	3	3	100	0	0	0.0	1	2	50.0	1	5	6	0	1	0	6	3	8	-14
@ Greensboro	12/20	22:01	1	5	20.0	0	0	-	1	1	100	2	3	5	2	0	1	2	4	4	9
@ Oklahoma City	12/22	21:07	1	2	50.0	0	0	-	1	1	100	0	7	7	0	2	0	3	4	4	0
WINDY CITY	12/27	DNP -	Coach's D	ecision																	
ERIE	12/28	15:24	3	6	50.0	0	0	0.0	0	1	0.0	0	2	2	2	0	0	1	3	6	1
COLLEGE PARK	12/30	24:20	5	5	100	0	0	0.0	2	2	100	3	6	9	1	0	0	4	3	13	4
@ College Park	1/2	13:08	1	2	50.0	0	0	0.0	0	0	0.0	0	3	3	1	1	0	1	4	2	4
@ Windy City	1/4	31:33	5	6	83.3	0	0	0.0	4	5	80.0	1	6	7	1	1	0	5	4	16	18
DELAWARE	1/7	32:30	4	8	50.0	0	0	0.0	1	4	25.0	6	4	10	1	1	0	7	2	10	-19
@ Lakeland	1/10	34:28	8	10	80.0	0	0	0.0	2	5	40.0	3	3	6	2	1	1	2	2	18	-3
@ Lakeland	1/11	38:04	8	9	88.9	0	0	0.0	1	1	100	3	6	9	2	3	1	0	4	18	5

BEFORE WESTCHESTER: averaged 6.3 points, 4.8 rebounds and 2.2 blocks over 24 minutes in 34 games (27 starts) as a sophomore at the University of Oregon... the Manteca, CA native finished his collegiate career with averages of 6.4 points, 4.7 rebounds and 2.4 blocks over 21.8 minutes in 70 games (37 starts) ... twice named to Pac 12 All-Defensive team, he concluded his collegiate career third in school history with 166 career blocks ... he appeared in four games for the Knicks Summer League entry, averaging 1.8 points, 3.0 rebounds and 2.50 blocks over 13.1 minutes.

SOPHOMORE (OREGON): Named to the Pac-12 all-defensive team for the second year in a row … Ranked third in the Pac-12 and 29th nationally with 2.2 blocks per game … Sixth on the U0 single-season list … Saw action in 34 games with 27 starts … Led the Ducks in blocks (2.2 per game) and was second in rebounding (4.8 per game) … Matched his career high with 7 blocks - one shy of the U0 single game NCAA record - to go with 11 points and eight rebounds in the NCAA Second Round win against UC Irvine … Led Oregon with four blocks and six boards in the NCAA Tournament game versus Wisconsin … Helped lead Oregon's defensive effort in the Pac-12 Tournament with four blocks against both Arizona State in the semifinal and versus Washington in the title game … Scored 16 points with nerebounds on Feb. 23 at UCLA … Tied his career high with seven blocks against Stanford … Made it back-to-back games with four blocks sub and california … Tied his career-best with 20 points versus Washington state … Returned from injury on Jan. 17 at Arizona, his first game since Dec. 21, to record seven rebounds, five points and two blocks … Suffered a fractured jaw late in the game at Baylor and missed the next four games … Head our blocks at Baylors on the second seven sub softs at Baylors and had six rebounds against Syracuse … Second-highest on team with nine rebounds, rebunds, five points with seven blocks, against blocks or sus Green Bay … Netted 12 points and the dist Syracuse … Second-highest on team with nine rebounds, and four blocks with seven blocks against blocks. … Suffered a fractured jaw late in the game at Baylor and missed the next four games … Had four blocks are applied with seven rebounds, and four blocks are sus Strate a career-high 20 points versus Omaha … Registered eight points, six rebounds, and four blocks versus Green Bay … Netted 12 points and the dist rebounds against by the seven blocks against bort.

FRESHMAN (OREGON): Pac-12 All-Defensive Team selection ... One of two freshmen to appear in every game ... Led the Pac-12 and ranked 15th nationally with 2.6 blocks per game ... His 92 total blocks was tied for ninth most in the NCAA ... The 92 blocks also ranked third on the UO single-season and the Pac-12 freshman season lists ... The 92 blocks already ranks fifth on the UO career blocks list ... Team leader in blocks, none more important than two in the final seconds against Washington State and Utah to seal the wins for UO ... Scored eight points to go along with four blocks and four rebounds at Washington ... Led UO with 4 blocks in home win against Arizona State ... Netted 10 points and eight rebounds, along with 3 blocks, in home win versus Washington State ... Recorded a career-high seven blocks against Washington with escoring 12 points, all in the second half ... Made 4-of-4 field goal attempts versus Clorado for 13 points and eight rebounds and is blocks server with 13 points and 10 rebounds and 10 rebounds at Fresno State while recording six blocks ... Set a Matthew Knight Arena record for field goal percentage by making 8-of-8 attempts (1.000) against Portland State ... Had 18 points, five rebounds and six blocks versus the Vikings ... Joined Chris Boucher as the only Ducks to block at least six shots in back-to-back games ... Recorded 13 points and six rebounds versus Colorado State ...

PERSONAL: Born Kenneth Wooten Jr. in Stockton, Calif. ... Parents are Colletta Thomas and Kenneth Wooten Sr.



## FORWARD #3 ANDREW WHITE III

RETURNING (VIA TRADE) | SYRACUSE | RICHMOND, VA | 6'6 | 220 | BORN JUNE 16, 1993

	PTS	RB	AST	FGM	3FGM	FTM	STL	BLK
SEASON	39	7 (5x)	4	14	9	3	3	1 (3x)
	@ GRE	last @ CPS	vs. WIS	@ GRE	@ GRE	@ OKC	@ LAK	last @ GRE
	11/13/19	1/2/20	11/22/19	11/13/19	11/13/19	11/16/19	1/11/20	12/20/19
CAREER	42	14	4 (5x)	15	9 (2x)	7 (2x)	3 (3x)	3 (2x)
	vs. CAP	@WCB	last vs. WIS	@WCB	@ GRE	last @ ERI	last @ LAK	last @ SLC
	1/3/19	12/23/17	11/22/19	12/23/17	11/13/19	2/13/18	1/11/20	11/27/18

2019-20 GA	ME-B	-GAMI	E STATI	STICS																	
Opponent	Date	MIN	FGM	FGA	FG%	3PM	3PA	3 <b>P</b> %	FTM	FTA	FT%	OR	DR	REB	AST	TO	STL	BLK	PF	PTS	+/-
LAKELAND	11/11	28:13	7	14	50.0	3	7	42.9	2	2	100	1	6	7	1	1	2	0	2	19	-9
@ Greensboro	11/13	41:16	14	18	77.8	9	11	81.8	2	2	100	0	7	7	2	3	0	0	2	39	7
@ Oklahoma City	11/16	40:18	10	15	66.7	7	9	77.8	3	3	100	0	1	1	2	1	0	0	3	32	-8
GRAND RAPIDS	11/18	44:04	5	10	50.0	4	5	80.0	1	1	100	0	5	5	0	2	0	1	4	16	9
GRAND RAPIDS	11/20	38:07	7	13	53.8	1	3	33.3	2	3	66.7	0	4	4	2	1	2	0	0	18	-17
WISCONSIN	11/22	23:49	0	6	0.0	0	3	0.0	0	0	0.0	0	7	7	4	1	0	0	3	0	-15
@ Maine	11/23	30:45	3	9	33.3	0	2	0.0	1	1	100	0	5	5	4	0	1	1	1	8	-30
FORT WAYNE	11/26	26:21	7	13	53.8	3	6	50.0	0	1	0.0	0	3	3	3	2	1	0	2	17	7
@ Delaware	11/29	27:06	3	10	30.0	2	7	28.6	1	1	100	0	1	1	0	2	0	0	1	9	-20
SANTA CRUZ	12/4	25:00	1	6	16.6	1	3	33.3	0	1	0.0	2	1	3	0	2	0	0	1	3	-11
@ Erie	12/7	32:25	9	13	69.2	2	5	40.0	0	0	0.0	1	5	6	2	1	0	0	2	20	12
@ Long Island	12/11	30:06	5	10	50.0	3	6	50.0	0	0	0.0	0	6	6	1	3	2	0	2	13	-12
@ Greensboro	12/14	31:10	6	14	42.9	1	5	20.0	2	2	100	0	5	5	1	2	0	0	1	15	2
@ Canton	12/17	27:52	3	11	27.3	1	6	16.7	0	0	0.0	0	1	1	3	1	2	0	3	7	-14
@ Greensboro	12/20	28:31	6	11	54.5	3	6	50.0	0	1	0.0	0	6	6	3	1	2	1	3	15	11
@ Oklahoma City	12/22	36:07	1	5	20.0	0	2	0.0	2	2	100	0	4	4	0	1	0	0	3	5	-1
WINDY CITY	12/27	29:45	5	14	35.7	3	6	50.0	2	2	100	0	7	7	0	1	1	0	2	15	17
ERIE	12/28	32:52	4	8	50.0	2	5	40.0	0	0	0.0	0	6	6	1	0	1	1	2	10	-5
COLLEGE PARK	12/30	26:28	3	10	30.0	1	7	14.3	2	2	100	0	4	4	1	1	1	0	3	11	-7
@ College Park	1/2	39:32	8	19	42.1	2	7	28.6	1	2	50.0	2	5	7	0	1	0	0	4	20	11
@ Windy City	1/4	27:30	5	10	50.0	2	6	33.3	1	1	100	0	4	4	2	1	0	0	5	14	12
DELAWARE	1/7	29:28	1	6	16.7	1	5	20.0	0	0	0.0	1	2	3	0	2	0	0	4	3	-11
@ Lakeland	1/10	26:17	1	6	16.7	1	3	33.3	0	0	0.0	0	3	3	2	3	0	0	4	3	-5
@ Lakeland	1/11	33:00	4	7	57.1	2	4	50.0	1	1	100	0	1	1	2	1	3	0	1	12	15

2018-19: On October 26, 2018, the Red Claws announced that White would begin his second tenure with the team as a Returning Player ... On July 2, 2019, White was included in the New York Knicks' roster for 2019 NBA Summer League ... On August 29, 2019, the Westchester Knicks announced that they had acquired the returning right for White from the Maine Red Claws for the returning right to Billy Garrett Jr. and a 2019 NBA G League Draft second round pick.

2017-18: After going undrafted in the 2017 NBA draft, White played in the Summer League with the Cleveland Cavaliers ... in August 2017, he signed a partially guaranteed contract with the Boston Celtics ... However, he was released by the Celtics on October 12 ... White signed with the Celtics' G-League affiliate the Maine Red Claws and scored 37 points in his debut ... On January 15, 2018, White signed a two-way contract with the Atlanta Hawks ... Throughout the rest of the season, his playing time would be split between the Hawks and their NBA G League affiliate, the Erie BayHawks ... On February 14, 2018, White made his official NBA debut, scoring 15 points in only 17 minutes off the bench for the Hawks.

PERSONAL: Andrew White III was born June 1993 in Richmond, Va. ... He is the son of Andrew, Jr., and Sheryl White ... His father played basketball at Morehouse College ... His younger brother, Adrien, earned Conference USA All -Freshman honors after averaging 10.7 points per game last winter ... Andrew also has an older sister, Andrias



# GUARD #6 TYLER HALL

DRAFT | MONTANA STATE | ROCK ISLAND, IL | 6'4 | 220 | BORN MARCH 25, 1997

	PTS	RB	AST	FGM	3FGM	FTM	STL	BLK
SEASON	22	8	7	6 (2x)	6	3 (2x)	2 (2x)	2
	vs. DEL	vs. DEL	@ CPS	last vs. DEL	vs. DEL	last vs. DEL	last @ LAK	vs. CPS
	1/7/20	1/7/20	1/2/20	1/7/20	1/7/20	1/7/20	1/10/20	12/30/19
CAREER	22	8	7	6 (2x)	6	3 (2x)	2 (2x)	2
	vs. DEL	vs. DEL	@ CPS	last vs. DEL	vs. DEL	last vs. DEL	last @ LAK	vs. CPS
	1/7/20	1/7/20	1/2/20	1/7/20	1/7/20	1/7/20	1/10/20	12/30/19

2019-20 GA	ME-B)	-GAM	E STATI	STICS																	
Opponent	Date	MIN	FGM	FGA	FG%	3PM	3PA	3 <b>P</b> %	FTM	FTA	FT%	OR	DR	REB	AST	TO	STL	BLK	PF	PTS	+/-
LAKELAND	11/11	14:26	1	4	25.0	1	2	50.0	0	1	0.0	1	2	3	1	0	0	0	0	3	-2
@ Greensboro	11/13	10:51	0	0	0.0	0	0	0.0	0	0	0.0	1	1	2	1	1	1	0	1	0	1
@ Oklahoma City	11/16	15:59	1	4	25.0	1	3	33.3	0	0	0.0	1	6	7	0	1	0	0	1	3	5
GRAND RAPIDS	11/18	DNP -	Coach's D	ecision																	
GRAND RAPIDS	11/20	DNP -	Coach's D	ecision																	
WISCONSIN	11/22	12:08	2	4	50.0	2	3	66.7	0	0	0.0	0	3	3	0	0	1	0	1	6	18
@ Maine	11/23	17:19	3	6	50.0	3	6	50.0	3	3	100	0	1	1	1	0	0	0	1	12	16
FORT WAYNE	11/26	18:25	3	6	50.0	2	5	40.0	0	0	0.0	0	2	2	0	0	1	0	2	8	0
@ Delaware	11/29	22:19	0	5	0.0	0	3	0.0	0	0	0.0	1	1	2	2	2	1	1	1	0	-19
SANTA CRUZ	12/4	21:42	2	7	28.6	2	7	28.6	0	0	0.0	1	2	3	1	0	0	0	1	6	9
@ Erie	12/7	13:27	1	3	33.3	0	2	0.0	0	0	0.0	0	2	2	2	0	1	0	0	2	8
@ Long Island	12/11	12:56	1	2	50.0	0	0	0.0	1	1	100	1	1	2	0	0	1	0	1	4	-1
@ Greensboro	12/14	21:54	2	5	40.0	0	2	0.0	0	0	0.0	2	2	4	5	1	0	1	3	4	7
@ Canton	12/17	18:36	3	4	75.0	3	4	75.0	0	0	0.0	0	2	2	0	0	0	1	2	9	-3
@ Greensboro	12/20	18:35	4	8	50.0	2	4	50.0	0	0	-	0	1	1	1	0	1	1	0	10	22
@ Oklahoma City	12/22	16:10	1	7	14.3	0	5	0.0	0	0	-	1	1	2	2	0	0	0	1	2	10
WINDY CITY	12/27	18:15	5	8	62.5	2	3	66.7	0	0	0.0	0	3	3	0	1	0	0	0	12	-5
ERIE	12/28	20:54	4	9	44.4	3	8	37.5	0	0	0.0	0	2	2	4	0	0	0	2	11	0
COLLEGE PARK	12/30	28:54	5	12	41.7	3	9	33.3	0	1	0.0	1	2	3	1	0	0	2	2	13	-2
@ College Park	1/2	34:33	4	9	44.4	2	4	50.0	1	1	100	1	3	4	7	0	2	1	3	13	21
@ Windy City	1/4	37:38	6	12	50.0	4	9	44.4	2	4	50.0	1	4	5	4	2	0	0	1	20	19
DELAWARE	1/7	37:18	6	10	60.0	6	9	66.7	3	3	100	0	8	8	1	3	0	0	4	22	-12
@ Lakeland	1/10	28:53	4	8	50.0	4	8	50.0	2	3	66.7	1	3	4	0	2	2	0	1	17	-1
@ Lakeland	1/11	20:29	4	7	57.1	2	5	40.0	0	0	0.0	1	0	1	0	1	1	0	1	10	-4


SENIOR (MONTANA STATE): Broke the Bobcats' career scoring record during senior season ... Became the 69th player in Division I history to cross over 2,500 points in collegiate career ... Finished with 2,518 points which are school and conference records ... Ended year tied for ninth in Division I history with 431 made 3-point field goals in career ... Shot a 40 percent clip from beyond arc during four-year career ... Set conference's all-time scoring record at Eastern Washington on Jan. 19 ... Broke MSU scoring record in the Bobcats' victory over Washington State in Kennewick on Dec. 9 ... First Feam All-Big Sky selection ... Finished season third in conference in points per game (20.5), fourth in free throw percentage (83.3%), first in 3-point field goals (3.6) and seventh in minutes played per game (33.5) ... Tied for 38th in the nation in overall scoring and tied for sixth in 3-point field goals ... Arerer scoring mark of 20 points per game second only behind Jack Gillespie (1966-69) who averaged 20.6 per game ... Hit program-best 849 field goals (XSI and Seventh most field goals (XSI), second most 3-point field goals (116) ... NBAC All-District Second Team selection.

JUNIOR (MONTANA STATE): Second Team All-Big Sky ... finished sixth in the league in scoring (17.5), first in free throw percentage (.907), second in three-point field goals made (3.2 per game) ... Missed Louisiana Tech game, his first DNP as a Bobcat, and much of Central Michigan game with an injury ... Cancun Challenge Mayan Division MVP ... 11 career 30-point games and 47 career 20-point games ... Had a seven-game stretch of six blocked shots earlier ... Big Sky Player of the Week Dec. 5 ... Preseason All-Big Sky and Big Sky MVP, Preseason Watch Lists for Lute Olson Preseason Player of the Year and Julius Erving Small Forward of the Year.

SOPHOMORE (MONTANA STATE): Finished the season fourth in the nation in career scoring (1,317 points) among Division I sophomores (behind Campbell's Chris Clemons, Mike Daum of South Dakota State, and Marcus Evans of Rice) and 31st among all underclassmen ... 7th in Division I with 23.1 points a game and 3.69 treys per game ... Finished 2nd in the Big Sky in five categories, including total points (739) ... Scored at least 20 points 21 times during season and 34 times in his 63 career games, and has topped 30 points eight times in 2016-17 and 10 times as a Bobcat ... His 42 points against Milwaukee was tied for 17th-most in a game this year in Division I ... Fastest Bobcat and one of five fastest Big Sky players ever to 1,000 points ... Preseason All-Big Sky.

FRESHMAN (MONTANA STATE): Capped the best freshman season at MSU in at least 50 years by earning Big Sky Freshman of the Year honors ... His 578 points was second-most among all players in their FOY season and was eighth-most in a season in MSU history ... 96 three-pointers was second-most among Division I freshmen and an MSU single-season record ... Fastest Bobcat to 100, 200, 300, 400 and 500 points ... 163 rebounds was second-most among MSU frosh all-time.

PERSONAL: Tyler Jordan Hall was born in Rock Island, III. ... One of two children of Laura and Henry Hall, who both played hoops at Augustana ... Grandfather Henry Hall Sr. played in the St. Louis Cardinals system ... Former teammates include Cortez Seales and Marlon Stewart of North Dakota ... Majored in liberal studies.



## FORWARD

#### RETURNING RIGHTS | MICHIGAN | FISHERS, IN | 6-6 | 215 | BORN SEPTEMBER 5, 1994

	PTS	RB	AST	FGM	3FGM	FTM	STL	BLK
SEASON	16 vs. FWN 11/26/19	9 (3x) last @ CPS 1/2/20	6 vs. GRD 11/18/19	6 (7x) last @ LAK 1/10/20	1 (2x) last vs. CPS 12/30/19	3 @ GRE 11/13/19	4 @ GRE 11/13/19	
CAREER	25 vs. LIN 2/9/19	15 vs. SXF 1/26/19	6 (4x) last vs. GRD 11/18/19	12 vs. LIN 2/9/19	1 (6x) last vs. CPS 12/30/19	4 (3x) last vs. GRE 2/3/19	4 (3x) last @ GRE 11/13/19	1 (6x) last vs. SXF 1/26/19

2019-20 GA	ME-B)	/-GAM	E STATI	STICS																	
Opponent	Date	MIN	FGM	FGA	FG%	3PM	3PA	3P%	FTM	FTA	FT%	OR	DR	REB	AST	TO	STL	BLK	PF	PTS	+/-
LAKELAND	11/11	26:24	3	6	50.0	0	1	0.0	0	0	0.0	0	4	4	3	1	2	0	1	6	2
@ Greensboro	11/13	41:52	4	9	44.4	0	0	0.0	3	4	75.0	1	6	7	5	3	4	0	2	12	7
@ Oklahoma City	11/16	33:58	3	6	50.0	0	0	0.0	1	2	50.0	3	4	7	4	1	0	0	3	8	-11
GRAND RAPIDS	11/18	41:58	2	4	50.0	0	1	0.0	1	2	50.0	2	7	9	6	2	0	0	1	6	0
GRAND RAPIDS	11/20	30:45	3	8	37.5	0	1	0.0	1	1	100	1	5	6	0	2	0	0	1	8	-14
WISCONSIN	11/22	16:28	5	9	55.6	0	1	0.0	0	0	0.0	0	3	3	4	2	1	0	2	10	0
@ Maine	11/23	31:09	6	10	60.0	0	0	0.0	0	0	0.0	1	3	4	2	0	1	0	0	12	-18
FORT WAYNE	11/26	20:03	6	6	100	0	0	0.0	2	2	100	0	2	2	3	1	0	0	0	16	17
@ Delaware	11/29	14:42	1	6	16.7	0	1	0.0	0	1	0.0	2	3	5	1	0	1	0	2	2	-20
SANTA CRUZ	12/4	23:10	5	8	62.5	0	0	0.0	0	1	0.0	0	3	3	2	2	0	0	2	10	8
@ Erie	12/7	31:17	6	7	85.7	0	1	0.0	0	1	0.0	2	4	6	1	3	1	0	0	12	24
@ Long Island	12/11	23:58	4	7	57.1	0	1	0.0	0	0	0.0	1	0	1	0	1	1	0	0	8	-3
@ Greensboro	12/14	32:45	6	12	50.0	0	1	0.0	0	0	0.0	0	6	6	1	1	1	0	3	12	-13
@ Canton	12/17	26:14	6	8	75.0	0	1	0.0	0	0	0.0	2	6	8	3	3	0	0	0	12	-7
@ Greensboro	12/20	24:09	4	5	80.0	0	0	-	0	0	-	0	5	5	1	2	0	0	2	8	23
@ Oklahoma City	12/22	25:51	4	4	100	0	0	-	2	2	100	1	8	9	1	1	0	0	3	12	26
WINDY CITY	12/27	29:32	5	10	50.0	0	1	0.0	1	1	100	2	6	8	1	1	1	0	2	12	22
ERIE	12/28	30:08	4	9	44.4	1	2	50.0	0	0	0.0	2	7	9	2	4	1	0	1	9	-7
COLLEGE PARK	12/30	23:35	5	11	45.5	1	3	33.3	0	1	0.0	0	7	7	1	2	2	0	2	11	-1
@ College Park	1/2	27:30	6	11	54.5	0	2	0.0	0	2	0.0	6	3	9	2	1	0	0	1	12	20
@ Windy City	1/4	21:14	4	7	57.1	0	1	0.0	2	3	66.7	1	2	3	0	1	0	0	0	11	0
DELAWARE	1/7	19:51	2	6	33.3	0	1	0.0	0	0	0.0	0	4	4	2	4	0	0	3	4	-6
@ Lakeland	1/10	25:36	6	9	66.7	0	0	0.0	1	1	100	2	6	8	3	0	0	0	1	14	5
@ Lakeland	1/11	24:15	5	11	45.5	0	1	0.0	0	0	0.0	1	3	4	1	0	0	0	1	10	-3

2018-19: Started 30 of the 32 contests he appeared in averaging 11.8 points and a team-leading 8.6 rebounds ... shot a team-best 56.7-percent from the field ... drained 60-percent of his shots or better 13 times ... scored in double-figures 22 times including a career-high 25-point performance against Long Island (2/9) ... totaled eight double-double performances ... grabbed 10-plus rebounds 14 times ... had a career-high 15 rebounds against Sioux Falls (1/26) which included a season-high five offensive rebounds ... sustained a lower back strain against Lakeland (2/24) exiting after 20 minutes of play ... after being sidelined for five games, Irvin scored in double-figures for the next four contests which included the franchise's first playoff victory ... concluded the postseason tied for third in the NBA G League with 11.0 rebounds per game.

2017-18: On January 25, 2018, he was acquired by Westchester ... debuted with a 10-point and 10-rebound double-double in a 107–93 victory against Greensboro (2/2) ... Scored a season-high 16 points against Wisconsin (3/10) ... grabbed a season-high 12 rebounds (3/4) ... registered two double-doubles ... dished a season-high four assists against Raptors (2/24) ... scored double-figures six times.

PERSONAL: Played four years at Michigan ... played in 142 career games, ranking tied for first all-time; 63rd Wolverine to play 100-plus career games ... started in 104 career games, ranking tied for 17th all-time; 23rd Wolverine to play 100-plus career games ... started in 104 career games, ranking tied for 17th all-time; 23rd Wolverine to play 100-plus career games ... played in 4,225 minutes, ranking fourth all-time; seventh Wolverine to play 4,000 career minutes ... scored 1,610 career goints, ranking 13th all-time; 50th Wolverine to surpass 1,000 career points ... ranked 3rd all-time for three-point field goals (241) ... 2K Classic Most Valuable Player (2016) ... All-Big Ten honorable mention (2016, coaches & media; 2017, media) ... 2x All-Big Ten Tournament Team (2016 & 2017) ... 2x Academic All-Big Ten (2015, '17) ... 2x U-M's Bill Buntin Most Valuable Player (2015, '16) ... 2x U-M's Thad Garner Leadership Award (2016, '17) ... 2x U-M's Wayman Britt Outstanding Defensive Player (2015, '17) ... U-M's Sixth Man Award (2014) ... U-M's Loy Vaught Rebounding Award (2015) ... 2x U-M's Iron Man Award (2015, '16) ... 3x U-M Academic Achievement Award (2014, '15, '17).



## GUARD #9 LAMAR PETERS

AFFILIATE | MISSISSIPPI STATE | NEW ORLEANS, LA | 6'0 | 185 | BORN JUNE 19, 1998

	PTS	RB	AST	FGM	3FGM	FTM	STL	BLK
SEASON	31	8	14	10 (2x)	10	4 (3x)	3 (3x)	1 (3x)
	@ WCB	@ GRE	@ GRE	last @ WCB	@ WCB	last vs. DEL	last @ LAK	last @ GRE
	1/4/20	12/14/19	12/14/19	1/4/20	1/4/20	1/7/20	1/11/20	12/14/19
CAREER	31	8	14	10 (2x)	10	4 (3x)	3 (3x)	1 (3x)
	@ WCB	@ GRE	@ GRE	last @ WCB	@ WCB	last vs. DEL	last @ LAK	last @ GRE
	1/4/20	12/14/19	12/14/19	1/4/20	1/4/20	1/7/20	1/11/20	12/14/19

2019-20 GA	ME-B	-GAM	E STATI	STICS																	
Opponent	Date	MIN	FGM	FGA	FG%	3PM	3PA	3 <b>P</b> %	FTM	FTA	FT%	OR	DR	REB	AST	TO	STL	BLK	PF	PTS	+/-
LAKELAND	11/11	31:43	5	12	41.7	1	4	25.0	0	0	0.0	0	1	1	9	8	1	1	4	11	2
@ Greensboro	11/13	41:44	8	18	44.4	4	12	33.3	0	0	0.0	1	5	6	11	2	2	1	3	20	9
@ Oklahoma City	11/16	33:07	10	23	43.5	5	11	45.5	1	1	100	1	5	6	2	2	2	0	4	28	-8
GRAND RAPIDS	11/18	18:10	0	6	0.0	0	3	0.0	0	0	0.0	0	4	4	3	6	2	0	1	0	-15
GRAND RAPIDS	11/20	29:18	8	13	61.5	5	7	71.4	0	0	0.0	0	0	0	5	4	1	0	5	21	11
WISCONSIN	11/22	35:52	8	17	47.1	3	8	37.5	0	0	0.0	0	1	1	6	0	1	0	4	19	-12
@ Maine	11/23	32:12	5	14	35.7	3	9	33.3	0	0	0.0	0	2	2	3	3	1	0	3	13	-21
FORT WAYNE	11/26	23:33	5	10	50.0	4	6	66.7	0	0	0.0	2	1	3	1	1	1	0	1	14	5
@ Delaware	11/29	24:55	4	11	36.4	2	6	33.3	2	3	66.7	1	2	3	2	3	0	0	5	12	-2
SANTA CRUZ	12/4	7:51	5	14	35.7	3	11	27.3	0	1	0.0	1	1	2	6	3	3	0	2	13	-12
@ Erie	12/7	25:13	9	17	52.9	5	10	50.0	0	0	0.0	1	1	2	4	4	1	0	3	23	1
@ Long Island	12/11	34:07	8	13	61.5	6	10	60.0	2	3	66.7	0	3	3	9	5	0	0	6	25	-16
@ Greensboro	12/14	32:59	6	17	35.3	5	11	45.5	4	5	80.0	5	3	8	14	4	0	1	2	23	16
@ Canton	12/17	25:08	2	10	20.0	1	6	16.7	1	2	50.0	0	1	1	5	7	1	0	0	7	-6
@ Greensboro	12/20	24:35	8	12	66.7	7	9	77.8	0	0	-	0	4	4	6	4	1	0	5	23	28
@ Oklahoma City	12/22	26:20	5	12	41.7	3	9	33.3	1	2	50.0	1	6	7	6	7	2	0	5	14	14
WINDY CITY	12/27	35:23	1	8	12.5	0	4	0.0	4	5	80.0	0	0	0	13	5	2	0	1	8	17
ERIE	12/28	32:41	9	22	40.9	3	10	30.0	1	3	33.3	2	1	3	8	5	2	0	5	22	-4
COLLEGE PARK	12/30	34:14	6	14	42.9	2	7	28.6	0	0	0.0	0	1	1	10	2	3	0	5	14	-6
@ College Park	1/2	30:30	7	15	46.7	6	13	46.2	1	1	100	0	1	1	6	4	0	0	3	21	14
@ Windy City	1/4	37:50	10	20	50.0	10	15	66.7	1	1	100	0	4	4	8	2	1	0	1	31	16
DELAWARE	1/7	36:18	6	18	33.3	3	11	27.3	4	5	80.0	0	1	1	11	4	0	0	1	23	-10
@ Lakeland	1/10	37:23	9	22	40.9	7	14	50.0	3	3	100	0	1	1	6	0	0	0	1	29	1
@ Lakeland	1/11	36:26	9	21	42.9	2	7	28.6	0	1	0.0	1	5	6	5	3	3	0	3	20	0

BEFORE WESTCHESTER: He appeared in five games for the Knicks Summer League entry in Las Vegas, averaging 1.2 points and 1.8 assists over 8.9 minutes in five games.

SOPHOMORE (MISSISSIPPI STATE): Appeared in 34 games and drew 21 starts ... Fourth on the team with his 9.6 scoring average ... Led the Bulldogs with 152 assists, while his 4.5 average was fifth in the SEC. ... Was second on the team with 50 steals, while his 1.5 average was fifth in the SEC .... Scored in double-digits 14 times and totaled 20 or more points four times ... In SEC games, averaged 10.3 points ... Second on the team with 49-made 3-pointers ... Season-high 24 points came against LSU in SEC Tournament on 8-11 shooting ... Also had 20 points against Georgia and 22 at Missouri ... His fourth 20-point outing was the 22 he had against Tennessee in the SEC Tournament ... Had season-high 4 steals four times ... Fourda A&M, Georgia, at Vanderbilt and South Carolina ... In two SECT games, averaged 22 points and 3 assists ... Set MSU postseason record with 14 assists against Nebraska. Also had 10 at Baylor ... In four NIT games, dished out 33 assists and had just 7 turnovers to go along with his 5 steals and 8 rebounds ... Against Penn State in Madison Square Garden, had 7 points, 4 assists and 1 steal ... Finished the season with 326 points and 76 rebounds ... Needs just 353 more points to reach 1,000 for his career.

FRESHMAN (MISSISSIPPI STATE): SEC All-Freshman ... Appeared in 30 games and drew 17 starts ... His 10.7 average was the second-highest on the team and the 10th by an MSU freshman ... Named to the SEC All-Freshman team ... Led MSU with 59 made 3-pointers, the third most by a freshman in school history ... Scored in double-digits 17 times and totaled 20-plus points four times ... Made collegiate debut against Norfolk State. In 15 minutes, dished our 3 assists and grabbed 1 rebound ... Scored first-career points versus UTEP in third game of the year and finished with 13 ... Earned first start against Lehigh and scored 11 points in 31 minutes ... In SEC debut against Alabama, had 9 points and 4 assists ... First SEC start came at LSU, where he totaled 15 points and 5 assists in MSU's win ... Career-high 25 points came against Kentucky on 1-17-17 ... Made 7 of his 11 3-point attempts against Missouri on 1-25-17 ... His 7 made tied for the second most in school history in a single game, with the record being 8 set by four people (last by Winsome Frazier vs. UMKC on 11-23-04) ... Second on the team with 101 assists, the 5th most by an MSU freshman in school history ... His 34 steals were the third most ... Fouled out twice ... Against LSU and Alabama in the SEC Tournament, he had 15 points, frebounds and 6 assists.

PERSONAL: Lamar Anthony Peters was born on June 19, 1998, in New Orleans. ... Major was interdisciplinary studies. ... Son of Lovely Peters.



## guard #13 VJ KING

AFFILIATE | LOUISVILLE | AKRON, OH | 6'6 | 210 | BORN JANUARY 22, 1998

	PTS	RB	AST	FGM	3FGM	FTM	STL	BLK
SEASON	13 @ OKC 11/16/19	5 @ GRE 11/13/19	2 @ GRE 12/14/19	5 @ OKC 11/16/19	1 (4x) last @ LIN 12/11/19	2 @ GRE 12/14/19	2 @ 0KC 11/16/19	
CAREER	13 @ OKC 11/16/19	5 @ GRE 11/13/19	2 @ GRE 12/14/19	5 @ OKC 11/16/19	1 (4x) last @ LIN 12/11/19	2 @ GRE 12/14/19	2 @ 0KC 11/16/19	

2019-20 GA	WE-DI	-GAMI	STAT	SIICS																	
Opponent	Date	MIN	FGM	FGA	FG%	3PM	3PA	3 <b>P</b> %	FTM	FTA	FT%	OR	DR	REB	AST	TO	STL	BLK	PF	PTS	+/-
LAKELAND	11/11	11:53	2	6	33.3	1	2	50.0	0	1	0.0	0	1	1	1	0	0	0	0	5	-3
@ Greensboro	11/13	11:29	2	5	40.0	0	2	0.0	0	0	0.0	0	5	5	1	2	0	0	2	4	-1
@ Oklahoma City	11/16	24:37	5	15	33.3	1	5	20.0	1	1	100	0	2	2	0	0	2	0	2	13	-20
GRAND RAPIDS	11/18	3:17	0	0	0.0	0	0	0.0	1	1	100	0	0	0	0	0	0	0	0	2	-2
GRAND RAPIDS	11/20	DNP -	Coach's D	ecision																	
WISCONSIN	11/22	9:21	0	3	0.0	0	1	0.0	1	1	100	0	1	1	1	0	0	0	0	2	-5
@ Maine	11/23	4:46	0	2	0.0	0	2	0.0	0	0	0.0	1	2	3	1	0	0	0	0	0	3
FORT WAYNE	11/26	7:52	1	5	20.0	0	3	0.0	0	0	0.0	0	1	1	1	0	0	0	1	2	-10
@ Delaware	11/29	9:28	1	1	100	1	1	100	0	0	0.0	0	0	0	1	1	0	0	0	3	0
SANTA CRUZ	12/4	DNP -	Coach's D	ecision																	
@ Erie	12/7	4:41	0	1	0.0	0	0	0.0	0	0	0.0	0	1	1	0	0	0	0	0	0	-5
@ Long Island	12/11	12:20	2	4	50.0	1	1	100	0	0	0.0	0	3	3	1	0	1	0	2	5	3
@ Greensboro	12/14	12:38	1	7	14.3	0	2	0.0	2	2	100	0	2	2	2	0	1	0	0	6	8
@ Canton	12/17	4:53	1	2	50.0	0	1	0.0	0	1	0.0	0	2	2	0	0	0	0	0	2	-5
@ Greensboro	12/20	05:45	0	2	0.0	0	2	0.0	0	0	-	0	3	3	0	0	0	0	1	0	3
@ Oklahoma City	12/22	DNP -	Coach's D	ecision																	
WINDY CITY	12/27	DNP -	R Hamstr	ring Strain																	
ERIE	12/28	DND -	R Hamstr	ring Strain																	
COLLEGE PARK	12/30	DND -	R Hamstr	ring Strain																	
@ College Park	1/2	DND -	L Knee So	oreness																	
@ Windy City	1/4	DND -	R Knee S	oreness																	
DELAWARE	1/7	DND -	R Knee S	oreness																	
@ Lakeland	1/10		- R Knee S																		
@ Lakeland	1/11	NWT	- R Knee S	oreness																	

BEFORE WESTCHESTER: Earned Virginia Gatorade Player of the Year honors and won two gold medals with USA Basketball in the 2013 FIBA Americas U16 Championship and the 2014 FIBA U17 World Championship ... He appeared in three games for the Knicks Summer League entry in Las Vegas.

JUNIOR (LOUISVILLE): Team co-captain for the Cardinals with Christen Cunningham ... Double-figure scorer in three games and a starter in five ... Honored on the 2019 All-ACC Academic Team, the third year he has earned the recognition ... Finished with six points and a career-high 10 rebounds against Notre Dame on March 3, while also dishing out two assists and no turnovers ... Gave the Cardinals a big lift off the bench in the ACC Tournament, averaging 7.5 points and 5.5 rebounds per game in two outings ... Totaled a season-high 17 points against Central Arkansas, his 24th career double-figure scoring game. Also dished out a career-tying four assists and pulled down six rebounds in the game.

SOPHOMORE (LOUISVILLE): Lone returning starter and top returning scorer from the Cardinals' 2017-18 season ... Honored on the 2018 All-ACC Academic Team, the second year he earned the recognition ... Starter at shooting guard scored in double figures in 14 games, including seven of the last 16 and nine of the last 20 ... Ranked fourth on the team in scoring with 8.6 points per game and was sixth on the team in three-point field goal percentage (.320) ... Generally received the challenge of defending the top guard or wing of the opposing team ... Dished out a career-high four assists, while knocking down a season-high seven field goals to finish with 15 points against Wake Forest ... Scored a season-high 17 points against Purdue and Memphis and tied his career-high with three assists against Memphis ... Collected a career-high three steals in the Cards' win against Indiana.

FRESHMAN (LOUISVILLE): 2017 All-ACC Academic Men's Basketball team selection ... Split the time at small forward with Deng Adel as a freshman. Made his first career start against Indiana, and started seven games ... Led the team in free throw percentage (.821 46-of-56) and three-point field goal percentage (.421, 16-of-38; among players with over 20 attempts) ... Scored a career-high 24 points against Virginia, finishing 3-of-5 from behind the arc while scoring a career-high eight field goals and connecting on 5-of-6 from the line ... In his last 13 games, King hit 47.5 percent of his field goals (19-of-40, including 5-of-11 three-pointers) ... In the five games he played 20 or more minutes, he averaged 13.3 points, 3.3 rebounds and shot 52.1 percent from the field in those games ... Missed the Virginia Tech game with a thigh bruise, but returned to the court the following game at North Carolina ... Totaled 14 points, three rebounds and a season-high three assists at Grand Canyon, scoring 12 of his points in the second half.

PERSONAL: Son of Vincent and Lo King ... Has one younger sister, Jalen ... Major was sport administration ... Enjoys playing golf occasionally, art and playing video games in his spare time.



# GUARD #14 AMIR HINTON

AFFILIATE | SHAW | PHILADELPHIA, PA | 6'5 | 185 | BORN FEBRUARY 14, 1997

	PTS	RB	AST	FGM	3FGM	FTM	STL	BLK
SEASON	24	9	4	7 (2x)	3	6	4	1
	vs. LAK	@ OKC	@ DEL	last @ OKC	@ GRE	vs. LAK	vs. SCW	@ OKC
	11/11/19	11/16/19	11/29/19	11/16/19	11/13/19	11/11/19	12/4/19	11/16/19
CAREER	24	9	4	7 (2x)	3	6	4	1
	vs. LAK	@ OKC	@ DEL	last @ OKC	@ GRE	vs. LAK	vs. SCW	@ OKC
	11/11/19	11/16/19	11/29/19	11/16/19	11/13/19	11/11/19	12/4/19	11/16/19

2019-20 GA	ME-BY	-GAME	E STATI	STICS																	
Opponent	Date	MIN	FGM	FGA	FG%	3PM	3PA	3 <b>P</b> %	FTM	FTA	FT%	OR	DR	REB	AST	TO	STL	BLK	PF	PTS	+/-
LAKELAND	11/11	29:40	7	14	50.0	1	3	33.3	6	7	85.7	1	4	5	0	0	2	0	1	24	-3
@ Greensboro	11/13	34:23	6	15	40.0	3	8	37.5	1	1	100	2	1	3	3	2	1	0	3	17	5
@ Oklahoma City	11/16	32:26	7	19	36.8	0	4	0.0	1	2	50.0	0	9	9	2	1	1	1	3	16	-8
GRAND RAPIDS	11/18	17:10	2	9	22.2	0	2	0.0	0	0	0.0	1	0	1	1	2	1	0	3	4	-21
GRAND RAPIDS	11/20	15:53	1	7	14.3	0	2	0.0	1	1	100	0	1	1	3	2	2	0	2	4	8
WISCONSIN	11/22	4:38	0	1	0.0	0	0	0.0	0	0	0.0	0	1	1	0	2	0	0	1	0	-1
@ Maine	11/23	9:53	2	7	28.6	0	3	0.0	2	3	66.7	1	0	1	0	0	1	0	3	8	7
FORT WAYNE	11/26	22:36	5	12	41.7	0	3	0.0	1	1	100	2	1	3	1	3	3	0	3	12	11
@ Delaware	11/29	23:57	4	9	44.4	2	5	40.0	4	5	80.0	1	5	6	4	0	1	0	2	15	10
SANTA CRUZ	12/4	17:47	4	8	50.0	1	3	33.3	0	0	0.0	0	0	0	2	2	4	0	4	9	4
@ Erie	12/7	20:13	6	10	60.0	2	4	50.0	0	0	0.0	1	1	2	2	0	1	0	0	14	5
@ Long Island	12/11	13:51	2	10	20.0	1	4	25.0	0	0	0.0	1	0	1	0	2	1	0	0	5	-4
@ Greensboro	12/14	12:22	2	3	66.7	0	0	0.0	0	1	0.0	0	1	1	0	2	0	1	3	4	0
@ Canton	12/17	8:28	0	1	0.0	0	1	0.0	1	1	100	0	0	0	1	1	1	0	1	2	1
@ Greensboro	12/20	4:07	2	2	100	0	0	-	0	0	-	0	0	0	0	1	1	0	0	4	0
@ Oklahoma City	12/22	DNP -	Coach's D	ecision																	
WINDY CITY	12/27	17:14	3	8	37.5	0	2	0.0	0	1	0.0	1	1	2	0	0	0	0	1	6	-13
ERIE	12/28	11:25	1	4	25.0	0	1	0.0	1	2	50.0	0	2	2	1	1	0	0	0	4	-14
COLLEGE PARK	12/30	7:06	1	4	25.0	0	2	0.0	0	0	0.0	1	0	1	1	0	0	0	0	2	2
@ College Park	1/2	13:32	4	8	50.0	1	3	33.3	0	0	0.0	2	2	4	0	0	1	0	3	9	3
@ Windy City	1/4	12:28	2	7	28.6	1	2	50.0	0	1	0.0	1	0	1	1	1	1	0	2	5	-15
DELAWARE	1/7	11:11	3	6	50.0	0	1	0.0	0	0	0.0	0	2	2	0	0	0	0	0	6	4
@ Lakeland	1/10	DND -	R Ankle S	prain																	

@ Lakeland 1/11 DND - R Ankle Sprain

BEFORE WESTCHESTER: This summer, he played for the Knicks Summer League entry in Las Vegas, averaging 4.3 points and 1.8 rebounds over 8.1 minutes in four games.

JUNIOR (SHAW): Hinton ultimately transferred to Shaw University, in large part due to head coach Flip Murray's Philadelphia connections ... In his first season with the Bears, he averaged a NCAA Division II-leading 29.4 points per game and was named the Central Intercollegiate Athletic Association (CIAA) Player of the Year ... Considered to be a rare Division II NBA prospect, Hinton announced on March 7, 2019 that he would be forgoing his final year of eligibility to enter the 2019 NBA draft ... In his only season with Shaw Hinton scored 853 points and finished his collegiate career with 2,080 points in 81 games played (25.7 points per game).

FRESHMAN AND SOPHOMORE (LOCK HAVEN): Hinton began his collegiate career at Lock Haven, playing two seasons for the Bald Eagles after redshirting as a freshman due to academics ... He averaged 23 points per game both seasons and led the Pennsylvania State Athletic Conference (PSAC) with 2.4 steals per game as a redshirt sophomore, earning first team All-PSAC East honors and was named the PSAC East Freshman of the Year during his redshirt freshman season ... Despite his success, Hinton opted to transfer after his redshirt sophomore season ... He was the fastest player in PSAC history to reach 1,000 career points and finished his career at Lock Haven with 1,227.

PERSONAL: Born Amir J. Hinton on February 14 ... Son of Nicole Smith... Majored in Criminal Justice.



## FORWARD #17 IGNAS BRAZDEIKIS

ASSIGNMENT (NYK) | MICHIGAN | KAUNAS, LITHUANIA | 6'7 | 226 | BORN JANUARY 8, 1999

	PTS	RB	AST	FGM	3FGM	FTM	STL	BLK
SEASON	36	14	5 (3x)	16	4	3 (2x)	3	2
	vs. GRD	@ LAK	last @ LAK	vs. GRD	vs. GRD	last vs. WCB	vs. LAK	vs. WIS
	11/18/19	1/11/20	1/11/20	11/18/19	11/18/19	12/27/19	11/11/19	11/22/19
CAREER	36	14	5 (3x)	16	4	3 (2x)	3	2
	vs. GRD	@ LAK	last @ LAK	vs. GRD	vs. GRD	last vs. WCB	vs. LAK	vs. WIS
	11/18/19	1/11/20	1/11/20	11/18/19	11/18/19	12/27/19	11/11/19	11/22/19

#### 2019-20 GAME-RY-GAME STATISTICS

2019-20 GA	VINE-D	r-gaim	EDIAII	SIICS																	
Opponent	Date	MIN	FGM	FGA	FG%	3PM	3PA	3P%	FTM	FTA	FT%	OR	DR	REB	AST	TO	STL	BLK	PF	PTS	+/-
LAKELAND	11/11	28:30	6	13	46.2	3	5	60.0	0	1	0.0	1	1	2	2	5	3	0	4	15	1
GRAND RAPIDS	11/18	37:31	16	28	57.1	4	9	44.4	0	1	0.0	2	4	6	1	2	2	0	1	36	8
GRAND RAPIDS	11/20	35:45	4	14	28.6	1	3	33.3	2	3	66.7	1	8	9	0	3	0	0	1	13	-4
WISCONSIN	11/22	29:00	4	18	22.2	0	4	0.0	0	1	0.0	3	8	11	1	1	0	2	4	8	-11
FORT WAYNE	11/26	26:40	3	9	33.3	1	3	33.3	1	1	100	3	1	4	1	1	1	0	0	9	5
SANTA CRUZ	12/4	32:34	10	15	66.7	1	4	25.0	2	5	40.0	1	6	7	1	6	1	0	3	24	0
@ Canton	12/17	31:09	8	17	47.1	3	7	42.9	1	1	100	1	5	6	3	5	1	1	5	21	-17
@ Greensboro	12/20	28:27	6	15	40.0	0	6	0.0	3	3	100	2	4	6	5	1	0	0	1	19	10
@ Oklahoma City	12/22	31:32	8	16	50.0	1	4	25.0	3	4	75.0	3	3	6	3	0	0	0	2	21	3
WINDY CITY	12/27	33:53	11	16	68.8	2	4	50.0	3	4	75.0	1	6	7	0	0	1	1	1	27	21
ERIE	12/28		NWT - Sick	(																	
COLLEGE PARK	12/30		NWT - Sick	(																	
@ Lakeland	1/10	38:59	8	16	50.0	1	4	25.0	2	3	66.7	4	5	9	5	4	0	0	1	21	1
@ Lakeland	1/11	38:30	10	19	52.6	2	5	40.0	1	1	100	7	7	14	5	2	0	0	2	24	5



# FORWARD #21 JJ MOORE

RETURNING (VIA TRADE) | RUTGERS | BRENTWOOD, NY | 6'5 | 215 | BORN MAY 25, 1991

	PTS	RB	AST	FGM	3FGM	FTM	STL	BLK
SEASON	22	11	3 (2x)	9	5	4	3	2
	@ MNE	@ GRE	last vs. ERI	@ MNE	vs. WIS	@ GRE	vs. ERI	@ GRE
	11/23/19	12/14/19	12/28/19	11/23/19	11/22/19	11/13/19	12/28/19	11/13/19
CAREER	22	11	3 (2x)	9	5 (2x)	6 (2x)	3 (2x)	2
	@ MNE	@ GRE	last vs. ERI	@ MNE	last vs. WIS	last @ WIS	last vs. ERI	@GRE
	11/23/19	12/14/19	12/28/19	11/23/19	11/22/19	2/10/18	12/28/19	11/13/19

| ME-B  | (-GAMI   
  | E STATI  
  | STICS  |  |   |   |   |  |  |   |   |  
   |  |   |  
  |  |   |   
   |  |  |
-------
---
---|--|--|---|---|---|--|--|---|---
--	--	---
---	--	--
Date	MIN	
  | FGM  
  | FGA  | FG%  | 3PM   | 3PA   | 3 <b>P</b> %  | FTM  | FTA  | FT%   | OR  | DR   
   | REB  | AST   | TO   
  | STL  | BLK   | PF  
   | PTS  | +/-  |
| 11/11 | 4:54   
  | 1  
  | 3  | 33.3   | 0   | 1   | 0.0   | 0  | 0  | 0.0   | 1   | 0  
   | 1  | 1   | 0  
  | 1  | 0   | 1   
   | 2  | -4   |
| 11/13 | 24:07  
  | 7  
  | 12   | 58.3   | 0   | 3   | 0.0   | 4  | 6  | 66.7  | 5   | 1  
   | 6  | 0   | 1  
  | 1  | 2   | 2   
   | 20   | 0  |
| 11/16 | 22:28  
  | 2  
  | 8  | 25.0   | 0   | 1   | 0.0   | 2  | 2  | 100   | 1   | 1  
   | 2  | 0   | 1  
  | 1  | 0   | 4   
   | 8  | -26  |
| 11/18 | 10:55  
  | 1  
  | 4  | 25.0   | 0   | 2   | 0.0   | 0  | 2  | 0.0   | 1   | 1  
   | 2  | 0   | 0  
  | 0  | 0   | 0   
   | 2  | -25  |
| 11/20 | 19:49  
  | 3  
  | 6  | 50.0   | 1   | 3   | 33.3  | 1  | 1  | 100   | 2   | 2  
   | 4  | 0   | 1  
  | 1  | 0   | 3   
   | 9  | 21   |
| 11/22 | 16:51  
  | 7  
  | 10   | 70.0   | 5   | 6   | 83.3  | 0  | 0  | 0.0   | 3   | 1  
   | 4  | 2   | 0  
  | 1  | 1   | 1   
   | 19   | 9  |
| 11/23 | 22:57  
  | 9  
  | 15   | 60.0   | 4   | 6   | 66.7  | 0  | 1  | 0.0   | 1   | 2  
   | 3  | 3   | 1  
  | 0  | 0   | 4   
   | 22   | -2   |
| 11/26 | 15:00  
  | 2  
  | 4  | 50.0   | 2   | 2   | 100   | 0  | 0  | 0.0   | 0   | 1  
   | 1  | 0   | 0  
  | 1  | 0   | 1   
   | 6  | 17   |
| 11/29 | 19:34  
  | 5  
  | 11   | 45.5   | 2   | 4   | 50.0  | 0  | 0  | 0.0   | 0   | 0  
   | 0  | 1   | 0  
  | 0  | 0   | 1   
   | 12   | -10  |
| 12/4  | 12:13  
  | 1  
  | 4  | 25.0   | 0   | 0   | 0.0   | 0  | 0  | 0.0   | 1   | 0  
   | 1  | 0   | 0  
  | 0  | 0   | 3   
   | 2  | -5   |
| 12/7  | 22:16  
  | 4  
  | 7  | 57.1   | 3   | 4   | 75.0  | 2  | 2  | 100   | 0   | 5  
   | 5  | 1   | 0  
  | 0  | 0   | 1   
   | 14   | 8  |
| 12/11 | 22:20  
  | 1  
  | 7  | 14.3   | 0   | 4   | 0.0   | 0  | 0  | 0.0   | 2   | 1  
   | 3  | 1   | 2  
  | 0  | 0   | 1   
   | 2  | -11  |
| 12/14 | 25:35  
  | 5  
  | 10   | 50.0   | 3   | 7   | 42.9  | 1  | 1  | 100   | 6   | 5  
   | 11   | 1   | 1  
  | 0  | 0   | 4   
   | 15   | 12   |
| 12/17 | 14:57  
  | 2  
  | 5  | 40.0   | 0   | 1   | 0.0   | 1  | 2  | 50.0  | 1   | 4  
   | 5  | 0   | 1  
  | 1  | 1   | 1   
   | 5  | 0  |
| 12/20 | 21:52  
  | 3  
  | 7  | 42.9   | 1   | 3   | 33.3  | 0  | 0  | -   | 0   | 5  
   | 5  | 2   | 0  
  | 0  | 0   | 2   
   | 7  | 25   |
| 12/22 | 27:58  
  | 8  
  | 14   | 57.1   | 4   | 8   | 50.0  | 1  | 1  | 100   | 0   | 3  
   | 3  | 2   | 1  
  | 1  | 0   | 1   
   | 21   | 8  |
| 12/27 | 21:38  
  | 2  
  | 6  | 33.3   | 0   | 2   | 0.0   | 0  | 2  | 0.0   | 1   | 4  
   | 5  | 2   | 3  
  | 2  | 0   | 1   
   | 4  | -5   |
| 12/28 | 34:23  
  | 8  
  | 14   | 57.1   | 2   | 5   | 40.0  | 0  | 0  | 0.0   | 1   | 3  
   | 4  | 3   | 0  
  | 3  | 0   | 2   
   | 18   | -5   |
| 12/30 | 16:56  
  | 3  
  | 7  | 42.9   | 0   | 3   | 0.0   | 1  | 2  | 50.0  | 1   | 4  
   | 5  | 1   | 4  
  | 0  | 0   | 1   
   | 8  | -3   |
| 1/2   | 22:39  
  | 5  
  | 7  | 71.4   | 1   | 2   | 50.0  | 1  | 2  | 50.0  | 2   | 4  
   | 6  | 2   | 3  
  | 2  | 1   | 3   
   | 13   | 3  |
| 1/4   | 22:04  
  | 1  
  | 3  | 33.3   | 0   | 1   | 0.0   | 1  | 3  | 33.3  | 0   | 2  
   | 2  | 0   | 0  
  | 0  | 0   | 0   
   | 4  | 2  |
| 1/7   | 30:36  
  | 7  
  | 10   | 70.0   | 2   | 4   | 50.0  | 2  | 2  | 100   | 3   | 6  
   | 9  | 3   | 0  
  | 0  | 1   | 1   
   | 19   | 0  |
| 1/10  | 24:22  
  | 5  
  | 12   | 41.7   | 1   | 4   | 25.0  | 0  | 0  | 0.0   | 0   | 3  
   | 3  | 0   | 1  
  | 1  | 1   | 1   
   | 11   | -6   |
| 1/11  | 20:51  
  | 2  
  | 8  | 25.0   | 2   | 4   | 50.0  | 1  | 2  | 50.0  | 1   | 2  
   | 3  | 1   | 0  
  | 0  | 0   | 0   
   | 9  | 9  |
|       | Date           11/11           11/13           11/14           11/15           11/16           11/12           11/12           11/12           11/12           11/12           11/12           11/12           11/12           11/12           11/12           11/12           11/12           12/11           12/12 <td>bate         MIN           11/1         4:54           11/1         2:43           11/1         2:23           11/1         10:54           11/1         10:54           11/2         10:54           11/2         10:54           11/2         10:54           11/2         10:54           11/2         10:54           11/2         10:54           11/2         10:54           11/2         10:54           12/2         20:54           12/1         20:54           12/1         20:54           12/1         20:54           12/14         20:53           12/2         20:54           12/2         20:54           12/2         20:54           12/2         20:54           12/2         20:54           12/2         20:54           12/2         20:54           12/3         20:54           12/4         20:54           12/4         20:54           12/4         20:54           12/4         20:54           12/4         20:54</td> <td>htti         Feff           11/11         4:54         1           11/12         24:07         7           11/16         22:28         2           11/12         10:55         1           11/12         10:55         7           11/12         10:45         7           11/12         10:50         7           11/12         10:50         7           11/12         10:50         7           11/12         10:50         7           11/12         10:50         7           11/12         10:50         7           11/12         10:50         7           11/12         10:50         7           11/12         10:51         7           11/12         10:11         10:11           11/14         12:12         11           11/14         12:13         11           11/14         12:15         3           11/14         12:15         3           11/14         12:15         3           11/14         12:15         3           11/14         12:15         3           11/15</td> <td>Date         MIN         FGM         FGA           11/11         4:54         1         3           11/13         24:07         7         12           11/16         22:28         2         8           11/16         22:28         2         8           11/16         22:28         1         4           11/20         19:59         1         4           11/20         16:51         7         100           11/22         16:51         7         10           11/20         16:51         7         10           11/20         19:34         5         11           12/21         15:00         2         4           11/29         19:34         5         11           12/4         12:13         1         4           12/17         12:52         5         10           12/17         14:57         2         5           12/17         14:57         2         5           12/17         14:57         2         5           12/17         14:57         2         5           12/17         14:57         2</td> <td>Date         NIN         FGM         FGA         FGA           11/11         4:54         1         3         33.3           11/13         24:07         7         12         58.3           11/16         22:28         2         8         25.0           11/16         22:28         2         8         25.0           11/16         22:28         1         4         25.0           11/20         19:49         3         6         50.0           11/22         15:51         7         10         70.0           11/23         22:57         9         15         60.0           11/24         15:00         2         4         50.0           11/29         19:34         5         11         45.5           12/4         12:13         1         4         25.0           12/17         22:20         1         7         14.3           12/14         25:35         5         10         50.0           12/17         14:57         2         5         40.0           12/17         14:57         2         5         40.0      12/17         14:57</td> <td>Date         NIN         FGM         FGA         FGA         SAM           11/11         4:54         1         3         33.3         0           11/13         24:07         7         12         58.3         0           11/13         24:07         7         12         58.3         0           11/16         22:28         2         8         25.0         0           11/16         22:28         2         8         50.0         1           11/20         15:55         1         4         25.0         0           11/20         16:51         7         10         70.0         5           11/22         16:50         2         4         50.0         2           11/23         22:57         9         15         60.0         4           11/20         15:00         2         4         50.0         2           11/24         15:00         2         4         50.0         2           12/12         15:3         1         45.5         2         0           12/14         21:52         3         7         42.9         1           12/</td> <td><math display="block">\begin{array}{c ccccccccccccccccccccccccccccccccccc</math></td> <td>Date         MIN         FGM         FGA         FG%         3PM         3PM         3PM           11/11         4:54         1         3         33.3         0         1         0.0           11/13         24:07         7         12         58.3         0         3         0.0           11/14         22:28         2         8         25.0         0         1         0.0           11/16         22:28         2         8         25.0         0         1         0.0           11/18         10:55         1         4         25.0         0         2         0.0           11/12         15:51         7         10         70.0         5         6         83.3           11/12         15:50         2         4         50.0         2         2         100           11/12         15:30         2         4         50.0         2         4         50.0           11/12         15:30         2         4         75.0         2         4         50.0           12/14         12:3         1         7         57.1         3         4         75.0</td> <td>Date         MIN         FGM         FGA         FGA         SPM         3PA         3PA         SPM           11/11         4:54         1         3         33.3         0         1         0.0         0           11/13         24:07         7         12         58.3         0         3         0.0         4           11/16         22:28         2         8         25.0         0         1         0.0         2           11/16         22:28         2         8         25.0         0         1         0.0         2           11/16         10:55         1         4         25.0         0         2         0.0         0           11/20         16:51         7         10         70.0         5         6         83.3         0           11/22         15:50         2         4         50.0         2         100         0           11/24         15:00         2         4         50.0         2         4         50.0         0           12/4         12:13         1         4         25.0         0         0         0         0           12/17&lt;</td> <td>Date         MIN         FGM         FGA         FG%         3PM         3PA         3P%         FTM           11/11         4:54         1         3         33.3         0         1         0.0         0           11/13         24:07         7         12         58.3         0         3         0.0         4         6           11/16         22:28         2         8         25.0         0         1         0.0         2         2           11/16         22:28         2         8         25.0         0         1         0.0         2         2           11/16         22:28         1         4         25.0         0         2         0.0         0         2           11/12         16:51         7         10         70.0         5         6         83.3         0         0           11/12         15:50         2         4         50.0         2         100         0         0           11/12         15:30         2         4         50.0         0         0         0         0           11/12         12:31         1         4         25.0</td> <td>Date         MIN         FGM         FGA         FG%         3PM         3PA         3P%         FTM         FTA         FTA           11/11         4:54         1         3         33.3         0         1         0.0         0         0.0           11/13         24:07         7         12         58.3         0         3         0.0         4         6         66.7           11/16         22:28         2         8         25.0         0         1         0.0         2         2         100           11/16         22:28         1         4         25.0         0         2         0.0         0         2         0.0           11/12         16:51         7         10         70.0         5         6         83.3         0         0         0.0           11/22         16:51         7         11         45.5         2         4         50.0         0         0         0         0.0         0         0.0           11/23         15.0         2         4         50.0      
  3         7         42.9         10         0.0         0         0         0         0</td> <td>Date         MIN         FGM         FGA         FG%         3PM         3PA         3P%         FTM         FTA         FT%         CR           11/11         4:54         1         3         33.3         0         1         0.0         0         0.0         1           11/13         24:07         7         12         58.3         0         3         0.0         4         6         66.7         5           11/16         22:28         2         8         25.0         0         1         0.0         2         2         100         1           11/16         22:28         1         4         25.0         0         2         0.0         0         2         0.0         1         100         2           11/18         10:55         1         4         25.0         0         66.7         0         1         0.0         0</td> <td>Date         MIN         FGM         FGA         FG%         3PM         3PA         3P%         FTM         FTA         FT%         OR           11/11         4:54         1         3         33.3         0         1         0.0         0         0.0         1         0           11/13         24:07         7         12         58.3         0         3         0.0         4         66         66.7         5         1           11/16         22:28         2         8         25.0         0         1         0.0         2         2         100         1         11           11/16         22:28         1         4         25.0         0         2         0.0         0         2         0.0         1         11           11/20         15:49         3         6         50.0         1         3         33.3         1         1         0.0         1         2         2           11/22         15:50         2         4         50.0         0         0         0         0         0         0         1         0         1         0         1         0         1</td> <td>Date         MIN         FGM         FGA         FGM         3PM         3PA         3PM         FTM         FTA         FTM         OR         DR         REB           11/11         4:54         1         3         33.3         0         1         0.0         0         0.0         1         0         1           11/13         24:07         7         12         58.3         0         3         0.0         4         66         66.7         5         1         6           11/16         22:28         2         8         25.0         0         1         0.0         2         2         100         1         1         2           11/18         10:55         1         4         25.0         0         2         0.0         0         2         0.0         1         1         2         2           11/22         15:50         7         0         15         60.0         4         66         66.7         0         1         0.0         1         2         3           11/24         15:30         2         4         50.0         0         0.0         0.0         0.0         <td< td=""><td>Date         MIN         FGM         FGM         SPM         SPM         SPM         FTM         FTM         FTM         OR         DR         REB         AST           11/11         4:54         1         3         333         0         1         0.0         0         0.0         1         0         1         1           11/13         24:07         7         12         58.3         0         3         0.0         4         6         66.7         5         1         6         0           11/16         22:28         2         8         25.0         0         1         0.0         2         0.0         1         1         2         0           11/18         10:55         1         4         25.0         0         2         0.0         0         0         0         3         1         4         2         0         0         10         0         1         4         2         0         0         0         0         0         0         1         1         0         4         0         0         0         0         0         0         0         1         1         <td< td=""><td>bate         NIN         FGM         FGA         FG%         3PM         3PM         SPM         FTM         FTM         FTM         OR         DR         REB         AST         TO           11/11         4:54         1         3         33.3         0         1         0.0         0         0.0         1         0         1         1         0           11/13         2:407         7         12         58.3         0         3         0.0         4         6         66.7         5         1         6         0         1           11/16         2:28         2         8         2:50         0         1         0.0         2         0.0         1         1         2         0         1           11/12         19:49         3         6         50.0         1         33.3         1         1         0.0         1         2         2         4         0         1         1         0         1         1         0         1         1         0         1         1         1         0         1         1         1         0         1         1         1         1</td><td>bate         NIM         F6M         F6A         F6M         3PA         3PA         FTM         FTA         FTM         FTM         DR         DR         REB         AST         TO         STL           11/11         4:54         1         3         33.3         0         1         0.0         0         0.0         1         0         1         1         0         1         0         1         1         0         1         1         0         1         1         0         1         0         1         0         1         0         1         0         1         1         0         1         1         0         1         1         0         1         1         0         1         1         0         1</td><td>bete         MIN         FGM         FGA         SPM         SPM         SPM         FTM         FTM         SPM         OR         DR         REB         AST         TO         STL         BLX           11/11         454         1         3         333         0         1         0.0         0         0.0         1         0         1         1         0         1         1         0         1         1         0         1         1         0         1         0         1         0         1         0         1         1         0         0         1         1         0<!--</td--><td>Date         MIN         FGM         FGM         SPM         SPM         FTM         FTM         FTM         OR         NR         REB         AST         TO         STL         BLK         PF           11/11         454         1         3         333         0         1         0.0         0         0.0         1         0         1         1         0         1         0         1         0         1         0         1         0         1         0         1         0         1         0         1         0         1         0         1         1         0         1         1         0         1         1         0         1         1         0<td>Date         MIN         FGA         FGA         SPA         SPA         FTA         FTA         FTA         OR         DR         REB         AST         TO         STL         BLK         PF           11/11         454         1         3         333         0         1         0.0         0.0         1         0         1         0         1         0         1         0         1         0         1         0         1         0         1         0         1         0         1         0         1         0         1         0         1         1         0         1         1         0         1         1         0         1         1         0         0         0         0         0         1         1         1         0         0         0         0         0         0         1         1         1         0</td></td></td></td<></td></td<></td> | bate         MIN           11/1         4:54           11/1         2:43           11/1         2:23   
       11/1         10:54           11/1         10:54           11/2         10:54           11/2         10:54           11/2         10:54           11/2         10:54           11/2         10:54           11/2         10:54           11/2         10:54           11/2         10:54           12/2         20:54           12/1         20:54           12/1         20:54           12/1         20:54           12/14         20:53           12/2         20:54           12/2         20:54           12/2         20:54           12/2         20:54           12/2         20:54           12/2         20:54           12/2         20:54           12/3         20:54           12/4         20:54           12/4         20:54           12/4         20:54           12/4         20:54           12/4         20:54 | htti         Feff           11/11         4:54         1           11/12         24:07         7           11/16         22:28         2           11/12         10:55         1           11/12         10:55         7           11/12         10:45         7           11/12         10:50         7           11/12         10:50         7           11/12         10:50         7           11/12         10:50         7           11/12         10:50         7           11/12         10:50         7           11/12         10:50         7           11/12         10:50         7           11/12         10:51         7           11/12         10:11         10:11           11/14         12:12         11           11/14         12:13         11           11/14         12:15         3           11/14         12:15         3           11/14         12:15         3           11/14         12:15         3           11/14         12:15         3           11/15 | Date         MIN         FGM         FGA           11/11         4:54         1         3           11/13         24:07         7         12           11/16         22:28         2         8           11/16         22:28         2         8           11/16         22:28         1         4           11/20         19:59         1         4           11/20         16:51         7         100           11/22         16:51         7         10           11/20         16:51         7         10           11/20         19:34         5         11           12/21         15:00         2         4           11/29         19:34         5         11           12/4         12:13         1         4           12/17         12:52         5         10           12/17         14:57         2         5           12/17         14:57         2         5           12/17         14:57         2         5           12/17         14:57         2         5           12/17         14:57         2 | Date         NIN         FGM         FGA         FGA           11/11         4:54         1         3         33.3           11/13         24:07         7         12         58.3           11/16         22:28         2         8         25.0           11/16         22:28         2         8         25.0           11/16         22:28         1         4         25.0           11/20         19:49         3         6         50.0           11/22         15:51         7         10         70.0           11/23         22:57         9         15         60.0           11/24         15:00         2         4         50.0           11/29         19:34         5         11         45.5           12/4         12:13         1         4         25.0           12/17         22:20         1         7         14.3           12/14         25:35         5         10         50.0           12/17         14:57         2         5         40.0           12/17         14:57         2         5         40.0      12/17         14:57 | Date         NIN         FGM         FGA         FGA         SAM           11/11         4:54         1         3         33.3         0           11/13         24:07         7         12         58.3         0           11/13         24:07         7         12         58.3         0           11/16         22:28         2         8         25.0         0           11/16         22:28         2         8         50.0         1           11/20         15:55         1         4         25.0         0           11/20         16:51         7         10         70.0         5           11/22         16:50         2         4         50.0         2           11/23         22:57         9         15         60.0         4           11/20         15:00         2         4         50.0         2           11/24         15:00         2         4         50.0         2           12/12         15:3         1         45.5         2         0           12/14         21:52         3         7         42.9         1           12/ | $\begin{array}{c ccccccccccccccccccccccccccccccccccc$ | Date         MIN         FGM         FGA         FG%         3PM         3PM         3PM           11/11         4:54         1         3         33.3         0         1         0.0           11/13         24:07         7         12         58.3         0         3         0.0           11/14         22:28         2         8         25.0         0         1         0.0           11/16         22:28         2         8         25.0         0         1         0.0           11/18         10:55         1         4         25.0         0         2         0.0           11/12         15:51         7         10         70.0         5         6         83.3           11/12         15:50         2         4         50.0         2         2         100           11/12         15:30         2         4         50.0         2         4         50.0           11/12         15:30         2         4         75.0         2         4         50.0           12/14         12:3         1         7         57.1         3         4         75.0 | Date         MIN         FGM         FGA         FGA         SPM         3PA         3PA         SPM           11/11         4:54         1         3         33.3         0         1         0.0         0           11/13         24:07         7         12         58.3         0         3         0.0         4           11/16         22:28         2         8         25.0         0         1         0.0         2           11/16         22:28         2         8         25.0         0         1         0.0         2           11/16         10:55         1         4         25.0         0         2         0.0         0           11/20         16:51         7         10         70.0         5         6         83.3         0           11/22         15:50         2         4         50.0         2         100         0           11/24         15:00         2         4         50.0         2         4         50.0         0           12/4         12:13         1         4         25.0         0         0         0         0           12/17< | Date         MIN         FGM         FGA         FG%         3PM         3PA         3P%         FTM           11/11         4:54         1         3         33.3         0         1         0.0         0           11/13         24:07         7         12         58.3         0         3         0.0         4         6           11/16         22:28         2         8         25.0         0         1         0.0         2         2           11/16         22:28         2         8         25.0         0         1         0.0         2         2           11/16         22:28         1         4         25.0         0         2         0.0         0         2           11/12         16:51         7         10         70.0         5         6         83.3         0         0           11/12         15:50         2         4         50.0         2         100         0         0           11/12         15:30         2         4         50.0         0         0         0         0           11/12         12:31         1         4         25.0 | Date         MIN         FGM         FGA         FG%         3PM         3PA         3P%         FTM         FTA         FTA           11/11         4:54         1         3         33.3         0         1         0.0         0         0.0           11/13         24:07         7         12         58.3         0         3         0.0         4         6         66.7           11/16         22:28         2         8         25.0         0         1         0.0         2         2         100           11/16         22:28         1         4         25.0         0         2         0.0         0         2         0.0           11/12         16:51         7         10         70.0         5         6         83.3         0         0         0.0           11/22         16:51         7         11         45.5         2         4         50.0         0         0         0         0.0         0         0.0           11/23         15.0         2         4         50.0         3         7         42.9         10         0.0         0         0         0         0 | Date         MIN         FGM         FGA         FG%         3PM         3PA         3P%         FTM         FTA         FT%         CR           11/11         4:54         1         3         33.3         0         1         0.0         0         0.0         1           11/13         24:07         7         12         58.3         0         3         0.0         4         6         66.7         5           11/16         22:28         2         8         25.0         0         1         0.0         2         2         100         1           11/16         22:28         1         4         25.0         0         2         0.0         0         2         0.0         1         100         2           11/18         10:55         1         4         25.0         0         66.7         0         1         0.0         0         0         0         0         0         0         0       
 0         0         0         0         0         0         0         0         0         0         0         0         0         0         0         0         0         0         0 | Date         MIN         FGM         FGA         FG%         3PM         3PA         3P%         FTM         FTA         FT%         OR           11/11         4:54         1         3         33.3         0         1         0.0         0         0.0         1         0           11/13         24:07         7         12         58.3         0         3         0.0         4         66         66.7         5         1           11/16         22:28         2         8         25.0         0         1         0.0         2         2         100         1         11           11/16         22:28         1         4         25.0         0         2         0.0         0         2         0.0         1         11           11/20         15:49         3         6         50.0         1         3         33.3         1         1         0.0         1         2         2           11/22         15:50         2         4         50.0         0         0         0         0         0         0         1         0         1         0         1         0         1 | Date         MIN         FGM         FGA         FGM         3PM         3PA         3PM         FTM         FTA         FTM         OR         DR         REB           11/11         4:54         1         3         33.3         0         1         0.0         0         0.0         1         0         1           11/13         24:07         7         12         58.3         0         3         0.0         4         66         66.7         5         1         6           11/16         22:28         2         8         25.0         0         1         0.0         2         2         100         1         1         2           11/18         10:55         1         4         25.0         0         2         0.0         0         2         0.0         1         1         2         2           11/22         15:50         7         0         15         60.0         4         66         66.7         0         1         0.0         1         2         3           11/24         15:30         2         4         50.0         0         0.0         0.0         0.0 <td< td=""><td>Date         MIN         FGM         FGM         SPM         SPM         SPM         FTM         FTM         FTM         OR         DR         REB         AST           11/11         4:54         1         3         333         0         1         0.0         0         0.0         1         0         1         1           11/13         24:07         7         12         58.3         0         3         0.0         4         6         66.7         5         1         6         0           11/16         22:28         2         8         25.0         0         1         0.0         2         0.0         1         1         2         0           11/18         10:55         1         4         25.0         0         2         0.0         0         0         0         3         1         4         2         0         0         10         0         1         4         2         0         0         0         0         0         0         1         1         0         4         0         0         0         0         0         0         0         1         1         <td< td=""><td>bate         NIN         FGM         FGA         FG%         3PM         3PM         SPM         FTM         FTM         FTM         OR         DR         REB         AST         TO           11/11         4:54         1         3         33.3         0         1         0.0         0         0.0         1         0         1         1         0           11/13         2:407         7         12         58.3         0         3         0.0         4         6         66.7         5         1         6         0         1           11/16         2:28         2         8         2:50         0         1         0.0         2         0.0         1         1         2         0         1           11/12         19:49         3         6         50.0         1         33.3         1         1         0.0         1         2         2         4         0         1         1         0         1         1         0         1         1         0         1         1         1         0         1         1         1         0         1         1         1         1</td><td>bate         NIM         F6M         F6A         F6M         3PA         3PA         FTM         FTA         FTM         FTM         DR         DR         REB         AST         TO         STL           11/11         4:54         1         3         33.3         0         1         0.0         0         0.0         1         0         1         1         0         1         0         1         1         0         1         1         0         1         1         0         1         0         1         0         1         0         1         0         1         1         0         1         1         0         1         1         0         1         1         0         1         1         0         1</td><td>bete         MIN         FGM         FGA         SPM         SPM         SPM         FTM         FTM         SPM         OR         DR         REB         AST         TO         STL         BLX           11/11         454         1         3         333         0         1         0.0         0         0.0         1         0         1         1         0         1         1         0         1         1         0         1         1         0         1         0         1         0         1         0         1         1         0         0         1         1         0<!--</td--><td>Date         MIN         FGM         FGM         SPM         SPM         FTM         FTM         FTM         OR         NR         REB         AST         TO         STL         BLK         PF           11/11         454         1         3         333         0         1         0.0         0         0.0         1         0         1         1         0         1         0         1         0         1         0         1         0         1         0         1         0         1         0         1         0         1         0         1         1         0         1         1         0         1         1         0         1         1         0<td>Date         MIN         FGA         FGA         SPA         SPA         FTA         FTA         FTA         OR         DR         REB         AST         TO         STL         BLK         PF           11/11         454         1         3         333         0         1         0.0         0.0         1         0         1         0         1         0         1         0         1         0         1         0         1         0         1         0         1         0         1         0         1         0         1         0         1         1         0         1         1         0         1         1         0         1         1         0         0         0         0         0         1         1         1         0         0         0         0         0         0         1         1         1         0</td></td></td></td<></td></td<> | Date         MIN         FGM         FGM         SPM         SPM         SPM         FTM         FTM         FTM         OR         DR         REB         AST           11/11         4:54         1         3         333         0         1         0.0         0         0.0         1         0         1         1           11/13         24:07         7         12         58.3         0         3         0.0         4         6         66.7         5         1         6         0           11/16         22:28         2         8         25.0         0         1         0.0         2         0.0         1         1         2         0           11/18         10:55         1         4         25.0         0         2         0.0         0         0         0         3         1         4         2         0         0         10         0         1         4         2         0         0         0         0         0         0         1         1         0         4         0         0         0         0         0         0         0         1         1 <td< td=""><td>bate         NIN         FGM         FGA
        FG%         3PM         3PM         SPM         FTM         FTM         FTM         OR         DR         REB         AST         TO           11/11         4:54         1         3         33.3         0         1         0.0         0         0.0         1         0         1         1         0           11/13         2:407         7         12         58.3         0         3         0.0         4         6         66.7         5         1         6         0         1           11/16         2:28         2         8         2:50         0         1         0.0         2         0.0         1         1         2         0         1           11/12         19:49         3         6         50.0         1         33.3         1         1         0.0         1         2         2         4         0         1         1         0         1         1         0         1         1         0         1         1         1         0         1         1         1         0         1         1         1         1</td><td>bate         NIM         F6M         F6A         F6M         3PA         3PA         FTM         FTA         FTM         FTM         DR         DR         REB         AST         TO         STL           11/11         4:54         1         3         33.3         0         1         0.0         0         0.0         1         0         1         1         0         1         0         1         1         0         1         1         0         1         1         0         1         0         1         0         1         0         1         0         1         1         0         1         1         0         1         1         0         1         1         0         1         1         0         1</td><td>bete         MIN         FGM         FGA         SPM         SPM         SPM         FTM         FTM         SPM         OR         DR         REB         AST         TO         STL         BLX           11/11         454         1         3         333         0         1         0.0         0         0.0         1         0         1         1         0         1         1         0         1         1         0         1         1         0         1         0         1         0         1         0         1         1         0         0         1         1         0<!--</td--><td>Date         MIN         FGM         FGM         SPM         SPM         FTM         FTM         FTM         OR         NR         REB         AST         TO         STL         BLK         PF           11/11         454         1         3         333         0         1         0.0         0         0.0         1         0         1         1         0         1         0         1         0         1         0         1         0         1         0         1         0         1         0         1         0         1         0         1         1         0         1         1         0         1         1         0         1         1         0<td>Date         MIN         FGA         FGA         SPA         SPA         FTA         FTA         FTA         OR         DR         REB         AST         TO         STL         BLK         PF           11/11         454         1         3         333         0         1         0.0         0.0         1         0         1         0         1         0         1         0         1         0         1         0         1         0         1         0         1         0         1         0         1         0         1         0         1         1         0         1         1         0         1         1         0         1         1         0         0         0         0         0         1         1         1         0         0         0         0         0         0         1         1         1         0</td></td></td></td<> | bate         NIN         FGM         FGA         FG%         3PM         3PM         SPM         FTM         FTM         FTM         OR         DR         REB         AST         TO           11/11         4:54         1         3         33.3         0         1         0.0         0         0.0         1         0         1         1         0           11/13         2:407         7         12         58.3         0         3         0.0         4         6         66.7         5         1         6         0         1           11/16         2:28         2         8         2:50         0         1         0.0         2         0.0         1         1         2         0         1           11/12         19:49         3         6         50.0         1         33.3         1         1         0.0         1         2         2         4         0         1         1         0         1         1         0         1         1         0         1         1         1         0         1         1         1         0         1         1         1         1 | bate         NIM         F6M         F6A         F6M         3PA         3PA         FTM         FTA         FTM         FTM         DR         DR         REB         AST         TO         STL           11/11         4:54         1         3         33.3         0         1         0.0         0         0.0         1         0         1         1         0         1         0         1         1         0         1         1         0         1         1         0         1         0         1         0         1         0         1         0         1         1         0         1         1         0         1         1         0         1         1         0         1         1         0         1 | bete         MIN         FGM         FGA         SPM         SPM         SPM         FTM         FTM         SPM         OR         DR         REB         AST         TO         STL         BLX           11/11         454         1         3         333         0         1         0.0         0         0.0         1         0         1         1         0         1         1         0         1         1         0         1         1         0         1         0         1         0         1         0         1         1         0         0         1         1         0 </td <td>Date         MIN         FGM         FGM         SPM         SPM         FTM         FTM         FTM         OR         NR         REB         AST         TO         STL         BLK         PF           11/11         454         1         3         333         0         1         0.0         0         0.0         1         0         1         1         0         1         0         1         0         1         0         1         0         1         0         1         0         1         0         1         0         1         0         1         1         0         1         1         0         1         1         0         1         1         0<td>Date         MIN         FGA         FGA         SPA         SPA         FTA         FTA         FTA         OR         DR         REB         AST         TO         STL         BLK         PF           11/11         454         1         3         333         0         1       
 0.0         0.0         1         0         1         0         1         0         1         0         1         0         1         0         1         0         1         0         1         0         1         0         1         0         1         0         1         1         0         1         1         0         1         1         0         1         1         0         0         0         0         0         1         1         1         0         0         0         0         0         0         1         1         1         0</td></td> | Date         MIN         FGM         FGM         SPM         SPM         FTM         FTM         FTM         OR         NR         REB         AST         TO         STL         BLK         PF           11/11         454         1         3         333         0         1         0.0         0         0.0         1         0         1         1         0         1         0         1         0         1         0         1         0         1         0         1         0         1         0         1         0         1         0         1         1         0         1         1         0         1         1         0         1         1         0 <td>Date         MIN         FGA         FGA         SPA         SPA         FTA         FTA         FTA         OR         DR         REB         AST         TO         STL         BLK         PF           11/11         454         1         3         333         0         1         0.0         0.0         1         0         1         0         1         0         1         0         1         0         1         0         1         0         1         0         1         0         1         0         1         0         1         0         1         1         0         1         1         0         1         1         0         1         1         0         0         0         0         0         1         1         1         0         0         0         0         0         0         1         1         1         0</td> | Date         MIN         FGA         FGA         SPA         SPA         FTA         FTA         FTA         OR         DR         REB         AST         TO         STL         BLK         PF           11/11         454         1         3         333         0         1         0.0         0.0         1         0         1         0         1         0         1         0         1         0         1         0         1         0         1         0         1         0         1         0         1         0         1         0         1         1         0         1         1         0         1         1         0         1         1         0         0         0         0         0         1         1         1         0         0         0         0         0         0         1         1         1         0 |

BEFORE WESTCHESTER: last appeared in the G League in 2017-18 ... Last season, he exhausted one year of his returning rights previously owned by Raptors 905 (originally traded from Long Island Nets) playing for CD Las Animas and Asociacion Deportiva Atenas ... Concluding the 2018-19 season with Atenas, Moore averaged 12.5 points on 40.9-percent shooting, 1.2 rebounds and 1.3 assists per game ... Across two seasons (2016-18) with the Long Island Nets, Moore averaged 10.9 points on 46.4-percent shooting, 2.7 rebounds and drained 30.3-percent of his perimeter looks ... In 2017, Moore competed in the NBA Summer League with the club's NBA affiliate, the Brooklyn Nets ... The Brentwood, NY native averaged 7.9 points and 2.6 rebounds over his four-year collegiate career with Pittsburgh (2010-13) and Rutgers (2013-14).

PERSONAL: Born Johnathan J. Moore on May 25, 1991...Son of Monique Ballard...Brothers and sisters include twins Jaelah and Jordan, younger sister Brittany and older sister Myra Taylor



# guard #21 TIM BOND

RETURNING (VIA TRADE) | EASTERN MICHIGAN | BALTIMORE, MD | 6'5 | 175 | BORN SEPTEMBER 3, 1995

	PTS	RB	AST	FGM	3FGM	FTM	STL	BLK
SEASON	17	4	8	8	2 (3x)	2	2 (4x)	2 (3x)
	vs. ERI	vs. WIS	@ GRE	vs. ERI	last @ WCB	vs. DEL	vs. DEL	last vs. ERI
	12/29/19	11/22/19	12/14/19	12/29/19	1/4/20	1/7/20	1/7/20	12/29/19
CAREER	17	6 (2x)	8 (4x)	8	2 (6x)	4	4 (2x)	4
	vs. ERI	last vs. SLC	last @ GRE	vs. ERI	last @ WCB	vs. ACC	last vs. SLC	vs. SLC
	12/29/19	3/12/19	12/14/19	12/29/19	1/4/20	2/10/18	3/12/19	11/30/18

2019-20 GA	ME-BY	-GAM	E STATI	STICS																	
Opponent	Date	MIN	FGM	FGA	FG%	3PM	3PA	3 <b>P</b> %	FTM	FTA	FT%	OR	DR	REB	AST	TO	STL	BLK	PF	PTS	+/-
LAKELAND	11/11	DNP -	R Ankle S	prain																	
@ Greensboro	11/13	DNP -	R Ankle S	prain																	
@ Oklahoma City	11/16	DNP -	R Ankle S	prain																	
GRAND RAPIDS	11/18	DNP -	R Ankle S	prain																	
GRAND RAPIDS	11/20	DNP -	Coach's D	ecision																	
WISCONSIN	11/22	22:12	3	8	37.5	1	2	50.0	0	0	0.0	1	3	4	3	4	2	0	4	7	-2
@ Maine	11/23	24:29	4	7	57.1	2	3	66.7	0	0	0.0	1	4	5	4	2	1	2	2	10	1
FORT WAYNE	11/26	7:52	1	2	50.0	0	0	0.0	0	0	0.0	0	1	1	2	0	1	1	1	2	-10
@ Delaware	11/29	17:25	2	6	33.3	1	3	33.3	0	0	0.0	0	3	3	2	2	2	1	0	5	-1
SANTA CRUZ	12/4	DNP -	Coach's D	ecision																	
@ Erie	12/7	9:01	1	3	33.3	1	2	50.0	0	0	0.0	0	0	0	3	1	0	1	1	3	7
@ Long Island	12/11	19:00	6	10	60.0	1	2	50.0	0	0	0.0	1	1	2	1	0	0	2	2	13	-5
@ Greensboro	12/14	21:12	2	5	40.0	1	1	100	1	1	100	0	2	2	8	2	1	1	3	7	-2
@ Canton	12/17	15:56	2	4	50.0	0	1	0.0	1	2	50.0	0	3	3	1	3	0	0	2	5	1
@ Greensboro	12/20	14:03	2	4	50.0	0	1	0.0	0	1	0.0	1	2	3	3	2	0	0	4	4	0
@ Oklahoma City	12/22	09:10	3	4	75.0	0	0	-	1	1	100	0	1	1	1	0	1	0	2	7	-8
WINDY CITY	12/27	12:37	0	1	0.0	0	1	0.0	0	0	0.0	0	3	3	3	1	0	0	4	0	-5
ERIE	12/28	24:16	8	15	53.3	1	5	20.0	0	0	0.0	1	3	4	3	3	0	2	3	17	4
COLLEGE PARK	12/30	18:49	2	3	66.7	1	1	100	1	1	100	0	0	0	2	4	0	1	3	7	-1
@ College Park	1/2	20:25	3	13	23.1	0	4	0.0	1	1	100	1	2	3	2	2	2	0	1	8	7
@ Windy City	1/4	15:39	3	3	100	2	2	100	0	0	0.0	0	3	3	5	4	1	1	3	8	2
DELAWARE	1/7	18:26	2	7	28.6	1	3	33.3	2	3	66.7	0	2	2	1	8	2	1	2	8	-10
@ Lakeland	1/10	15:34	1	2	50.0	0	1	0.0	0	0	0.0	0	3	3	3	2	0	0	2	2	-3
@ Lakeland	1/11	18:29	3	3	100	1	1	100	0	0	0.0	0	3	3	5	3	2	0	2	7	2

BEFORE WESTCHESTER: Member of te 2019 NBA G League Championship Rio Grande Valley Vipers ... scored 12 points and tallied six rebounds during the Vipers' postseason run ... scored double-figures seven times ... registered seven or more rebounds seven times ... dished seven or more assists five times.

PERSONAL: Timothy Lamont Bond Jr...Son of Latria and Timothy Bond Sr.... majored in Finance.



## FORWARD #34 JOSH CUNNINGHAM

AVAILABLE PLAYER POOL | DAYTON | CHICAGO, IL | 6'7 | 220 | BORN AUGUST 11,1996

	PTS	RB	AST	FGM	3FGM	FTM	STL	BLK
SEASON	6 vs. WCB 12/27/19	4 @ LAK 1/10/20		2 (3x) last @ LAK 1/10/20		1 (4x) last @ LAK 1/10/20	1 @ LAK 1/11/20	
CAREER	6 vs. WCB 12/27/19	4 @LAK 1/10/20		2 (3x) last @ LAK 1/10/20		1 (4x) last @ LAK 1/10/20	1 @LAK 1/11/20	

#### 2019-20 GAME-BY-GAME STATISTICS

2019-20 GA	2019-20 GAME-BY-GAME STATISTICS																				
Opponent	Date	MIN	FGM	FGA	FG%	3PM	3PA	3 <b>P</b> %	FTM	FTA	FT%	OR	DR	REB	AST	TO	STL	BLK	PF	PTS	+/-
@ Canton	12/17	DNP -	- Coach's D	ecision)																	
@ Greensboro	12/20	4:07	2	3	66.7	0	0	-	1	1	100	0	1	1	0	0	0	0	0	5	0
@ Oklahoma City	12/22	DNP -	- Coach's D	ecision)																	
WINDY CITY	12/27	8:02	2	3	66.7	0	0	0.0	1	1	100	1	0	1	0	0	0	0	1	6	-3
ERIE	12/28	2:24	1	2	50.0	0	0	0.0	0	0	0.0	1	1	2	0	0	0	0	1	2	-1
COLLEGE PARK	12/30	DNP -	- Coach's D	ecision)																	
@ College Park	1/2	6:43	0	1	0.0	0	0	0.0	1	1	100	1	2	3	0	0	0	0	0	2	-4
@ Windy City	1/4	DNP -	- Coach's D	ecision)																	
DELAWARE	1/7	DNP ·	- Coach's D	ecision)																	
@ Lakeland	1/10	8:28	2	3	66.7	0	0	0.0	1	1	100	3	1	4	0	0	0	0	3	5	1
@ Lakeland	1/11	9:56	1	1	100	0	0	0.0	0	0	0.0	1	1	2	0	2	1	0	2	2	1

PROFESSIONAL: Played for Leiden in FIBA Europe Cup averaging 4.0 points, 4.0 rebounds and 0.9 assists.

2018-19 DAYTON (REDSHIRT - SENIOR): Named to NABC Second Team All-District for the second consecutive year ... Three-time Team Captain for the Flyers ... Second consecutive year named to the All-Atlantic 10 Third Team ... played in 31 games for the Flyers this season, starting 30 ... Averaged 13.3 points and 6.2 rebounds per game while shooting .639 (156-244) from the floor ... led the team in Free Throws shooting a percentage of .623 (94-151) from the line ... Concluded with a career field goal percentage of .649 (367-574), 2nd best all-time at Dayton ... Completed his Flyer career with 964 points in three seasons, 52nd all-time at UD

2017-18 DAYTON (REDSHIRT - JUNIOR): Named to NABC All-District Second Team ... Named to A-10 Third Team ... Named A-10 Player of the Week (12/18) ... Named A-10 Co-Player of the Week (11/13) ... Awarded White-Allen Most Valuable Player by team selection ... Awarded 2018 RUDY award at this year's R.U.D.Y.S. Award banquet for Student-Athletes ... Team Captain ... Started all 31 Games for the Flyers ... Led the team with 15.6 points and 8.4 rebounds per game ... Was fifth nationally in field goal percentage (.646) ... Made the game-winning basket with 0.1 seconds left defeat Ball State on November 10 ... Scored a season-high 32 points against Rhode Island on January 20

2016-17 DAYTON (REDSHIRT - SOPHOMORE): One of three co-captains for the Flyers in 2016-17 ... Played in 11 games and started two for Dayton mainly due to an injury early in the season ... Led the team in FT percentage (.792) ... Averaged 14.7 minutes, 6.3 points, and 2.9 rebounds per game ... Scored in double digits four times including his season-high 13 points in the season opener against Austin Peay ... Brought down 10 rebounds including five offensive at George Washington on March 4

2015-16 DAYTON (REDSHIRT): Sat out the season due to NCAA underclassman transfer restrictions ... He will have three seasons of eligibility for the Flyers ... Josh has also been selected as one of three co-captains for the 2016-17 season

2014-15 (FRESHMAN - BRADLEY): Led team in rebounding (7.5) ... Tied for team high in steals (1.1) ... Averaged 7.9 points a game ... Shot 43.4 percent from the field (96-of-221), 23.4 percent from 3-point range (15-of-64) and 57.0 percent at the free-throw line (53-of-93) ... Upped his averages to 8.5 points and 8.4 rebounds in Missouri Valley Conference play ... Second-leading rebounder in the MVC ... League's All-Freshman Team ... Fifth nationally among Division I freshmen in rebounding, with a high of 21 boards at Missouri State.

PERSONAL: Son of Latanya and Johnny Cunningham ... High School Coach: Nick Irvin ... AAU Team: Mac Irvin Fire ... Top-100 prospect (No. 98 on the ESPN Top 100) ... Cunningham was a cornerstone on Morgan Park's 2013 & 2014 Illinois state championship team ... Averaged 21.6 points, 14.5 rebounds, and 2.9 assists as a senior in 2013-14 ... First-team all-state honors from the Associated Press and Illinois Basketball Coaches Association ... Regarded as high as the 98th-best player in the nation as a prep senior in 2013-14