

WESTCHESTER KNICKS

2019-20 GAME NOTES

@WCKnicks | #WatchUsRise

CONTACT: Ajah Hawley- Alexander | ajah.hawley-alexander@msg.com | (212) 485-7116

2019-20 SCHEDULE/RESULTS

NOVEMBER

Saturday, November 9	Raptors	postponed	
Monday, November 11	Lakeland	L, 106-100	0-1
Wednesday, November 13	@ Greensboro	W, 116-109	1-1
Saturday, November 16	@ Oklahoma City	L, 130-114	1-2
Monday, November 18	Grand Rapids	L, 96-94	1-3
Wednesday, November 20	Grand Rapids	L, 96-91	1-4
Friday, November 22	Wisconsin	L, 112-106	1-5
Saturday November 23	@ Maine	L, 118-108	1-6
Tuesday, November 26	Fort Wayne	W, 105-95	2-6
Friday, November 29	@ Delaware	L, 110-93	2-7

DECEMBER

Wednesday, December 4	Santa Cruz	W, 104-100	3-7
Saturday, December 7	@ Erie	W, 123-106	4-7
Wednesday, December 11	@ Long Island	L, 119-106	4-8
Saturday, December 14	@ Greensboro	W, 123-116	5-8
Tuesday, December 17	@ Canton	L, 104-90	5-9
Friday, December 20	vs. Greensboro	5:30 PM	
Sunday, December 22	vs. Oklahoma City	TBD	
Friday, December 27	Windy City	7:00 PM	
Saturday, December 28	Erie	7:00 PM	
Monday, December 30	College Park	7:00 PM	

IANIJARY

JANUANI		
Thursday, January 2	@ College Park	7:00 PM
Saturday, January 4	@ Windy City	8:00 PM
Tuesday, January 7	Delaware	7:00 PM
Friday, January 10	@ Lakeland	7:00 PM
Saturday, January 11	@ Lakeland	7:00 PM
Saturday, January 18	Salt Lake City	3:00 PM
Sunday, January 19	Capital City	3:00 PM
Tuesday, January 21	@ Capital City	7:00 PM
Saturday, January 25	Maine	5:00 PM
Friday, January 31	@ Maine	7:00 PM

FEBRUARY

Saturday, February 1	Long Island	7:00 PM
Tuesday, February 4	@ lowa	11:30 AM
Thursday, February 6	@ Fort Wayne	11:00 AN
Saturday, February 8	Canton	5:00 PM
Tuesday, February 11	@ Grand Rapids	7:00 PM
Wednesday, February 19	@ Raptors	7:30 PM
Friday, February 21	Fort Wayne	7:00 PM
Sunday, February 23	Maine	3:00 PM
Wednesday, February 26	Greensboro	7:00 PM
Saturday, February 29	Wisconsin	5:00 PM

MARCH		
Friday, March 6	@ Wisconsin	8:00 PM
Friday, March 13	Canton	7:00 PM
Sunday, March 15	Raptors	3:00 PM
Monday, March 16	@ Delaware	7:00 PM
Thursday, March 19	Delaware	11:00 AN
Saturday, March 21	@ Raptors	2:00 PM
Sunday, March 22	@ Capital City	3:00 PM
Wednesday, March 25	@ Erie	7:00 PM
Friday, March 27	@ Long Island	7:00 PM
Saturday, March 28	Long Island	5:00 PM

GAME 16: WESTCHESTER KNICKS vs. OKLAHOMA CITY BLUE

WESTCHESTER KNICKS (6-9) vs. **OKLAHOMA CITY BLUE (5-10)**

Sunday, December 22, 2019 • 4:30 PM (EST) Las Vegas, NV (Mandalay Bay Resort and Casino)



TALE OF THE TAPE

	PPG	OPP. PPG	FG%	OPP FG%	3PT %	OPP 3PT%	FT%	RPG	APG	SPG	TO	BLK	
WESTCHESTER	106.5	107.2	.456	.432	.376	.361	.678	49.9	23.3	8.3	16.7	7.8	
OKLAHOMA CITY	/ 109.4	111.6	.465	.439	.347	.335	.667	55.8	23.9	7.3	20.6	6.8	

	WESTCHESTER KNICKS PREVIOUS STARTERS												
NO. 0	NAME Kadeem Allen	POS. G	HT. 6'1	PPG 11.5	RPG 4.2	APG 5.1	FG% .402	College Arizona					
1	Kenny Wooten	F	6'8	6.1	5.5	0.9	614	Oregon					
3	Andrew White III	G	6'6	15.4	4.5	1.9	.491	Syracuse					
17	Ignas Brazdeikis	F	6'7	18.1	6.4	1.6	.438	Michigan					
25	Ivan Rabb	F	6'10	13.3	10.3	1.9	.483	California					

QUICK HITS

Derrick Alston is in his first season as head coach.

Ivan Rabb joined Westchester Knicks as a Two-Way player. Kadeem Allen returns as a Two-Way player.

Westchester acquired Amir Hinton, Lamar Peters, VJ King and Kenny Wooten as affiliate players.

Excluding the 2019-20 season, Westchester has won at least 28 games in three of its five seasons, last season going 29-21.

Tyler Hall became the Knicks highest draft pick (RD 1 Pick 4) since Jimmer Fredette was selected second overall in 2015.

Zak Irvin, Kadeem Allen, Kenny Wooten, VJ King, Amir Hinton, Lamar Peters and Andrew White III each participated with the New York Knicks in Summer League.

Andrew White III tied a franchise record for single game triples as the Knicks beat the Greensboro Swarm (11/13/19).

Kenny Wooten ranks first in the NBA G League with 3.7 BPG. He's averaging 5.0 BPG in his last three (as of 12/18).

The Knicks rank first in the NBA G League with 7.8 BPG. Westchester is averaging 9.7 BPG in its last three.

Kenny Wooten tied the franchise record for most blocks in a single game with eight against Grand Rapids (11/20).

Kadeem Allen ranks ninth among guards in the NBA G League with 1.6 BPG (as of 12/8).

Ivan Rabb ranks top-20 in the NBA G League with 3.1 OREB per game. His season-high (also a team-best) stands at 6 against Long Island (12/11) (as of 12/18).

Lamar Peters ranks top-20 in the NBA G League with 5.9 APG. He's averaging 9.3 APG in his last three which ranks fourth in the league (as of 12/18).

INJURY REPORT/BOX SCORE INFO

2019-20 WESTCHESTER KNICKS ROSTER

ΙP				

No.	Player	Pos.	Ht.	Wt.	Date of Birth	College/Country	Status
0	Kadeem Allen	G	6′1	200	Jan. 15, 1993	Arizona/USA	Two-Way (NYK)
23	Tim Bond	F	6′5	175	Sept. 3, 1995	Eastern Michigan/USA	Returning (via Trade)
17	Ignas Brazdeikis	F	6'7	226	Jan. 8, 1999	Michigan/Lithuania	Assignment (NYK)
34	Josh Cunningham	F	6'7	210	Aug. 11, 1996	Dayton/USA	Available Player Pool
6	Tyler Hall	G	6′4	220	Mar. 25, 1997	Montana State/USA	Draft
14	Amir Hinton	G	6′5	185	Feb. 14, 1997	Shaw/USA	Affiliate
7	Zak Irvin	G	6′6	210	Sept. 5, 1994	Michigan/USA	Returning Rights
13	VJ King	G	6′5	190	Jan. 22, 1997	Louisville/USA	Affiliate
21	JJ Moore	F	6′6	215	May 25, 1991	Rutgers/USA	Returning (via Trade)
9	Lamar Peters	G	6′0	185	June 19, 1998	Mississippi State/USA	Affiliate
25	Ivan Rabb	F	6′10	220	Feb. 4, 1997	California/USA	Two-Way (NYK)
3	Andrew White III	F	6′6	220	June 16, 1993	Syracuse/USA	Returning (via Trade)
1	Kenny Wooten	F	6′8	235	April 17, 1998	Oregon/USA	Affiliate

Head Coach Assistant Coach Assistant Coach Head Athletic Trainer Assistant Athletic Trainer Strength and Conditioning Coach

Video Coordinator

Derrick Alston (Dusquesne) Allen Deep (IUP) Lisa C. Willis (UCLA) Bandele Talib Jr. (East Stroudsburg)

Yen Pham (Dominican) Mike Atkinson (Missouri Valley) Kris Quintana (St. John's)

NUMERICAL

No.	Player	Pos.	Ht.	Wt.	Date of Birth	College/Country	Status
0	Kadeem Allen	G	6′1	200	Jan. 15, 1993	Arizona/USA	Two-Way (NYK)
1	Kenny Wooten	F	6′8	235	April 17, 1998	Oregon/USA	Affiliate
3	Andrew White III	F	6′6	220	June 16, 1993	Syracuse/USA	Returning (via Trade)
6	Tyler Hall	G	6′4	220	Mar. 25, 1997	Montana State/USA	Draft
7	Zak Irvin	G	6′6	210	Sept. 5, 1994	Michigan/USA	Returning Rights
9	Lamar Peters	G	6′0	185	June 19, 1998	Mississippi State/USA	Affiliate
13	VJ King	G	6′5	190	Jan. 22, 1997	Louisville/USA	Affiliate
14	Amir Hinton	G	6′5	185	Feb. 14, 1997	Shaw/USA	Affiliate
17	Ignas Brazdeikis	F	6'7	226	Jan. 8, 1999	Michigan/Lithuania	Assignment (NYK)-
21	JJ Moore	F	6′6	215	May 25, 1991	Rutgers/USA	Returning (via Trade)
23	Tim Bond	F	6′5	175	Sept. 3, 1995	Eastern Michigan/USA	Returning (via Trade)
25	Ivan Rabb	F	6′10	220	Feb. 4, 1997	California/USA	Two-Way (NYK)
34	Josh Cunningham	F	6'7	210	Aug. 11, 1996	Dayton/USA	Available Player Pool

PRONUNCIATIONS

Bandele Talb Jr.

#3 Andrew White III Please say "Andrew White the third" or "White the third" for each mention
#17 Ignas Brazdeikis IG-nass Braz-Day-Kiss
#25 Ivan Rabb Rabb rhymes with "cab"
Lisa C. Willis Please say the "c"

2 GAME #16: OKLAHOMA CITY

Ban-dell Tah-lib

2019-20 WESTCHESTER KNICKS SPOTTER'S CHART



#0 Kadeem Allen (G) Two-Way (NYK)



#1 Kenny Wooten (F)
Affiliate



#3 Andrew White III (F) Returning (via trade)



#6 Tyler Hall (G) Draft



#7 Zak Irvin (G) Returning Rights



#9 Lamar Peters (G) Affiliate



#13 VJ King (G) Affiliate



#14 Amir Hinton (G) Affiliate



#21 JJ Moore (F)
Returning (via trade)



#23 Tim Bond (F) Returning (via trade)



#25 Ivan Rabb (F) Two-Way (NYK)



#34 Josh Cunningham (F) Available Player Pool



Derrick Alston Head Coach (first season)



Allen Deep Assistant Coach (first season)



Lisa C. Willis Assistant Coach (first season)

DERRICK ALSTON / HEAD COACH

On August 20, 2019, former Westchester Knicks assistant coach, Derrick Alston, became the franchise's fourth head coach in team history and succeeded Mike Miller who joined the New York Knicks coaching staff.

"I am grateful for the opportunity to become the new head coach of the Westchester Knicks and to continue the development of our young and talented players, both on and off the court." Alston said. "I want to thank Steve Mills, Scott Perry, Craig Robinson and the entire Knicks organization for this opportunity and continued support. I'm eager to get started."

"Derrick has been an integral part of this organization and what we are building in both New York and Westchester," said Craig Robinson, vice president of player development and Westchester Knicks general manager. "His appointment, after an extensive search, is a continuation of the development and success our players have enjoyed. Derrick has a unique vantage point and knows from experience the process of developing into an NBA player. His experience combined with his natural teaching ability and leadership skills make him the ideal coach to carry out the Westchester Knicks vision."

Alston spent the last four seasons as an assistant for Westchester helping guide the franchise to a 108-92 (.540) record. Alston helped Westchester capture its first-ever postseason victory last season.

Before joining the Knicks organization, Alston served as a player development coach with the Houston Rockets for three seasons. He played four years at Duquesne University and was named First Team All-Atlantic 10 in 1994. Selected 33rd overall in the 1994 NBA Draft by the Philadelphia 76ers, Alston spent two seasons with the team (1994-1996) and signed with the Atlanta Hawks prior to the 1996-97 season. Alston played two games with the Hawks in 1996 before moving overseas, spending the next 15 years playing for 13 different teams across six countries. In 1999, he led FCB Barcelona to the Spanish League title while also taking home the Finals MVP award.

Alston graduated from Hoboken High School in Hoboken, N.J. in 1990. Born on August 20, 1972 in the Bronx, N.Y., Derrick and his wife Robin are proud parents of Derrick Jr. and Avery.

MATCHUP



OKLAHOMA CITY BLUE

Head Coach: Mark Daigneault Arena: Cox Convention Center

Founded: 2001

Location: Oklahoma City, OK

Contact: Laila Wani

Email: lwani@okcthunder.com

Standings

Record: 5-10 (.333) Western Conf.: Rank #11 Midwest Div.: Rank #4

League Ranks PPG: 19th RPG: 6th APG: 14th

WHERE WE LEFT OFF

OKLAHOMA CITY, OK — November 16, 2019 — Andrew White III of the Westchester Knicks, the official NBA G League affiliate of the New York Knicks, recorded his second consecutive 30-point performance as the Knicks endured a 130-114 setback against the Oklahoma City Blue Saturday night at Cox Convention Center.

Westchester (1-2) played in Oklahoma City's shadow from the first quarter's midway mark to the intermission. White III swished five triples on a perfect showing through the first half of action. He would net two more by the final buzzer.

Down ten as they headed to the locker-room, the Knicks found resurgence doubling up the Blue's run, 20-10 in the seventh minute of the third quarter to deadlock scoring, 83-up. For the next three minutes, scoring slowed though the Blue (2-1) managed to tack on five points to the Knicks' two in the span causing Westchester to talk things over at the 4:15 mark.

Out of the timeout, Westchester and Oklahoma City traded baskets before returning player, Zak Irvin, drove to the cup for the Knicks putting the visitors down just one, 90-89, at 3:26. However, the Blue rallied behind a 13-5 run to round out the third and kept the momentum going throughout the fourth.

White III finished with 32 points on 66.7-percent shooting and 77.8-percent from the perimeter. Affiliate player, Lamar Peters, registered his second straight 20-point performance tallying 28 on 43.5-percent. Peters also hauled six boards and added two assists.

Affiliate player, Amir Hinton, had a near double-double recording 16 points and nine rebounds. Affiliate player, VJ King, gave 13 points off the bench.

Seven Blue players reached double-figure scoring led by Kevin Hervey's 23 points, 13 rebounds and five made three-pointers. DeVaughn Akoon-Purcell contributed 21 points off the bench.

ALL TIME VS. OKLAHOMA CITY BLUE

DATE	H/A	I /A W/L S		RECORD
11/16/14	- A	L	91-84	0-1
1/19/15	Α	L	101-96	0-2
12/5/15	Α	L	116-92	0-3
12/10/16	A	L	105-94	0-4
12/8/18	Н	L	107-102	2 0-5
11/16/19	A	L	130-114	1 0-6

201	19-20 WEST	CHEST	ER KNIC	CKS vs. O	KLAHC	MA CIT	Y BLU	E STATI	STIC	S (O	-1)							
						3-POINT				R	EBOU	JNDS						
NO	PLAYER	GP-GS	MIN	FGM-FGA	FG%	FGM-FGA	FG%	FTM-FTA	FT%	OFF	DEF	TOT	AST	PF-DQ	STL	TO	BLK	PTS/AVG
3	White III, A	1-1	40:18	10-15	0.667	7-9	0.778	3-3	1.000	0	1	1/1.0	2	3-0	1	1	0	32/32.0
9	Peters, L	1-1	33:07	10-23	0.435	5-11	0.455	1-1	1.000	1	5	6/6.0	2	4-0	2	2	0	28/28.0
14	Hinton, A	1-1	32:26	7-20	0.350	0-4	0.000	1-2	0.500	0	9	9/9.0	3	3-0	1	1	1	16/16.0
13	King, V	1-0	24:37	5-15	0.333	1-5	0.200	1-1	1.000	0	2	2/2.0	0	2-0	1	0	1	13/13.0
7	Irvin, Z	1-1	33:58	3-6	0.500	0-0	0.000	1-2	0.500	3	4	7/7.0	4	3-0	0	1	0	8/8.0
21	Moore, J	1-0	22:28	2-8	0.250	0-1	0.000	2-2	1.000	1	1	2/2.0	0	4-0	0	1	0	8/8.0
1	Wooten, K	1-1	22:14	2-2	1.000	0-0	0.000	0-0	0.000	4	1	5/5.0	1	5-0	0	0	5	4/4.0
6	Hall, T	1-0	15:59	1-4	0.250	1-3	0.333	0-0	0.000	1	7	8/8.0	0	1-0	0	1	0	3/3.0
4	Smith, K	1-0	14:53	0-2	0.000	0-0	0.000	1-1	1.000	0	1	1/1.0	4	3-0	1	3	0	2/2.0
0	Allen, K	0-0	00:00	0-0	0.000	0-0	0.000	0-0	0.000	0	0	0/0.0	0	0-0	0	0	0	0/0.0
23	Bond, T	0-0	00:00	0-0	0.000	0-0	0.000	0-0	0.000	0	0	0/0.0	0	0-0	0	0	0	0/0.0
25	Rabb, I	0-0	00:00	0-0	0.000	0-0	0.000	0-0	0.000	0	0	0/0.0	0	0-0	0	0	0	0/0.0
	Team											5				0		
	Westchester Kni	cks 1-5	240:00	40-95	0.421	14-33	0.424	10-12	0.833	10	31	46/46.0	16	28-0	6	10	7	114/114.0
	Team											6				0		
	OPPONENTS	1-5	240:00	46-92	0.500	17-41	0.415	11-18	0.611	18	40	64/64.0	21	25-0	7	14	7	130/130.0

2019-20 OKLAHOMA CITY BLUE vs. WESTCHESTER KNICKS STATISTICS (1-0)

						3-POINT				R	EBOU	INDS						
NO	PLAYER	GP-GS	MIN	FGM-FGA	FG%	FGM-FGA	FG%	FTM-FTA	FT%	OFF	DEF	TOT	AST	PF-DQ	STL	TO	BLK	PTS/AVG
15	Hervey, K	1-0	23:56	8-18	0.444	5-11	0.455	1-2	0.500	1	12	13/13.0	2	3-0	3	1	2	23/23.0
44	Akoon-Purcell, D	1-0	25:40	8-11	0.727	3-3	1.000	1-1	1.000	5	0	5/5.0	0	3-0	2	2	0	21/21.0
30	Burton, D	1-1	28:39	6-16	0.375	2-5	0.400	1-1	1.000	2	4	6/6.0	3	3-0	0	0	0	16/16.0
22	Hall, D	1-1	32:27	2-9	0.222	1-5	0.200	5-5	1.000	1	3	4/4.0	4	2-0	0	2	0	14/14.0
5	Dort, L	1-1	21:31	4-8	0.500	1-5	0.200	2-2	1.000	2	4	6/6.0	1	5-0	0	2	2	13/13.0
8	Barefield, S	1-0	21:33	5-10	0.500	2-6	0.333	0-2	0.000	0	5	5/5.0	4	4-0	1	2	0	12/12.0
13	Patton, J	1-1	26:41	5-6	0.833	0-0	0.000	0-1	0.000	4	4	8/8.0	1	1-0	1	3	2	10/10.0
12	Edwards, V	1-0	17:23	3-5	0.600	3-5	0.600	0-0	0.000	1	3	4/4.0	0	1-0	0	0	0	9/9.0
3	Gaddy, A	1-1	28:21	2-4	0.500	0-1	0.000	1-1	1.000	0	1	1/1.0	6	2-0	0	1	0	6/6.0
40	Jack, K	1-0	12:51	3-5	0.600	0-0	0.000	0-3	0.000	2	4	6/6.0	0	1-0	0	1	1	6/6.0
45	Okonkwo, N	1-0	00:58	0-0	0.000	0-0	0.000	0-0	0.000	0	0	0/0.0	0	0-0	0	0	0	0/0.0
24	Henry, M	0-0	00:00	0-0	0.000	0-0	0.000	0-0	0.000	0	0	0/0.0	0	0-0	0	0	0	0/0.0
1	Brown, M	0-0	00:00	0-0	0.000	0-0	0.000	0-0	0.000	0	0	0/0.0	0	0-0	0	0	0	0/0.0
10	Savage, K	0-0	00:00	0-0	0.000	0-0	0.000	0-0	0.000	0	0	0/0.0	0	0-0	0	0	0	0/0.0
	Team											6				0		
	Oklahoma City Blue	1-5	240:00	46-92	0.500	17-41	0.415	11-18	0.611	18	40	64/64.0	21	25-0	7	14	7	130/130.0
	Team											5				0		
	OPPONENTS	1-5	240:00	40-95	0.421	14-33	0.424	10-12	0.833	10	31	46/46.0	16	28-0	6	10	7	114/114.0

20 1	19-20 WEST	CHEST	ER KNIC	KS OVER	RALL S	TATISTIC	S (6-9))										
						3-POINT				R	EBOU	NDS						
NO	PLAYER	GP-GS	MIN	FGM-FGA	FG%	FGM-FGA	FG%	FTM-FTA	FT%	OFF	DEF	TOT	AST	PF-DQ	STL	TO	BLK	PTS/AVG
17	Brazdeikis, I	8-8	249:36	57-130	0.438	13-41	0.317	9-16	0.563	14	37	51/6.4	13	19-0	7	26	5	145/18.1
9	Peters, L	15-6	440:27	91-206	0.442	54-123	0.439	10-15	0.667	13	32	45/3.0	88	48-0	19	57	3	252/16.8
3	White III, A	15-14	475:03	86-175	0.491	40-85	0.471	14-18	0.778	4	63	67/4.5	28	30-0	13	21	3	231/15.4
25	Rabb, I	11-11	293:13	57-118	0.483	8-22	0.364	16-24	0.667	37	76	113/10.3	21	37-0	5	16	15	146/13.3
0	Allen, K	11-11	290:47	47-117	0.402	11-40	0.275	12-14	0.857	9	37	46/4.2	56	26-0	13	26	13	126/11.5
21	Moore, J	15-0	275:48	53-112	0.473	21-47	0.447	11-17	0.647	24	29	53/3.5	10	29-0	6	8	3	145/9.7
7	Irvin, Z	15-10	418:52	64-111	0.577	0-9	0.000	8-14	0.571	16	60	76/5.1	38	19-0	11	23	1	142/9.5
14	Hinton, A	15-3	267:24	50-129	0.388	10-42	0.238	17-22	0.773	10	25	35/2.3	21	29-0	19	20	3	138/9.2
23	Bond, T	9-0	151:10	23-49	0.469	7-15	0.467	2-4	0.500	4	21	25/2.8	25	19-0	7	16	9	56/6.2
1	Wooten, K	15-8	341:10	35-57	0.614	0-1	0.000	12-21	0.571	29	54	83/5.5	17	36-0	13	16	54	91/6.1
6	Hall, T	13-4	218:37	23-57	0.404	16-40	0.400	4-5	0.800	8	27	35/2.7	14	14-0	6	4	4	67/5.2
34	Cunningham, J	1-0	04:07	2-3	0.667	0-0	0.000	1-1	1.000	0	1	1/1.0	0	0-0	0	0	0	5/5.0
13	King, V	13-0	123:00	15-55	0.273	4-22	0.182	5-7	0.714	1	23	24/1.8	9	8-0	3	3	2	44/3.4
4	Smith, K	3-0	37:26	2-6	0.333	0-0	0.000	1-1	1.000	0	6	6/2.0	8	6-0	1	9	0	6/2.0
30	Gilder-Tilbury, K	4-0	13:21	1-5	0.200	1-5	0.200	0-1	0.000	0	3	3/0.8	1	1-0	2	0	0	3/0.8
	Team											85				5		
	Westchester Knic	:ks 15-75	3600:00	606-1330	0.456	185-492	0.376	122-180	0.678	169	494	748/49.9	349	321-0	125	250	115	1597/106.5
	Team											105				17		
	OPPONENTS	15-75	3600:00	568-1315	0.432	184-509	0.361	176-249	0.707	208	541	854/56.9	328	308-0	132	273	70	1608/107.2

2019-20 OKLAHOMA CITY BLUE OVERALL STATISTICS (5-10)

						3-POINT				R	EBOU	NDS						
NO	PLAYER	GP-GS	MIN	FGM-FGA	FG%	FGM-FGA	FG%	FTM-FTA	FT%	OFF	DEF	TOT	AST	PF-DQ	STL	TO	BLK	PTS/AVG
5	Dort, L	9-9	288:20	62-131	0.473	19-56	0.339	34-50	0.680	16	34	50/5.6	23	28-0	10	21	7	199/22.1
44	Akoon-Purcell, D	14-4	416:06	104-206	0.505	27-75	0.360	17-22	0.773	31	59	90/6.4	24	27-0	23	36	5	270/19.3
30	Burton, D	7-7	248:48	43-99	0.434	15-43	0.349	6-9	0.667	8	53	61/8.7	27	12-0	5	13	5	113/16.1
15	Hervey, K	5-2	114:14	30-66	0.455	11-37	0.297	3-7	0.429	6	39	45/9.0	11	13-0	9	9	8	77/15.4
24	Henry, M	11-9	324:06	69-142	0.486	21-64	0.328	6-10	0.600	8	69	77/7.0	23	27-0	15	43	11	169/15.4
8	Barefield, S	15-3	367:23	56-139	0.403	33-87	0.379	13-16	0.813	4	27	31/2.1	21	35-0	12	23	0	169/11.3
22	Hall, D	5-5	158:41	15-51	0.294	10-28	0.357	8-8	1.000	3	18	21/4.2	12	6-0	3	10	2	55/11.0
3	Gaddy, A	15-15	530:18	60-134	0.448	16-41	0.390	20-27	0.741	12	45	57/3.8	127	38-0	5	44	3	164/10.9
13	Patton, J	15-15	403:41	66-124	0.532	5-18	0.278	9-21	0.429	38	89	127/8.5	45	57-0	12	49	43	152/10.1
40	Jack, K	15-0	278:06	53-97	0.546	2-13	0.154	12-19	0.632	34	48	82/5.5	16	32-0	4	30	10	130/8.7
12	Edwards, V	11-6	301:31	30-78	0.385	20-62	0.323	3-5	0.600	7	55	62/5.6	20	13-0	7	11	1	84/7.6
14	Roberson, A	5-0	86:05	11-24	0.458	5-11	0.455	2-3	0.667	3	8	11/2.2	3	13-0	4	4	5	31/6.2
1	Brown, M	1-0	08:13	2-3	0.667	2-3	0.667	0-0	0.000	0	4	4/4.0	0	0-0	0	1	0	6/6.0
31	Kone, B	3-0	42:28	5-11	0.455	2-3	0.667	1-2	0.500	1	2	3/1.0	4	7-0	1	3	0	14/4.7
26	Alexander II, C	3-0	12:05	2-2	1.000	0-0	0.000	0-2	0.000	0	4	4/1.3	2	3-0	0	1	2	4/1.3
10	Savage, K	2-0	24:13	1-5	0.200	0-1	0.000	0-0	0.000	2	2	4/2.0	0	3-0	0	1	0	2/1.0
45	Okonkwo, N	3-0	05:43	1-1	1.000	0-0	0.000	0-0	0.000	0	1	1/0.3	0	0-0	0	0	0	2/0.7
34	Davis, T	0-0	00:00	0-0	0.000	0-0	0.000	0-0	0.000	0	0	0/0.0	0	0-0	0	0	0	0/0.0
	Team											107				10		
	Oklahoma City Blu	e 15-75	3610:00	610-1313	0.465	188-542	0.347	134-201	0.667	173	557	837/55.8	358	314-0	110	309	102	1641/109.4
	Team											115				9		
	OPPONENTS	15-75	3610:00	636-1448	0.439	171-510	0.335	134-192	0.698	204	484	803/53.5	322	317-0	156	220	72	1674/111.6

201	19-20 WEST	CHEST	ER KNIC	KS LAST	FIVE (GAMES S	TATIS	TICS (3	-2)									
						3-POINT				R	REBOU	NDS						
NO	PLAYER	GP-GS	MIN	FGM-FGA	FG%	FGM-FGA	FG%	FTM-FTA	FT%	OFF	DEF	TOT	AST	PF-DQ	STL	TO	BLK	PTS/AVG
9	Peters, L	5-1	142:02	33-69	0.478	24-46	0.522	7-10	0.700	6	12	18/3.6	38	16-0	3	24	1	101/20.2
17	Brazdeikis, I	2-2	59:36	14-32	0.438	3-13	0.231	4-4	1.000	3	9	12/6.0	8	6-0	1	6	1	40/20.0
25	Rabb, I	5-5	134:39	31-58	0.534	6-12	0.500	9-14	0.643	19	36	55/11.0	11	16-0	1	3	7	82/16.4
3	White III, A	5-5	150:04	29-59	0.492	10-28	0.357	2-3	0.667	1	23	24/4.8	10	11-0	6	8	1	70/14.0
7	Irvin, Z	5-3	138:23	26-39	0.667	0-4	0.000	0-1	0.000	5	21	26/5.2	6	5-0	3	10	0	52/10.4
21	Moore, J	5-0	107:00	15-36	0.417	7-19	0.368	4-5	0.800	9	20	29/5.8	5	9-0	1	4	1	43/8.6
0	Allen, K	4-4	89:50	12-39	0.308	2-11	0.182	2-3	0.667	4	11	15/3.8	21	12-0	4	9	3	30/7.5
1	Wooten, K	5-3	109:23	13-21	0.619	0-0	0.000	6-9	0.667	6	21	27/5.4	4	10-0	1	5	18	36/7.2
23	Bond, T	5-0	79:12	13-26	0.500	3-7	0.429	2-4	0.500	2	8	10/2.0	16	12-0	1	8	4	32/6.4
6	Hall, T	5-2	85:28	11-22	0.500	5-12	0.417	1-1	1.000	3	8	11/2.2	8	6-0	3	1	3	29/5.8
14	Hinton, A	5-0	59:01	12-26	0.462	3-9	0.333	1-2	0.500	2	2	4/0.8	3	4-0	4	6	1	29/5.8
34	Cunningham, J	1-0	04:07	2-3	0.667	0-0	0.000	1-1	1.000	0	1	1/1.0	0	0-0	0	0	0	5/5.0
13	King, V	5-0	40:17	4-16	0.250	1-6	0.167	2-3	0.667	0	11	11/2.2	3	3-0	2	0	0	13/2.6
30	Gilder-Tilbury, K	1-0	00:59	0-1	0.000	0-1	0.000	0-0	0.000	0	0	0/0.0	0	0-0	0	0	0	0/0.0
	Team											28				0		
	Westchester Knic	:ks 5-25	1200:00	215-447	0.481	64-168	0.381	41-60	0.683	60	183	271/54.2	133	110-0	30	84	40	562/112.4
	Team											34				6		
	OPPONENTS	5-25	1200:00	183-447	0.409	64-177	0.362	65-93	0.699	66	172	272/54.4	97	102-0	51	72	23	536/107.2

2019-20 WESTCHESTER KNICKS LAST TEN GAMES STATISTICS (5-5)

						3-POINT				R	EBOU	INDS						
NO	PLAYER	GP-GS	MIN	FGM-FGA	FG%	FGM-FGA	FG%	FTM-FTA	FT%	0FF	DEF	TOT	AST	PF-DQ	STL	TO	BLK	PTS/AVG
9	Peters, L	10-3	286:25	60-134	0.448	39-86	0.453	9-14	0.643	10	18	28/2.8	59	31-0	10	34	1	172/17.2
17	Brazdeikis, I	5-5	147:50	31-75	0.413	5-24	0.208	7-11	0.636	10	24	34/6.8	11	13-0	3	15	3	81/16.2
25	Rabb, I	10-10	261:22	53-110	0.482	8-21	0.381	15-23	0.652	35	68	103/10.3	21	34-0	4	13	13	137/13.7
0	Allen, K	9-9	226:57	37-92	0.402	9-32	0.281	10-12	0.833	7	24	31/3.4	43	19-0	11	16	13	101/11.2
3	White III, A	10-10	283:05	43-104	0.413	16-50	0.320	4-7	0.571	3	40	43/4.3	21	19-0	8	13	2	107/10.7
21	Moore, J	10-0	193:35	39-80	0.488	20-37	0.541	4-6	0.667	14	24	38/3.8	9	19-0	2	5	1	104/10.4
7	Irvin, Z	10-5	243:55	49-78	0.628	0-6	0.000	2-5	0.400	8	35	43/4.3	18	11-0	7	16	1	102/10.2
14	Hinton, A	10-0	137:52	27-64	0.422	6-23	0.261	8-11	0.727	6	9	15/1.5	11	17-0	12	13	2	73/7.3
23	Bond, T	9-0	151:10	23-49	0.469	7-15	0.467	2-4	0.500	4	21	25/2.8	25	19-0	7	16	9	56/6.2
6	Hall, T	10-4	177:21	21-49	0.429	14-35	0.400	4-4	1.000	5	17	22/2.2	12	12-0	5	2	4	61/6.1
1	Wooten, K	10-4	201:17	23-34	0.676	0-1	0.000	8-13	0.615	13	38	51/5.1	7	21-0	7	8	33	60/6.0
34	Cunningham, J	1-0	04:07	2-3	0.667	0-0	0.000	1-1	1.000	0	1	1/1.0	0	0-0	0	0	0	5/5.0
13	King, V	9-0	71:44	6-28	0.214	2-13	0.154	3-4	0.750	1	15	16/1.8	7	4-0	2	1	1	20/2.2
30	Gilder-Tilbury, K	4-0	13:21	1-5	0.200	1-5	0.200	0-1	0.000	0	3	3/0.8	1	1-0	2	0	0	3/0.8
	Team											56				4		
	Westchester Knie	cks 10-50	2400:00	415-905	0.459	127-348	0.365	77-116	0.664	116	337	509/50.9	245	220-0	80	156	83	1082/108
	Team											77				12		
	OPPONENTS	10-50	2400:00	367-869	0.422	123-346	0.355	129-177	0.729	123	370	570/57.0	202	198-0	88	173	41	1071/107.

20	19-20 WEST	CHEST	ER KNIC	KS HOM	E GAM	ES STAT	ISTICS	(2 -4)										
						3-POINT				R	EBOU	INDS						
NO	PLAYER	GP-GS	MIN	FGM-FGA	FG%	FGM-FGA	FG%	FTM-FTA	FT%	0FF	DEF	TOT	AST	PF-DQ	STL	TO	BLK	PTS/AVG
17	Brazdeikis, I	6-6	190:00	43-97	0.443	10-28	0.357	5-12	0.417	11	28	39/6.5	5	13-0	6	19	4	105/17.5
0	Allen, K	5-5	147:45	29-62	0.468	8-24	0.333	8-8	1.000	3	24	27/5.4	30	12-0	6	12	7	78/15.6
9	Peters, L	6-2	166:27	31-71	0.437	16-39	0.410	0-1	0.000	3	8	11/1.8	29	17-0	9	22	1	78/13.0
3	White III, A	6-5	185:34	27-63	0.429	12-27	0.444	5-8	0.625	3	26	29/4.8	10	12-0	5	9	1	73/12.2
25	Rabb, I	4-4	112:16	17-36	0.472	2-7	0.286	5-6	0.833	8	28	36/9.0	8	15-0	3	10	8	43/10.8
7	Irvin, Z	6-3	158:48	24-41	0.585	0-4	0.000	4-6	0.667	4	24	28/4.7	19	7-0	3	9	0	56/9.3
14	Hinton, A	6-1	107:44	19-52	0.365	2-13	0.154	8-9	0.889	4	8	12/2.0	7	14-0	12	11	0	53/8.8
21	Moore, J	6-0	79:42	15-30	0.500	8-14	0.571	1-3	0.333	8	5	13/2.2	2	9-0	4	1	1	40/6.7
6	Hall, T	4-1	66:41	8-21	0.381	7-17	0.412	0-1	0.000	2	9	11/2.8	2	4-0	2	0	0	23/5.8
1	Wooten, K	6-3	142:01	12-19	0.632	0-0	0.000	4-8	0.500	13	22	35/5.8	9	14-0	7	9	23	31/5.2
23	Bond, T	2-0	30:04	4-10	0.400	1-2	0.500	0-0	0.000	1	4	5/2.5	5	5-0	3	4	1	9/4.5
4	Smith, K	1-0	16:17	2-4	0.500	0-0	0.000	0-0	0.000	0	4	4/4.0	4	0-0	0	4	0	4/4.0
13	King, V	4-0	32:23	3-15	0.200	1-6	0.167	2-3	0.667	0	3	3/0.8	3	1-0	0	0	0	11/2.8
30	Gilder-Tilbury, K	1-0	04:18	0-1	0.000	0-1	0.000	0-0	0.000	0	0	0/0.0	1	1-0	1	0	0	0/0.0
	Team											38				4		
	Westchester Knie	cks 6-30	1440:00	234-522	0.448	67-182	0.368	42-65	0.646	60	193	291/48.5	134	124-0	61	114	46	604/100.7
	Team											37				8		
	OPPONENTS	6-30	1440:00	214-505	0.424	61-176	0.347	73-97	0.753	78	220	335/55.8	135	116-0	53	127	24	605/100.8

2019-20 WESTCHESTER KNICKS AWAY GAMES STATISTICS (4-5)

						3-POINT				R	EBOU	NDS						
NO	PLAYER	GP-GS	MIN	FGM-FGA	FG%	FGM-FGA	FG%	FTM-FTA	FT%	OFF	DEF	TOT	AST	PF-DQ	STL	TO	BLK	PTS/AVG
17	Brazdeikis, I	2-2	59:36	14-32	0.438	3-13	0.231	4-4	1.000	3	9	12/6.0	8	6-0	1	6	1	40/20.0
9	Peters, L	9-4	274:00	60-135	0.444	38-84	0.452	10-14	0.714	10	24	34/3.8	59	31-0	9	35	2	174/19.3
3	White III, A	9-9	289:29	59-111	0.532	28-57	0.491	9-10	0.900	1	37	38/4.2	18	18-0	8	13	2	158/17.6
25	Rabb, I	7-7	180:57	40-82	0.488	6-15	0.400	11-18	0.611	29	48	77/11.0	13	22-0	2	5	7	103/14.7
21	Moore, J	9-0	196:06	38-82	0.463	13-33	0.394	10-14	0.714	16	24	40/4.4	9	20-0	3	7	3	105/11.7
7	Irvin, Z	9-7	260:04	40-70	0.571	0-5	0.000	4-8	0.500	12	36	48/5.3	19	12-0	7	14	0	86/9.6
14	Hinton, A	9-2	159:40	31-77	0.403	8-29	0.276	9-13	0.692	6	17	23/2.6	14	15-0	8	9	3	85/9.4
0	Allen, K	6-6	143:02	18-55	0.327	3-16	0.188	4-6	0.667	6	13	19/3.2	28	14-0	7	14	6	48/8.0
23	Bond, T	7-0	121:06	19-39	0.487	6-13	0.462	2-4	0.500	3	16	19/2.7	21	14-0	4	12	7	47/6.7
1	Wooten, K	9-5	199:09	23-38	0.605	0-1	0.000	8-13	0.615	16	32	48/5.3	8	22-0	6	8	30	60/6.7
34	Cunningham, J	1-0	04:07	2-3	0.667	0-0	0.000	1-1	1.000	0	1	1/1.0	0	0-0	0	0	0	5/5.0
6	Hall, T	9-3	151:56	15-37	0.405	9-24	0.375	4-4	1.000	6	18	24/2.7	12	10-0	5	4	4	44/4.9
13	King, V	9-0	90:37	12-40	0.300	3-16	0.188	3-4	0.750	1	20	21/2.3	6	7-0	3	3	2	33/3.7
4	Smith, K	2-0	21:09	0-2	0.000	0-0	0.000	1-1	1.000	0	2	2/1.0	4	6-0	1	5	0	2/1.0
30	Gilder-Tilbury, K	3-0	09:03	1-4	0.250	1-4	0.250	0-1	0.000	0	3	3/1.0	0	0-0	1	0	0	3/1.0
	Team											46				1		
	Westchester Knick	s 9-45	2160:00	372-807	0.461	118-310	0.381	80-115	0.696	109	300	455/50.6	219	197-0	65	136	67	993/110.3
	Team											67				9		
	OPPONENTS	9-45	2160:00	354-808	0.438	123-331	0.372	103-152	0.678	130	321	518/57.6	195	192-0	78	146	45	1003/111.

WESTCHESTER'S RECOR	D WHEN
Overall	
At home (excludes Showcase)	7-4
On the road (excludes Showcas	e)3-5
NBA G League Showcase	
Against Eastern Conference	
Against Western Conference	
After a win	
After a loss	
In overtime	
In double overtime	
In triple overtime	
In postseason	
Games decided by 1-3 points	
Games decided by 4-5 points	
Games decided by 6-10 points.	
Games decided by 11-20 points	
Games decided by 20+ points	1-0
Scoring 100+ points	6.5
Scoring under 100 points	
Opponent scores 100+ points	
Opponent scores under 100 poi	
Shooting under 44 percent	
Shooting 44-49 percent	
Shooting 50-54 percent	
Shooting 55-59 percent	
Shooting 60 percent or higher	
Outrebound opponent	2-1
Opponent outrebounds Westch	
Rebounds are even	
Creates more turnovers	4-4
Opponent creates more turnove	
Turnovers are even	
Scores more points off turnover	
Opponent scores more points of	
Points off turnovers are even	
Scores more points in the paint Opponent scores more points in	
Points in the paint are even	
Scores more 2nd chance points	
Opponent scores more 2nd char	
2nd chance points are even	
Scores more fast break points	
Opponent scores more fast brea	ık points3-8
Fast break points are even	
Scores more bench points	4-6
Opponent scores more bench p	oints2-3
Bench points are even	
On Monday	0-1
On Tuesday	
On Wednesday	
On Thursday	
On Friday	
On Saturday	
On Sunday	
on Junuay	

LAST TIME OUT

LAS VEGAS, Dec. 20, 2019 — The Westchester Knicks dominated the second half and earned a 120-91 victory over the Greensboro Swarm on Day Two of the 2019 MGM Resorts NBA G League Winter Showcase.

The Knicks shot 56.2 percent from the field and outscored the Swarm 67-48 after halftime to pull away for the win. Westchester also commanded the boards, outrebounding Greensboro 28-15 in the second half.

Lamar Peters went 8-for-12 from the field for 23 points and added six assists for the Knicks in the matchup. The guard has now averaged 20.2 points and 7.6 assists over his last five games. Twoway center Ivan Rabb also added 18 points and 15 rebounds for his fifth double-double of the season.

Two-way forward Robert Franks was a bright spot for the Swarm, coming off the bench for 20 points, while starting forward Jalen McDaniels, on assignment from the Charlotte Hornets, netted 14 points and grabbed 10 boards. --

The Knicks (6-9) will wrap up their Winter Showcase on Sunday when they play the Oklahoma City Blue at 1:30 p.m. PT. The Swarm (4-12) will face the Erie Bayhawks on Sunday at 3:30 p.m. PT.

RECAP - 12/17/19 @ CANTON

CANTON, OH — December 17, 2019 — The Westchester Knicks, the official NBA G League affiliate of the New York Knicks, were unable to carry its first half momentum into the third and fourth quarters and ultimately fell 104-90 to the Canton Charge Tuesday evening and Canton Memorial Civic Center.

After trailing by as many as 10 points in the first and 11 in the second quarter, the Knicks combatted with a slight one-point advantage 49-48 at halftime. New York Knicks assignee Ignas Brazdeikis, did a bit of everything in the first 24 minutes, scoring 21 points on 60-percent shooting, draining a pair of triples, hauling five boards, dishing a pair of assists and tabbing a steal. As a team, the Knicks saw 52.4-percent of their shots fall.

In the third quarter, following a 27.3-percent shooting performance in the previous quarter, Canton went 45-percent from the field. Conversely, the Knicks were held to a 38.9-percent clip. Both clubs credited a five-point lead, endured five lead changes and one tie but it was Canton that would enter the fourth quarter up three, 73-70.

Empty scoring pockets impeded the Knicks' effort in the final period. Westchester experienced two offensive droughts, one covering four minutes and the other over three minutes ending with 3:12 remaining, 97-80. Missed shot opportunities and ill-advised turnovers ultimately summed up the Knicks final minutes with Canton refusing to let up and taking the game considerably.

Brazdeikis ended with 21 points on 47.1-percent. Zak Irvin posted 12 points and eight rebounds. The back-court tandem of Two-Way player Kadeem Allen and Lamar Peters each contributed five dimes.

For the Charge, Malik Newman led a class of seven players in double-figures with 18 points on 40-percent. Dean Wade (14 PTS, 10 REBS) and Marques Bolden (11 PTS, 11 REBS) each added a double-double.

RECAP - 12/14/19 @ GREENSBORO

GREENSBORO, NC — December 14, 2019 — Lamar Peters tied the franchise assist record for the Westchester Knicks, the official NBA G League affiliate of the New York Knicks, and the Knicks defeated the Greensboro Swarm, 123-116. The Knicks have now won three of their last four.

Lamar Peters' franchise-tying 14 assists were accompanied by 23 points, his third consecutive game with at least that much, and eight rebounds. Two-Way player Ivan Rabb scored 19 points on 82-percent. Kenny Wooten set a new career-high with 18 points on 87.5-percent and nine rebounds. JJ Moore added a double-double of 15 points and 11 boards off the bench.

Caleb Martin (27 PTS) and Robert Franks (23 PTS) led the Swarm. Kobi Simmons added 15 points and 11 rebounds for his double-double.

Westchester (5-8) entered tonight slotted first in the NBA G League in three-point percentage, but the contest saw Greensboro shooting lights out in the first half. The Swarm (4-10), who are in the middle of the pack in outside shooting, swished nine treys on 56.2-percent, while containing the Knicks to just four makes at 33.3-percent. Moore made all but one of them. Despite the Swarm's three-point prowess in the first half, the clubs were separated by two, 61-59, with the hosts in front.

The three-ball sided with the Knicks in the third quarter as the team sank six vastly contrasting the Swarm's 1-of-6 attempts in 12 minutes. This time, Peters caught fire pouring in four. He would end with five, one shy of his career-high. This helped pushed Westchester ahead by one, 89-88, before the final quarter commenced.

To start the fourth, the Knicks shifted gears working up a 10-point lead in the first five minutes causing damage to the Swarm in the paint. Wooten ultimately gave the Knicks their first double-digit advantage on a quick five-point flurry after he checked in for less than a minute, 104-94.

The Swarm continued to battle crediting a 16-4 run, 110-108, with 1:41 remaining in the contest. Wooten flew to the basket while attracting the contact for his second and-one in the quarter and pushed the Knicks back up five, 10 seconds later. Greensboro brought the game within two possessions through the clutch window three more times but failed to prevail.

KNICKS ACQUIRE CUNNINGHAM; WAIVE GILDER-TILBURY

WHITE PLAINS, NY — December 16, 2019 — The Westchester Knicks, the official NBA G League affiliate of the New York Knicks, announced today that the team has acquired forward Josh Cunningham and waived forward Kavin Gilder-Tilbury.

Cunningham, 6'7, 220, attended Bradley (2014-15) and Dayton (2015-19). With the Flyers, Cunningham scored 964 points in three season which slots him 52nd all-time in the program's history. The three-time captain was named to the NABC Second Team All-District and elected to the All-Atlantic 10 Third Team as a junior and senior. The Chicago native led the Flyers in free throw shooting (.623, 94-of-151) and concluded his collegiate career second best all-time with a career field goal percentage of .649 (367-of-574).

Most recently, Cunningham played for Leiden in FIBA Europe Cup averaging 4.0 points, 4.0 rebounds and 0.9 assists.

Gilder-Tilbury, 6'7, 210, was originally picked up by Westchester prior to the start of Training Camp and again on November 22. He averaged 0.8 points, 0.8 rebounds and 0.3 assists in four games played.

RECAP - 12/11/19 @ LONG ISLAND

UNIONDALE, NY — December 11, 2019 — The Westchester Knicks, the official NBA G League affiliate of the New York Knicks, came together collectively in the fourth quarter to make things interesting but were unable to push through falling, 119-106 to the Long Island Nets Wednesday afternoon at NYCB LIVE's Nassau Coliseum.

After falling victim to an 18-point halftime hole, 70-52, and 19-point deficit at the end of the third, the Knicks (4-8) dwindled the Long Island advantage to just eight at 4:19, 108-100, the closest they came within the hosts since 5:27 into the game. The fourth quarter rally slotting Westchester back within single figures was a team effort as seven Knicks-Andrew White III (3), Kadeem Allen (3), Ivan Rabb (2), Zak Irvin (2), Tim Bond (2), VJ King (2) Lamar Peters (2)-scored in the near eight minute span.

Following a charge committed by Long Island's (3-10) Henry Ellenson, Allen sank a floater on the help from Peters seeing Westchester down just six to end a 20-7 fourth quarter run. Four straight points for the Nets pushed the foe back up 10 with under three minutes to play and after two-point possessions traded by both clubs, the Nets continued to coast until the final horn sounded.

After setting and tying his career-high three times, Peters drained a new superlative six threes on 60-percent shooting en route to his team-high 25 points, his fifth 20-point game. Peters also tallied a team-high nine dimes.

Rabb, a Two-Way player, led the Knicks on the boards for a sixth straight time with a career-high 14 rebounds. For his team-leading fourth double-double of the season, he added 20 points. Tim Bond contributed a season-high 13 points of the bench which White III matched.

For the Nets, Jaylen Hands posted a game-high 28 points on 47.6-percent and a team-best five helpers. Devin Cannady had 19 points which included five treys.

The Knicks outscored the Nets 54-49 in the second half and 24-18 in the fourth quarter. Both teams shot the ball at 43-percent from the floor and drained 15 triples.

RECAP - 12/7/19 @ ERIE

ERIE, PA — December 7, 2019 — The Westchester Knicks, the official NBA G League affiliate of the New York Knicks, outscored the Erie BayHawks by 21 points in the second half and won by their largest margin of the season, 123-106, Saturday evening at Erie Insurance Arena. After enduring five straight losses, Westchester has now won three of its last four.

It took Westchester (4-7) nearly four minutes to put its first points on the board while the BayHawks (4-8) enjoyed an 11-point flurry in the span. Andrew White III drove to the hole at the 8:01 mark of the onset to sever Erie's run, 11-2.

From the point until the first quarter concluded, the Knicks outscored the hosts 22-16 commanded by Lamar Peters (7 PTS) and White III (6 PTS) who credited more than half of the team's offensive output in the window. Peters lent three helpers in the opening quarter. He would end with four.

The second quarter saw a near even effort from both clubs as Erie scored 34 and Westchester posted 33 points. The two clubs would be separated by just four points at the break, 61-57.

Perimeter defense and an offensive exhibition pushed the Knicks ahead by nine by the third quarter's end, 91-86. Westchester shot 68.4-percent from the floor and 50-percent from distance while holding Erie to just 37-percent from the field. Moreover, Erie attempted 16 threes but only connected on five of them.

Perpetual offense kept the Knicks going in the fourth quarter. They tallied their highest lead all game, up 19 three times in the period, the final time with just 59 ticks remaining in the contest.

Peters paced the Knicks with 23 points off the bench. White III logged 20 points on 69.2-percent to go along with six boards and two assists. Two-Way player lvan Rabb contributed a double-double with 19 points and 11 rebounds, his third this season. Two-Way player Kadeem Allen scored 10 points and dished a team-high six assists.

HOW MANY SHOTS YOU TOOK... A LOT

Westchester attempted 104 shots against Wisconsin (11/22). Most field goal attempts by Westchester in a regulation (non-OT) game:

115 4/03/2015104 3/16/2019104 11/22/2019

WOO'S BLOCK PARTY

Against Grand Rapids (11/20), Kenny Wooten, who led Westchester (1-4) in rejections each game previous, registered a franchise-tying eight blocks to go along with nine points and 10 rebounds.

SEVEN OR MORE BLOCKS IN A SINGLE GAME IN WESTCHSTER KNICKS HISTORY

PLAYER	DATE	OPPONENT	W/L	BLOCKS
Jordan Bachynski	4/1/15	lowa	L	8
Kenny Wooten	11/20/19	Grand Rapids	L	8
Luke Kornet	11/8/18	Raptors	L	7

SHOOT YOUR SHOT

Andrew White III tied a franchise record for single game triples as the Knicks beat the Greensboro Swarm, 116-109, November 13 at Greensboro Coliseum Complex. He erupted for a program tying nine threes on 81.8-percent shooting for 39 points. In 39 minutes, he went 77.8-percent (14-of-18) from the floor, hauled seven boards and dished a pair of assists.

SEVEN OR MORE MADE THREE-POINTERS IN A SINGLE GAME IN WESTCHSTER KNICKS HISTORY

PLAYER	DATE	OPPONENT	W/L	3PM
John Jenkins	11/10/18	Lakeland	W	9
Chasson Randle	12/16/16	Texas	W	9
Andrew White III	11/13/19	Greensboro	W	9
Walker Russell	4/3/15	Delaware	L	8
Nigel Hayes	2/24/18	Raptors	W	7

Andrew White III	11/16/18	Oklahoma City	1	7
Chasson Randle	12/18/16	Austin	W	7
Von Wafer	2/22/17	Fort Wayne	W	
Luke Kornet	11/18/18	Erie	W	

2018-19 SEASON HIGHLIGHTS

USA BASKETBALL

John Jenkins was selected to the USA World Cup Qualifiers for the November games which finished 1-1.

Stephen Zimmerman was selected to the USA World Cup Qualifiers for the February games which finished 2-0.

FIRST TRIPLE OVERTIME BATTLE

On February 28, 2019 the Westchester Knicks (25-18) endured a franchise first triple-overtime battle at the Greensboro Swarm (21-20) but fell, 122-116, Thursday afternoon at The Fieldhouse.

MIKE MILLER EARNS 100th VICTORY

On February 8, 2019 the Westchester Knicks (21-16) topped the visiting Canton Charge (12-22), 112-96, behind a career-high performance from Devon Baulkman Friday evening at Westchester County Center. With the win, then-head coach Mike Miller earned his 100th career victory.

PLAYER OF THE WEEK

On February 11, Billy Garrett was named the NBA G League Player of the Week as announced by the league Monday afternoon. In a 2-0 week for Westchester, Garrett averaged a team-leading 30.0 points on 51.2-percent shooting, 3.5 rebounds, 7.0 assists, 1.5 steals and drained four triples.

TRIPLE-DOUBLE

On March 7, 2019, Kadeem Allen of the Westchester Knicks (27-18), became the second player in franchise history to record a triple-double in a 127-118 win over the Windy City Bulls (27-18) Thursday afternoon at Westchester County Center. Allen, who is a Two-Way Player, registered 16 points on 54.6-percent shooting, a career-high 12 rebounds and 12 assists. His triple-double performance is just the fifth of its kind in Westchester Knicks history.

2018-19 ALL-NBA G LEAGUE DEFENSIVE TEAM

On April 3, 2019, Two-Way Player Kadeem Allen of the Westchester Knicks, was named to the 2018-19 NBA G League All-Defensive Team as announced by the league office Wednesday afternoon.

In 39 games played, Allen, 6'3, 200, ranked top-20 in the G League in steals per game (1.5). His season- high stood at four steals which he registered at Long Island (12/20).

His 5.5 rebounds per game ranked top-30 but top-10 among guards who appeared in at least 39 contests. His 1.1 offensive rebounds slotted him 12th among guards who appeared in at least 39 games.

FRANCHISE RECORD BLOWOUT

On November 23, 2018, the Westchester Knicks (7-3), downed the visiting Wisconsin Herd (1-7), 131-75, Friday night at the Westchester County Center. The 56-point margin of the victory set a franchise record while it also marked the first time a team won by 50-plus points since the Raptors 905 dominated Texas, 136-80 on February 5, 2016.

Luke Kornet netted a game-high 25 points on 57.1-percent shooting. The forward also swished five triples on a 71.4-percent shooting clip. New Orleans Flex Assignee Kenrich Williams notched a double-double comprised of 15 points and 13 rebounds, including three on the offensive glass.

KNICKS' WIN MAKES HISTORY

On December 5, 2018, the Westchester Knicks (12-3), topped the visiting South Bay Lakers (6-8), 103-89, on Wednesday evening at the Westchester County Center. The win makes seven straight-setting a new franchise record.

New Orleans Pelicans Two-Way Player Trevon Bluiett netted a career-high 29 points on 62.5-percent shooting. The reserve drained a game-high five triples on 45.5-percent shooting. Affiliate player Kadeem Allen reached double-figures for the third consecutive game tallying 19 points. Pelicans Flex Assignee Kenrich Williams added 12 points and 10 rebounds off the bench.

FIRST PLAYOFF VICTORY

On March 27, 2019, the Westchester Knicks (30-21), ended the Windy City Bulls' season (27-24), 95-82, in the first round of the 2019 NBA G League Playoffs, Wednesday evening at the Westchester County Center. The postseason win was the first for the franchise.

Billy Garrett (20 points, 12 assists), Jameel Warney (20 points, 14 rebounds) and Zak Irvin (19 points, 14 rebounds) all earned a double-double in the win. New York Knicks assignee, Luke Kornet, added 14 points and nine boards.

OFF SEASON HIGHLIGHTS

MILLER NAMED TO NEW YORK KNICKS COACHING STAFF

The New York Knicks announced August 19, the addition of Westchester Knicks head coach Mike Miller to the Knicks coaching staff. Miller joins the Knicks after four seasons (2015-19) with the Westchester Knicks, the NBA G League affiliate of the New York Knicks.

Miller, 55, joined Westchester as the third head coach in franchise history on October 6, 2015. Miller compiled a 108-92 (.540) record with the team. In 2017-18, Miller guided the Knicks to a franchise-record 32 victories as Westchester finished with the best record in the Eastern Conference and earned the Atlantic Division title for the first time in franchise history. He was named 2017-18 NBA G League Dennis Johnson Coach of the Year.

DERRICK ALSTON NAMED WESTCHESTER KNICKS HEAD COACH

The Westchester Knicks, the official NBA G League affiliate of the New York Knicks, named Derrick Alston as the team's new head coach on August 20. Elevated from assistant coach, Alston becomes the fourth head coach in team history and succeeds Mike Miller who recently joined the New York Knicks coaching staff.

"I am grateful for the opportunity to become the new head coach of the Westchester Knicks and to continue the development of our young and talented players, both on and off the court." Alston said. "I want to thank Steve Mills, Scott Perry, Craig Robinson and the entire Knicks organization for this opportunity and continued support. I'm eager to get started."

"Derrick has been an integral part of this organization and what we are building in both New York and Westchester," said Craig Robinson, vice president of player development and Westchester Knicks general manager. "His appointment, after an extensive search, is a continuation of the development and success our players have enjoyed. Derrick has a unique vantage point and knows from experience the process of developing into an NBA player. His experience combined with his natural teaching ability and leadership skills make him the ideal coach to carry out the Westchester Knicks vision."

Alston spent the last four seasons as an assistant for Westchester helping guide the franchise to a 108-92 (.540) record. Alston helped Westchester capture its first-ever postseason victory earlier this year.

WESTCHESTER KNICKS ANNOUNCE 2019-20 COACHING STAFF ADDITIONS

The Westchester Knicks, the official NBA G League affiliate of the New York Knicks, and first-year head coach Derrick Alston, announced the hiring of Lisa C. Willis and Allen Deep as assistant coaches on October 28.

"The Westchester Knicks continue to be a vital part of our player development program at the New York Knicks," said Steve Mills, President, New York Knicks. "Today, we've added two talented coaches who will improve our players' skills both on and off the court."

Willis comes to the Knicks following the completion of the NBA's Assistant Coaches Program (ACP), a program formed by the NBA G League's Player Development department, providing an educational conduit for former NBA, WNBA and NBA G League players to coaching and front office opportunities. Current Westchester assistant, Keith Bogans, is also a product of this initiative.

A former fifth overall pick in the 2006 WNBA Draft, Willis played her first two seasons with the Los Angeles Sparks before spending time with the New York Liberty (2007-08). At UCLA (2002-06), the Long Beach, Calif. native was recognized as the nation's best defender by ESPN's Nancy Lieberman. She later graduated as the Bruins' all-time three-point leader and second all-time in then-PAC-10 history and ranked ninth all-time in scoring.

Deep arrives to Westchester by the way of the Maine Red Claws, the official NBA G League affiliate of the Boston Celtics. During his time, two players received an NBA Call-Up including current Knick, Andrew White III, who spent time with the Atlanta Hawks in 2018.

A graduate of Indiana University of Pennsylvania (2008) and the University of Akron (2017), Deep also serves as Support Staff/Player Development Assistant for USA Basketball and has since 2016.

"I am very excited to welcome Allen and Lisa to our Westchester Knicks family," head coach Derrick Alston began. "Lisa has had the benefit of playing profes-

sionally and winning at the highest levels. Given Lisa's acumen for the game, there is no doubt in my mind that her transition to the sideline will be seamless."

Alston continued, "Deep has shared spaces with some of the NBA's most esteemed coaches and has experience developing high level guys. Deep also has a great understanding of the NBA and G League landscape and will be a valuable asset for our organization as we continue to develop the next crop of potential NBA players!"

KNICKS TRADE RETURNING RIGHTS, DRAFT PICK FOR ANDREW WHITE III

On August 29, the Westchester Knicks, the official NBA G League affiliate of the New York Knicks, traded the returning player rights to Billy Garrett and its 2019 NBA G League Draft second round pick to the Maine Red Claws in exchange for the returning player rights to Andrew White III.

Most recently, White III, 6'7, 210, competed with the New York Knicks' summer league team. Across four games, he averaged 3.8 points on 40-percent shooting, 0.8 rebounds and 0.3 assists in almost nine minutes.

Going undrafted in the 2017 NBA Draft out of Syracuse (2016-17), Nebraska (2015-16) and Kansas (2012-14), the forward spent the last two seasons with Maine, the NBA G League affiliate of the Boston Celtics, the Atlanta Hawks and then-affiliate Erie Bayhawks.

In 2018, White III signed a two-way contract with Atlanta. On February 14, he made his NBA debut, scoring a team-high 15 points in 17 minutes off the bench in a loss to Detroit. In 15 games with the Hawks, he averaged 4.6 points, 2.3 rebounds and 0.4 assists.

With the Red Claws last season, White III started 40 of the 50 games he appeared in averaging 12.9 points on 42.6-percent shooting, 3.8 rebounds, 1.0 assist, 0.5 steals and 0.3 rejections. Knocking down 2.4 triples a game, he shot 37.6-percent from downtown.

KNICKS RECEIVE RETURNING RIGHTS TO JJ MOORE FOR PAUL WATSON

On October 15, the Westchester Knicks, the official NBA G League affiliate of the New York Knicks, announced it acquired the returning rights to JJ Moore and the 2019 NBA G League fourth overall pick from the Raptors 905 in exchange for the returning rights to Paul Watson and the 22nd pick in the third round.

JJ Moore, 6'6, 215, last appeared in the G League in 2017-18. Last season, he exhausted one year of his returning rights previously owned by Raptors 905 (originally traded from Long Island Nets) playing for CD Las Animas and Asociacion Deportiva Atenas. Concluding the 2018-19 season with Atenas, Moore averaged 12.5 points on 40.9-percent shooting, 1.2 rebounds and 1.3 assists per game.

Across two seasons (2016-18) with the Long Island Nets, Moore averaged 10.9 points on 46.4-percent shooting, 2.7 rebounds and drained 30.3-percent of his perimeter looks. In 2017, Moore competed in the NBA Summer League with the club's NBA affiliate, the Brooklyn Nets.

The Brentwood, NY native averaged 7.9 points and 2.6 rebounds over his four-year collegiate career with Pittsburgh (2010-13) and Rutgers (2013-14).

						2019	9-20	WES	TCHE	STER	KNIC	KS TF	RANS	ACTIO	ONS							
PLAYER		DATE		TRAN	ISACTIO	ON					Kavin	Gilder-	Γilbury			11/6/19		Waive	ed			
Andrew White III		8/29/1	9	Trade	acquisi	ition via	a Main	e Red (Claws		Ignas	Brazdei	kis			11/9/19		Assig	nment	⁄ia New	York Kn	icks
JJ Moore		10/15/	19	Trade	acquisi	ition vi	a Rapt	ors 905			Ignas	Brazdei	kis			11/10/1	9	Recal	ed to N	ew York	Knicks	
Ivan Rabb		10/23/	19		d Two-\					Knicks		Brazdei				11/11/1	9	Assia	nment v	ia New	York Kn	icks
						,					,	Brazdei				11/11/1		,		ew York		
2019-20 NBA G LEAGUE	DRAFT										,	Brazdei				11/18/1				∕ia New		icks
Tyler Hall		10/26/	19	Roun	d 1/Pick	<i>α</i> 4					ignas	Diazaci	1113			1 1, 10, 1	•	713319	illicite.	na men	101101111	icits
Kerwin Roach Jr.		10/26/			d 1/Pick						Kanda	ıll Smitl	1			11/22/1	a	Waive	h			
Tim Bond		10/26/			acquisi		a Dia C	randa	Valloy V	linarc		Gilder-				11/22/1		Acqui				
									,		NdVIII	diluei-	llibury			1 1/ 22/ 1	9	Acqui	reu			
Kavin Gilder-Tilbury		10/26/	19	irade	acquisi	ition vi	a KIO G	rande	valley V	ipers							•					
				_								Brazdei				11/22/1				ew York		
Abdulai Bundu		10/28/		Tryou								Brazdei				11/22/1				/ia New		
Matthew Fisher-Davis		10/28/		Tryou								Brazdei				11/23/1				∕ia New		icks
Nate Hickman		10/28/	19	Retur	ning Ri	ghts					Ignas	Brazdei	kis			11/26/1	9	Recal	ed to N	ew York	Knicks	
Amir Hinton		10/28/	19	Alloca	ated to	Westch	ester v	ia Nev	√York K	nicks	Kadee	m Aller	1			12/2/19		Trans	ferred to	o New Yo	ork Knic	:ks
Zak Irvin		10/28/	19	Retur	ning Pl	ayer					Kadee	m Aller	ı			12/2/19		Trans	ferred to	o Westch	nester K	nicks
VJ King		10/28/	19	Alloca	ated to	Westch	ester v	ia Nev	VYork K	nicks	Ignas	Brazdei	kis			12/4/19		Assig	nment v	ia New	York Kn	icks
Lamar Peters		10/28/	19	Alloca	ated to	Westch	ester v	ia Nev	V York K	nicks	lanas	Brazdei	kis			12/4/19		Recal	ed to N	ew York	Knicks	
Kendall Smith		10/28/	19	Tryou	t						_	m Aller				12/13/1	9	Trans	ferred to	o New Yo	ork Knic	ks
Tyrius Walker		10/28/		,	ning Pl	aver						Gilder-				12/16/1		Waive				
Kenny Wooten		10/28/			ated to	•	ecter v	ria New	, York K	nicks		unning	,			12/16/1				Availabl	e Plave	r Pool
iteliny wooten		10/20/	17	Alloca	itcu to	WCJttii	icster v	ia ivev	V TOTA IX	IIICKS		m Aller				12/10/1 12/17/1				o Westch	,	
Matthew Fisher-Davis		11/6/1	0	Waive	,d							Brazdei	-			12/17/1 12/17/1				ia New		
				Waive							iyiias	Diazuei	KIS			12/1//1	9	Assig	iiiieiit v	na wew	IUIK NII	ICKS
Tyrius Walker		11/6/1																				
Abdulai Bundu		11/6/1		Waive																		
Nate Hickman		11/6/1	9	Waive	ed .																	
MARGINS 1	2	3	4 1	5	6	7 2	8	9	10	11	12	13	14 1	15	16	17 1	18	19	20	21	22	23
Won By: Lost By:	1			1	5	2			1			1	1		1	1						
24	25	26	27	28	29	30	31	32	33	34	35	36	37	38	39	40	41	42	43	44	45	46+
Won By:	23	20	21	20	1	30	31	32	33	34	33	30	31	30	37	40	41	42	43	74	43	40T

PLAYER		POI	INTS		REBO	UNDS	ASSI	STS	BLK	STL			SIN	IGLE GAN	1E LEAD	ERS	
	10-19	20-29	30-39	40+	10-15	16+	5-10	11+	5+	5+	DBL-DBL	PTS	REBS	ASTS	STL	BLK	MIN
Allen	4	2			1		7					2	1	6	4	2	
Bond	2													1	3	1	
Brazdeikis	3	2	1		1		1					3	1		2		2
Hall	2														1		
Hinton	5	1										1	1	1	4		
Irvin	8						2						3	1	4		1
King	1														2		
Moore	4	2			1						1	1	1			1	
Peters	6	7					6	2			2	5		8	4	1	4
Rabb	8	1			6						5		9		1	3	2
Smith																	
White III	7	1	2									3	1	1	4		6
Wooten	3				1				6						3	13	

KIVI	ICKS TEAM HIGHS	
POINTS	123	
	123	
FIELD GOALS MADE	49	
FIELD GOALS ATTEMPTED3-POINT FG MADE	104	vs. Wisconsin (11/2.
3-PUINT FU MADE	10	
3-POINT FG ATTEMPTED	43	vs. Wisconsin (11/2)
FREE THROWS MADE	13	@ Greensboro (12/14
FREE THROWS ATTEMPTEDOFFENSIVE REBOUNDS		
DEFENSIVE REBOUNDSDEFENSIVE REBOUNDS		41 /12) Greensboro @ Greensboro (ا کر ۱۰)
TOTAL REBOUNDS		
ASSISTS	34	
STEALS	15	vs. Fort Wayne (11/2
BLOCKED SHOTS		
TURNOVERS	10 24	1 / 12) Canton (12 / 1 1 / 11) baclada 2 / 2 / 2 / 2 / 2 / 2 / 2 / 2 / 2 / 2
		vs. Lakeidiiu (1 1/ 1
KN	ICKS TEAM LOWS	
POINTS	90	@ Canton (12/1
FIELD GOALS MADE	32	vs. Grand Rapids (11/2
FIELD GOALS ATTEMPTED	/9	vs. Grand Rapids (11/1
	79 70	vs. urana kapias (11/2 1/27) Anton (12/1 ₪
3-POINT FG MADE		
3-POINT FG ATTEMPTED	23	vs. Grand Rapids (11/2
FREE THROWS MADE	3	vs. Wisconsin (11/2
FREE THROWS ATTEMPTED	4	vs. Wisconsin (11/2
OFFENSIVE REBOUNDS		
DEFENSIVE REBOUNDS TOTAL REBOUNDS	2/	VS. Grand Rapids (11/1
ASSISTS		011/1 @ Oklahoma City
STFALS	3	@ Greenshoro (12/1
BLOCKED SHOTS	3	vs. Lakeland (11/1
TURNOVERS	9	@ Maine (11/2
POINTS	NENT TEAM HIGH 130	
FIELD GOALS MADE	46	
FIELD GOALS ATTEMPTED	97	@ Erie (12/
3-POINT FG MADE 3-POINT FG ATTEMPTED	18	
FREE THROWS MADE	45 10	
THEE THROWS MADE		
FREE THROWS ATTEMPTED	26	vs. Wisconsin (11/2
OFFENSIVE REBOUNDS	21	
DEFENSIVE REBOUNDS		
TOTAL REBOUNDS	59	
ACCICTC	59	vs. Grand Rapids (11/2
ASSISTSSTEALS	29 16	Ganton (11/1 @ Greensboro (11/1
BLOCKED SHOTS		
TURNOVERS	24	vs. Lakeland (11/1
OPPO	ONENT TEAM LOW	S
	01	@ Greenshore (12/2
PUINTS		
		vs Fort Wayne (11/2
FIELD GOALS MADE	30	
FIELD GOALS MADE FIELD GOALS ATTEMPTED	30	vs. Fort Wayne (11/2
FIELD GOALS MADE FIELD GOALS ATTEMPTED	30	vs. Fort Wayne (11/2 vs. Lakeland (11/1 vs. Grand Rapids (11/2
FIELD GOALS MADEFIELD GOALS ATTEMPTED	30	vs. Fort Wayne (11/2 vs. Lakeland (11/1 vs. Grand Rapids (11/2 vs. Wisconsin (11/2
FIELD GOALS MADEFIELD GOALS ATTEMPTED	30	vs. Fort Wayne (11/2 vs. Lakeland (11/1 vs. Grand Rapids (11/2 vs. Wisconsin (11/2 @ Greensboro (12/2
FIELD GOALS MADE FIELD GOALS ATTEMPTED 3-POINT FG MADE B-POINT FG ATTEMPTED	30	vs. Fort Wayne (11/2 vs. Lakeland (11/1 vs. Grand Rapids (11/2 vs. Wisconsin (11/2 @ Greensboro (12/2 vs. Lakeland (11/1
FIELD GOALS MADE FIELD GOALS ATTEMPTED 3-POINT FG MADE 3-POINT FG ATTEMPTED FREE THROWS MADE	30	vs. Fort Wayne (11/2 vs. Lakeland (11/1 vs. Grand Rapids (11/2 vs. Wisconsin (11/2 @ Greensboro (12/2 vs. Lakeland (11/1 vs. Grand Rapids (11/1
-IELD GOALS MADEIELD GOALS ATTEMPTEDPOINT FG MADE	30	
FIELD GOALS MADE FIELD GOALS ATTEMPTED S-POINT FG MADE S-POINT FG ATTEMPTED FREE THROWS MADE FREE THROWS ATTEMPTED	30	vs. Fort Wayne (11/2 vs. Lakeland (11/1 vs. Grand Rapids (11/2 vs. Wisconsin (11/2 @ Greensboro (12/2 vs. Lakeland (11/1 vs. Grand Rapids (11/1 @ Greensboro (11/1 vs. Fort Wayne (11/2
FIELD GOALS MADE		vs. Fort Wayne (11/2 vs. Lakeland (11/1 vs. Grand Rapids (11/2 vs. Wisconsin (11/2 @ Greensboro (12/2vs. Lakeland (11/1 vs. Grand Rapids (11/1 @ Greensboro (11/1
FIELD GOALS MADE	30	vs. Fort Wayne (11/2
FIELD GOALS MADE FIELD GOALS ATTEMPTED 3-POINT FG MADE 3-POINT FG ATTEMPTED FREE THROWS MADE FREE THROWS ATTEMPTED OFFENSIVE REBOUNDS DEFENSIVE REBOUNDS IOTAL REBOUNDS STEALS STEALS	30	vs. Fort Wayne (11/2
FIELD GOALS MADE FIELD GOALS ATTEMPTED 3-POINT FG MADE 3-POINT FG ATTEMPTED FREE THROWS MADE FREE THROWS ATTEMPTED OFFENSIVE REBOUNDS DEFENSIVE REBOUNDS TOTAL REBOUNDS ASSISTS STEALS	30	vs. Fort Wayne (11/2
POINTS FIELD GOALS MADE. FIELD GOALS MADE. FIELD GOALS ATTEMPTED 3-POINT FG MADE	30	vs. Fort Wayne (11/2) vs. Lakeland (11/1) vs. Grand Rapids (11/2) vs. Wisconsin (11/2) @ Greensboro (12/2) vs. Lakeland (11/1) vs. Grand Rapids (11/1) @ Greensboro (11/1) vs. Fort Wayne (11/2) @ Greensboro (12/1) @ Greensboro (12/1) @ Greensboro (12/2) @ Maine (11/2) vs. Fort Wayne (11/2) vs. Fort Wayne (11/2) vs. Fort Wayne (11/2) vs. Fort Wayne (11/2) vs. Wisconsin (11/2)

6	
88	lgnas Brazdeikis vs. Grand Rapids (11/18Andrew White III @ Greensboro (11/13Amir Peters @ Greensboro (11/13Amir Hinton vs. Lakeland (11/11Amir Hinton vs. Lakeland (11/11lvan Rabb @ Long Island (12/11JJ Moore @ Greensboro (12/14lvan Rabb @ Greensboro (12/20Amir Hinton @ Oklahoma City (11/16Kenny Wooten vs. Grand Rapids (11/20Ivan Rabb @ Greensboro (12/20
9	
2	Lamar Peters @ Greensboro (11/13
6	
7 6 6 9 9 9 4 4 4 8	
6 6 9 9 9 4 4 4 8	
6 6 9 9 9 4 4 4 8	
9 9 5 4 4 4 8	
9 9 5 4 4 4 8 7	Kenny Wooten vs. Grand Rapids (11/20
9 5 4 4 4 8 7	
5 4 4 4 4 8 7	
4 4 4 8 7	Lamar Peters @ Greensboro (12/14Zak Irvin @ Greensboro (11/13Kenny Wooten vs. Grand Rapids (11/20Amir Hinton vs. Santa Cruz (12/6Kenny Wooten vs. Grand Rapids (11/20Lamar Peters @ Canton (12/17
4 4 4 8 7	Zak Irvin @ Greensboro (11/13 Kenny Wooten vs. Grand Rapids (11/20 Amir Hinton vs. Santa Cruz (12/6 Kenny Wooten vs. Grand Rapids (11/20 Lamar Peters @ Canton (12/17
4 4 8 7	Kenny Wooten vs. Grand Rapids (11/20 Amir Hinton vs. Santa Cruz (12/6Kenny Wooten vs. Grand Rapids (11/20Lamar Peters @ Canton (12/17
4 8 7	Amir Hinton vs. Santa Cruz (12/6 Kenny Wooten vs. Grand Rapids (11/20 Lamar Peters @ Canton (12/17
8 7	Kenny Wooten vs. Grand Rapids (11/20 Lamar Peters @ Canton (12/17
7	Lamar Peters @ Canton (12/17
4	Andrew White III vs. Grand Rapids (11/18
	BJ Johnson vs. Lakeland (11/11
	BJ Johnson vs. Lakeland (11/11
1	Robert Franks @ Greensboro (11/13
1	Donta Hall vs. Grand Rapids (11/20
1	Bryce Brown @ Maine (11/23
5	Jalen Adams @ Erie (12/7
5	Jordan Bone vs. Grand Rapids (11/18
5	Bryce Brown @ Maine (11/23
5	Tremont Waters @ Maine (11/23
5	Vlatko Cancar @ Erie (12/7
	Devin Cannaday @ Long Island (12/11
	Tremont Waters @ Maine (11/23
	Jaylen Adams vs. Wisconsin (11/22
	Jaylen Adams vs. Wisconsin (11/22
	Demajeo Wiggins @ Greensboro (11/13
	Kevin Hervey @ Oklahoma City (11/16
	Juan Toscano-Anderson vs. Santa Cruz (12/6
	Henry Ellenson @ Long Island (12/11
6	Donta Hall vs. Grand Rapids (11/20
	Jordan Bone vs. Grand Rapids (11/20
	Josh Gray @ Erie (12/7
	Jonathan Kasibabu @ Long Island (12/11
	1

				201	19-20 W	ESIC	.HESTE	R KNICI	KS K	EGULAI	(SEAS	UN (JAME-	BY-G	AME					
Date	Opponent	W/L	Tea	m/Opp	Hom	e	Road	Total		High Scori	ing	_	n Reboui	nds	High Ass	ists	0ppon	ent Sco	ring	Atten.
Nov 11	LAKELAND	L)-106	0-1		0-0	0-1		Amir Hinto			Rabb-10		Lamar Pe			nson-30		1,334
Nov 13	@Greensboro	W	116	5-109	0-1		1-0	1-1		Andrew Wh	nite III-39		lrvin-7 rew White	e III-7	Lamar Pe	ters-11	Robert	Franks-2	6	2,077
Nov 16	@0klahoma City	L	130)-114	0-1		1-1	1-2		Andrew Wh	nite III-32		r Hinton-9		Zak Irvin-	-4	Kevin H	ervey-23	3	2,726
Nov 18	GRAND RAPIDS	L	96-	94	0-2		1-1	1-3		Ignas Brazo	leikis-36	Zak	lrvin-9		Kadeem /	Allen-8	Sekou D	oumboi	ıya-28	1100
Nov 20	GRAND RAPIDS	L	96-	91	0-3		1-1	1-4		Lamar Pete	rs-21	Kade	eem Allen	-11	Kadeem /	Allen-8	Donta H	lall-25		1008
Nov 22	WISCONSIN	L	112	2-106	0-4		1-1	1-5		Kadeem Al	len-22	lgna	s Brazdeil	kis-11	Lamar Pe	ters-6	Rayjon	Tucker-2	8	2181
Nov 23	@Maine	L	118	3-108	0-4		1-2	1-6		JJ Moore-2	2	lvan	Rabb-8		Andrew V		4 Bryce B	rown-29		2417
Nov 26	FORT WAYNE	W	109	9-95	1-4		1-2	2-6		Andrew Wh	nite III-17	lvan	Rabb-8		Kadeem /	Allen-8	Ike Nwa	ımu-20		1093
Nov 29	@Delaware	L	110)-93	1-4		1-3	2-7		Amir Hinto	n-15	lvan	Rabb-12		Kadeem /	Allen-4	Xavier N	Nunford-	-21	1791
Dec 4	SANTA CRUZ	W	10/	I-100	2-4		1-3	3-7		Kadeem Al	lon 74	lvan	Rabb-8		Amir Hint Lamar Pe		Androus	Harriso	22	1170
Dec 4	SANTA CRUZ	VV	104	r-100	2-4		1-3	3-7		Ignas Brazo		IVali	Nann-o		Laillai Fe	1612-0	Allulew	паптьи	11-23	11/0
Dec 7	@Erie	W	123	3-106	2-4		2-3	4-7		Lamar Pete	rs-23	lvan	Rabb-11		Kadeem /	Allen-6	Jalen Ad	dams-21		2031
Dec 11	@Long Island	L		9-106	2-4		2-4	4-8		Lamar Pete			Rabb-14		Lamar Pe		Jaylen H			6248
Dec 14	@Greensboro	W		3-116	2-4		3-4`	5-8		Lamar Pete			oore-11		Lamar Pe		Caleb M			921
Dec 17	@Canton	L	104	l-90	2-4		3-5	5-9		Ignas Brazo	leikis-21		Rabb-8		Kadeem <i>i</i>		Malik N	ewman-	18	2149
													lrvin-8		Lamar Pe					
Dec 20	@ Greensboro	W	120)-91	2-4		4-5	6-9		Lamar Pete	rs-23	lvan	Rabb-15		Lamar Pe	ters-6	Robert	Franks		0
			2	019-2	0 W <u>ES</u> T	CHES	TER KI	NICKS R	EGU	LAR SE	ASON (SAM	E-BY-	GAME	TOTAL	S				
TEAM	DATE	FGM	FGA	FG%	3PM	3PA	3P%	FTM	FTA	FT%	OR	DR	REB	AST	STL	BLK	TO	PF	PTS	+/-
LAKELAND	Nov 11	39	87	44.8	10	26	38.5	9	13	69.2	9	34	43	23	24	12	3	17	100	-6
@ Greensboro	Nov 11	43	84	51.2	16	36	44.4	10	14	71.4	13	30	43	27	19	10	5	22	116	7
@ Oklahoma City		40	95	42.1	14	33	44.4	10	12	83.3	10	30	40	14	19	7	6	28	114	-16
@ Okianoma City GRAND RAPIDS					9						9						5			-10 -2
	Nov 18	37	79	46.8		26	34.6	6	10	60.0		27	36	21	21	6		15	94	
GRAND RAPIDS	Nov 20	32	79	40.5	9	23	39.1	10	15	66.7	10	35	45	20	19	11	8	19	91	-5
WISCONSIN	Nov 22	42	104	40.4	16	43	37.2	3	4	75.0	12	37	49	28	15	9	8	29	106	-6
@ Maine	Nov 23	41	91	45.1	14	37	37.8	8	11	72.7	11	29	40	24	9	7	9	20	108	-10
FORT WAYNE	Nov 26	43	87	49.4	14	31	45.2	5	7	71.4	9	29	38	26	13	15	10	18	109	14
@ Delaware	Nov 29	33	87	37.9	10	36	27.8	11	18	61.1	12	28	40	17	13	11	8	17	93	-17
SANTA CRUZ	Dec 4	41	85	48.2	9	33	27.3	9	16	56.3	10	30	40	20	17	9	8	26	104	4
@ Erie	Dec 7	49	91	53.8	14	33	42.4	7	13	53.8	10	34	44	25	15	5	5	13	123	17
@ Long Island	Dec 11	40	92	43.5	15	36	41.7	7	9	77.8	14	28	42	22	18	6	9	24	106	-13
@ Greensboro	Dec 14	46	92	50.0	11	30	36.7	13	16	81.3	17	38	55	34	15	3	10	26	123	7
@ Canton	Dec 17	34	79	43.0	8	32	25.0	8	13	61.5	8	37	45	22	23	8	10	23	90	-14
@ Greensboro	Dec 20	46	93	49.5	16	37	43.2	6	9	66.7	11	46	57	30	13	8	6	24	120	29
				2	019-20	OPP	ONENT	REGUL	AR S	EASON	GAME-	-BY-	GAME	TOTA	ILS					
TEAM	DATE	FGM	FGA	FG%	3PM	3PA	3 P %	FTM	FTA	FT%	OR	DR	REB	AST	STL	BLK	T0	PF	PTS	+/-
LAKELAND	Nov 11	39	81	48.1	9	23	39.1	14	17	82.4	7	36	43	24	24	14	6	17	106	6
@ Greensboro	Nov 13	40	88	45.5	15	38	39.5	8	15	53.3	21	26	47	29	23	6	4	23	109	-7
@ Oklahoma Cit	y Nov 16	46	91	50.5	17	41	41.5	11	18	61.1	19	40	59	19	15	7	7	25	130	16
GRAND RAPIDS	Nov 18	38	85	44.7	11	31	35.5	6	9	66.7	16	30	46	25	18	9	7	21	96	2
GRAND RAPIDS	Nov 20	38	93	40.9	9	30	30.0	8	13	61.5	19	40	59	27	18	8	4	24	96	5
WISCONSIN	Nov 22	37	83	44.6	9	35	25.7	19	26	73.1	12	44	56	24	18	7	1	13	112	6
@ Maine	Nov 23	44	89	49.4	16	41	39.0	10	15	66.7	14	38	52	28	17	5	7	17	118	10
FORT WAYNE	Nov 26	30	75	40.0	12	26	46.2	12	13	92.3	6	34	40	19	23	5	3	15	95	-14
@ Delaware	Nov 29	41	91	45.1	11	33	33.3	9	11	81.8	12	46	58	21	19	9	6	25	110	17
SANTA CRUZ	Dec 4	32	81	39.5	11	31	35.5	14	19	73.7	14	36	50	17	19	10	2	26	100	-4
@ Erie	Dec 7	38	97	39.2	18	45	40.0	8	11	72.7	21	36	57	20	19	8	3	23	106	-17
@ Long Island	Dec 11	38	87	43.7	15	39	38.5	19	21	90.5	12	35	47	21	12	10	8	19	119	13
@ Greensboro	Dec 14	42	85	49.4	12	31	38.7	12	20	60.0	9	28	37	27	11	8	5	23	116	-7
@ Canton @ Greensboro	Dec 17	34	91	37.4	10	29	34.5	15	22	68.2	15	39	54	15	11	16	3	17	104	14
	Dec 20	31	87	35.6	9	33	27.3	11	19	57.9	9	34	43	14	13	9	4	20	91	-29

						Larges	st lead	Pa	int	2nd C	hance	Fast	break	Off	TO's	Be	nch
Opponent	Date	W/L	Score	Ties	LC	WCK	Орр	WCK	0pp	WCK	OPP	WCK	OPP	WCK	OPP	WCK	OPP
LAKELAND	Nov 11	L	106-100	9	11	7	13	48	44	14	12	16	23	22	24	35	23
@ Greensboro	Nov 13	W	116-109	0	0	20	0	44	48	15	22	8	9	17	30	24	31
@ Oklahoma City	Nov 16	L	130-114	5	1	6	19	26	52	12	24	9	11	11	11	26	71
GRAND RAPIDS	Nov 18	L	96-94	2	11	16	8	48	46	19	22	7	8	17	19	8	28
GRAND RAPIDS	Nov 20	L	96-91	4	12	13	12	40	52	2	17	9	10	21	16	34	37
WISCONSIN	Nov 22	L	112-106	2	7	3	15	42	56	12	10	11	12	20	16	44	62
@ Maine	Nov 23	L	118-108	4	19	2	20	40	50	13	20	11	13	22	15	57	31
FORT WAYNE	Nov 26	W	109-95	1	0	25	0	46	30	19	11	7	8	27	9	58	28
@ Delaware	Nov 29	L	110-93	5	2	1	29	32	44	12	18	4	9	15	14	61	43
SANTA CRUZ	Dec 4	W	104-100	6	7	8	10	54	36	7	9	8	2	24	25	38	62
@ Erie	Dec 7	W	123-106	1	2	19	14	58	40	15	15	8	2	23	15	66	25
@ Long Island	Dec 11	L	119-106	1	1	2	26	38	44	12	16	4	9	25	24	50	46
@ Greensboro	Dec 14	W	123-116	8	26	10	8	66	50	21	16	4	14	18	20	36	33
@ Canton	Dec 17	L	104-90	1	12	5	19	42	40	7	12	19	17	8	18	38	33
@ Greensboro	Dec 20	W	120-91	1	2	32	6	52	32	12	12	11	3	10	12	61	36

2019-20 WESTCHESTER KNICKS REGULAR SEASON AND POSTSEASON SCORE BY PERIOD


					V	VESTCHE	STER KN	WESTCHESTER KNICKS										
Date	Team	W/L	1st	2nd	1st Half	3rd	4th	2nd Half	OT	Total	1st	2nd	1st Half	3rd	4th	2nd Half	OT	Total
Nov 11	LAKELAND	L	23	17	40	27	33	60		100	24	18	42	35	29	64		106
Nov 13	@ Greensboro	W	34	32	66	20	30	50		116	24	26	50	25	34	59		109
Nov 16	@ Oklahoma City	L	29	34	63	31	20	51		114	42	31	73	30	27	57		130
Nov 18	GRAND RAPIDS	L	23	23	46	22	26	48		94	21	19	40	34	22	56		96
Nov 20	GRAND RAPIDS	L	25	27	52	20	19	39		91	22	24	46	18	32	50		96
Nov 22	WISCONSIN	L	19	31	50	24	32	56		106	30	23	53	27	32	59		112
Nov 23	@ Maine	L	35	22	57	21	30	51		108	37	27	64	26	28	54		118
Nov 26	FORT WAYNE	W	33	22	55	30	24	54		109	23	19	42	25	28	54		95
Nov 29	@ Delaware	L	20	28	48	23	22	45		93	26	27	53	30	27	57		110
Dec 4	SANTA CRUZ	W	24	19	43	31	30	61		104	32	21	53	25	22	47		100
Dec 7	@ Erie	W	24	33	57	34	32	66		123	27	34	61	25	20	45		106
Dec 11	@ Long Island	L	19	33	52	30	24	54		106	33	37	70	31	18	49		119
Dec 14	@ Greensboro	W	27	32	59	30	34	64		123	28	33	61	27	28	55		116
Dec 17	@ Canton	L	23	26	49	21	20	41		90	29	19	48	25	31	56		104
Dec 20	@ Greensboro	W	26	27	53	38	29	67		120	20	23	43	23	25	48		91

2019-20 WESTCHESTER KNICKS STARTING LINEUP COMBINATIONS

GAME	DATE	GUARD	GUARD	GUARD/FORWARD	FORWARD	CENTER	RECORD
LAKELAND	Nov 11	LAMAR PETERS	AMIR HINTON	ZAK IRVIN	IGNAS BRAZDEIKIS	IVAN RABB	0-1
@ Greensboro	Nov 13	LAMAR PETERS	AMIR HINTON	ANDREW WHITE III	ZAK IRVIN	KENNY WOOTEN	1-0
@ Oklahoma City	Nov 16	LAMAR PETERS	AMIR HINTON	ANDREW WHITE III	ZAK IRVIN	KENNY WOOTEN	1-1
GRAND RAPIDS	Nov 18	KADEEM ALLEN	ANDREW WHITE III	ZAK IRVIN	IGNAS BRAZDEIKIS	KENNY WOOTEN	0-1
GRAND RAPIDS	Nov 20	KADEEM ALLEN	ANDREW WHITE III	ZAK IRVIN	IGNAS BRAZDEIKIS	KENNY WOOTEN	0-2
WISCONSIN	Nov 22	KADEEM ALLEN	LAMAR PETERS	ANDREW WHITE III	IGNAS BRAZDEIKIS	IVAN RABB	0-1
@ Maine	Nov 23	KADEEM ALLEN	LAMAR PETERS	ANDREW WHITE III	ZAK IRVIN	IVAN RABB	0-1
FORT WAYNE	Nov 26	KADEEM ALLEN	TYLER HALL	ANDREW WHITE III	IGNAS BRAZDEIKIS	IVAN RABB	1-0
@ Delaware	Nov 29	KADEEM ALLEN	TYLER HALL	ANDREW WHITE III	ZAK IRVIN	IVAN RABB	0-1
SANTA CRUZ	Dec 4	KADEEM ALLEN	ANDREW WHITE III	IGNAS BRAZDEIKIS	KENNY WOOTEN	IVAN RABB	1-0
@ Erie	Dec 7	KADEEM ALLEN	TYLER HALL	ANDREW WHITE III	KENNY WOOTEN	IVAN RABB	1-0
@ Long Island	Dec 11	KADEEM ALLEN	TYLER HALL	ANDREW WHITE III	ZAK IRVIN	IVAN RABB	0-2
@ Greensboro	Dec 14	LAMAR PETERS	ANDREW WHITE III	ZAK IRVIN	KENNY WOOTEN	IVAN RABB	1-0
@ Canton	Dec 17	KADEEM ALLEN	ANDREW WHITE III	ZAK IRVIN	IGNAS BRAZDEIKIS	IVAN RABB	0-1
@ Greensboro	Dec 20	KADEEM ALLEN	ANDREW WHITE III	IGNAS BRAZDEIKIS	KENNY WOOTEN	IVAN RABB	2-0

2019 -20 WESTCHESTER K	NICKS LAST FOUR BOX SCORES
NBA G LEAGUE OFFICIAL SCORER'S REPORT	NBA G LEAGUE OFFICIAL SCORER'S REPORT
Final BO) Friday, December 20, 2019 Mandalay Bay Events Center, Las Vegas, NV Officials: #9 Kelly Broomfield, #73 Pat O'Connell, #51 Bharat Ramnanan	Tuesday, December 17, 2019 Canton Memorial Civic Center, Canton, OH Officials: #56 John Conley, #71 Ryan Sassano, #61 Julian Scott
Game Duration: 1:5: Attendance: Not Yet Counter VISITOR: Westchester Knicks (6-9)	Game Duration: 1:57
POS MIN FG FGA 3P 3PA FT FTA OR DR TOT A PF ST TO BS +/- PTS 3 Andrew White III F 28:31 6 11 3 6 0 1 0 6 6 3 3 2 1 1 11 15	POS MIN FG FGA 3P 3PA FT FTA OR DR TOT A PF ST TO BS +/- PTS 3 Andrew White III F 27:52 3 11 1 6 0 0 0 1 1 3 3 2 1 0 -14 7
17 Ignas Brazdelikis F 28:27 6 15 0 6 3 3 2 4 6 5 1 0 1 0 10 19 25 Ivan Rabb C 24:08 7 14 2 3 1 2 6 9 15 3 1 0 0 1 7 18 18 18 18 18 19 19 19	17 Ignas Brazdeikis F 31:09 8 17 3 7 1 1 1 5 6 3 5 1 5 1 -17 21 25 Ivan Rabb C 27:31 2 6 0 2 1 1 1 7 8 1 2 1 0 1 -3 6 7 Zak Irvin G 26:14 6 8 0 1 0 0 2 6 8 3 0 0 3 0 -7 12 0 Kadeem Allen G 19:04 2 8 0 2 1 1 2 1 3 5 4 1 1 0 -3 6
7 Zak Irvin 24:09 4 5 0 0 0 0 0 5 5 1 2 0 2 0 23 8 9 Lamar Peters 24:35 8 12 7 9 0 0 0 4 4 6 5 1 4 0 28 23	1 Kenny Wooten 20:12 3 3 0 0 1 2 1 5 6 0 3 0 1 6 -14 8 9 Lamar Peters 25:08 2 10 1 6 1 2 0 1 1 5 0 1 7 0 -6 7
21.JJ Moore 21:52 3 7 1 3 0 0 0 5 5 2 2 0 0 0 25 7 6 Tyler Hall 18:35 4 8 2 4 0 0 0 1 1 1 0 1 0 1 22 10 23 Tim Bond 14:03 2 4 0 1 0 1 1 2 3 3 4 0 2 0 0 4	6 Tyler Hall 18:36 3 4 3 4 0 0 0 2 2 0 2 0 0 1 -3 9 13 V.J. King 04:53 1 2 0 1 0 1 0 2 2 0 0 0 0 5 2
13 V.J. King 05:45 0 2 0 2 0 0 0 3 3 0 1 0 0 0 3 0 14 Amir Hinton 04:07 2 2 0 0 0 0 0 0 0 0 1 1 0 0 4	21 JJ Moore 14:57 2 5 0 1 1 2 1 4 5 0 1 1 1 1 0 5 23 Tim Bond 15:56 2 4 0 1 1 2 0 3 3 1 2 0 3 0 1 5 14 Amir Hinton 08:28 0 1 0 1 1 1 0 0 0 1 1 1 1 0 0 2
34 Josh Cunningham 04:07 2 3 0 0 1 1 0 1 1 0 0 0 0 0 5 5 24:00 46 93 16 37 6 9 11 46 57 30 24 8 13 6 29 120 45:00 46 93 46:00 66:7% TM REB: 6 TOTTO: 13 (12 PTS)	34 Josh Cunningham DNP - Coach's decision 240:00 34 79 8 32 8 13 8 37 45 22 23 8 23 10 -14 90 43% 25% 61.5% TM REB: 4 TOT TO: 23 (18 PTS)
HOME: GREENSBORO SWARM (4-12) POS MIN FG FGA 3P 3PA FT FTA OR DR TOT A PF ST TO BS +/- PTS	HOME: CANTON CHARGE (10-5) POS MIN FG FGA 3P 3PA FT FTA OR DR TOT A PF ST TO BS 4/- PTS
Z Kobi Simmons F 26:04 1 8 0 1 2 3 3 3 4 3 0 -12 6 5 Jalen McDaniels F 29:59 6 14 1 2 1 5 1 9 10 0 4 4 3 1 -22 14	6 Levi Randolph F 34:46 5 11 1 3 2 3 0 4 4 1 1 2 1 0 4 14 32 Dean Wade F 29:54 5 8 2 3 1 2 3 7 10 2 4 1 0 1 19 14
54 Thomas Welsh C 24:56 5 9 3 5 0 0 4 8 12 1 0 0 1 3 -12 13 10 Caleb Martin G 30:31 6 17 1 6 3 4 1 1 2 2 1 0 1 0 1 0 -18 13 13 Joe Chealey G 25:09 1 6 0 2 1 2 1 2 3 4 1 1 2 0 -15 4	5 Marques Bolden C 21:13 3 8 0 0 3 4 6 5 11 1 0 1 0 0 -6 11 55 J.P. Macura G 24:43 5 13 2 6 1 3 2 5 7 1 4 3 0 0 7 14 14 Malik Newman G 35:13 8 20 2 8 0 0 0 3 3 3 3 0 1 2 0 16 18
33:45 6 14 2 7 3 3 0 4 4 1 3 0 0 0 -20 20 9 Max Montana 09:18 0 0 0 0 0 0 0 1 1 0 2 0 0 0 -14 0 6 Tyler Nelson 17:43 0 2 0 1 1 1 0 0 0 0 0 1 1 0 -12 2	15 Sir'Dominic Pointer 28:35 4 10 1 3 1 1 1 6 7 3 4 2 1 2 14 11 10 Sheldon Mac 29:18 2 12 1 4 6 8 1 4 5 2 0 3 2 0 17 16
18 Joel Berry II 11:28 2 6 0 3 0 0 0 0 0 2 1 2 1 0 -7 4 22 John Dawson 07:12 1 3 0 1 0 0 0 2 2 0 1 0 1 0 -4 2	21 Tyler Cook 16:40 0 2 0 0 0 0 2 4 6 1 1 0 2 0 8 0 4 Alex Robinson 12:47 1 5 1 2 1 1 0 0 0 1 3 2 1 0 -2 4 12 Muhammad-Ali Abdur-Rahkman 06:51 1 2 0 0 0 0 0 1 1 0 0 1 2 0 -7 2
7 Demajeo Wiggins 04:58 0 1 0 0 0 0 2 1 3 0 0 0 0 0 -1 0 8 Donte Ingram 14:04 3 7 2 5 0 0 0 2 2 0 2 1 0 0 6 8 2 1 Tal Odiase 04:53 0 0 0 0 0 1 0 1 1 0 2 0 0 0 -2 0	25 Alan Herndon DNP - Coach's decision 20 Alex Stein DNP - Coach's decision
1 Josh Perkins DNP - Coach's decision 240:00 31 87 9 33 11 19 9 34 43 14 20 9 13 4 -29 91	240:00 34 91 10 29 15 22 15 39 54 15 17 16 11 3 14 104 37.4% 34.5% 68.2% TM REB: 11 TOT TO: 14 (8 PTS)
35.6% 27.3% 57.9% TM REB: 8 TOT TO: 13 (10 PTS) SCORE BY PERIOD 1 2 3 4 FINAL Knicks 26 27 38 29 120 SWARM 20 23 23 25 91	SCORE BY PERIOD 1 2 3 4 FINAL Knicks 23 26 21 20 90 CHARGE 29 19 25 31 104 Inactive: Knicks -
Inactive: Knicks - Inactive: Swarm - Points in the Paint: Knicks 52 (26/43), SWARM 32 (16/38) Biggest Lead: Knicks 32, SWARM 6 2nd Chance Points: Knicks 12 (4/12), SWARM 12 (5/11) Lead Changes: 2 Fast Break Points: Knicks 11 (4/12), SWARM 31 (19) Times Tied: 1 Times Tied: 19 (19) Times Tied: 1 Times Tied: 19 (19) Times Tied: 1	linicitive: Charge - Polits in the Paint: Knicks 42 (21/35), CHARGE 40 (20/50) Biggest Lead: Knicks 5, CHARGE 19 2nd Chance Points: Knicks 7 (2/6), CHARGE 12 (9/17) Lead Changes: 12 Fast Breack Points: Knicks 18 (9/12), CHARGE 17 (5/11) Times Tied: 1 Technical fouls - Individual Knick (9): NONE
Copyright (c) 2019-2020 MBA Properties, INC. All Rights Reserved	
NBA G LEAGUE OFFICIAL SCORER'S REPORT FINAL BOX	NBA G LEAGUE OFFICIAL SCORER'S REPORT FINAL BOX
NBA G LEAGUE OFFICIAL SCORER'S REPORT FINAL BOX Officials: #19 Phenizee Ransom, #67 Ashley Gilpin, #28 Nate Anderson Game Duration: 2:05	Wednesday, December 11, 2019 NYCB LIVE's Nassau Coliseum, Uniondale, NY Officials: #13 Dannica Mosher, #80 Jamahl Ralls, #61 Julian Scott
NBA G LEAGUE Saturday, December 14, 2019 Fieldhouse at the Greensboro Collseum Complex, Greensboro, NC Officials: #19 Phenizee Ransom, #67 Ashley Gilpin, #28 Nate Anderson Game Duration: 2:05 Attendance: 921	Wednesday, December 11, 2019 NYCB LIVE's Nassau Coliseum, Uniondale, NY Officials: #13 Dannica Mosher, #80 Jamahl Ralls, #61 Julian Scott Game Duration: 2:02 Attendance: 6248 VISITOR: Westchester Knicks (4-8)
NBA G LEAGUE	Wednesday, December 11, 2019 NYCB LIVE's Nassau Coliseum, Uniondale, NY Officials: #13 Dannica Mosher, #80 Jamahl Ralls, #61 Julian Scott
NBA G LEAGUE OFFICIAL SCORER'S REPORT FINAL BOX	Section Continue
NBA G LEAGUE OFFICIAL SCORER'S REPORT FINAL BOX	Wednesday, December 11, 2019 NYCB LIVE's Nassau Coliseum, Uniondale, NY Officials: #13 Dannica Mosher, #80 Jamah Ralls, #61 Julian Scott Same Duration: 2:02 Attendance: 6248
NBA G LEAGUE Saturday, December 14, 2019 Fieldhouse at the Greensboro Coliseum Complex, Greensboro, NC Officials: #19 Phenizee Ransom, #67 Ashley Glipin, #28 Nate Anderson VISITOR: Westchester Knicks (5-8) 3 Andrew White III F 31:10 6 14 1 5 2 2 0 5 5 1 1 0 2 0 2 15 25 Nate Anderson Saturday, December 14, 2019 Fieldhouse at the Greensboro Coliseum Complex, Greensboro, NC Game Duration: 2:05 Attendance: 921 VISITOR: Westchester Knicks (5-8) MIN FG FGA 3P 3PA FT FTA OR DR TOT A PF ST TO BS 4/- PTS 25 VAN Rabb F 31:10 6 14 1 5 2 2 0 5 5 1 1 0 2 0 2 15 25 VAN Rabb F 20:49 9 9 11 1 1 0 0 0 2 5 7 0 6 0 0 2 1 19 VAN VAN RABB	September 11, 2019 NYCB LIVE's Nassau Coliseum, Uniondale, NY Officials: #13 Dannica Mosher, #80 Jamahl Ralls, #61 Julian Scott Same Duration: 2:02 Attendance: 6248
NBA G LEAGUE Saturday, December 14, 2019 Fieldhouse at the Greensboro Coliseum Complex, Greensboro, NC Officials: #19 Phenizee Ransom, #67 Ashley Gilpin, #28 Nate Anderson VISITOR: Westchester Knicks (5-8) Addrew White III F 31:10 6 14 1 5 2 2 0 5 5 1 0 2 2 1 15 9 1 1 0 2 2 1 15 9 1 1 1 1 1 1 1 1 1 1 1 1 1 1 1 1	Wednesday, December 11, 2019 NYCB LIVE's Nassar Coliseum, Uniondale, NY Officials: #13 Dannica Mosher, #80 Jamah Ralls, #61 Julian Scott
NBA G LEAGUE OFFICIAL SCORER'S REPORT	Wednesday, December 11, 2019 NYCB LIVE's Nassau Coliseum, Uniondale, NY Officials: #13 Dannica Mosher, #80 Jamahl Ralls, #61 Julian Scott
NBA G LEAGUE Saturday, December 14, 2019 Fieldhouse at the Greensboro Colliseum Complex, Greensboro, NC Officials: #19 Phenizee Ransom, #67 Ashley Gilpin, #28 Nate Anderson VISITOR: Westchester Knicks (5-8) 3 Andrew White III	Wednesday, December 11, 2019 NYCB LIVE's Nassau Coliseum, Uniondale, NY Officials: #13 Dannica Mosher, #80 Jamahl Ralls, #61 Julian Scott
NBA G LEAGUE Saturday, December 14, 2019 Fieldhouse at the Greensboro Colliseum Complex, Greensboro, NC Officials: #19 Phenizee Ransom, #67 Ashley Gilpin, #28 Nate Anderson VISITOR: Westchester Knicks (5-8) 3 Andrew White III	Wednesday, December 11, 2019 NYCB LIVE's Nassau Coliseum, Uniondale, NY Officials: #13 Dannica Mosher, #80 Jamahl Ralls, #61 Julian Scott
NBA G LEAGUE Saturday, December 14, 2019 Fieldhouse at the Greensboro Colliseum Complex, Greensboro, NC Officials: #19 Phenizee Ransom, #67 Ashley Gilpin, #28 Nate Anderson	Wednesday, December 11, 2019 NYCB LIVE's Nassau Coliseum, Uniondale, NY Officials: #13 Dannica Mosher, #80 Jamahl Ralls, #61 Julian Scott
NBA G LEAGUE Saturday, December 14, 2019 Fieldhouse at the Greensboro Colliseum Complex, Greensboro, NC Officials: #19 Phenizee Ransom, #67 Ashley Gilpin, #28 Nate Anderson	Wednesday, December 11, 2019 NYCB LIVE's Nassau Coliseum, Uniondale, NY Officials: #13 Dannica Mosher, #80 Jamahl Ralls, #61 Julian Scott Game Duration: 2:02 Attendance: 5248
NBA G LEAGUE Saturday, December 14, 2019 Fieldhouse at the Greensboro Colliseum Complex, Greensboro, NC Officials: #19 Phenizee Ransom, #67 Ashley Gilpin, #28 Nate Anderson VISITOR: Westchester Knicks (5-8) 3 Andrew White III	Wednesday, December 11, 2019 NYCB LIVE's Nassau Coliseum, Uniondale, NY Officials: #13 Dannica Mosher, #80 Jamahl Ralls, #61 Julian Scott
NBA G LEAGUE Saturday, December 14, 2019 Fieldhouse at the Greensboro Colliseum Complex, Greensboro, NC Officials: #19 Phenizee Ransom, #67 Ashley Gilpin, #28 Nate Anderson WisiTOR: Westchester Knicks (5-8) NBM	Wednesday, December 11, 2019 NYCB LIVE's Nassau Coliseum, Uniondale, NY Officials: #13 Dannica Mosher, #80 Jamah Ralls, #61 Julian Scott Game Duration: 2:02 Attendance: 6248
NBA G LEAGUE Saturday, December 14, 2019 Fieldhouse at the Greensboro Colliseum Complex, Greensboro, NC Officials: #19 Phenizee Ransom, #67 Ashley Glipin, #28 Nate Anderson	Wednesday, December 11, 2019 NYCB LIVE's Nassau Coliseum, Uniondale, NY Officials: #13 Dannica Mosher, #80 Jamah Ralls, #61 Julian Scott
NBA G LEAGUE Saturday, December 14, 2019 Fieldhouse at the Greensboro Coliseum Complex, Greensboro, NC Officials: #19 Phenizee Ransom, #67 Ashley Gilpin, #28 Nate Anderson WisiTOR: Westchester Knicks (5-8) NBMN FG FGA 3P 3PA FT FTA OR DR TOT A PF ST TO BS 4/- PTS T	Second State
NBA G LEAGUE Saturday, December 14, 2019 Fieldhouse at the Greensboro Coliseum Complex, Greensboro, NC Officials: #19 Phenizee Ransom, #67 Ashley Gilpin, #28 Nate Anderson	State Color Colo
NBA G LEAGUE Saturday, December 14, 2019 Fieldhouse at the Greensboro Colliseum Complex, Greensboro, NC Officials: #19 Phenizee Ransom, #67 Ashley Gilpin, #28 Nate Anderson	Wednesday, December 11, 2019 NYCB LIVE's Nassau Coliseum, Uniondale, NY Officials: #13 Dannica Mosher, #80 Jamahl Ralls, #61 Julian Scott
NBAG LEAGUE Saturday, December 14, 2019 Fieldhouse at the Greensboro Colliseum Complex, Greensboro, NC Officials: #19 Phenizee Ransom, #67 Ashley Gilpin, #28 Nate Anderson	Wednesday, December 11, 2019 NYCB LIVE's Nassau Coliseum, Uniondale, NY Officials: #13 Dannica Mosher, #80 Jamahl Ralls, #61 Julian Scott

Copyright (c) 2019-2020 NBA Properties, INC. All Rights Reserved



#O KADEEM ALLEN

NYK/TWO-WAY | ARIZONA | WILMINGTON, NC | 6'1 | 200 | BORN JANUARY 15, 1993

	PTS	RB	AST	FGM	3FGM	FTM	STL	BLK
SEASON	24	11	8 (3x)	9	4	4	3 (2x)	3
	vs. SCW	last vs.GRD	last vs. FWN	I vs. SCW	WIS	vs. SCW	las @ DEL	vs. WIS
	12/4/19	11/20/19	11/26/19	12/4/19	11/22/19	12/4/19	11/29/19	11/22/19
CAREER	46	12	13	16	7	9 (2x)	6	3 (3x)
	vs. LIN	vs. WCB	vs. DEL	last vs. LIN	vs. RAP	last vs. GRD	vs. ERI	last vs. WIS
	1/23/18	3/7/19	1/19/19	1/23/18	2/12/18	12/15/18	12/8/18	11/22/19

2019-20 GAME-BY-GAME STATISTICS

Opponent	Date	MIN	FGM	FGA	FG%	3PM	3PA	3P%	FTM	FTA	FT%	OR	DR	REB	AST	TO	STL	BLK	PF	PTS	+/-
LAKELAND	11/11	DNP	- R Knee S	prain																	
@ Greensboro	11/13	DNP	- R Knee S	prain																	
@ Oklahoma City	11/16	DNP	- R Knee S	prain																	
GRAND RAPIDS	11/18	29:50	6	12	50.0	1	4	25.0	1	1	100	0	4	4	8	6	1	0	4	14	13
GRAND RAPIDS	11/20	34:00	3	12	25.0	1	4	25.0	1	1	100	2	9	11	8	4	1	0	3	9	-15
WISCONSIN	11/22	32:53	7	17	41.2	4	11	36.4	2	2	100	1	1	2	4	1	0	3	3	22	0
@ Maine	11/23	28:11	2	8	25.0	1	4	25.0	1	1	100	1	1	2	2	2	0	2	0	7	-16
FORT WAYNE	11/26	19:20	3	6	50.0	1	1	100	0	0	0.0	0	4	4	8	1	3	2	1	7	22
@ Delaware	11/29	25:01	4	8	50.0	0	1	0.0	1	2	50.0	1	1	2	4	3	3	1	2	11	-11
SANTA CRUZ	12/4	31:42	9	14	64.3	1	4	25.0	4	4	100	0	6	6	5	0	1	2	1	24	15
@ Erie	12/7	27:43	4	14	28.6	0	3	0.0	1	2	50.0	1	4	5	6	4	1	1	1	10	19
@ Long Island	12/11	23:23	5	12	41.7	1	3	33.3	0	0	0.0	1	3	4	6	2	0	1	6	11	-3
@ Greensboro	12/14	NV	VT - Two-V	Nay																	
@ Canton	12/17	19:04	2	8	25.0	0	2	0.0	1	1	100	2	1	3	5	1	1	0	4	6	-3
@ Greensboro	12/20	19:40	1	5	20.0	1	3	33.3	0	0	-	0	3	3	4	2	2	1	1	3	7

2018-19: On January 14, the New York Knicks signed Allen to a Two-Way contract ... At that point, he averaged 13.7 points per game on 46.8-percent shooting and led the team in assists and steals with 5.7 and 1.6 per game, respectively ... With New York, Allen appeared in 19 games, earning one start, averaging 9.9 points, 4.0 assists and 2.7 rebounds ... In Westchester, Allen averaged 15.3 points on 44.7-percent but drained 41.1-percent of his looks from the outside ... He also averaged a team-leading 6.7 assists and 5.5 rebounds per game ... distributed the ball eight or more times on 5 separate occasions this season ... When he did, Westchester was 12-3, and included a career-high 13 assists against Delaware (1/19) ... became the second player in franchise history to record a triple-double in a 127-118 win over the Windy City Bulls (3/7) ... registered 16 points on 54.6-percent shooting, a career-high 12 rebounds and 12 assists ... His triple-double performance was just the fifth of its kind in Westchester Knicks history ... On April 3, Allen was named to the 2018-19 NBA G League All-Defensive Team for the second consecutive season ... In 39 games played he ranked top-20 in the G League in steals per game (1.5) ... His season-high stood at four steals which he registered at Long Island (12/20) ... His 5.5 rebounds per game anaked top-10 among guards who appeared in at least 39 contests ... His 1.1 offensive rebounds slotted him 12th among guards who appeared in at least 39 contests ... His 1.1 offensive rebounds slotted him 12th among guards who appeared in at least 39 contests ... His 1.1 offensive glass against Oklahoma City Blue (12/8).

2017-18: Named to the NBA G League All-Defensive Team for the 2017-18 season ... Allen was a second round (53rd overall) selection by the Boston Celtics in the 2017 NBA Draft, and played in both Maine and Boston on a Two-Way contract ... With Maine, Allen played in 34 games, and was among the league leaders in steals, averaging 2.2 steals per game ... Allen also averaged 17.7 points, 5.5 rebounds and 5.0 assists ... Allen was also named NBA G League Player of the Week for the week ending on Jan. 28 ... Named to the Midseason All-NBA G League East Team ... With the Celtics, Allen played in 18 games (1 start), averaging 1.1 points, 0.6 rebounds and 0.7 assists in 6.0 minutes per game ... Allen was the ninth Red Claws player to be named to a G League All-Defensive team, and the first since Tim Frazier and Chris Babb were both selected after the 2014-15 season.



#1 KENNY WOOTEN

AFFILIATE | OREGON | WILMINGTON, NC | 6'8 | 235 | BORN APRIL 17, 1998

	PTS	RB	AST	FGM	3FGM	FTM	STL	BLK
SEASON	18 @ GRE 12/14/19	10 vs. GRD 11/20/19	4 @ GRE 11/13/19	7 @ GRE 12/14/19		3 @ GRE 12/14/19	4 vs. GRD 11/20/19	8 vs. GRD 11/20/19
CAREER	18 @ GRE 12/14/19	10 vs. GRD 11/20/19	4 @ GRE 11/13/19	7 @ GRE 12/14/19		3 @ GRE 12/14/19	4 vs. GRD 11/20/19	8 vs. GRD 11/20/19

2019-20 GAME-BY-GAME STATISTICS

Opponent	Date	MIN	FGM	FGA	FG%	3PM	3PA	3P%	FTM	FTA	FT%	OR	DR	REB	AST	TO	STL	BLK	PF	PTS	+/-
LAKELAND	11/11	16:09	1	3	33.3	0	0	0.0	0	0	0.0	2	3	5	1	2	0	1	1	2	-9
@ Greensboro	11/13	28:02	2	7	28.6	0	0	0.0	0	1	0.0	3	3	6	4	3	1	2	4	4	9
@ Oklahoma City	11/16	22:14	2	2	100	0	0	0.0	0	0	0.0	4	1	5	1	0	0	5	5	4	4
GRAND RAPIDS	11/18	37:05	5	6	83.3	0	0	0.0	2	2	100	3	2	5	2	1	0	4	1	14	23
GRAND RAPIDS	11/20	36:23	3	6	50.0	0	0	0.0	2	5	40.0	4	6	10	2	2	4	8	4	9	-15
WISCONSIN	11/22	7:39	0	0	0.0	0	0	0.0	0	0	0.0	1	1	2	0	1	2	0	1	0	-9
@ Maine	11/23	14:27	1	2	50.0	0	0	0.0	0	1	0.0	1	4	5	1	0	1	2	2	2	6
FORT WAYNE	11/26	19:58	3	4	75.0	0	0	0.0	0	0	0.0	1	5	6	1	1	1	5	3	6	7
@ Delaware	11/29	25:03	5	6	83.3	0	1	0.0	2	2	100	2	2	4	0	0	2	5	1	14	-2
SANTA CRUZ	12/4	24:47	1	1	100	0	0	0.0	0	1	0.0	2	5	7	2	1	0	4	4	2	2
@ Erie	12/7	21:37	2	3	66.7	0	0	0.0	1	2	50.0	0	4	4	0	1	0	1	1	6	-2
@ Long Island	12/11	16:57	0	2	0.0	0	0	0.0	0	0	0.0	1	2	3	0	1	0	5	1	0	0
@ Greensboro	12/14	28:36	7	8	87.5	0	0	0.0	3	4	75.0	2	7	9	2	2	0	4	1	18	4
@ Canton	12/17	20:12	3	3	100	0	0	0.0	1	2	50.0	1	5	6	0	1	0	6	3	8	-14
@ Greensboro	12/20	22:01	1	5	20.0	0	0	-	1	1	100	2	3	5	2	0	1	2	4	4	9

BEFORE WESTCHESTER: averaged 6.3 points, 4.8 rebounds and 2.2 blocks over 24 minutes in 34 games (27 starts) as a sophomore at the University of Oregon... the Manteca, CA native finished his collegiate career with averages of 6.4 points, 4.7 rebounds and 2.4 blocks over 21.8 minutes in 70 games (37 starts) ... twice named to Pac 12 All-Defensive team, he concluded his collegiate career third in school history with 166 career blocks ... he appeared in four games for the Knicks Summer League entry, averaging 1.8 points, 3.0 rebounds and 2.50 blocks over 13.1 minutes.

SOPHOMORE (OREGON): Named to the Pac-12 all-defensive team for the second year in a row ... Ranked third in the Pac-12 and 29th nationally with 2.2 blocks per game ... Sixth on the U0 single-season list with 74 blocks ... Field goal percentage of .589 ranked sixth on the U0 single-season list ... Saw action in 34 games with 27 starts ... Led the Ducks in blocks (2.2 per game) and was second in rebounding (4.8 per game) ... Matched his career high with 7 blocks - one shy of the U0 single game NCAA record - to go with 11 points and eight rebounds in the NCAA Second Round win against UC Irvine ... Led Oregon with four blocks and six boards in the NCAA fournament game versus Wisconsin ... Helped lead Oregon's defensive effort in the Pac-12 Tournament with four blocks against both Arizona State in the semifinal and versus Washington in the title game ... Scored 16 points with nine rebounds on Feb. 23 at UCLA ... Tied his career high with seven blocks against both Arizona, his first game since Dec. 21, to record seven rebounds, five points and two blocks ... Suffered a fractured jaw late in the game at Baylor and missed the next four games ... Had four blocks at Baylor ... Led Oregon with seven rebounds versus Florida A&M ... Earned a career-high 20 points versus Omaha ... Registered eight points, six rebounds, and four blocks versus Green Bay ... Netted 12 points and had six rebounds against Syracuse ... Second-highest on team with nine rebounds versus Eastern Washington.

FRESHMAN (OREGON): Pac-12 All-Defensive Team selection ... One of two freshmen to appear in every game ... Led the Pac-12 and ranked 15th nationally with 2.6 blocks per game ... His 92 total blocks was tied for ninth most in the NCAA ... The 92 blocks also ranked third on the UO single-season and the Pac-12 freshman season lists ... The 92 blocks already ranks fifth on the UO career blocks list ... Team leader in blocks in 29 out of 36 games, having recorded at least one block in all but five games ... Broke the UO single-season field goal percentage record finishing the year shooting .681 percent from the floor ... Finished the Pac-12 Tournament with four total blocks, none more important than two in the final seconds against Washington State and Utah to seal the wins for UO ... Scored eight points to go along with four blocks and four rebounds at Washington ... Led UO with 4 blocks in home win against Arizona State ... Netted 10 points and eight rebounds, along with 3 blocks, in home win versus Washington State ... Netted 10 points and eight rebounds, along with 3 blocks, in home win versus Washington State ... Netted 10 points and eight rebounds, along with 3 blocks, in home win versus Washington State ... Netted 10 points and had a team-high seven rebounds ... however rebounds and six leads to the year with 13 points and 10 rebounds at Fresno State while recording six blocks ... Set a Matthew Knight Arena record for field goal percentage by making 8-of-8 attempts (1.000) against Portland State ... Had 18 points, five rebounds and six lebounds versus Colorado State ... Got first career double-double against Alabama State with 19 points and 13 rebounds to go along with 5 blocks.

PERSONAL: Born Kenneth Wooten Jr. in Stockton, Calif. ... Parents are Colletta Thomas and Kenneth Wooten Sr.



FORWARD #3 ANDREW WHITE III

RETURNING (VIA TRADE) | SYRACUSE | RICHMOND, VA | 6'6 | 220 | BORN JUNE 16, 1993

	PTS	RB	AST	FGM	3FGM	FTM	STL	BLK
SEASON	39	7 (3x)	4	14	9	3	2 (5x)	1 (3x)
	@ GRE	last vs. WIS	vs. WIS	@ GRE	@ GRE	@ OKC	last @ GRE	last @ GRE
	11/13/19	11/22/19	11/22/19	11/13/19	11/13/19	11/16/19	12/20/19	12/20/19
CAREER	42	14	4 (5x)	15	9 (2x)	7 (2x)	3 (2x)	3 (2x)
	vs. CAP	@ WCB	last vs. WIS	@ WCB	@ GRE	last @ ERI	last @ CTN	last @ SLC
	1/3/19	12/23/17	11/22/19	12/23/17	11/13/19	2/13/18	1/30/19	11/27/18

2019-20 GAME-BY-GAME STATISTICS

| Date | MIN | FGM | FGA | FG% | 3PM | 3PA | 3P% | FTM | FTA
 | FT% | OR

 | DR | REB | AST
 | TO | STL | BLK | PF | PTS
 | +/- |
|-------|--|---|---|--|---|--|--|---
--
---|---
--
---|--|---
--|--|--|---
--|--|--|
| 11/11 | 28:13 | 7 | 14 | 50.0 | 3 | 7 | 42.9 | 2 | 2
 | 100 | 1

 | 6 | 7 | 1
 | 1 | 2 | 0 | 2 | 19
 | -9 |
| 11/13 | 41:16 | 14 | 18 | 77.8 | 9 | 11 | 81.8 | 2 | 2
 | 100 | 0

 | 7 | 7 | 2
 | 3 | 0 | 0 | 2 | 39
 | 7 |
| 11/16 | 40:18 | 10 | 15 | 66.7 | 7 | 9 | 77.8 | 3 | 3
 | 100 | 0

 | 1 | 1 | 2
 | 1 | 0 | 0 | 3 | 32
 | -8 |
| 11/18 | 44:04 | 5 | 10 | 50.0 | 4 | 5 | 80.0 | 1 | 1
 | 100 | 0

 | 5 | 5 | 0
 | 2 | 0 | 1 | 4 | 16
 | 9 |
| 11/20 | 38:07 | 7 | 13 | 53.8 | 1 | 3 | 33.3 | 2 | 3
 | 66.7 | 0

 | 4 | 4 | 2
 | 1 | 2 | 0 | 0 | 18
 | -17 |
| 11/22 | 23:49 | 0 | 6 | 0.0 | 0 | 3 | 0.0 | 0 | 0
 | 0.0 | 0

 | 7 | 7 | 4
 | 1 | 0 | 0 | 3 | 0
 | -15 |
| 11/23 | 30:45 | 3 | 9 | 33.3 | 0 | 2 | 0.0 | 1 | 1
 | 100 | 0

 | 5 | 5 | 4
 | 0 | 1 | 1 | 1 | 8
 | -30 |
| 11/26 | 26:21 | 7 | 13 | 53.8 | 3 | 6 | 50.0 | 0 | 1
 | 0.0 | 0

 | 3 | 3 | 3
 | 2 | 1 | 0 | 2 | 17
 | 7 |
| 11/29 | 27:06 | 3 | 10 | 30.0 | 2 | 7 | 28.6 | 1 | 1
 | 100 | 0

 | 1 | 1 | 0
 | 2 | 0 | 0 | 1 | 9
 | -20 |
| 12/4 | 25:00 | 1 | 6 | 16.6 | 1 | 3 | 33.3 | 0 | 1
 | 0.0 | 2

 | 1 | 3 | 0
 | 2 | 0 | 0 | 1 | 3
 | -11 |
| 12/7 | 32:25 | 9 | 13 | 69.2 | 2 | 5 | 40.0 | 0 | 0
 | 0.0 | 1

 | 5 | 6 | 2
 | 1 | 0 | 0 | 2 | 20
 | 12 |
| 12/11 | 30:06 | 5 | 10 | 50.0 | 3 | 6 | 50.0 | 0 | 0
 | 0.0 | 0

 | 6 | 6 | 1
 | 3 | 2 | 0 | 2 | 13
 | -12 |
| 12/14 | 31:10 | 6 | 14 | 42.9 | 1 | 5 | 20.0 | 2 | 2
 | 100 | 0

 | 5 | 5 | 1
 | 2 | 0 | 0 | 1 | 15
 | 2 |
| 12/17 | 27:52 | 3 | 11 | 27.3 | 1 | 6 | 16.7 | 0 | 0
 | 0.0 | 0

 | 1 | 1 | 3
 | 1 | 2 | 0 | 3 | 7
 | -14 |
| 12/20 | 28:31 | 6 | 11 | 54.5 | 3 | 6 | 50.0 | 0 | 1
 | 0.0 | 0

 | 6 | 6 | 3
 | 1 | 2 | 1 | 3 | 15
 | 11 |
| | 11/11
11/13
11/16
11/18
11/20
11/22
11/23
11/26
11/29
12/4
12/7
12/11
12/14
12/17 | 11/11 28:13
11/13 41:16
11/16 40:18
11/12 38:07
11/22 23:49
11/23 30:45
11/26 26:21
11/29 27:06
12/4 25:00
12/7 32:25
12/11 30:06
12/14 31:10
12/17 27:52 | 11/11 28:13 7 11/13 41:16 14 11/16 40:18 10 11/18 44:04 5 11/20 38:07 7 11/22 23:49 0 11/23 30:45 3 11/26 26:21 7 11/29 27:06 3 12/4 25:00 1 12/7 32:25 9 12/11 30:06 5 12/14 31:10 6 12/17 27:52 3 | 11/11 28:13 7 14 11/13 41:16 14 18 11/16 40:18 10 15 11/18 44:04 5 10 11/20 38:07 7 13 11/22 23:49 0 6 11/23 30:45 3 9 11/26 26:21 7 13 11/29 27:06 3 10 12/4 25:00 1 6 12/7 32:25 9 13 12/11 30:06 5 10 12/14 31:10 6 14 12/17 27:52 3 11 | 11/11 28:13 7 14 50.0 11/13 41:16 14 18 77.8 11/16 40:18 10 15 66.7 11/18 44:04 5 10 50.0 11/20 38:07 7 13 53.8 11/22 23:49 0 6 0.0 11/23 30:45 3 9 33.3 11/26 26:21 7 13 53.8 11/29 27:06 3 10 30.0 12/4 25:00 1 6 16.6 12/7 32:25 9 13 69.2 12/11 30:06 5 10 50.0 12/14 31:10 6 14 42.9 12/17 27:52 3 11 27.3 | 11/11 28:13 7 14 50.0 3 11/13 41:16 14 18 77.8 9 11/16 40:18 10 15 66.7 7 11/18 44:04 5 10 50.0 4 11/20 38:07 7 13 53.8 1 11/22 23:49 0 6 0.0 0 11/23 30:45 3 9 33.3 0 11/26 26:21 7 13 53.8 3 11/29 27:06 3 10 30.0 2 12/4 25:00 1 6 16.6 1 12/4 25:00 1 6 16.6 1 12/17 32:25 9 13 69.2 2 12/14 31:10 6 14 42.9 1 12/17 27:52 3 11 27.3 1 | 11/11 28:13 7 14 50.0 3 7 11/13 41:16 14 18 77.8 9 11 11/16 40:18 10 15 66.7 7 9 11/18 44:04 5 10 50.0 4 5 11/20 38:07 7 13 53.8 1 3 11/22 23:49 0 6 0.0 0 3 11/23 30:45 3 9 33.3 0 2 11/26 26:21 7 13 53.8 3 6 11/29 27:06 3 10 30.0 2 7 12/4 25:00 1 6 16.6 1 3 12/7 32:25 9 13 69.2 2 5 12/14 31:10 6 14 42.9 1 5 12/17 27:52 3 | 11/11 28:13 7 14 50.0 3 7 42.9 11/13 41:16 14 18 77.8 9 11 81.8 11/16 40:18 10 15 66.7 7 9 77.8 11/18 44:04 5 10 50.0 4 5 80.0 11/20 38:07 7 13 53.8 1 3 33.3 11/22 23:49 0 6 0.0 0 3 0.0 11/23 30:45 3 9 33.3 0 2 0.0 11/26 26:21 7 13 53.8 3 6 50.0 11/29 27:06 3 10 30.0 2 7 28.6 12/4 25:00 1 6 16.6 1 3 33.3 12/7 32:25 9 13 69.2 2 5 40.0 | 11/11 28:13 7 14 50.0 3 7 42.9 2 11/13 41:16 14 18 77.8 9 11 81.8 2 11/16 40:18 10 15 66.7 7 9 77.8 3 11/18 44:04 5 10 50.0 4 5 80.0 1 11/20 38:07 7 13 53.8 1 3 33.3 2 11/22 23:49 0 6 0.0 0 3 0.0 0 11/23 30:45 3 9 33.3 0 2 0.0 1 11/26 26:21 7 13 53.8 3 6 50.0 0 11/29 27:06 3 10 30.0 2 7 28.6 1 12/4 25:00 1 6 16.6 1 3 33.3 0 <td>11/11 28:13 7 14 50.0 3 7 42.9 2 2 11/13 41:16 14 18 77.8 9 11 81.8 2 2 11/16 40:18 10 15 66.7 7 9 77.8 3 3 11/18 44:04 5 10 50.0 4 5 80.0 1 1 11/20 38:07 7 13 53.8 1 3 33.3 2 3 11/22 23:49 0 6 0.0 0 3 0.0 0 0 11/23 30:45 3 9 33.3 0 2 0.0 1 1 11/26 26:21 7 13 53.8 3 6 50.0 0 1 11/29 27:06 3 10 30.0 2 7 28.6 1 1 12/4</td> <td>11/11 28:13 7 14 50.0 3 7 42.9 2 2 100 11/13 41:16 14 18 77.8 9 11 81.8 2 2 100 11/16 40:18 10 15 66.7 7 9 77.8 3 3 100 11/18 44:04 5 10 50.0 4 5 80.0 1 1 100 11/20 38:07 7 13 53.8 1 3 33.3 2 3 66.7 11/22 23:49 0 6 0.0 0 3 0.0 0 0 0.0 11/23 30:45 3 9 33.3 0 2 0.0 1 1 100 11/26 26:21 7 13 53.8 3 6 50.0 0 1 0.0 11/29 27:06 3 <td< td=""><td>11/11 28:13 7 14 50.0 3 7 42.9 2 2 100 1 11/13 41:16 14 18 77.8 9 11 81.8 2 2 100 0 11/16 40:18 10 15 66.7 7 9 77.8 3 3 100 0 11/18 44:04 5 10 50.0 4 5 80.0 1 1 100 0 11/120 38:07 7 13 53.8 1 3 33.3 2 3 66.7 0 11/122 23:49 0 6 0.0 0 3 0.0 0 0 0 0 0 0 0 1 1100 <t< td=""><td>11/11 28:13 7 14 50.0 3 7 42.9 2 2 100
 1 6 11/13 41:16 14 18 77.8 9 11 81.8 2 2 100 0 7 11/16 40:18 10 15 66.7 7 9 77.8 3 3 100 0 1 11/18 44:04 5 10 50.0 4 5 80.0 1 1 100 0 5 11/20 38:07 7 13 53.8 1 3 33.3 2 3 66.7 0 4 11/22 23:49 0 6 0.0 0 3 0.0 0 0 0 7 11/26 26:21 7 13 53.8 3 6 50.0 0 1 0.0 0 3 11/26 26:21 7 <</td><td>11/11 28:13 7 14 50.0 3 7 42.9 2 2 100 1 6 7 11/13 41:16 14 18 77.8 9 11 81.8 2 2 100 0 7 7 11/16 40:18 10 15 66.7 7 9 77.8 3 3 100 0 1 1 11/18 44:04 5 10 50.0 4 5 80.0 1 1 100 0 5 5 11/20 38:07 7 13 53.8 1 3 33.3 2 3 66.7 0 4 4 11/22 23:49 0 6 0.0 0 3 0.0 0 0.0 0 7 7 11/26 26:21 7 13 53.8 3 6 50.0 0 1 0.0 0<!--</td--><td>11/11 28:13 7 14 50.0 3 7 42.9 2 2 100 1 6 7 1 11/13 41:16 14 18 77.8 9 11 81.8 2 2 100 0 7 7 2 11/16 40:18 10 15 66.7 7 9 77.8 3 3 100 0 1 1 2 11/18 44:04 5 10 50.0 4 5 80.0 1 1 100 0 5 5 0 11/20 38:07 7 13 53.8 1 3 33.3 2 3 66.7 0 4 4 2 11/22 23:49 0 6 0.0 0 3 0.0 0 0.0 0 7 7 4 11/26 26:21 7 13 53.8 3</td><td>11/11 28:13 7 14 50.0 3 7 42.9 2 2 100 1 6 7 1 1 11/13 41:16 14 18 77.8 9 11 81.8 2 2 100 0 7 7 2 3 11/16 40:18 10 15 66.7 7 9 77.8 3 3 100 0 1 1 2 1 11/18 44:04 5 10 50.0 4 5 80.0 1 1 100 0 5 5 0 2 11/20 38:07 7 13 53.8 1 3 33.3 2 3 66.7 0 4 4 2 1 11/22 23:49 0 6 0.0 0 3 0.0 0 0.0 0 7 7 4 1 1</td><td>11/11 28:13 7 14 50.0 3 7 42.9 2 2 100 1 6 7 1 1 2 11/13 41:16 14 18 77.8 9 11 81.8 2 2 100 0 7 7 2 3 0 11/16 40:18 10 15 66.7 7 9 77.8 3 3 100 0 1 1 2 1 0 11/18 44:04 5 10 50.0 4 5 80.0 1 1 100 0 5 5 0 2 0 11/20 38:07 7 13 53.8 1 3 33.3 2 3 66.7 0 4 4 2 1 2 11/22 23:49 0 6 0.0 0 3 0.0 0 0 0 7<!--</td--><td>11/11 28:13 7 14 50.0 3 7 42.9 2 2 100 1 6 7 1 1 2 0 11/13 41:16 14 18 77.8 9 11 81.8 2 2 100 0 7 7 2 3 0 0 11/16 40:18 10 15 66.7 7 9 77.8 3 3 100 0 1 1 2 1 0 0 11/18 44:04 5 10 50.0 4 5 80.0 1 1 100 0 5 5 0 2 0 1 11/20 38:07 7 13 53.8 1 3 33.3 2 3 66.7 0 4 4 2 1 2 0 11/22 23:49 0 6 0.0 0 3</td></td></td></t<></td></td<><td>11/11 28:13 7 14 50.0 3 7 42.9 2 2 100 1 6 7 1 1 2 0 2 11/13 41:16 14 18 77.8 9 11 81.8 2 2 100 0 7 7 2 3 0 0 2 11/16 40:18 10 15 66.7 7 9 77.8 3 3 100 0 1 1 2 1 0 0 3 11/18 44:04 5 10 50.0 4 5 80.0 1 1 100 0 5 5 0 2 0 1 4 4 2 1 2 0 0 0 1 1 100 0 5 5 0 2 0 0 1 1 100 0 5 5 4</td><td>11/11 28:13 7 14 50.0 3 7 42.9 2 2 100 1 6 7 1 1 2 0 2 19 11/13 41:16 14 18 77.8 9 11 81.8 2 2 100 0 7 7 2 3 0 0 2 39 11/16 40:18 10 15 66.7 7 9 77.8 3 3 100 0 1 1 2 1 0 0 3 32 11/18 44:04 5 10 50.0 4 5 80.0 1 1 100 0 5 5 0 2 0 1 4 16 11/20 38:07 7 13 53.8 1 3 33.3 2 3 66.7 0 4 4 2 1 0 0</td></td> | 11/11 28:13 7 14 50.0 3 7 42.9 2 2 11/13 41:16 14 18 77.8 9 11 81.8 2 2 11/16 40:18 10 15 66.7 7 9 77.8 3 3 11/18 44:04 5 10 50.0 4 5 80.0 1 1 11/20 38:07 7 13 53.8 1 3 33.3 2 3 11/22 23:49 0 6 0.0 0 3 0.0 0 0 11/23 30:45 3 9 33.3 0 2 0.0 1 1 11/26 26:21 7 13 53.8 3 6 50.0 0 1 11/29 27:06 3 10 30.0 2 7 28.6 1 1 12/4 | 11/11 28:13 7 14 50.0 3 7 42.9 2 2 100 11/13 41:16 14 18 77.8 9 11 81.8 2 2 100 11/16 40:18 10 15 66.7 7 9 77.8 3 3 100
 11/18 44:04 5 10 50.0 4 5 80.0 1 1 100 11/20 38:07 7 13 53.8 1 3 33.3 2 3 66.7 11/22 23:49 0 6 0.0 0 3 0.0 0 0 0.0 11/23 30:45 3 9 33.3 0 2 0.0 1 1 100 11/26 26:21 7 13 53.8 3 6 50.0 0 1 0.0 11/29 27:06 3 <td< td=""><td>11/11 28:13 7 14 50.0 3 7 42.9 2 2 100 1 11/13 41:16 14 18 77.8 9 11 81.8 2 2 100 0 11/16 40:18 10 15 66.7 7 9 77.8 3 3 100 0 11/18 44:04 5 10 50.0 4 5 80.0 1 1 100 0 11/120 38:07 7 13 53.8 1 3 33.3 2 3 66.7 0 11/122 23:49 0 6 0.0 0 3 0.0 0 0 0 0 0 0 0 1 1100 <t< td=""><td>11/11 28:13 7 14 50.0 3 7 42.9 2 2 100 1 6 11/13 41:16 14 18 77.8 9 11 81.8 2 2 100 0 7 11/16 40:18 10 15 66.7 7 9 77.8 3 3 100 0 1 11/18 44:04 5 10 50.0 4 5 80.0 1 1 100 0 5 11/20 38:07 7 13 53.8 1 3 33.3 2 3 66.7 0 4 11/22 23:49 0 6 0.0 0 3 0.0 0 0 0 7 11/26 26:21 7 13 53.8 3 6 50.0 0 1 0.0 0 3 11/26 26:21 7 <</td><td>11/11 28:13 7 14 50.0 3 7 42.9 2 2 100 1 6 7 11/13 41:16 14 18 77.8 9 11 81.8 2 2 100 0 7 7 11/16 40:18 10 15 66.7 7 9 77.8 3 3 100 0 1 1 11/18 44:04 5 10 50.0 4 5 80.0 1 1 100 0 5 5 11/20 38:07 7 13 53.8 1 3 33.3 2 3 66.7 0 4 4 11/22 23:49 0 6 0.0 0 3 0.0 0 0.0 0 7 7 11/26 26:21 7 13 53.8 3 6 50.0 0 1 0.0 0<!--</td--><td>11/11 28:13 7 14 50.0 3 7 42.9 2 2 100 1 6 7 1 11/13 41:16 14 18 77.8 9 11 81.8 2 2 100 0 7 7 2 11/16 40:18 10 15 66.7 7 9 77.8 3 3 100 0 1 1 2 11/18 44:04 5 10 50.0 4 5 80.0 1 1 100 0 5 5 0 11/20 38:07 7 13 53.8 1 3 33.3 2 3 66.7 0 4 4 2 11/22 23:49 0 6 0.0 0 3 0.0 0 0.0 0 7 7 4 11/26 26:21 7 13 53.8 3</td><td>11/11 28:13 7 14 50.0 3 7 42.9 2 2 100 1 6 7 1 1 11/13 41:16 14 18 77.8 9 11 81.8 2 2 100 0 7 7 2 3 11/16 40:18 10 15 66.7 7 9 77.8 3 3 100 0 1 1 2 1 11/18 44:04 5 10 50.0 4 5 80.0 1 1 100 0 5 5 0 2 11/20 38:07 7 13 53.8 1 3 33.3 2 3 66.7 0 4 4 2 1 11/22 23:49 0 6 0.0 0 3 0.0 0 0.0 0 7 7 4 1 1</td><td>11/11 28:13 7 14 50.0 3 7 42.9 2 2 100 1 6 7 1 1 2 11/13 41:16 14 18 77.8 9 11 81.8 2 2 100 0 7 7 2 3 0 11/16 40:18 10 15 66.7 7 9 77.8 3 3 100 0 1 1 2 1 0 11/18 44:04 5 10 50.0 4 5 80.0 1 1 100 0 5 5 0 2 0 11/20 38:07 7 13 53.8 1 3 33.3 2 3 66.7 0 4 4 2 1 2 11/22 23:49 0 6 0.0 0 3 0.0 0 0 0 7<!--</td--><td>11/11 28:13 7 14 50.0 3 7 42.9 2 2 100 1 6 7 1 1 2 0 11/13 41:16 14 18 77.8 9 11 81.8 2 2 100 0 7 7 2 3 0 0 11/16 40:18 10 15 66.7 7 9 77.8 3 3 100 0 1 1 2 1 0 0 11/18 44:04 5 10 50.0 4 5 80.0 1 1 100 0 5 5 0 2 0 1 11/20 38:07 7 13 53.8 1 3 33.3 2 3 66.7 0 4 4 2 1 2 0 11/22 23:49 0 6 0.0 0 3</td></td></td></t<></td></td<> <td>11/11 28:13 7 14 50.0 3 7 42.9 2 2 100 1 6 7 1 1 2 0 2 11/13 41:16 14 18 77.8 9 11 81.8 2 2 100 0 7 7 2 3 0 0 2 11/16 40:18 10 15 66.7 7 9 77.8 3 3 100 0 1 1 2 1 0 0 3 11/18 44:04 5 10 50.0 4 5 80.0 1 1 100 0 5 5 0 2 0 1 4 4 2 1 2 0 0 0 1 1 100 0 5 5 0 2 0 0 1 1 100 0 5 5 4</td> <td>11/11 28:13 7 14 50.0 3 7 42.9 2 2 100 1 6 7 1 1 2 0 2 19 11/13 41:16 14 18 77.8 9 11 81.8 2 2 100 0 7 7 2 3 0 0 2 39 11/16 40:18 10 15 66.7 7 9 77.8 3 3 100 0 1 1 2 1
0 0 3 32 11/18 44:04 5 10 50.0 4 5 80.0 1 1 100 0 5 5 0 2 0 1 4 16 11/20 38:07 7 13 53.8 1 3 33.3 2 3 66.7 0 4 4 2 1 0 0</td> | 11/11 28:13 7 14 50.0 3 7 42.9 2 2 100 1 11/13 41:16 14 18 77.8 9 11 81.8 2 2 100 0 11/16 40:18 10 15 66.7 7 9 77.8 3 3 100 0 11/18 44:04 5 10 50.0 4 5 80.0 1 1 100 0 11/120 38:07 7 13 53.8 1 3 33.3 2 3 66.7 0 11/122 23:49 0 6 0.0 0 3 0.0 0 0 0 0 0 0 0 1 1100 0 0 0 0 0 0 0 0 0 0 0 0 0 0 0 0 0 0 0 <t< td=""><td>11/11 28:13 7 14 50.0 3 7 42.9 2 2 100 1 6 11/13 41:16 14 18 77.8 9 11 81.8 2 2 100 0 7 11/16 40:18 10 15 66.7 7 9 77.8 3 3 100 0 1 11/18 44:04 5 10 50.0 4 5 80.0 1 1 100 0 5 11/20 38:07 7 13 53.8 1 3 33.3 2 3 66.7 0 4 11/22 23:49 0 6 0.0 0 3 0.0 0 0 0 7 11/26 26:21 7 13 53.8 3 6 50.0 0 1 0.0 0 3 11/26 26:21 7 <</td><td>11/11 28:13 7 14 50.0 3 7 42.9 2 2 100 1 6 7 11/13 41:16 14 18 77.8 9 11 81.8 2 2 100 0 7 7 11/16 40:18 10 15 66.7 7 9 77.8 3 3 100 0 1 1 11/18 44:04 5 10 50.0 4 5 80.0 1 1 100 0 5 5 11/20 38:07 7 13 53.8 1 3 33.3 2 3 66.7 0 4 4 11/22 23:49 0 6 0.0 0 3 0.0 0 0.0 0 7 7 11/26 26:21 7 13 53.8 3 6 50.0 0 1 0.0 0<!--</td--><td>11/11 28:13 7 14 50.0 3 7 42.9 2 2 100 1 6 7 1 11/13 41:16 14 18 77.8 9 11 81.8 2 2 100 0 7 7 2 11/16 40:18 10 15 66.7 7 9 77.8 3 3 100 0 1 1 2 11/18 44:04 5 10 50.0 4 5 80.0 1 1 100 0 5 5 0 11/20 38:07 7 13 53.8 1 3 33.3 2 3 66.7 0 4 4 2 11/22 23:49 0 6 0.0 0 3 0.0 0 0.0 0 7 7 4 11/26 26:21 7 13 53.8 3</td><td>11/11 28:13 7 14 50.0 3 7 42.9 2 2 100 1 6 7 1 1 11/13 41:16 14 18 77.8 9 11 81.8 2 2 100 0 7 7 2 3 11/16 40:18 10 15 66.7 7 9 77.8 3 3 100 0 1 1 2 1 11/18 44:04 5 10 50.0 4 5 80.0 1 1 100 0 5 5 0 2 11/20 38:07 7 13 53.8 1 3 33.3 2 3 66.7 0 4 4 2 1 11/22 23:49 0 6 0.0 0 3 0.0 0 0.0 0 7 7 4 1 1</td><td>11/11 28:13 7 14 50.0 3 7 42.9 2 2 100 1 6 7 1 1 2 11/13 41:16 14 18 77.8 9 11 81.8 2 2 100 0 7 7 2 3 0 11/16 40:18 10 15 66.7 7 9 77.8 3 3 100 0 1 1 2 1 0 11/18 44:04 5 10 50.0 4 5 80.0 1 1 100 0 5 5 0 2 0 11/20 38:07 7 13 53.8 1 3 33.3 2 3 66.7 0 4 4 2 1 2 11/22 23:49 0 6 0.0 0 3 0.0 0 0 0 7<!--</td--><td>11/11 28:13 7 14 50.0 3 7 42.9 2 2 100 1 6 7 1 1 2 0 11/13 41:16 14 18 77.8 9 11 81.8 2 2 100 0 7 7 2 3 0 0 11/16 40:18 10 15 66.7 7 9 77.8 3 3 100 0 1 1 2 1 0 0 11/18 44:04 5 10 50.0 4 5 80.0 1 1 100 0 5 5 0 2 0 1 11/20 38:07 7 13 53.8 1 3 33.3 2 3 66.7 0 4 4 2 1 2 0 11/22 23:49 0 6 0.0 0 3</td></td></td></t<> | 11/11 28:13 7 14 50.0 3 7 42.9 2 2 100 1 6 11/13 41:16 14 18 77.8 9 11 81.8 2 2 100 0 7 11/16 40:18 10 15 66.7 7 9 77.8 3 3 100 0 1 11/18 44:04 5 10 50.0 4 5 80.0 1 1 100 0 5 11/20 38:07 7 13 53.8 1 3 33.3 2 3 66.7 0 4 11/22 23:49 0 6 0.0 0 3 0.0 0 0 0 7 11/26 26:21 7 13 53.8 3 6 50.0 0 1 0.0 0 3 11/26 26:21 7 < | 11/11 28:13 7 14 50.0 3 7 42.9 2 2 100 1 6 7 11/13 41:16 14 18 77.8 9 11 81.8 2 2 100 0 7 7 11/16 40:18 10 15 66.7 7 9 77.8 3 3 100 0 1 1 11/18 44:04 5 10 50.0 4 5 80.0 1 1 100 0 5 5 11/20 38:07 7 13 53.8 1 3 33.3 2 3 66.7 0 4 4 11/22 23:49 0 6 0.0 0 3
0.0 0 0.0 0 7 7 11/26 26:21 7 13 53.8 3 6 50.0 0 1 0.0 0 </td <td>11/11 28:13 7 14 50.0 3 7 42.9 2 2 100 1 6 7 1 11/13 41:16 14 18 77.8 9 11 81.8 2 2 100 0 7 7 2 11/16 40:18 10 15 66.7 7 9 77.8 3 3 100 0 1 1 2 11/18 44:04 5 10 50.0 4 5 80.0 1 1 100 0 5 5 0 11/20 38:07 7 13 53.8 1 3 33.3 2 3 66.7 0 4 4 2 11/22 23:49 0 6 0.0 0 3 0.0 0 0.0 0 7 7 4 11/26 26:21 7 13 53.8 3</td> <td>11/11 28:13 7 14 50.0 3 7 42.9 2 2 100 1 6 7 1 1 11/13 41:16 14 18 77.8 9 11 81.8 2 2 100 0 7 7 2 3 11/16 40:18 10 15 66.7 7 9 77.8 3 3 100 0 1 1 2 1 11/18 44:04 5 10 50.0 4 5 80.0 1 1 100 0 5 5 0 2 11/20 38:07 7 13 53.8 1 3 33.3 2 3 66.7 0 4 4 2 1 11/22 23:49 0 6 0.0 0 3 0.0 0 0.0 0 7 7 4 1 1</td> <td>11/11 28:13 7 14 50.0 3 7 42.9 2 2 100 1 6 7 1 1 2 11/13 41:16 14 18 77.8 9 11 81.8 2 2 100 0 7 7 2 3 0 11/16 40:18 10 15 66.7 7 9 77.8 3 3 100 0 1 1 2 1 0 11/18 44:04 5 10 50.0 4 5 80.0 1 1 100 0 5 5 0 2 0 11/20 38:07 7 13 53.8 1 3 33.3 2 3 66.7 0 4 4 2 1 2 11/22 23:49 0 6 0.0 0 3 0.0 0 0 0 7<!--</td--><td>11/11 28:13 7 14 50.0 3 7 42.9 2 2 100 1 6 7 1 1 2 0 11/13 41:16 14 18 77.8 9 11 81.8 2 2 100 0 7 7 2 3 0 0 11/16 40:18 10 15 66.7 7 9 77.8 3 3 100 0 1 1 2 1 0 0 11/18 44:04 5 10 50.0 4 5 80.0 1 1 100 0 5 5 0 2 0 1 11/20 38:07 7 13 53.8 1 3 33.3 2 3 66.7 0 4 4 2 1 2 0 11/22 23:49 0 6 0.0 0 3</td></td> | 11/11 28:13 7 14 50.0 3 7 42.9 2 2 100 1 6 7 1 11/13 41:16 14 18 77.8 9 11 81.8 2 2 100 0 7 7 2 11/16 40:18 10 15 66.7 7 9 77.8 3 3 100 0 1 1 2 11/18 44:04 5 10 50.0 4 5 80.0 1 1 100 0 5 5 0 11/20 38:07 7 13 53.8 1 3 33.3 2 3 66.7 0 4 4 2 11/22 23:49 0 6 0.0 0 3 0.0 0 0.0 0 7 7 4 11/26 26:21 7 13 53.8 3 | 11/11 28:13 7 14 50.0 3 7 42.9 2 2 100 1 6 7 1 1 11/13 41:16 14 18 77.8 9 11 81.8 2 2 100 0 7 7 2 3 11/16 40:18 10 15 66.7 7 9 77.8 3 3 100 0 1 1 2 1 11/18 44:04 5 10 50.0 4 5 80.0 1 1 100 0 5 5 0 2 11/20 38:07 7 13 53.8 1 3 33.3 2 3 66.7 0 4 4 2 1 11/22 23:49 0 6 0.0 0 3 0.0 0 0.0 0 7 7 4 1 1 | 11/11 28:13 7 14 50.0 3 7 42.9 2 2 100 1 6 7 1 1 2 11/13 41:16 14 18 77.8 9 11 81.8 2 2 100 0 7 7 2 3 0 11/16 40:18 10 15 66.7 7 9 77.8 3 3 100 0 1 1 2 1 0 11/18 44:04 5 10 50.0 4 5 80.0 1 1 100 0 5 5 0 2 0 11/20 38:07 7 13 53.8 1 3 33.3 2 3 66.7 0 4 4 2 1 2 11/22 23:49 0 6 0.0 0 3 0.0 0 0 0 7 </td <td>11/11 28:13 7 14 50.0 3 7 42.9 2 2 100 1 6 7 1 1 2 0 11/13 41:16 14 18 77.8 9 11 81.8 2 2 100 0 7 7 2 3 0 0 11/16 40:18 10 15 66.7 7 9 77.8 3 3 100 0 1 1 2 1 0 0 11/18 44:04 5 10 50.0 4 5 80.0 1 1 100 0 5 5 0 2 0 1 11/20 38:07 7 13 53.8 1 3 33.3 2 3 66.7 0 4 4 2 1 2 0 11/22 23:49 0 6 0.0 0 3</td> | 11/11 28:13 7 14 50.0 3 7 42.9 2 2 100 1 6 7 1 1 2 0 11/13 41:16 14 18 77.8 9 11 81.8 2 2 100 0 7 7 2 3 0 0 11/16 40:18 10 15 66.7 7 9 77.8 3 3 100 0 1 1 2 1 0 0 11/18 44:04 5 10 50.0 4 5 80.0 1 1 100 0 5 5 0 2 0 1 11/20 38:07 7 13 53.8 1 3 33.3 2 3 66.7 0 4 4 2 1 2 0 11/22 23:49 0 6 0.0 0 3 | 11/11 28:13 7 14 50.0 3 7 42.9 2
 2 100 1 6 7 1 1 2 0 2 11/13 41:16 14 18 77.8 9 11 81.8 2 2 100 0 7 7 2 3 0 0 2 11/16 40:18 10 15 66.7 7 9 77.8 3 3 100 0 1 1 2 1 0 0 3 11/18 44:04 5 10 50.0 4 5 80.0 1 1 100 0 5 5 0 2 0 1 4 4 2 1 2 0 0 0 1 1 100 0 5 5 0 2 0 0 1 1 100 0 5 5 4 | 11/11 28:13 7 14 50.0 3 7 42.9 2 2 100 1 6 7 1 1 2 0 2 19 11/13 41:16 14 18 77.8 9 11 81.8 2 2 100 0 7 7 2 3 0 0 2 39 11/16 40:18 10 15 66.7 7 9 77.8 3 3 100 0 1 1 2 1 0 0 3 32 11/18 44:04 5 10 50.0 4 5 80.0 1 1 100 0 5 5 0 2 0 1 4 16 11/20 38:07 7 13 53.8 1 3 33.3 2 3 66.7 0 4 4 2 1 0 0 |

2018-19: On October 26, 2018, the Red Claws announced that White would begin his second tenure with the team as a Returning Player ... On July 2, 2019, White was included in the New York Knicks' roster for 2019 NBA Summer League ... On August 29, 2019, the Westchester Knicks announced that they had acquired the returning right for White from the Maine Red Claws for the returning right to Billy Garrett Jr. and a 2019 NBA G League Draft second round pick.

2017-18: After going undrafted in the 2017 NBA draft, White played in the Summer League with the Cleveland Cavaliers ... in August 2017, he signed a partially guaranteed contract with the Boston Celtics ... However, he was released by the Celtics on October 12 ... White signed with the Celtics G-League affiliate the Maine Red Claws and scored 37 points in his debut ... On January 15, 2018, White signed a two-way contract with the Atlanta Hawks ... Throughout the rest of the season, his playing time would be split between the Hawks and their NBA G League affiliate, the Erie BayHawks ... On February 14, 2018, White made his official NBA debut, scoring 15 points in only 17 minutes off the bench for the Hawks.

PERSONAL: Andrew White III was born June 1993 in Richmond, Va. . . . He is the son of Andrew, Jr., and Sheryl White . . . His father played basketball at Morehouse College . . . His younger brother, Adrien, earned Conference USA All -Freshman honors after averaging 10.7 points per game last winter . . . Andrew also has an older sister, Andrias



GUARD #6 TYLER HALL

DRAFT | MONTANA STATE | ROCK ISLAND, IL | 6'4 | 220 | BORN MARCH 25, 1997

	PTS	RB	AST	FGM	3FGM	FTM	STL	BLK
SEASON	12	7	5	4	3 (2x)	3	1 (6x)	1 (4x)
	@ MNE	@ OKC	@ GRE	@ GRE	last @ CAN	@ MNE	last @ GRE	last @ GRE
	11/23/19	11/16/19	12/14/19	12/20/19	12/17/19	11/23/19	12/20/19	12/20/19
CAREER	12	7	5	4	3 (2x)	3	1 (6x)	1 (4x)
	@ MNE	@ OKC	@ GRE	@ GRE	last @ CAN	@ MNE	last @ GRE	last @ GRE
	11/23/19	11/16/19	12/14/19	12/20/19	12/17/19	11/23/19	12/20/19	12/20/19

2019-20 GAME-BY-GAME STATISTICS

Opponent	Date	MIN	FGM	FGA	FG%	3PM	3PA	3 P %	FTM	FTA	FT%	OR	DR	REB	AST	TO	STL	BLK	PF	PTS	+/-
LAKELAND	11/11	14:26	1	4	25.0	1	2	50.0	0	1	0.0	1	2	3	1	0	0	0	0	3	-2
@ Greensboro	11/13	10:51	0	0	0.0	0	0	0.0	0	0	0.0	1	1	2	1	1	1	0	1	0	1
@ Oklahoma City	11/16	15:59	1	4	25.0	1	3	33.3	0	0	0.0	1	6	7	0	1	0	0	1	3	5
GRAND RAPIDS	11/18	DNP -	- Coach's [Decision																	
GRAND RAPIDS	11/20	DNP -	- Coach's [Decision																	
WISCONSIN	11/22	12:08	2	4	50.0	2	3	66.7	0	0	0.0	0	3	3	0	0	1	0	1	6	18
@ Maine	11/23	17:19	3	6	50.0	3	6	50.0	3	3	100	0	1	1	1	0	0	0	1	12	16
FORT WAYNE	11/26	18:25	3	6	50.0	2	5	40.0	0	0	0.0	0	2	2	0	0	1	0	2	8	0
@ Delaware	11/29	22:19	0	5	0.0	0	3	0.0	0	0	0.0	1	1	2	2	2	1	1	1	0	-19
SANTA CRUZ	12/4	21:42	2	7	28.6	2	7	28.6	0	0	0.0	1	2	3	1	0	0	0	1	6	9
@ Erie	12/7	13:27	1	3	33.3	0	2	0.0	0	0	0.0	0	2	2	2	0	1	0	0	2	8
@ Long Island	12/11	12:56	1	2	50.0	0	0	0.0	1	1	100	1	1	2	0	0	1	0	1	4	-1
@ Greensboro	12/14	21:54	2	5	40.0	0	2	0.0	0	0	0.0	2	2	4	5	1	0	1	3	4	7
@ Canton	12/17	18:36	3	4	75.0	3	4	75.0	0	0	0.0	0	2	2	0	0	0	1	2	9	-3
@ Greensboro	12/20	18:35	4	8	50.0	2	4	50.0	0	0	-	0	1	1	1	0	1	1	0	10	22

SENIOR (MONTANA STATE): Broke the Bobcats' career scoring record during senior season . . . Became the 69th player in Division I history to cross over 2,500 points in collegiate career . . . Finished with 2,518 points which are school and conference records . . . Ended year tied for ninth in Division I history with 431 made 3-point field goals in career . . . Shot a 40 percent clip from beyond arc during four-year career . . . Set conference's all-time scoring record at Eastern Washington on Jan. 19 . . . Broke MSU scoring record in the Bobcats' victory over Washington State in Kennewick on Dec. 9 . . . First Team All-Big Sky selection . . . Finished season third in conference in points per game (20.5), fourth in free throw percentage (83.3%), first in 3-point field goals (3.6) and seventh in minutes played per game (33.5) . . . Tied for 38th in the nation in overall scoring and tied for sixth in 3-point field goals . . Career scoring mark of 20 points per game second only behind Jack Gillespie (1966-69) who averaged 20.6 per game . . . Hit program-best 849 field goals, MSU all-time best 85.9% free throw percentage, games played (126), second in career free throws (389), eighth in steals (122), 10th in assists (316) . . . His senior season he achieved third most points ever in a season (657), seventh most field goals (23.3), second most 3-point field goals (166) . . . NABC All-District Second Team selection.

JUNIOR (MONTANA STATE): Second Team All-Big Sky ... finished sixth in the league in scoring (17.5), first in free throw percentage (.907), second in three-point field goals made (3.2 per game) ... Missed Louisiana Tech game, his first DNP as a Bobcat, and much of Central Michigan game with an injury ... Cancun Challenge Mayan Division MVP ... 11 career 30-point games and 47 career 20-point games ... Had a seven-game stretch of six blocked shots earlier ... Big Sky Player of the Week Dec. 5 ... Preseason All-Big Sky and Big Sky MVP, Preseason Watch Lists for Lute Olson Preseason Player of the Year and Julius Erving Small Forward of the Year.

SOPHOMORE (MONTANA STATE): Finished the season fourth in the nation in career scoring (1,317 points) among Division I sophomores (behind Campbell's Chris Clemons, Mike Daum of South Dakota State, and Marcus Evans of Rice) and 31st among all underclassmen ... 7th in Division I with 23.1 points a game and 3.69 treys per game ... Finished 2nd in the Big Sky in five categories, including total points (739) ... Scored at least 20 points 21 times during season and 34 times in his 63 career games, and has topped 30 points eight times in 2016-17 and 10 times as a Bobcat ... His 42 points against Milwaukee was tied for 17th-most in a game this year in Division I ... Fastest Bobcat and one of five fastest Big Sky players ever to 1,000 points ... Preseason All-Big Sky.

FRESHMAN (MONTANA STATE): Capped the best freshman season at MSU in at least 50 years by earning Big Sky Freshman of the Year honors ... His 578 points was second-most among all players in their FOY season and was eighth-most in a season in MSU history ... 96 three-pointers was second-most among Division I freshmen and an MSU single-season record ... Fastest Bobcat to 100, 200, 300, 400 and 500 points ... 163 rebounds was second-most among MSU frosh all-time.

PERSONAL: Tyler Jordan Hall was born in Rock Island, Ill. ... One of two children of Laura and Henry Hall, who both played hoops at Augustana ... Grandfather Henry Hall Sr. played in the St. Louis Cardinals system ... Former teammates include Cortez Seales and Marlon Stewart of North Dakota ... Majored in liberal studies.



FORWARD #7 ZAK IRVIN

RETURNING RIGHTS | MICHIGAN | FISHERS, IN | 6-6 | 215 | BORN SEPTEMBER 5, 1994

	PTS	RB	AST	FGM	3FGM	FTM	STL	BLK
SEASON	16 vs. FWN 11/26/19	9 vs. GRD 11/18/19	6 vs. GRD 11/18/19	6 (5x) last @ CAN 12/17/19		3 @ GRE 11/13/19	4 @ GRE 11/13/19	
CAREER	25 vs. LIN 2/9/19	15 vs. SXF 1/26/19	6 (4x) last vs. GRD 11/18/19	12 vs. LIN 2/9/19	1 (4x) last vs. LIN 2/9/19	4 (3x) last vs. GRE 2/3/19	4 (3x) last @ GRE 11/13/19	1 (6x) last vs. SXF 1/26/19

2019-20 GAME-BY-GAME STATISTICS

Opponent	Date	MIN	FGM	FGA	FG%	3PM	3PA	3P%	FTM	FTA	FT%	OR	DR	REB	AST	TO	STL	BLK	PF	PTS	+/-
LAKELAND	11/11	26:24	3	6	50.0	0	1	0.0	0	0	0.0	0	4	4	3	1	2	0	1	6	2
@ Greensboro	11/13	41:52	4	9	44.4	0	0	0.0	3	4	75.0	1	6	7	5	3	4	0	2	12	7
@ Oklahoma City	11/16	33:58	3	6	50.0	0	0	0.0	1	2	50.0	3	4	7	4	1	0	0	3	8	-11
GRAND RAPIDS	11/18	41:58	2	4	50.0	0	1	0.0	1	2	50.0	2	7	9	6	2	0	0	1	6	0
GRAND RAPIDS	11/20	30:45	3	8	37.5	0	1	0.0	1	1	100	1	5	6	0	2	0	0	1	8	-14
WISCONSIN	11/22	16:28	5	9	55.6	0	1	0.0	0	0	0.0	0	3	3	4	2	1	0	2	10	0
@ Maine	11/23	31:09	6	10	60.0	0	0	0.0	0	0	0.0	1	3	4	2	0	1	0	0	12	-18
FORT WAYNE	11/26	20:03	6	6	100	0	0	0.0	2	2	100	0	2	2	3	1	0	0	0	16	17
@ Delaware	11/29	14:42	1	6	16.7	0	1	0.0	0	1	0.0	2	3	5	1	0	1	0	2	2	-20
SANTA CRUZ	12/4	23:10	5	8	62.5	0	0	0.0	0	1	0.0	0	3	3	2	2	0	0	2	10	8
@ Erie	12/7	31:17	6	7	85.7	0	1	0.0	0	1	0.0	2	4	6	1	3	1	0	0	12	24
@ Long Island	12/11	23:58	4	7	57.1	0	1	0.0	0	0	0.0	1	0	1	0	1	1	0	0	8	-3
@ Greensboro	12/14	32:45	6	12	50.0	0	1	0.0	0	0	0.0	0	6	6	1	1	1	0	3	12	-13
@ Canton	12/17	26:14	6	8	75.0	0	1	0.0	0	0	0.0	2	6	8	3	3	0	0	0	12	-7
@ Greensboro	12/20	24:09	4	5	80.0	0	0	-	0	0	-	0	5	5	1	2	0	0	2	8	23

2018-19: Started 30 of the 32 contests he appeared in averaging 11.8 points and a team-leading 8.6 rebounds . . . shot a team-best 56.7-percent from the field . . . drained 60-percent of his shots or better 13 times . . . scored in double-figures 22 times including a career-high 25-point performance against Long Island (2/9) . . . totaled eight double-double performances . . . grabbed 10-plus rebounds 14 times . . . had a career-high 15 rebounds against Sioux Falls (1/26) which included a season-high five offensive rebounds . . . sustained a lower back strain against Lakeland (2/24) exiting after 20 minutes of play . . . after being sidelined for five games, Irvin scored in double-figures for the next four contests which included the franchise's first playoff victory . . . concluded the postseason tied for third in the NBA G League with 11.0 rebounds per game.

2017-18: On January 25, 2018, he was acquired by Westchester ... debuted with a 10-point and 10-rebound double-double in a 107—93 victory against Greensboro (2/2) ... Scored a season-high 16 points against Wisconsin (3/10) ... grabbed a season-high 12 rebounds (3/4) ... registered two double-doubles ... dished a season-high four assists against Raptors (2/24) ... scored double-figures six times.

PERSONAL: Played four years at Michigan ... played in 142 career games, ranking tied for first all-time; 63rd Wolverine to play 100-plus career games ... started in 104 career games, ranking tied for 17th all-time; 23rd Wolverine to play 100-plus career games ... started in 104 career games, ranking fourth all-time; 23rd Wolverine to play 100-plus career games ... played in 4,225 minutes, ranking fourth all-time; seventh Wolverine to play 4,000 career minutes ... scored 1,610 career points, ranking 13th all-time; 50th Wolverine to surpass 1,000 career points ... ranked 3rd all-time for three-point field goals (241) ... 2K Classic Most Valuable Player (2016) ... All-Big Ten honorable mention (2016, coaches & media; 2017, media) ... 2x All-Big Ten Tournament Team (2016 & 2017) ... 2x Academic All-Big Ten (2015, '17) ... 2x Big Ten Freshman of the Week (Dec. 2, 2013 and Dec. 23, 2013) ... 2x U-M's Bill Buntin Most Valuable Player (2015, '16) ... 2x U-M's Thad Garner Leadership Award (2016, '17) ... 2x U-M's Wayman Britt Outstanding Defensive Player (2015, '17) ... U-M's Sixth Man Award (2014) ... U-M's Loy Vaught Rebounding Award (2015) ... 2x U-M's Iron Man Award (2015, '16) ... 3x U-M Academic Achievement Award (2014, '15, '17).



#9 LAMAR PETERS

AFFILIATE | MISSISSIPPI STATE | NEW ORLEANS, LA | 6'0 | 185 | BORN JUNE 19, 1998

	PTS	RB	AST	FGM	3FGM	FTM	STL	BLK
SEASON	28	8	14	10	7	4	3	1 (3x)
	@ OKC	@ GRE	@ GRE	@ OKC	@ GRE	@ GRE	vs. SCW	last @ GRE
	11/16/19	12/14/19	12/14/19	11/16/19	12/20/19	12/14/19	12/4/19	12/14/19
CAREER	28	8	14	10	7	4	3	1 (3x)
	@ OKC	@ GRE	@ GRE	@ OKC	@ GRE	@ GRE	vs. SCW	last @ GRE
	11/16/19	12/14/19	12/14/19	11/16/19	12/20/19	12/14/19	12/4/19	12/14/19

2019-20 GAME-BY-GAME STATISTICS

Opponent	Date	MIN	FGM	FGA	FG%	3PM	3PA	3P%	FTM	FTA	FT%	OR	DR	REB	AST	TO	STL	BLK	PF	PTS	+/-
LAKELAND	11/11	31:43	5	12	41.7	1	4	25.0	0	0	0.0	0	1	1	9	8	1	1	4	11	2
@ Greensboro	11/13	41:44	8	18	44.4	4	12	33.3	0	0	0.0	1	5	6	11	2	2	1	3	20	9
@ Oklahoma City	11/16	33:07	10	23	43.5	5	11	45.5	1	1	100	1	5	6	2	2	2	0	4	28	-8
GRAND RAPIDS	11/18	18:10	0	6	0.0	0	3	0.0	0	0	0.0	0	4	4	3	6	2	0	1	0	-15
GRAND RAPIDS	11/20	29:18	8	13	61.5	5	7	71.4	0	0	0.0	0	0	0	5	4	1	0	5	21	11
WISCONSIN	11/22	35:52	8	17	47.1	3	8	37.5	0	0	0.0	0	1	1	6	0	1	0	4	19	-12
@ Maine	11/23	32:12	5	14	35.7	3	9	33.3	0	0	0.0	0	2	2	3	3	1	0	3	13	-21
FORT WAYNE	11/26	23:33	5	10	50.0	4	6	66.7	0	0	0.0	2	1	3	1	1	1	0	1	14	5
@ Delaware	11/29	24:55	4	11	36.4	2	6	33.3	2	3	66.7	1	2	3	2	3	0	0	5	12	-2
SANTA CRUZ	12/4	7:51	5	14	35.7	3	11	27.3	0	1	0.0	1	1	2	6	3	3	0	2	13	-12
@ Erie	12/7	25:13	9	17	52.9	5	10	50.0	0	0	0.0	1	1	2	4	4	1	0	3	23	1
@ Long Island	12/11	34:07	8	13	61.5	6	10	60.0	2	3	66.7	0	3	3	9	5	0	0	6	25	-16
@ Greensboro	12/14	32:59	6	17	35.3	5	11	45.5	4	5	80.0	5	3	8	14	4	0	1	2	23	16
@ Canton	12/17	25:08	2	10	20.0	1	6	16.7	1	2	50.0	0	1	1	5	7	1	0	0	7	-6
@ Greensboro	12/20	24:35	8	12	66.7	7	9	77.8	0	0	-	0	4	4	6	4	1	0	5	23	28

BEFORE WESTCHESTER: He appeared in five games for the Knicks Summer League entry in Las Vegas, averaging 1.2 points and 1.8 assists over 8.9 minutes in five games.

SOPHOMORE (MISSISSIPPI STATE): Appeared in 34 games and drew 21 starts ... Fourth on the team with his 9.6 scoring average ... Led the Bulldogs with 152 assists, while his 4.5 average was fifth in the SEC. ... Was second on the team with 50 steals, while his 1.5 average was fifth in the SEC ... Scored in double-digits 14 times and totaled 20 or more points four times ... In SEC games, averaged 10.3 points ... Second on the team with 49-made 3-pointers ... Season-high 24 points came against LSU in SEC Tournament on 8-11 shooting ... Also had 20 points against Georgia and 22 at Missouri ... His fourth 20-point outing was the 22 he had against Tennessee in the SEC Tournament ... Had season-high 4 steals four times — Florida A&M, Georgia, at Vanderbilt and South Carolina ... In two SECT games, averaged 22 points and 3 assists ... Set MSU postseason record with 14 assists against Nebraska. Also had 10 at Baylor ... In four NIT games, dished out 33 assists and had just 7 turnovers to go along with his 5 steals and 8 rebounds ... Against Penn State in Madison Square Garden, had 7 points, 4 assists and 1 steal ... Finished the season with 326 points and 76 rebounds ... Needs just 353 more points to reach 1,000 for his career.

FRESHMAN (MISSISSIPPI STATE): SEC All-Freshman ... Appeared in 30 games and drew 17 starts ... His 10.7 average was the second-highest on the team and the 10th by an MSU freshman ... Named to the SEC All-Freshman team ... Led MSU with 59 made 3-pointers, the third most by a freshman in school history ... Scored in double-digits 17 times and totaled 20-plus points four times ... Made collegiate debut against Norfolk State. In 15 minutes, dished our 3 assists and grabbed 1 rebound ... Scored first-career points versus UTEP in third game of the year and finished with 13 ... Earned first start against Lehigh and scored 11 points in 31 minutes ... In SEC debut against Alabama, had 9 points and 4 assists ... First SEC start came at LSU, where he totaled 15 points and 5 assists in MSU's win ... Career-high 25 points came against Kentucky on 1-17-17 ... Made 7 of his 11 3-point attempts against Missouri on 1-25-17 ... His 7 made tied for the second most in school history in a single game, with the record being 8 set by four people (last by Winsome Frazier vs. UMKC on 11-23-04) ... Second on the team with 101 assists, the 5th most by an MSU freshman in school history ... His 34 steals were the third most ... Fouled out twice ... Against LSU and Alabama in the SEC Tournament, he had 15 points, 5 rebounds and 6 assists.

PERSONAL: Lamar Anthony Peters was born on June 19, 1998, in New Orleans. ... Major was interdisciplinary studies. ... Son of Lovely Peters.



GUARD #13 VJ KING

AFFILIATE | LOUISVILLE | AKRON, OH | 6'5 | 190 | BORN JANUARY 22, 1998

	PTS	RB	AST	FGM	3FGM	FTM	STL	BLK
SEASON	13 @ OKC 11/16/19	5 @ GRE 11/13/19	2 @ GRE 12/14/19	5 @ OKC 11/16/19	1 (4x) last @ LIN 12/11/19	2 @ GRE 12/14/19	2 @ OKC 11/16/19	
CAREER	13 @ OKC 11/16/19	5 @ GRE 11/13/19	2 @ GRE 12/14/19	5 @ OKC 11/16/19	1 (4x) last @ LIN 12/11/19	2 @ GRE 12/14/19	2 @ OKC 11/16/19	

2019-20 GAME-BY-GAME STATISTICS

Opponent	Date	MIN	FGM	FGA	FG%	3PM	3PA	3 P %	FTM	FTA	FT%	OR	DR	REB	AST	TO	STL	BLK	PF	PTS	+/-
LAKELAND	11/11	11:53	2	6	33.3	1	2	50.0	0	1	0.0	0	1	1	1	0	0	0	0	5	-3
@ Greensboro	11/13	11:29	2	5	40.0	0	2	0.0	0	0	0.0	0	5	5	1	2	0	0	2	4	-1
@ Oklahoma City	11/16	24:37	5	15	33.3	1	5	20.0	1	1	100	0	2	2	0	0	2	0	2	13	-20
GRAND RAPIDS	11/18	3:17	0	0	0.0	0	0	0.0	1	1	100	0	0	0	0	0	0	0	0	2	-2
GRAND RAPIDS	11/20	DNP -	Coach's D	ecision																	
WISCONSIN	11/22	9:21	0	3	0.0	0	1	0.0	1	1	100	0	1	1	1	0	0	0	0	2	-5
@ Maine	11/23	4:46	0	2	0.0	0	2	0.0	0	0	0.0	1	2	3	1	0	0	0	0	0	3
FORT WAYNE	11/26	7:52	1	5	20.0	0	3	0.0	0	0	0.0	0	1	1	1	0	0	0	1	2	-10
@ Delaware	11/29	9:28	1	1	100	1	1	100	0	0	0.0	0	0	0	1	1	0	0	0	3	0
SANTA CRUZ	12/4	DNP -	Coach's D	ecision																	
@ Erie	12/7	4:41	0	1	0.0	0	0	0.0	0	0	0.0	0	1	1	0	0	0	0	0	0	-5
@ Long Island	12/11	12:20	2	4	50.0	1	1	100	0	0	0.0	0	3	3	1	0	1	0	2	5	3
@ Greensboro	12/14	12:38	1	7	14.3	0	2	0.0	2	2	100	0	2	2	2	0	1	0	0	6	8
@ Canton	12/17	4:53	1	2	50.0	0	1	0.0	0	1	0.0	0	2	2	0	0	0	0	0	2	-5
@ Greensboro	12/20	05:45	0	2	0.0	0	2	0.0	0	0	-	0	3	3	0	0	0	0	1	0	3

BEFORE WESTCHESTER: Earned Virginia Gatorade Player of the Year honors and won two gold medals with USA Basketball in the 2013 FIBA Americas U16 Championship and the 2014 FIBA U17 World Championship ... He appeared in three games for the Knicks Summer League entry in Las Vegas.

JUNIOR (LOUISVILLE): Team co-captain for the Cardinals with Christen Cunningham ... Double-figure scorer in three games and a starter in five ... Honored on the 2019 All-ACC Academic Team, the third year he has earned the recognition ... Finished with six points and a career-high 10 rebounds against Notre Dame on March 3, while also dishing out two assists and no turnovers ... Gave the Cardinals a big lift off the bench in the ACC Tournament, averaging 7.5 points and 5.5 rebounds per game in two outings ... Totaled a season-high 17 points against Central Arkansas, his 24th career double-figure scoring game. Also dished out a career-tying four assists and pulled down six rebounds in the game.

SOPHOMORE (LOUISVILLE): Lone returning starter and top returning scorer from the Cardinals' 2017-18 season ... Honored on the 2018 All-ACC Academic Team, the second year he earned the recognition ... Starter at shooting guard scored in double figures in 14 games, including seven of the last 16 and nine of the last 20 ... Ranked fourth on the team in scoring with 8.6 points per game and was sixth on the team in three-point field goal percentage (.320) ... Generally received the challenge of defending the top guard or wing of the opposing team ... Dished out a career-high four assists, while knocking down a season-high seven field goals to finish with 15 points against Wake Forest ... Scored a season-high 17 points against Purdue and Memphis and tied his career-high with three assists against Memphis ... Collected a career-high three steals in the Cards' win against Indiana.

FRESHMAN (LOUISVILLE): 2017 All-ACC Academic Men's Basketball team selection ... Split the time at small forward with Deng Adel as a freshman. Made his first career start against Indiana, and started seven games ... Led the team in free throw percentage (.821 46-of-56) and three-point field goal percentage (.421, 16-of-38; among players with over 20 attempts) ... Scored a career-high 24 points against Virginia, finishing 3-of-5 from behind the arc while scoring a career-high eight field goals and connecting on 5-of-6 from the line ... In his last 13 games, King hit 47.5 percent of his field goals (19-of-40, including 5-of-11 three-pointers) ... In the five games he played 20 or more minutes, he averaged 13.3 points, 3.3 rebounds and shot 52.1 percent from the field in those games ... Missed the Virginia Tech game with a thigh bruise, but returned to the court the following game at North Carolina ... Totaled 14 points, three rebounds and a season-high three assists at Grand Canyon, scoring 12 of his points in the second half.

PERSONAL: Son of Vincent and Lo King ... Has one younger sister, Jalen ... Major was sport administration ... Enjoys playing golf occasionally, art and playing video games in his spare time.



#14 AMIR HINTON

AFFILIATE | SHAW | PHILADELPHIA, PA | 6'5 | 185 | BORN FEBRUARY 14, 1997

	PTS	RB	AST	FGM	3FGM	FTM	STL	BLK
SEASON	24	9	4	7 (2x)	3	6	4	1
	vs. LAK	@ OKC	@ DEL	last @ 0KC	@ GRE	vs. LAK	vs. SCW	@ OKC
	11/11/19	11/16/19	11/29/19	11/16/19	11/13/19	11/11/19	12/4/19	11/16/19
CAREER	24	9	4	7 (2x)	3	6	4	1
	vs. LAK	@ OKC	@ DEL	last @ 0KC	@ GRE	vs. LAK	vs. SCW	@ 0KC
	11/11/19	11/16/19	11/29/19	11/16/19	11/13/19	11/11/19	12/4/19	11/16/19

2019-20 GAME-BY-GAME STATISTICS

Opponent	Date	MIN	FGM	FGA	FG%	3PM	3PA	3P%	FTM	FTA	FT%	OR	DR	REB	AST	TO	STL	BLK	PF	PTS	+/-
LAKELAND	11/11	29:40	7	14	50.0	1	3	33.3	6	7	85.7	1	4	5	0	0	2	0	1	24	-3
@ Greensboro	11/13	34:23	6	15	40.0	3	8	37.5	1	1	100	2	1	3	3	2	1	0	3	17	5
@ Oklahoma City	11/16	32:26	7	19	36.8	0	4	0.0	1	2	50.0	0	9	9	2	1	1	1	3	16	-8
GRAND RAPIDS	11/18	17:10	2	9	22.2	0	2	0.0	0	0	0.0	1	0	1	1	2	1	0	3	4	-21
GRAND RAPIDS	11/20	15:53	1	7	14.3	0	2	0.0	1	1	100	0	1	1	3	2	2	0	2	4	8
WISCONSIN	11/22	4:38	0	1	0.0	0	0	0.0	0	0	0.0	0	1	1	0	2	0	0	1	0	-1
@ Maine	11/23	9:53	2	7	28.6	0	3	0.0	2	3	66.7	1	0	1	0	0	1	0	3	8	7
FORT WAYNE	11/26	22:36	5	12	41.7	0	3	0.0	1	1	100	2	1	3	1	3	3	0	3	12	11
@ Delaware	11/29	23:57	4	9	44.4	2	5	40.0	4	5	80.0	1	5	6	4	0	1	0	2	15	10
SANTA CRUZ	12/4	17:47	4	8	50.0	1	3	33.3	0	0	0.0	0	0	0	2	2	4	0	4	9	4
@ Erie	12/7	20:13	6	10	60.0	2	4	50.0	0	0	0.0	1	1	2	2	0	1	0	0	14	5
@ Long Island	12/11	13:51	2	10	20.0	1	4	25.0	0	0	0.0	1	0	1	0	2	1	0	0	5	-4
@ Greensboro	12/14	12:22	2	3	66.7	0	0	0.0	0	1	0.0	0	1	1	0	2	0	1	3	4	0
@ Canton	12/17	8:28	0	1	0.0	0	1	0.0	1	1	100	0	0	0	1	1	1	0	1	2	1
@ Greensboro	12/20	4:07	2	2	100	0	0	-	0	0	-	0	0	0	0	1	1	0	0	4	0

BEFORE WESTCHESTER: This summer, he played for the Knicks Summer League entry in Las Vegas, averaging 4.3 points and 1.8 rebounds over 8.1 minutes in four games.

JUNIOR (SHAW): Hinton ultimately transferred to Shaw University, in large part due to head coach Flip Murray's Philadelphia connections ... In his first season with the Bears, he averaged a NCAA Division II-leading 29.4 points per game and was named the Central Intercollegiate Athletic Association (CIAA) Player of the Year ... Considered to be a rare Division II NBA prospect, Hinton announced on March 7, 2019 that he would be forgoing his final year of eligibility to enter the 2019 NBA draft ... In his only season with Shaw Hinton scored 853 points and finished his collegiate career with 2,080 points in 81 games played (25.7 points per game).

FRESHMAN AND SOPHOMORE (LOCK HAVEN): Hinton began his collegiate career at Lock Haven, playing two seasons for the Bald Eagles after redshirting as a freshman due to academics ... He averaged 23 points per game both seasons and led the Pennsylvania State Athletic Conference (PSAC) with 2.4 steals per game as a redshirt sophomore, earning first team All-PSAC East honors and was named the PSAC East Freshman of the Year during his redshirt freshman season ... Despite his success, Hinton opted to transfer after his redshirt sophomore season ... He was the fastest player in PSAC history to reach 1,000 career points and finished his career at Lock Haven with 1,227.

PERSONAL: Born Amir J. Hinton on February 14 ... Son of Nicole Smith... Majored in Criminal Justice.




#17 IGNAS BRAZDEIKIS

ASSIGNMENT (NYK) | MICHIGAN | KAUNAS, LITHUANIA | 6'7 | 226 | BORN JANUARY 8, 1999

	PTS	RB	AST	FGM	3FGM	FTM	STL	BLK
SEASON	36	11	5	16	4	3	3	2
	vs. GRD	vs. WIS	@ GRE	vs. GRD	vs. GRD	@ GRE	vs. LAK	vs. WIS
	11/18/19	11/22/19	12/20/19	11/18/19	11/18/19	12/20/19	11/11/19	11/22/19
CAREER	36	11	5	16	4	3	3	2
	vs. GRD	vs. WIS	@ GRE	vs. GRD	vs. GRD	@ GRE	vs. LAK	vs. WIS
	11/18/19	11/22/19	12/20/19	11/18/19	11/18/19	12/20/19	11/11/19	11/22/19

2019-20 GAME-BY-GAME STATISTICS

Opponent	Date	MIN	FGM	FGA	FG%	3PM	3PA	3P%	FTM	FTA	FT%	OR	DR	REB	AST	TO	STL	BLK	PF	PTS	+/-
LAKELAND	11/11	28:30	6	13	46.2	3	5	60.0	0	1	0.0	1	1	2	2	5	3	0	4	15	1
GRAND RAPIDS	11/18	37:31	16	28	57.1	4	9	44.4	0	1	0.0	2	4	6	1	2	2	0	1	36	8
GRAND RAPIDS	11/20	35:45	4	14	28.6	1	3	33.3	2	3	66.7	1	8	9	0	3	0	0	1	13	-4
WISCONSIN	11/22	29:00	4	18	22.2	0	4	0.0	0	1	0.0	3	8	11	1	1	0	2	4	8	-11
FORT WAYNE	11/26	26:40	3	9	33.3	1	3	33.3	1	1	100	3	1	4	1	1	1	0	0	9	5
SANTA CRUZ	12/4	32:34	10	15	66.7	1	4	25.0	2	5	40.0	1	6	7	1	6	1	0	3	24	0
@ Canton	12/17	31:09	8	17	47.1	3	7	42.9	1	1	100	1	5	6	3	5	1	1	5	21	-17
@ Greensboro	12/20	28:27	6	15	40.0	0	6	0.0	3	3	100	2	4	6	5	1	0	0	1	19	10



FORWARD #21 JJ MOORE

RETURNING (VIA TRADE) | RUTGERS | BRENTWOOD, NY | 6'5 | 215 | BORN MAY 25, 1991

	PTS	RB	AST	FGM	3FGM	FTM	STL	BLK
SEASON	22	11	3	9	5	4	1 (6x)	2
	@ MNE	@ GRE	@ MNE	@ MNE	vs. WIS	@ GRE	last @ CAN	@ GRE
	11/23/19	12/14/19	11/23/19	11/23/19	11/22/19	11/13/19	12/17/19	11/13/19
CAREER	22	11	3	9	5 (2x)	6 (2x)	3	2
	@ MNE	@ GRE	@ MNE	@ MNE	last vs. WIS	last @ WIS	@ ERI	@ GRE
	11/23/19	12/14/19	11/23/17	11/23/19	11/22/19	2/10/18	2/2/18	11/13/19

2019-20 GAME-BY-GAME STATISTICS

Opponent	Date	MIN	FGM	FGA	FG%	3PM	3PA	3P%	FTM	FTA	FT%	OR	DR	REB	AST	TO	STL	BLK	PF	PTS	+/-
LAKELAND	11/11	4:54	1	3	33.3	0	1	0.0	0	0	0.0	1	0	1	1	0	1	0	1	2	-4
@ Greensboro	11/13	24:07	7	12	58.3	0	3	0.0	4	6	66.7	5	1	6	0	1	1	2	2	20	0
@ Oklahoma City	11/16	22:28	2	8	25.0	0	1	0.0	2	2	100	1	1	2	0	1	1	0	4	8	-26
GRAND RAPIDS	11/18	10:55	1	4	25.0	0	2	0.0	0	2	0.0	1	1	2	0	0	0	0	0	2	-25
GRAND RAPIDS	11/20	19:49	3	6	50.0	1	3	33.3	1	1	100	2	2	4	0	1	1	0	3	9	21
WISCONSIN	11/22	16:51	7	10	70.0	5	6	83.3	0	0	0.0	3	1	4	2	0	1	1	1	19	9
@ Maine	11/23	22:57	9	15	60.0	4	6	66.7	0	1	0.0	1	2	3	3	1	0	0	4	22	-2
FORT WAYNE	11/26	15:00	2	4	50.0	2	2	100	0	0	0.0	0	1	1	0	0	1	0	1	6	17
@ Delaware	11/29	19:34	5	11	45.5	2	4	50.0	0	0	0.0	0	0	0	1	0	0	0	1	12	-10
SANTA CRUZ	12/4	12:13	1	4	25.0	0	0	0.0	0	0	0.0	1	0	1	0	0	0	0	3	2	-5
@ Erie	12/7	22:16	4	7	57.1	3	4	75.0	2	2	100	0	5	5	1	0	0	0	1	14	8
@ Long Island	12/11	22:20	1	7	14.3	0	4	0.0	0	0	0.0	2	1	3	1	2	0	0	1	2	-11
@ Greensboro	12/14	25:35	5	10	50.0	3	7	42.9	1	1	100	6	5	11	1	1	0	0	4	15	12
@ Canton	12/17	14:57	2	5	40.0	0	1	0.0	1	2	50.0	1	4	5	0	1	1	1	1	5	0
@ Greensboro	12/20	21:52	3	7	42.9	1	3	33.3	0	0	-	0	5	5	2	0	0	0	2	7	25

BEFORE WESTCHESTER: last appeared in the G League in 2017-18 ... Last season, he exhausted one year of his returning rights previously owned by Raptors 905 (originally traded from Long Island Nets) playing for CD Las Animas and Asociacion Deportiva Atenas ... Concluding the 2018-19 season with Atenas, Moore averaged 12.5 points on 40.9-percent shooting, 1.2 rebounds and 1.3 assists per game ... Across two seasons (2016-18) with the Long Island Nets, Moore averaged 10.9 points on 46.4-percent shooting, 2.7 rebounds and drained 30.3-percent of his perimeter looks ... In 2017, Moore competed in the NBA Summer League with the club's NBA affiliate, the Brooklyn Nets ... The Brentwood, NY native averaged 7.9 points and 2.6 rebounds over his four-year collegiate career with Pittsburgh (2010-13) and Rutgers (2013-14).

PERSONAL: Born Johnathan J. Moore on May 25, 1991...Son of Monique Ballard...Brothers and sisters include twins Jaelah and Jordan, younger sister Brittany and older sister Myra Taylor



GUARD #21 TIM BOND

RETURNING (VIA TRADE) | EASTERN MICHIGAN | BALTIMORE, MD | 6'5 | 175 | BORN SEPTEMBER 3, 1995

	PTS	RB	AST	FGM	3FGM	FTM	STL	BLK
SEASON	13 @ LIN 12/11/19	4 vs. WIS 11/22/19	8 @ GRE 12/14/19	6 @ LIN 12/11/19	2 @ MNE 11/23/19	1 (2x) last @ CAN 12/17/19	2 (2x) last @ DEL 11/29/19	2 (2x) @ LIN 12/11/19
CAREER	15 @ LAK 12/15/18	6 (2x) last vs. SLC 3/12/19		6 (3x) last @ LIN 12/11/19	2 (5x) last @ MNE 11/23/19	4 vs. ACC 2/10/18	4 (2x) last vs. SLC 3/12/19	4 vs. SLC 11/30/18

2019-20 GAME-BY-GAME STATISTICS

Opponent	Date	MIN	FGM	FGA	FG%	3PM	3PA	3P%	FTM	FTA	FT%	OR	DR	REB	AST	TO	STL	BLK	PF	PTS	+/-
LAKELAND	11/11	DNP -	R Ankle S	prain																	
@ Greensboro	11/13	DNP -	R Ankle S	prain																	
@ Oklahoma City	11/16	DNP -	R Ankle S	prain																	
GRAND RAPIDS	11/18	DNP -	R Ankle S	prain																	
GRAND RAPIDS	11/20	DNP -	- Coach's D	ecision (
WISCONSIN	11/22	22:12	3	8	37.5	1	2	50.0	0	0	0.0	1	3	4	3	4	2	0	4	7	-2
@ Maine	11/23	24:29	4	7	57.1	2	3	66.7	0	0	0.0	1	4	5	4	2	1	2	2	10	1
FORT WAYNE	11/26	7:52	1	2	50.0	0	0	0.0	0	0	0.0	0	1	1	2	0	1	1	1	2	-10
@ Delaware	11/29	17:25	2	6	33.3	1	3	33.3	0	0	0.0	0	3	3	2	2	2	1	0	5	-1
SANTA CRUZ	12/4	DNP -	Coach's D	ecision																	
@ Erie	12/7	9:01	1	3	33.3	1	2	50.0	0	0	0.0	0	0	0	3	1	0	1	1	3	7
@ Long Island	12/11	19:00	6	10	60.0	1	2	50.0	0	0	0.0	1	1	2	1	0	0	2	2	13	-5
@ Greensboro	12/14	21:12	2	5	40.0	1	1	100	1	1	100	0	2	2	8	2	1	1	3	7	-2
@ Canton	12/17	15:56	2	4	50.0	0	1	0.0	1	2	50.0	0	3	3	1	3	0	0	2	5	1
@ Greensboro	12/20	14:03	2	4	50.0	0	1	0.0	0	1	0.0	1	2	3	3	2	0	0	4	4	0

BEFORE WESTCHESTER: Member of te 2019 NBA G League Championship Rio Grande Valley Vipers ... scored 12 points and tallied six rebounds during the Vipers' postseason run ... scored double-figures seven times ... registered seven or more rebounds seven times ... dished seven or more assists five times.

PERSONAL: Timothy Lamont Bond Jr...Son of Latria and Timothy Bond Sr.... majored in Finance.



FORWARD #25 IVAN RABB

NYK TWO-WAY | CALIFORNIA | SACRAMENTO, CA | 6'10 | 220 | BORN FEBRUARY 4, 1997


	PTS	RB	AST	FGM	3FGM	FTM	STL	BLK
SEASON	20	15	3 (2x)	9	2 (2x)	3 (2x)	1 (4x)	2 (5x)
	@ LIN	@ GRE	last @ MNE	@ GRE	last @ GRE	last @ ERI	last vs. FWN	last @ GRE
	12/11/19	12/20/19	11/23/19	12/14/19	12/20/19	12/7/19	11/26/19	12/14/19
CAREER	20	15	8 (3x)	9	2 (6x)	4	4 (2x)	4
	@ LIN	@ GRE	last vs. AUS	@ GRE	last @ GRE	vs. ACC	last vs. SLC	vs. SLC
	12/11/19	12/20/19	1/25/19	12/14/19	12/20/19	2/10/18	3/12/19	11/30/18

2019-20 GAME-BY-GAME STATISTICS

Opponent	Date	MIN	FGM	FGA	FG%	3PM	3PA	3 P %	FTM	FTA	FT%	OR	DR	REB	AST	TO	STL	BLK	PF	PTS	+/-
LAKELAND	11/11	31:51	4	8	50.0	0	1	0.0	1	1	100	2	8	10	0	3	1	1	3	9	3
@ Greensboro	11/13	NW	T - Concus	sion																	
@ Oklahoma City	11/16	NW	T - Concus	sion																	
GRAND RAPIDS	11/18	DNI	P - Concus	sion																	
GRAND RAPIDS	11/20	DNI	P - Concus	sion																	
WISCONSIN	11/22	29:09	6	11	54.5	1	4	25.0	0	0	0.0	3	7	10	3	3	1	2	5	13	-2
@ Maine	11/23	20:53	5	10	50.0	0	1	0.0	1	1	100	4	4	8	3	1	1	2	4	11	-5
FORT WAYNE	11/26	28:02	4	9	44.4	1	1	100	1	2	50.0	1	7	8	4	3	1	2	2	10	7
@ Delaware	11/29	25:25	4	12	33.3	0	2	0.0	1	3	33.3	4	8	12	0	0	0	0	2	10	-20
SANTA CRUZ	12/4	23:14	3	8	37.5	0	1	0.0	3	3	100	2	6	8	1	1	0	2	5	11	10
@ Erie	12/7	31:08	7	12	58.3	1	1	100	3	6	50.0	4	7	11	4	1	0	2	4	19	10
@ Long Island	12/11	31:03	6	15	40.0	2	5	40.0	4	5	80.0	6	8	14	3	2	0	1	3	20	-13
@ Greensboro	12/14	20:49	9	11	81.8	1	1	100	0	0	0.0	2	5	7	0	0	0	2	6	19	1
@ Canton	12/17	27:31	2	6	33.3	0	2	0.0	1	1	100	1	7	8	1	0	1	1	2	6	-3
@ Greensboro	12/20	24:08	7	14	50.0	2	3	66.7	1	2	50.0	6	9	15	3	0	0	1	1	18	7

2017-19 (MEMPHIS GRIZZLIES): Rabb was selected 35th overall (5th pick of the second round) in the 2017 NBA Draft by the Orlando Magic who later traded his rights to the Memphis Grizzlies ... On September 18, 2017, Rabb agreed to a three-year rookie-scale deal with the Grizzlies, having his first two seasons fully guaranteed by Memphis. During his career, he has had multiple assignments with the Memphis Hustle, Grizzlies' G-League affiliate ... On October 19, 2019, he was waived by the Grizzlies.

PERSONAL: Ivan is the son of Ivan Sr. and Tami Rabb. He has a younger brother, Tamarik, who also attended Bishop O'Dowd High School ... Rabb started playing basketball when he was 6 or 7 years old. In high school, he carried a 3.15 GPA ... was ranked on ESPN's 2015 top 100 recruits as #8 ... also cousin of Reggie Rogers, University of Washington standout and NFL player from Sacramento CA.



FORWARD

#34 JOSH CUNNINGHAM

AVAILABLE PLAYER POOL | DAYTON | CHICAGO, IL | 6'7 | 220 | BORN AUGUST 11,1996

	PTS	RB	AST	FGM	3FGM	FTM	STL	BLK
SEASON	5 @ GRE 12/20/19	1 @ GRE 12/20/19		2 @ GRE 12/20/19		1 @ GRE 12/20/19		
CAREER	5 @ GRE 12/20/19	1 @ GRE 12/20/19		2 @ GRE 12/20/19		1 @ GRE 12/20/19		

2019-20 GAME-BY-GAME STATISTICS

Opponent	Date	MIN	FGM	FGA	FG%	3PM	3PA	3 P %	FTM	FTA	FT%	OR	DR	REB	AST	TO	STL	BLK	PF	PTS	+/-
@ Canton	12/17	DNP -	- Coach's D	ecision																	
@ Greensboro	12/20	4:07	2	3	66.7	0	0	-	1	1	100	0	1	1	0	0	0	0	0	5	0

PROFESSIONAL: Played for Leiden in FIBA Europe Cup averaging 4.0 points, 4.0 rebounds and 0.9 assists.

2018-19 DAYTON (REDSHIRT - SENIOR): Named to NABC Second Team All-District for the second consecutive year ... Three-time Team Captain for the Flyers ... Second consecutive year named to the All-Atlantic 10 Third Team ... played in 31 games for the Flyers this season, starting 30 ... Averaged 13.3 points and 6.2 rebounds per game while shooting .639 (156-244) from the floor ... led the team in Free Throws shooting a percentage of .623 (94-151) from the line ... Concluded with a career field goal percentage of .649 (367-574), 2nd best all-time at Dayton ... Completed his Flyer career with 964 points in three seasons, 52nd all-time at UD

2017-18 DAYTON (REDSHIRT - JUNIOR): Named to NABC All-District Second Team ... Named to A-10 Third Team ... Named A-10 Player of the Week (12/18) ... Named A-10 Co-Player of the Week (11/13) ... Awarded White-Allen Most Valuable Player by team selection ... Awarded 2018 RUDY award at this year's R.U.D.Y.S. Award banquet for Student-Athletes ... Team Captain ... Started all 31 Games for the Flyers ... Led the team with 15.6 points and 8.4 rebounds per game ... Was fifth nationally in field goal percentage (.646) ... Made the game-winning basket with 0.1 seconds left defeat Ball State on November 10 ... Scored a season-high 32 points against Rhode Island on January 20

2016-17 DAYTON (REDSHIRT - SOPHOMORE): One of three co-captains for the Flyers in 2016-17 ... Played in 11 games and started two for Dayton mainly due to an injury early in the season ... Led the team in FT percentage (.792) ... Averaged 14.7 minutes, 6.3 points, and 2.9 rebounds per game ... Scored in double digits four times including his season-high 13 points in the season opener against Austin Peay ... Brought down 10 rebounds including five offensive at George Washington on March 4

2015-16 DAYTON (REDSHIRT): Sat out the season due to NCAA underclassman transfer restrictions ... He will have three seasons of eliqibility for the Flyers ... Josh has also been selected as one of three co-captains for the 2016-17 season

2014-15 (FRESHMAN - BRADLEY): Led team in rebounding (7.5) ... Tied for team high in steals (1.1) ... Averaged 7.9 points a game ... Shot 43.4 percent from the field (96-of-221), 23.4 percent from 3-point range (15-of-64) and 57.0 percent at the free-throw line (53-of-93) ... Upped his averages to 8.5 points and 8.4 rebounds in Missouri Valley Conference play ... Second-leading rebounder in the MVC ... League's All-Freshman Team ... Fifth nationally among Division I freshmen in rebounding, with a high of 21 boards at Missouri State.

PERSONAL: Son of Latanya and Johnny Cunningham ... High School Coach: Nick Irvin ... AAU Team: Mac Irvin Fire ... Top-100 prospect (No. 98 on the ESPN Top 100) ... Cunningham was a cornerstone on Morgan Park's 2013 & 2014 Illinois state championship team ... Averaged 21.6 points, 14.5 rebounds, and 2.9 assists as a senior in 2013-14 ... First-team all-state honors from the Associated Press and Illinois Basketball Coaches Association ... Regarded as high as the 98th-best player in the nation as a prep senior in 2013-14