


BALTIMORE'S CHOICE FOR BREAKING NEWS



WEEKDAYS AT 4:30AM

2021 RAVENS SCHEDULE

		٨		PRESEASON		
Saturday, Aug. 14	7:00 PM ET	€\$	VS.	NEW ORLEANS SAINTS	M&T Bank Stadium	WBAL-TV
Saturday, Aug. 21	7:00 PM ET		at	Carolina Panthers	Bank of America Stadium	WBAL-TV
Saturday, Aug. 28	6:00 PM ET	W	at	Washington Football Team	FedExField	NFLN I WBAL-TV
				REGULAR SEASON		
Monday, Sept. 13	8:15 PM ET		at	Oakland Raiders	Allegiant Stadium	ESPN I ABC
Sunday, Sept. 19	8:20 PM ET	(100)	VS.	KANSAS CITY CHIEFS	M&T Bank Stadium	NBC
Sunday, Sept. 26	1:00 PM ET		at	Detroit Lions	Ford Field	CBS
Sunday, Oct. 3	4:25 PM ET		at	Denver Broncos	Empower Field at Mile High	CBS
Monday, Oct. 11	8:15 PM ET	U	VS.	INDIANAPOLIS COLTS	M&T Bank Stadium	ESPN
Sunday, Oct. 17	1:00 PM ET*		VS.	LOS ANGELES CHARGERS	M&T Bank Stadium	CBS
Sunday, Oct. 24	1:00 PM ET*		VS.	CINCINNATI BENGALS	M&T Bank Stadium	CBS
		15.	-	- BYE WEEK -		
Sunday, Nov. 7	1:00 PM ET*	***	VS.	MINNESOTA VIKINGS	M&T Bank Stadium	FOX
Thursday, Nov. 11	8:20 PM ET*	3	at	Miami Dolphins	Hard Rock Stadium	FOX/NFLN/AMAZON**
Sunday, Nov. 21	1:00 PM ET*		at	Chicago Bears	Soldier Field	CBS
Sunday, Nov. 28	8:20 PM ET*		VS.	CLEVELAND BROWNS	M&T Bank Stadium	CBS
Sunday, Dec. 5	4:25 PM ET*	③	at	Pittsburgh Steelers	Heinz Field	CBS
Sunday, Dec. 12	1:00 PM ET*		at	Cleveland Browns	FirstEnergy Stadium	CBS
Sunday, Dec. 19	1:00 PM ET*	©	VS.	GREEN BAY PACKERS	M&T Bank Stadium	FOX
Sunday, Dec. 26	1:00 PM ET*	13	at	Cincinnati Bengals	Paul Brown Stadium	CBS
Sunday, Jan. 2	4:25 PM ET*	P	VS.	LOS ANGELES RAMS	M&T Bank Stadium	FOX
Sunday, Jan. 9	1:00 PM ET*		VS.	PITTSBURGH STEELERS	M&T Bank Stadium	CBS

HOME GAMES IN CAPS • All Times Eastern

*Flexible Schedule Games; All Sunday NFL games scheduled in Weeks 5-17 are eligible to be moved to Sunday Night Football.

**NFL Network and Amazon simulcast subject to change

All Ravens games can be heard on 98Rock WIYY (97.9 FM), WBAL 1090 AM/101.5 FM, baltimoreravens.com, in the Ravens' mobile app (when fans are in Baltimore) and on 32 regional stations.

This network broadcasts each game and spans four states - Maryland, Delaware, Kentucky and Pennsylvania - and Washington, D.C.

RAVENS FACILITIES













M&T Bank Stadium (capacity: 70,745) 1101 Russell St. Baltimore, MD 21230 (410) 261-RAVE (7283) Fax: (410) 468-1340



CONNECT WITH THE RAVENS



🗫 www.baltimoreravens.com



📳 Ravens app: baltimoreravens.com/app



twitter.com/ravens o instagram.com/ravens



facebook.com/baltimoreravens



youtube.com/user/baltimoreravens

BALTIMORE RAVENS COMMUNICATIONS

Chad Steele / Senior Vice President of Communications	chad.steele@ravens.nfl.net /410-701-4152
Patrick Gleason / Vice President of Public Relations	patrick.gleason@ravens.nfl.net/410-701-4161
Marisol Renner / Director of Publications	marisol.renner@ravens.nfl.net/410-701-4157
Tom Valente / Director of Public Relations	tom.valente@ravens.nfl.net /410-701-4158
Vernon Dennis / Public Relations Coordinator	vernon.dennis@ravens.nfl.net/410-701-4097

TABLE OF CONTENTS

ORGANIZATION 2021 Schedule and Team Information	1
Assistant Coaches	
Mark Azevedo	
Steve Bisciotti	
David Blackburn	
O.J. Brigance	
Dick Cass	
Coaches, All-Time	
Coaching Staff	
Community	
Eric DeCosta	9
Jon Dubé	
Facility, Ravens Training Complex/UAPC	
John Harbaugh	. 12
Kenico Hines	
Joe Hortiz	
Chris Horton	
George Kokinis	
Don Martindale	
Jameel McClain	
Medical Team	
Ron Medlin	
Pat Moriarty	
Ozzie Newsome	
Vincent Newsome	
Andrew Raphael	
Ravens Foundation, Inc	
Greg Roman	
Andrew Tucker	
Staff Directory	
Staff, Executive	
Staff Photos	
PLAYERS	
Draft Choices	
First-Year Players	298
Undrafted Rookie Free Agents	
Rosters	
Veterans	. 96
2020 REVIEW	
Game-by-Game Summaries	339
How Ravens Were Built	
NFL Rankings	
NFL Standings	358
Player Honors	330
Player Participation	
Starters, Game-by-Game	333
Statistics, Game-by-Game	
Statistics, Postseason	
Statistics, Regular Season	327

HISTORY	
Attendance	405
Attendance Records	
Comeback Victories	
Colts Football History	
Draft Choices, All-Time	
Draft Choices, Colleges	
Franchise Firsts	
Ray Lewis (Ravens Legend & Hall of Famer)	
Jonathan Ogden (Ravens Legend & Hall of Famer)	
Opponents, Ravens vs. NFL	
Overtime Games	
Player Honors	386
Preseason Results	
Primetime Ravens	406
Pro Bowl Ravens	388
Ravens History	363
Ed Reed (Ravens Legend & Hall of Famer)	383
Regular Season & Postseason Results	415
Ring of Honor/Man of the Year	389
Roster, All-Time	390
Shutouts	405
Statistics, Cumulative, 1996-2019	428
Super Bowl XXXV	362
Super Bowl XLVII	360
Trades, All-Time	385
Win/Loss Results	408
CAMEDAY	
GAMEDAY	400
Amenities/Design, M&T Bank Stadium	
Entertainment	
Honor Rows	
LEED Environmental Award/Safety Act	496
M&T Bank Stadium.	
Ravens Podcast & Television Programming	
Ravens Radio Network/Affiliates	
Stadium Seating Chart	497

RAVENS ON NFLOMG.COM

Please visit NFLOMG.com, the all-inclusive digital platform for media needs and information, regularly to view updated team statistics, including records, updated player bios and other team information.

For Accredited Media: For access to nflomg.com, please contact Vernon.Dennis@ravens.nfl.net.

Also, an electronic version of the Ravens media guide is available in the press room on baltimoreravens.com or at this direct url: http://www.baltimoreravens.com/news/press-room/.

MEDIA GUIDE ACKNOWLEDGEMENTS

The 2021 Baltimore Ravens Media Guide was prepared by the team's public relations department. We extend a special thank you to past staff members of the Ravens' PR department who have contributed to the publication of the media guide since 1996.

Executive Editor: Marisol Renner

Editors/Writers: Vernon Dennis, Patrick Gleason, Dan Horowitz & Tom Valente Art Directors: Ken Lisse & Nick Prevas Contributors: Brooke Balzano, Heather Darney, Drew Meyer, Chad Steele, Kelly Tallant Photographers: Phil Hoffmann, Shawn Hubbard, Joey Pulone, Sid Keiser, Paul Spinelli, AP Images

Copyright © 2021 Baltimore Ravens

2021 STAFF DIRECTORY

EXECUTIVE	FIELDS & GROUNDS - M&T BANK STADIUM
Stephen J. Bisciotti. Owner Richard W. Cass	Sean KauffmanHead Groundskeeper - M&T Bank Stadium Jarod KnoppAssistant Groundskeeper
Lisa Dixon Sr. Dir. of Special Events/Special Asst. to the Owner & President	Billy Stewart
Ron Shapiro	FIELDS & GROUNDS - UNDER ARMOUR PERFORMANCE CENTER
LEGAL	
Brandon Etheridge	Bryan Filkins
Kristin Stortini	Will Ranney Groundskeeper/Equipment Assistant
Jessica Markison Sr. Director of Compliance & Risk Management	Matt Cavrak
FINANCE, HUMAN RESOURCES & INFORMATION TECHNOLOGY	Justin SyharathGroundskeeper
FINANCE	BUSINESS VENTURES
Jeff Goering Sr. Vice President/Chief Financial Officer	CORPORATE SALES & BUSINESS DEVELOPMENT
Jim Coller Vice President of Finance	Kevin Rochlitz
Reba Koppelman	Aaron ClineVice President of Corporate Sales & Suites
Dana Cline	Dan Condon Director of Sales
HUMAN RESOURCES	Trey Bennett Sr. Manager, Corporate Sales
Elizabeth Mearman	Chris WackSr. Corporate Sales Manager
Julie Tambussi	Ryan Burns Manager, Corporate Sales & Suites
Jillian Black Sr. Payroll Manager	Tyler Cherigo
Patti Holtery	CLIENT SERVICES
Jasmine Chiazor	Kate Kasabula Vice President of Client Services
INFORMATION TECHNOLOGY	Cindy Horseman Sr. Manager, Media & Client Services
Asheesh KinraVice President of Information Technology	Molly Sjurson
Jeremy Parks	Tricia Aoki
Christian Smith Sr. Network Administrator Kevin Boyle Systems Administrator	Matt Kempel
David Saunders	Nick Berry
Evan Woodard Information Technology Security Manager	SUITE SALES & SERVICE
COMMUNICATIONS	Theresa Abato
PUBLIC RELATIONS	Hayward Caswell
Chad SteeleSr. Vice President of Communications	
Patrick GleasonVice President of Public Relations	MARKETING Co. Visco Provident of Marketing
Marisol Renner Director of Publications	Brad Downs
Tom Valente	Kim FergusonDirector, Activation & Fan Development
Vernon Dennis	Ilsa Marden Director, Events & Game Entertainment
COMMUNITY RELATIONS	Ken Lisse
Heather Darney VP of Comm. Relations/Exec. Dir., Ravens Foundation	Laura Humphreys Sr. Manager, Marketing & Activation
Kelly Tallant	Matt Little Sr. Manager, Marketing & Football Outreach
Briana VaughnCommunity Relations Manager	Katie BollingerManager, Marketing & Fan Development
Drew Meyer Community Relations Coordinator	Jordyn Johnson Marketing Program & Events Manager
OPERATIONS, TEAM SERVICES, SECURITY AND FIELDS & GROUNDS	Nick Prevas
OPERATIONS	Adam Rudel Manager, Marketing & Football Outreach
Bob Eller	Rob Tune
Joan Fennekohl	Brandon Williams
Keith Mathews	Tory Nymick
David GhostlawTeam Operations Manager Matt KlugFacilities Maintenance Manager	Tina Galdieri
Valarie Wideman	John Ziemann
Marlon McLean	TICKET SALES & OPERATIONS
Kelly Lekas Receptionist	Baker Koppelman Sr. Vice President of Ticket Sales & Operations
TEAM SERVICES	Dennis Fryer Ticket Sales & Hospitality Director
Bud ReineckeDirector of Team Services	Adam Mazalewski Ticket Operations Director
Jerry Bolling Team Services Manager	T.J. a'BecketTicket Operations & Distribution Sr. Manager
Avon Bryant	Eric Hubbs Ticket Sales & Hospitality Services Manager
James Howard Team Services Assistant	Ciara KavanaghTicket Services Manager
Team Services Assistants	Adam Blenckstone Ticket Sales Representative
David Camak James Fulton Mike Mekolon John Swann	Lucas GrabbeTicket Sales Representative Peter JacobsenCustomer Service & ADA Seating Coordinator
Bobby Chesney Jerome Gilmore Kori Richardson Frank Thomas Denard Davis Quan Griffin Branden Smith Adam Webster	Marcus Jenkins
Denard Davis Quan Griffin Branden Smith Adam Webster Louis Dixon Justin James Jason Stevens Jawan Yancey	Raven Jones
	Elli Peltonen
SECURITY Parron Sandare Vice President of Security	Gwen Sieck
Darren Sanders	Betsy Lamb Customer Service Assistant
Rodney Allen Security Manager	RETAIL
Frank Fornoff Security Manager	Chris Inouye
Mike Sotka	Megan Grondzki

2021 STAFF DIRECTORY

BUSINESS VENTURES CONT'D	PLAYER PERSONNEL
RAVENS MEDIA	Eric DeCostaExecutive Vice President & General Manager
Michelle Andres	Ozzie Newsome Executive vice President & General Manager
Jay O'BrienVice President, Broadcasting & Gameday Productions	Pat Moriarty Sr. Vice President of Football Operations
Matt Brevet	Joe Hortiz Director of Player Personnel
Eddie Coughlan Director of Photography	George Kokinis Director of Player Personnel
Phil Cunningham	Nick Matteo Vice President of Football Administration
Garrett DowningSocial Media Director/Digital Host	Vincent Newsome
Steve Groff Director of Broadcast Technical Operations	David McDonald Director of Research & Development
Dave Lang Director of Digital Strategy & Innovation	Mark Azevedo
Ryan Mink Editorial Director	Andrew Raphael
Cody Williams Director of Business Intelligence & Digital Sponsorship	Brandon BerningMidwest/Southwest Area Scout
Andrew Cohen	Joey ClearySoutheast Area Scout
Brent AireyMotion Graphics Designer	Corey Frazier
Cliff Brown Staff Writer	Chas Stallard Southwest Area Scout
Cassie Calvert	Bobby Vega East Area Scout
Jack DanaManager, Production & Media Assets	Kevin Weidl Southeast/Midwest Area Scout
Erin Disney	TJ Ajibola Player Personnel Assistant Houegnon "Q" Attenoukon Pro & College Scout
John Eisenberg	Maggie Domanowski Administrative Assistant to Player Personnel
Dave Heringer Social Media Graphic Designer	Travis Hawkins
Brittany Jorge	Jenn Hoffman Executive Assistant to the EVP & GM
Nick Modisett	Corey Krawiec Manager, Player Evaluation & Analytics
Gina Sorce Manager, Media Sponsorship	Sarah MallepallePlayer Personnel Analyst
Shelby Granath	Patrick McDonough
Josh Katz Business Analyst	James Oncea
Chanel Smith Digital Strategy & Innovation Coordinator	Terrell Parker
Jeff Atkinson Cinematographer	Derrick Yam Quantitative Analyst
Phil HoffmannTeam Photographer Shawn HubbardTeam Photographer	Jameel McClain
Joey Pulone	Sarah Snyder Director of Sports Nutrition
obcy i dioneteam i notographer	Johnny Shelton
COACHING	O.J. Brigance Sr. Advisor to Player Engagement
John Harbaugh	TRAINING & MEDICAL
Megan McLaughlin Director of Football Information	Dr. Andrew Tucker
Dan Parsons	Dr. Tricia Bent-Goodley Team Clinician
DEFENSE	Ron Medlin Head Certified Athletic Trainer
	Karin Dambaaki Ashlatia Trainan
Don Martindale Detensive Coordinator	Kevin DomboskiAssistant Certified Athletic Trainer
Don Martindale Defensive Coordinator Jason Brooks Assistant Defensive Line/Quality Control Coach	Michael Blankenship Asst. Certified Athletic Trainer/Physical Therapist
Jason Brooks Assistant Defensive Line/Quality Control Coach	Michael Blankenship Asst. Certified Athletic Trainer/Physical Therapist Collin Francis
Jason Brooks Assistant Defensive Line/Quality Control Coach Chris Hewitt	Michael BlankenshipAsst. Certified Athletic Trainer/Physical Therapist Collin FrancisAssistant Certified Athletic Trainer Chris MarroquinAssistant Athletic Trainer/Physical Therapist
Jason Brooks	Michael BlankenshipAsst. Certified Athletic Trainer/Physical Therapist Collin FrancisAssistant Certified Athletic Trainer Chris MarroquinAssistant Athletic Trainer/Physical Therapist Mike ThomasAssistant Athletic Trainer/Physical Therapist
Jason Brooks	Michael Blankenship
Jason Brooks Assistant Defensive Line/Quality Control Coach Chris Hewitt Pass Game Coordinator/Secondary D'Anton Lynn Defensive Backs Coach Jay Peterson Assistant Linebackers/Quality Control Coach Rob Ryan Inside Linebackers Coach Anthony Weaver Run Game Coordinator/Defensive Line	Michael Blankenship
Jason Brooks	Michael Blankenship
Jason Brooks Assistant Defensive Line/Quality Control Coach Chris Hewitt Pass Game Coordinator/Secondary D'Anton Lynn Defensive Backs Coach Jay Peterson Assistant Linebackers/Quality Control Coach Rob Ryan Inside Linebackers Coach Anthony Weaver Run Game Coordinator/Defensive Line	Michael Blankenship
Jason Brooks. Assistant Defensive Line/Quality Control Coach Chris Hewitt. Pass Game Coordinator/Secondary D'Anton Lynn Defensive Backs Coach Jay Peterson Assistant Linebackers/Quality Control Coach Rob Ryan. Inside Linebackers Coach Anthony Weaver Run Game Coordinator/Defensive Line Drew Wilkins Outside Linebackers Coach	Michael Blankenship
Jason Brooks. Assistant Defensive Line/Quality Control Coach Chris Hewitt. Pass Game Coordinator/Secondary D'Anton Lynn Defensive Backs Coach Jay Peterson Assistant Linebackers/Quality Control Coach Rob Ryan. Inside Linebackers Coach Anthony Weaver Run Game Coordinator/Defensive Line Drew Wilkins Outside Linebackers Coach OFFENSE Greg Roman Offensive Coordinator Richard Angulo Assistant Offensive Line Coach	Michael Blankenship
Jason Brooks. Assistant Defensive Line/Quality Control Coach Chris Hewitt Pass Game Coordinator/Secondary D'Anton Lynn Defensive Backs Coach Jay Peterson Assistant Linebackers/Quality Control Coach Rob Ryan. Inside Linebackers Coach Anthony Weaver Run Game Coordinator/Defensive Line Drew Wilkins Outside Linebackers Coach OFFENSE Greg Roman Offensive Coordinator Richard Angulo Assistant Offensive Line Coach Joe D'Alessandris Offensive Line Coach	Michael Blankenship
Jason Brooks. Assistant Defensive Line/Quality Control Coach Chris Hewitt. Pass Game Coordinator/Secondary D'Anton Lynn Defensive Backs Coach Jay Peterson Assistant Linebackers/Quality Control Coach Rob Ryan. Inside Linebackers Coach Anthony Weaver Run Game Coordinator/Defensive Line Drew Wilkins Outside Linebackers Coach OFFENSE Greg Roman Offensive Coordinator Richard Angulo Assistant Offensive Line Coach Joe D'Alessandris Offensive Line Coach Bobby Engram Tight Ends Coach	Michael Blankenship
Jason Brooks. Assistant Defensive Line/Quality Control Coach Chris Hewitt Pass Game Coordinator/Secondary D'Anton Lynn Defensive Backs Coach Jay Peterson Assistant Linebackers/Quality Control Coach Rob Ryan. Inside Linebackers Coach Anthony Weaver Run Game Coordinator/Defensive Line Drew Wilkins Outside Linebackers Coach OFFENSE Greg Roman Offensive Coordinator Richard Angulo Assistant Offensive Line Coach Joe D'Alessandris Offensive Line Coach Bobby Engram Tight Ends Coach Tee Martin Wide Receivers Coach	Michael Blankenship Asst. Certified Athletic Trainer/Physical Therapist Collin Francis Assistant Certified Athletic Trainer Chris Marroquin Assistant Athletic Trainer/Physical Therapist Mike Thomas Assistant Athletic Trainer/Physical Therapist Kim Niggel Medical Services Assistant EQUIPMENT Kenico Hines Head Equipment Manager Tom Wood Senior Equipment Manager Ebony Short Sewing Manager Scott Rotier Assistant Equipment Coordinator Jeremy Tunstall Equipment Coordinator Michele Geiman Seamstress Kathy Resnik Seamstress
Jason Brooks. Assistant Defensive Line/Quality Control Coach Chris Hewitt. Pass Game Coordinator/Secondary D'Anton Lynn Defensive Backs Coach Jay Peterson Assistant Linebackers/Quality Control Coach Rob Ryan. Inside Linebackers Coach Anthony Weaver Run Game Coordinator/Defensive Line Drew Wilkins Outside Linebackers Coach OFFENSE Greg Roman Offensive Coordinator Richard Angulo Assistant Offensive Line Coach Joe D'Alessandris Offensive Line Coach Bobby Engram Tight Ends Coach Trevis Switzer Offensive Quality Control	Michael Blankenship
Jason Brooks. Assistant Defensive Line/Quality Control Coach Chris Hewitt. Pass Game Coordinator/Secondary D'Anton Lynn Defensive Backs Coach Jay Peterson Assistant Linebackers/Quality Control Coach Rob Ryan. Inside Linebackers Coach Anthony Weaver Run Game Coordinator/Defensive Line Drew Wilkins Outside Linebackers Coach OFFENSE Greg Roman Offensive Coordinator Richard Angulo Assistant Offensive Line Coach Joe D'Alessandris Offensive Line Coach Bobby Engram Tight Ends Coach Trevis Switzer Offensive Quality Control James Urban Quarterbacks Coach	Michael Blankenship Asst. Certified Athletic Trainer/Physical Therapist Collin Francis Assistant Certified Athletic Trainer Chris Marroquin Assistant Athletic Trainer/Physical Therapist Mike Thomas Assistant Athletic Trainer/Physical Therapist Kim Niggel Medical Services Assistant EQUIPMENT
Jason Brooks. Assistant Defensive Line/Quality Control Coach Chris Hewitt. Pass Game Coordinator/Secondary D'Anton Lynn Defensive Backs Coach Jay Peterson Assistant Linebackers/Quality Control Coach Rob Ryan. Inside Linebackers Coach Anthony Weaver Run Game Coordinator/Defensive Line Drew Wilkins Outside Linebackers Coach OFFENSE Greg Roman Offensive Coordinator Richard Angulo Assistant Offensive Line Coach Joe D'Alessandris Offensive Line Coach Bobby Engram Tight Ends Coach Tree Martin Wide Receivers Coach Travis Switzer Offensive Quality Control James Urban Quarterbacks Coach Craig Ver Steeg Running Backs Coach	Michael Blankenship Asst. Certified Athletic Trainer/Physical Therapist Collin Francis Assistant Certified Athletic Trainer Chris Marroquin Assistant Athletic Trainer/Physical Therapist Mike Thomas Assistant Athletic Trainer/Physical Therapist Kim Niggel Medical Services Assistant EQUIPMENT Kenico Hines Head Equipment Manager Tom Wood Senior Equipment Manager Ebony Short Sewing Manager Scott Rotier Assistant Equipment Coordinator Jeremy Tunstall Equipment Coordinator Michele Geiman Seamstress Kathy Resnik Seamstress Kathy Resnik Seamstress Natalie Shaffer Seamstress Kendra Shapanus Seamstress Annette Tennant Seamstress
Jason Brooks. Assistant Defensive Line/Quality Control Coach Chris Hewitt. Pass Game Coordinator/Secondary D'Anton Lynn Defensive Backs Coach Jay Peterson Assistant Linebackers/Quality Control Coach Rob Ryan. Inside Linebackers Coach Anthony Weaver Run Game Coordinator/Defensive Line Drew Wilkins Outside Linebackers Coach OFFENSE Greg Roman Offensive Coordinator Richard Angulo Assistant Offensive Line Coach Joe D'Alessandris Offensive Line Coach Bobby Engram Tight Ends Coach Tee Martin Wide Receivers Coach Travis Switzer Offensive Quality Control James Urban Quarterbacks Coach Craig Ver Steeg Running Backs Coach Keith Williams Pass Game Specialist	Michael Blankenship Asst. Certified Athletic Trainer/Physical Therapist Collin Francis Assistant Certified Athletic Trainer Chris Marroquin Assistant Athletic Trainer/Physical Therapist Mike Thomas Assistant Athletic Trainer/Physical Therapist Kim Niggel Medical Services Assistant EquipMent
Jason Brooks. Assistant Defensive Line/Quality Control Coach Chris Hewitt. Pass Game Coordinator/Secondary D'Anton Lynn Defensive Backs Coach Jay Peterson Assistant Linebackers/Quality Control Coach Rob Ryan. Inside Linebackers Coach Anthony Weaver Run Game Coordinator/Defensive Line Drew Wilkins Outside Linebackers Coach OFFENSE Greg Roman Offensive Coordinator Richard Angulo Assistant Offensive Line Coach Joe D'Alessandris Offensive Line Coach Bobby Engram Tight Ends Coach Tee Martin Wide Receivers Coach Travis Switzer Offensive Quality Control James Urban Quarterbacks Coach Craig Ver Steeg Running Backs Coach Keith Williams Pass Game Specialist SPECIAL TEAMS	Michael Blankenship Asst. Certified Athletic Trainer/Physical Therapist Collin Francis Assistant Certified Athletic Trainer Chris Marroquin Assistant Athletic Trainer/Physical Therapist Mike Thomas Assistant Athletic Trainer/Physical Therapist Kim Niggel Medical Services Assistant EQUIPMENT
Jason Brooks. Assistant Defensive Line/Quality Control Coach Chris Hewitt. Pass Game Coordinator/Secondary D'Anton Lynn Defensive Backs Coach Jay Peterson Assistant Linebackers/Quality Control Coach Rob Ryan. Inside Linebackers Coach Anthony Weaver Run Game Coordinator/Defensive Line Drew Wilkins Outside Linebackers Coach OFFENSE Greg Roman Offensive Coordinator Richard Angulo Assistant Offensive Line Coach Joe D'Alessandris Offensive Line Coach Bobby Engram Tight Ends Coach Tree Martin Wide Receivers Coach Travis Switzer Offensive Quality Control James Urban Quarterbacks Coach Craig Ver Steeg Running Backs Coach Keith Williams Pass Game Specialist SPECIAL TEAMS Chris Horton Special Teams Coordinator	Michael Blankenship Asst. Certified Athletic Trainer/Physical Therapist Collin Francis Assistant Certified Athletic Trainer Chris Marroquin Assistant Athletic Trainer/Physical Therapist Mike Thomas Assistant Athletic Trainer/Physical Therapist Kim Niggel Medical Services Assistant EQUIPMENT
Jason Brooks. Assistant Defensive Line/Quality Control Coach Chris Hewitt. Pass Game Coordinator/Secondary D'Anton Lynn Defensive Backs Coach Jay Peterson Assistant Linebackers/Quality Control Coach Rob Ryan. Inside Linebackers Coach Anthony Weaver Run Game Coordinator/Defensive Line Drew Wilkins Outside Linebackers Coach OFFENSE Greg Roman Offensive Coordinator Richard Angulo Assistant Offensive Line Coach Doe D'Alessandris Offensive Line Coach Bobby Engram Tight Ends Coach Tree Martin Wide Receivers Coach Travis Switzer Offensive Quality Control James Urban Quarterbacks Coach Craig Ver Steeg Running Backs Coach Keith Williams Pass Game Specialist SPECIAL TEAMS Chris Horton Special Teams Coordinator Randy Brown Special Teams Coach	Michael Blankenship
Jason Brooks. Assistant Defensive Line/Quality Control Coach Chris Hewitt. Pass Game Coordinator/Secondary D'Anton Lynn Defensive Backs Coach Jay Peterson Assistant Linebackers/Quality Control Coach Rob Ryan. Inside Linebackers Coach Anthony Weaver Run Game Coordinator/Defensive Line Drew Wilkins Outside Linebackers Coach Offensive Coordinator Richard Angulo Assistant Offensive Line Coach Joe D'Alessandris Offensive Line Coach Bobby Engram Tight Ends Coach Travis Switzer Offensive Quality Control James Urban Quarterbacks Coach Craig Ver Steeg Running Backs Coach Keith Williams Pass Game Specialist SPECIAL TEAMS Chris Horton Special Teams Coordinator Randy Brown Special Teams Coach Teams Coach Teams Coach Special Teams Coach Teams Coach Teams Special Teams Coach Teams Special Teams Coach Teams Special Teams Coach Teams Special Teams Coach Teams Coach Teams Special Teams Coach Teams Special Teams Coach Teams Coach Teams Special Teams Coach Teams Coach Teams Coach Teams Coach Teams Special Teams Coach Teams Co	Michael Blankenship
Jason Brooks. Assistant Defensive Line/Quality Control Coach Chris Hewitt. Pass Game Coordinator/Secondary D'Anton Lynn Defensive Backs Coach Jay Peterson Assistant Linebackers/Quality Control Coach Rob Ryan. Inside Linebackers Coach Anthony Weaver Run Game Coordinator/Defensive Line Drew Wilkins Outside Linebackers Coach OFFENSE Greg Roman Offensive Coordinator Richard Angulo Assistant Offensive Line Coach Joe D'Alessandris Offensive Line Coach Bobby Engram Tight Ends Coach Tee Martin Wide Receivers Coach Travis Switzer Offensive Quality Control James Urban Quarterbacks Coach Craig Ver Steeg Running Backs Coach Keith Williams Pass Game Specialist SPECIAL TEAMS Chris Horton Special Teams Cooch Trams Coach Teams Coach T.J. Weist Special Teams Coach STRENGTH & CONDITIONING	Michael Blankenship
Jason Brooks. Assistant Defensive Line/Quality Control Coach Chris Hewitt. Pass Game Coordinator/Secondary D'Anton Lynn Defensive Backs Coach Jay Peterson Assistant Linebackers/Quality Control Coach Rob Ryan. Inside Linebackers Coach Anthony Weaver Run Game Coordinator/Defensive Line Drew Wilkins Outside Linebackers Coach OFFENSE Greg Roman Offensive Coordinator Richard Angulo Assistant Offensive Line Coach Joe D'Alessandris Offensive Line Coach Bobby Engram Tight Ends Coach Tee Martin Wide Receivers Coach Travis Switzer Offensive Quality Control James Urban Quarterbacks Coach Craig Ver Steeg Running Backs Coach Keith Williams Pass Game Specialist SPECIAL TEAMS Chris Horton Special Teams Coordinator Randy Brown Special Teams Coach T.J. Weist Special Teams Coach STRENGTH & CONDITIONING Steve Saunders Head Strength & Conditioning Coach	Michael Blankenship
Jason Brooks. Assistant Defensive Line/Quality Control Coach Chris Hewitt. Pass Game Coordinator/Secondary D'Anton Lynn Defensive Backs Coach Jay Peterson Assistant Linebackers/Quality Control Coach Rob Ryan. Inside Linebackers Coach Anthony Weaver Run Game Coordinator/Defensive Line Drew Wilkins Outside Linebackers Coach OFFENSE Greg Roman Offensive Coordinator Richard Angulo Assistant Offensive Line Coach Joe D'Alessandris Offensive Line Coach Bobby Engram Tight Ends Coach Tee Martin Wide Receivers Coach Travis Switzer Offensive Quality Control James Urban Quarterbacks Coach Craig Ver Steeg Running Backs Coach Keith Williams Pass Game Specialist SPECIAL TEAMS Chris Horton Special Teams Coordinator Randy Brown Special Teams Coach T.J. Weist Special Teams Coach T.J. Weist Special Teams Coach STRENGTH & CONDITIONING Steve Saunders Head Strength & Conditioning Coach Anthony Watson Assistant Strength & Conditioning Coach	Michael Blankenship
Jason Brooks. Assistant Defensive Line/Quality Control Coach Chris Hewitt. Pass Game Coordinator/Secondary D'Anton Lynn Defensive Backs Coach Jay Peterson Assistant Linebackers/Quality Control Coach Rob Ryan. Inside Linebackers Coach Anthony Weaver Run Game Coordinator/Defensive Line Drew Wilkins Outside Linebackers Coach OFFENSE Greg Roman Offensive Coordinator Richard Angulo Assistant Offensive Line Coach Joe D'Alessandris Offensive Line Coach Bobby Engram Tight Ends Coach Tee Martin Wide Receivers Coach Travis Switzer Offensive Quality Control James Urban Quarterbacks Coach Craig Ver Steeg Running Backs Coach Keith Williams Pass Game Specialist SPECIAL TEAMS Chris Horton Special Teams Coach T.J. Weist Special Teams Coach T.J. Weist Special Teams Coach Strength & Conditioning Coach Anthony Watson Assistant Strength & Conditioning Coach Scott Elliott. Assistant Strength & Conditioning Coach	Michael Blankenship Asst. Certified Athletic Trainer/Physical Therapist Collin Francis Assistant Certified Athletic Trainer Chris Marroquin Assistant Athletic Trainer/Physical Therapist Mike Thomas Assistant Athletic Trainer/Physical Therapist Kim Niggel Medical Services Assistant EQUIPMENT Kenico Hines Head Equipment Manager Tom Wood Senior Equipment Manager Ebony Short Sewing Manager Scott Rotier Assistant Equipment Manager Jordan Brown Equipment Coordinator Jeremy Tunstall Equipment Coordinator Michele Geiman Seamstress Kathy Resnik Seamstress Natalie Shaffer Seamstress Natalie Shaffer Seamstress Kendra Shapanus Seamstress Kevin Wilkins Football Video Operations Collin Ferguson Football Video Operations Collin Ferguson Football Video Operations Coordinator STADIUM OPERATIONS & GUEST EXPERIENCE STADIUM OPERATIONS Roy Sommerhof Sr. Vice President of Stadium Operations John Cline Director of Event Operations
Jason Brooks. Assistant Defensive Line/Quality Control Coach Chris Hewitt. Pass Game Coordinator/Secondary D'Anton Lynn Defensive Backs Coach Jay Peterson Assistant Linebackers/Quality Control Coach Rob Ryan. Inside Linebackers Coach Anthony Weaver Run Game Coordinator/Defensive Line Drew Wilkins Outside Linebackers Coach OFFENSE Greg Roman Offensive Coordinator Richard Angulo Assistant Offensive Line Coach Joe D'Alessandris Offensive Line Coach Bobby Engram Tight Ends Coach Tee Martin Wide Receivers Coach Travis Switzer Offensive Quality Control James Urban Quarterbacks Coach Craig Ver Steeg Running Backs Coach Keith Williams Pass Game Specialist SPECIAL TEAMS Chris Horton Special Teams Coordinator Randy Brown Special Teams Coach T.J. Weist Special Teams Coach T.J. Weist Special Teams Coach Strength & Conditioning Coach Anthony Watson Assistant Strength & Conditioning Coach Scott Elliott. Assistant Strength & Conditioning Coach Ron Shrift Assistant Strength & Conditioning Coach	Michael Blankenship Asst. Certified Athletic Trainer/Physical Therapist Collin Francis Assistant Certified Athletic Trainer Chris Marroquin Assistant Athletic Trainer/Physical Therapist Mike Thomas Assistant Athletic Trainer/Physical Therapist Kim Niggel Medical Services Assistant Wedical Services Assistant Medical Services Assistant EQUIPMENT Kenico Hines Head Equipment Manager Tom Wood Senior Equipment Manager Ebony Short Sewing Manager Scott Rotier Assistant Equipment Coordinator Jeremy Tunstall Equipment Coordinator Jeremy Tunstall Equipment Coordinator Michele Geiman Seamstress Kathy Resnik Seamstress Kathy Resnik Seamstress Natalie Shaffer Seamstress Kendra Shapanus Seamstress Shapanus Se
Jason Brooks. Assistant Defensive Line/Quality Control Coach Chris Hewitt. Pass Game Coordinator/Secondary D'Anton Lynn. Defensive Backs Coach Jay Peterson. Assistant Linebackers/Quality Control Coach Rob Ryan. Inside Linebackers Coach Anthony Weaver Run Game Coordinator/Defensive Line Drew Wilkins. Outside Linebackers Coach OFFENSE Greg Roman. Offensive Coordinator Richard Angulo. Assistant Offensive Line Coach Joe D'Alessandris. Offensive Line Coach Bobby Engram. Tight Ends Coach Tee Martin. Wide Receivers Coach Travis Switzer. Offensive Quality Control James Urban. Quarterbacks Coach Craig Ver Steeg. Running Backs Coach Keith Williams. Pass Game Specialist SPECIAL TEAMS Chris Horton. Special Teams Coordinator Randy Brown. Special Teams Coach T.J. Weist. Special Teams Coach T.J. Weist. Special Teams Coach T.J. Weist. Special Teams Coach Strength & Conditioning Coach Anthony Watson. Assistant Strength & Conditioning Coach Scott Elliott. Assistant Strength & Conditioning Coach Ron Shrift. Assistant Strength & Conditioning Coach Sam Rosengarten. Football Performance Coach	Michael Blankenship
Jason Brooks. Assistant Defensive Line/Quality Control Coach Chris Hewitt. Pass Game Coordinator/Secondary D'Anton Lynn. Defensive Backs Coach Jay Peterson Assistant Linebackers/Quality Control Coach Rob Ryan. Inside Linebackers Coach Anthony Weaver Run Game Coordinator/Defensive Line Drew Wilkins Outside Linebackers Coach OFFENSE Greg Roman. Offensive Coordinator Richard Angulo Assistant Offensive Line Coach Joe D'Alessandris Offensive Line Coach Bobby Engram Tight Ends Coach Travis Switzer Offensive Quality Control James Urban Quarterbacks Coach Craig Ver Steeg Running Backs Coach Keith Williams Pass Game Specialist SPECIAL TEAMS Chris Horton Special Teams Coordinator Randy Brown Special Teams Coach T.J. Weist Special Teams Coach T.J. Weist Special Teams Coach Strength & Conditioning Coach Anthony Watson Assistant Strength & Conditioning Coach Scott Elliott Assistant Strength & Conditioning Coach Sam Rosengarten Football Performance Coach ANALYTICS	Michael Blankenship
Jason Brooks. Assistant Defensive Line/Quality Control Coach Chris Hewitt Pass Game Coordinator/Secondary D'Anton Lynn Defensive Backs Coach Jay Peterson Assistant Linebackers/Quality Control Coach Rob Ryan. Inside Linebackers Coach Anthony Weaver Run Game Coordinator/Defensive Line Drew Wilkins Outside Linebackers Coach OFFENSE Greg Roman Offensive Coordinator Richard Angulo Assistant Offensive Line Coach Joe D'Alessandris. Offensive Line Coach Bobby Engram Tight Ends Coach Tee Martin Wide Receivers Coach Travis Switzer Offensive Quality Control James Urban Quarterbacks Coach Craig Ver Steeg Running Backs Coach Keith Williams Pass Game Specialist SPECIAL TEAMS Chris Horton Special Teams Coordinator Randy Brown Special Teams Coach T.J. Weist Special Teams Coach T.J. Weist Special Teams Coach T.J. Weist Special Teams Coach Strength & Conditioning Coach Anthony Watson Assistant Strength & Conditioning Coach Scott Elliott Assistant Strength & Conditioning Coach Ron Shrift Assistant Strength & Conditioning Coach Sam Rosengarten Football Performance Coach	Michael Blankenship



STEVE BISCIOTTI

COLLEGE: SALISBURY STATE UNIVERSITY BORN: 4/10/60. PHILADELPHIA. PA

EXP. (NFL/RAVENS): 22/22



Steve Bisciotti wants consistency. His goal is to have the Ravens in the playoff hunt every season, avoiding dips that plague some franchises.

The Ravens are one of only four teams (New England -11, Green Bay – 10, Baltimore – 9 and Seattle – 9) to earn at least nine postseason berths in the last 13 years (2008-20), with Baltimore winning at least one game in seven of those nine playoff campaigns. Additionally, during this span, the Ravens have compiled the second-most postseason victories (11, tied with Green Bay), trailing only New England (16).

Baltimore has also captured playoff berths in 10 of the last 15 years, and during John Harbaugh's tenure, has advanced to three AFC Championship games (2012, 2011 and 2008), winning Super Bowl XLVII in 2012.

"We're proud of what we're giving to Baltimore," Bisciotti says. "You have to make the playoffs to have the opportunity to compete for championships, and championships are our goal. We want to be a consistent winner that avoids big lulls and not being in the playoffs for any length of time."

Under Bisciotti, the Ravens have joined an elite group: They are one of 14 NFL teams with multiple Super Bowl victories. Six franchises have won one title. Eight others have earned a berth in the game and lost, while four teams have never advanced to the Super Bowl. More importantly, with the Super Bowl XLVII Championship, the Ravens (two) joined the Patriots (six) and the Buccaneers, Giants and Steelers (two each) as the only teams that have won more than one NFL title since the turn of the century in 2000.

The passionate Bisciotti, who at 61 is the fourth-youngest owner in the NFL (Kansas City's Clark Hunt, 56, Arizona's Michael Bidwill, 56 and Washington's Daniel Snyder, 56), bought a minority interest in the Ravens from Art Modell in 2000, completing the purchase of the franchise on April 9, 2004. Steve's initial investment to the team provided

funds to secure free agents for the 2000 Super Bowl XXXV Championship team. Today, his influence in the NFL continues to rise. He served for several years on two important ownership committees: Broadcast and Digital Media.

When Bisciotti, now in his 22nd year as an owner of the Ravens, hired Harbaugh as the team's head coach in January of 2008, some eyebrows were raised. Harbaugh had never been a head coach at any level. In fact, he had not been an offensive or defensive coordinator in the NFL. It was obviously the right choice. Along with the Super Bowl XLVII victory during the 2012 season, Baltimore advanced to the playoffs in its first five years with Harbaugh, who is the only modern-day (since 1970) head coach to win a playoff game in each of his first four and five seasons. He is also the only head coach in NFL history to win a playoff game in six of the first seven seasons, while his 11 playoff victories rank as the fourth most ever by a head coach in the first 13 seasons of an NFL coaching career.

"We all saw something in John. And, you have to be willing to separate yourself from the masses – take some chances – to achieve great success," Bisciotti says of Harbaugh, who in 2019 was named NFL Coach of the Year after guiding Baltimore to a 14-2 record. "There's probably a little bit more perception that we took a risk with John. We don't think we did."

Since taking over as the Ravens' full owner, Bisciotti's teams have earned the playoffs 10 times, including the AFC's No. 1 seed in 2019 with a franchise-record 14-2 mark and secondstraight AFC North title. His 2004 (9-7), 2013 (8-8) and 2017 (9-7) teams missed the playoffs by just one game. Baltimore has also captured five division crowns under his leadership.

Born in Philadelphia on April 10, 1960, Bisciotti moved with his family to Baltimore (Severna Park) in March of 1961 when Steve, the youngest of three children, was 11 months old. His father, Bernard, took the children to Orioles and Colts games.



QUOTH THE RAVEN: STEVE BISCIOTTI

"My responsibilities are not only to my family and the people who work for the Ravens. There are over a million stakeholders in the Baltimore area who we have an obligation to. They're the fans who invest more than three hours on Sunday to watch, listen to or attend our games. That's a big difference from owning a non-sports company."

- Steve Bisciotti on owning the Ravens

"What really strikes me about Steve is his loyalty to the friends he's had forever. A lot of people, when they become very successful like Steve, they move on. His friends are the same ones he grew up with. That's one of his strengths."

- Longtime Maryland basketball coach Gary Williams on Steve Bisciotti

"[Steve] is a great leader. The players love him. They love when he's around. He's an inspiration to all of our guys, to me, to this organization. He sets the tone here. It's a great organization because of his vision."

John Harbaugh on Steve Bisciotti

STEVE BISCIOTTI

MOST SUPER BOWL TITLES SINCE 2000 SEASON

Titles	Team	Seasons
6	New England Patriots	2001,'03, '04,'14, '16, '18
2	Baltimore Ravens	2000, 2012
2	New York Giants	2007, 2011
2	Pittsburgh Steelers	2005, 2008
2	Tampa Bay Buccaneers	2002, 2020

Sadly, Bernard died of leukemia when Steve was 8. His mother, Patricia, a huge Ravens fan, then raised the children.

After graduating from Salisbury (MD) State University in 1982 with a degree in liberal arts, Bisciotti worked in the temporary help industry. In 1983 (at age 23), he started Aerotek with his cousin, Jim Davis. They offered aerospace and technology companies access to skilled temporary employees.

Aerotek grew into the Allegis Group, which currently is the largest staffing firm in the United States and the largest privately-held talent management firm in the world. The company — which is headquartered just outside Baltimore and has offices throughout North America, Europe and Asia Pacific — has over 15,000 internal employees and over 130,000 contract workers. Allegis Group places employees in positions from engineers, to computer programmers, accountants and attorneys.

Before purchasing the Ravens, Bisciotti's business success was not well known to the general public on a national level, or even notable in the Baltimore area, where he and his partners kept a low profile. "I'm OK if I'm one of the least known owners in pro sports," Bisciotti says.

Steve, an energetic visionary, is quietly dedicated to a number of important causes and projects, some associated with his deep Catholic faith. He is a board member for Catholic Charities and created The Stephen and Renee Bisciotti Foundation. Most of Bisciotti's extensive charity work and generous giving are done without public notice, although, in 2020, it was announced that the Foundation and the Ravens combined to donate \$5 million to assist vital programs supported by Catholic Charities from more than 200 locations in Baltimore City and nine Maryland counties.

In August of 2020, the Foundation and the Ravens also jointly distributed \$1 million to support social justice reform in Baltimore, with a committee of current and former Ravens

players determining the 28 programs chosen to receive funds from the contribution.

Additionally, at the onset of the COVID-19 pandemic, Steve and Renee's foundation and the Ravens combined to donate \$1 million to support four non-profit organizations — the Fund for Educational Excellence, the United Way of Central Maryland, the Baltimore Community Foundation and the Maryland Food Bank — in their efforts to combat the public health crisis.

In June 2021, Steve and his wife, Renee, announced they would honor Ozzie Newsome — the Ravens' longtime personnel executive and Pro Football Hall of Famer — by making a \$4 million gift in his name to Maryland's Historically Black Colleges and Universities (HBCUs). Through their Foundation, the \$4 million donation will create the Ozzie Newsome Scholars Program, which will fund scholarships for Baltimore City Public Schools graduates who attend an HBCU in Maryland.

Bisciotti enjoys golfing and boating. He and his wife, Renee (Foote), are the parents of two sons: Jason and Jack, both of whom reside with their families in the Baltimore area.

(Bisciotti is pronounced: bih-SHAH-tee.)

PRAISE FOR BISCIOTTI

CBS Sports on **Steve Bisciotti**: "Steve Bisciotti doesn't make himself a huge part of the story, but the decision to hire coach John Harbaugh in 2008 has worked out pretty well. According to *Forbes*, the team has doubled in worth since Bisciotti became owner, but he also understands how to raise morale."

Sports Illustrated on **Bisciotti**: "Bisciotti has become beloved in Baltimore as the local kid who made good and has turned the Ravens into one of the best-managed franchises in the NFL. He has become the epitome of the young, engaged owner who goes about his business the right way and puts a perennial winner on the field."

Longtime NFL writer Rick Gosselin on Bisciotti becoming one of the most influential NFL owners: "I think the obvious guy, if he wants that platform, is Steve Bisciotti with the Ravens. That's a model franchise. They win. They have continuity. They aren't making knee-jerk reactions, firing coaches right and left. They're probably one of the three or four model franchises in the NFL today. Now, he's a quiet guy, but if he wanted to have a voice and be a player in league matters, I think he's the guy that has the greatest opportunity to do it." (via *The Athletic*, July, 2020)



QUOTH THE RAVEN: STEVE BISCIOTTI

"I remember going to a couple of Colts games every season with my dad or mom and brother (Mike) and sister (Cathy Thomas). We were on the 10-yard line, lower deck. We'd go to O's games, too. My favorite player was Paul Blair, because my brother already claimed Brooks Robinson and would not let me take the same guy. We'd also go to Westminster for Colts training camp. We have pictures with various players, and I have one with me wearing Johnny Unitas' helmet. I would always ask the Colts players if I could wear their helmets."

- Steve Bisciotti

At left: A young Steve Bisciotti with the late Johnny Unitas at Colts training camp.

DICK CASS is in his 18th year as president of the Ravens, overseeing every area of the organization, including player and staff personnel, the coaching team, corporate sales, communications and business ventures. In addition to his tenure with the Ravens, Cass has served as counsel to a number of NFL owners, including the Washington Football Team and the Dallas Cowboys, as well as the NFL Office.

"Dick has had involvement with every aspect of an NFL team," Ravens owner Steve Bisciotti said. "His legal expertise, his working knowledge of the business, his relationships at the league office, and the respect he has earned around the league are significant assets for the franchise."

2004-21: (with Baltimore) 2020: With guidance from Cass, the Ravens and The Stephen and Renee Bisciotti Foundation (SRBF) combined to donate \$2.85 million to support many organizations – including the Fund for Educational Excellence, the United Way of Central Maryland, the Baltimore Community Foundation, the Maryland Food Bank and the Salvation Army during the COVID-19 public health crisis...The Ravens and SRBF also jointly distributed \$1.45 million to positively impact social justice reform throughout Baltimore...As part of their commitment to seeking out opportunities that support, encourage and defend those who are most in need, since 2017, the Ravens and SRBF have granted \$4.65 million to programs working to eliminate injustices that are prevalent in many Maryland communities. 2019: The Ravens produced a franchise-best 14-2 record, with John Harbaugh being named NFL Coach of the Year and QB Lamar Jackson earning league MVP honors...In September, the Ravens teamed up with the United Way of Central Maryland and a variety of charitable organizations for a community-wide day of service - the NFL Huddle for 100 Caw to Action that featured over 25,000 people who generated 3.3 million minutes of service throughout Maryland. 2018: Spearheaded by Cass, the Ravens franchise and its players donated \$500,000 to 11 different Baltimore-area organizations through the team's Social Justice Program... Cass, players and several Ravens executives also met with Maryland senator Ben Cardin to discuss criminal-justice reform. 2017: Led by Cass, the Ravens announced a three-year, approximately \$120 million self-funded investment to enhance the fan experience at M&T Bank Stadium...Improvements included new 4K ultra-high definition video displays, escalators and elevators to the upper deck, a new sound system, upgraded kitchen facilities and club level enhancements...Ravens also launched a \$45 million construction project to upgrade their Owings Mills training facility (the Under Armour Performance Center). **2014**: Baltimore reached the playoffs for the sixth time in seven seasons...Ravens completed a two-year, \$35 million upgrade at M&T Bank Stadium...The team added 10 years to its stadium naming rights agreement

and partnership with M&T Bank. 2013: ESPN The Magazine's "Ultimate Standings" ranked the Ravens as America's 10thbest U.S. pro sports franchise (second best in the NFL). 2012: The Ravens defeated San Francisco, 34-31, in Super Bowl XLVII, capturing the franchise's second Lombardi Trophy. 2009: A regional business group awarded Cass its Regional Visionary Award for setting a high standard for community service in Baltimore. 2008: Helped guide a committee of eight to interview and select head coach John Harbaugh. 2007: Even though Baltimore was the country's then-27thlargest TV market, the Ravens ranked in the NFL's top tier in total revenue...Forbes Magazine recognized the Ravens as having the NFL's second-fastest growing brand over the past three years...Cass keyed fundraising efforts for the \$100,000 renovation of Collington Square School's playground. 2006: Saluted by former NFL commissioner Paul Tagliabue for input to the revenue-sharing plan of the NFL Collective Bargaining Agreement...Initiated fundraising after Hurricane Katrina, resulting in \$1.2 million donated from the Ravens...Though dismissed by Cass, was mentioned prominently by media as a possible successor to Tagliabue...Instrumental in raising \$1.2 million to refurbish Baltimore Polytechnic Institute's football stadium, allowing all 18 Baltimore City public high schools to play at least two games per season at the venue. 2004: Was named team president in April, becoming Steve Bisciotti's first hire as new owner of the Ravens...Brought a wealth of business knowledge, legal and negotiating expertise to the club...Orchestrated a midseason move to the team's new facility in Owings Mills, coupling football operations and corporate into one complex.

1972-2003: (with Wilmer, Cutler & Pickering) Was a partner of the D.C.-based law firm of Wilmer, Cutler & Pickering for 31 years...Was chairman of the firm's Business Transactions Section and a member of its Management Committee...Had a general corporate and securities practice, representing companies and entrepreneurs in complex corporate partnership and securities transactions. 2003: Counsel to the Independent Commission of the US Olympics Committee. 2002: Was counsel to the owner of the NBA's Charlotte Hornets in the team's relocation to New Orleans. 2000: Represented Steve Bisciotti in the purchase of the Ravens from the Modell family. 1999: Represented the estate of Jack Kent Cooke in the sale of the Washington Football Team to Daniel Snyder. 1992-93: Retained by the NFL as an advisor pursuant to the Collective Bargaining Agreement with players. 1980s: Represented Cowboys owner Jerry Jones in the acquisition of the team and Texas Stadium, advising him on a variety of matters, including sponsorship contracts, the Collective Bargaining Agreement and salary cap, NFL broadcast arrangements, NFL Internet policies, stadium financing, estate planning, local broadcast partnerships

DICK CASS

and the NFL substance abuse programs. **1979:** Promoted to partner of Wilmer, Cutler & Pickering law firm. **1972:** Served his first year as a member of WCP.

COLLEGE: Graduated Phi Beta Kappa from Princeton in 1968...A knee injury, coupled with surgery, kept him from athletics his first two years...Played rugby as a junior and senior...Graduated from Yale Law School in 1971.

PERSONAL: Clerked for a federal judge in Connecticut for a year before joining WCP, a firm with global offices...Father was an officer in the Coast Guard...As a child, Dick moved around the country with his parents, making stops in Virginia, Maryland, Michigan, California, Washington, D.C., Florida and Massachusetts...Graduated from Mercersburg (PA) Academy, where he was student body president and captain of the football, basketball and baseball teams...He serves on boards for the Greater Baltimore Committee, Kennedy

Krieger Institute and Baltimore Community Foundation...He has served on the boards of trustees for both Princeton and Mercersburg Academy...In 2006, Dick donated a kidney to a close friend...Dick's wife, Heather, owns an architecture firm, Cass and Associates...She is also a graduate of Yale (School of Architecture) and is a Fellow of the American Institute of Architects...Their daughter, Courtney, is a Columbia graduate who taught in New York City public schools for three vears and has since earned a law degree from the University of Virginia...She is currently the executive director of Teach for America Baltimore and has two sons with her husband, Ryland Sumner...Dick and Heather's son, Willy, is a graduate of Yale University (biomedical engineering, 2008) and the University of Maryland Medical School (2015)...Willy lives with his wife, Madelaine, and their daughter in New York City, where he is doing his residency at the Weill Cornell Medical Center (focus on general surgery).

RAVENS PRESIDENT DICK CASS



In his 18th year as president of the Ravens, Dick Cass (pictured right) has played an integral role in the organization's success. In the above photo, Cass is joined by Ravens owner Steve Bisciotti (far left) and Pro Football Hall of Famers (from left to right) Ozzie Newsome, Ray Lewis, Lenny Moore and Jonathan Ogden.



Throughout his time with the Ravens, Dick Cass has led the organization's commitment to making a positive impact on the Baltimore community. Many of the Ravens' outreach initiatives, including multiple playground builds (above) for local children, were spearheaded by Cass.



Dick Cass (far right) watches practice with owner Steve Bisciotti (left) and EVP Ozzie Newsome (middle). Cass oversees every area of the Ravens organization, including player and staff personnel, the coaching team, corporate sales, communications and business ventures.



Led by Dick Cass, the Ravens have had a longstanding commitment to social justice reform. In recent years, a large number of Ravens players, including Anthony Levine Sr., Justin Tucker and Marlon Humphrey (pictured above left to right), have joined in these efforts, with \$4.65 million being donated to local organizations.



ERIC DECOSTA

EXECUTIVE VICE PRESIDENT & GENERAL MANAGER

COLLEGE: COLBY BORN: 4/10/71, TAUNTON, MA EXP. (NFL/RAVENS): 26/26



ERIC DECOSTA's loyalty, love and pride for the Baltimore Ravens are unmatched. A pillar of the organization's well-laid foundation, DeCosta has been with the franchise since Day One, first beginning as an intern during the inaugural 1996 season and then ascending to the personnel department's chief decision-maker in 2019.

Prior to being named executive vice president and general manager — succeeding the legendary Ozzie Newsome — DeCosta, 50, received GM interview offers annually from multiple teams in recent years.

However, he never seriously considered leaving Baltimore. Simply put, Eric's respect for — and thorough understanding of — the Ravens' culture aligned perfectly with his pursuit of a dream job.

"I'm the kind of person who appreciates people who stick with things," DeCosta admits. "Even when I think about athletes I've admired, people I've admired, they've had long tenures in different places. But I love this community. My family is from this community. I love the people I work with day to day. Anyone who knows me knows that."

In 2007, Ravens owner Steve Bisciotti first approached DeCosta about becoming general manager one day. Years later, they decided Eric would continue to serve as Newsome's top lieutenant through 2018, helping groom him for the GM role and setting up a seamless transition.

"Did I have chances [to leave]? Yes," DeCosta shares. "Did I have a lot? Yes. Did I ever really consider it? Not really, because every time I'd go to bed thinking that maybe I would consider something, I'd wake up and say, 'What are you, crazy? You know you're going to have the job someday that you've dreamed about, so just wait and make it perfect."

From an outside perspective, the imminent ascension might have spawned challenges in DeCosta's relationship with Newsome. That was never the case, however, because the duo

"He's an outside-the-box thinker, but his football beliefs are based on substance, history and collected wisdom. He can see the unintended consequences that come with certain big decisions. He'll push the envelope to make sure we're covering all possibilities."

- Ravens EVP Ozzie Newsome on Eric DeCosta

has always had a remarkable connection — one that forged a rare professional partnership and an extraordinary friendship.

"Ozzie basically took a 25-year-old kid who had no experience in the NFL, who was so different from him, and gave me a chance and accepted me," DeCosta says fondly. "He and I have always been very different in a lot of ways, but so aligned. It's a special relationship in my life. I've learned a lot of football, but honestly, just a lot more about being a good person."

A graduate of the Ravens' "20/20 Club," which includes members of the personnel staff who started with the team as young assistants and grew into evaluators with more input, DeCosta quickly moved up the ranks. He was first a personnel intern (1996), then area scout (1997-2002), then director of college scouting (2003-08), then director of player personnel (2009-11) and then assistant GM (2012-18).

It became evident early in DeCosta's tenure that he was destined for NFL success. Brimming with passion, resourcefulness, a relentless attitude and an advanced aptitude, he quickly earned his co-workers' respect.

"When Ray Lewis walked into camp his first day, he never really was truly a rookie," Ravens SVP of football operations Pat Moriarty recalls. "He was Ray Lewis, our starting linebacker. [That same year of 1996], I think Eric was never 'Eric the Intern.' He was more than a scout."

Growing up in Taunton, MA, DeCosta set his sights on becoming an NFL GM from the age of 6. His interest first piqued in 1978, when, contrary to many of his friends who were Patriots and Broncos fans, he began to follow the Cowboys.

DECOSTA'S BALTIMORE JOURNEY

- 2019-21: EVP & GM, 2012-18: Asst. GM, 2009-11: Dir. of Player Personnel, 2003-08: Dir. of College Scouting, 1998-2002: Midwest Area Scout, 1997: Area Scout, 1996: Personnel Intern
- Assistant General Manager for Ravens' 2012 Super Bowl XLVII Title
- Midwest Area Scout for Ravens' 2000 Super Bowl XXXV Title
- Ravens drafted 19 Pro Bowlers during DeCosta's tenure of being Director of College Scouting through Assistant General Manager (2003-18):
 OLB Terrell Suggs, DT Haloti Ngata, P Sam Koch, G Ben Grubbs, G Marshal Yanda, FB Le'Ron McClain, RB Ray Rice, LS Morgan Cox (RFA), K Justin Tucker (RFA), DT Brandon Williams, FB Kyle Juszczyk, LB C.J. Mosley, T Ronnie Stanley, OLB Matthew Judon, CB Marlon Humphrey, FB Patrick Ricard (RFA), QB Lamar Jackson, T Orlando Brown Jr. & TE Mark Andrews



Ravens owner Steve Bisciotti (left) named Eric DeCosta the Ravens' new EVP & GM in 2019.

ERIC DECOSTA

"I was fascinated by the Cowboys and Tom Landry, Gil Brandt, Tex Schramm – the whole notion of scouting and building a football team," DeCosta states. "Doing things differently than all the other teams did back then really appealed to me."

Throughout much of his upbringing, Eric would study the NFL – particularly the draft – in a detailed manner that continuously amazed friends and family members.

His passion for the game of football was also quite evident on the field. Though, admittedly, he was never the biggest, fastest, smartest or most talented athlete, DeCosta was undoubtedly the hardest worker — someone always seeking ways to make himself better and gain a competitive edge.

While attending Colby College in Maine, the undersized linebacker went on to become a three-year captain and starter. He knew every assignment on the gridiron, holding himself to the highest of standards, all while inspiring teammates to reach new levels.

After graduating from Colby in 1992, DeCosta took part in a graduate coaching fellowship for the football team at Trinity University, where he would also earn a master's in English. But as time passed, he became uncertain about where a coaching path would lead. Looking to maximize his options, Eric applied to law school and prepared to pursue a new career, rather than cling to his football passion.

However, a chance encounter reinvigorated DeCosta's football pursuits in 1995, when he met someone who had completed an internship with Washington's NFL team. Upon learning of such NFL opportunities, Eric immediately sent resumes and letters to all 32 clubs. In response, he received rejection notices from all but one team — Washington — which hired him to serve as a training camp intern.

Thanks to that experience, DeCosta had finally — and successfully—broken into the NFL. The following year (1996), he landed the Ravens' personnel internship during their first-ever season. Coincidentally, he accepted Baltimore's offer the same day he learned that he had been placed on the University of Connecticut Law School waitlist.

"I was willing to take a chance," DeCosta affirms, "because I knew that once I got to Baltimore, I'd do everything to make the most of my opportunity."

The rest, as they say, is history – something bolstered by loyalty, love and pride from a man who helped build an organization, just as much as the organization built him.

1996-2021: (with Baltimore) 2020: The Ravens earned their third-straight playoff berth by posting an 11-5 regular season record...Baltimore's rushing attack finished No. 1 in the NFL (191.9 ypg) and produced the third-most yards (3,071) in a 16-game NFL season...Three players — QB Lamar Jackson (1,005), rookie standout RB J.K. Dobbins (805) & RB Gus Edwards (723) — rushed for over 700 yards each, while Jackson became the first QB in NFL history to surpass the 1,000-yard rushing milestone in multiple seasons...Drafted by DeCosta in the 2020 second round, Dobbins posted a 6.01 ypc average, which ranked No. 1 among all NFL RBs... Baltimore allowed the NFL's second-fewest points (18.9) and seventh-fewest yards (329.8) per game...CB Marlon Humphrey,

"I think the perfect word is seamless. He's had the experience of watching how Ozzie [Newsome] takes over a room – building a consensus, but [knowing] you have to make the final call. Building that strong consensus with great football minds is what has allowed Ozzie to have the success he's had, and I think Eric obviously understands that very well. The Ravens should be in great hands."

ESPN's Mel Kiper Jr. on DeCosta's transition to GM

whom DeCosta inked to a five-year contract extension in October, led the NFL with a Ravens' single-season record 8 FFs, also registering a team-high 11 PD...Rookie first-round draft pick LB Patrick Queen posted a team-high 105 tackles, while he was also the NFL's only defender with at least 70 tackles, 3 sacks, 2 FFs, 2 FRs, 1 INT and 1 defensive TD. 2019: In his first season as EVP & GM, was named The Sporting News 2019 NFL Executive of the Year...The Ravens produced a franchise-best 14-2 record, earning the AFC's No. 1 playoff seed...Led by unanimous NFL MVP QB Lamar Jackson, Baltimore became the first team ever to average 200 passing and 200 rushing yards per game in a season, also setting an NFL single-season rushing record (3,296 yards) and scoring an NFL-high 33.2 points per game...WR Marguise Brown, who DeCosta tabbed with the Ravens' first pick (25th overall), tied a franchise record for most receiving TDs (7) by a rookie...During the offseason, DeCosta signed free agent Pro Bowlers S Earl Thomas III and RB Mark Ingram II – and traded mid-season for standout CB Marcus Peters – all of whom earned All-Star honors again in 2019 as part of Baltimore's NFL-record-tying (Dallas, 2007) 13 players to be named to the Pro Bowl. 2018: TE Hayden Hurst and QB Lamar Jackson were selected in the first round...Jackson led the Ravens to a 6-1 record and AFC North title in the season's final seven games...Six rookies, including standouts Jackson, TE Mark Andrews, T Orlando Brown Jr. and RB Gus Edwards started multiple games. 2017: In the first round, selected Alabama CB Marlon Humphrey, who played in all 16 games (five starts) as a rookie...Ravens signed CB Brandon Carr and S Tony Jefferson to bolster the defense in free agency. 2016: Draft picks T Ronnie Stanley (No. 6 overall), G/T Alex Lewis (fourth round), CB Tavon Young (fourth) and RB Kenneth Dixon (fourth) all earned significant playing time as rookies...Ravens also signed key free agents WR Mike Wallace and S Eric Weddle, who earned his fourth Pro Bowl in his first year as a Raven (earned his fifth and sixth in '17 & '18). **2015:** WR Breshad Perriman (first) and TE Maxx Williams (second) were tabbed early in the draft...Also drafted DT Carl Davis (third), OLB Za'Darius Smith (fourth) and TE Nick Boyle (fifth), all of whom made important contributions. 2014: Ravens signed five-time Pro Bowl WR Steve Smith Sr. and RB Justin Forsett, who earned his first Pro Bowl, finishing fifth in the league with a career-best 1,266 rushing yards... Also drafted LB C.J. Mosley, a four-time Pro Bowler and the team's first-ever rookie Pro Bowler. 2013: Ravens signed Pro Bowl OLB Elvis Dumervil, DE Chris Canty and LB Daryl Smith as key free agents...Smith led the Ravens in tackles (123), and Dumervil was second with 9.5 sacks. 2012: Promoted to assistant general manager following the NFL Draft...Strong moves both in free agency and the draft helped Baltimore

ERIC DECOSTA

win Super Bowl XLVII...Free agent WR/RS Jacoby Jones, who earned his first Pro Bowl, rookie free agent K Justin Tucker, and draft picks OLB Courtney Upshaw (second round), G Kelechi Osemele (second round) and RB Bernard Pierce (third round) each made significant contributions en route to the title...Tucker, a four-time Pro Bowler, is the NFL's most accurate kicker (90.7%) historically, entering 2021. 2011: Baltimore signed key free agents FB Vonta Leach, who earned two Pro Bowls with the Ravens (2011-12), and S Bernard Pollard, who started 26 games in two seasons (2011-12)...Team selected CB Jimmy Smith (Colorado) in the first round and standout WR Torrey Smith (Maryland) in the second round. 2010: Ravens traded for Pro Bowl WR Anguan Boldin, added quality veteran free agent DE Cory Redding and strengthened team depth, including TEs Ed Dickson (third round) and Dennis Pitta (fourth round) through the draft. **2009**: Promoted to director of player personnel, following six successful seasons as scouting director...Ravens drafted All-Rookie team honoree T Michael Oher (first round, Ole Miss) and picked up CB Lardarius Webb (Nicholls State) in the third round...Also signed free agent K Billy Cundiff, who earned his first Pro Bowl in 2010. 2008: Instrumental in selecting Delaware QB Joe Flacco (18th overall), the Super Bowl XLVII MVP, and Rutgers RB Ray Rice, a three-time Pro Bowler... Also served on the eight-member committee to interview head coach John Harbaugh. 2007: Ravens drafted 2011 Pro Bowl G Ben Grubbs, the team's first-round pick (29th overall), and eight-time Pro Bowl G Marshal Yanda (Iowa) in the third round. 2006: Drafted All-Rookie Team standouts DT Haloti Ngata (12th overall), a five-time Pro Bowler, and S Dawan Landry (fifth round)...Baltimore also selected Pro Bowl P Sam Koch (sixth round) out of Nebraska. 2005: Selected All-Rookie Team honoree WR Mark Clayton (22nd overall) from Oklahoma, who had a record-breaking first year in Baltimore, and UNC C/G Jason Brown (fourth round). 2003: Was named director of college scouting...Drafted 2011 NFL Defensive Player of the Year and 2003 Defensive Rookie of the Year OLB Terrell Suggs, a seven-time Pro Bowler. 1998-2002: Was the Ravens' Midwest area scout...Researched and analyzed draft-day trades and evaluated free agent prospects for the pro personnel department...Worked with both college and pro scouting staffs on the draft and free agency. 1998: Was promoted to area scout after spending time in the fall of 1997 scouting the Midwest. **1996**: Hired as a personnel intern.

1995: (with Washington) First NFL experience was a training camp internship in Washington's personnel department.

1993-95: (with Trinity College) In a graduate fellowship, DeCosta coached the defensive line and linebackers while earning his master's degree in English. **1993:** Was an intern coach for Trinity's wide receivers.

COLLEGE: Earned degrees in English and the classics from Colby, receiving dean's list honors (1990-92)...Was a three-year football letterman and captain at LB...As a senior, was selected as the Millett Award recipient for outstanding athletic contributions over his four years...In 2017, received the Carl Nelson Sports Achievement award, an alumni honor recognizing significant achievement in the athletic world... From 2017-20, served on the Board of Visitors at Colby before joining the Board of Trustees in December of 2020.

PERSONAL: Attended Taunton (MA) HS, where he played FB and LB, earned three varsity letters, and as a senior, was voted team captain...Actively supports a number of different charities throughout the state of Maryland, focusing on children, families, animal welfare and nature conservation... Has assisted with countless fundraisers and charitable events for those organizations...DeCosta spent six years serving as a board member for the Maryland SPCA and is currently an ambassador for the organization...In addition to other board responsibilities, Eric was a celebrity judge at the charity's largest annual fundraiser, the March for the Animals, which raises over \$350,000 each year to help support the SPCA's mission to improve the lives of pets and people...Also serves on the Board of Trustees for the Irvine Nature Center, a nonprofit environmental educational center in Owings Mills, MD...From 2010-13, Eric interviewed high school candidates for the Ravens Scholars program...The initiative, which was created in 2010, awards a \$5,000 renewable scholarship (up to \$20,000 per scholar) to five local high school students each year...Eric and his wife, Lacie, are actively involved with The Family Tree, a nonprofit organization dedicated to preventing child abuse and providing families with solutions...In 2005, The Sporting News named DeCosta one of the top young stars in sports, while in 2008, he was selected to both the *Baltimore* Business Journal and Baltimore Magazine "40 Under 40" group...Eric and Lacie, and their daughter, Jane Elizabeth (18), a freshman at Penn State, and two sons, Michael Litz (14) and Jackson James (10), reside in Owings Mills.

FIRST-TEAM ALL-PRO RAVENS

In his 25 seasons with the Ravens, Eric DeCosta has helped Baltimore scout (and draft) 15 different players who have gone on to earn first-team All-Pro honors from the *Associated Press*. These 15 players tie (SF) for the NFL's third most since the Ravens' 1996 inception.

MOST DRAFT CHOICES TO EARN AP FIRST-TEAM AII-PRO SINCE 1996 RAVENS INCEPTION

Rk.	<u>Team</u>	<u>Players</u>
1.	Pittsburgh Steelers	17
2.	New England Patriots	16
3.	Baltimore Ravens	15
	San Francisco 49ers	15

AP FIRST-TEAM ALL-PROS DRAFTED BY BALTIMORE

- Marlon Humphrey[^] (1)
 Kelechi Osemele* (1)
- X Lamar Jackson[^] (1)
 X Ed Reed (5)
- ✗ Jamal Lewis (1)
 ✗ Ronnie Stanley[^] (1)
- X Jermaine Lewis (1)
 X Terrell Suggs (1)
- X Ray Lewis (7) X Adalius Thomas (1)
 - Tray Lewis (7) Addition Thomas (1)
- Chris McAlister (1)
 Marshal Yanda (2)
- ✗ Le'Ron McClain (1) (# of 1st-Team All-Pros)
- ✗ Haloti Ngata (2) (^ Current Raven)
- ✗ Jonathan Ogden (4)



JOHN HARBAUGH HEAD COACH

COLLEGE: MIAMI (OH)
BORN: 9/23/62, PERRYSBURG, OH
EXP. (NFL/RAVENS): 24/14



Super Bowl-winning head coach John Harbaugh – the 2019 NFL Coach of the Year – has led the Ravens to a playoff berth in nine (2008-12, 2014 & 2018-20) of his 13 seasons in Baltimore, and in 2012, captured the franchise's second World Championship.

Though he never wants it to be about him, it's impossible to ignore Harbaugh's significant success. Here's a look, entering the 2021 campaign:

- Since his 2008 Baltimore arrival, the Ravens have posted the NFL's fifth-most total victories (140).
- Under Harbaugh, Baltimore is one of four teams (NE, GB & Sea.) to earn the playoffs in nine of the past 13 seasons. The Ravens are also one of four teams (KC, Sea. & NO) to make the postseason in each of the past three seasons (2018-20).
- Harbaugh's 11 playoff victories rank as the fourth most by a head coach in the first 13 seasons of an NFL coaching career (Joe Gibbs – 16, Bill Belichick – 15 & Chuck Noll – 14).
- Harbaugh owns the most road playoff wins (eight) by a head coach in NFL history. Tom Landry (Dal.) and Tom Coughlin (Jax./NYG) are second with seven each.
- The Ravens' 11 playoff wins since 2008 tie (GB) for the NFL's second most (New England, 16). Of those Ravens' victories, an NFL-best eight have come on the road.
- Harbaugh is one of 10 coaches to earn at least nine playoff berths in his first 13 seasons (Tony Dungy – 11; Bud Grant & Marty Schottenheimer – 10; Harbaugh, Pete Carroll, Bill Cowher, Mike Holmgren, Chuck Knox, Mike McCarthy & Andy Reid – nine each).
- The 2012 Ravens won Super Bowl XLVII, 34-31, over the San Francisco 49ers in one of the most dramatic games in NFL history. Baltimore jumped to a 28-6 lead, but needed a critical goal-line stand late in the fourth quarter to help seal the victory. The Ravens overcame a furious secondhalf comeback and a 34-minute power outage at the Mercedes-Benz Superdome in New Orleans to clinch the franchise's second World Championship.
- Under Harbaugh's guidance, the Ravens have appeared

- in three AFC Championship games (2008, 2011, 2012) and have won at least one playoff game in seven of their nine postseasons with him as head coach.
- Harbaugh has led the Ravens to 129 regular season wins since 2008, ranking as the NFL's fifth most.
- Harbaugh is the only head coach in NFL history (since 1970 merger) to win a playoff game in each of his first four and five seasons. He is also the only head coach in NFL history to win a playoff game six of the first seven seasons of a coaching career.
- John and his younger brother, Jim (2011, 2012 and 2013), the former 49ers' head coach, are the only NFL head coaches to reach three conference championships in the first five seasons of a coaching career.
- With Harbaugh, the Ravens have a 77-27 mark at M&T Bank Stadium over the past 13 seasons, ranking as the NFL's third-best home record during that span (2008-20).
- In 2019, the Ravens posted a franchise-best 14-2 record. Baltimore won a team-record 12-straight games to close out the regular season, also earning the franchise's firstever No. 1 playoff seed.
- Coach Harbaugh has led the Ravens to four AFC North Division titles (2011-12, 2018-19).

From his job interview with the Ravens, to his first press conference, to his consistent action and talk about Baltimore, it is all about "the team" for Harbaugh. Signs can be seen around the Ravens' complex:

"The Team, The Team, The Team."

Despite his early success, "Harbs" diffuses accolades: "It's about us. It's about the team. It's about the players, the coaches, Steve [Bisciotti], Ozzie [Newsome], Eric [DeCosta] and the scouts. It's about Dick [Cass] and the support staff. It's about all of us pulling together to win – to be the best."

Unlike other NFL head coaches, "Harbs" took the road less traveled. Most NFL field bosses graduate from pro jobs that include the word "coordinator" after "offensive" or "defensive,"

COLLEGE/PRO TEAM YEARS POSITION 1984-86 Western Michigan Graduate Assistant 1987 1988 Strength & Conditioning 1989-94 University of Cincinnati...........Special Teams, TEs, OLBs, RBs 1995-96 1997 Philadelphia Eagles Special Teams Coordinator 1998-2006 2007 Philadelphia Eagles Secondary 2008-21



COACHING BACKGROUND



or they emerge from heading big-time college programs. Before becoming the Ravens' head coach in 2008, John was the Eagles' secondary coach (2007), and prior to that, Philadelphia's special teams coordinator (1998-2006) and a 14-year collegiate coach. (Harbaugh grew up learning about the game from his father, Jack, a longtime college coach.)

In 1998, then-Eagles head coach Ray Rhodes hired Harbaugh, who quickly established a reputation as one of the NFL's top special teams coaches. Subsequently, he was one of four assistants retained by Andy Reid in 1999.

Prior to hiring Harbaugh, the Ravens talked with over 40 people about the energetic coach. "Did we take a chance by hiring John? My belief is that you have to be willing to do things the masses don't, or you'll never separate yourself from the masses," stated team owner Steve Bisciotti. "We obviously picked the right person."

Simply put, Harbaugh strives to be the best. "We don't want to just win a championship. We want to be a championship team," he stated. "We want to become something. We seek the highest levels."

His teams are balanced, disciplined and hard-nosed. "We want to be the most physical team, but we also want to be the cleanest. Hard-hitting and playing with physicality does not mean dirty," he added.

ADDITIONAL RAVENS NOTES DURING HARBAUGH ERA:

Maintaining a strong defensive tradition during his time in Baltimore (2008-20), Harbaugh's defense has allowed the NFL's fewest scrimmage touchdowns (387), fewest points per game (18.9) and the second-fewest net yards per game (315.4). In 2018, Baltimore produced the NFL's No. 1 defense (292.9 ypg) and the No. 2 scoring defense (17.9 ppg). The Ravens finished four-straight seasons (2008-11) as the NFL's No. 3 scoring defense (fewest points allowed) – tying an NFL record for consecutive seasons ranking in the Top 3. Additionally, from 2014-16, Baltimore's defense was one of three teams (Den. & Sea.) to rank in the NFL's Top 10 in yards allowed each season. Harbaugh's red zone defense has also finished in the Top 5 in seven of his 13 seasons, including first overall in 2011 and second in 2014, 2012 and 2008.

The Ravens' offense has also experienced record-setting success during the Harbaugh Era. In 2019, Baltimore finished No. 1 in the NFL in points (33.2) and rushing yards (206.0) per game, while it was No. 2 in total yards (407.6). In 2019, the Ravens also became the first team ever to average 200 passing and 200 rushing yards per game in a season. Baltimore set a new NFL single-season rushing record (3,296) yards), besting the 1978 Patriots' 3,165. Additionally, in 2019, the Ravens set season team records for touchdowns (64), points (531), net yards (6,521), rushing yards (3,296) and first downs (386). This attack was led by unanimous NFL MVP QB Lamar Jackson, who accounted for a league-high 43 total TDs, including a league-best (and franchise-record) 36 passing scores. Jackson also rushed for 1,206 yards, setting a new NFL single-season record by a QB. A year later, in 2020, Baltimore's attack posted the second-most total TDs (55), points (468) and rushing yards (3,071) in franchise history. The 2020 Ravens also produced the NFL's No. 1 rushing attack (191.9 ypg), with their 3,071 rushing yards standing as the third most in a 16-game NFL season. (The Ravens own two of the Top 3 marks.)

Veteran receivers have shined during the Harbaugh Era, with Baltimore witnessing five 1,000-yard receiving seasons two by WR Derrick Mason (2008-09) and one each by WR Torrey Smith (2013), WR Steve Smith Sr. (2014) and WR Mike Wallace (2016). On the ground, the Ravens have had running backs eclipse the 1,000-yard rushing mark six times under Harbaugh's watch – four by RB Ray Rice (2009-12) and once each by RB Justin Forsett (2014) and RB Mark Ingram (2019). Entering 2021. Baltimore has rushed for 100-plus vards in 39-straight games, marking the second-longest streak in pro football history. Producing a revolutionary rushing attack the past several seasons, the Ravens have rushed for an NFLhigh 8,808 yards (183.5 ypg) since QB Lamar Jackson's rookie season (2018).

On special teams, an impressive six Ravens have earned 12 combined Pro Bowl honors while playing for Harbaugh: ST Brendon Ayanbadejo (2008), K Billy Cundiff (2010), RS Jacoby Jones (2012), K Justin Tucker (2013, 2016 & 2019-20), LS Morgan Cox (2015-16 & 2019-20) and P Sam Koch (2015). A byproduct of the Ravens consistently producing one of the NFL's top special teams units during Harbaugh's tenure, senior NFL writer Rick Gosselin ranked the Ravens in the Top 6 of his annual comprehensive ratings system in seven-consecutive seasons (2012-18). (This includes a No. 1 ranking in 2015.)

NFL ASSISTANT COACH: 1998-2007 (with Philadelphia) Harbaugh's special teams in Philadelphia were consistently ranked among the NFL's best. From 2000-05, the Eagles' units finished in the Top 10 in five of those seasons in *The* Dallas Morning News' special teams rankings. In 2001 and

"What separates John from a lot of different coaches is that he watches every player. He has a tremendous work ethic, he has a passion for it, and he works well [with the scouts]. He has tremendous credibility with the scouts because they know he's done the work. That's what I love; that's a joy. He has a strong opinion, but it's always backed up by the tape and by what he wants on this team, and the scouts and coaches always respect that."

- EVP & GM Eric DeCosta on John's involvement with the draft process

"I like the message that John brings. He doesn't talk like a guy who has been here for over 10 years. It's amazing how he tends to rejuvenate himself and his message, and we're lucky to have a leader like him."

- Ravens Owner Steve Bisciotti

2003, Philly ranked No. 1, according to senior NFL writer Rick Gosselin's composite (includes 22 kicking-game categories).

Following the 2001 season, Harbaugh was voted the NFL's Special Teams Coach of the Year by his peers. He was also named *The Dallas Morning News* Special Teams Coach of the Year that season. In just four seasons (1998-2001), Harbaugh elevated the Eagles' special teams from 29th to first in the NFL.

In 1999, the Eagles signed K David Akers, who had been working as a part-time waiter after brief kicking stints with Carolina, Atlanta and Washington. With Harbaugh's help, Akers became a three-time Pro Bowler. Harbaugh also worked with P Dirk Johnson, another "street" free agent, helping him record the then-Top 2 punting averages (38.4 in 2005 and 37.4 in 2004) in Eagles history. Under "Harbs," 15 Eagles earned Special Teams Player of the Week awards, while snapper Mike Bartrum was named to the Pro Bowl, and RS Reno Mahe led the NFL with a 12.8-yard punt return average in 2005.

COLLEGE COACHING CAREER: Among John's 37 years of coaching is a two-year stint (1995-96) as the assistant head coach at the University of Cincinnati, finishing 6-5 both seasons with the Bearcats. He coached 10 years on offense and four on defense at the collegiate level, launching his coaching career in 1984 at age 21 as a graduate assistant for his father at Western Michigan. In his second position at the University of Pittsburgh (1987), he was mentored by the legendary Sid Gillman, a Pro Football Hall of Famer. John also coached the tight ends at Pitt under head coach Mike Gottfried. While at Cincinnati (1989-96), Harbaugh coached special teams, tight ends, outside linebackers, running backs and was the recruiting coordinator.

Over eight years, Harbaugh recruited 27 starters for the Bearcats and tutored both the NCAA's top return man (former Raven Robert Tate, 34.3 KOR average in 1995) and

the second-ranked returner (current Ravens pass defense coordinator Chris Hewitt, 31.5 KOR average in 1993). John was part of a staff that helped Cincinnati produce three out of four winning seasons (1993, 1995-96) for the first time in 20 years.

"Harbs" also coached one season at Indiana in 1997 as the defensive backs coach/special teams coordinator, under former Ravens offensive coordinator Cam Cameron, and one year at Morehead State in 1988 as the defensive backs coach/special teams and strength and conditioning coordinator.

COACHING HONORS: Leading the 2019 Ravens to a franchiserecord 14-2 season and No. 1 seed in the playoffs, Harbaugh was named The Associated Press and PFWA NFL Coach of the Year. He was also named AFC Coach of the Year by the NFL 101 Awards and "Greasy" Neale Pro Coach of the Year (Maxwell Football Club) in 2019. In April 2014, Harbaugh was inducted into Miami (OH) University's "Cradle of Coaches Association" and was immortalized with an on-campus statue (see below). Harbaugh's statue joins existing Cradle of Coaches statues for Earl "Red" Blaik, Paul Brown, Carm Cozza, Paul Dietzel, Weeb Ewbank, Ara Parseghian, John Pont and Bo Schembechler. The Cradle of Coaches honors Miami graduates who have earned recognition as national collegiate or professional Coaches of the Year, who have been inducted into the College Football Hall of Fame or the Pro Football Hall of Fame, or whose teams won national collegiate or professional/Super Bowl championships.

HARBAUGH COACHING FAMILY: Harbaugh is from a football family. His father, Jack, is a 41-year coaching veteran who won the 2002 NCAA Division I-AA football championship as the head coach at Western Kentucky. His younger brother, Jim, who was the Ravens' starting QB in 1998, played 14 seasons in the NFL and was the San Francisco 49ers' head coach from 2011-14. (The University of Michigan hired Jim as its head football coach following the 2014 NFL campaign.) In a showdown that featured the first-ever NFL game between

HARBAUGH IMMORTALIZED WITH STATUE AT ALMA MATER

In April 2014, Harbaugh was inducted into Miami (OH) University's "Cradle of Coaches Association" and was immortalized with an on-campus statue.

"I don't think you can even express what something like this means. I've been trying to figure it out," Harbaugh said. "There's nothing like Miami. There's nothing like being back here. Words can't describe my gratitude for being part of this."

Both of John's parents, Jack and Jackie (pictured at right), his brother, University of Michigan head coach Jim Harbaugh, sister, Joani, wife, Ingrid (at right), and daughter, Alison (at right), all made the trip to Oxford, Ohio.

The cross-country visit from Jim (then head coach of the 49ers) was a surprise: "There have been a lot of proud moments, but I've never been more proud of [John] than I am today," Jim said. "I always prided myself on being the tallest Harbaugh, but that all changed today when they unveiled that statue."



MAKING HIS MARK

Entering 2020, John Harbaugh owns the fifth-best winning percentage (.617) among active NFL head coaches (minimum 75 games), compiling a strong 140-87 record (including playoffs).



ACTIVE HEAD COACHES / CAREER WINNING PERCENTAGE (Totals Include Regular Season and Playoff Games / Min. 75 Games)

Rk.	Coach	Team	Seasons	Record	Pct.
1.	Bill Belichick	Cleveland/New England	1991-95/2000-20	311-148	.678
2.	Mike Tomlin	Pittsburgh Steelers	2007-20	153-86-1	.640
3.	Sean Payton	New Orleans Saints	2006-20	152-89	.631
4.	Andy Reid	Philadelphia/Kansas City	1999-2012/2013-20	238-145-1	.621
5 .	John Harbaugh	Baltimore Ravens	2008-20	140-87	.617
6.	Bruce Arians	Indianapolis/Arizona/TB	2012/2013-17/2019-20	72-46-1	.609
7.	Pete Carroll	NY Jets/NE/Seattle	1994/1997-99/2010-20	156-104-1	.600

head coaches who are brothers, John's Ravens bested Jim's 49ers, 16-6, in a 2011 Thanksgiving Night primetime special. The Ravens, of course, then topped the 49ers, 34-31, in Super Bowl XLVII. The brothers' sister, Joani, is married to University of Georgia basketball coach Tom Crean.

COLLEGE: Harbaugh earned a degree in political science at Miami (OH), where he won the Football Scholar Athlete Award as a defensive back for the Redhawks. He earned his master's in physical education at Western Michigan.

PERSONAL: Devoted to his family and his Christian faith, John is most active in helping the Baltimore area be better for families. He earned the 2011 "Power of Excellence Award" from the (Ben) Carson Scholars for "demonstrating excellence in life and being a role model." He served on the board of the Port Discovery Children's Museum and is a contributor to numerous Baltimore-area events and charities. Also a willing volunteer, his wife, Ingrid, contributes to both the Helping Up Mission and Sarah's House. In 2020, the couple made significant donations to help fund the distribution of meals to healthcare workers serving on the frontlines of the COVID-19 pandemic.

Harbaugh is an advocate of the U.S. Military. The NFL awarded him its 2013 Salute to Service Award, acknowledging exceptional efforts by those in the league who honor and support military members. (Harbaugh was also a finalist for the award in 2011.) In 2012, Army Chief of Staff General Raymond Odierno presented him with the Outstanding Civilian Service Award. Harbaugh has also visited numerous military installations, including bases in the Persian Gulf as part of the inaugural NFL USO Coaches Tour (2009), the Naval Special Warfare Center in Coronado, Calif., (2011), Andrews Air Force Base – just two days after the capture of Osama Bin Laden (2011) – and undisclosed locations in Turkey and Afghanistan.

In 2008, Harbaugh also helped institute Military Appreciation Day, an annual event that takes place during Ravens training camp. Since its establishment, over 10,000 service members have enjoyed preferred seating and opportunities to meet Ravens players and coaches. Once the season begins, Harbaugh then invites wounded warriors to be his guests

at every Ravens home game. In 2017, he donated New Era hats to soldiers in Afghanistan. The hats represented all four of the major professional sports leagues and several from the NCAA as well. Additionally, he has purchased school supplies for children whose parents are serving in the military and has sent care packages to troops overseas.

A history buff, Harbaugh has taken the Ravens to Gettysburg, Pa., during offseason team activities to learn about the Civil War. Near the end of the 2017 training camp, he surprised the entire team by cancelling practice on two occasions, loading everyone on buses to visit The Pentagon and Arlington National Cemetery and another day visit to the National Museum of African American History and Culture in Washington, D.C. The trips were opportunities for players, coaches and staff to receive behind-the-scenes tours of the historic locations and show appreciation for what each represents.

John attended Pioneer (Ann Arbor, MI) HS, where he and brother, Jim, were inducted into the school's Hall of Fame in 2016. John and Ingrid have a daughter, Alison, who is a sophomore lacrosse player at the University of Notre Dame.



General Raymond Odierno, then-Chief of Staff of the Army, presented John Harbaugh with an Outstanding Civilian Service Award at Joint Base Myer-Henderson Hall, VA, on May 23, 2012.

HARBAUGH FAST FACTS

John Harbaugh has led the Ravens to a playoff berth in nine (2008-12, 2014 & 2018-20) of his 13 seasons, and in 2012, captured the franchise's second Super Bowl title. In 2019, Coach Harbaugh became the first Ravens coach ever to win *The Associated Press* NFL Coach of the Year Award.

Here are several more Harbaugh quick hits:

- Harbaugh owns the most road playoff wins (eight) by a HC in NFL history. Tom Landry (Dal.) and Tom Coughlin (Jax./NYG) are second with seven each.
- Under Harbaugh, Baltimore is one of four teams (NE, GB & Sea.) to earn a playoff berth in nine of the past 13 seasons. Baltimore is also one of four teams (KC, Sea. & NO) to make the playoffs in each of the past three seasons (2018-2020).
- In 2019, the Ravens posted a franchise-best 14-2 record. Baltimore won a team-record 12-straight games to close out the regular season, earning its first-ever No. 1 playoff seed.
- Coach Harbaugh has led the Ravens to four AFC North Division titles (2011-12, 2018-19).
- The Ravens' 11 playoff wins since 2008 tie (GB) for the second most in the NFL (New England 16).
- Under "Harbs," the Ravens have secured an appearance in three AFC Championship games (2008, 2011 & 2012).
- "Harbs" is the only head coach in NFL history to win a playoff game in each of his first four and five seasons.
- John and his brother, Jim (formerly of the 49ers), are the only head coaches to advance to three conference title games in the first five years as NFL bosses.
- Harbaugh is the only coach in NFL history to win a playoff game in six of the first seven seasons of a coaching career.
- In 2012, Harbaugh became the third coach (with Bill Cowher & Chuck Knox) since the 1970 merger to guide his team to the playoffs in each of his first five seasons.
- With the Ravens' 2014 playoff berth, Harbaugh became one of eight coaches in NFL history to make the postseason in six of their first seven seasons coaching.



With his daughter, Alison, by his side, John celebrated the Ravens' 34-31 Super Bowl XLVII victory over the San Francisco 49ers at the Superdome in New Orleans (2/3/13). CBS Sports' Jim Nantz interviewed Harbaugh on the victory stage.

HARBS IN THE PLAYOFFS

The Ravens own an 11-8 playoff record under head coach John Harbaugh, a mark that includes a 34-31 victory in Super Bowl XLVII vs. the San Francisco 49ers.

CAREER PLAYOFF WINNING PERCENTAGE (Active Head Coaches / Min. 6 Games)

Rk.	Coach	Record	Pct.
1.	Bill Belichick	31-12	.721
2.	Bruce Arians	5-2	.714
3.	John Harbaugh	11-8	.579
4.	Jon Gruden	5-4	.556
	Mike McCarthy	10-8	.556
6.	Andy Reid	17-15	.531



John Harbaugh's 11 playoff victories rank as the fourth most by a head coach in the first 13 seasons of an NFL coaching career.

MOST PLAYOFF WINS BY A HEAD COACH FIRST 13 SEASONS (Since 1970 Merger)

Coach (Team)	Playoff Wins	Seasons
Joe Gibbs (Was.)	16	1981-2004
Bill Belichick (Cle. & NE)	13	1991-2007
Chuck Noll (Pit.)	14	1969-81
John Harbaugh (Bal.)	11	2008-20

2020

- The Ravens earned their third-straight playoff berth and ninth overall under Harbaugh by posting an 11-5 regular season record...As the AFC's fifth seed, Baltimore won six-straight games including a 20-13 Wild Card battle at No. 4 Tennessee before falling, 17-3, in the Divisional Round at No. 2 Buffalo to close out the 2020 campaign...The Ravens advanced to the Divisional Round of the playoffs for the eighth time during Harbaugh's 13 years at the helm.
- The Ravens' rushing attack finished No. 1 in the NFL (191.9 ypg) and produced the third-most yards (3,071) in a 16-game NFL season...Baltimore had three players QB Lamar Jackson (1,005), rookie RB J.K. Dobbins (805) & RB Gus Edwards (723) rush for over 700 yards each, while Jackson became the first QB in NFL history to surpass the 1,000-yard rushing milestone in multiple seasons...Dobbins' 6.01 ypc average ranked No. 1 among all NFL RBs, while Jackson's 6.32 ypc average was No. 1 overall...TE Mark Andrews had 58 catches for 701 yards and 7 TDs, becoming the first TE in Ravens history with multiple seasons of at least 700 receiving yards and 7 receiving TDs... WR Marquise Brown posted team highs in receiving yards (769) and receiving TDs (8) on 58 catches.
- Baltimore allowed the NFL's second-fewest points (18.9) and seventh-fewest yards (329.8) per game...The Ravens also boasted the No. 2 third-down defense (34.0%) and produced a league-high 25 FFs...CB Marlon Humphrey led the NFL with a Ravens' single-season record 8 FFs, also registering a teamhigh 11 PD...S Chuck Clark tallied 96 tackles, 2 FFs, 2 FRs, 1.5 sacks, 1 INT and 1 D-TD, while OLB Matthew Judon led the team with 6 sacks and 21 QB hits...Rookie LB Patrick Queen posted a team-high 105 tackles, while he was also the NFL's only defender with at least 70 tackles, 3 sacks, 2 FFs, 2 FRs, 1 INT and 1 defensive TD.
- Seven Ravens players were voted to the 2020 Pro Bowl, tying the Chiefs, Packers and Seahawks for the NFL's most selections: T Orlando Brown Jr. (second), DE Calais Campbell (sixth), LS Morgan Cox (fourth), CB Marlon Humphrey (second), OLB Matthew Judon (second), FB Patrick Ricard (second) and K Justin Tucker (fourth).

2019

- The No. 1 AFC playoff seed Ravens (14-2) won a franchise-record 12-straight games to close out the regular season, before falling at home in the Divisional round, 28-12, to the Tennessee Titans...Baltimore's league-best 14-2 record set a franchise mark, topping the 13-3 campaign from 2006...The Ravens secured a playoff berth for the eighth time in Harbaugh's 12 seasons and won the AFC North for the fourth time (2011-12, 2018-19).
- The Ravens ranked No. 1 in points (33.2) and rushing yards (206.0) per game, while they were No. 2 in total yards (407.6)... Baltimore became the first team ever to average 200 passing and 200 rushing yards per game in a season...The Ravens set a new NFL single-season rushing record (3,296 yards), besting the 1978 Patriots' 3,165...Baltimore also set season team records for TDs (64), points (531), net yards (6,521), rushing yards (3,296), first downs (386) and fewest turnovers (15).
- Unanimous NFL MVP QB Lamar Jackson accounted for a league-high 43 total TDs, including a league-best (and franchise-record) 36 passing scores...Jackson also rushed for 1,206 yards (sixth most in the league), setting a new NFL single-season record by a QB...RB Mark Ingram II posted 15 total TDs, tying a single-season team record and ranking fourth overall in the NFL. He also rushed for 1,018 yards.
- Baltimore allowed the NFL's third-fewest points (17.6) and fourth-fewest net yards (300.6) per game...The Ravens boasted the league's No. 5 run defense (93.4 ypg) and were No. 6 vs. the pass (207.2 ypg)...During their 12-game winning streak (starting in Week 5), the Ravens allowed the NFL's fewest yards (268.9) and points (15.2) per game...Baltimore allowed just 18 TDs (a league low) in its final 12 games, also scoring six TDs of its own during this span...OLB Matthew Judon led the team with a career-high 9.5 sacks and four forced fumbles... CB Marlon Humphrey tallied 14 passes defensed and tied (CB Marcus Peters) for the team lead with three INTs.
- Thirteen Ravens were named to the Pro Bowl (below), tying the 2007 Cowboys for the most-ever selections on a Pro Bowl roster: TE Mark Andrews (first), T Orlando Brown Jr. (first), LS Morgan Cox (third), CB Marlon Humphrey (first), RB Mark Ingram II (third), QB Lamar Jackson (first), OLB Matthew Judon (first), CB Marcus Peters (third), FB Patrick Ricard (first), T Ronnie Stanley (first), S Earl Thomas III (seventh), K Justin Tucker (third) and G Marshal Yanda (eighth).

HEAD COACH JOHN HARBAUGH SEASON-BY-SEASON **13 Ravens Seasons** Year Record **Playoffs** (2008-20)2020 11-5 1-1 (Advanced to Divisional Round) 14-2 2019 0-1 (No. 1 Seed/Advanced to Div. Round) 10-6 0-1 (Advanced to Wild Card Round) 2018 2017 9-7 No playoff berth 2016 8-8 No playoff berth vs. AFC......96-60 2015 5-11 No playoff berth 2014 10-6 1-1 (Advanced to Divisional Round) 2013 No playoff berth 8-8 Playoffs Record11-8 2012 10-6 4-0 (Won Super Bowl XLVII) Playoffs Home Record2-2 1-1 (Advanced to AFC Championship) 2011 12-4 2010 12-4 1-1 (Advanced to Divisional) 2009 9-7 1-1 (Advanced to Divisional) 2008 11-5 2-1 (Advanced to AFC Championship)

2018

- Winning six of its last seven games all with QB Lamar Jackson as the starter – Baltimore (10-6) captured its first AFC North Division title since 2012 (and fifth ever), earning a playoff berth for the seventh time during Harbaugh's 11-year tenure... The Ravens returned to the postseason for the first time since 2014, but fell at home in the Wild Card round, 23-17, to the Los Angeles Chargers.
- The Ravens produced the NFL's No. 1 defense, allowing 292.9 yards per game...Baltimore also permitted the league's secondfewest points per game (17.9), just behind Chicago's 17.7... With 2018 Pro Bowlers LB C.J. Mosley (fourth), S Eric Weddle (sixth) and DT Brandon Williams (first), Baltimore ranked No. 1 in total defense for the second time (2006) in team history...The Ravens have produced a Top 10 defense in eight of Harbaugh's 11 seasons at the Ravens' helm.
- Boasting the NFL's No. 2 rushing attack (152.6 ypg), the Ravens racked up the second-most rushing yards (2,441) in franchise history...Baltimore also produced a franchise-record 5,999 total yards...Over the team's final seven games (with Jackson as starter), Baltimore piled up an NFL-high 1,607 rushing yards (229.6 ypg)...RG Marshal Yanda earned his seventh Pro Bowl nod, helping Jackson finish with the NFL's most rushing yards (695) by a QB.
- K Justin Tucker (a Pro Bowl first alternate) made 35-of-39 FGAs and scored a franchise-record 141 points for the third-straight season, becoming the NFL's only kicker to surpass the 140 mark in each of the past three years (2016-18)...Baltimore ranked fifth in the NFL in punt return average (11.5), with RS Cyrus Jones posting the league's fourth-best mark (13.2).

2017

- · Winning six of its last nine games, Baltimore finished second in the AFC North with a 9-7 record, falling one game short of earning a playoff berth (lost on tiebreaker with Buffalo) for the seventh time in Harbaugh's 10-year tenure...The Ravens needed a home win over Cincinnati in Week 17 to make the 2017 playoffs... However, Baltimore's hopes were dashed when the Bengals produced a 49-yard touchdown pass on fourth-and-12 with just 44 seconds remaining to earn a hard-fought, 31-27 victory that closed out the season in heartbreaking fashion.
- The Ravens produced NFL bests in interceptions (22), takeaways (34) and shutouts (3 – the most in a season since the 2003 Patriots)...Baltimore's +17 turnover differential ranked No. 1 in the NFL, while its defensive passer rating (72.4) and 5 defensive touchdowns (tied with Det. & Phi.) were each second best...Baltimore allowed just 18.9 points per game, which ranked sixth best in the league...It marked the seventh time during the John Harbaugh Era (since 2008) that the Rayens produced a Top 10 scoring "D."...Behind Pro Bowlers LB C.J. Mosley, OLB Terrell Suggs and S Eric Weddle, Baltimore's defense ranked 12th overall (325.1 ypg).
- · Over the season's last nine games, Baltimore scored the NFL's second-most points per contest (29.4)...During this span, the Ravens also ranked No. 1 in fewest giveaways (5) and No. 2 in sacks allowed (10)...Baltimore finished the year ranking ninth overall in points per game (24.7) and seventh (tied) in both giveaways (17) and sacks allowed (27).

 Football Outsiders tabbed Baltimore's special teams as the NFL's No. 1 overall unit in 2017...The Ravens' ranking (9.2%) was the NFL's eighth highest in a season since 1986...In the annual special teams report from senior NFL writer Rick Gosselin, Baltimore ranked in the league's Top 5 for six-straight seasons (No. 4 in 2017)...The most accurate kicker in NFL history, K Justin Tucker connected on 34-of-37 FGAs and all 39 PATs to earn firstalternate Pro Bowl honors...P Sam Koch posted NFL bests in both punts inside the 10 (16) & 20 (40), with the 40 boots inside the 20 setting a new franchise record...Baltimore also ranked No. 1 in kickoff return average (27.5), No. 5 in punt return average (10.1) and No. 1 in opponent KOR average (18.6).

2016

- The Ravens finished second in the AFC North with an 8-8 record (4-2 in division play) behind the 11-5 Pittsburgh Steelers...The Ravens entered Game 15 at Pittsburgh with the opportunity to tie for first in the division, but dropped a dramatic 31-27 decision when the Steelers scored the winning TD with 9 seconds left... Baltimore played the NFL's second-most games (12) that were decided by 8 points or fewer...In posting a 6-2 record at M&T Bank Stadium, the Ravens boasted the NFL's No. 1 defense in both points (14.8) and yards allowed (260.3) at home.
- Through the first 12 games, Baltimore's defense ranked No. 1 in the NFL in yards allowed, and the unit finished seventh overall (322.1 ypg). (The Ravens became one of three teams – Den. & Sea. – to rank in the NFL's Top 10 defenses from 2014-16.)... Allowing 89.4 rushing yards per game, the Ravens ranked No. 5 vs. the run...Baltimore's ninth-ranked pass defense (232.8 ypg) tied (KC & SD) to produce the NFL's most INTs (18)...Earning his second Pro Bowl in three seasons, ILB C.J. Mosley helped the Ravens allow the league's ninth-fewest points (20.1 ppg), while free agent acquisition S Eric Weddle was spectacular in registering a team-high 4 INTs (tied with Mosley) and a careerhigh 13 PD.
- QB Joe Flacco set a single-season franchise record by throwing for 4,317 yards, adding 20 TDs...TE Dennis Pitta produced 729 receiving yards while leading the NFL in catches (86) by a TE. (Pitta also set the Ravens' single-season TE record for receptions.)...Pro Bowl FB Kyle Juszczyk led the league in receptions (37) and receiving yards (266) by a fullback, while also serving as a lead blocker for RB Terrance West (774 yards)...G Marshal Yanda earned his sixth-consecutive Pro Bowl honor, marking the longest active streak among NFL guards, and C Jeremy Zuttah was selected to the All-Star game as an alternate.
- In earning his second Pro Bowl and becoming a unanimous first-team All-Pro selection, K Justin Tucker produced perhaps the greatest season ever by an NFL kicker...Tucker scored a single-season franchise-record 141 points, connecting on 38-of-39 FGs (lone miss was a block) and 27-of-27 PATs...Tucker's 38 FGs ranked first in the NFL, while he was 10-for-10 from 50-plus yards, tying (Blair Walsh, 2012) for the most such kicks in NFL single-season history...Amazingly, an NFL single-season record 24 of Tucker's 38 FGs made came from 40 yards or beyond (he was 24-of-24 on such boots)...LS Morgan Cox earned his secondstraight Pro Bowl invitation.

2015

 The Ravens finished third in the highly-competitive AFC North, posting a 5-11 record...It marked just the second time Baltimore

did not make the playoffs in Harbaugh's eight seasons...The Ravens had 20 players on Injured Reserve (NFL's second most), including eight key starters (DE Chris Canty, QB Joe Flacco, RB Justin Forsett, TE Crockett Gillmore, T Eugene Monroe, WR Steve Smith Sr., OLB Terrell Suggs and C Jeremy Zuttah)...Baltimore played an NFL-record 14 games decided by 8 points or fewer (tied, 1994 NY Giants) and played an NFL-high (tied, Chicago) seven games decided by 3 points or fewer (4-3 record).

- Despite starting four different QBs (Joe Flacco, Matt Schaub, Jimmy Clausen & Ryan Mallett) for the first time in franchise history, Baltimore posted the then-second-most total net yards (5,749) in team annals...The Ravens also set a franchise record by averaging 266.9 passing yards per game, thanks in part to a unit that allowed the NFL's third-fewest sacks (24)...Leading the O-line was G Marshal Yanda, who earned his fifth-straight Pro Bowl nod...WR Kamar Aiken finished with team highs in catches (75), receiving yards (944) and receiving TDs (5).
- The Ravens boasted the NFL's top overall special teams unit, ranking No. 1 in both senior NFL writer Rick Gosselin's annual comprehensive ratings system and the Pro Football Focus rankings It was Baltimore's fourth-straight ranking in Gosselin's Top 5...P Sam Koch and LS Morgan Cox (a "need" player) earned their first Pro Bowl honors, with Koch posting a 42.9 net average (second in the NFL) and allowing 5.0 yards per return (the NFL's second-best figure)...The Ravens blocked a kick (2 PATs, 2 FGs and 1 punt) in five-straight contests, a feat that had not been accomplished since 1983 (Atlanta)...Baltimore's 5 blocked kicks in 2015 tied (Oakland) for the NFL's most.
- The Ravens ranked No. 8 in total defense, marking the 11th time the unit finished in the NFL's Top 10 in 13 seasons (2003-15)...In the season's final eight games, Baltimore posted the NFL's No. 2 overall defense and the No. 1 pass defense...Second-year LB C.J. Mosley tallied 116 tackles, 4 sacks and 7 PD, adding 1 FF and a 41-yard FR-TD...OLB Elvis Dumervil, whose leadership was valuable in the absence of OLB Terrell Suggs (Achilles tear), posted a teamhigh 6 sacks and made the Pro Bowl as an alternate.

2014

- The Ravens produced a 10-6 regular season record, earning their sixth playoff berth in seven seasons...Baltimore, one of three AFC North teams to make the postseason, finished third in the division behind Pittsburgh (11-5) and Cincinnati (10-5-1), but advanced to the Divisional Playoff round after capturing a 30-17 Wild Card victory in the Steel City...The Ravens' bid to reach their fourth AFC Championship game under Harbaugh was cut short in New England, where Baltimore fell to the Patriots, 35-31, after holding two 14-point leads during a thrilling battle.
- The Ravens set single-season franchise records by scoring 409 points and producing 5,838 yards (since broken) of offense... Baltimore gave up just 19 sacks (second fewest in team history), which ranked only behind Denver's 17 as the NFL's fewest allowed... QB Joe Flacco tallied career bests in yards (3,986, since surpassed) and touchdown passes (27), while key free agent addition WR Steve Smith Sr. reached the 1,000-yard receiving milestone for the eighth time in his career (1,065 yards on 79 catches)...WR Torrey Smith posted 11 receiving TDs, the second most in Ravens single-season history...First-time Pro Bowl RB Justin Forsett produced a career-high 1,266 rushing yards (the NFL's fifth most) and led the league in runs of 20-plus yards (a team-record 17); Forsett's single-season franchise-record 5.4 rushing average also ranked as the NFL's No. 1 mark among running backs.

- Led by OLB Terrell Suggs and 2014 Pro Bowl selections OLB Elvis Dumervil and rookie LB C.J. Mosley, Baltimore racked up the NFL's second-most sacks (49, tied with Philadelphia), boasted the No. 2 red zone defense (42.6) and allowed the fourth-fewest rushing yards per game (88.3).
- P Sam Koch produced the NFL's No. 3 gross average (47.4) and No. 1 net average (43.3), setting the Ravens' single-season records for each...Highlighted by his third-career 108-yard KORTD, RS Jacoby Jones ranked second in the NFL in KOR average (30.6)...As a team, the Ravens were No. 1 in the league with a 28.3-yard KOR mark.

2013

- For the first time since Harbaugh's 2008 arrival, Baltimore did not make the playoffs, falling one game short with an 8-8 mark and placing third in the AFC North...Baltimore played an NFL-high nine games decided by 3 points or fewer, compiling a 5-4 record in those contests...How close were the Ravens to making the playoffs? They were tied 17-17 near the end of the third quarter in the season-ending loss at Cincinnati, needing a victory to secure what would have been their sixth-straight postseason berth.
- OLB Terrell Suggs (10) and OLB Elvis Dumervil (9.5) combined for 19.5 sacks, with Suggs earning his sixth Pro Bowl invite...NT Haloti Ngata was elected to his fifth Pro Bowl, while CB Lardarius Webb's 22 PD ranked as the NFL's second most.
- WR Torrey Smith tallied 1,128 receiving yards, the second most in single-season team history (Michael Jackson 1,201 in 1996) and had a career-high 65 catches, posting the NFL's fifth-best yards-per-catch average (17.4)...Undrafted rookie WR Marlon Brown's 7 receiving TDs tied (Torrey Smith, 2011) for the most by a rookie in team history, while he also finished second (Smith, 2011) in catches (49) and receiving yards (524) by a Ravens' rookie...G Marshal Yanda also earned his third Pro Bowl honor.
- Pro Bowl K Justin Tucker set franchise records in FGs made (38) and FGs attempted (41) and produced a then-franchise-record 140 points (tied for sixth in NFL)...Tucker also had 6 FGs of 50-plus yards and kicked 3 game-winning FGs, including a team-record 61-yarder at Detroit.

2012



CHAMPIONS

• The Ravens captured a second-consecutive AFC North title with

SUPER BOWL

- a 10-6 mark before sweeping four playoff games to win Super Bowl XLVII: 24-9 over the visiting Colts on Wild Card weekend; 38-35 in double overtime at Denver in the Divisional Round; 28-13 at New England in the AFC Championship shutting out the Patriots, who owned the league's top offense, in the second half; and then topping the 49ers, 34-31, in New Orleans at the Mercedes-Benz Superdome after jumping to a 28-6 third-quarter lead...Showing a resolve that was a hallmark of that championship team, the Ravens overcame a three-game December losing streak and 53 games lost to defensive starters to win the title.
- Baltimore set a then-franchise record by scoring 398 points, averaging the NFL's 10th-most points per game (24.9)...The Ravens scored a team-record 254 points at home, producing the NFL's

fourth-best home average of 31.8 ppg...Baltimore also surrendered just 16 give-aways, setting a franchise single-season record low.

- The Ravens' special teams units were spectacular: In addition to posting a league-best (tied, Darius Reynaud) 3 kick return TDs (108- & 105-yard KORs and 63-yard PR), WR/RS Jacoby Jones led the NFL in KOR average (30.7)...Rookie K Justin Tucker, an undrafted free agent signing, made 30-of-33 FGAs (90.9%), producing the second-best success rate in Ravens single-season history and the second-best mark by a rookie kicker in NFL history.
- Six Ravens earned Pro Bowl honors: S Ed Reed (ninth), DT Haloti Ngata (fourth), FB Vonta Leach (third), RB Ray Rice (third), G Marshal Yanda (second) and Jones (first).
- En route to winning Super Bowl XLVII, the Ravens produced one of the most electrifying postseasons in NFL history by averaging 410.3 yards of offense per game (134.8 rush & 275.5 pass), scoring 31.0 points per contest and allowing just 22.0...WR Anguan Boldin recorded 22 catches for 380 yards and 4 TDs, while Jones posted a 29.4-yard receiving average (5 for 147), catching TDs of 70 and 56 yards (Jones also had a 108-yard KOR-TD in the Super Bowl.)... With a 3-TD performance vs. the 49ers, QB Joe Flacco threw 11 TD passes in the postseason, tying the NFL single-postseason record shared by Joe Montana (1989) and Kurt Warner (2008)... Flacco finished the Super Bowl 22-of-33 for 287 yards to produce a 124.2 rating (eighth-best mark in SB history) and earned game MVP honors...The Ravens' defense was also stout during the playoffs, registering 10 takeaways (6 INTs and 4 FRs) to produce a +6 turnover differential.

2011

- Producing a second-straight 12-4 record (13-5 overall), Baltimore won the AFC North, sweeping the division for the first time in team history...The Ravens were 6-0 against playoff teams (7-1 including postseason), matching Green Bay as the only clubs to go undefeated in division play and against other postseason qualifiers...In what was a franchise first, the Ravens also went unbeaten at home (9-0 with a playoff win over Houston)... Baltimore earned a 20-13 Divisional Round victory over the Texans, and then fell, 23-20, in a heartbreaking AFC Championship thriller at New England.
- The Ravens' defense, which finished No. 3 in the league in fewest points permitted (16.6) for the fourth-straight year, tied an NFL record for consecutive seasons of being in the Top 3 for points allowed.
- RB Ray Rice produced a career-high and NFL-best 2,068 yards from scrimmage, ranking second in rushing (1,364)...Rice also set a team mark with 15 total TDs...WR Torrey Smith was third among NFL rookies with 841 receiving yards (50 catches); his receptions and yards, plus 7 TDs, set new Ravens first-year standards.
- Eight Ravens earned Pro Bowl honors: LB Ray Lewis (13th), S Ed Reed (eighth), OLB Terrell Suggs (fifth), DT Haloti Ngata (third), FB Vonta Leach (second), Rice (second), G Ben Grubbs (first) and G Marshal Yanda (first)...Suggs was also named the 2011 Associated Press Defensive Player of the Year, marking the fourth time a Raven has won the honor (Reed - 2004 and Lewis - 2003 & 2000).

2010

 Baltimore tied Pittsburgh for the best record in the division at 12-4, but lost the AFC North on the division-record tiebreaker (5-1 to 4-2)...Baltimore, Indianapolis (a then-NFL record nine in a row)

and Philadelphia became the only teams to make the playoffs from 2008-10...The 2010 campaign also marked the first time the Ravens ever earned the postseason three years in a row (the Ravens later extended their record to five years in 2012).

- In the Wild Card game at Kansas City, the Ravens prevailed 30-7...Baltimore then dropped a 31-24 Divisional Round contest at Pittsburgh, which advanced to the Super Bowl...Harbaugh became the first head coach in NFL history to take over a sub-.500 team and then win a playoff game in each of his first three seasons (2008-10).
- Five Ravens earned Pro Bowl honors: K Billy Cundiff (first), LB Ray Lewis (12th), DT Haloti Ngata (second), S Ed Reed (seventh) and OLB Terrell Suggs (fourth)...WR Anguan Boldin tallied team highs with 64 catches and 837 receiving yards, while QB Joe Flacco threw 25 TD passes and a career-high passer rating (93.6)...RB Ray Rice finished with 1,776 yards from scrimmage, the NFL's third most.

2009

- After posting a 9-7 record, the Ravens produced their sixth playoff team of the decade (2000-09)...Behind the NFL's ninthranked scoring offense (24.4 ppg) and a defense that finished third in total yards (300.5 ypg) and points allowed (16.3 ppg), the Ravens upended the Patriots (33-14) in the Wild Card round, becoming the first road team to win a playoff game at New England since 1978.
- For the first time in team history, Baltimore had a 3,000-yard passer (Joe Flacco - 3,613), 1,000-yard rusher (Ray Rice - 1,339) and 1,000-yard receiver (Derrick Mason - 1,028) in the same season.
- Five Ravens were voted into the Pro Bowl, including LB Ray Lewis (11th), FB Le'Ron McClain (second), DT Haloti Ngata (first), S Ed Reed (sixth) and Rice (first), who tallied the NFL's secondmost yards from scrimmage (2,041)...Rookie T Michael Oher, who started all 16 games, finished second for Diet Pepsi Rookie of the Year (NFL.com fan vote) and earned All-Rookie team honors.

2008

- In Harbaugh's initial Baltimore season, the Ravens produced an 11-5 record and advanced to the AFC Championship game... Baltimore won the Wild Card game at Miami (27-9) and the Divisional game at the AFC's top-seeded Tennessee Titans, 13-10...Pittsburgh, the eventual Super Bowl champion, stopped the Ravens (23-14) in the AFC title matchup at Heinz Field...This first Harbaugh/Ravens team tied the NFL record (since 1978) for turnarounds by a head coach taking over a sub-.500 team...The Ravens' 2-1 playoff record following that regular season campaign established a new league standard in this same category... With the 13 total victories in 2008, Harbaugh set the NFL record for the most wins ever by a rookie head coach starting a rookie quarterback (Joe Flacco).
- Baltimore's stifling defense ranked No. 2 in the NFL by allowing 261.1 yards per game and was No. 3 in points allowed per game (15.3)...The Ravens also produced an NFL-best 26 INTs, including five returned for touchdowns...S Ed Reed tied his career high (2004) with a league-leading 9 INTs.
- Five players earned Pro Bowl honors: LB Ray Lewis (10th), Reed (fifth), ST Brendon Ayanbadejo (third), OLB Terrell Suggs (third) and FB Le'Ron McClain (first)...Flacco, who became the first rookie QB ever to win two playoff games, was named the Diet Pepsi Rookie of the Year (NFL.com fan vote).



CHRIS HORTON SPECIAL TEAMS COORDINATOR

COLLEGE: UCLA BORN: 12/29/84, LOS ANGELES, CA EXP. (NFL/RAVENS): 11/8 (3 PLAYING / 8 COACHING)



CHRIS HORTON is in his third season leading the Ravens' exceptional special teams group. Since joining the team in 2014, Horton has helped Baltimore's units perform exceptionally over the last several seasons. In 2020, K Justin Tucker, the most accurate kicker in NFL history, connected on 26-of-29 FGAs, including a 55-yard game-winner in Week 14 at Cleveland, en route to earning his fourth Pro Bowl nod. Tucker has scored more than 130 points in five-straight seasons (2016-20), tying an NFL record for consecutive seasons with 130-plus points (Stephen Gostkowski, 2011-15, & David Akers, 2008-12). In 2019, Tucker earned first-team All-Pro honors after converting 28-of-29 FGAs (96.6%) and scoring a franchise-record 141 points for the fourth-straight season. He was the NFL's only kicker to surpass the 140 mark in each of the four years from 2016-19. For many seasons, the Ravens have been near the top of special teams rankings. In the annual special teams report from senior NFL writer Rick Gosselin, Baltimore has ranked in the NFL's Top 6 for eight of the past nine seasons (2012-20), including first in 2015. The Ravens' unit finished ranked sixth in Gosselin's 2020 report. (Gosselin's report is considered by many as a strong special teams measuring stick.) In 2018, Tucker made 35-of-39 FGAs. (His misses were from 53 and 65 yards, and he had 2 kicks blocked.) In the annual special teams DVOA (Defense-adjusted Value Over Average) ratings from Football Outsiders, a popular metric for analyzing and comparing each play to the league average based on a number of variables, Baltimore has finished in the Top 10 every year since 2012, including a Top 6 finish in seven-consecutive seasons (2012-18) and a Top 3 finish in four-consecutive seasons (2012-15). In 2018, the Ravens also ranked fifth in the NFL in punt return average (11.5), with CB/RS Cyrus Jones posting the league's fourth-best mark (13.2).

ADDITIONAL COACHING HIGHLIGHTS: In 2014, Horton entered the NFL coaching ranks with the Ravens working

with the team's OLBs. Horton played safety for four seasons in the NFL with Washington (2008-11) after being selected in the seventh round of the 2008 NFL Draft.

2014-20: (with Baltimore) 2020: K Justin Tucker earned his fourth Pro Bowl after connecting on 26-of-29 FGAs, including a 55-yard game winner in Week 14 at Cleveland...Rookie WR Devin Duvernay returned a kickoff 93 yards for a TD, marking 1 of only 7 KOR-TDs during the 2020 NFL season... Duvernay became the fifth Ravens rookie and the youngest Raven (23 years, 16 days) in franchise history to register a KOR-TD...Baltimore's 26.7 KOR average ranked as the NFL's second-best mark in 2020...P Sam Koch was the NFL's only punter to have at least 20 punts downed inside the 20 (22) with no more than 1 TB...LS Morgan Cox was named firstteam All-Pro and earned his fourth Pro Bowl...Rookie WR James Proche II returned 23 punts for 198 yards (8.6 avg.), earning PFWA All-Rookie special teams honors. 2019: Ravens recorded a franchise-best 14-2 record en route to their second-straight AFC North title...Tucker earned his third Pro Bowl nod after connecting on 28-of-29 FGAs...In Week 6, he became the fastest pure kicker in NFL history (118 games) to score 1,000 career points. 2018: Tucker (a Pro Bowl first alternate) made 35-of-39 FGAs (his misses were from 53 and 65 yards, and he had 2 kicks blocked)...Ravens were fifth in NFL punt return average (11.5) and sixth in the annual special teams report compiled by senior NFL writer Rick Gosselin. 2017: Football Outsiders tabbed Baltimore's special teams as the NFL's No. 1 overall unit...Ravens ranked No. 1 in KOR average (27.5), No. 5 in PR average (10.1) and No. 1 in opponent KOR average (18.6)... P Sam Koch posted NFL bests in both punts inside the 10 (16) and 20 (40). **2016**: Tucker and LS Morgan Cox each earned their second Pro Bowl honors...Promoted to assistant special teams coach... Baltimore had an NFL-high 4 (tied, Mia.) blocked kicks. 2015:

2011	Buillinoio Huvono	.oodoning intoin (Bolonoo)
2015	Baltimore Ravens	.Staff Assistant (Special Teams)
2016-18	Baltimore Ravens	.Assistant Special Teams Coach
2019	Baltimore Ravens	.Special Teams Coach
2020-21	Baltimore Ravens	.Special Teams Coordinator

DID YOU KNOW?

Since 2008, when John Harbaugh became the Ravens' head coach, Baltimore has produced the NFL's No. 1 kickoff return average (24.9).

NEL KICKOFF RETURN AVERAGE / 2008-20

	NEL KICKUFF RETURN AVERAGE / 2000-20						
Rk.	Team	KOR	Yards	Avg.	Long	TDs	
1.	Baltimore Ravens	526	13,076	24.9	108t	8	
2.	Minnesota Vikings	570	13,864	24.3	109t	10	
3.	New Orleans Saints	480	11,385	23.7	106t	2	



CHRIS HORTON

Horton worked as a staff assistant alongside Jerry Rosburg with the Ravens' special teams... Baltimore's units excelled, ranking No. 1 by Gosselin...Ravens also ranked No. 1 by Pro Football Focus...Baltimore was third in the NFL in punt return average (11.3), while allowing the second-fewest yards per punt return (5.0)...P Sam Koch and Cox each earned their first Pro Bowls...Ravens blocked a kick (2 PATs, 2 FGs and 1 punt) in five-straight contests, a feat that had not been accomplished since 1983 (Atlanta Falcons)...The 5 blocked kicks tied (Oak.) for most in 2015. 2014: Worked primarily with the Ravens' OLBs...Led by OLB Terrell Suggs and 2014 Pro Bowl selection OLB Elvis Dumervil, Baltimore racked up the NFL's second-most sacks (49, tied with Philly), boasted the No. 2 red zone defense (42.6%) and allowed the fourthfewest rushing yards per game (88.3)...Dumervil (a franchiserecord 17 sacks) and Suggs (12) combined to produce the most QB drops (29) among NFL duos.

2012-13: (with UCLA) 2013: Bruins earned a 10-3 record and defeated Virginia Tech in the Sun Bowl, 42-12. 2012: Joined his alma mater as a quality control coach, assisting with both the Bruins' defense and special teams unit under head coach Jim Mora Jr.

2013: (with Seattle) Spent training camp as a coaching intern.

NFL PLAYER (2008-11): Played three full NFL seasons after being drafted in the seventh round by the Washington Redskins in 2008...As a rookie, Horton earned NFC Defensive Player of the Week honors following his Week 2 performance vs. New Orleans when he had 2 INTs and 1 fumble recovery in the Redskins' 29-24 victory over the Saints...Also earned NFC Defensive Rookie of the Month (September) honors...Played

in 29 career NFL games, but was hampered by injuries in his final three seasons, eventually concluding his playing career after a training camp stint with the New York Giants in 2012.

COLLEGE: Earned a bachelor's degree in history from UCLA... Played safety for the Bruins, earning *The Sporting News* first-team All-America (2007), first-team All-Pac-10 (2007) and second-team All-Pac-10 honors (2006).

PERSONAL: Earned three varsity letters in football at De La Salle (New Orleans, LA) HS...Chris was inducted into his high school Hall of Fame on March 15, 2014...He and his wife, Jackie, have two daughters: Kristina (7) and Khloe (5) and a son, Kaden (3).



A RICH HISTORY OF SPECIAL TEAMS

SIX PRO BOWLERS

• Six Ravens have earned 12 combined Pro Bowl honors during the John Harbaugh Era (since 2008): ST Brendon Ayanbadejo (2008), K Billy Cundiff (2010), RS Jacoby Jones (2012), K Justin Tucker (2013, 2016, 2019-20), LS Morgan Cox (2015, 2016, 2019-20) and P Sam Koch (2015).

PRIME KICKER & PUNTER

• Four-time Pro Bowl K Justin Tucker, who the Ravens signed as a rookie free agent, owns the NFL's most FGs (291) since entering the NFL in 2012. With a 90.7% career success mark, "Tuck" is the most accurate kicker in league history (291-of-321 on FGAs). Earning his first Pro Bowl nod in 2015, P Sam Koch's 46.7 gross average ranked No. 9 in the NFL that season, while his 42.9 net average was No. 2. In 2017, Koch led the NFL in both punts inside the 10 (16) and the 20 (a franchise-record 40).

YOUNG RAVENS MAKING THEIR MARK

- In Week 3 of 2020 vs. KC, rookie WR Devin Duvernay returned a kickoff 93 yards for a TD. It marked the NFL's first KOR-TD of 2020 and was the Ravens' sixth KOR-TD since 2011, which tied with KC for the NFL's second most (Minnesota 7). Duvernay became the fifth Ravens rookie and the youngest Raven (23 years, 16 days) in franchise history to register a KOR-TD.
- Another 2020 rookie, WR James Proche II, made his mark as a punt returner, racking up 198 yards on 23 punt returns (8.6 avg.), earning PFWA All-Rookie special teams honors.

RAVENS RETURNERS SCORE BIG

• Dating back to 2011, six different Ravens have returned punts for touchdowns: Michael Campanaro, Kaelin Clay, Tandon Doss, Cyrus Jones, Jacoby Jones and Lardarius Webb.



DON MARTINDALE DEFENSIVE COORDINATOR

COLLEGE: DEFIANCE COLLEGE BORN: 5/19/63, DAYTON, OH EXP. (NFL/RAVENS): 17/10



DON "WINK" MARTINDALE is in his fourth season leading the Ravens' defense, which has continued its long-standing tradition of excellence by ranking consistently among the league's best defensive units. In 2020, Martindale's unit allowed the NFL's second-fewest points (18.9) and seventhfewest yards (329.8) per game. Since Martindale was named defensive coordinator (2018), Baltimore has produced an NFL-best 12 defensive TDs (tied LAR) and has permitted both the league's fewest points per game (18.2) and total vards per game (307.8). Over the last three seasons (2018-20), Baltimore also leads the league in number of players to record a sack (33) and second-half points allowed (401), while ranking No. 2 in both fourth-down stops (41) and opponent QB rating (81.9). Martindale's 2019 group achieved a strong No. 4 ranking (300.6 ypg), helping the team to a franchise-best 14-2 record and second-straight AFC North Division title. The Ravens' 6 defensive TDs tied (with '06 and '08) for the second most in franchise history (2004 - 7) and also tied (TB) for the most in the NFL in 2019. After guiding his unit to a No. 1-overall ranking (allowed 292.9 ypg) in his first season as coordinator (2018), Martindale was recognized by Sports Illustrated/MMQB as the Assistant Coach of the Year and was the AP NFL runner-up (Bears DC Vic Fangio) for the same award. Baltimore established a modern-era mark by not allowing a second-half touchdown in the first six games of 2018. (The last team to do so was the 1934 Detroit Lions.) Baltimore was also among the best in other key defensive categories in 2018, including ranking third in third-down defense (34.1), fourth in rushing yards allowed (82.9 ypg) and fifth in passing yards permitted (210.0 ypg). The Ravens' 80.6 defensive passer rating stood second, only behind the Bears' 72.9 mark. Initially joining the Ravens in 2012, Martindale guided and helped grow a number of standout Ravens linebackers, most notably former ILB C.J. Mosley, who developed into one of the league's top linebackers, earning a lucrative contract with the New York

Jets in 2019. In 2017, the Ravens led the NFL in INTs (22), takeaways (34) and shutouts (3 – the most in a season since the 2003 Patriots). Over the past five seasons (2016-20), the Ravens have allowed the second-fewest points per game (18.7), recorded the fourth-most interceptions (75, tied with Pit. & Buf.) and posted the second-most takeaways (126, tied with NE) in the NFL. In 2016, Baltimore produced an NFLhigh 18 INTs (tied, KC & SD). Following 2014, Mosley became the first rookie Raven to earn Pro Bowl honors and finished second in the AP NFL Defensive Rookie of the Year voting. In addition to Mosley, former Ravens LB Daryl Smith was a standout performer for Baltimore, becoming one of just two NFL players (Lavonte David) to post at least 350 tackles, 5 sacks, 5 INTs and 4 FFs from 2013-15. In 2013, Smith led the team with 123 tackles, also setting a Ravens' single-season record by a LB with 19 PD. In Martindale's first season in Baltimore (2012), he coached Hall of Famer Ray Lewis in his final season, helping the Ravens win Super Bowl XLVII.

ADDITIONAL COACHING HIGHLIGHTS: Martindale was the Broncos' defensive coordinator in 2010, quiding a defense that included two Hall of Famers in CB Champ Bailey and S Brian Dawkins. In 2009, he coached all four linebackers in Denver's 3-4 scheme. During that '09 campaign, former Ravens OLB Elvis Dumervil earned first-team All-Pro and Pro Bowl honors after registering an NFL-high 17 sacks. Martindale originally entered the NFL in 2004 and spent five years guiding the Oakland Raiders' LBs (2004-08). Prior to that, "Wink" coached 11 seasons in the collegiate ranks, including three years at the University of Cincinnati alongside then-assistant head coach John Harbaugh. Martindale also helped Western Kentucky and head coach Jack Harbaugh earn a Division I FCS National Championship in 2002.

2012-20: (with Baltimore) 2020: Ravens allowed the NFL's second-fewest points (18.9) and seventh-fewest yards (329.8) per game...They also forced a league-high 25 FFs and ranked

COACHING BACKGROUND				
YEARS	COLLEGE/PRO TEAM	POSITION		
1986	Defiance College	Secondary		
1987	Defiance College	Defensive Coordinator/Secondary		
1988-93	High Schools	Defensive Coordinator		
1994-95	Notre Dame			
1996	University of Cincinnati	Defensive Ends		
1997-98		Linebackers/Special Teams Coordinator		
1999		Defensive Coordinator/Linebackers		
2001-02	Western Kentucky	Inside Linebackers/Special Teams Coord.		
2003	Western Kentucky	Defensive Coordinator/Inside Linebackers		
2004-05	Oakland Raiders			
2006-08	Oakland Raiders			
2009	Denver Broncos			
2010	Denver Broncos			
2012-15	Baltimore Ravens			
2016-17	Baltimore Ravens			
2018-21	Baltimore Ravens	Defensive Coordinator		



DON MARTINDALE

No. 2 in third-down defense (34.0%)...CB Marlon Humphrey (8 FFs, No. 1 in NFL) earned his second Pro Bowl, as did OLB Matthew Judon, while newcomer DE Calais Campbell earned his sixth trip...Rookie LB Patrick Queen posted a team-high 105 tackles, while he was also the NFL's only defender with at least 70 tackles, 3 sacks, 2 FFs, 2 FRs, 1 INT and 1 defensive TD. 2019: Defense allowed the NFL's thirdfewest points per game (17.6) and ranked fourth in yards per game (300.6) en route to a franchise-best 14-2 record... Ravens were the fifth-best run "D" (93.4 ypg) and No. 6 vs. the pass (207.2 ypg)...Humphrey (first), Judon (first), CB Marcus Peters (third) and S Earl Thomas III (seventh) earned Pro Bowl honors on defense...Judon led team with a career-high 9.5 sacks and 4 FFs, while Humphrey and Peters tied for the team lead with 3 INTs apiece. 2018: Led the Ravens' defense to a No. 1 ranking (292.9 ypg allowed) in his first season as DC...It was the second time (2006) in team history the Ravens held the top spot...The AFC North division champs allowed the second-fewest points per game (17.9)...Recognized by SI/MMQB as Assistant Coach of the Year and was runner-up for the same award from the AP...LB C.J. Mosley (fourth), S Eric Weddle (sixth) and DT Brandon Williams (first) earned Pro Bowl honors. 2017: Guided the linebackers for the NFL's sixth-ranked scoring defense (18.9 ppg)...Mosley earned his third Pro Bowl in four seasons, after tallying 132 total tackles, 11 TFL, 2 INTs (1 for a 63-yard TD), 1 sack, 3 FRs and 3 FFs. **2016**: Over a three-year period, Ravens were one of three teams (Den. & Sea.) to finish in the NFL's Top 10 in total defense in each year from 2014-16...Named the team's linebackers coach and helped guide Mosley to his second Pro Bowl campaign after producing 92 tackles (56 solo) and a careerhigh and team-leading (tied) 4 INTs...LB Zachary Orr led the team with a career-high 130 tackles, earning second-team All-Pro honors, before retiring on 1/20/17 due to a congenital spinal condition...Baltimore's defense finished first in the NFL with 18 INTs (tied, KC & SD). 2015: Martindale helped Mosley total 116 tackles (76 solo), a career-high 4 sacks (-18 yards), 7 PD, 1 FF and 2 FRs...LB Daryl Smith led the team and ranked 10th in the NFL with 121 tackles (72 solo). 2014: Mosley became the first rookie in Ravens history to earn Pro Bowl honors, finishing as the NFL's only player with at least 125 tackles, 3 sacks and 2 INTs...Smith registered 127 tackles, 1 sack, 1 INT and 2 FFs...Ravens allowed the NFL's sixth-fewest points (18.9 ppg) and eighth-fewest yards per game (336.9), also producing the NFL's No. 2 red zone defense (42.6%). **2013**: Smith, who was signed to help replace retired Hall of Fame ('18) LB Ray Lewis, turned in a stellar season, leading the team with 123 tackles, also setting a Ravens' single-season record by a LB with 19 PD (Ray Lewis, 13 in 2003)...Smith was also one of three NFL defenders to tally at least 100 tackles. 5 sacks and 3 INTs. 2012: In his first season in Baltimore, Martindale tutored the inside linebackers, a group that was depleted by injuries, including Lewis, who missed 10 regular season games but returned and recorded an NFL-leading 51 postseason tackles (a franchise postseason record) and 1 PD for a defense that forced 10 turnovers en route to a victory in Super Bowl XLVII.

DEFENSE UNDER MARTINDALE

Since Don Martindale was named DC in 2018, Baltimore's defense has excelled, leading the NFL in several key defensive categories:

- Points/GM Allowed18.2
- Defensive TDs 12 (tied, LAR)
- Yards/GM Allowed......307.8
- Opp. Comp. % 60.3

2009-10: (with Denver) 2010: Was promoted to defensive coordinator...Hall of Fame CB Champ Bailey represented the team in the Pro Bowl, while Martindale also coached Hall of Fame S Brian Dawkins. 2009: Joined the Broncos' coaching staff as linebackers coach and helped the Denver "D" rank seventh in the NFL (315.0 ypg)...Guided OLB Elvis Dumervil, who led the NFL with a then-team-record 17 sacks, to Pro Bowl and first-team All-Pro honors in his first year playing OLB.

2004-08: (with Oakland) 2006-08: Tutored the Raiders' linebackers, including 2005 draft pick Kirk Morrison, who along with 2006 draft pick Thomas Howard, led the LB corps...Morrison and Howard were two of the league's best at forcing turnovers, each tallying 7 INTs from 2006-08. 2006: Oakland's defense ranked third overall (284.8 ypg) and first against the pass (150.8 ypg). 2004: Entered the NFL coaching ranks as the Raiders' inside linebackers coach.

2001-03: (with Western Kentucky) 2003: Promoted to defensive coordinator/inside linebackers for the Hilltoppers, who were ranked sixth in yards allowed per game (283.7). **2002:** WKU won the Division I FCS National Championship. 2001: Was hired by head coach Jack Harbaugh (John's father) as inside LBs/special teams coordinator.

1999: (with Western Illinois) Was defensive coordinator/ linebackers coach...Tutored former Ravens 2001 draft pick and All-American LB Edgerton Hartwell.

1996-98: (with University of Cincinnati) 1997-98: Coached special teams/linebackers, including former Ravens LB Brad Jackson. 1996: Joined the Bearcats' staff as the defensive ends coach, working alongside John Harbaugh, who was assistant head coach.


1994-95: (with Notre Dame) Spent two seasons as the defensive assistant for the Fighting Irish...Notre Dame earned trips to the Fiesta Bowl (1994) and Orange Bowl (1995)...During the 1994 season, coached with Dean Pees (former Ravens defensive coordinator), who was the Irish secondary coach.

1988-93: Was the DC for three high schools in Ohio, including his alma mater, Trotwood-Madison.

1986-87: (with Defiance College) Began coaching career at his alma mater as its secondary coach...Promoted to defensive coordinator/secondary in 1987.

COLLEGE: Played linebacker for Defiance College in Ohio... Earned a bachelor's degree in business education.

PERSONAL: Martindale was an All-State linebacker at Trotwood-Madison (Trotwood, OH) HS...He and his wife, Laura, have a daughter, Cassie, and a son, Ty...Cassie, who was a Ravens' marketing department intern in 2013, and her husband, Randy, have a newborn daughter, Gigi.



GREG ROMAN OFFENSIVE COORDINATOR

COLLEGE: JOHN CARROLL BORN: 8/19/72, ATLANTIC CITY, NJ EXP. (NFL/RAVENS): 24/7



GREG ROMAN is in his third season as the Ravens' offensive coordinator. Under Roman's leadership, Baltimore's rushing attack has been superb. In 2020, the Ravens' run game finished No. 1 in the NFL (191.9 ypg) for the secondstraight season and produced the third-most yards (3,071) in a 16-game NFL season. (The Ravens own two of the Top 3 marks, setting the single-season rushing record in 2019 with 3,296.) Entering 2021, Baltimore has rushed for 100+ yards in 39-straight games, posting the second-longest streak in pro football history. Since 2018, the Ravens have averaged the most rushing yards per game (183.5) and scored the most ground TDs (64) in the NFL. In 2020, Baltimore also registered an NFL-best six games with at least 200 rushing yards, including a franchise record 404-yard output in Week 17's victory at Cincinnati. The Ravens' 24 rushing TDs in 2020 set a new single-season franchise record. In his first season at the helm (2019), Roman led Baltimore's attack to recordsetting heights, ultimately earning him NFL Assistant Coach of the Year honors. The "revolutionary" Ravens posted the best offensive season in team history, helping Baltimore to a franchise-best 14-2 record. Led by 2019 unanimous NFL MVP QB Lamar Jackson, the Ravens ranked No. 1 in points (33.2) and rushing yards (206.0) per game, while they finished No. 2 in total yards (407.6). The Ravens set a new NFL single-season rushing record (3,296), besting the 1978 Patriots (3,165). Baltimore became the first team ever to average 200 passing and 200 rushing yards per game in a season. The 2019 Ravens also set season team records for TDs (64), points (531), net yards (6,521), rushing yards (3,296), first downs (386) and fewest turnovers (15). Jackson accounted for a league-high 43 total TDs, including an NFL-best (and franchise-record) 36 passing scores. Jackson also rushed for 1,206 yards (sixth most in the league), setting a new NFL single-season record by a QB. TE Mark Andrews had 10 receiving TDs, ranking No. 1 among all NFL tight ends and tying (WR Cooper Kupp) for second by all players. RB Mark Ingram II posted 15 total TDs,

tying a single-season team record (Ray Rice, 2011) and ranking fourth overall in the NFL. In 2018, Roman coached a young group of tight ends, all of whom played a role in the team's offense. Rookie Andrews (third-round draft pick) ranked No. 1 among rookie NFL tight ends in receiving yards (552) and No. 3 in receptions (34). In Roman's first season (2017) back with the team, the offense made significant strides, particularly in the latter part of the year. Following that season, Roman was promoted to assistant head coach/tight ends coach. Since his first term in Baltimore (2006-07), Roman became a successful NFL offensive coordinator both in San Francisco (2011-14) and Buffalo (2015-16). With each team, Roman worked with NFL QBs who, at the time, totaled their highest single-season passer ratings under his guidance: SF's Alex Smith (104.1 in 2012) and Colin Kaepernick (98.3 in 2012) and Buffalo's Tyrod Taylor (99.4 in 2015). (Smith eclipsed his own mark while with KC in 2017 - 104.7.)

ADDITIONAL COACHING HIGHLIGHTS: Roman has 24 years experience coaching in the NFL for five teams, including as offensive coordinator for three of them. With Roman as OC, San Francisco earned three-straight trips to the NFC Championship game (2011-13) and a Super Bowl appearance against the Ravens in 2012. As the Bills' OC, Roman helped Buffalo's run game excel in 2015, as it led the NFL with 152.0 rushing yards per game and 4.78 yards per carry.

2017-20: (with Baltimore) 2020: For the second-straight season, the Ravens rushing attack led the NFL with 3,071 yards on the ground (191.9 ypg)...The team registered an NFL-best six games with at least 200 rushing yards, including a franchise-record 404-yard output in Week 17's victory at Cincinnati...Rookie RB J.K. Dobbins set a team rookie record with 9 TDs...For the second-straight year, Baltimore had three players — QB Lamar Jackson (1,005), Dobbins (805) & RB Gus Edwards (723) — rush for over 700 yards each (the 2020 Ravens joined the 2019 Ravens and 2011 Panthers as the only teams

COACHING BA		POSITION
YEARS 1995 1996 1997-98 1999-2000 2001 2002-03 2004-05 2006-07 2009 2010	Carolina Panthers Houston Texans Houston Texans Baltimore Ravens Stanford Stanford	Offensive Quality Control Offensive Assistant Assistant Offensive Line Tight Ends Quarterbacks Assistant Offensive Line Tight Ends/Offensive Tackles/Running Game Coor Assoc. Head Coach/Asst. Head Coach
2011-14 2015-16 2017 2018 2019-21		Offensive Coordinator Senior Offensive Assistant/Tight Ends Coach Assistant Head Coach/Tight Ends Coach



GREG ROMAN

ever with three 700-yard rushers in a season). 2019: Ravens posted the best offensive season in team history, producing a franchise-best 14-2 record and AFC North Division title...Led by 2019 NFL MVP Jackson, the Ravens ranked No. 1 in points (33.2) and rushing yards (206.0) per game, while they were ranked No. 2 in total yards (407.6)...Baltimore became the first team ever to average 200 passing and 200 rushing yards per game in a season...The 2019 Ravens also set season team records for TDs (64), points (531), net yards (6,521), rushing yards (3,296), first downs (386) and fewest turnovers (15)... Earned NFL Assistant Coach of the Year honors. 2018: Rushing attack (152.6 ypg) finished No. 2 in the NFL, as Ravens won AFC North...TEs group recorded the then-most total yards (5,999) in franchise history...Rookie TE Mark Andrews (thirdround draft pick) ranked No. 1 among rookie NFL tight ends in receiving yards (552) and No. 3 in receptions (34). 2017: Run game improved from 28th-ranked unit in 2016 (91.4 ypg) to 11th (116.0 ypg)...In the final nine games, Ravens scored the NFL's second-most points per contest (29.4), had the fewest giveaways (5) and allowed the second-fewest sacks (10).

2015-16: (with Buffalo) 2015: Helped Buffalo's offensive attack excel in his first year guiding the unit...Buffalo (whose rushing unit was 25th in '14) led the NFL in rushing yards (152.0 ypg), yards per rush (4.78), big-play TDs (24 of 20+ yards) and outside the red zone points scored (194)...Bills sent four offensive players to the Pro Bowl: QB Tyrod Taylor, C Eric Wood, G Richie Incognito and RB LeSean McCoy...Taylor became the third QB in NFL history to combine for a passer rating over 99 and average over 40 rushing yards per game in a single season.

2011-14: (with San Francisco) Was the 49ers' OC for four seasons (49-14 record)...SF played in the NFC Championship game three years in a row (2011-13), earning a Super Bowl bid vs. Ravens in 2012. 2012: Roman guided the 49ers' offense to a No. 11-overall ranking (361.8 ypg), including third in both total yards per play (5.97) and rushing yards per carry (5.06)...49ers set a franchise record with 621 total yards vs. Buffalo (10/7), becoming the only team in NFL history to rush for 300+ yards and throw for 300+ yards in the same game. 2011: Team earned a 13-3 record and committed just 10 turnovers (5 fumbles and 5 interceptions), which tied (NE, 2010) for the then-fewest in NFL single-season history (NO committed an NFL-record-low 8 in 2019)...Was invited by head coach Jim Harbaugh to join him in San Francisco as the team's offensive coordinator.

2009-10: (with Stanford) Spent two seasons coaching under Jim Harbaugh. 2010: Was promoted, adding associate head coach and assistant head coach to his title...Orchestrated the Cardinal offense in 12-1 campaign, culminating in an Orange Bowl victory. 2009: Hired as running game coordinator, also working with the TEs and tackles.

2006-07: (with Baltimore) Spent two seasons assisting the Ravens' offense. 2006: Baltimore won the AFC North with a then-franchise-best 13-3 record, earning a first-round playoff bye...T Jonathan Ogden earned his 10th-straight Pro Bowl, and the Ravens allowed a single-season franchise-low 17 sacks...Was named the Ravens' assistant O-line coach.

2002-05: (with Houston) 2004: Transitioned to guarterbacks coach and guided former No. 1-overall pick David Carr to his best NFL season. **2002**: Joined the expansion Texans as their tight ends coach.

1995-2001: (with Carolina) Spent seven seasons with the Panthers, working with a variety of positions including the DBs, LBs and offensive linemen. 1995: Entered the coaching ranks as an assistant with the expansion Panthers.

COLLEGE: Roman, a three-vear letter-winner and two-vear starting defensive lineman at John Carroll University, earned All-Ohio Conference honorable mention as a senior (1993)... The Blue Streaks earned a share of the '93 OAC championship... While at John Carroll, Roman helped launch Project H.O.P.E. (Helping Others Through Physical Education) for the developmentally disabled in NE Ohio....In 2021, along with his former teammate, Matt Canning, Roman made a generous gift commitment to his alma mater to form the Roman-Canning Award for Student Athlete Service, which will be awarded annually and will recognize one senior student-athlete who has demonstrated a commitment to serving others while distinguishing herself or himself as an outstanding example of servant leadership amongst student athletes at John Carroll.

PERSONAL: Roman was an All-South Jersey guard at Holy Spirit (Absecon, NJ) HS...Greg and his wife, Dana, have three children: Connor, Gregory and Emily Grace.

RAVENS RUSHING ATTACK

The Ravens rushing attack under Greg Roman has been superb, ranking in the top of several categories and setting two of the NFL's top single-season team marks in the past two seasons (3,296 in '19 and 3,071 in '20).

NFL RUSHING RANKINGS / 2018-20

(Since Lamar Jackson's Rookie Season)

YPG Att. Yards Avg. TDs Rk. Team **Baltimore Ravens** 183.5 1,698 8,808 5.19 Tennessee Titans 144.5 1,420 6,936 4.88 62

Seattle Seahawks

NFL RUSHING RANKINGS / 2020

140.2 1,426 6,731

4.72

Rk. Team **YPG** Att. Yards Avg. TDs 1. Baltimore Ravens 555 5.53 24 191.9 3,071 5.16 26 Tennessee Titans 168 1 521 2,690

Cleveland Browns 148.4 495 2.374 4.80 21

MOST CONSECUTIVE GAMES W/ 100+ RUSHING YARDS (Pro Football History / Regular Season)

Consec. Games **Season Span** Pittsburgh Steelers 43 1974-77 **Baltimore Ravens** 39 2018-present* **Detroit Lions** 38 1935-39

200-YARD RUSHING GAMES / 2020

3. Cleveland Browns.....4

Rk. Team 1. Baltimore Ravens.....

*entering 2021



RICHARD ANGULO ASSISTANT OFFENSIVE LINE COACH

COLLEGE: WESTERN NEW MEXICO BORN: 8/13/80, SANTA ANA, CA EXP. (NFL/RAVENS): 14/8 (6 PLAYING / 8 COACHING)



RICHARD ANGULO is in his eighth year with the Ravens and his fifth as the team's assistant offensive line coach. In 2020, Angulo helped guide an offensive line that blocked for the NFL's No. 1-ranked rushing attack (191.9 ypg), which averaged a league-high 5.53 yards per carry, produced the third-most rushing yards (3,071) in a 16-game NFL season and recorded a franchise-record 24 rushing TDs. The Ravens also owned the seventh-best scoring offense (29.3 ppg) and fourth-best third-down offense (48.8%). During the season-ending fivegame winning streak to earn a playoff berth, Baltimore's league-best rushing attack gained the most rushing yards (1,337) over a five-game stretch of an NFL single season since the 1950 Giants (1,369). In 2019, the Ravens ranked No. 1 in points (33.2) and rushing yards (206.0) per game, while they finished No. 2 in total yards (407.6) en route to a franchise-best 14-2 record and a second-straight AFC North title. With help from the outstanding play of the O-line, the Ravens set a new NFL single-season rushing record (3,296), besting the 1978 Patriots (3,165). Baltimore became the first team ever to average 200 passing and 200 rushing yards per game in a season. The 2019 Ravens also set season team records for TDs (64), points (531), net yards (6,521), rushing yards (3,296), first downs (386) and fewest turnovers (15). In 2018, Baltimore boasted the NFL's No. 2 rushing attack (152.6) ypg), while also racking up the second-most rushing yards (2,441) in franchise history, which currently stands as the fourth most in Ravens single-season history. Impressively, the Ravens also produced a then-franchise-record 5,999 total yards. From 2015-16, Angulo served as Baltimore's tight ends coach after being promoted from his original position of offensive coaching intern (2014). In 2016, Angulo guided the Ravens' deep tight ends corps, highlighted by TE Dennis Pitta, who led the NFL in receptions (86) by a tight end and produced the second-most (tied, WR Derrick Mason - 2005) catches in Ravens single-season history. In 2015, Angulo helped lead a young TEs group that contributed to the league's eighth-best passing attack (266.9 ypg) and a franchise record in net passing yards (4,271). During his

first season in Baltimore as an offensive coaching intern, he helped provide statistical analysis, self-scouting reports and breakdowns of opposing defenses.

ADDITIONAL CAREER HIGHLIGHTS: Angulo spent two years (2012-13) at Trinity International University as the Trojans' offensive line/strength and conditioning coach. Angulo also has six years of NFL playing experience as a tight end. He was originally a seventh-round draft pick of the St. Louis Rams in 2003 and spent time with the Vikings (2004-06), Bears (2006) and Jaguars (2007-08).

2014-20: (with Baltimore) 2020: Baltimore finished with the NFL's best rushing attack (191.9 ypg), which averaged a league-high 5.53 yards per carry, produced the third-most rushing yards (3,071) in a 16-game NFL season and tallied a franchise-record 24 rushing TDs...Ravens owned the seventh-best scoring offense (29.3 ppg) and fourth-best third-down offense (48.8%)...During the season-ending fivegame winning streak to earn a playoff berth, Baltimore's league-best rushing attack gained the most rushing yards (1,337) over a five-game stretch of an NFL single season since the 1950 Giants (1,369)... Earning his second-consecutive Pro Bowl nod, Orlando Brown Jr. started the season's first seven games at right tackle and the last nine at left tackle while filling in for an injured T Ronnie Stanley. 2019: Ravens ranked No. 1 in points (33.2) and rushing yards (206.0) per game, while they finished No. 2 in total yards (407.6) en route to a franchise-best 14-2 record and a second-straight AFC North title...Ravens set a new NFL single-season rushing record (3,296), besting the 1978 Patriots (3,165)...Baltimore became the first team ever to average 200 passing and 200 rushing yards per game in a season...G Marshal Yanda capped an illustrious career with his eighth Pro Bowl nod, while T Ronnie Stanley and T Orlando Brown Jr. both earned their first Pro Bowls. 2018: Posting the NFL's No. 2 rushing attack (152.6 ypg), the Ravens racked up the then-secondmost rushing yards (2,441) in franchise history...Baltimore also produced a then-franchise-record 5,999 total yards,

COACHING BACKGROUND				
YEARS	COLLEGE/PRO TEAM	POSITION		
2012-13 2014		Offensive Line/Strength and Conditioning		
2015-16	Baltimore Ravens			
2017-21	Baltimore Ravens	•		



RICHARD ANGULO

en route to winning the AFC North title... Yanda earned his seventh Pro Bowl nod. 2017: Helped guide an offensive line that permitted the league's seventh-fewest sacks (27, tied Vikings)...Over the last nine games of the season, Baltimore averaged the league's second-most points per contest (29.4). 2016: TE Dennis Pitta ranked No. 1 in the NFL in catches (86) by a tight end, while his 86 receptions also stand as the most by a TE in Ravens single-season history and tie (Derrick Mason, 2005) for second overall...Pitta also finished with a career-high 729 receiving yards. 2015: Helped guide a young TEs group led by Crockett Gillmore, who set career highs in receptions (33), receiving yards (412) and receiving TDs (4) before being placed on Injured Reserve (back)...TE Maxx Williams broke Ravens rookie tight end marks in receptions (32) and receiving yards (268), which were surpassed by TE Mark Andrews in 2018. 2014: Entered the NFL coaching ranks as an offensive coaching intern...Ravens set then-franchise records in total points (409) and total yards (5,838)...Also permitted 19 sacks, the second fewest in team history (17 in 2006) and in the NFL.

2012-13: (with Trinity International) Spent two seasons as the offensive line/strength and conditioning coach at Trinity International. 2013: RB Chris Elliott posted his second-consecutive 1,000-yard rushing season, becoming the first back in school history to accomplish the feat...QB Steven

Anderson became TIU's all-time leader in passing yards. **2012**: Joined the Trojans and helped the offense rank 10th nationally in the NAIA, averaging 446.0 yards per game.

NFL PLAYER: (2003-08) Six-year NFL veteran who played for four teams...Appeared in 27 career games (six starts) and recorded 17 catches for 155 yards (9.1 avg.) and 1 TD in his career. 2007-08: (Jacksonville) Posted career highs with the Jaguars, appearing in 20 games (six starts) and totaling 16 catches for 144 yards and 1 TD in two seasons. 2004-06: (Minnesota/Chicago) Played in two games with the Vikings in 2006, recording 1 catch for 11 yards. 2003: (St. Louis) Originally drafted in the seventh round by the Rams but did not play in any regular season games.

COLLEGE: Played TE at Western New Mexico, where he originally joined the Mustangs as a walk-on...Angulo was the first player in school history to be drafted or make an NFL active roster...Earned a bachelor's degree in rehabilitation.

PERSONAL: Attended Sandia (Albuquerque, NM) HS, where he lettered in football and basketball...During the 2013 offseason, took part in the Bill Walsh NFL Minority Coaching Fellowship with the Minnesota Vikings...Began his coaching career with a brief stint as TEs coach at Lake Forest (IL) College before joining Trinity...He and his wife, Michelle, have a daughter, Adriana (8).

2020 OFFENSIVE NUMBERS TO RAVE ABOUT

- **3** Times in NFL history three teammates each rushed for 700 yards in a season, including QB Lamar Jackson (1,005), RB J.K. Dobbins (805) and RB Gus Edwards (723) in 2020.
- **9** Rushing TDs by RB J.K. Dobbins in 2020, setting a Ravens' rookie record.
- **24** Rushing TDs by the Ravens in 2020, setting a new franchise record.
- 31 Rushes of 20-plus yards by the Ravens in 2020, marking the most in the NFL. It also stands as the second-highest NFL single-season total of 20-plus rushes since 1991 (when data became available), trailing only the 2012 Vikings (33).





JASON BROOKS

ASST. DEFENSIVE LINE / QUALITY CONTROL COACH

COLLEGE: MIDDLE TENNESSEE STATE BORN: 1/9/78. AMHERST. MA EXP. (NFL/RAVENS): 6/5



JASON BROOKS rejoined the Ravens in 2021, his second tenure with the team, as assistant defensive line/quality control coach. Brooks initially spent four seasons (2009-12) in Baltimore as an offensive quality control coach and offensive assistant, where he worked closely with the team's wide receivers and running backs. He was part of a Ravens' team that defeated San Francisco in Super Bowl XLVII (2012). Brooks most recently served as the defensive line coach at Charleston Southern University (2019-20). He also held assistant positions with Colby College (2017-18) and Florida International (2013-16). Prior to his first stint in Baltimore, Brooks was the wide receivers coach at Norwich University (2008) and a scouting assistant with the Miami Dolphins (2007) in his initial NFL experience.

2019-20 (with Charleston Southern): 2019: Brooks' defensive line helped set a new single-season school sack record (35), while also posting the conference's sixth-most tackles for loss (95), en route to three Buccaneers defenders earning first-team All-Big South honors.

2017-18 (with Colby): Spent two seasons as an assistant.

2013-16 (with Florida International): Spent four seasons working with the tight ends, while also leading the defensive backs and special teams unit. 2015: Took over the tight ends group, which was led by current Patriots TE Jonnu Smith. 2014: Guided the secondary, which helped the defense set a school record for INT-TDs (5) and rank second nationally in both takeaways (33) and defensive touchdowns (6)...Helped the Panthers improve from No. 11 to No. 3 in Conference USA in total defense from 2013-14.

2009-12 (with Baltimore): Served as an offensive assistant. working closely with the team's WRs and RBs...Responsibilities also included the coordination and coaching of the Ravens' defensive scout team, assisting with the special teams scout squad, film breakdown and self-scouting reports... Was a member of the Super Bowl XLVII Champion Ravens (2012).

2008 (with Norwich): Served as WRs coach in a spread, nohuddle offense...Coached the gunners on the punt team and cornerbacks on the punt block team... Assisted in coordinating the scout kickoff coverage and KOR teams...Coordinated and assisted in coaching the defensive scout team.

2007 (with Miami): As a scouting assistant, oversaw video library maintenance, logging all college and NFL film, also utilizing the team's video scouting tools to create film study for the player personnel department and coaching staff...Involved in the NFL Draft and free agency process by generating and compiling information on eligible and available players. (with **Massachusetts**): Coached the safety position and served as assistant defensive backs coach during spring drills (April-June)...Coached the gunners on the punt team.

2006 (with Middle Tennessee State): Launched his coaching career as a student assistant coach...Worked with the running backs and special teams units and helped guide the Blue Raiders to the Sun Belt Championship and an appearance in the Motor City Bowl.

COLLEGE: Graduated from Middle Tennessee State with a B.S. in physical education, with an emphasis in athletic coaching... Served as a student assistant with the Blue Raiders, working primarily with the team's running backs and special teams unit...Also attended Cuyahoga CC in Cleveland.

PERSONAL: Attended Grayslake Community (IL) HS...Jason's late father, Clarence, coached 24 years in the NFL and 17 years collegiately...One of the most popular Ravens coaches in team history, Clarence served as Baltimore's defensive line coach from 2005-15...The pair was the first father-son combo to coach together on a Super Bowl-winning team in Super Bowl XLVII...Jason and his wife, Sandy, have a daughter, Aviana (8) and a son, Avery (6).

IN LOVING MEMORY: CLARENCE BROOKS

Longtime Ravens defensive line coach Clarence Brooks (below with his son, Jason, following the Ravens' 2012 Super Bowl XLVII victory) passed away in 2016 following his battle with esophageal cancer. "Clarence was one of the finest coaches I have ever met," said John Harbaugh. "He changed the lives and influenced players and coaches for the better."

	BACKGROUND	DOCITION
YEARS	COLLEGE/PRO TEAM	POSITION
2006	Middle Tennessee State	Student Assistant Coach
2007	Massachusetts	
2007	Miami Dolphins	Scouting Assistant
2008	Norwich University	Wide Receivers
2009-10	Baltimore Ravens	Assistant to the Offense
2011-12	Baltimore Ravens	Offensive Quality Control
2013-16	Florida International	Special Teams Coach, DBs & TEs
2017-18	Colby College	
2019-20	Charleston Southern	Defensive Line Coach
2021	Baltimore Ravens	Assistant Defensive Line/Quality Control





RANDY BROWN SPECIAL TEAMS COACH

COLLEGE: CATAWBA Born: 7/30/67, Marlton, NJ Exp. (NFL/Ravens): 18/14



RANDY BROWN enters his 14th season coaching the Ravens' specialists. Brown has worked with John Harbaugh since Brown began coaching with the Eagles (2004-05). Originally joining Baltimore in 2008 as a kicking consultant, Brown has helped coach five Pro Bowl Ravens: LS Morgan Cox (2015, 2016, 2019-20), K Justin Tucker (2013, 2016, 2019-20), P Sam Koch (2015), K Billy Cundiff (2010) and K Matt Stover (last kicked for the Ravens in 2008 but earned All-Star honors in 2000 prior to Brown's arrival). Under his guidance, Tucker ranks as the most accurate kicker in NFL history (291-of-321, 90.7%), while Koch holds Ravens records for punts inside the 20 (427) and gross (45.3) and net (39.7) punting averages. Since his initial NFL campaign in 2012 (Baltimore's Super Bowl XLVII Championship season), Tucker owns the NFL's most FGM (291) and most points (1,223)...Koch and Cox each earned their first-career Pro Bowl nods in 2015 after producing the NFL's second-best net (42.9) and ninth-best gross (46.7) punting averages. In the annual special teams DVOA (Defenseadjusted Value Over Average) ratings from Football Outsiders, a popular metric for analyzing and comparing each play to the league average based on a number of variables, Baltimore has finished in the Top 10 every year since 2012, including a Top 6 finish in seven-consecutive seasons (2012-18) and a Top 3 finish in four-consecutive seasons (2012-15). Since Coach Brown arrived in Baltimore in 2008, the Ravens have finished with the No. 1 special teams DVOA rating in an NFL-high three seasons (2012, 2015, 2017).

ADDITIONAL COACHING HIGHLIGHTS: A former mayor in New Jersey, Brown spent time coaching with the Eagles and also as a consultant for various pro teams and college teams, including the Chicago Bears and Tennessee-Chattanooga.

2008-20: (with Baltimore) 2020: Specialists Morgan Cox and Justin Tucker each earned their fourth-career Pro Bowl nod... Cox snapped on all 51 punts by Sam Koch, who produced a 44.5 gross average and 42.5 net average... Koch was the NFL's only punter to place at least 20 punts (22) inside in the 20-yard line and have no more than 1 touchback... Tucker connected

on 26-of-29 (89.7) FGAs and 52-of-53 (98.1) PATs, finishing with at least 130 points for his fifth-consecutive season, which tied an NFL record of consecutive seasons with 130-plus points (Stephen Gostkowski, 2011-15 & David Akers, 2008-12). 2019: Mentored the team's outstanding specialists, including All-Pro K Justin Tucker, who connected on 28-of-29 FGAs (96.6%), scoring a franchise-record 141 points for the fourth-straight season...Tucker is was the NFL's only kicker to surpass the 140-point mark in each of the past four yearseach year from 2016-19...In Week 6, Tucker became the fastest pure kicker in NFL history (118 games) to score 1,000 career points...Tucker (third) and LS Morgan Cox (third) were Pro Bowlers. 2018: Tucker earned first-team All-Pro honors after connecting on 35-of-39 FGA and scoring a franchise-record 141 points for the third-straight season...Tucker became the first kicker in NFL history to produce six seasons with 30-plus FGM and fastest to reach 900 career points (107 games). 2017: Tucker earned second-team All-Pro honors after connecting on 34of-37 FGAs and tying his franchise record of 141 total points... Tucker scored his 800th-career point, becoming the fastest pure kicker in league history to reach the milestone...P Sam Koch placed a league-leading 40 punts inside the 20, adding an NFL-best 16 punts inside the 10. 2016: Tucker connected on a league-best 38-of-39 FGAs, posting the then-fifthbest percentage in NFL single-season history...He made 35-straight FGs at one point...An NFL single-season record 24 of Tucker's 38 FGs made came from 40 yards or beyond, while his 10 FGs of 50-plus yards are tied (Blair Walsh, 2012) & Brian McManus, 2020) for most in NFL history...Tucker was a perfect 10-for-10 from 50 yards and out, earning firstteam All-Pro and Pro Bowl honors. 2015: Baltimore's special teams ranked No. 1 in the NFL by Rick Gosselin of The Dallas Morning News and produced two Pro Bowlers in Koch and Cox...Koch registered 42.9 net and 46.7 gross averages, ranking second and ninth in the NFL, respectively...Tucker tied for second in the NFL with 33 FGM, including 3 gamewinning boots. 2014: Tucker tallied 129 points, converting 29 of 34 attempts...Koch produced the NFL's No. 3 gross (47.4) and

COACHING BACKGROUND				
YEARS	COLLEGE/PRO TEAM	POSITION		
1989	Catawba College	Kicking Coach		
1990-93	Cherokee (NJ) High School.	Special Teams Coordinator		
1994-97	Holy Cross (NJ) High School	ISpecial Teams Coordinator		
1998-2000	Chicago Bears	Kicking Coach		
2000-02	Multiple College/Pro Teams.	Kicking Consultant		
2003	Tennessee-Chattanooga	Special Teams Coordinator		
2004-05	Philadelphia Eagles	Kicking Coach		
2008-18	Baltimore Ravens	Kicking Consultant		
2019	Baltimore Ravens			
2020-21	Baltimore Ravens	Special Teams		



RANDY BROWN

No. 1 net (43.3) averages, both setting Ravens' single-season records. **2013**: Tucker earned his first-career Pro Bowl nod and set team records in FGM (38), FGAs (41) and points (140, since broken), hitting 33-straight FGs at one point. **2012**: As a rookie, Tucker converted 30-of-33 FGAs, and Koch posted a 40.8 net average, en route to Baltimore's Super Bowl victory. **2011**: K Billy Cundiff recorded a career-high 122 points, also registering 44 touchbacks. **2010**: Cundiff, who earned his first Pro Bowl, tied an NFL mark with 40 touchbacks (since kickoffs moved back to the 30-yard line) and connected on 26-of-29 FGAs)...Koch, whose 39 punts inside the 20 ranked No. 2 in the NFL, was named a Pro Bowl alternate. **2008**: Joined the Ravens as a kicking consultant.

2004-05: (with Philadelphia) **2004**: Helped coach Eagles K David Akers, who earned his third Pro Bowl after hitting 27-of-32 FGAs and 41-of-42 PATs...P Dirk Johnson registered 42.1 gross and 37.4 net averages.

2003: (with Tennessee-Chattanooga) The Mocs produced a school-record 1,336 yards on 65 KORs and set a single-game conference record with 259 KOR yards vs. Vanderbilt.

2000-02: (with multiple pro and college teams) Served as a kicking consultant for various pro and college teams, while running several national kicking camps.

1998-2000: (with Chicago) **1998:** K Jeff Jaegar produced 90 points by converting 21-of-26 FGAs...P Todd Sauerbrun posted 49.4 gross and 42.1 net averages.

COLLEGE: Was a four-year letterman (1985-88) at placekicker for Catawba, where he posted 234 points in his career... Earned NAIA All-America recognition, All-South Atlantic Conference honors and Academic All-American accolades in 1988...Set five Catawba kicking records and was a 2008 inductee into the school's Hall of Fame.

PERSONAL: Brown was elected mayor of Evesham Township, NJ, in 2007, a post he held until 2018...Has worked in TV and radio broadcasting, including with Comcast SportsNet, WIP Radio and ESPN Radio in Philadelphia...Prepped at Cherokee (Marlton, NJ) HS, where he played football, baseball and soccer...He and his wife, Trisha, have two daughters, Ryan (15) and Mackenzie (13), and a son, Tyler, who is a special teams quality control coach with the Philadelphia Eagles.

TUCKER RANKS NO. 1

K Justin Tucker, the most accurate kicker in NFL history, owns a 90.7% success mark. In 2020, for the fifth-consecutive season, he eclipsed 130 points scored. The five-straight seasons with at least 130 points tie an NFL record (Stephen Gostkowski, 2011-15 & David Akers, 2008-12).

BEST CAREER FIELD GOAL PERCENTAGE (NFL History / Min. 100 Att.)

Rk.	Player	FGM	FGA	Pct.
1.	Justin Tucker (Bal.)	291	321	90.7
2.	Harrison Butker (KC)	121	134	90.3
3.	Josh Lambo (SD/Jax.)	128	144	88.9
4.	Chris Boswell (Pit.)	146	166	88.0
5.	Wil Lutz (NO)	142	164	86.6

MOST CONSECUTIVE SEASONS WITH 130-PLUS POINTS (NFL History)

Rk. Player (Team)	Consecutive Seasons	Years
1. Justin Tucker (Bal.)	5	2016-20
Stephen Gostkowski (NE)	5	2011-15
David Akers (Phi./SF)	5	2008-12
4. Wil Lutz (NO)	4	2016-19





JOE D'ALESSANDRIS OFFENSIVE LINE COACH

COLLEGE: WESTERN CAROLINA BORN: 4/29/54, SEWICKLEY, PA EXP. (NFL/RAVENS): 13/5



JOE D'ALESSANDRIS (pronounced dell-ah-SAN-dress), a 43-year coaching veteran, enters his fifth season as Baltimore's offensive line coach. "Joe D" has extensive experience guiding and developing linemen, both in the collegiate ranks and pros. In his four full seasons in Baltimore, D'Alessandris has mentored several young offensive linemen, including Pro Bowlers Ronnie Stanley and Orlando Brown Jr., who made the switch to left tackle in 2020 after Stanley suffered a season-ending ankle injury in Week 8 vs. Pit. That season, the Ravens finished as the NFL's top-rated rushing attack (191.9 ypg) for the second-straight season and registered the third-most rushing yards (3,071) in a 16-game season. The Ravens' 24 rushing TDs ranked third in the NFL and set a new single-season franchise record. Entering 2021, Baltimore has rushed for 100+ yards in 39-straight games, marking the second-longest streak in pro football history. Since transitioning into the NFL in 2008, D'Alessandris has mentored players for the Chiefs, Bills, Chargers and Ravens. Prior to his time in the NFL, he tutored players in the NCAA, Canadian Football League and World League.

2017-20: (with Baltimore) 2020: Baltimore finished with the NFL's No. 1 rushing attack (191.9 ypg) and an NFL-best six games with at least 200 rushing yards, including a franchise record 404-yard output in Week 17's victory at Cincinnati... The Ravens' 3,071 rushing yards are the third most in a 16-game NFL season...RT Orlando Brown Jr. started 10 games at left tackle and earned his second Pro Bowl honor after LT Ronnie Stanley suffered a season-ending ankle injury in Week 8. 2019: Ravens ranked No. 1 in points (33.2) and rushing yards (206.0) per game, while they finished No. 2 in total yards (407.6) en route to a franchise-best 14-2 record and a second-straight AFC North title...Ravens set a new NFL single-season rushing record (3,296), besting the 1978 Patriots (3,165)...Baltimore became the first team ever to average 200 passing and 200


rushing yards per game in a season...Three Ravens O-linemen earned Pro Bowl honors: RT Orlando Brown Jr. (1st), LT Ronnie Stanley (1st) and RG Marshal Yanda (8th). **2018**: Coached an O-line that helped Baltimore produce the NFL's No. 2 rushing attack (152.6 ypg) and record the then-second-most rushing yards (2,441) in Ravens history...Baltimore also posted a then-franchise-record 5,999 total yards...RG Marshal Yanda earned his seventh Pro Bowl, helping the team earn the AFC North division title. **2017**: Baltimore finished ninth in points (24.7 ppg) and seventh (tied) in both fewest giveaways (17) and sacks allowed (27) despite early season injuries on the O-line.

2013-15: (with San Diego) Led the Chargers' O-line for three seasons, developing talented linemen LT King Dunlap and G/T D.J. Fluker, who signed as a free agent with the Ravens in May 2020. **2014:** Despite being riddled with injuries, the line protected QB Philip Rivers, who threw for 4,286 yards and 31 TDs. **2013:** Chargers made the playoffs and allowed only 30 sacks, tying for the NFL's fourth fewest...Team also ran for over 100 yards in 12 of 16 games.

2010-12: (with Buffalo) Spent three seasons as the O-line coach, during a span in which the Bills allowed the NFL's fifth fewest sacks (87)...Buffalo also registered the league's fourth-best rushing average (4.75). 2012: Buffalo produced the NFL's No. 6 ground attack (138.6 ypg)...RB C.J. Spiller rushed for 1,244 yards. 2011: Bills led the NFL in fewest sacks allowed (23), which also marked Buffalo's third fewest during a 16-game season...RB Fred Jackson (934) and Spiller (561) combined to produce 1,495 rushing yards and 10 TDs. 2010: Hired as O-line coach and tutored a unit that helped Jackson rush for 927 yards.

2008-09: (with Kansas City) Spent two seasons as assistant O-line coach. **2009:** G Brian Waters earned his first Pro Bowl, and RB Jamaal Charles collected his first 1,000-yard rushing season. **2008:** Made his NFL coaching debut with the Chiefs.

COACHING BACKGROUND				
YEARS	COLLEGE/PRO TEAM POSITION			
1977-78	Western Carolina			
1979-83	Livingston UniversityOffensive Coordinator & Offensive Line			
1984-85	MemphisOffensive Line			
1986-89	Tennessee-ChattanoogaOffensive Coordinator & Offensive Line			
1990	Ottawa (Canadian Football League) Offensive Line			
1991-92	Birmingham (World League)Offensive Line			
1993	Samford Offensive Line & Asst. Head Coach			
1994	Texas A&M Offensive Line			
1995	Memphis (Canadian Football League) Offensive Line			
1996	University of Pittsburgh Offensive Line			
1997-2001	Duke Offensive Line			
2002-07	Georgia TechOffensive Line			
2008-09	Kansas City Chiefs Assistant Offensive Line			
2010-12	Buffalo BillsOffensive Line			
2013-15	San Diego Chargers Offensive Line			
2017-21	Baltimore Ravens Offensive Line			



JOE D'ALESSANDRIS

"Joe D'Alessandris does a great job [of coaching the offensive line]. He's a great football coach. It starts with that. It starts with Joe.
Joe is old school. He teaches techniques the way that they've been taught for a long time, proven stuff, and he does it the right way."

— Head Coach John Harbaugh

2002-07: (with Georgia Tech) Developed a number of standout linemen by preparing them for the NFL, including T Nat Dorsey, who was drafted by Minnesota (2004), G Mansfield Wrotto (Seattle, 2007) and G Andrew Gardner (Miami, 2009)... Behind its O-line, Tech posted an ACC-best 2,591 rushing yards (199.3 ypg) in 2007...RBs P.J. Daniels (1,447 in 2003) and Tashard Choice (1,473 in 2006 & 1,379 in 2007) led the ACC in rushing...In 2005, Tech allowed an ACC-low 10 sacks.

1997-2001: (with Duke) Coached the Blue Devils' O-line for five years...Tutored several linemen who went on to play in the NFL, including G Lenny Friedman, who was drafted in the second round by Denver ('99) and enjoyed a 10-year pro career, and T Drew Strojny (a 2004 pick by the NYG)...Also coached future NFL players C Troy Andrew (Miami) and C Shawn Lynch (Arizona), who signed as rookie free agents.

1977-96: D'Alessandris spent the early part of his career coaching the offensive line position both in the collegiate ranks, CFL and World League...Entered the full-time coaching

ranks as the O-line coach for Livingston University, following two years as a graduate assistant at his alma mater (Western Carolina)...In 1994 with Texas A&M, the Aggies finished 10-0-1 and averaged 172.0 rushing yards per game.

COLLEGE: Earned four letters at guard at Western Carolina... Team MVP and captain as a senior...Graduated with degrees in parks & recreation and health & physical education, also later earning a master's in education...While working toward his master's, he began coaching as a GA for the Catamounts.

PERSONAL: A native of Aliquippa, PA, he attended Center HS...Inducted into the Western Carolina University Athletic Hall of Fame in 2018...Was also inducted in 2010 into the Beaver County (PA) Sports Hall of Fame and Center High School Hall of Fame...Joe and his wife, Toni, have three daughters: Kelly, Emily and Anna...Kelly is married to Eric, while Anna and her husband, Allen, have two sons (Maxwell and Mayfield) and two daughters (Ella Murray and Violet).

OFFENSIVE LINE HELPS RUSHING ATTACK REMAIN DOMINANT IN 2020

MOST RUSHING YARDS / 16-GAME NFL SINGLE-SEASON HISTORY

Rk.	Team (Year)	Yards	Avg.	Att.
1.	Baltimore Ravens (2019)	3,296	5.53	596
2.	New England Patriots (1978)	3,165	4.72	671
3.	Baltimore Ravens (2020)	3,071	5.53	555
4.	Kansas City Chiefs (1978)	2,986	4.50	663
5.	Chicago Bears (1984)	2,974	4.41	674





BOBBY ENGRAM TIGHT ENDS COACH

COLLEGE: PENN STATE BORN: 1/7/73, CAMDEN, SC Exp. (NFL/RAVENS): 23/8 (14 PLAYING, 9 COACHING)



BOBBY ENGRAM, who enjoyed a 14-year NFL playing career, is in his eighth season with the Ravens and his third as the team's tight ends coach. Engram spent his first five seasons in Baltimore guiding the wide receivers. In 2020, the Ravens' offense continued to flourish, scoring the NFL's seventh-most points (29.3 ppg) and leading the league in rushing (3,071) for the second-straight season. Standout TE Mark Andrews, who earned his first trip to the Pro Bowl in 2019, tied for the team lead with 58 catches for 701 yards and 7 TDs in 2020, becoming the first TE in Ravens history with multiple seasons of at least 700 receiving yards and 7 receiving TDs. Baltimore suffered a blow when TE Nick Boyle, a crucial member of the Ravens' offensive attack, sustained a season-ending knee injury in Week 10, but Engram coached a combination of players, including versatile Pro Bowl FB Patrick Ricard and free agent TE Eric Tomlinson, to fill the void. In 2019, Ravens tight ends were an integral part of the team's record-setting offense and 14-2 franchise-best season. Andrews, who earned his first Pro Bowl, led the team with 64 receptions, 852 receiving yards and 10 receiving TDs. Boyle and TE Hayden Hurst rounded out the trio that accounted for three of the team's Top 5 receptions leaders. The 2019 Rayens ranked No. 1 in points (33.2) and rushing yards (206.0) per game, while they finished No. 2 in total yards (407.6). The Ravens set a new NFL single-season rushing record (3,296), besting the 1978 Patriots (3,165). Baltimore also became the first team ever to average 200 passing and 200 rushing yards per game in a season. The 2019 Ravens also set season team records for TDs (64), points (531), net yards (6,521), rushing yards (3,296), first downs (386) and fewest turnovers (15). In 2018, Baltimore's offense produced a then-franchise-record 5,999 total net yards. In Engram's third year (2016) guiding Baltimore's receivers, Engram's group helped record the second-most net passing yards in team history (4,100), including a franchise-best 4,317 passing yards by QB Joe Flacco. Engram also helped WR Mike Wallace achieve his third-career 1,000-yard campaign (1,017 yards on 72 receptions) in the receiver's first season with the team. WR Steve Smith Sr., in his 16th and final campaign, led

the team with 5 TD receptions, adding 70 catches and 799 yards in 2016. Smith Sr. finished his illustrious career ranked seventh on the NFL's all-time receiving yards chart (14,731) and 12th in receptions (1,031). Prior to entering the coaching ranks, Engram's successful NFL playing career spanned 14 seasons (1996-2009) and three teams (Chicago, Seattle and Kansas City). Originally a second-round draft pick by the Bears, Engram played in 176 career games, totaling 650 receptions for 7,751 yards and 35 TDs.

ADDITIONAL COACHING HIGHLIGHTS: In 2015, the Ravens set a single-season record by averaging 266.9 passing yards per game despite several key injuries. In 2014, Engram's corps boasted both a 1,000-yard receiver (Smith Sr.) and a wideout who scored a team-leading 11 TDs (Torrey Smith). The Ravens finished eighth in the NFL in scoring with a then-franchiserecord 409 total points (25.6 ppg). The longtime NFL wideout also spent two seasons (2012-13) coaching receivers at the University of Pittsburgh. In his first year with the Panthers, two of Engram's receivers (Mike Shanahan & Devin Street) earned All-Big East honors, the first time in school history the feat had been accomplished in the same season. Both players had the best statistical production of their careers. Shanahan tallied 983 yards on 62 receptions, while Street had 975 yards on 73 catches, nearly giving Pitt an unprecedented two 1,000-yard receivers in the same season. In 2011, Engram began his coaching career with the San Francisco 49ers as an offensive assistant.

2014-20: (with Baltimore) 2020: TE Mark Andrews registered 58 catches for 701 yards and 7 TDs, becoming the first TE in Ravens history with multiple seasons of at least 700 receiving yards and 7 receiving TDs. 2019: Engram led a tight ends group that was an integral part of the team's record-breaking offense...Ravens set single-season team records for TDs (64), points (531), net yards (6,521), rushing yards (3,296), first downs (386) and fewest turnovers (15)...Andrews, who led the team in receptions (64), receiving yards (852) and TD catches (10), earned his first Pro Bowl nod...Andrews' 10 receiving TDs

COACHING BACKGROUND

COACIIING DAG	UAGIIING DAGRUNGUND		
YEARS	COLLEGE/PRO TEAM	POSITION	
2011	San Francisco 49ers	Offensive Assistant	
2012-13	University of Pittsburgh	.Wide Receivers	
2014-18	Baltimore Ravens	.Wide Receivers	
2019-21	Baltimore Ravens	.Tight Ends	
	YEARS 2011 2012-13 2014-18	2011 San Francisco 49ers	

"Coach Engram is extremely knowledgeable. He is a great teacher of the game of football, and I've learned a lot from him. Beyond that, he is a true family man, and those characteristics and values have spread throughout our close-knit tight ends room."

- TE Nick Boyle



BOBBY ENGRAM

ranked No. 1 among NFL tight ends and tied (Cooper Kupp) for second by all players...TEs Nick Boyle and Hayden Hurst were key blockers in the team's No. 1 rushing attack (206.0 ypg)... Baltimore led the NFL in scoring (33.2 ppg). 2018: Ravens set a then-franchise record with 5,999 total net yards...WR John Brown led Baltimore with 715 receiving yards and 5 TDs on 42 catches...His 17.0 yards per catch ranked fourth best in the NFL...WR Willie Snead IV had a team-high 62 receptions, with 37 of those earning first downs. 2017: Baltimore finished the year ranking ninth overall in points per game (24.7)...Over the season's last nine games, the Ravens scored the NFL's secondmost points per contest (29.4)...WR Mike Wallace led the WRs corps, posting a team-high 748 receiving yards and 4 TDs on 52 catches (second most). 2016: Engram's receivers helped QB Joe Flacco set a single-season franchise record with 4,317 passing yards...Wallace led the team and recorded his third-career 1,000-yard campaign (1,017 yards on 72 catches), including the longest offensive play in Ravens regular season history with a 95-yard TD reception vs. Pit. (11/6)...Wallace also had an NFL-high 5 receptions of at least 50 yards...WR Steve Smith Sr. led the team with 5 TD receptions in his final NFL season. 2015: Ravens set a franchise record by averaging 266.9 passing yards per game, despite having four starting QBs (Flacco, Matt Schaub, Jimmy Clausen and Ryan Mallett) for the first time in team history...WR Kamar Aiken had a breakout year filling in for the veteran Smith Sr. (Achilles/back), who missed nine games...Aiken posted team highs in catches (74), receiving yards (944) and receiving TDs (5). 2014: In his first season, Engram guided a talented Ravens receiving corps that boasted a 1,000-yard receiver in Smith Sr. and the team leader in touchdowns in WR Torrey Smith (11)...Smith Sr. led the team with 79 receptions for 1,065 yards, including a season-long 80yard TD...Torrey Smith's 11 receiving TDs ranked second most in single-season team history (Michael Jackson, 14 in 1996)... Ravens set then-franchise records with 409 points scored and 5,838 yards...Joined Ravens as wide receivers coach.

2012-13: (with University of Pittsburgh) 2013: Engram guided WR Tyler Boyd to a record-breaking freshman season...Boyd (85 catches for 1,174 yards) earned All-ACC and Freshman All-American honors while breaking freshman school receiving records previously held by Arizona Cardinals Pro Bowl WR Larry Fitzgerald. 2012: In his first campaign as the Panthers' wide receivers coach, two of Engram's wide receivers (Mike Shanahan and Devin Street) earned All-Big East honors in the same season, the first time in school history the feat had been accomplished...Both players each tallied nearly 1,000 receiving yards (Shanahan, 62 catches for 983 yards and Street, 73 catches for 975 yards).

2011: (with San Francisco) Entered the coaching ranks as an offensive assistant under then-first-year head coach Jim Harbaugh and the 49ers, who earned a trip to the NFC Championship game.

NFL PLAYER (1996-2009): Engram, who was a 1996 secondround pick (No. 52 overall) out of Penn State by the Bears, spent five seasons in Chicago...In 2001, he signed as a free agent with the Seahawks and played eight seasons (200108) in Seattle before finishing his career with the Kansas City Chiefs (2009)...In 176 games (113 starts), he compiled 650 receptions for 7,751 yards and 35 TDs...Engram also played in nine NFL postseason contests, including Super Bowl XL (2005) as a member of the Seahawks, posting 6 catches for 70 yards against the Pittsburgh Steelers. 2009: (with KC) Played in his final NFL season with the Chiefs. 2001-08: (with Sea.) Totaled 4,859 yards on 399 receptions and 18 TDs in Seattle. **2007**: Set career highs with 94 receptions and 1,147 receiving yards and tied his career best with 6 TDs...The 94 catches are tied for the second most in Seahawks' single-season history (Doug Baldwin - 94 in 2016; Tyler Lockett - 100 in 2020). 2005: Voted as Seattle's recipient of the Ed Block Courage Award. 1996-2000: (with Chi.) In his first five NFL seasons, registered 246 catches for 2,831 yards and 17 TDs for Chicago.

COLLEGE: One of the most prolific and decorated receivers in Penn State football history and the inaugural recipient (1994) of the Biletnikoff Award as the nation's top receiver, Engram was a three-time All-American and three-time All-Big Ten selection (1993-95) for the Nittany Lions...Penn State earned a 31-5 record during that span...During his award-winning junior season (1994), Engram caught 52 passes for 1,029 yards (19.8 avg.) and 7 TDs...Engram is one of only two players (Allen Robinson, 2012 and 2013) in Penn State history to compile two 1,000-receiving yard seasons (1994 and 1995)...Nearly two decades after his final collegiate season, Engram still ranks as the Nittany Lions' all-time leader in receiving yards (3,026), receiving touchdowns (31) and 100-yard receiving games (16)...Is the only player in PSU history to record 4 receiving TDs in a single game...Also ranks fourth in school history in receptions (167) and second with 786 career punt return yards...Graduated from Penn State with a degree in exercise and sport science in 1995.

PERSONAL: Born and raised in Camden, SC, Engram attended Camden (SC) HS, where he was a three-time All-State selection at wide receiver... Established the "Bobbi Engram Foundation," which aids in the research of sickle cell anemia...Engram, who played eight of his 14 NFL seasons in Seattle, was voted in 2015 by Seahawks fans as one of 40 players to make their 40th Anniversary team... Was honored by the National Football Foundation as a 2019 nominee for the College Football Hall of Fame...Bobby and his wife, Deanna, have two daughters, Bobbi and Phoebe, and two sons, Dean and Trey, both of whom play football.

IN LOVING MEMORY: BOBBI ENGRAM

Bobbi Engram Foundation

Bobbi inspired many through the grace and courage with which she battled Sickle Cell Disease. From an early age, she worked to create awareness so that others knew they were not alone in their battle. Bobbi's legacy lives on through the children's programs that she supported. Please visit bobbiengramfoundation.org for more information.





CHRIS HEWITT PASS GAME COORDINATOR / SECONDARY

COLLEGE: CINCINNATI BORN: 7/22/74, KINGSTON, JAMAICA Exp. (NFL/Ravens): 13/10 (3 Playing / 10 Coaching)



CHRIS HEWITT enters his seventh season leading the Ravens' secondary, which has posted the NFL's third-best pass defense (219.7 ypg) since 2015. Promoted to pass defense coordinator prior to the 2020 campaign, Hewitt's units have helped the team earn standout defensive rankings each of the past several years. In 2020, Baltimore allowed the NFL's second-fewest points (18.9) and seventh fewest yards (329.8) per game. The Ravens also owned the second-ranked third-down defense (34.0%) and produced a league-high 25 FFs. In 2019, Baltimore achieved a franchise-best 14-2 record and second-straight AFC North division title. The defense allowed the NFL's third-fewest points per game (17.6), ranked fourth in yards per game (300.6) and was No. 6 vs. the pass (207.2 ypg). Baltimore's 6 defensive TDs in 2019, including 5 by defensive backs, tied (with '06 and '08) for the second most in franchise history (2004 - 7) and also tied (TB) for the most in the NFL. Pro Bowl CBs Marlon Humphrey and Marcus Peters each made multiple game-changing plays, scoring 2 defensive touchdowns each. Baltimore also recorded the NFL's second-best defensive passer rating (77.5). In 2018, the team was the top-overall defense, allowing an NFL-best 292.9 yards per game. Against the pass, Baltimore ranked fifth, allowing 210.0 yards per game, while its 80.6 defensive passer rating stood second, only behind the Bears' 72.9 mark. Baltimore also permitted the league's second-fewest points per game (17.9), just behind Chicago (17.7) in 2018. The Ravens were also among the best in other key defensive categories that season, including ranking third in thirddown defense (34.1) and fourth in rushing yards allowed (82.9 ypg). Over the past five seasons (2016-20), the Ravens have allowed the second-fewest points per game (18.7), the fourth-fewest passing yards allowed (217.0 ypg), recorded the fourth-most (tied) interceptions (75), and posted the thirdmost takeaways (126) in the NFL. In 2017, Baltimore's defense racked up an NFL-best 22 INTs, while also tying for the lead (KC & SD) in 2016 with 18 INTs. The 2017 Ravens also forced

an NFL-high 34 turnovers and finished with the league's No. 1 turnover differential (+17). Baltimore's pass defense finished 10th (213.8 ypg), while its defensive passer rating (72.4) was the NFL's second-best mark. In 2016, the Ravens also forced 28 turnovers, tying (Ari. & SD) for the NFL's fourth most. In 2015, Baltimore's defense allowed the NFL's eighth-fewest yards per game (337.4), finishing No. 2 overall (291.1 ypg) and No. 1 against the pass (183.3 ypg) during the season's final eight games. Hewitt joined the defensive coaching staff in 2014, a year when the Ravens allowed the NFL's sixth-fewest points (18.9 ppg) and eighth-fewest yards per game (336.9), even though Baltimore's secondary was hit hard by injuries, with six DBs (five CBs and one safety) being placed on Injured Reserve.

ADDITIONAL COACHING HIGHLIGHTS: With Hewitt helping coach special teams from 2012-13, the Ravens ranked in the Top 5 of the annual comprehensive special teams report by senior NFL writer Rick Gosselin, finishing fifth in 2013 and second in 2012. (Gosselin's report is considered by many as a strong special teams measuring stick.)

2012-20: (with Baltimore) 2020: The Rayens earned their third-straight playoff berth with the help of Hewitt's sixthranked pass defense (221.0 ypg)...CB Marlon Humphrey made his second-straight Pro Bowl after leading the NFL with a Ravens' single-season record 8 FFs, also registering a teamhigh 11 PD...CB Marcus Peters tied (two players) to produce the NFL's third-most takeaways (4 INTs & 2 FRs)...Peters has recorded the NFL's most takeaways (39) and INTs (31) since entering the league in 2015...S Chuck Clark tallied 96 tackles, 2 FFs, 3 FRs, 1.5 sacks 1 INT and 1 D-TD. 2019: Baltimore earned its second-straight AFC North title after the defense allowed the NFL's third-fewest points per game (17.6), ranked fourth in yards per game (300.6) and was No. 6 vs. the pass (207.2 ypg)...Scored 6 defensive TDs in 2019, including 5 by defensive backs, tied (with '06 and '08) for the second most in franchise history (2004 - 7) and also tied (TB) for the most

COACHING BACKGROUND

OOMOTHING DA	onanoons.	
YEARS	COLLEGE/PRO TEAM	POSITION
2003	Notre Dame	.Strength and Conditioning Assistant
2004	Rutgers	.Graduate Assistant
2005-07	Rutgers	.Director of Speed and Skill Development
2008-09	Rutgers	.Cornerbacks
2010-11	Rutgers	.Running Backs
2012-13	Baltimore Ravens	.Assistant Special Teams
2014	Baltimore Ravens	.Assistant Secondary
2015-19	Baltimore Ravens	.Defensive Backs
2020	Baltimore Ravens	.Pass Defense Coordinator
2021	Baltimore Ravens	.Pass Game Coordinator/Secondary

"One of the things I admire about Coach Hewitt is how much he cares about the well-being of his players. He pushes us to excel on the field, and he helps guide us off of it. We have a lot of respect for who he is as a coach and a man."

— CB Jimmy Smith



CHRIS HEWITT

in the NFL...Three members of the secondary earned Pro Bowl honors: CB Marlon Humphrey (first), CB Marcus Peters (third) and S Earl Thomas III (seventh). 2018: Ravens defense ranked No. 1 (292.9 vpg)...Baltimore, the AFC North division champions, also permitted the league's second-fewest points per game (17.9), just behind Chicago (17.7)...Pass defense ranked fifth, allowing 210.0 yards per game, while the team's 80.6 defensive passer rating was second in the NFL...S Eric Weddle was voted to his third-consecutive Pro Bowl. 2017: The Ravens' pass defense finished 10th (213.8) ypg), and the unit allowed the sixth-fewest points per game (18.9)...Baltimore led the NFL in INTs (22) for the secondstraight year...The Ravens ranked No. 1 with a +17 turnover differential...Baltimore also produced the second-most defensive touchdowns (5, tied, Det. & Phi.) and recorded 3 shutouts on the season, the most by a team since 2003 (NE)...S Eric Weddle tallied a team-high 6 INTs en route to earning his second-straight (fifth overall) Pro Bowl selection. 2016: The Ravens' defense ranked seventh overall (322.1 ypg), making Baltimore one of three teams (Den. & Sea.) to finish ranked in the NFL's Top 10 in each season from 2014-16...Baltimore's ninth-ranked pass defense (232.8 ypg) tied (KC & SD) to produce the NFL's most INTs (18)...The Ravens allowed the league's ninth-fewest points per game (20.1)...S Eric Weddle earned Pro Bowl honors, registering a teamhigh 4 INTs (tied with LB C.J. Mosley) and career-high 13 PD. **2015**: Baltimore's eighth-ranked defense (337.4 ypg) allowed a league-best 183.3 passing yards per game in the season's second half and helped permit the NFL's second-fewest total net yards (291.1 ypg) during that span (final eight games). **2014:** Even while battling injuries throughout the season (six DBs were placed on Injured Reserve), the Ravens' secondary helped Baltimore's "D" allow the NFL's sixth-fewest points (18.9 ppg) and eighth-fewest yards per game (336.9)...Named assistant secondary coach. 2013: K Justin Tucker earned his first Pro Bowl nod after producing the then-second-best field goal success rate (92.7, 38-of-41) in Ravens single-season history...Tucker also set a then-franchise record with 140 points and kicked 3 game-winning FGs, including a Ravensrecord 61-yarder at Detroit...WR/RS Tandon Doss led the NFL in punt return average (15.6)...The Ravens were second in kickoff return average (26.4) and third in punt return average (14.2), posting an NFL-high 12 punt returns of 20-plus yards. 2012: Pro Bowl RS Jacoby Jones led the NFL in KOR average (30.7) and posted a league-best 2 KOR-TDs...Jones tied a league-high 3 kick return TDs (108- and 105-yard KORs and 63-yard PR) and set a Super Bowl record with 290 combined yards, including an NFL-postseason-record 108-yard KOR-TD...Joined the Ravens as assistant special teams coach.

2004-11: (with Rutgers) 2010-11: Was the Scarlet Knights' RBs coach and mentored RB Jawan Jamison, who joined Ray Rice in becoming just the third freshman in Rutgers history to rush for 200 yards in a game. 2008-09: Named the team's CBs coach prior to the 2008 season...Rutgers ranked second in the Big East in pass defense in 2008 (191.3 ypg) and 2009 (204.5 ypg). 2005-07: Was director of speed and skill development...Aided

by Hewitt's training, Rice set all-time school rushing records with 910 attempts for 4,926 yards, 49 TDs and a 90-yard long gain...Rice became the first player in Rutgers history to rush for 1,000-plus yards in three seasons (2005-07). 2004: Joined Rutgers' staff as a graduate assistant.

2003: (with Notre Dame) Served as the assistant strength and conditioning coach.

NFL PLAYER: (1997-99 with New Orleans) Signed with the Saints as a rookie free agent in 1997 and played in 39 games (four starts)...Played defensive back, serving primarily on special teams...Totaled 29 tackles (22 solo) from scrimmage, 3 sacks, 1 PD, 1 FF and 1 FR...Recorded 7 special teams tackles (6 solo) for the Saints' kickoff coverage team that ranked fifth in the NFL in average opponent starting field position (23.8yard line) in 1998...Was named the NFC Special Teams Player of the Week in Week 12 vs. Seattle (11/16/97) after blocking a punt that led to a crucial field goal.

COLLEGE: Was a four-year letterman at Cincinnati and a twotime All-Conference USA selection (1995-96) as a DB...Played for longtime Ravens special teams coordinator Jerry Rosburg, who was the team's LBs, special teams and secondary coach (1992-95), and John Harbaugh, who was the Bearcats' special teams, TEs, OLBs and RBs coach (1989-94) and assistant head coach (1995-96)...Totaled 80 tackles and 2 INTs in his senior season...Earned a bachelor's degree in criminal justice.

PERSONAL: Participated in the NFL's Minority Coaching Fellowship Program, completing training camp stints with the Ravens (2006 and 2008), Eagles (2005) and Browns (2001)... Played football, basketball and track at Dwight Morrow (Englewood, NJ) HS...Was born in Kingston, Jamaica before moving to New Jersey when he was 5 years old...Chris and his wife, Tanisha, have three daughters (Azia, Briana and Christina) and a son (Christopher, Jr.).

STRONG PASS DEFENSE

In 2021, Hewitt enters his seventh season leading the Ravens' secondary, which has posted the NFL's third-best pass defense (219.7 ypg) since 2015.

PASSING YARDS ALLOWED PER GAME / 2015-20

Rk.	Team	YPG
1.	Denver	215.8
2.	Buffalo	218.3
3.	Baltimore	219.7
4.	Minnesota	220.6

OPPONENT PASSER RATING/ 2015-20

Rk.	Team	RTG
1.	Buffalo	82.7
2.	New England	83.2
3.	Kansas City	83.4
4.	Baltimore	84.0



D'ANTON LYNN, an eight-year coaching veteran, enters his first season as Baltimore's defensive backs coach. Lynn spent the past three years with the Houston Texans, serving as the team's secondary coach (2020) and assistant secondary coach (2018-19). During his time as the team's assistant secondary coach, the Texans brought home two-consecutive AFC South titles. As an assistant with the Los Angeles Chargers in 2017, Lynn served under his father, Anthony, working primarily with the linebackers group. He also coached with his father as a defensive assistant with Buffalo (2015-16) and as a seasonal coaching intern with the Jets (2014). Prior to his NFL coaching career, Lynn was signed by the New York Jets as an undrafted free agent in 2012 before joining the Hamilton Tiger-Cats of the Canadian Football League in 2013.

2018-20: (with Houston) 2020: Spent the season as Houston's secondary coach after serving as assistant secondary coach for two seasons. 2019: The Texans achieved a second-straight AFC South title and earned their fourth appearance in the AFC Divisional Round in franchise history. 2018: Texans allowed the NFL's fourth-fewest points allowed per game (tied, Jax. - 19.8) and tied for ninth (with four other teams) in INTs (15)... Houston's franchise-record +13 turnover differential ranked second in the NFL.

2017: (with Los Angeles Chargers) Served as a defensive assistant under his father, Anthony, and worked primarily

with the linebackers group...Los Angeles posted the NFL's No. 1 red zone defense (36.1%), allowed the third-fewest points per game (17.0), tied for fifth in sacks (43) and ranked sixth in takeaways (27).

2015-16: (with Buffalo) **2016:** Bills ranked fourth in both passing TDs allowed (19) and opponent completion percentage (59.9). **2015:** Buffalo tied for the NFL's most PD (93), allowed the third-lowest completion percentage (57.6) and tied for sixth in INTs (17).

2014: **(with New York Jets)** Began his NFL career as a seasonal coaching intern after gaining experience with the scouting department in 2013.

COLLEGE: Played cornerback at Penn State (2008-11) and was a three-time honorable mention All-Big Ten selection.


PERSONAL: Lynn attended Celina (TX) HS and played a variety of positions for the Bobcats, including defensive back, linebacker, quarterback, running back and wide receiver...He helped Celina win the 2007 Texas Class 3A Division 2 state championship with a 16-0 record...Earned *AP* Class 3A first-team All-State accolades as a senior and was rated *Scout.com*'s No. 17 defensive back in the nation...He is the son of former Los Angeles Chargers head coach and current Detroit Lions offensive coordinator Anthony Lynn... The father-son duo coached together with the New York Jets, Buffalo Bills and Los Angeles Chargers.

"D'Anton is a smart and detail-oriented coach who is passionate about helping players succeed. Coaching is in his blood, and I believe he'll be a strong addition to our defensive staff."

Head Coach John Harbaugh

COACHING E	COACHING BACKGROUND				
YEARS	COLLEGE/PRO TEAM	POSITION			
2014	New York Jets	Seasonal Coaching Intern			
2015-2016	Buffalo Bills	Defensive Assistant			
2017	Los Angeles Chargers	Defensive Assistant			
2018-19	Houston Texans	Assistant Secondary			
2020	Houston Texans	Secondary			
2021	Baltimore Ravens	Defensive Backs			





TEE MARTIN WIDE RECEIVERS COACH

COLLEGE: TENNESSEE Born: 7/25/78, Mobile, Al Exp. (NFL/Ravens): 4/1 (3 Playing, 1 Coaching)



TEE MARTIN joined the Ravens as the team's wide receivers coach in 2021. Having spent the last 15 years primarily in the collegiate ranks, this is Martin's first-ever NFL coaching position. Martin comes to the Ravens after most recently guiding the wide receivers and also serving as passing game coordinator and assistant head coach for the past two years at his alma mater, the University of Tennessee. Throughout his career, Martin has helped mentor and develop a number of successful NFL wide receivers, including JuJu Smith-Schuster, Nelson Agholor, Robert Woods and Randall Cobb. In addition to his coaching career, Martin also served as a trainer for Nike and the Elite 11 quarterback competition camps.

2019-20: (with University of Tennessee) 2020: Mentored the Vols' WRs in the COVID-19-shortened season. 2019: Returned to his alma mater, serving as assistant head coach/passing game coordinator/WRs...Martin helped lead improvements across the board for the offense, as the team saw an increase in production in total offense, passing yards, rushing yards, scoring and third-down conversions...Vols defeated Indiana in the TaxSlayer Gator Bowl.

2012-18: (with USC) Guided multiple NFL standout wide receivers, including Steelers Pro Bowler JuJu Smith-Schuster (2014-16) and Patriots WR Nelson Agholor (2012-14). 2017: Martin helped lead the USC offense to a 13th-overall NCAA ranking, and the Trojans won the Pac-12 Championship and earned a Cotton Bowl berth...Was a semifinalist for the Broyles Award, which annually honors the best assistant coach in college football. 2016: Named the 247Sports National Recruiter of the Year...Helped lead the Trojans to a Rose Bowl victory over Penn State. 2014: Agholor led the team with 104 receptions for 1,313 yards and 12 TDs, before becoming a 2015 first-round draft pick by the Eagles. 2012: Joined the Trojans as their wide receivers coach and tutored Rams WR Robert Woods in his final collegiate season.

2010-11: (with Kentucky) **2010:** Mentored Pro Bowl WR Randall Cobb, who was a first-team All-American as a junior before being drafted in the second round by the Green Bay Packers.

2009: (with New Mexico) QBs coach for one season.

2007-08: (with two high schools) **2008:** Was the offensive coordinator/QBs coach for North Atlanta HS. **2007:** Served as North Cobb HS's passing game coordinator/QBs coach.

2006: (with Morehouse College) Entered the coaching ranks as Morehouse's passing game coordinator.

PRO PLAYER: (2000-03) Played three full seasons in the NFL, two with the Pittsburgh Steelers (2000-01), who selected him in the fifth round of the 2000 NFL Draft, and one with the Oakland Raiders (2003)...Martin spent one training camp (2002) with the Philadelphia Eagles...He also played two years in the Canadian Football League with the Winnipeg Blue Bombers (2004-05) and one season (2002) with the Rhein Fire of the NFL Europe League.

COLLEGE: Started for two years at quarterback for the University of Tennessee, leading the Vols to a 13-0 season and a victory in the first-ever BCS National Championship in 1998...Ended his career with a 22-3 record as the Vols' starting QB...During the national championship season, Martin set an NCAA record with 23-consecutive completions against South Carolina...In 1999, he earned All-SEC honors while leading Tennessee to a 9-3 record and a second-consecutive Fiesta Bowl appearance...Earned a bachelor's degree in sport management from Tennessee.

PERSONAL: Martin attended Williamson (Mobile, AL) HS... Tee and his wife, Toya, are the parents of sons Kaden (17) and Cannon (9) and twins A'Yadra and Amari (21), who played WR at Clemson and was selected by the Green Bay Packers in the third round of the 2021 NFL Draft...Toya is a recording artist with hit singles, "I Do!" and "No Matta What (Party All Night)."

"Tee is a natural, charismatic leader, whose bright offensive mind will benefit our young group of wideouts. His history of coaching standout receivers on the collegiate level will translate well to the NFL."

- Head Coach John Harbaugh

COACHING I	COACHING BACKGROUND				
YEARS	COLLEGE/PRO TEAM	POSITION			
2006	Morehouse College	Passing Game Coordinator			
2007	North Cobb HS	Passing Game Coordinator/QBs			
2008	North Atlanta HS	Offensive Coordinator/QBs			
2009	New Mexico	Quarterbacks			
2010	Kentucky	Wide Receivers			
2011	Kentucky	Passing Game Coordinator/WRs			
2012-13	Southern California	Wide Receivers			
2014-15	Southern California	Passing Game Coordinator/WRs			
2016-18	Southern California	Offensive Coordinator/WRs			
2019-20	Tennessee	Asst. Head Coach/Passing Game Coor./WRs			
2021	Baltimore Ravens	Wide Receivers			





JAY PETERSON

ASSISTANT LINEBACKERS / QUALITY CONTROL COACH

COLLEGE: MIAMI (OH)
BORN: 2/6/62, HOPEDALE, OH
EXP. (NFL/RAVENS): 1/1



JAY PETERSON is in his first year with the Ravens following 30 years as a collegiate coach. His appointment also marks Peterson's first full-time NFL coaching stint, but he did take part in several NFL Minority Coaching Internships over the course of his career, including twice with the Ravens (2007 & 2019). He also spent training camps with the Bears (2001), Lions (1997) and Colts (1995). He has been a part of staffs at Wayne State University (2019-20), Eastern Michigan (2014-18; 2004-08), Miami (0H) (2011-13; 1991-98), Illinois State (2009-10) and Northwestern (1999-2003). Peterson entered the coaching ranks as an assistant at the high school level in Ohio.

2019-20: (with Wayne State University) Served as linebackers coach for two years with the Warriors.

2014-18: (with Eastern Michigan) Spent five seasons as the running backs coach in his second tour at Eastern Michigan. 2018: His running backs corps tallied 1,395 yards and 12 TDs, with just 1 fumble lost, on 316 carries. 2017: The running game racked up 1,560 yards and 14 TDs...In the last four games of the year, EMU posted 815 rushing yards. 2016: The Eagles ranked 35th in the FBS in total offense (455.2 ypg), en route to their first bowl appearance in 29 years...Set a new school record with 5,917 yards of total offense. 2015: Tallied 1,894 yards on the ground, as RB Darius Jackson became the 13th player in program history to rush for more than 1,000 yards and set a new single-season record with 16 total TDs. 2014: Hired as Eastern Michigan's running backs coach...The offense produced 1,654 rushing yards and 9 TDs on 459 attempts.

2011-13: (with Miami University) Re-joined his alma mater as linebackers coach...Was elevated to defensive coordinator after one season, while still guiding the linebackers...Under his tutelage, six defensive players earned All-MAC honors.

2009-10: (with Illinois State) Served as assistant head coach and linebackers coach...In his first season on staff (2009), the defense totaled 14 INTs, an increase from its 3 INTs in 2008.

2004-08: (with Eastern Michigan) Held posts as the assistant head coach and linebackers coach for two seasons (2007-08), after initially serving as the defensive coordinator and guiding the linebackers (2004-06)...Helped steer a defense that improved from 469.6 yards allowed per game (2004) to 288.3 yards allowed per game (2006).

1999-2003: (with Northwestern) Served as the defensive line coach from 2002-03, after previously working with the Wildcats' linebackers and special teams groups (1999-2001)...In 2001, Northwestern's linebackers were rated among the best in the nation, with two players, Kevin Bentley and Billy Silva, both making the Bronko Nagurski Trophy watch list, an annual award recognizing the best defensive player in the NCAA.

1991-98: (with Miami University) Coached linebackers and special teams for his alma mater...Mentored and developed several All-MAC linebackers, including two-time MAC Defensive Player of the Year JoJuan Armour.

COLLEGE: Was a standout running back for Miami University (OH), where he earned four varsity letters from 1980-83...His career total of 2,874 rushing yards ranks sixth on Miami's all-time career rushing list...He was a first-team All-MAC selection in 1982, second-team pick in 1983 and an honorable mention choice in 1981...Earned a bachelor's degree in elementary education from Miami (OH) in 1985.

PERSONAL: Attended Cadiz (Hopedale, OH) HS, where he was a four-sport athlete...Following his playing career at Miami University (OH), Peterson joined the coaching ranks, first as a high school assistant in Ohio (1985-90)...He spent five summers in the NFL Minority Coaching Internship program, serving in various roles with the Indianapolis Colts (1995), Detroit Lions (1997), Chicago Bears (2001) and Baltimore Ravens (2007 & 2019)...Peterson and his wife, Freda, have a daughter, Jada.

าร
าร
าร
าร
าร
backers
ackers
ackers
backers
ŀ

"Jay has a terrific ability to connect with and mentor his players. He will work well with Rob [Ryan] helping guide and further develop our young linebacker corps."

- Head Coach John Harbaugh



ROB RYAN INSIDE LINEBACKERS COACH

COLLEGE: SOUTHWESTERN OKLAHOMA STATE BORN: 12/13/62, ARDMORE, OK EXP. (NFL/RAVENS): 21/1



ROB RYAN enters his first season as the Ravens' inside linebackers coach. Ryan, 58, is a 31-year coaching veteran who most recently served in the same role for Washington in 2019. The 2021 season marks Ryan's 21st season of coaching in the NFL ranks. Beginning his coaching career at the collegiate level, Ryan first entered the NFL as a defensive backs coach with the Arizona Cardinals, under his father Buddy Ryan, in 1994. He previously served as defensive coordinator for the Oakland Raiders (2004-08), Cleveland Browns (2009-10), Dallas Cowboys (2011-12) and New Orleans Saints (2013-15). Ryan has also held coaching positions with the New England Patriots (2000-03), Buffalo Bills (2016) and Washington Football Team (2019).

ADDITIONAL COACHING HIGHLIGHTS: In 2013, Rvan led a Saints' defensive unit that finished second in the NFL in net passing yards allowed (194.1) and fourth in points (19.0) and total yards (305.7) allowed. While leading the Cowboys' (2011-12) defense, Ryan helped guide Pro Bowl OLB Demarcus Ware, who posted 10-plus sack seasons in both campaigns. Ware finished second in the league in sacks in 2011 (19.5), the second most during his career. While with Cleveland in 2010, Ryan helped mold rookie CB Joe Haden, who finished tied for fifth in the NFL in interceptions (six), which also ranked second among first-year players. Ryan's first defensive coordinator role in the NFL came with the Oakland Raiders (2004-08). where, during that span, his units ranked sixth in the NFL in pass defense (199.2). In 2006, CB Nnamdi Asomugha finished tied for third in the league in interceptions (eight). Also under Ryan's guidance, DE Derrick Burgess twice earned Pro Bowl nods after posting consecutive 10-plus sack seasons (2005-06). Burgess recorded an NFL- and career-high 16 sacks in the 2005 campaign. Prior to joining the Raiders, Ryan served as the linebackers coach with New England (2000-03). He was part of a defense in 2003 that ranked first in the NFL in points allowed (14.9) and interceptions (29) and ranked fourth in run defense (89.6) and seventh in total defense (291.6). During Ryan's four years in New England, the team captured two Super Bowl titles (Super Bowl XXXVII and Super Bowl XXXVIII).

2019: (with Washington) **2019**: Spent one season with the WFT as inside linebackers coach...Helped guide rookie LB Cole Holcomb, who appeared in all 16 games (15 starts) and finished second in the NFL among rookie defenders with 101 tackles (Devin Bush - 109).

2016: (with Buffalo) **2016**: Served as assistant head coach/defense for the Bills under head coach Rex Ryan, his twin brother...Buffalo finished sixth in pass defense (223.9 ypg) and had four defenders earn Pro Bowl honors.

2013-15: (with New Orleans) Served as defensive coordinator for the Saints. 2015: DE Cameron Jordan earned the Pro Bowl after recording 10 sacks, 2 FRs and 1 FF. 2013: Led a Saints' defensive unit that finished second in the NFL in net passing yards allowed (194.1), and fourth in points (19.0) and total yards (305.7) allowed...Jordan earned his first-career Pro Bowl selection.

2011-12: (with Dallas) Spent two seasons as the Cowboys' defensive coordinator, working with OLB DeMarcus Ware, who recorded double-digit sack totals and earned Pro Bowl honors in both campaigns. 2012: Ware had a team-high 11.5 sacks en route to his seventh-consecutive Pro Bowl nod. 2011: Ware earned his sixth Pro Bowl and fourth first-team All-Pro recognition after posting 19.5 sacks, the NFL's second most (Jared Allen - 22).

2009-10: (with Cleveland) Was the Browns' defensive coordinator for two seasons. **2010:** Cleveland ranked 13th in points allowed (20.8)...Helped develop rookie CB Joe Haden, who finished tied for fifth in the NFL with a career-high 6 INTs.

2004-08: (with Oakland) Earned his first NFL defensive coordinator position with the Raiders. **2008:** CB Nnamdi Asomugha was named first-team All-Pro and reached his

COACHING BACKGROUND

YEARS	COLLEGE/PRO TEAM	POSITION
1987	Western Kentucky	Defensive Assistant
1988	Ohio State	Outside Linebackers
1989-93	Tennessee State	Running Backs/Linebackers/Defensive Line
1994-95	Arizona Cardinals	Defensive Backs
1996	Hutchinson (KS) CC	Defensive Coordinator
1997-99	Oklahoma State	Defensive Coordinator
2000-03	New England Patriots	Linebackers
2004-08	Oakland Raiders	Defensive Coordinator
2009-10	Cleveland Browns	Defensive Coordinator
2011-12	Dallas Cowboys	Defensive Coordinator
2013-15	New Orleans Saints	Defensive Coordinator
2016	Buffalo Bills	Assistant Head Coach/Defense
2019	Washington Football Team	Inside Linebackers
2021	Baltimore Ravens	



ROB RYAN

first-career Pro Bowl. **2006**: Oakland finished third in total yards allowed (284.8 ypg) and allowed the NFL's fewest passing yards (150.8 ypg)...Asomugha finished third (tied) in the NFL with a career-high 8 INTs...DE Derrick Burgess earned his second-straight Pro Bowl after recording 11 sacks. **2005**: Burgess was named to his first Pro Bowl after leading the NFL with a career-high 16 sacks.

2000-03: (with New England) Spent four years as linebackers coach with the Patriots, winning two Super Bowl titles. 2003: New England ranked first in points allowed (14.9 ppg) and seventh in total defense (291.6 ypg) en route to winning Super Bowl XXXVIII...LB Willie McGinest earned his second Pro Bowl. 2001: The Patriots defeated the Rams to win Super Bowl XXXVI.

1997-99: (with Oklahoma State) Spent three seasons as defensive coordinator. **1997:** Oklahoma State finished No. 24 in the *AP* poll and made an appearance in the Alamo Bowl... Following the season, DB R.W. McQuarters was selected by the 49ers in the first round of the NFL Draft.

1996: (with Hutchinson CC) **1996:** Earned his first opportunity as a defensive coordinator with the Blue Dragons.

1994-95: (with Arizona) **1994:** Held his first role as an NFL assistant as defensive backs coach with the Cardinals...

Ryan was the position coach for Hall of Fame DB Aeneas Williams, who recorded an NFL-high 15 INTs during the two seasons under Ryan...Williams' 9 INTs in 1994 were tied for first in the NFL.

1989-93: (with Tennessee State) Spent five seasons with the Tigers, coaching the running backs, linebackers and defensive line.

1988: (with Ohio State) Joined Ohio State as the team's outside linebackers coach...Worked under head coach John Cooper in his first season with the Buckeyes.

1987: (with Western Kentucky) Began his coaching career as a defensive assistant at Western Kentucky.

COLLEGE: Ryan attended Southwestern Oklahoma State, where he played defensive end alongside his twin brother, Rex...The Ryan brothers were inducted into the school's Hall of Fame in 2012.

PERSONAL: Attended Stevenson (Lincolnshire, IL) HS...Ryan's first NFL coaching opportunity was under his father, Buddy, in 1994 with the Cardinals...His brother, Rex, was a longtime Baltimore Ravens assistant (1999-2008), including serving as the team's defensive coordinator from 2005-08...Rob and his wife, Kristin, have two sons, Joseph and Matthew.

FORCE THOSE FUMBLES



In 2020, the Ravens ranked No. 1 in the NFL with 25 forced fumbles. Baltimore's 25 FFs stand second in single-season franchise history, just 1 shy of the record (26) set by the 2000 Ravens.

MOST FORCED FUMBLES / 2020 NFL SEASON

	Team Baltimore	FFs 25
2.	Atlanta	17
	Cleveland	17
	New York Jets	17

MOST FORCED FUMBLES / RAVENS SINGLE SEASON

Team	FFs
2000 Ravens	26
2020 Ravens	25
2003 Ravens	23
	2000 Ravens 2020 Ravens





STEVE SAUNDERS HEAD STRENGTH & CONDITIONING COACH

COLLEGE: MILLERSVILLE BORN: 3/23/70, MYERSTOWN, PA

EXP. (NFL/RAVENS): 6/6



STEVE SAUNDERS is in his sixth year with the Ravens. In his current role as head strength & conditioning coach, he oversees the performance department and strength and conditioning programs. In 2017, he served as the director of performance, after originally joining the organization in 2016 as the team's director of performance and recovery. Saunders guides all sports science, speed, strength training and recovery initiatives, working closely with the team's athletic training department. His focus includes player injury prevention, recovery and energy system training in an effort to maximize performance.

Saunders founded Power Train Sports Institute in 1999, and prior to joining the Ravens, grew Power Train from a single unit to a 200-employee operation in 28 locations nationwide. Best known for his work with longtime Steelers LB James Harrison, who was the 2008 NFL Defensive Player of the Year, Saunders has trained hundreds of NFL, NHL and MLB athletes. For over a decade, he directed one of the nation's top NFL Combine training programs, preparing first-round selections in football, baseball and hockey.

2016-20: (with Baltimore) Continued to implement a training regimen that has produced the team's most productive offseason programs, averaging 99 percent of players in attendance...In the past five seasons, players have experienced a continued decrease in nuisance injuries and increased performance benefits from Saunders' program. 2019: Helped Baltimore capture two-straight AFC North titles (2018-19), including a franchise-best 14-2 regular season in 2019. 2018: Named head strength and conditioning coach. 2016: Named director of performance and recovery.

1999-2017: (with Power Train Sports Institute) Founded (1999) and built Power Train into one of the world's leading providers of best-in-class sports performance training... Professional athletes benefit from Saunders' proprietary energy training system based on speed and conditioning programs, strength and rehabilitation.

2013-14: (with Team Lokomotiv) Hosted and trained the three-time Russian Superleague champion Lokomotiv Yaroslavl, currently of the Kontinental Hockey League.

2012: Named to the Under Armour Training Council, a collection of the world's highest-caliber strength and conditioning professionals.

2011: Guided more than 90 NFL athletes through rehabilitation, training, speed, strength and conditioning programs during the 2011 NFL lockout.

2005-09: Independently contracted by more than 20 Steelers players for advanced strength and speed training, rehab and recovery during the 2005-09 seasons, assisting the team to two Super Bowl titles (2005 and 2008).

COLLEGE: Graduated from Millersville (Lancaster, PA) University, where he was a captain and four-year starter at DT...Earned multiple All-ECAC and All-PSAC honors.

PERSONAL: Born and raised in Myerstown, PA...Attended Eastern Lebanon County (Myerstown, PA) HS, where he was a standout in football, basketball and baseball...Saunders and his wife, Emily, have five children: two daughters (Lily and Morgan) and three sons (Logan, Stone and Major).

OFFSEASON WORKDUTS







JAMES URBAN QUARTERBACKS COACH

COLLEGE: WASHINGTON AND LEE BORN: 12/1/73, SPRINGFIELD, IL EXP. (NFL/RAVENS): 18/4



JAMES URBAN is in his fourth season with the Ravens as quarterbacks coach. For the past three years, he has mentored QB Lamar Jackson, helping the signal-caller earn unanimous NFL MVP honors in 2019, becoming the youngest player to earn the award (22 years, 358 days) in only his second NFL season. Entering 2021, Jackson is 30-7 as a regular season starter, becoming the first QB in NFL history to reach 30 wins in his first 37 starts. He also eclipsed the 1,000-yard rushing mark for the second-straight season, becoming the first NFL QB ever with multiple 1,000-yard rushing seasons. The Ravens scored the NFL's seventhmost points (29.3 ppg) in 2020, with Jackson completing 64.4% of his passes for 2,757 yards, 26 TDs and 9 INTs (99.3 rating), also adding 7 rushing TDs. Jackson (2019-20) joined Deshaun Watson (2018-19) as the only QBs with at least 25 TD passes and 5 rushing TDs in consecutive seasons in NFL history. In 2019, Jackson led the Ravens to their first-ever No. 1 playoff seed and second-straight AFC North Division title, while producing one of the greatest seasons ever by a QB. In 2019, he became the only QB in NFL history to produce at least 3,000 passing yards (3,127) and 1,000 rushing yards (1,206) in a single 16-game season. His 1,206 rushing yards are an NFL single-season record by a QB. Jackson ranked first in a number of categories: total TDs (43), passing TDs (36), rushing average (6.9), games with 5 TD passes (3), 4 TD passes (4) and 3 TD passes (8). He posted two perfect passer ratings in 2019, making him one of two QBs in league history (Ben Roethlisberger, 2007) to attain the 158.3 mark twice in a season. For the first time in team history, Baltimore led the NFL in scoring (33.2 ppg) and shattered other franchise single-season records, including total TDs (64), total net yards (6,521), rushing yards (3,296) and first downs (386). Jackson's 113.3 passer rating in 2019 ranked third in the NFL. Entering 2021, since his first NFL start (Week 11 of 2018), Jackson's 30 regular season wins rank as the most among all NFL starting QBs. Urban joined the Ravens in 2018, guiding Jackson, then a rookie who took over as the team's starting QB for the regular

season's last seven games, to post a 6-1 record. Urban, an 18-year NFL coaching veteran, has experience as part of three prolific NFL offenses. He spent seven seasons (2011-17) with AFC North rival Cincinnati, coaching the team's wide receivers, including All-Pro A.J. Green during each of those years. One of the NFL's top receivers, Green ranked fourth in total receiving yards (8,213) from 2011-17. He is also second in catches, yards and TDs on the Bengals' all-time receiving list. Prior to joining Cincinnati, Urban entered the NFL ranks with the Philadelphia Eagles in 2004. After five seasons in two roles under then-head coach Andy Reid, he was promoted to quarterbacks coach in his final two seasons (2009-10), coaching Pro Bowlers Donovan McNabb (2009) and Michael Vick (2010), both of whom excelled under Urban's direction.

2018-20: (with Baltimore) 2020: QB Lamar Jackson eclipsed the 1,000-yard rushing mark for the second-straight season, becoming the first NFL QB ever with multiple 1,000-yard rushing seasons...Ravens scored the NFL's seventh-most points (29.3 ppg) in 2020, with Jackson completing 64.4% of his passes for 2,757 yards, 26 TDs and 9 INTs (99.3 rating), also adding 7 rushing TDs...Jackson (2019-20) joined Deshaun Watson (2018-19) as the only QBs with at least 25 TD passes and 5 rushing TDs in consecutive seasons in NFL history. 2019: Mentored the NFL MVP (Jackson), who led the Ravens to their first-ever No. 1 playoff seed (14-2) record) and second-straight AFC North Division title, while producing one of the greatest seasons ever by a QB...The second-year veteran became the only QB in NFL history to produce at least 3,000 passing yards (3,127) and 1,000 rushing yards (1,206) in a single season...His 1,206 rushing yards are an NFL single-season record by a QB...Jackson posted two perfect passer ratings in 2019, making him one of two QBs in NFL history (Ben Roethlisberger, 2007) to attain the 158.3 mark twice in a season...Baltimore led the NFL in scoring (33.2) ppg) and shattered other franchise single-season records, including total TDs (64), total net yards (6,521), rushing yards

COACHING BACKGROUND

YEARS	COLLEGE/PRO TEAM	POSITION
1997-98	Clarion University	Wide Receivers and Tight Ends
1999-2003	University of Pennsylvania	Director of Football Administration/Operations
2004-06	Philadelphia Eagles	Assistant to the Head Coach
2007-08	Philadelphia Eagles	Offensive Quality Control
2009-10	Philadelphia Eagles	Quarterbacks
2011-17	Cincinnati Bengals	Wide Receivers
2018-21	Baltimore Ravens	Quarterbacks

"I have so much respect for Coach 'Urb' and the approach he takes to get the very best out of his players. We have a great relationship, both on and off the field, and he's someone who consistently shows how much he cares about his guys. I can't thank him enough for all he's done to help me since I came into the NFL." - QB Lamar Jackson



JAMES URBAN

(3,296) and first downs (386)...Jackson's 113.3 passer rating in 2019 ranked third. 2018: Joined the Ravens as the team's quarterbacks coach, helping guide rookie Jackson, who was selected in the first round (32nd overall) of the 2018 NFL Draft... Jackson started the regular season's last seven games, posting a 6-1 record and helping the Ravens to the AFC North Division title...Jackson joined QBs Ben Roethlisberger and Dak Prescott as the only rookie QBs with at least six wins in their first seven starts since the 1970 NFL merger... Baltimore's offense produced a then-franchise-record 5,999 total yards... With Jackson as the starter, the Ravens piled up an NFL-high 1,607 rushing yards (229.6 ypg), with Seattle (1,190) rushing for the next-highest total... Urban helped Jackson produce a team-leading 147 rushing attempts for 695 yards (most among all NFL QBs) and 5 TDs, also earning AFC Offensive Rookie of the Month honors for December.

2011-17: (with Cincinnati) In seven seasons with the Bengals, Urban guided a strong wide receivers group led by one of the NFL's best in WR A.J. Green...From 2011-17, Green ranked fourth in the league in receiving yards (8,213), fifth in receptions (556) and sixth in receiving TDs (57)...Green is also second (Chad Johnson) on Cincinnati's all-time leading receiving list in yards, catches and TDs...Urban has guided other young wideouts, including Marvin Jones and Mohamed Sanu, both of whom were drafted by the Bengals in 2012 but became coveted free agents in 2016. 2017: With his seventh Pro Bowl selection in his seventh NFL season, Green (who tallied his sixth 1,000-yard season) became the first NFL WR since the 1970 merger to be invited to the Pro Bowl in each of the first seven years of his career (Green didn't play in '17 Pro Bowl due to injury)...WR Brandon LaFell was the team's second-leading receiver with 548 yards (52 catches). 2016: Bengals signed veteran free agent LaFell, who led the team with 6 TDs on 862 receiving yards and 64 catches...LaFell and rookie WR Tyler Boyd combined for 1,465 yards, as the team re-tooled its receiving group. 2015: Green led the team with 1,297 receiving yards, 86 catches and 10 TDs...Jones (816) and Sanu (394) combined for 1,210 receiving yards, their best season as a pair, propelling both into significant free agent contracts. 2014: Earning his fourth Pro Bowl, Green collected another 1,000-yard season (1,041) despite missing three games (turf toe). 2013: Guided a strong group led by Green, who recorded his best season in leading Cincinnati with 1,426 receiving yards on 98 receptions (both career highs), also tying his career high with 11 TD catches...Urban also tutored second-year wideouts Jones, the second-leading receiver (714 yards and 10 TDs), and Sanu (455 yards and 2 TDs)... Bengals receivers scored 23 receiving TDs. 2012: Green caught 97 passes for 1,350 yards and 11 TDs in his second season, while WR Andrew Hawkins (533 yards, 51 catches & 4 TDs) had a breakout year under Urban's tutelage. **2011**: Joined the Bengals as wide receivers coach and helped groom the No. 4-overall pick (Green) in his rookie year.

2004-10: (with Philadelphia) Spent seven seasons with the Eagles, the first four alongside John Harbaugh. **2009-10:** Served as QBs coach, guiding Pro Bowl seasons for Michael

Vick ('10) and Donovan McNabb ('09)...Vick signed as a free agent in his return to the NFL ('09), backing up McNabb in his first season, then starting 12 games in 2010, earning the AP Comeback Player of the Year award and was the NFC's starting QB in the Pro Bowl...In his final season in Philly, McNabb earned his sixth Pro Bowl berth (first since '04) under Urban's guidance. 2007-08: Served as offensive quality control coach. 2004-06: Hired by Andy Reid as assistant to the head coach.

1999-2003: (with Univ. of Pennsylvania) **1999:** Hired as the director of football administration/operations at Penn.

1997-98: (with Clarion) Spent two seasons coaching wide receivers and tight ends at Clarion (PA) University.

COLLEGE: A native of Mechanicsburg, PA, Urban played wide receiver and kick returner at Washington and Lee University (1992-95), earning a bachelor's degree in English...He also holds a master's degree in communications from Clarion.

PERSONAL: Urban played football at Trinity (Camp Hill, PA) HS and was inducted as part of the school's inaugural Hall of Fame class in 2015...James and his wife, Patrice, have two daughters, Brielle and Cassidy, and a son, Jameson.

JACKSON'S PASSING PROWESS

PASSING TOUCHDOWNS RAVENS SINGLE-SEASON HISTORY Rk. Quarterback (Year) 1. Lamar Jackson (2019)36 2. Vinny Testaverde (1996)......33 3. Joe Flacco (2014)27 4. Lamar Jackson (2020)26 5. Joe Flacco (2010)25 **PASSER RATING RAVENS SINGLE-SEASON HISTORY** Rk. Quarterback (Year) Rating 2. Lamar Jackson (2020)99.3 5. Joe Flacco (2009)88.9 TD PASS PERCENTAGE **RAVENS SINGLE-SEASON HISTORY** Rk. Quarterback (Year) TD% 1. Lamar Jackson (2019) 9.0 2. Lamar Jackson (2020) 6.9 3. Vinny Testaverde (1996) 6.0 4. Tony Banks (1999) 5.3 Trent Dilfer (2000) 5.3 **PASSER RATING RAVENS SINGLE-GAME HISTORY** Quarterback/Date/Opp. Rating Lamar Jackson, 11/10/19 at Cin. 158.3 Lamar Jackson, 9/8/19 at Mia...... 158.3

Quick Hit: Jackson is the youngest QB in NFL history to

produce a perfect passer rating. Incredibly, he's done it twice.



CRAIG VER STEEG RUNNING BACKS COACH

COLLEGE: USC BORN: 9/11/60. REDONDO BEACH. CA EXP. (NFL/RAVENS): 15/14



CRAIG VER STEEG (pronounced ver-STEGG) is in his 14th year working with the Baltimore offense and his first as the team's running backs coach. In 2020, Baltimore finished with the NFL's No. 1 rushing attack (191.9 ypg) for the secondstraight season. The Ravens produced the third-most rushing yards in a 16-game NFL season (3,071) and, entering 2021, have rushed for 100+ yards in 39-straight games, marking the second-longest streak in NFL history. The 2020 Ravens also registered an NFL-best six games with at least 200 rushing yards, producing a franchise record 404-yard output in Week 17's victory at Cincinnati. For the second-straight vear. Baltimore had three players - QB Lamar Jackson (1,005), RB J.K. Dobbins (805) and RB Gus Edwards (723) rush for over 700 yards each. In 2019, the Ravens earned a second-straight AFC North title and a franchise-best 14-2 record. Led by 2019 NFL MVP QB Lamar Jackson, the Ravens ranked No. 1 in points (33.2) and rushing yards (206.0) per game, while they finished No. 2 in total yards (407.6). The Ravens set a new NFL single-season rushing record (3,296), besting the 1978 Patriots (3,165). Baltimore became the first team ever to average 200 passing and 200 rushing yards per game in a season. The 2019 Ravens also set season team records for TDs (64), points (531), net yards (6,521), rushing yards (3,296), first downs (386) and fewest turnovers (15). In 2018, Baltimore boasted the NFL's No. 2 rushing attack (152.6 ypg) and produced a then-franchise-record 5,999 total yards. Super Bowl XLVII MVP QB Joe Flacco (2008-18) led the Ravens' offense during much of Ver Steeg's tenure in Baltimore, setting career highs in passing yards (4,317 in '16), TDs (27 in '14) and completion percentage (64.9 in 2016).

ADDITIONAL COACHING HIGHLIGHTS: Ver Steeg, who owns 38 years of overall coaching experience, has an extensive background working with quarterbacks, receivers and running backs - and helping them succeed. As one of John Harbaugh's original coaching hires (2008), Ver Steeg

has assisted Ravens offenses in numerous areas, including game preparation, game and practice analysis and guiding players. Prior to the NFL, Ver Steeg guided several players who benefited under his tutelage on the collegiate level. including QB Alex Smith and RB Ray Rice.

2008-20: (with Baltimore) 2020: The Ravens ranked No. 1 in rushing yards (191.9), No. 3 in rushing touchdowns (24), a single-season franchise record, and registered an NFL-best six games with at least 200 rushing yards...Baltimore tallied the third-most rushing yards (3,071) in a 16-game season, while RB J.K. Dobbins ranked No. 3 among NFL rookies in both rushing yards (805) and rushing TDs (9)...The Ravens had three players - QB Lamar Jackson (1.005), RB J.K. Dobbins (805) and RB Gus Edwards (723) - rush for over 700 yards each for the second-straight year. 2019: The Ravens ranked No. 1 in points (33.2) and rushing yards (206.0) per game, while they finished No. 2 in total yards (407.6)...Baltimore set a new NFL single-season rushing record (3,296), besting the 1978 Patriots (3,165)...RB Mark Ingram II, who rushed for 1,018 yards and posted 15 total TDs, tying a single-season team record and ranking fourth overall in the NFL, earned Pro Bowl honors for the third time in his career. 2018: The Ravens finished second in rushing (152.6 ypg) and set a then-singleseason record with 5,999 total yards en route to winning the AFC North title. 2017: Baltimore ranked ninth in points per game (24.7) and seventh (tied) in both fewest giveaways (17) and sacks allowed (27). 2016: QB Joe Flacco set a career and Ravens single-season high with 4,317 passing yards and a 64.9 completion percentage. 2015: Behind four different starting QBs for the first time in team history, Baltimore posted the NFL's No. 8-ranked passing offense (266.9 ypg), including a franchise-record 4.271 net passing vards, 2014; Offense set then-single-season franchise marks in total points (409) and road points (206)...WR Torrey Smith recorded 11 TD receptions, the second most in team history (Michael

COACHING BA	CKGROUND	
YEARS	COLLEGE/PRO TEAM	POSITION
1984-85	USC	Graduate Assistant
1986-89	Utah	QBs/Recruiting Coordinator/G.A.
1990-93	University of Cincinnati	QBs/WRs/Recruiting Coordinator
1994-95	Harvard	Quarterbacks/Wide Receivers
1996		Offensive Asst./Quality Control
1997-2000		QBs/Recruiting Coordinator
2001-02		Offensive Coordinator/QBs
2003-07	Rutgers	Offensive Coordinator/QBs/RBs
2008-10	Baltimore Ravens	Offensive Assistant
2011		Offensive Assistant/Quarterbacks
2012-16	Baltimore Ravens	Senior Offensive Assistant
2017		Offensive Assistant/Quarterbacks
2018		Senior Offensive Assistant
2019-20		Senior Assistant/Running Backs
2021	Baltimore Ravens	Running Backs



CRAIG VER STEEG

Jackson, 14 in 1996)...Baltimore's 19 sacks allowed were the second fewest both in the NFL in '14 and in team history...Pro Bowl RB Justin Forsett produced a career-best 1,266 rushing yards and led the NFL in runs of 20-plus yards (team-record 17). 2012: Baltimore surrendered just 16 giveaways, setting a franchise single-season low and tying for the NFL's second fewest. 2009: Assisted with game preparation for a unit that set a then-team record for most total TDs (47) and a franchise record for most rushing TDs (22).

2003-07: (with Rutgers) 2007: Served as RBs coach, guiding Ravens 2008 second-round draft pick and All-American RB Ray Rice, who rushed for a school-record 2,012 yards and 24 TDs on 380 carries (154.8 ypg)...Rice finished his career holding several Rutgers records, including career yards rushing (4,926), career rushing TDs (49) and single-game rushing yards (280). 2005: Served as offensive coordinator at Rutgers, which finished second in the Big East in both total offense (406.3 ypg) and passing (234.6 ypg). 2004: Scarlet Knights boasted the nation's No. 6 overall and Big East's topranked passing attack (310.5 ypg).

2001-02: (with Utah) Served as offensive coordinator/QBs... Helped recruit the No. 1 overall pick in the 2005 NFL Draft, QB Alex Smith, to Utah...Utah's offense improved 50-ormore spots nationally in nearly every offensive category. 1997-2000: (with Illinois) Served as QBs coach and recruiting coordinator for four years for the Illini.

1996: (with Chicago) Under Dave Wannstedt, worked with the Bears' QBs as an offensive asst./quality control coach.

1994-95: (with Harvard) Served as the passing game coordinator, QBs and WRs coach and recruiting coordinator.

1990-93: (with Cincinnati) Spent four years on the Cincinnati coaching staff with John Harbaugh...Coached QBs, WRs and served as recruiting coordinator.

1986-89: (with Utah) 1989: As the school's assistant QBs coach, he worked with NCAA record-setting QB Scott Mitchell, who went on to play 12 NFL seasons...Also served as Utah's recruiting coordinator and graduate assistant/QBs.

1984-85: (with USC) Launched his coaching career at his alma mater as a graduate assistant.

COLLEGE: Graduated from USC in 1983 and later received his master's degree in education from USC in 1986.

PERSONAL: Attended Redondo (Redondo Beach, CA) HS, where he was later hired as an assistant coach (1980-82) while attending USC...Lettered in football as a DB and wrestled all four years...Craig and his wife, Lisa, have a son, Ian (18), who's a senior WR at Archbishop Spalding (Severn, MD) HS...Due to Covid-19, Ian played his junior year (2020) at Shawnee (Medford, NJ) HS and recorded 32 receptions for 750 yards and 7 TDs, earning Group 4 third-team All-State.

TOP-RANKED RUN GAME REMAINS DOMINANT IN 2020 NFL RUSHING RANKINGS / 2020

	111 2 1100111110 11/111111100 / 2020					
Rk.	Team	YPG	Att.	Yards	Avg.	TDs
1.	Baltimore Ravens	191.9	555	3,071	5.53	24
2.	Tennessee Titans	168.1	521	2,690	5.16	26
3.	Cleveland Browns	148.4	495	2,374	4.80	21
4.	New England Patriots	146.6	502	2,346	4.67	20

142.7

468

2,283 4.88

Minnesota Vikings





20



ANTHONY WEAVER

RUN GAME COORDINATOR / DEFENSIVE LINE

COLLEGE: NOTRE DAME BORN: 7/28/80, KILLEEN, TX EXP. (NFL/RAVENS): 17/5 (7 PLAYING, 10 COACHING)



ANTHONY WEAVER, who is in his 12th season of coaching, reunited in 2021 with the Ravens, the team that drafted him in 2002. Following a seven-year NFL playing career along the defensive line — with his first four seasons in Baltimore (2002-05) and his last three in Houston (2006-08) — Weaver began coaching in 2010. He joined the Houston Texans in 2016 as the defensive line coach and was later promoted to defensive coordinator/defensive line coach in 2020. During the 2018 campaign, Houston received another standout season from All-Pro and Pro Bowl DE J.J. Watt, who along with DE/NT D.J. Reader, contributed to a stout run defense that led the NFL in opponent yards per rush (3.44) and yielded a franchise-low 1,323 rushing yards. Weaver also coached DE/OLB Jadeveon Clowney to a third-straight Pro Bowl campaign in 2018, when he posted 9 sacks, 16 TFL and 21 QBHs.

2016-20: (with Houston): 2020: Promoted to Texans defensive coordinator/defensive line. 2019: Houston won its secondstraight AFC South division title. 2018: Texans were ranked fourth in the NFL with 29 takeaways...DE J.J. Watt and DE/OLB Jadeveon Clowney had 16 and 9 sacks, respectively, both earning Pro Bowl nods. 2017: Defense produced 85 TFL, ranking as the second most in single-season franchise history...Texans also had 18 different players record at least a half-sack (second most in the NFL), and they tied for fifth in the league with 4 defensive TDs. 2016: Texans produced the NFL's top-ranked defense (301.3 ypg allowed) for the first time in franchise history, winning their second-straight AFC South title...Houston also gave up the NFL's fewest first downs (17.0) and second-fewest net passing yards (201.6) per game... Mentored Clowney, who earned his first Pro Bowl selection.

2014-15: (with Cleveland): 2015: Assisted in the development of rookie DTs Danny Shelton and Jamie Meder, as well as DE Desmond Bryant, who led the team with a career-high 6 sacks. 2014: Despite being hampered by injuries, Weaver's D-line unit contributed to a defense that ranked No. 1 in the NFL in opponent passer rating (74.1) and finished tied (SF) for

fourth in takeaways (29)...Hired by his former Ravens coach, Mike Pettine, the then-Browns' head coach.

2013: (with Buffalo): Weaver served as defensive line coach for the Bills, where his unit accounted for 43 of the defense's 57 sacks (the 57 sacks set a single-season franchise record and were the NFL's second most in 2013)...Buffalo was the NFL's only team to have three players – including DE Mario Williams (13), DT Kyle Williams (10.5) and DE Jerry Hughes (10) – record double-digit sacks that season...Additionally, DT Marcell Dareus posted a then-career-best 7.5 sacks, earning him – along with Mario and Kyle – Pro Bowl honors.

2012: (with New York Jets): Joined the NFL ranks as an assistant defensive line coach under head coach Rex Ryan, Weaver's former D-line coach in Baltimore.

2011: (with North Texas): Helped guide the Mean Green LBs, including former Raven Zach Orr.

2010: **(with Florida)**: Weaver entered the collegiate ranks under Urban Meyer as a graduate assistant for the Gators.

NFL PLAYER (2002-08): Drafted in the second round (52nd overall) by the Ravens in 2002, Weaver appeared in 103 career regular season games (98 starts) between Baltimore (2002-05) and Houston (2006-08)...He recorded 260 tackles, 15.5 sacks, 5 FFs, 5 FRs, 20 PD and 3 INTs during his career.

COLLEGE: Was a four-year starter at Notre Dame, where he earned All-America honors as a standout defensive end for the Fighting Irish...Voted Team MVP in 2001 and was one of four captains that senior season.

PERSONAL: Attended Saratoga Springs (NY) HS, where he played both football and basketball and received the National Football Foundation scholar-athlete award...In 2010, he was inducted into the Saratoga Springs Blue Streaks Hall of Fame...He was also inducted into the Capital Region (NY) Hall of Fame (2011)...Anthony and his wife, Kristin, have two sons: Anthony Jr. and Justus.

YEARS	COLLEGE/PRO TEAM	POSITION
2010	Florida	Graduate Assistant
2011	North Texas	Linebackers
2012	New York Jets	Assistant Defensive Line
2013	Buffalo Bills	Defensive Line
2014-15	Cleveland Browns	Defensive Line
2016-19	Houston Texans	Defensive Line
2020	Houston Texans	Defensive Coordinator/Defensive Line
2021	Baltimore Ravens	



T.J. WEIST (pronounced WEEST), who joined the Ravens in 2018 as a coaching analyst, is in his third year working with the Ravens' exceptional special teams units. The Ravens posted a 26.7 KOR average in 2020, ranking as the NFL's secondbest mark. Baltimore's special teams also produced the No. 4 opponent average starting field position (24.2) on kickoffs. In 2019, the Ravens won a second-straight AFC North title and produced a franchise-best 14-2 record. Baltimore is the first NFL stop for Weist, whose coaching career spans three decades and several colleges, including Western Kentucky, where he coached under John Harbaugh's father, Jack, for one season (2002). Weist later served as a senior offensive analyst on Jim Harbaugh's Michigan staff in 2015. Among other stops in his career. Weist coached at Connecticut, where he served as interim head coach for part of 2013, and at South Florida, where he was also named interim head coach prior to the Bulls' 2016 Birmingham Bowl game. Over 28 years coaching in the collegiate ranks, Weist guided several receivers who then played in the NFL, including Derrick Alexander, Desmond Howard and Amani Toomer at Michigan; Antwaan Randle El and Courtney Roby at Indiana; Armon Binns, former Rayen Chris Moore (Texans) and Kenbrell Thompkins at Cincinnati; Geremy Davis at UConn; Rodney Adams and Marguez Valdes-Scantling (Packers) at USF.

2018-20 (with Baltimore): 2020: Ravens ranked No. 2 with a 26.7 KOR average and No. 4 in opponent average starting field position (24.2) on KOR...LS Morgan Cox and K Justin Tucker each earned Pro Bowl honors for the secondconsecutive season...Cox also earned first-team AP All-Pro honors. 2019: Ravens posted a franchise-best 14-2 record en route to their second-straight AFC North title...Tucker earned Pro Bowl honors after scoring a franchise-record 141 points for the fourth-straight season. 2018: Ravens won the AFC North Division...Focused primarily on providing support for the offensive coaching staff, opponent tendency reports and assisting with the running backs.

2016 (with South Florida): Hired as offensive coor./WRs coach by Willie Taggart, who left after the season for Oregon... Weist was named interim head coach for the '16 Birmingham Bowl, where South Florida defeated South Carolina, 46-39, in OT.

2015 (with Michigan): Under Jim Harbaugh, was the Wolverines' senior offensive assistant for one season.

2013 (with Connecticut): Spent one season with the Huskies. becoming interim head coach midway through the campaign.

2010-12 (with Cincinnati): Spent three seasons as the Bearcats' WRs coach...Mentored former Ravens WR/RS Chris Moore during his freshman year (2012).

2002-09 (with Western Kentucky): In his first year as RBs/WRs coach, team won the Division I-AA National Championship under head coach Jack Harbaugh...Promoted to assistant head coach in 2007...Team ranked 23rd in the country in total offense in his final year as offensive coordinator (2006)...In 2005, helped the Hilltoppers average 405.7 yards per game and score more than 30 points per game.

1994-2001 (with multiple colleges): Spent time guiding mostly WRs in college, including Indiana from 1997-2001, serving on the same staff as John Harbaugh in his first season.

1990-93 (with Michigan): Earned his first official coaching role as wide receivers coach under Wolverines' head coach Gary Moeller...Coached former Ravens WR Derrick Alexander and Desmond Howard, who won the Heisman Trophy in 1991.

1988-89 (with Alabama): Began his coaching career as a graduate assistant coach at his alma mater.

COLLEGE: Graduated from Alabama with a B.S. in health and physical education, while also earning his master's in exercise physiology...Played wide receiver for the Crimson Tide (1984-87), earning a letter in '87.

PERSONAL: Attended All Saints (Bay City, MI) HS...T.J. and his wife, Karen, have a son, James (13) and twin daughters, Karrington and Samantha (6).

COACHING BACKGROUND					
YEARS	COLLEGE/PRO TEAM	POSITION			
1988-89	Alabama	Graduate Assistant - Wide Receivers			
1990-93	Michigan	Wide Receivers			
1994-95	Southern Illinois	Tight Ends/Wide Receivers			
1996	Tulsa	Wide Receivers			
1997-2001	Indiana	Wide Receivers			
2002		Running Backs/Wide Receivers			
2003-06	Western Kentucky	Offensive Coordinator - Wide Receivers			
2007-09		Asst. Head Coach/Pass Game Coor./WRs			
2010-12	Cincinnati				
2013	Connecticut	Interim Head Coach/Offensive Coordinator			
2015	Michigan	Senior Offensive Analyst			
2016	South Florida	Interim Head Coach/Co-Offensive Coordinator			
2018	Baltimore Ravens	Coaching Analyst			
2019-20	Baltimore Ravens	Assistant Special Teams			
2021	Baltimore Ravens	Special Teams			





DREW WILKINS OUTSIDE LINEBACKERS COACH

COLLEGE: MARYLAND BORN: 8/20/87, DOYLESTOWN, PA EXP. (NFL/RAVENS): 12/12



DREW WILKINS, who is in his 12th season with the Ravens and his second as outside linebackers coach, has helped effectively guide Baltimore pass rushers over the last several years. In 2020, the Ravens allowed the NFL's second-fewest points per game (18.9) and produced the No. 2 third-down defense (34.0%), also registering a league-high 25 FFs. The 2019 Ravens produced a franchise-best 14-2 record, winning a second-straight AFC North title. Baltimore allowed the NFL's third-fewest points (17.6) and fourth-fewest net yards (300.6) per game. The Ravens notched the league's No. 5 run "D" (93.4 ypg) and were No. 6 vs. the pass (207.2 ypg). In 2018, the Ravens were the NFL's No. 1-ranked defense, allowing an NFL-best 292.9 yards per game. Baltimore also permitted the league's second-fewest points per game (17.9). Baltimore was also among the best in other key defensive categories in 2018, including ranking third in third-down defense (34.1%), fourth in rushing yards allowed (82.9 ypg) and fifth in passing yards permitted (210.0 ypg). The Ravens' 80.6 defensive passer rating stood second, only behind the Bears' 72.9 mark. In 2017, Wilkins worked with a defensive unit that led the league in both takeaways (34) and INTs (22). He also helped mentor OLB Matthew Judon, who had a breakout season by leading the team in tackles for loss (17) and ranking second in sacks (8). In 2016, Wilkins worked with a defense that ranked fifth against the run (89.4 ypg) and finished seventh overall (322.1 ypg). Wilkins, who spent three seasons (2014-16) as a defensive assistant, was responsible for weekly production of the defensive playbook, scouting reports, film breakdown and assisting with the development of the defensive line in practice. He worked closely with former Ravens OLB Elvis Dumervil, who posted 35.5 sacks in his four years in Baltimore, including a franchise-record 17 sacks in 2014. Prior to joining the Ravens, Wilkins worked as a student assistant while attending the University of Maryland.

2010-20: (with Baltimore) 2020: Baltimore allowed the NFL's second-fewest points per game (18.9) and produced the No. 2 third-down defense (34.0%), also registering a league-high 25 FFs...OLB Matthew Judon achieved Pro Bowl honors for the second-consecutive season. 2019: Ravens produced a franchise-best 14-2 record, winning a second-straight AFC North title...Baltimore allowed the NFL's third-fewest points (17.6) and fourth-fewest net yards (300.6) per game...Judon led the team with a career-high 9.5 sacks, earning his first trip to the Pro Bowl. 2018: Ravens were the NFL's No. 1 defensive unit (292.9 ypg) and among the best in several other key defensive categories: third in third-down defense (34.1%), fourth in rushing yards allowed (82.9 ypg) and fifth in passing yards permitted (210.0 ypg). **2017**: Helped coach a defensive unit that allowed the sixth-fewest points per game (18.9) and led the league in both takeaways (34) and INTs (22)...OLB Terrell Suggs earned his seventh Pro Bowl honor and led the team with 11 sacks. 2016: Assisted defensive line coach Joe Cullen, helping the Ravens boast the NFL's No. 5 rushing defense...Helped mentor DT Timmy Jernigan, who had the best year of his career, posting the third-most sacks (5) of any AFC DT...Ravens' defense finished seventh overall (322.1) ypg) and forced the NFL's fourth-most turnovers (28, tied, Ari. & SD). 2015: Worked alongside the late Clarence Brooks, helping guide the Ravens' defensive line unit...Defense ranked No. 8 overall (337.4 ypg) and posted the NFL's No. 2 overall unit (291.1 ypg) and No. 1 pass defense (183.3 ypg) over the season's final eight games. 2014: Worked primarily with the Ravens' defensive line and outside linebackers... Baltimore ranked No. 2 in red zone defense (42.6%) and ranked fourth in the NFL in rush defense (88.3 ypg)...OLB Elvis Dumervil (a franchise-record 17) and OLB Terrell Suggs (12) combined to produce the most sacks (29) among NFL duos. 2013: As a coaching staff assistant, worked with a unit that helped anchor the league's 11th-ranked rushing defense (105.4 ypg) and allowed the NFL's fifth-fewest rushing TDs (7)...NT Haloti Ngata earned his fifth-straight Pro Bowl nod. 2012: Worked as the Ravens' football video coordinator...

CUVCHING BYCKGBUIND

CUACHING DA	ษณตบบทบ	
YEARS	COLLEGE/PRO TEAM	POSITION
2006-09	Maryland	.Student Assistant
2010-11	Baltimore Ravens	.Football Video Operations Intern
2012	Baltimore Ravens	.Football Video Coordinator
2013	Baltimore Ravens	.Coaching Staff Assistant
2014-16	Baltimore Ravens	.Defensive Assistant
2017	Baltimore Ravens	.Assistant Defensive Line Coach
2018-19	Baltimore Ravens	.Assistant Defensive Line Coach & OLBs
2020-21	Baltimore Ravens	.Outside Linebackers Coach

"Drew played an important role in my development. He also has a good feel for the game and a great football IQ."

- Longtime Ravens Pro Bowl OLB Terrell Suggs



DREW WILKINS

Assisted coaching with self-scouting, opponent tendencies and video cutups en route to the Ravens' Super Bowl XLVII title. **2010-11**: Began his career with the Ravens as a football video operations intern from 2010-11.

COLLEGE: Graduated from Maryland in 2010 with a double major in finance and supply chain management...While attending Maryland, worked as a student assistant under former Maryland head coach Ralph Friedgen and current Penn State head coach James Franklin... The Terps earned three bowl bids in Wilkins' four years working with the team.

PERSONAL: Attended La Salle College (Glenside, PA) HS, where he graduated in 2006 and earned All-Catholic League honors as a senior TE...Drew and his wife, Nurit, have a son, Benjamin Clarence (3), and a daughter, Emily Nina (1)...Their son's middle name is a nod to late Ravens D-line coach Clarence Brooks, who was instrumental in the early stages of Drew's NFL coaching career...Was selected to the East-West Shrine Game coaching staff (2017-19) for displaying extraordinary teaching and communication skills in the coaching profession...Served as the West squad's defensive coordinator in 2019.

HOME FAST FACTS

- The Ravens are 24-8 at home in the month of December under John Harbaugh (2008-20) and 44-16 in such games in their history.
- Under Coach Harbaugh, the Ravens are 22-6 in November home games, producing the NFL's second-best such record. The Ravens have won 20 of their past 25 home games during the month.
- Under Coach Harbaugh, the Ravens are 19-4 in September home games. The Ravens have won 22 of their past 26 home games in the month of September (dating back to 2006).
- Under Coach Harbaugh, Baltimore has gone 21-5 against NFC teams at M&T Bank Stadium, producing the best home record by an AFC squad vs. the "other" conference.
- Baltimore has won 24 of its last 29 home games vs. NFC teams.
- In their history, the Ravens have hosted 22 games when the temperature was below 40 degrees. Baltimore is 19-3 in such games.
- Baltimore is 8-2 at home in November against AFC North foes under Harbaugh. Overall under Harbaugh, the Ravens are 27-12 in home games played against AFC North foes.
- Baltimore has won 22 of its last 31 home games vs. AFC North foes.
- The Ravens are 17-4 at home all time against teams from the West Coast (Ari. 3-1, Oak. 6-1, LAC 3-1, SF 3-0 and Sea. 2-1).



51



KEITH WILLIAMS PASS GAME SPECIALIST

COLLEGE: SAN DIEGO STATE BORN: 6/18/71, LIMA, OH EXP. (NFL/RAVENS): 1/1



KEITH WILLIAMS joined the Ravens in 2021 as the team's pass game specialist. He works closely with WRs coach Tee Martin in mentoring the Ravens' wide receivers. Williams has extensive experience coaching wide receivers, a group he's guided for 18 years at the collegiate level, including with Nebraska from 2015-17. More recently, he has worked as a personal wide receivers coach for a number of top NFL wideouts, including Pro Bowlers Tyreek Hill and Davante Adams, as well as current Raven Sammy Watkins.

ADDITIONAL COACHING HIGHLIGHTS: Williams also served as the wide receivers coach for the San Antonio Commanders of the Alliance of American Football in 2019. In his only other NFL experience, Williams spent the 2008 season with the San Diego Chargers in a minority internship coaching position.

2015-17: (with Nebraska) Mentored the Cornhuskers' wide receivers under head coach Mike Riley. 2015: Under Williams' leadership, Nebraska's wideouts flourished, with the group combining for more than 200 receptions, nearly 2,800 yards and 23 TDs...Nebraska ranked in the Top 3 in the Big Ten in passing offense, scoring offense, total offense and third-down conversions.

2012-14: (with Tulane) Spent three seasons as Tulane's receivers coach, helping develop the Green Wave wideouts, who as a unit, combined for more than 150 receptions, close to 1,900 yards and 18 TDs in 2013...Among them was Ryan Grant, a two-time first-team All-Conference USA receiver who proceeded to play five seasons in the NFL after being selected by Washington in the fifth round of the 2014 Draft.

2009-11: (with Fresno State) Coached the receivers at Fresno State...Guided three of his wideouts to earn All-WAC honors.

including first-team choice Jalen Saunders (2011)...Bulldogs made two bowl appearances in Williams' three seasons.

2005-08: (with San Jose City College) Was SJCC's offensive coordinator and coached the wide receivers for four years.

2001-04: (with San Jose State) Joined the staff at SJSU and coached the wide receivers for four years...Under Williams' leadership, four Spartans receivers ranked among SJSU's all-time leaders in receiving yardage.

2000: (with Solano College) Started his coaching career at Solano College in Northern California.

PRO PLAYER (1994-96): Signed an NFL rookie free agent contract with Washington in 1994...Played for the Frankfurt Galaxy of the World League in the spring of 1995 and then joined the Saskatchewan Roughriders of the Canadian Football League (1995-96).

COLLEGE: Played wide receiver for San Diego State (1991-93)...Was a part of the Aztecs' 1991 Freedom Bowl team... He was also a member of the SDSU track and field team, finishing with a bronze in the WAC Outdoor Track & Field Championships 100M with a 10.31 time...Earned his bachelor's in Public Administration from San Diego State (1996).

PERSONAL: A Stockton, CA, native, Williams attended Tokay (Lodi, CA) HS, where he excelled in both football (wideout and safety) and track, earning All-San Joaquin County Section honors in both sports...He holds the 100M (10.44) and 200M (21.2) records at Tokay....Keith and his wife, Ayana, have a son, Keyan, who is the wideouts coach at Missouri Southern, and daughter, Kaya, who attends Jacksonville University as a sophomore soccer player for the Dolphins.

"Keith has extensive experience working as a personal coach for some of the NFL's top wide receivers. His offensive knowledge – particularly in the passing game – and his ability to get the very best out of his players aligns well with the values of our coaching staff."

— Head Coach John Harbaugh

COACHING BACKGROUND					
YEARS	COLLEGE/PRO TEAM	POSITION			
2000	Solano College	Wide Receivers			
2001-04	San Jose State	Wide Receivers			
2005-08	San Jose City College	Offensive Coordinator/Wide Receivers			
2009-11	Fresno State	Wide Receivers			
2012-14	Tulane	Wide Receivers			
2015-17	Nebraska	Wide Receivers			
2019	San Antonio Commanders	Wide Receivers			
2021	Baltimore Ravens	Pass Game Specialist			



COACHING STAFF



TRAVIS SWITZER
OFFENSIVE QUALITY CONTROL

OLLEGE: AKRON BORN: 11/10/92, LANCASTER, PA

EXP. (NFL/RAVENS): 5/5

Travis Switzer enters his fifth season in Baltimore and first as offensive quality control coach. In his new role with the Ravens, Switzer works primarily with the tight ends. After earning an invitation to the Miami Dolphins' rookie minicamp as an offensive lineman in 2015, Switzer soon transitioned into the coaching ranks. He originally joined the Ravens in an administrative – performance role under head strength & conditioning coach Steve Saunders for the 2017 season. Prior to working together in Baltimore, Saunders trained Switzer while he was a collegiate athlete

at the University of Akron. From 2019-20, Switzer served as an offensive coaching analyst in Baltimore, where he helped guide the wide receivers group, before being promoted to offensive quality control coach in 2021. Switzer played four seasons (2011-14) along the offensive line — with 36-consecutive starts at center — for the Akron Zips, for whom he was an Academic All-MAC selection (2014) and a two-time offensive recipient of the Harry "Doc" Smith Award (2013-14), which recognizes the most outstanding player of each class. He earned a bachelor's degree in sports management from Akron.



SCOTT COHEN
DIRECTOR OF FOOTBALL RESEARCH

COLLEGE: DICKINSON BORN: 1/28/69, PHILADELPHIA, PA EXP. (NFL/RAVENS): 30/7

Scott Cohen is in his 30th NFL season — and seventh with Baltimore's coaching staff — after spending 24 years in NFL player personnel. As director of football research, Cohen provides weekly reports to the coaching staff for opponent preparation, in addition to self-scouting, opponent-related research projects and top team/NFL trends. He also evaluates and streamlines different technologies with sport science and analytics as they relate to the coaching staff. Prior to his Baltimore arrival, Cohen served as the Buccaneers' senior personnel advisor (2013-14),

Jets' assistant general manager (2008-12), Eagles' director of pro personnel (2001-07) and Jaguars' assistant director of pro scouting (1999-2000). Cohen, who entered the NFL with Washington's scouting department in 1992, worked in the Eagles' personnel department during several years while John Harbaugh was on the Philly coaching staff. Scott and his wife, Linda, have two children, Hannah and Andrew.



MEGAN MCLAUGHLIN
DIRECTOR OF FOOTBALL INFORMATION

COLLEGE: ST. MARY'S COLLEGE

BORN: 4/28/76, DESTREHAN, LA

EXP. [NFL/RAVENS]: 20/17

In her 17th year with the Ravens, Megan McLaughlin was promoted to director of football information in 2020. She supports the coaching staff in all of its daily operations. Among her many duties, McLaughlin manages the updates for the players' iPad playbooks, making sure they have the latest information, including daily schedules and gameplans from the coaches. McLaughlin previously served as the administrative assistant to player personnel for the Saints (1999-2001), and she was also an office manager for the University of Florida football team (2002-

04). McLaughlin was a student manager for football and women's lacrosse at Notre Dame (1995-98). She earned a bachelor's degree from St. Mary's College in Notre Dame, IN.



DAN PARSONS
ASSISTANT TO THE HEAD COACH

LEGE: OHIO BORN: 11/24/84, PORTLAND, ME

EXP. [NFL/RAVENS]: 11/11

Dan Parsons assists head coach John Harbaugh in all areas, including day-to-day operations, office management and administration. After earning his master's degree in coaching education from Ohio University, Parsons spent two years as the Ravens' operations intern before joining the coaching staff in 2012. He earned a second master's (sports administration) from Fairleigh Dickinson in 2013. During the 2020 COVID-19 quarantine, Parsons took a Spanish language course.

COACHING STAFF



ANTHONY WATSON **Assistant Strength & Conditioning Coach** Joined Ravens: 2019



SCOTT ELLIOTT Assistant Strength & Conditioning Coach Joined Ravens: 2019



RON SHRIFT **Assistant Strength & Conditioning Coach** Joined Ravens: 2017




SAM ROSENGARTEN **Football Performance** Coach Joined Ravens: 2017



DANIEL STERN **Football Research Coach** Joined Ravens: 2016

2021 RAVENS COACHING INTERNS AND FELLOWS



CHARLIE GELMAN **Coaching Research Intern**



RICHARD OLEKANMA **Coaching Research Fellow**



NOAH RILEY Coaching Research Intern



MATT ROBINSON Coaching Fellow



ADAM SCHRACK **Coaching Research Intern**

RAVENS COACHING TREE

2021 NFL & NCAA HEAD COACHES WHO SPENT TIME IN RAVENS ORGANIZATION

Head Coach (Team) David Culley (Texans) Vic Fangio (Broncos) Kirk Ferentz (Iowa) Thomas Hammock (N. Illinois) David Shaw (Stanford)

Last Position Held w/ Ravens (Years) Asst. HC/Pass Coordinator/WRs, 2019-20 Linebackers (2006-09) Asst. Head Coach/Offense (1996-98) Running Backs (2014-18) Wide Receivers (2002-05)

X Other former Ravens assistants who became head coaches includeJim Caldwell (Lions), Jack Del Rio (Jaguars/Raiders), Pat Hill (Fresno State), Hue Jackson (Raiders/Browns), Gary Kubiak (Broncos), Marvin Lewis (Bengals), Eric Mangini (NY Jets/Browns), Rick Neuheisel (UCLA), Mike Nolan (49ers), Chuck Pagano (Colts), Mike Pettine (Browns), Rex Ryan (Jets/Bills), Jim Schwartz (Lions), Mike Singletary (49ers), Mike Smith (Falcons) and Ken Whisenhunt (Cardinals/Titans).

ALL-TIME RAVENS COACHES

NAME	LAST POSITION HELD	NAME	LAST POSITION HELD
	Defensive Asst./Secondary, 2009-11	TED MARCHIBRODA	
	Assistant Offensive Line, 2015-21	TEE MARTIN	
	Asst. Strength & Conditioning, 2002		Defensive Coordinator, 2012-21
TERYL AUSTIN	Secondary, 2011-13	JOHN MATSKO	Offensive Line, 2008-10
JUNEY BARNETT	Asst. Strength & Conditioning, 2012-18		Defensive Coordinator, 2008-10
MAXIE BAUGHAN		JESSE MINTER	Defensive Backs, 2018-20
BRIAN BILLICK		ANDY MOELLER	
	Assistant Tight Ends, 2015-20	TED MONACHINO	
	Senior Defensive Assistant, 2006-16	WILBERT MONTGOMERY	
	Asst. D-Line/Quality Control, 2009-12, 2021		Offensive Coordinator, 2015-18
RANDY BROWN			Asst. Strength & Conditioning, 1999-2001
JACOB BURNEY		TONY NATHAN	
	Offensive Coordinator, 2012-13		Offensive Coor./Quarterbacks, 2005-07
	Offensive Coordinator, 2008-12		Defensive Coordinator, 2001-04
MARK CARRIER	·	SCOTT O'BRIEN	
JUAN CASTILLO			Defensive Coordinator, 2008-11
	Offensive Coordinator, 1999-2004	BRIAN PARIANI	
JIM COLLETTO			Defensive Coordinator, 2010-17
	Asst. HC/Pass Coordinator/WRs, 2019-20		Assistant LBs/Quality Control, 2021 Outside Linebackers, 2002-08
JOE D'ALESSANDRIS		RUSS PURNELL	
	Cross Training Specialist, 2014	ALVIN REYNOLDS	•
JACK DEL RIO			Asst. Strength & Conditioning, 2002-07
RICK DENNISON			Dir. of Strength & Conditioning, 2008-16
	Asst. Strength & Conditioning, 2008-11		Offensive Coordinator, 2006-07, 2017-21
	Quality Control/Offense, 1997-98		Sp. Teams Coor,/Assoc. Head Coach, 2008-18
BOBBY ENGRAM			. Asst. Head Coach/Def. Coor., 1999-2008
VIC FANGIO	•	ROB RYAN	· · · · · · · · · · · · · · · · · · ·
	Offensive Coordinator, 2004-06		Senior Offensive Assistant, 2009-10
JOHN FASSEL	Special Teams Assistant, 2005-07		Head Strength & Conditioning, 2016-21
KIRK FERENTZ	Asst. Head Coach/Offense, 1996-98	JIM SCHWARTZ	Quality Control/Defense, 1996-98
	Asst. Quarterbacks Coach, 2004-07		Quality Control/Special Teams, 1996-97
JEFF FITZGERALD			Asst. Head Coach/Secondary, 1999-2001
	Offensive Line/Asst. Head Coach, 2005-07	DAVID SHAW	The state of the s
LESLIE FRAZIER	·	MIKE SHEPPARD	•
	Strength and Conditioning, 1999-2007		Quality Control/Special Teams, 1998
	Special Teams Coordinator, 2006-07		Strength and Conditioning, 1996-98
THOMAS HAMMOCK	•	MATT SIMON	
JOHN HARBAUGH	Offensive Quality Control, 2013-14	MIKE SMITH	Inside Linebackers, 2003-04
WADE HARMAN			Secondary/Asst. Head Coach, 2013-14
DONNIE HENDERSON	•	DON STROCK	
	Pass Defense Coordinator, 2012-21		Offensive Quality Control, 2021
PAT HILL			. Assistant Special Teams, 2000-05
	Special Teams Coordinator, 2016-21	DENNIS THURMAN	
JIM HOSTLER	•		Offensive Coordinator, 2015-16
HUE JACKSON		JAMES URBAN	
MILT JACKSON	Wide Receivers, 1999-2000	CRAIG VER STEEG	
MIKE JOHNSON	Wide Receivers, 2006-07	TODD WASHINGTON	Assistant Offensive Line, 2011-16
GARY KUBIAK	· ·		Asst. Strength and Conditioning, 2019-21
AL LAVAN			Run Game Coordinator/D-Line, 2021
	Defensive Coordinator, 1996-2001	MATT WEISS	
	Defensive Assistant/DL, 2018-20	T.J. WEIST	
	Offensive Quality Control, 2021	KEN WHISENHUNT	
JOHNNIE LYNN			Outside Linebackers, 2014-21
	Asst. Special Teams, 2008-11	KEITH WILLIAMS	•
MIKE MACDONALD	Cuality Control/Offense, 1996		Defensive Assistant, 2002-04
RICHARD MANN	·	JIM ZORN	Special Teams Coordinator, 2002-05
IIIOIIAIID WANN	vviue Hecelvels, 1997-30	JIM ZUNN	Quarternacks, 2010



OZZIE NEWSOME EXECUTIVE VICE PRESIDENT

COLLEGE: ALABAMA BORN: 3/16/56, MUSCLE SHOALS, AL EXP. (NFL/RAVENS): 44/26 (13 PLAYING / 31 FRONT OFFICE)



OZZIE NEWSOME's legacy is unlike any the game of football has produced. Simply put, "The Wizard" will forever remain in a class of his own.

Flourishing at every point of his football career, Newsome has not just followed a successful path, he has blazed the trail. Known throughout all of sports as a premier leader, Newsome is a Hall of Fame player, the architect of Baltimore's Super Bowl XXXV and Super Bowl XLVII championship teams and an elite personnel evaluator who became the NFL's first African American general manager in 2002.

(In 2019, Newsome's longtime top lieutenant, Eric DeCosta, took over as the Ravens' EVP & GM. However, Newsome maintains a significant role within the organization as its executive vice president.)

"If Ozzie wasn't already in the Hall of Fame as a tight end, they would be putting him in as a general manager," Hall of Fame GM Bill Polian stated.

"Ozzie is special as a person," head coach John Harbaugh states. "Obviously, he's great at what he does – that's proven. He's been great at everything that he's done. If you look at his history, he's a Hall of Famer; he's in every Hall of Fame there is, and still counting. For me, it goes beyond that; it goes to who he is as a person – the type of husband he is, the type of father he is, the type of friend he is, confidant, advisor, just all-around good person with a great heart and a strong faith."

Newsome's remarkable football journey began in Leighton, AL, where he first stepped onto the gridiron with the hope of playing college football. That dream turned into a reality when he became a standout at Alabama under Bear Bryant from 1974-77. "Coach Bryant helped me grow up," states Newsome, who has a sideline portrait of the legendary coach and mentor on his office wall. "He pushed me further than I thought I could go, both on and off the field."

In 1978, Cleveland selected Newsome in the first round (23rd

overall) of the NFL Draft. Playing 13 years for the Browns, he authored the most productive career for a tight end in the game's history. A three-time Pro Bowler, his 662 receptions for 7,980 yards and 47 TDs stood as NFL records by a TE until Hall of Famer Shannon Sharpe surpassed those marks in 2001 (HOFer Tony Gonzalez now owns the catches and receiving yards marks, while Antonio Gates holds the TDs record).

Following his storied playing days, Ozzie joined Cleveland's front office. His initial non-player position came as an assignment scout in 1991. Two years later, he was promoted to a comprehensive role - assistant to the head coach/ offense/pro personnel. "I had to find out which direction my career would go," Newsome explains. "Art [Modell] gave me the opportunity to work with the coaches, and I enjoyed that. At the same time, I increased my experience with the personnel department and decided that's where I wanted my career to head."

In 1994, Newsome was named the Browns' director of pro personnel. Although he continued to help on the field, Ozzie provided detailed studies on other NFL players and recommended which players the Browns should try to acquire. When the franchise moved to Baltimore in 1996, Mr. Modell invited Newsome and promoted him to vice president of player personnel. From that point, Ozzie's reputation as a supreme talent assessor grew quickly.

In the Ravens' first-ever draft, Newsome tabbed T Jonathan Ogden and LB Ray Lewis (fourth and 26th selections, respectively). Combining to produce an amazing 24 Pro Bowl honors. Odden became the first Rayens' draft choice elected into the Pro Football Hall of Fame (2013), while Lewis was enshrined in 2018. Fittingly, the duo joined Newsome, who was inducted into the Hall as a Brown in 1999.

Another top Newsome draft pick, S Ed Reed (2002), received a gold jacket in 2019, giving the Ravens three first-ballot Hall of Famers – all selected by "The Wizard."

OZZIE NEWSOME CAREER SNAPSHOT

- NFL's First African American General Manager (promoted in 2002)
- Architect of the Ravens' 2000 Super Bowl XXXV & 2012 Super Bowl XLVII Title Teams
- NFL Executive of the Year (2000)
- Pro Football Hall of Fame (Class of 1999)
- State of Alabama Hall of Fame (Class of 1995)
- National Football Foundation College Hall of Fame and NCAA Hall of Fame (Class of 1994)
- 13-Year NFL Tight End with the Cleveland Browns (1978-90)
- Three-Time NFL Pro Bowler (1981, 1984-85)
- Four-Time Cleveland Touchdown Club Offensive Player of the Year (1978, 1981, 1983-84)
- Current Member of Two Major NFL Policy-Making Groups: Competition Committee and Player Care Foundation Board



OZZIE NEWSOME

"He and I have always been very different in a lot of ways, but so aligned. It's a special relationship in my life. I've learned a lot of football, but honestly, just a lot more about being a good person. So, I am extremely happy that Ozzie is going to play such a significant role moving forward for this organization."

Ravens EVP & GM Eric DeCosta on Ozzie Newsome

Starting with Ogden and Lewis, Newsome consistently compiled impressive draft classes for the Ravens. In the team's first 23 drafts (1996-2018) - all led by Newsome -Baltimore tabbed 24 first-rounders who have earned a total of 65 Pro Bowl honors. And when the Ravens had a high pick, they didn't miss. Of the eight players chosen in the Top 10 by Baltimore, five (Ogden, OLB Peter Boulware, CB Chris McAlister, RB Jamal Lewis, the 2003 NFL Offensive Player of the Year, and OLB Terrell Suggs, the 2011 NFL Defensive Player of the Year) earned Pro Bowl accolades. Additionally, Baltimore picked in the bottom half of the first round with

uncanny success: Lewis was twice named the NFL Defensive Player of the Year; TE Todd Heap (31st) went to two Pro Bowls as a Raven: Reed (24th) was chosen an All-Star nine times and earned NFL Defensive Player of the Year in 2004; QB Joe Flacco (18th) was named Super Bowl XLVII MVP, leading the Ravens to their second World Championship in 2012; LB C.J. Mosley (17th) became the first Ravens rookie to garner Pro Bowl honors following an exceptional 2014 season (and again in 2016-18); and QB Lamar Jackson (32nd) was named iust the second-ever unanimous NFL MVP in 2019.

Amazingly, in the Ravens' brief history with Newsome at the helm, he drafted 25 players who earned Pro Bowl honors. When including 2006 Pro Bowl LB Bart Scott, Pro Bowl K Justin Tucker (2013, 2016 & 2019-20), Pro Bowl LS Morgan Cox (2015-16 & 2019-20) and Pro Bowl FB Patrick Ricard (2019-20), who signed as rookie free agents in 2002, 2012, 2010 and 2017, respectively. Baltimore produced 29 homegrown Pro Bowlers under Newsome's leadership.

In addition to his knack for evaluating talent on the field, Ozzie has also mastered the ability to develop and share insight with scouts who work under him. Over time, Newsome developed the Ravens' methodical and disciplined draft process, one that's foundation is laid years in advance. Now led by DeCosta, the "process" includes 25 members of the scouting department, but also has feedback from Ravens coaches. Much of Baltimore's staff has been with the team since the franchise started in 1996 or has graduated from the "20/20 Club," a group that consists of members who

began with the Ravens as young assistants and grew into evaluators with more input. (The term "20/20" refers to hiring "20-year-olds for \$20,000." "Actually, the guys started when they were a little older than 20 and for more than \$20,000, but that's what we call them," Newsome adds.)

DeCosta and Newsome, who is on the NFL's Competition Committee and the NFL Player Care Foundation Board. encourage all scouts and coaches to have strong opinions, noting specifically that they want to hear what everyone in the room has to say. Because of this philosophy, one of the biggest strengths of the Ravens' personnel team is that "we

respect and listen to each other."

"We've been fortunate to have guys who cut their teeth right here in Baltimore, and our methods and philosophies have become engrained," Newsome affirms. "We have had great guys with Phil Savage, 'Shack' [James Harris], George Kokinis, Eric DeCosta and other people who were helping these young scouts along the way. I think that's the secret. It's the way we do things, and the way these guys gravitate to the process of the Baltimore Ravens."

With leadership from Newsome, Baltimore also fosters an environment that breeds standout coaches. By bringing in individuals who embrace the "Raven Way," Baltimore creates a synergy that manufactures success among scouts, coaches and players. As a result, the Ravens have had many assistants move on to become or return as head coaches, both on the collegiate and NFL level: Jim Caldwell (Lions), David Culley (Texans), Jack Del Rio (Jaguars/Raiders), Vic Fangio (Broncos), Kirk Ferentz (Iowa), Thomas Hammock (Northern Illinois), Pat Hill (Fresno State), Hue Jackson

(Raiders/Browns), Gary Kubiak (Broncos), Marvin Lewis (Bengals), Eric Mangini (Browns/Jets), Rick Neuheisel (UCLA), Mike Nolan (49ers), Chuck Pagano (Colts), Mike Pettine (Browns), Rex Ryan (Jets/Bills), Jim Schwartz (Lions), David Shaw (Stanford), Mike Singletary (49ers), Mike Smith (Falcons) and Ken Whisenhunt (Cardinals/Titans).

"[Ravens] guys love to play the game, and those are the guys you surround yourself with," states Ryan, who worked with Newsome from 1999-2008. "That's why you have a chance to be successful [in Baltimore]."

Year	Name	Pick	Pro Bowls			
1996	T Jonathan Ogden*@	4	11			
1996	LB Ray Lewis*##+@	26	13			
1997	LB Peter Boulware*-	4	4			
1998	CB Duane Starks*	10				
1999	CB Chris McAlister*	10	3			
2000	RB Jamal Lewis*~	5	1			
2000	WR Travis Taylor	10				
2001	TE Todd Heap*	31	2			
2002	S Ed Reed*#@	24	9 7			
2003	OLB Terrell Suggs*-#	10	7			
2003	QB Kyle Boller	19				
2005	WR Mark Clayton*	22				
2006	DT Haloti Ngata*	12	5			
2007	G Ben Grubbs*	29	2			
2008	QB Joe Flacco^+	18				
2009	T Michael Oher*	23				
2011	CB Jimmy Smith	27				
2013	S Matt Elam	32				
2014	LB C.J. Mosley*	17	4			
2015	WR Breshad Perriman	26				
2016	T Ronnie Stanley	6	1			
2017	CB Marlon Humphrey	16	2			
2018	TE Hayden Hurst	25				
2018	QB Lamar Jackson=	32	1			
+ Super Bowl MVP @ Pro Football Hall of Famer						

NEWSOME'S FIRST-ROUND PICKS


- = NFL MVP # NFL Defensive Player of the Year
- ~ NFL Offensive Player of the Year - NFL Defensive Rookie of the Year
- * All-Rookie Team performer that season
- ^ *NFL.com* Rookie of the Year (fan vote)

OZZIE NEWSOME

NFL PLAYER: 1978-90: (with Cleveland) Newsome retired after 13 years as a premier NFL tight end...Entering 2021, his 662 receptions rank seventh most and his 7,980 receiving yards rank eighth most all time by a TE (each mark also stands as the most ever by any player in Browns history)...Newsome also caught 47 career TD passes, fourth most in Browns annals... Newsome ended his career as the fourth-leading NFL receiver of all time...He earned three Pro Bowls (1981, 1984-85) and was a four-time winner of the Cleveland Touchdown Club's Offensive Player of the Year award (1978, 1981 and 1983-84)... His streak of 150-consecutive games with a catch by a TE is the second longest in NFL history (Tony Gonzalez, 211)... Winner of the 1990 Byron "Whizzer" White Award as the NFL's top community volunteer...Newsome, who was named to the All-NFL team of the 1980's (second team), consistently received All-AFC and All-NFL honors throughout his career... He was a 1978 No. 1 draft choice (23rd overall), along with LB Clay Matthews (12th), and the two are among an elite group of Browns to have played for three decades...The others are Gene Hickerson (1958-60, 62-73), Dick Schafrath (1959-71) and Don Cockroft (1968-80)...Until former Ravens TE Shannon Sharpe broke his records in 2001, Newsome's pro career was the most productive of any TE in NFL history...Was inducted into the Pro Football Hall of Fame in 1999...Calvin Hill (RB -Dallas, Washington, Cleveland), a close friend, introduced Newsome at the induction ceremony.

COLLEGE: Newsome graduated from Alabama with a degree in recreation administration...During his four-year career with the Crimson Tide, he posted 102 receptions for 2,070 yards and 16 TDs...Newsome also helped Alabama capture three SEC Championships...As a senior in 1977, he was named team captain and the Southeastern Conference's Lineman of the Year...Newsome also earned All-American honors at WR...He was inducted into the College Football Hall of Fame (South Bend, IN) in 1994.

PERSONAL: Attended Colbert County (Leighton, AL) HS... Winner of the 1990 Byron "Whizzer" White Award as the NFL's top community volunteer, he is widely known for his willingness to help those in need... In June of 2021, Ravens owner Steve Bisciotti and his wife, Renee, honored Newsome by making a \$4 million gift in his name to Maryland's four Historically Black Colleges and Universities (HBCUs)...Through The Stephen and Renee Bisciotti Foundation, the \$4 million donation created the Ozzie Newsome Scholars Program, which funds



Ozzie Newsome (right) was inducted into the Pro Football Hall of Fame in 1999 and introduced by close friend Calvin Hill.

scholarships for Baltimore City Public Schools graduates who attend an HBCU in Maryland...In 2017, Newsome was honored with the Achievement in Professional & Educational Excellence (APEX) Award from the Earl G. Graves School of Business and Management Honors Program at Morgan State University...In 2014, Newsome received the Leadership Award for career achievement at the John Mackey Awards banquet...In 2012, was honored with the Maxwell Football Club's Francis J. "Reds" Bagnell Award for outstanding contribution to the game of football...In 2007, along with Tony Dungy, Herm Edwards and Lovie Smith, Newsome received the Fritz Pollard Alliance's Johnnie Cochran Salute to Excellence Award, which honors African Americans in the NFL who make the biggest impact on the field and in the front office...Newsome was also honored with the award in 2009, 2011 and 2012...Additionally, in 2007, he received the FPA's Paul "Tank" Younger Award, acknowledging his dedication and achievement in building a successful organization... Newsome has gained induction into eight Halls of Fame: Pro Football Hall of Fame in Canton, OH (1999), National Football Foundation College Hall of Fame (1994), NCAA Hall of Fame (1994), State of Alabama Hall of Fame (1995), National High School Hall of Fame (2014), National Federation of State High School Associations Hall of Fame (2014), Colbert County High School (Leighton, AL) Hometown Hall of Fame (2012) and Little League Baseball Hall of Fame (2008)...An avid golfer, Ozzie's dream foursome would include Bear Bryant, Tiger Woods, Michael Jordan and himself...Newsome and his wife, Gloria, live in Cockeysville, MD...Their son, Michael Ryan, graduated from Alabama.

RAVENS HONDRS UNDER NEWSOME

Under Ozzie Newsome's guidance, the Ravens have produced five all-time *AP* Player of the Year honors and one *AP* NFL MVP. Baltimore has also had two players earn Defensive ROY, two garner Super Bowl MVP honors and three selected into the Pro Football Hall of Fame. All of these players (below) are Ravens' draft picks.

Draft Pick (Year)	Major Accolade
Jonathan Ogden (1996)	.Pro Football Hall of Fame (2013)
Ray Lewis (1996)	Pro Football Hall of Fame (2018)
	2000 & 2003 Defensive POY
	Super Bowl XXXV MVP
Peter Boulware (1997)	1997 Defensive Rookie of the Year
Jamal Lewis (2000)	2003 Offensive POY

Draft Pick (Year)	Major Accolade
Ed Reed (2002)	Pro Football Hall of Fame (2019)
	2004 Defensive POY
Terrell Suggs (2003)	2003 Defensive ROY
	2011 Defensive POY
Joe Flacco (2008)	Super Bowl XLVII MVP
Lamar Jackson (2018)	2019 NFL MVP

PAT MORIARTY, the team's senior vice president of football operations, has been a key part of the franchise since 1994. A longtime member of the personnel staff, Moriarty was one of the NFL's original "capologists." He oversees the management and strategic planning of the Baltimore salary cap. He has negotiated hundreds of player contracts and works closely with Nick Matteo on the team's salary cap administration, roster management and the day-to-day operations of the player personnel department. Over the course of 27 years, Moriarty has negotiated player contracts totaling over \$1 billion. He has worked on the contracts for over 150 draft choices, as well as numerous free agents. He also analyzes draft-day trades each spring. Moriarty works closely with GM Eric DeCosta in many areas, including helping to coordinate the budgets of the scouting, coaching, equipment, football video, training, and strength and conditioning departments. In 2008, Moriarty was part of an eight-member committee to select head coach John Harbaugh.

1996-2021: (with Baltimore) 2020: Re-negotiated the contract of Pro Bowl CB Marlon Humphrey who signed a five-year extension. 2019: Re-negotiated the contracts of Pro Bowlers G Marshal Yanda and DT Brandon Williams. 2018: Signed all 12 draft picks and free agent WRs Michael Crabtree and John Brown, as well as restricted free agent WR Willie Snead IV. 2017: Negotiated a multi-year contract extension for DT Brandon Williams and signed free agents CB Brandon Carr and S Tony Jefferson, both of whom started every game in '17. 2016: Negotiated a multi-year contract extension for Super Bowl XLVII MVP Joe Flacco and signed free agents WR Mike Wallace, TE Benjamin Watson and S Eric Weddle, who earned two trips to the Pro Bowl as a Raven. 2015: Negotiated a contract extension for CB Jimmy Smith and P Sam Koch. 2013-14: Re-signed a number of key Ravens free agents, including RB Justin Forsett, who earned his first Pro Bowl, and Pro Bowl WR Steve Smith Sr. to multi-year deals ('14)...Re-signed Flacco to a six-year contract and signed free agents DL Chris Canty and OLB Elvis Dumervil to multivear deals ('13), 2010-12: Extended the contracts of defensive starters S Bernard Pollard and CB Lardarius Webb ('12) and negotiated a long-term deal for Koch ('11)...Ravens traded for and then signed Pro Bowl WR Anguan Boldin ('10) and signed standout free agent DE Cory Redding. 2008-09: In 2009, team re-signed LB Ray Lewis to finish his career in Baltimore and added quality free agent veterans, including six-time Pro Bowl C Matt Birk, K Billy Cundiff, CB Domonique Foxworth and CB/RS Chris Carr, to improve the roster...In 2008, Ravens signed Pro Bowl special teamer Brendon Ayanbadejo. 2005-07: Ravens traded for QB Steve McNair in 2006, and in 2007, for RB Willis McGahee, who earned his first Pro Bowl with Baltimore...Moriarty also re-negotiated the contracts of two key Ravens defensive players: NT Kelly Gregg and Pro Bowl S

Ed Reed...Also re-signed OLB Jarret Johnson and Pro Bowl LB Bart Scott...In free agency, Moriarty negotiated the contracts for key additions DE Trevor Pryce, WR Derrick Mason and CB Samari Rolle...Named VP of football administration in '05. 1997-2004: Re-negotiated the contracts of several other pivotal players, including Pro Bowler TE Todd Heap and Hall of Famers LB Ray Lewis and T Jonathan Ogden, allowing the team to remain competitive while staying within the confines of the salary cap. 1996: When the franchise moved to Baltimore, Moriarty was named the organization's chief financial officer.

1994-95: (with Cleveland) Joined the Browns' front office in 1994 as the director of business operations.

1982-93: Was involved in commercial banking in the Cleveland area. **1988-93:** Worked for Key Bank in Cleveland in the corporate lending division.

NFL PLAYER (1979-81): 1980-81: Spent NFL training camps with Browns and Dolphins. **1979:** Moriarty's NFL career began as a rookie free agent RB for the Cleveland Browns in 1979... Scored 2 TDs and also played on special teams.


COLLEGE/PERSONAL: Earned a bachelor's degree in industrial management from Georgia Tech, where he was a three-year starter at RB...Later earned his master's degree (1993) in business administration from John Carroll University... Earned All-State honors in both football and track at Benedictine (Cleveland, OH) HS and was inducted into the school's Athletic Hall of Fame in 2002...Brother, Tom, played five years in the NFL as a DB, four with Atlanta and one with Pittsburgh... Moriarty, who is on the NFL Management Council's Working Club Executive Committee for the 16th-straight year, is a graduate of the University of Baltimore School of Law...Has been a guest speaker at numerous events, including Loyola University, Univ. of Maryland Law School, Univ. of Maryland Business School and the Univ. of Baltimore School of Law, where he spoke on sports and entertainment law...Moriarty joined the Board of the Claire Marie Foundation, which provides clarity and hope in the fight against adolescent and young adult melanoma through awareness, education and prevention...He is also on the Board of Advisors for the Univ. of Baltimore School of Law...Has participated in the annual Ravens' event, A Purple Evening (football sessions for women), speaking on the NFL's salary cap...He and his wife, Lynn, are the parents of son, Kevin, owner and operator of Pure Water Maryland, who played midfield on the 2012 NCAA National Championship Loyola University lacrosse team, and daughters, Laura, an executive assistant for the co-founder/ co-president of The h.wood Group, a hospitality and lifestyle company in Hollywood, CA, and Katherine, a medical staffing coordinator at Mary Kraft Staffing...Kevin and his wife, Katharine, live in Baltimore.

JOE HORTIZ is in his 24th season with the Ravens and third as director of player personnel. Hortiz works closely with George Kokinis, the team's other director of player personnel, to oversee all aspects of college and pro scouting for Baltimore. The pair serve as GM Eric DeCosta's chief personnel evaluators. The Ravens, who have earned a playoff spot each of the past three seasons, are led by former firstround draft pick QB Lamar Jackson, the 2019 unanimous NFL MVP. Baltimore recorded a franchise-best 14-2 season in 2019, earning its second-straight AFC North title. Including the year Jackson was selected, Hortiz spent 10 seasons (2009-18) as the Ravens' director of college scouting. He was responsible for all aspects of the college process, coordinating the schedules and cross-checking duties of the area and national scouts. Hortiz also managed the team's draft preparation and the evaluation and ranking process of hundreds of NFL draft-eligible prospects. Hortiz, who joined the organization in 1998, spent eight years as a scout for Baltimore, covering the Northeast and Southeast regions before becoming a national scout for three seasons (2006-08). In 2007, the Ravens selected Auburn G Ben Grubbs (29th overall), who was scouted by the fellow Auburn alum Hortiz and became a Pro Bowler in 2011. A graduate of the Ravens' "20/20 Club" (see chart on page 67), Hortiz originally joined Baltimore as a personnel assistant in 1998.

1998-2021: (with Baltimore) 2021: WR Rashod Bateman (No. 27) and OLB Odafe Oweh (No. 31) were the Rayens' first-round picks. 2020: Ravens selected LSU LB Patrick Queen in the first round, and he later went on to earn 2020 All-Rookie Team honors. 2019: WR Marquise Brown (No. 25) was Baltimore's first selection in the draft and became one of NFL MVP Lamar Jackson's favorite targets...Several Ravens draft picks earned their first Pro Bowl honors during Baltimore's franchise-best 14-2 season: TE Mark Andrews ('18 draft), T Orlando Brown Jr. ('18), CB Marlon Humphrey ('17), Jackson ('18), OLB Matthew Judon ('16) and T Ronnie Stanley ('16)...FB Patrick Ricard an undrafted free agent ('17) also earned his first Pro Bowl. 2018: TE Hayden Hurst (South Carolina) and Jackson (Louisville) were selected in the first round...Brown Jr. and Andrews (both third round) both played all 16 games, while Andrews set a franchise record for most receiving yards (552) by a rookie TE in a season. 2017: Baltimore selected Humphrey with the 16thoverall pick, and as a rookie, he tallied 34 tackles (30 solo) 2 INTs and 11 PD. 2016: Ravens have had significant contributions from the draft class, including starts from Stanley (first round), G/T Alex Lewis (fourth), CB Tavon Young (fourth) and Judon (fifth), who signed a multi-year contract with NE following the 2020 season. **2015**: TE Nick Boyle (fifth round) played all 16 games, leading a young tight ends group along with former teammate and fellow '15 draft pick TE Maxx Williams...Fourthrounder OLB Za'Darius Smith earned a lucrative deal with the Packers following 2018 season and made his first Pro Bowl in

'19. 2014: First-rounder LB C.J. Mosley (17th overall) became first-ever Ravens rookie to earn Pro Bowl honors (the four-time Pro Bowler was also named in 2016, 2017 and 2018)...Moslev became the highest paid inside LB in the NFL when he signed with the Jets in the '19 offseason. 2013: Ravens selected four players, including NT Brandon Williams, who earned a multiyear contract with the Ravens in '18 and has become the key cog in the middle of the D-line...Draft picks C Ryan Jensen, FB Kyle Juszczyk and T Rick Wagner, each of whom developed into premier NFL players at their respective positions, earned multi-vear contracts with other NFL clubs. 2012: Ravens drafted Alabama OLB Courtney Upshaw (second round), Iowa State G Kelechi Osemele (second) and Temple RB Bernard Pierce (third), all of whom helped the Ravens win Super Bowl XLVII... Osemele is a two-time Pro Bowler (2016-17) and named firstteam All-Pro in 2016. 2011: Selected CB Jimmy Smith (Colorado) and WR Torrey Smith (Maryland) in the first two rounds...Torrey set team rookie receiving records in catches (50), yards (841) and TDs (7)...OLB Pernell McPhee (fifth) and QB Tyrod Taylor (sixth) were also selected by Baltimore. 2010: Ravens drafted key contributors TEs Ed Dickson (third round) and Dennis Pitta (fourth), DE Art Jones (fifth) and WR/RS David Reed (fifth), who had the NFL's longest KOR (103 yards), setting a then-franchise record in 2010. 2009: Promoted to director of college scouting after eight years as an area scout...In Hortiz's first draft as head of college scouting. Baltimore selected All-Rookie Team performer T Michael Oher (Mississippi) with the 23rd-overall selection and CB/RS Lardarius Webb (Nicholls State). 2008: Scouted players across the country, with a primary focus on the eastern half, where seven of 10 Ravens draft picks, including Super Bowl XLVII MVP QB Joe Flacco, were selected in the '08 NFL Draft. **2007**: Team's first-round draft pick G Ben Grubbs was selected from Hortiz's focus area and attended his alma mater (Auburn). 2006: Promoted to national scout... Covered the eastern half of the country, including the Big East, Big Ten, MAC, ACC, SEC and Conference USA. 2003-05: Served as Ravens Southeast area scout and covered the SEC. ACC and C-USA. 2001-02: Scouted the Northeast. 1998-2000: Worked with the pro and college scouting staffs as a football personnel assistant...Responsibilities included assisting then-GM Ozzie Newsome and Sr. VP of football administration Pat Moriarty, who manages the salary cap, and performing "the box" workout across the country for three spring seasons.

COLLEGE/PERSONAL: Joe and his wife, Jennifer, have four boys, Joey (14), Jack (13), Jameson (10) and Julian (8)... While earning his B.S. in accounting from Auburn, Joe was an undergraduate assistant coach for Terry Bowden and the Tigers' football team from 1995-97...Worked with both the QBs and WRs and coached the scout team LBs and secondary... Also coordinated Auburn's summer football camps...Jennifer is also an Auburn alum...Son of Joe and Marlene Hortiz, Joe attended Salesianum (Wilmington, DE) HS.



GEORGE KOKINIS DIRECTOR OF PLAYER PERSONNEL

COLLEGE: HOBART BORN: 2/27/67, WETHERSFIELD, CT EXP. (NFL/RAVENS): 31/25



Pro Bowls

2

2

Now in his 31st NFL season, GEORGE KOKINIS is one of the longest-tenured Ravens in Baltimore's player personnel department. Kokinis is one of GM Eric DeCosta's chief personnel evaluators and works closely with Joe Hortiz to oversee all aspects of college and pro scouting for Baltimore. During the 2019 season, the personnel department made 139 roster transactions that aided in a franchise-best 14-2 season for the Ravens, who earned their second-straight AFC North title. Kokinis began his NFL career with the Cleveland Browns in 1991, moving with the franchise to Baltimore in 1996. After advancing through the scouting ranks in the early seasons, Kokinis was named the Ravens' director of pro personnel in 2003 and spent six seasons at the post. He was hired to be the Cleveland Browns' general manager in 2009. As a longtime member of Ozzie Newsome's staff, Kokinis returned to the franchise in 2010, bringing a wealth of player personnel experience and knowledge back to Baltimore.

2010-21: (with Baltimore): 2019: Baltimore posted a franchisebest 14-2 record and earned its second-straight AFC North title...Named director of player personnel by new general manager Eric DeCosta following the draft...Under DeCosta's leadership, Kokinis and Joe Hortiz, the team's two directors, oversee all college and pro scouting efforts. 2010: Re-ioined the team as the Ravens' senior personnel assistant.

2009: (with Cleveland) 2009: Named the Browns' general manager on Jan. 26, 2009.

1996-2008: (with Baltimore) 2003-08: Kokinis became the team's director of pro personnel in 2003, overseeing all aspects of the pro football personnel department...In his six years as director, his role included assisting evaluating free agent talent, monitoring waiver wire transactions, and

CB Marlon Humphrey

handling contract negotiations for later-round draft picks. 2000-02: Promoted to the Ravens' assistant director of pro personnel in 2000, the year Baltimore won Super Bowl XXXV... Conducted the advance scouting of Ravens opponents and provided reports to the coaches. 1996-99: Was the Ravens' Northeast area scout for four years before moving over to pro personnel...Was among the group of Browns' staffers invited by Art Modell to move to Baltimore with the franchise.

1991-95: (with Cleveland) Began his NFL scouting career with the Browns in 1991 after serving an internship in the team's operations department.

COLLEGE/PERSONAL: Graduated from Hobart College with a B.A. in psychology and earned his master's degree in sports management at the University of Richmond (1991), while working as a graduate assistant coach for the Spiders' baseball team...He played both football and baseball during his collegiate career, earning ECAC Baseball Player of the Year honors in 1989 as a pitcher for the Statesmen, and was selected to represent the conference in a New York vs. New Jersey All-Star Game played at Yankee Stadium...Kokinis was a two-sport athlete at Wethersfield (CT) HS...George and his wife, Elizabeth, have a daughter, Marissa (22), and twins, Peter and Ella (17).

"George has been with us from the beginning. We've worked together for over 20 years. Not only is he one of the best player evaluators and personnel guys in the league, but he is one of my top trusted advisers and friends. I value his substantial football knowledge and his recommendations in helping build our team. Plain and simple, George helps us win football games." - EVP & GM Eric DeCosta

Year Drafted (Rd.)	Name	Pro Bowls	Year Drafted (Rd.)	Name F
1996 (1st)	LB Ray Lewis	13	2016 (5th)	OLB Matthew Judon
1996 (1st)	T Jonathan Ogden	11	1996 (5th)	WR/RS Jermaine Lewis
2002 (1st)	S Ed Reed	9	2007 (4th)	FB Le'Ron McClain
2007 (3rd)	G Marshal Yanda	8	2017 (RFA)	FB Patrick Ricard #
2003 (1st)	OLB Terrell Suggs	7	2000 (6th)	OLB Adalius Thomas
2006 (1st)	DT Haloti Ngata	5	2018 (3rd)	TE Mark Andrews

2

2 Clain ard# 2 homas 2 ws 1997 (1st) **OLB Peter Boulware** 2007 (1st) G Ben Grubbs LS Morgan Cox # 2015 (RFA) 2018 (1st) QB Lamar Jackson 2014 (1st) LB C.J. Mosley 2013 (4th) FB Kyle Juszczyk 2012 (RFA) K Justin Tucker# 2006 (6th) P Sam Koch **CB Chris McAlister** 2000 (1st) **RB Jamal Lewis** 1999 (1st) 3 2008 (2nd) **RB Ray Rice** 3 2002 (RFA) LB Bart Scott # T Orlando Brown Jr. 2018 (3rd) 2 2016 (1st) T Ronnie Stanley TE Todd Heap 2 2001 (1st) 2013 (3rd) DT Brandon Williams

RAVENS HOMEGROWN PRO BOWLERS

Undrafted rookie free agent; Bold indicates 2020 Pro Bowler

2017 (1st)



NICK MATTED VICE PRESIDENT OF FOOTBALL ADMINISTRATION

COLLEGE: PENN / RUTGERS LAW SCHOOL BORN: 8/26/84, RAMSEY, NJ EXP. (NFL/RAVENS): 13/3



NICK MATTEO, who is in his third season in Baltimore. oversees all areas of football administration, including day-to-day salary cap management and general roster transactions. Since joining the club in 2019, Matteo has negotiated the contracts of all 26 draft picks during that time, plus several free agents, and has worked on the extensions for a number of key Ravens, including most recently OLB Tyus Bowser, TE Nick Boyle, RB Gus Edwards and DE Derek Wolfe. He is the Ravens' key liaison with the NFL Management Council and NFL Players Association. During the 2020 season, Matteo worked with Ravens president Dick Cass and other senior staff members to navigate the League's COVID-19 protocols. Matteo was the Ravens' main communicator with the League office regarding COVID-19 pandemic matters and helped create the Ravens' Infectious Disease Emergency Response (IDER) plan.

2019-21: (with Baltimore): 2021: Promoted to vice president of football administration...Oversaw contract negotiations for free agents T Alejandro Villanueva and G Kevin Zeitler. 2020: Negotiated the contract extensions for LT Ronnie Stanley, S Chuck Clark and P Sam Koch...Served as the Ravens' Infection Control Officer during the COVID-19 pandemic season. 2019: Handled negotiations for the contracts of CB Marcus Peters and FB Pat Ricard...Hired by new GM Eric DeCosta to be the team's director of football administration.

2010-18: (with National Football League) Served in several roles in the NFL Management Council for nine years, eventually becoming the NFL's senior director of labor operations...Matteo was the main contact for NFL club executives on various subjects, including player contracts, salary cap matters and collective bargaining agreement issues...Contributed in the drafting of certain articles of the

"Nick has done a great job since joining the Ravens. He thoroughly understands every aspect of organizational and NFL management, and his diligence helps us handle some of the league's most complex matters."

– EVP & GM Eric DeCosta

2011-2020 NFL Collective Bargaining Agreement...Acted as a liaison between labor operations and other NFL departments including legal and football operations...Worked as a game operations monitor at preseason, regular season and postseason games.

COLLEGE/PERSONAL: Matteograduated from Bergen Catholic (Oradell, NJ) HS where he was an all-state wrestler... Matteo holds four degrees, first obtaining a B.A. from the Annenberg School for Communications at Penn, where he was also on the varsity wrestling team...He later earned his MBA and a masters in sports administration at Ohio University before graduating from Rutgers Law School...A member of the New Jersey State Bar Association, he also received a certificate in business analytics from Penn's Wharton Business School and in 2021, earned a certificate in machine learning from MIT...Matteo was recently named to The Athletic's "NFL 40 Under 40" list, which highlights rising stars across the league in various roles under the age of 40...He is a member of the NFL Management Council Working Group Club Executive Committee...Matteo is also the president of the Board of Directors of the Pennsylvania Olympic Regional Training Center in Philadelphia, an organization that operates under USA Wrestling for Olympic development of both senior-level athletes as well as college/high school athletes...Serves as a board member of Penn Wrestling's Grapplers Club.

SUCCESS ACROSS THE BOARD

Since the team's first year (1996) in Baltimore, the Ravens have been praised for their success selecting players throughout the draft. Below are the standouts from each round.

- 1st Jonathan Ogden ('96), Ray Lewis ('96), Peter Boulware ('97), Chris McAlister ('99), Jamal Lewis ('00), Todd Heap ('01), Ed Reed ('02), Terrell Suggs ('03), Haloti Ngata ('06), Joe Flacco ('08), Jimmy Smith ('11), C.J. Mosley ('14), Ronnie Stanley ('16), Marlon Humphrey ('17), Lamar Jackson ('18), Marquise Brown ('19), Patrick Queen ('20)
- 2nd Jamie Sharper ('97), Ray Rice ('08), Torrey Smith ('11), Courtney Upshaw ('12), Kelechi Osemele ('12), Timmy Jernigan ('14)
- 3rd Casey Rabach ('01), Marshal Yanda ('07), Lardarius Webb ('09), Brandon Williams ('13), Orlando Brown Jr. ('18), Mark Andrews ('18)
- 4th Edwin Mulitalo ('99), Jarret Johnson ('03), Le'Ron McClain ('07), Dennis Pitta ('10), Kyle Juszczyk ('13), Za'Darius Smith ('15), Tayon Young ('16)
- 5th Jermaine Lewis ('96), Dawan Landry ('06), Arthur Jones ('10), Pernell McPhee ('11), Rick Wagner ('13), Nick Boyle ('15), Matthew Judon ('16)
- 6th Adalius Thomas ('00), Chester Taylor ('02), Sam Koch ('06), Haruki Nakamura ('08), Tyrod Taylor ('11), Chuck Clark ('17), DeShon Elliott ('18), Bradley Bozeman ('18)
- 7th DeAngelo Tyson ('12), Michael Campanaro ('14)
- RFA Mike Flynn ('97), Priest Holmes ('97), Will Demps ('02), Bart Scott ('02), Ma'ake Kemoeatu ('02), Jameel McClain ('08), Dannell Ellerbe ('09), Morgan Cox ('10), Justin Tucker ('12), James Hurst ('14), Zach Orr ('14), Patrick Onwuasor ('16), Michael Pierce ('16), Matt Skura ('16), Patrick Ricard ('17), Gus Edwards ('18)



VINCENT NEWSOME SENIOR PLAYER PERSONNEL EXECUTIVE

COLLEGE: WASHINGTON
BORN: 1/22/61, BRAINTREE, ENGLAND
EXP. (NFL/RAVENS): 39/26 (10 PLAYING / 29 SCOUTING)



VINCENT NEWSOME is in his 26th season with the franchise. his 29th campaign in personnel and his 39th year overall in the NFL. He spent 10 years as an NFL safety on two teams before moving into the scouting ranks. As the team's senior player personnel executive, Newsome is involved in all of the team's personnel matters. He works with Eric DeCosta, Joe Hortiz and George Kokinis, assisting on all matters related to football operations and player personnel. Newsome's responsibilities entail analyzing NFL rosters, reviewing the waiver wire daily and evaluating each year's free agency market. Newsome also is tasked with evaluating Ravens players, advance scouting of Ravens opponents, assisting with free agent workouts and communicating with player agents. He also scouts the annual college All-Star games and visits some schools in the fall. In 2008, he served on the eight-member committee to interview and select Ravens head coach John Harbaugh. Newsome originally joined the franchise's personnel department in 1993 (while in Cleveland) and is one of the longest-tenured scouts in the organization.

1996-2021: (with Baltimore) 2021: Ravens signed free agent WR Sammy Watkins, as well as OLs Alejandro Villanueva and Kevin Zeitler and selected eight draft picks, including WR Rashod Bateman and OLB Odafe Oweh in the first round of the draft. 2020: DE Calais Campbell was acquired via trade, while DE Derek Wolfe signed as a free agent to strengthen the defense...Campbell earned his sixth Pro Bowl nod...First-rounder LB Patrick Queen earned All-Rookie team honors and led the team with 105 tackles. 2019: Ravens signed Pro Bowlers ST Justin Bethel, RB Mark Ingram II and S Earl Thomas III...Ingram II and Thomas III earned Pro Bowl honors in their first season in Baltimore...Named senior player personnel executive prior to the season. 2018: Ravens bolstered offense by signing three veteran WRs: John Brown, Michael Crabtree and Willie Snead IV. 2014-17: Ravens signed key free agents CB Brandon Carr, RB Justin Forsett, S Tony Jefferson, WR Steve Smith Sr., WR Mike Wallace, TE Benjamin Watson, and S Eric Weddle, adding valuable depth to the roster...Weddle (2016-18) and Forsett (2014) earned Pro Bowl honors as Rayens, 2013: Was selected to attend the NFL's Career Development Symposium for upper management personnel at the Wharton School of Business in Philadelphia...Ravens continued to build following Super Bowl XLVII victory, acquiring Pro Bowl OLB Elvis Dumervil and DE Chris Canty. 2012: Ravens acquired

key free agent WR/RS Jacoby Jones ('12), who earned his first Pro Bowl in 2012 and helped the Ravens win Super Bowl XLVII. 2010: Ravens traded for Pro Bowl WR Anguan Boldin, who provided solid leadership and was a key contributor in the Super Bowl run. 2009: Named the Ravens' director of pro personnel...Newsome's first evaluation and acquisition was free agent C Matt Birk (six-time Pro Bowler). 2003-08: Was the team's assistant director of pro personnel for six years, handling advance scouting of Ravens opponents, as well as evaluating talent in the CFL...Newsome conducted free agent workouts during the regular season and assisted the college scouting staff by evaluating talent for the NFL Draft...Baltimore secured a number of key free agents, including three-time Pro Bowl special teamer Brendon Ayanbadejo. 2000-02: Was the Ravens' western college supervisor, covering players from California to Wisconsin. 1996-99: Became the Ravens' West area scout upon the team's move to Baltimore...Over the years, key acquisitions from Newsome's scouting areas have had success and are recognized league-wide, including Hall of Famer T Jonathan Ogden and Pro Bowlers CB Chris McAlister, TE Todd Heap and OLB Terrell Suggs, the 2003 Defensive Rookie of the Year and 2011 NFL Defensive Player of the Year.

1993-95: (with Cleveland) Spent three years as a special assignment scout evaluating skill positions nationally... Joined the Browns' personnel department after retiring from the NFL after a 10-year playing career in the spring of 1993.

NFL PLAYER (1983-92): Was a standout safety for the Los Angeles Rams and Cleveland Browns...Finished his 10-year career with 763 tackles (526 solo), 4 sacks, 62 PD, 17 INTs, 7 FFs and 9 FRs...Led the Rams in tackles his last two seasons... Was honored by his Rams teammates in 1989 with the Ed Block Courage Award after missing 10 games with a neck injury...In 1985, was both the Rams' Special Teams Player of the Year and a *Sports Illustrated* All-Pro at safety...Was originally a fourth-round draft selection by the Rams in 1983.

COLLEGE/PERSONAL: Earned honorable mention All-America honors as a DB his senior year at Washington...Led the secondary with 69 tackles, recording 4 INTs...Was president of Alpha Phi Alpha fraternity and majored in psychology... Attended Vacaville (CA) HS, where he was a three-sport athlete (football, basketball and track)...Vincent and his wife, Tasha, have three daughters, Candace, Emerald and Victoria.

MOST SUPER BOWL TITLES SINCE 2000 SEASON

The Baltimore Ravens have won two Super Bowl titles during their first 25 seasons, capturing the Lombardi Trophy in 2000 and 2012. Baltimore is just one of four NFL franchises to win multiple World Championships since 2000.

Titles Team

63

6 New England Patriots

2 Baltimore Ravens

New York GiantsPittsburgh Steelers

Tampa Bay Buccaneers

Seasons

2001, '03, '04, '14, '16, '18

2000, 2012 2007, 2011 2005, 2008





2001, 2020



MARK AZEVEDO

ASST. DIRECTOR OF COLLEGE & PRO PERSONNEL

COLLEGE: COLBY Born: 2/17/82, Plymouth, Ma Exp. (NFL/Ravens): 17/17



MARK AZEVEDO is in his 16th year with Baltimore and his second as assistant director of college & pro personnel. Azevedo works closely on all scouting efforts with directors of player personnel Joe Hortiz and George Kokinis, both on the college and pro sides. Azevedo spent six years as the Ravens' Northeast area scout, covering schools from the ACC, AAC, Big Ten, Big 12, Ivy League, MAC, MEAC and SEC. Following each year's draft, Azevedo coordinates the post-draft free agent signing process. For 16-consecutive years, at least one undrafted Ravens rookie free agent earned a spot on the opening-day roster (2004-19). Azevedo also helps evaluate prospects on the eastern half of the country, scouting and ranking those considered "draftable" by the Ravens.

2005-21: (with Baltimore) 2020: Promoted to assistant director of college & pro personnel...Coordinates the team's post-draft free agent signing process. 2019: Ravens posted a franchise-best 14-2 record and a second-straight AFC North title...Evaluated prospects on the eastern half of the country as assigned...Named player personnel coordinator following the draft, 2017: Ravens drafted S Chuck Clark and signed DL/FB Pat Ricard as a RFA...The two played 15 and 16 games, respectively, as rookies, and Ricard earned Pro Bowl honors as a fullback in 2019 and 2020. 2016: Team signed 2019 starting C Matt Skura as an undrafted rookie free agent. 2015: Ravens drafted TE Nick Boyle, who earned a contract extension in '19 and has become one of the NFL's best blocking tight ends, in the fifth round, 2013: Named team's Northeast area scout. 2012: Following the draft, was elevated to cover the Southeast area, including the SEC and ACC, among other southern conferences. 2010: Named an

area scout and assisted with the evaluation of college talent in the Southeast, Southwest and Midwest regions. **2009**: Named a pro scout...Also served as one of two advance scouts (with then-assistant director of pro & college personnel Chad Alexander, now with the Jets) for seasonal opponents. **2007-08**: Worked on team advance reports for the pro personnel department...Also evaluated talent from 20 colleges covering the East Coast from Maine to Virginia...Assisted Sr. VP of football operations Pat Moriarty in studying player contracts and salaries...Helped track and evaluate upcoming free agents...Coordinated pre-draft player visits. **2006**: Advanced the opponents' special teams units. **2005**: Joined Ravens as a player personnel assistant.

2004: (with Springfield College) Graduate assistant coach for the FBs...Assisted with recruiting in Florida, Massachusetts and Pennsylvania.

2003: **(with Colby College)** Worked with the football staff as a student with graduate assistant responsibilities.

COLLEGE/PERSONAL: A four-year contributor at TE for Colby College...Won the Paul "Ginger" Frazier award after his senior season...Graduated with a degree in American studies and minor in administrative science in 2004... Attended Silver Lake Regional (Kingston, MA) HS, where he was captain of the football team his senior year, earning two letters...Also earned one letter in track...Mark and his wife, Meghan, who worked in the Ravens' front office for three years, have two sons, Mason (6) and Logan (3)...The family resides in Severna Park, MD.

RAVENS ROOKIE FREE AGENT SUCCESS

The Ravens have recruited and signed a number of undrafted rookie free agent gems in their 25 seasons (1996-2020):

			Ravens				Ravens
Position	Player	Year Signed	GP/GS	Position	Player	Year Signed	GP/GS
RB	Priest Holmes	1997	48/19	WR	Marlon Brown	2013	38/15
С	Mike Flynn	1997	133/115	S	Brynden Trawick	2013	38/1
DE	Marques Douglas	2000	55/32	T	James Hurst	2014	90/44
FB	Alan Ricard	2000	55/32	LB	Zachary Orr	2014	46/15
S	Will Demps	2002	57/46	LB	Patrick Onwuasor	2016	57/32
DT	Ma'ake Kemoeatu	2002	76/34	DT	Michael Pierce	2016	60/30
LB	Bart Scott	2002	109/58	G/C	Matt Skura	2016	54/51
LB	Jameel McClain	2008	87/55	DL/FB	Patrick Ricard	2017	57/19
LB	Dannell Ellerbe	2009	46/14	LB	Chris Board	2018	47/2
LS	Morgan Cox	2010	165/0	RB	Gus Edwards	2018	43/13
K	Justin Tucker	2012	144/0	G/C	Patrick Mekari	2019	25/13

Quick Hit: LB Bart Scott ('06), K Justin Tucker ('13, '16, '19, '20), LS Morgan Cox ('15, '16, '19, '20) and DL/FB Patrick Ricard ('19, '20) have earned a trip to the Pro Bowl while with the Ravens.



DAVID BLACKBURN NATIONAL SCOUT

COLLEGE: DEPAUW BORN: 5/26/82, INDIANAPOLIS, IN EXP. (NFL/RAVENS): 15/15



DAVID BLACKBURN, who has been with the Ravens since 2007, was promoted to national scout following the 2020 NFL Draft. He spent seven years as the team's West area scout, covering schools from the Pac-12, Mountain West, Sun Belt and Big Sky conferences. Like other Ravens' personnel staff, Blackburn also cross-checks players from other scouting areas, evaluating, viewing tape and ranking those prospects considered "draftable" by the Ravens.

2007-21: (with Baltimore) 2018-19: CB Iman Marshall (USC, 2019), LB Kenny Young (UCLA, 2018) and WRs Jaleel Scott (New Mexico St., 2018) and Jordan Lasley (UCLA, 2018) were selected from Blackburn's focus area. 2014-15: Ravens selected TE Crockett Gillmore (Colorado State, 2014) and RB Javorius Allen (USC, 2015) from his area. 2013: Ravens drafted C Ryan Jensen, who became a full-time starter in '17 and signed a multi-year contract with Tampa Bay after the 2017 season...Named West area scout. 2012: Named an area scout following the draft. 2007-11: After joining the team as a player personnel assistant in 2007, Blackburn served a number of roles within the team's scouting department, including

preparing advance scouting reports of upcoming opponents, analyzing free agent prospects for pro personnel, scouting draftable collegiate players at multiple schools and helping coordinate in-season free agent player workouts/visits.

2006: (with Butler University) Graduate assistant coach for the defensive backs.

COLLEGE/PERSONAL: Graduated from DePauw with a degree in economics and minor in history in 2004...Was a four-year starter and captain (senior year) at cornerback for the Tigers, becoming the school's only four-time All-SCAC (Southern Collegiate Athletic Conference) selection...In 2005, David was named to the SCAC's 15th Anniversary Football Team... Earned a spot in the Management Fellows Program for business and entrepreneurship at DePauw...Was a captain at safety for Ben Davis (Indianapolis, IN) HS...Ben Davis was undefeated (15-0) and won the 5A State Championship during Blackburn's senior year...Also played baseball (four years) and basketball (two years) in high school...David and his wife, Kishia, and their sons, David III (5) and Khyris (1), and daughter, Aubree (3), live in Phoenix, AZ.



ANDREW RAPHAEL NATIONAL SCOUT

COLLEGE: MIAMI BORN: 10/7/89, WESTBURY, NY EXP. (NFL/RAVENS): 9/9



ANDREW RAPHAEL was promoted to national scout following the 2021 NFL Draft. He spent five seasons as the Ravens' Southeast area scout, covering schools from Florida to North Carolina, also spanning Tennessee and Alabama. Raphael evaluated and graded three of the Ravens' five recent first-round draft picks: LB Patrick Queen (LSU), No. 28 overall in 2020, TE Hayden Hurst (South Carolina), No. 25 in 2018, and CB Marlon Humphrey (Alabama), No. 16 in 2017. After joining the Ravens in 2013, Raphael handled a host of projects within the personnel department, such as evaluating practice squad players, organizing local college workouts, and assessing free agent prospects. He has also assisted with many aspects of the draft process, including helping coordinate the team's 30 pre-draft visits, communicating the Ravens' selection to the league representative during the draft and helping assistant director of college & pro personnel Mark Azevedo with the post-draft free agency signing process.

2013-21: (with Baltimore) **2021:** Promoted to national scout following the draft. **2020:** Ravens selected first-round (No.

28 overall) pick LB Patrick Queen (LSU) and third-rounder G Tyre Phillips (Mississipi State) from Raphael's focus area. 2019: Evaluated and reported on the team's third-round pick, OLB Jaylon Ferguson (Louisiana Tech). 2017: Ravens drafted CB Marlon Humphrey (Alabama) and Tim Williams (Alabama) from Raphael's focus area in the first and third rounds, respectively. 2016: Named Southeast area scout. 2014-15: Promoted to player personnel assistant after the 2014 NFL draft...Served in a number of roles, including preparation of advance scouting reports for upcoming opponents. 2013: Joined the Ravens as a player personnel intern.

2011-12: (with Boston College) Named assistant recruiting coordinator, working on film evaluation and organizing official and unofficial visits.

COLLEGE/PERSONAL: Worked as student assistant to the national recruiting coordinator at the University of Miami during the 2010 season...Graduated with a dual degree in communication and sports administration from Miami... Raphael, who attended W.T. Clarke (Westbury, NY) HS, resides in Miami, FL.



BRANDON BERNING was promoted to the team's Midwest/ Southwest area scout following the 2017 NFL Draft. In his seventh year with the team, he covers schools in the Big Ten, Big 12, SEC, MAC and Missouri Valley. Berning entered the NFL as a scouting intern in 2014 with the New York Giants before joining the Ravens following the 2015 NFL Draft as a player personnel assistant. He has served in numerous roles within personnel in Baltimore, including preparing advance scouting reports on upcoming opponents, assessing free agent prospects, organizing local college workouts, and helping coordinate the team's 30 pre-draft visits. Berning's other roles in the draft process were communicating the Ravens' selection to the league representative during the draft and assisting Mark Azevedo with the post-draft free agency signing process.

2015-21: (with Baltimore) 2021: Ravens drafted WR Rashod Bateman (Minnesota) in the first round. 2020: G Ben Bredeson (Michigan) and S Geno Stone (Iowa) were drafted from Berning's focus area. 2019: WR Marquise Brown (Oklahoma), WR Miles Boykin (Notre Dame), RB Justice Hill (Oklahoma St.) and G Ben Powers (Oklahoma) were selected in the

draft. **2018**: Ravens selected Oklahoma's T Orlando Brown Jr. and TE Mark Andrews from his region...Both players earned significant playing time as rookies. **2017**: Named Midwest/ Southwest area scout. **2016**: Served in a number of roles, including assessing free agent prospects, preparing advance scouting reports on upcoming opponents and organizing local college workouts. **2015**: Joined the Ravens as a player personnel assistant following the 2015 NFL Draft.

2014: (with New York Giants) Spent his first season working in the NFL as a scouting intern with the New York Giants.

2012-13 (Wisconsin) Named a recruiting assistant at the University of Wisconsin while earning his masters degree in educational leadership with a focus on athletic administration.

COLLEGE/PERSONAL: Worked as a football operations assistant while at Wisconsin-La Crosse, assisting with recruiting...Berning, a two-sport (football and basketball) athlete at Dodgeville (WI) HS, resides in Dodgeville, WI, with his wife, Amanda, and their son, Levi (2).



Now in his seventh year with Baltimore, **JOEY CLEARY** was named the team's Southeast area scout in 2021. Cleary has covered a number of schools in different regions, spending the 2020 season as Baltimore's West area scout and 2019 as Northeast area scout. The Boston native originally joined the Ravens as a player personnel assistant in 2015. Prior to becoming an area scout, Cleary served in numerous roles within the team's player personnel department, including preparing advance scouting reports on upcoming opponents, assessing free agent prospects, organizing local college workouts, and helping coordinate the team's 30 pre-draft visits. Cleary's other roles in the draft process were communicating the Ravens' selection to the league representative during the draft and assisting Mark Azevedo with the post-draft free agency signing process.

2015-21 (with Baltimore) 2021: Switched to the Southeast region following the draft. **2020:** Named West area scout and covered schools from the Pac-12, Mountain West, Sun

Belt and Big Sky conferences. **2019**: Named by general manager Eric DeCosta as the team's Northeast area scout following the draft. **2018**: Promoted to college and pro scout and scouted both collegiate players and pro players for the Ravens. **2016-17**: Served in a number of roles, including assessing free agent prospects, preparing advance scouting reports on upcoming opponents and organizing local college workouts. **2015**: Joined the NFL ranks with the Ravens as a player personnel assistant.

2014 (with Princeton) Worked with the Princeton football team assisting with recruiting evaluations and player visits.

COLLEGE/PERSONAL: Graduated from Bowdoin in 2014 with a degree in history...Earned the 2014 NESCAC Defensive Player of the Year award as a senior captain at linebacker for the Polar Bears football team...Was a two-sport (lacrosse and football) standout at Winchester (Winchester, MA) HS... Played midfielder in lacrosse and safety/wide receiver for the football team.



COREY FRAZIER WEST COAST AREA SCOUT

COLLEGE: RICE BORN: 6/17/91, CHICAGO, IL EXP. (NFL/RAVENS): 6/5



COREY FRAZIER was promoted to West Coast area scout following the 2021 NFL Draft. He had been a pro scout for the Ravens for two seasons. Frazier has served in a number of roles in his five seasons in Baltimore, including assessing free agent prospects and preparing advance scouting reports on upcoming opponents.

2017-21: (with Baltimore) **2021:** Promoted to West Coast area scout following the draft. **2019-20:** spent two seasons as pro scout. **2017:** Joined Ravens as a player personnel assistant.

2016: (with Vanderbilt) Worked as an advance scout for the Commodores' football team.

2015: (with Denver) Spent one season interning with the Super Bowl 50 Champion Broncos in their scouting department.

2014: (with Rice) Started his career with his alma mater in a quality control role, working primarily with the WRs.

COLLEGE/PERSONAL: Frazier, whose father, Leslie, is the Buffalo Bills' defensive coordinator/assistant head coach and former Ravens secondary coach, played safety at Rice University and was a two-time Dave Campbell All-Texas selection...Corey earned an economics degree in 2013...Attended Eden Prairie (MN) HS and was an All-State selection in 2008...His team won the Minnesota High School State Championship in 2007.



CHAS STALLARD SOUTHWEST AREA SCOUT

COLLEGE: CENTRAL OKLAHOMA Born: 7/25/94, Cleveland, OK Exp. (NFL/Ravens): 4/4



CHAS STALLARD, who's in his fourth season with the Ravens, was promoted to Southwest area scout following the 2021 NFL Draft. Since joining the team in 2018, Stallard has supported the personnel department in a number of areas, including preparing advance scouting reports on upcoming opponents, assessing free agents and collegiate prospects and coordinating free agent workouts.

2018-21: (with Baltimore) **2021**: Promoted to Southwest area scout following the draft. **2020**: Named pro & college scout. **2018**: Joined the Ravens as a player personnel assistant.

COLLEGE/PERSONAL: Graduated Cum Laude from Central Oklahoma with a marketing degree in 2016, followed by

an MBA from the school in 2020...He was named Central Oklahoma's Male Athlete of the Year and honored with the Athletics Presidential Award (2017)....As a quarterback, Stallard finished his Bronchos' career with school records in career and season passing yards, career and season TD passes, career and season total yards and career and season total TDs...Following graduation, he stayed at his alma mater as a graduate assistant coach, primarily working with the DBs...Chas was named class valedictorian at Cleveland (OK) HS, where he also was an All-Metro performer in football, but also excelled in baseball, basketball and track & field... Chas is married to his wife, Taylor.

THE "20/20 CLUB"

The Ravens' "20/20 Club" includes members of the team's personnel staff who started with the Ravens as young assistants and grew into evaluators with more input. The term "20/20" refers to hiring 20-year-olds for \$20,000. According to executive vice president Ozzie Newsome: "The guys actually started when they were a little older than 20 and for more than \$20,000, but that's what we call them."

"20/20 CLUB" GRADUATES (Includes Current Personnel Staff)

Name	Joined Ravens	Current Title	Name .	Joined Ravens	Current Title
George Kokinis	1991 (with Browns)	Director of Player Personnel	Brandon Berning	2015	Midwest/SW Area Scout
Eric DeCosta	1996	EVP/General Manager	Joey Cleary	2015	Southeast Area Scout
Joe Hortiz	1998	Director of Player Personnel	Corey Frazier	2017	West Coast Area Scout
Mark Azevedo	2005	Asst. Dir. of College & Pro Personnel	"Q" Attenoukon	2017	Pro & College Scout
David Blackburr	n 2007	National Scout	Patrick McDonoug		Pro & College Scout
Andrew Raphae	l 2013	National Scout	Chas Stallard	2018	Southwest Area Scout



BOBBY VEGA is in his fourth year as the team's East area scout, covering schools and evaluating players on the eastern half of the country. Vega, who re-joined the Ravens in 2018, originally worked for the organization in 2004 as a player personnel intern, but then spent 13 years in the Cleveland Browns' personnel department. Before re-joining Baltimore, Vega was the Browns' director of college scouting for two seasons (2016-17).

2018-21: (with Baltimore) 2021: Ravens drafted CB Shaun Wade (Ohio State) and TE Ben Mason (Michigan) from Vega's area. 2020: Scouted Ravens draft picks RB J.K. Dobbins and LB Malik Harrison (Ohio State) and G Ben Bredeson (Michigan). 2018: Re-joined the Ravens as East area scout following the NFL Draft.

2005-17: (with Cleveland) Hired by Cleveland in 2005 as a scouting assistant, eventually working his way up through the ranks as an area scout, first evaluating players from small schools, then at the larger universities in the Mid-Atlantic... Vega was a national scout for Cleveland for three seasons (2013-15) before being named director.

2004: **(with Baltimore)** Spent training camp with the Ravens as an intern with the player personnel department.

COLLEGE/PERSONAL: Was a four-year starter at The College of Wooster, originally as a running back, but then switched to linebacker for his final three seasons... Bobby was a communications major at Wooster...Grew up in Connecticut and attended Pomfret School (Pomfret, CT) HS...Resides in Solon, Ohio, with his wife, Dee, and daughters, Emry and Siena.



KEVIN WEIDL was named the team's Southeast/Southwest area scout following the 2017 NFL Draft. Weidl covers schools in the SEC, Big 12 and ACC, among other southern conferences. The Ravens have recently secured notable talent from the Southeast/Southwest area, including 2014, 2017, 2018, 2019 and 2020 first-round draft picks in LB C.J. Mosley (Alabama, 2014), CB Marlon Humphrey (Alabama, 2017), TE Hayden Hurst (South Carolina, 2018), WR Marquise Brown (Oklahoma, 2019) and LB Patrick Queen (LSU, 2020). Prior to joining the Ravens, Weidl spent 10 years (2008-17) working for ESPN Scouts Inc., where he evaluated and wrote scouting reports on NFL Draft prospects, also making several appearances as a scouting analyst on various ESPN networks.

2017-21 (with Baltimore) 2021: Ravens drafted S Brandon Stephens (SMU) and WR Tylan Wallace (Oklahoma St.) from Weidl's region. 2020: Scouted Ravens third-round draft picks DL Justin Madubuike (Texas A&M) and WRs Devin Duvernay (Texas), and James Proche (SMU), sixth round. 2018-19: Team selected four players from Oklahoma in the last two drafts: WR Marquise Brown and G Ben Powers (2019) and T Orlando Brown Jr. and TE Mark Andrews (2018)...Brown Jr. and Andrews each earned their first Pro Bowl honors in 2019 (and Brown Jr. again in 2020)... TE Hayden Hurst (South Carolina), the team's first-overall

pick in 2018, was also selected from Weidl's focus area. **2017**: Joined the Ravens following the draft...Scouts players in the Southeast and Southwest regions of the country.

2008-17 (with ESPN Scouts Inc.) NFL Draft analyst for Scouts Inc....Evaluated prospects and wrote scouting reports for the NFL Draft...Wrote articles on college football and the NFL Draft for *ESPN.com.*...Worked as an in-studio college football analyst as well as a color and sideline analyst for game broadcasts on ESPN, the SEC Network and ESPNU.

2007: (with New York Jets) Spent training camp with the New York Jets as an intern with the pro personnel department.

COLLEGE/PERSONAL: Was a three-year starter (2004-06) at quarterback at Indiana University of Pennsylvania, where he held a 26-6 record...Finished his career ranked third in school history in passing TDs (50), fifth in passing yards (5,594) and fourth in passer rating (131.26)...Earned a bachelor's degree in communications media with a minor in business administration...Older brother, Andy, worked as a scout with the Ravens from 2005-16 and is now the vice president of player personnel for the Philadelphia Eagles...Younger brother, Casey, also works for the Eagles as the team's director of scouting operations...Grew up in Pittsburgh and attended Mt. Lebanon (Pittsburgh, PA) HS... Resides in Charlotte, NC.

PLAYER PERSONNEL STAFF



HOUEGNON "O" ATTENOUKON
PRO & COLLEGE SCOUT

COLLEGE: DAVIDSON BORN: 6/13/91, BALTIMORE, MD

EXP. (NFL/RAVENS): 5/5

Houegnon "Q" Attenoukon was named pro & college scout following the 2020 NFL Draft. Attenoukon, who joined the Ravens' player personnel department in 2017, has served in a number of roles, including recording and charting player participation during practice, preparing Division I college profiles for scout visitations and monitoring league-wide performances. Attenoukon played wide receiver and ran track & field at Davidson College, earning a psychology degree in 2013. He was also honored as a Presidential Scholar (2009-13). Attenoukon attended The Gilman School in Baltimore, where he excelled in football, basketball and track & field and was an assistant football coach for his alma mater (2013-19), primarily working with the WRs and DBs. In June of 2020, "Q" married Kate Blanas.



JAMEEL MCCLAIN
DIRECTOR OF PLAYER ENGAGEMENT

COLLEGE: SYRACUSE BORN: 7/25/85, PHILADELPHIA, PA

EXP. (NFL/RAVENS): 12/11 (7 PLAYING /5 FRONT OFFICE)

Jameel McClain was promoted to director of player engagement in 2019, two years after he returned to the Ravens (2017) as the department's assistant director. He works closely with players, helping them transition to the pro level and supporting them along their journey. McClain, who played seven years in the NFL, originally signed with the Ravens as a rookie free agent in 2008 and later helped the team win Super Bowl XLVII in 2012. After six seasons in Baltimore, he played for the New York Giants (2014) in his final pro campaign. McClain played defensive end at Syracuse and was a double major in communications/rhetorical studies and sociology. Throughout his NFL career, he has been active in the community, particularly working with The Salvation Army and hosting his annual "53 Families Dinner" in Baltimore each Thanksgiving. Jameel and his wife, Keisha, were married in 2016 in Baltimore, and are expecting their first child (a boy) in September 2021.



DAVID MCDONALD
DIRECTOR OF RESEARCH AND DEVELOPMENT

COLLEGE: SOUTHERN MISSISSIPPI

BORN: 11/24/86, NEW ORLEANS, LA

EXP. (NFL/RAVENS): 11/7

David McDonald was promoted to director of research and development in 2019, after four years serving as the organization's football systems developer. He leads all software development aspects of the Ravens' player personnel department. Additionally, McDonald heads the research team that creates special projects, builds information databases and develops the analytics utilized in Baltimore's player evaluation process. Prior to joining the Ravens, McDonald spent four years as a football systems developer for the Atlanta Falcons. He earned a B.S. in computer science from the University of Southern Mississippi. David and his wife, Cori, were married in 2019 in Baltimore.



PATRICK MCDONOUGH
PRO & COLLEGE SCOUT

COLLEGE: NOTRE DAME

BORN: 5/10/94, CHARLOTTE, NC

EXP. [NFL/RAVENS]: 5/4

Patrick McDonough, who enters his fourth season with Baltimore, was named pro & college scout following the 2020 Draft after joining the team in a full-time capacity as a player personnel assistant. He initially gained experience in the Ravens' scouting department during the summer of 2014. After graduating from Notre Dame (degree in finance) in 2016, he worked with the 2017 Super Bowl Champion Philadelphia Eagles as a scouting assistant and then re-joined the Ravens as an intern in 2018. Patrick's father, Terry, is a former Ravens scout and currently serves as senior personnel executive for the Arizona Cardinals. While in South Bend, Patrick was a recruiting assistant for the football program. He attended Charlotte Catholic (NC) HS, where he excelled in soccer.

PLAYER PERSONNEL STAFF



SARAH SNYDER DIRECTOR OF SPORTS NUTRITION

COLLEGE: SANTA CLARA BORN: 9/3/82. BOULDER. CO EXP. [NFL/RAVENS]: 6/3

Sarah Snyder joined the Ravens in January 2019. She works with players, coaches, trainers and doctors by directing all team diet and performance nutrition. From 2016-18, Snyder worked for the Detroit Lions to implement their performance/nutrition program. Prior to that, she developed sports nutrition programs for EXOS in Arizona, in addition to the University of Florida and University of Michigan, where she worked with football, basketball and hockey players. Collectively, over the past 10 years, Snyder has assisted numerous NFL Pro Bowl players, including Jared Allen, Vernon Davis, Larry Fitzgerald, Arian Foster, Dwight Freeney, Jake Long, Haloti Ngata, Terence Newman, Brian Orakpo, Julius Peppers, Terrell Suggs and Adrian Wilson. Snyder attended Santa Clara University, where she earned a B.S. in combined science and served as a student athletic trainer. She later received a master's in human food and nutrition from Florida State, where she was also a graduate assistant strength and conditioning coach.

PLAYER PERSONNEL



TJ AJIBOLA **Player Personnel Assistant** Joined Ravens: 2019



MAGGIE Domanowski **Administrative Assistant** to Player Personnel Joined Ravens: 2005



Jenn Hoffman **Executive Assistant to the EVP & General Manager** Joined Ravens: 2019



COREY KRAWIEC Manager, Player **Evaluations & Analytics** Joined Ravens: 2013



SARAH MALLEPALLE **Player Personnel Analyst** Joined Ravens: 2019



TERRELL PARKER **Player Personnel** Assistant Joined Ravens: 2020



JOHNNY SHELTON **Team Chaplin** Joined Ravens: 2013



DERRICK YAM **Quantitative Analyst** Joined Ravens: 2019



DR. LORI ROBINSON **Player Engagement Fellow** 2021 Season



Not Pictured

The following staff members joined the player personnel department in 2021:

- · Travis Hawkins, Player Personnel Assistant
- · Andrew Rogan, Player Personnel Assistant
- · James Oncea, Football Systems Developer



O.J. BRIGANCE SENIOR ADVISOR TO PLAYER ENGAGEMENT

BORN: 9/29/69. HOUSTON. TX EXP. (NFL/RAVENS): 25/19 (7 PLAYING / 18 FRONT OFFICE)



O.J. BRIGANCE, a former Ravens and Baltimore Stallions (CFL) LB, is the Rayens' senior advisor to player engagement. Brigance, who has three championship rings – two Super Bowl rings with the Ravens (2000 and 2012) and a CFL Grey Cup ring with the Baltimore Stallions (1995) - has been an inspiration to the entire Ravens organization for his perseverance and courage while fighting Lou Gehrig's Disease (Amyotrophic Lateral Sclerosis) the past 14 years. In June 2014, Brigance was honored by the Pro Football Writers Association with the George Halas Award, given to the NFL player, coach or staff member who has overcome the most adversity to succeed. The NFL has saluted Brigance many times, earning the Best Overall Player Development Program award for two-straight years (2005-06) and also receiving the Most Outstanding Internship Program Award in 2005. In 2007, the NFL once again honored Brigance's program, this time with the Outstanding Continuing Education Program Award. In 2008, the Ed Block Courage Award Foundation also saluted O.J. with its Johnny Unitas Tops in Courage Award for his strength in his battle against ALS. Brigance played seven years for three NFL teams (Miami, Baltimore and St. Louis) before joining the Ravens' front office in 2004.

2004-21: (with Baltimore) Works closely with director of player engagement Jameel McClain to assist all Ravens players with each phase of their careers...Brigance has made significant contributions to the Ravens' player development program, including organizing a number of player internships in high school football programs, financial institutions and real estate groups...The life skills programs O.J. provided to the players have been highly effective...Brigance's wife, Chanda, has also been very active with the organization, having spent a number of years as the Lady Ravens group facilitator...She coordinated the involvement of the players' and coaches' spouses and significant others with team-related events, including the Ravens' Family Food Drive and other charity functions and team-building activities...After being diagnosed with ALS (2007), Brigance has chosen to make the most of the opportunity by raising money and awareness for the fight against the disease...He established his own foundation, the Brigance Brigade Foundation (brigancebrigade.org), whose mission is to equip, encourage and empower people living with ALS...O.J. was the honorary chair of the Johns Hopkins University Packard Center for ALS Research's annual Fiesta 5K run six times (2008-13), helping raise over \$1 million in those six years...The Ravens organization supported O.J. each year, drawing the entire Ravens team in 2008 to run in the race. Brigance Brigade hosted the ninth annual 5.7K race in Baltimore (virtually in 2021) helping to support people living with ALS. 2013: Brigance published a book, Strength of a Champion, sharing his incredible story. 2008: Brigance earned an Emmy Award as the host of the team's weekly

TV show, Ravens Report. 2005: Lady Ravens participated in the team's Hurricane Katrina relief collection...Chanda has also organized seminars for the group on benefits, financial education and empowerment.

NFL/PRO PLAYER: 2001-02: (with St. Louis) Brigance retired from the NFL after a two-year stint with the Rams.

2000: (with Baltimore) Significant special teams contributor on the Ravens' first Super Bowl championship squad...Was second on team with 25 special teams tackles and led Ravens with 10 special teams stops in the postseason, including the very first special teams tackle in Super Bowl XXXV.

1996-99: (with Miami) Entered the NFL with the Miami Dolphins as a free agent... Was voted team captain twice in four seasons...His Dolphins teammates also selected him as the Ed Block Courage Award recipient in 1999...Brigance was involved in a number of different community organizations, including Habitat for Humanity, Cystic Fibrosis Foundation and the Daily Food Bank. 1999: Honored with the NFLPA's Unsung Hero Award.

1994-95: (with Baltimore Stallions) Helped the CFL team earn a Grey Cup Championship in 1995.

1991-93: (with British Columbia Lions) Brigance's professional football career began in the CFL with the British Columbia Lions...Spent three seasons with the Lions (1991-93) and was named an All-Conference LB.

COLLEGE/PERSONAL: Graduated from Rice with a degree in managerial studies in 1992...Four-year letterman and threeyear starter at LB...Brigance, who served on the board of directors for Aunt Hattie's Place, a home for young men, received the NFL's Winston/Shell Award in 2005, which is given annually to the player development director who demonstrates commitment and dedication in developing unique and innovative ideas and solutions to advance the NFL's player engagement mission...O.J. also served on the board of directors for Unified Community Connections.



O.J. and Chanda Brigance created the Brigance Brigade Foundation. Its mission is to equip, encourage, and empower people living with ALS.







ANDREW TUCKER CHIEF MEDICAL OFFICER

COLLEGE: WAKE FOREST / SOUTHERN ILLINOIS MEDICAL SCHOOL Born: 11/9/60, Terre Haute, In Exp. (NFL/Ravens): 31/26



Following 25 seasons as the Ravens' head team physician, in 2021 **DR**. **ANDREW TUCKER** was hired in a full-time capacity to serve as the organization's chief medical officer. He has worked closely with Baltimore players since the team's 1996 inception, and prior to that, spent five years as the Cleveland Browns' team physician.

Dr. Tucker has accrued over 30 years of experience providing primary medical care to professional, collegiate, scholastic and recreational athletes — most recently serving as medical director of the MedStar Health Sports Medicine program at MedStar Union Memorial Hospital.

Reporting to EVP & GM Eric DeCosta for all matters related to player care, Dr. Tucker oversees day-to-day player wellness. Even in his new position with the Ravens, he maintains his clinical practice at MedStar.

In addition to his role as the Ravens' CMO, Dr. Tucker has served on several NFL medical committees. Currently, he is chairman of the NFL General Medical Committee, while he's also a past president of the NFL Physicians' Society.

Dr. Tucker's clinical research includes cardiovascular health and screening in athletes and sports concussion in pediatric and adult athletes. He is published in multiple medical journals and has written book chapters on a variety of sports health topics, including concussion, pre-participation examinations, and musculoskeletal injuries and disorders.

Prior to joining MedStar in 2004, Dr. Tucker was the director of primary care sports medicine at the University of Maryland Medical Center and an assistant professor for the Department of Family Medicine at the University of Maryland School of Medicine (1996-2004).

He has also served as a staff physician in the Department of Orthopedics at the Cleveland Clinic Foundation and as an assistant clinical professor at Case Western Reserve University in Cleveland.

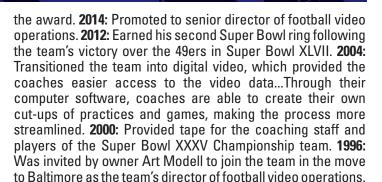
After receiving his medical degree from Southern Illinois University, he completed two fellowships in sports medicine.

Andrew and his wife, Sheldon, have three children: daughters, Caroline and Sally, and a son, Drew.



JON DUBE VICE PRESIDENT OF FOOTBALL VIDEO OPERATIONS

BORN: 4/28/65, HARRISBURG, PA EXP. (NFL/RAVENS): 39/26



1983-1995: (with Cleveland) **1985:** Was named the assistant film/video director for the Browns. **1983:** Joined the Browns in the facilities and field maintenance department.

PERSONAL: Jon and his wife, Diane, have two sons: Brian, who served two tours for the U.S. Army and now works for a tactical supply firm, and Jacob, who is a social media specialist...The Dubés also have two Scottish Terriers (Harper and Leia)...The family opened The Forney House Bed and Breakfast Tea Room and Gift Shop in downtown Hanover, PA, in the spring of 2021.

JON DUBÉ heads the Ravens' football video operations department, working with senior director Mark Bienvenu, senior manager Collin Ferguson and coordinator Kevin Wilkins. The group works closely with the coaching and scouting staffs to provide footage of practices/games and opponent and college footage from the NFL's (C.G.E.) Club Game Exchange Network. Dubé's team also maintains A/V technology throughout the Ravens' training facility, including in the player meeting rooms and draft room. Additionally, Dubé has provided leadership by serving on the NFL Video Directors Committee, working closely with NFL Game Operations, League I.T., NFL Films and the Competition Committee. Throughout his 39-year career, he has helped guide and implement the NFL's cuttingedge gameday technology and video rules/regulations.

1996-2021: (with Baltimore) 2021: Is serving his 11th-straight season on the NFL Video Directors Committee. 2017: Was named the 2017 Collegiate Sports Video Association's NFL Hall of Fame Award winner...Dubé was chosen out of a group of past and present NFL video directors for his hard work and dedication to further the role and recognition of NFL video directors, becoming the first active video director to receive

KENICO HINES, who was promoted to head equipment manager in 2021, enters his 10th season with the Ravens. With 14 total years of experience working in the NFL, Hines leads a department comprised of senior assistant equipment manager Tom Wood, assistant equipment manager Scott Rotier, equipment coordinators Jordan Brown and Jeremy Tunstall and sewing manager Ebony Short, who manages five seamstresses.

Having accrued 24 years of equipment experience between the NFL and collegiate level, Hines is a certified member of A.E.M.A (Athletic Equipment Managers Association). He's also a member of the Professional Football Equipment Managers Society (PFEMS), serving on the NIKE apparel and trade show committees.

2012-21: (with Baltimore) 2021: Was promoted to head equipment manager. 2012: Joined the Ravens as an assistant equipment manager and was part of Baltimore's Super Bowl XLVII championship team.

2004-11: (with Western Michigan) Spent eight seasons working for the Broncos as their football equipment coordinator.

2003: (with Chicago) Worked for one season as the Bears' assistant equipment manager.

2001-02: (with New York Jets) Worked two seasons as the Jets' equipment assistant.

2000: (with Chicago) First entered the NFL as a season-long equipment intern with the Bears.

COLLEGE/PERSONAL: Attended Indiana State University, where he received a bachelor's degree in communication, with a minor in sport studies...Hines is currently working towards a master's degree in coaching sports performance from the University of Western Michigan...Kenico is the proud father of six children: Jamia, Deasia, Patrick — who interned with the Ravens' equipment department in the summer of 2019 — Kyra, Trini and Jeren...He is also a grandfather to Rowan Gillis (Jamia's son).



RON MEDLIN enters his fourth season as the Ravens' head certified athletic trainer and his 11th overall with the club. He served 17 years as the Atlanta Falcons' head athletic trainer (1994-2009) before joining the Ravens in 2011. Previously, he had worked with former Ravens training boss Bill Tessendorf with the Browns from 1989-93. Medlin's current staff is comprised of Kevin Domboski, Michael Blankenship, Collin Francis, Chris Marroquin and Michael Thomas.

2011-21: (with Baltimore): 2018: Was named head certified athletic trainer following the retirement of Mark Smith... For several years prior, served as assistant trainer...Helped re-design the medical operations system, which improved efficiency and productivity...Provided treatment, prevention and rehabilitation to players as the top assistant to Smith. 2012: Helped the Ravens win Super Bowl XLVII.

1994-2009: (with Atlanta): Headed the athletic trainers' office while working as the main liaison with the team's doctors and coaching staff...Developed the Falcons' protocols for all activities related to the training room. **1998:** Helped the Falcons to a Super Bowl appearance.

1989-93: (with Cleveland): Medlin first worked with what would become the Ravens' franchise when he was a trainer with Mark Smith and Bill Tessendorf...Created a new system to maintain medical records. **1989:** Browns staff was selected as the NFL's Athletic Training Staff of the Year by PFATS.

1984-88: (with Memphis State): **1987-88:** Served his graduate school alma mater as the head football athletic trainer, revising the school's medical procedures while directing the department. **1984:** Began career as an assistant trainer for Memphis State.

1983: (Furman University): Served as a GA training assistant. **1983-88:** Was a camp intern for the Atlanta Falcons.

COLLEGE/PERSONAL: Earned his undergraduate degree in education from NC State in 1983...While working as an assistant trainer at Memphis State, completed his masters in physical education...Ron and his wife, Candace, are the parents of son, Stevenson, a freshman at Elon University, and daughter Mya, a freshman at Winters Mill (Westminster, MD) HS...Ron's brother Tony is the Chicago Bears' equipment manager.

MICHELLE ANDRES, who joined the Ravens in 2006, enters her 16th season with the team after being promoted to senior vice president of Ravens Media in 2015. She leads the franchise's digital media, productions and business intelligence departments.

Andres is responsible for digital fan engagement, including social media, mobile, web, online sales, email, photography and television programming. She also oversees fan-centric digital technology like VR, AR, AI, CTV/OTT and more.

Lastly, Andres leads business intelligence initiatives, including fan demographics, business analytics and CRM.

Prior to working for the Ravens, Andres spent nine seasons with the NBA's Orlando Magic – seven in public relations overseeing corporate communications and government

relations and two leading the franchise's newly-formed interactive marketing department.

Andres was a lecturer at Georgetown University's Sports Industry Management Graduate Program for four years (2013-16), teaching sports digital media and enhanced consumer engagement.

A native of Gainesville, FL, Andres earned her master's degree in political campaign management from the University of Florida and her bachelor's degree in political science from Furman University.



BRAD DOWNS, who is in his 20th season with the Ravens, was elevated to senior vice president of marketing in 2020. Downs leads the team's advertising, branding, game entertainment, fan development, promotions and partnership activation efforts.

Under Downs' guidance, the team's youth initiatives were revamped, led by the creation of RISE, a first-of-its-kind youth football platform to encourage participation in the sport and engage with youth through high school football players. The organization is widely recognized as a leader in fan engagement, due in large part to the continued success of its Purple fan club for women.

The Ravens' gameday experience has consistently ranked among the NFL's best, with 2019's overall game entertainment ranking landing at No. 2 in the league, according to the NFL's annual Voice of the Fan Survey. Downs oversees the Ravens' premier pre-game destination, RavensWalk, which

ranked No. 1 in the league for pre-game entertainment outside the stadium, as well as other categories that ranked in the Top 5, such as: fan rituals (4), entertainment during breaks (2), pre-game on-field entertainment (2) and halftime entertainment (4).

Prior to joining the Ravens, Downs was a regional marketing manager with Adelphia Business Solutions, where a key part of his role was leading the naming rights partnership of Adelphia Coliseum when it was the name of the Tennessee Titans' home stadium.

In 2016, Downs was named one of *Baltimore Business Journal's* "40 Under 40" honorees, and in 2017, he was inducted into the Sport Management Hall of Fame at his alma mater, Robert Morris University. Downs also serves on the board of the Ravens Foundation, Inc. and The Family Tree in Baltimore. He and his wife, Amy, have two sons, Zachary (7) and Carter (5).



BOB ELLER SENIOR VICE PRESIDENT OF OPERATIONS

COLLEGE: TOWSON BORN: 11/8/60, BALTIMORE, MD EXP. (NFL/RAVENS): 38/26



BOB ELLER is in his 35th season with the franchise and his 38th in the NFL. Eller directs the day-to-day operations of the team, including at the Under Armour Performance Center, summer training camp and minicamps, team travel and catering for the players, coaches and staff.

The Baltimore native has been with the franchise since 1987, serving in both the public relations and operations departments.

In 2017, Eller also guided logistical operations and travel for the Ravens' first-ever game in London. In 2004, he directed the team's move to its new Owings Mills training facility.

Eller oversaw the recent and extensive Under Armour Performance Center renovations, which were completed in July of 2018. The facility's Gold LEED initiative resulted in an award for Innovative Design, New Construction by the US Green Building Council.

Eller's career began as an intern for the Baltimore Colts in 1983, while a senior at Towson State University (business administration). A year later, the team's first in Indianapolis, he joined the club and was quickly promoted to director of public relations. Eller then moved to Cleveland in 1987 to become the Browns' assistant director of public relations. He was promoted to director of operations and information in 1991. Bob was then invited to join the team in the move to Baltimore in 1996, helping to facilitate many of the start-up functions for the new Ravens.

Eller has worked eight Super Bowls for the NFL, plus two for the Rayens during their 2000 and 2012 seasons. He served as the Browns' primary league office liaison when the NFL launched the player assistance and development programs.

Bob is also an active supporter of the St. Vincent's Center for abused children. He has a daughter, Erin, and a son, Joey, and he resides in the Baltimore neighborhood of Canton.



BRANDON ETHERIDGE SENIOR VICE PRESIDENT / GENERAL COUNSEL

COLLEGE: YALE / HARVARD LAW SCHOOL BORN: 6/5/85, BALTIMORE, MD EXP. (NFL/RAVENS): 8/6



BRANDON ETHERIDGE enters his sixth season as the Ravens' general counsel, following a 2021 promotion to senior vice president. He is responsible for oversight of all legal, compliance and risk management matters for the Ravens. Etheridge also leads the organization's government affairs efforts and plays a significant role in the Ravens' social justice reform work, helping strengthen governmental, law enforcement and community relations. He is a member of the Maryland and D.C. Bar Associations.

In 2019, Etheridge advised on legal matters during the threevear, \$120 million M&T Bank Stadium improvements project. also coordinating with the Department of Homeland Security to help the stadium secure SAFETY Act designation. In 2018, he was instrumental in the administration and initial distribution of funds for the Ravens' Social Justice Fund. Additionally, he has become heavily involved in the club's criminal justice and police reform advocacy efforts.

From 2014-16, Etheridge was part of the NFL Management Council, providing counsel to teams on matters like the Collective Bargaining Agreement, player contracts, discipline and healthcare. He also represented clubs in arbitration proceedings and advised on employment matters.

Prior to his time at the NFL, Etheridge worked from 2011-14 for the international law firm of Covington & Burling in Washington, D.C. He represented numerous clients in the sports industry, including the NFL.

Etheridge earned his Bachelor of Arts in Political Science from Yale University, where he was also a two-time letterman as an OLB/DE. He then attended Harvard Law School, where he earned a J.D. in 2011.

Born in Baltimore and raised in Maryland's Prince George's and Howard Counties, for much of his youth (grades 4-12), he attended the McDonogh School, which is located just a few miles from the Ravens' Owings Mills facility.

In 2014, Etheridge was named to Forbes' "30 Under 30" list as one of the "Sports World's Brightest Young Stars," and in 2018, he was honored as a member of the Baltimore Business Journal's "40 Under 40" class.

Etheridge serves on the Board of Trustees for the Baltimore Community Foundation and the McDonogh School, During the COVID-19 pandemic, he was selected by Maryland Attorney General Brian Frosh to serve on the Attorney General's COVID-19 Access to Justice Task Force.



JEFF GOERING, who joined the club in 1999, oversees the Ravens' finance, human resources and information technology departments. He also works with the team's insurance and risk management matters. In terms of financial operations, Goering leads the strategic planning, budgeting, financial reporting, tax and audit processes. He also serves as the primary financial liaison with the Maryland Stadium Authority, working with various stadium contractors and event promoters.

In overseeing the HR and I.T. departments, he focuses on matters such as staffing, employment policies/benefit plans, hardware/software applications and network security/infrastructure.

Prior to being named senior VP of finance in 2015, Goering served as the Ravens' VP of finance/chief financial officer (2008-14). He was elevated to senior director of finance in 2004 after spending five years as the organization's controller.

Previously, as a PricewaterhouseCoopers senior consultant in Dallas, Goering worked with many sports entities, preparing financial feasibility studies, market assessments and economic impact analyses for proposed new or expanded sports venues.

He received his master's of science in sports management from the University of Massachusetts in 1998. During that time, he also served as a consultant in the evaluation and preparation of Boston Red Sox salary arbitration cases.

Goering spent a year in the Philippines as a community development volunteer for the Presbyterian Church, USA, in 1995-96. He received a B.S. in business administration from Rockhurst (Kansas City, MO) University.

Jeff, who previously served on the board of the Ravens Foundation, earned his CPA certificate in 1992. He and his wife, Sheryl, have two daughters, Olivia (20) and Carly (18), and a son, Daniel (15).



BAKER KOPPELMAN has been with the Ravens since their 1996 inception. He oversees the team's PSL, season ticket and hospitality sales, ticket operations, ticket distribution, customer service, club level concierge service, upper level programming and retail sales, and he assists with attracting events to M&T Bank Stadium. In relation to his roles, Koppelman helped create an internal committee tasked with reviewing and improving overall fan experience.

Koppelman has worked in professional sports ticketing operations since 1987, selling Baltimore Orioles tickets at Memorial Stadium during the summer while earning his sports management and economics degrees at Guilford College (Greensboro, NC), where he graduated in 1990.

He worked his way to a full-time position with the Orioles in 1991, helping manage the stadium box office and contributing with the seating relocation from Memorial Stadium to Oriole Park at Camden Yards in 1992. He then spent a season with the San Diego Padres in 1995, before returning to his hometown to join the Ravens prior to their inaugural 1996 season.

Koppelman has helped M&T Bank Stadium and the Ravens host a Metallica concert (May 2017), Beyonce's World

Formation Tour (June 2016), Billy Joel and One Direction concerts (both July 2015), Jay-Z and Beyonce's On the Run Tour (July 2014), and The Legends of The Summer Tour, featuring Justin Timberlake and Jay-Z (August 2013). Baltimore also hosted a U2 concert in June 2011, Monster Jam in June of 2011-13, a Kenny Chesney concert in 2008, international soccer matches between Chelsea and AC Milan (2009), Manchester City and Inter Milan (2010), and Tottenham and Liverpool (2012), and the CONCACAF Gold Cup (2013 and 2015). M&T Bank Stadium has also hosted several premier college football games, including the annual Army-Navy showdown on four occasions (2000, 2007, 2014, 2016) and six NCAA Lacrosse Final Four tournaments (2003, 2004, 2007, 2010, 2011, 2014).

Koppelman is a graduate of St. Paul's School (Baltimore) and was inducted into its Athletic Hall of Fame in 2016 for his contributions as a team manager (football, wrestling and basketball) and a four-year member of the varsity baseball team. He is also a board member of the Baltimore chapter of the American Heart Association. Baker's wife, Reba, is the Ravens' senior director of finance.

ELIZABETH MEARMAN joined the Ravens in 2004 and was promoted to senior vice president in 2020. Originally hired as the organization's first-ever director of human resources, Mearman designed, developed and implemented many of the HR practices currently in use for the team.

For the past 17 years, she has been responsible for hiring, onboarding, benefits administration, performance management, compensation management, relations, organizational development and employee engagement and satisfaction. Additionally, in 2020, she was asked to lead the team's internal DEIB efforts.

Mearman also serves on the Board of the Ravens Foundation. and since 2014, has been the lead contact with the Ravens' charitable partner, The One Love Foundation. She also serves on the Regional Advisory Board in Baltimore for One Love.

Additionally, Mearman partnered with several other NFL

teams to implement the first-of-their-kind NFL human resources meetings. The event has become an annual gathering where HR leaders from nearly every team meet to discuss HR strategy, develop best practices and tackle issues that are unique to professional sports.

In 2019, Mearman and her team created/hosted the first-ever HBCU Career Combine, and in 2021, they took the Combine virtual when eight NFL teams participated to provide students from HBCU's a look into the world of working in sports.

Prior to the joining the Ravens, Mearman worked five years as an HR manager for the Allegis Group, a private staffing firm in Baltimore, MD. She holds her bachelor's degree in psychology from UMBC and her PHR.

Mearman lives in Millersville with her husband, Joe, their three-year-old daughter, Taylor, newborn son, Joseph, and their three rescue dogs, Sammi, Charlie and Frankie.



KEVIN ROCHLITZ joined the Ravens in 2003 and was named senior vice president/chief sales officer in 2019. He leads the Ravens' corporate sales department, which includes national and regional partnerships, broadcasting contracts – including day-to-day operations with WBAL-TV, WBAL Radio and 98Rock - and M&T Bank Stadium suite sales.

Among the contracts completed by Rochlitz are partnerships with MedStar Health, Safeway, Visa, Coca-Cola, MillerCoors, Anheuser-Busch, Verizon, Southwest Airlines, Maryland Lottery and McCormick. At M&T Bank Stadium, he created and sold the Talon Pub, as well as the club level bars. He also led the recent negotiations with sports gaming partners Caesars/Horseshoe Casino, BetMGM and Draft Kings.

In 2015, Rochlitz led the sale of the Constellation Energy Suite Level at M&T Bank Stadium, while in 2014, he guided a sales team that completed a 10-year, \$60 million partnership extension with M&T Bank, including the continuation of naming rights to M&T Bank Stadium and several communityfocused programs. In 2012, Rochlitz coordinated a partnership with Under Armour, which led to the team's training facility being named the Under Armour Performance Center.

Rochlitz also spent five years as senior VP of sales for Mandalay Sports and Entertainment/Mandalay Pictures.

owners of the Dayton Dragons and Frisco Rough Riders. He coordinated the new stadium construction and sold naming rights for each venue (Fifth Third Field in Dayton, Ohio, and Dr Pepper Ballpark in Frisco, Texas). From 1996-97, he was one of the youngest assistant athletic directors in NCAA Division I-A for the University of Miami.

Rochlitz serves on the Syracuse University Sports Management Advisory Board and on the Maryland SPCA Advisory Board. He is also a member of the Signal 13 Foundation with the Baltimore City Police Department.

Named a Baltimore Smart CEO Executive of the Year in 2016. Rochlitz was also chosen to participate in the Leadership Baltimore County program from 2015-16. In 2011, he was selected by the U.S. Department of Defense and Secretary Robert Gates to join the Joint Civilian Orientation Conference to better understand and promote the U.S. military.

Rochlitz earned a degree in marketing from the University of Wyoming, where he sits on the Business Advisory Board. In May of 2021, he was named the Distinguished Alum for the university's College of Business. Rochlitz and his wife, Melissa, have a daughter, Riley (18), who is in her freshman year at Wyoming.



ROY SOMMERHOF joined the Ravens during their inaugural season in 1996. He manages all aspects of M&T Bank Stadium, including gameday parking and transportation, security, guest services, custodial services, catering, medical services and stadium maintenance.

Since the stadium's 1998 opening, Sommerhof has spearheaded efforts to make it one of the NFL's best by supervising significant upgrades that enhance the fan experience. More recently, in 2017, the Ravens began a three-year, approximately \$120 million self-funded project that includes new 4K ultra-high definition video displays, escalators/elevators to the upper deck, a new sound system, upgraded kitchen facilities and club level enhancements.

With his leadership, M&T Bank Stadium received a LEED Gold Certification (Nov. 2013), becoming the first North American outdoor stadium of any kind to achieve this distinction. Additionally, in the spring of 2020, M&T Bank Stadium was recognized by the United States Department of Homeland Security (DHS) with a SAFETY Act Designation, acknowledging excellence in gameday security practices.

Prior to joining the Ravens, Sommerhof spent 16 years working in ticket sales and stadium operations for the Orioles. He played a key role in the planning, development and execution of the 1992 opening of Oriole Park at Camden Yards.

During his career, he has been involved with numerous special events, including hosting both Pope John Paul II at Oriole Park (1995) and the Queen of England at Memorial Stadium (1991), and the MLB All-Star Game at Oriole Park at Camden Yards (1993).

He is also the former chairman of the Gridiron Stadium Network, a consortium of 12 NFL facilities that creates awareness and promotes the assets of its members. The GSN works to optimize opportunities to expand the use of the state-of-the-art facilities for new sports, entertainment, public and private events.

Sommerhof, who was recognized by the Stadium Business Summit as a finalist for 2015 Executive of the Year honor, has a degree in sports administration from St. Thomas. He and his wife, Lina, have two sons, Drew and Cole.



CHAD STEELE, who is in his 20th season with the Ravens. oversees the public and community relations departments. Steele is the organization's primary contact and spokesman for the team's communications efforts, and he directs strategic efforts promoting brand communication endeavors in coordination with football and business operations.

Steele and the Ravens' public relations department are three-time recipients of the Pete Rozelle Award (2010, 2012) and 2016), a prestigious annual honor that is voted on by the 300-member Pro Football Writers of America and given to the NFL public relations staff that consistently strives for excellence in its dealings and relationships with the media.

Steele has been invited to assist the NFL's public relations operations at six Super Bowls and currently serves as chairperson of the NFL's Football Publicity Committee. He was the first person ever chosen by the league office as a conference PR director for two-consecutive Pro Bowls in Honolulu, HI.

Originally a 1998 season-long intern with the Ravens, he rejoined the team in 2002 following three seasons with the San Francisco 49ers' media relations department. Steele also worked two training camp internships with the Carolina Panthers (1996-97).

Steele, who was selected to attend Stanford University's Executive Education Program for NFL Managers in 2005, was also asked by the NFL league office, along with veteran NFL players and team player development directors, to lead discussions on media professionalism with the 2007 NFL draft class. In May 2016, he was chosen by the University of Maryland to be the keynote speaker at their Communications School graduation.

Steele serves on the boards of the Irvine Nature Center, Sutton Scholars, Sacred Heart School Advancement Fund and the Stevenson University Brown School of Business and Leadership.

A 1997 graduate of Winthrop University (business administration), Steele led the Eagles basketball team as cocaptain. Chad and his wife, Wendy, have a daughter, Dylan (11), and a son, Colton (7).

FRONT OFFICE EXECUTIVES



THERESA ABATO
VICE PRESIDENT OF SUITE SALES & SERVICE

COLLEGE: COLLEGE OF NOTRE DAME BORN: 2/26, BALTIMORE, MD

EXP. (NFL/RAVENS): 24/24

For 24 NFL seasons, Theresa Abato has been responsible for all aspects of the Ravens' private suite business, including sales, client relations and operations for both Ravens games and third-party events. She manages suite inventory/ticketing, sets revenue/expense budgets and oversees the contracts and fulfillment for 133 suites. Abato, along with her suite managers Hayward Caswell and Jillian Magnotta, is committed to reinforcing the first-class standards of the Ravens. Since M&T Bank Stadium's 1998 opening, Theresa has been charged with creating and executing the valuable amenities and experiences suite owners receive. She has been instrumental in growing the suite business from 95 season-owned in 1998 to 133 full-season current suite relationships.



AARON CLINE
VICE PRESIDENT OF CORPORATE SALES & SUITES

COLLEGE: RANDOLPH-MACON BORN: 8/1/74, CONCORD, NH

EXP. [NFL/RAVENS]: 11/11

Aaron Cline enters his 11th season with the Ravens, leading the corporate sales team in securing national and local partnerships. Cline and his team are responsible for acquiring partners on signage at M&T Bank Stadium, suite sales, Ravens digital assets, TV & Radio, events and activations. He has captured new business sales and managed many of the Ravens' key partnerships, including: Ford, Frito-Lay, Maryland Lottery, MedStar Health, MolsonCoors, Wawa and others. Prior to joining the Ravens, Cline began his career working in financial services at Legg Mason in Baltimore, followed by a stint with Deutsche Bank Alex. Brown. In 2002, he transitioned into sales at WZBA-FM, and ultimately, into corporate sales with the Baltimore Orioles. He began his Ravens career in 2011 following a year at the Mid-Atlantic Sports Network. Cline recently completed a six-year Board of Directors term for Special Olympics Maryland. The Towson, MD, native attended the Boys' Latin School of Maryland. He and his wife, Dana, reside in Timonium, MD, with their three daughters, Kaylee (10), Natalie (8) and Jamie (1).



JIM COLLER
VICE PRESIDENT OF FINANCE

COLLEGE: PENN STATE BORN: 11/30/71, PHILADELPHIA, PA

EXP. (NFL/RAVENS): 23/23

Jim Coller joined the Ravens in 1999. During his time with the organization, he has served a variety of roles for the finance department, with responsibilities that have included overseeing day-to-day accounting functions of the team, assisting in the systematization of key financial activities, coordinating third-party audits and serving as a liaison with various team partners. Jim is a proud alumnus of Penn State University, where he graduated with a bachelor's degree in accounting. Prior to joining the Ravens, the Philadelphia native worked for KPMG LLP for five-and-a-half years serving as an auditor. When he is not balancing the books, Jim enjoys spending time with his family, coaching youth baseball and soccer, and volunteering as treasurer on the PTO board of the local elementary school. He and his wife, Hope, reside in Hanover, PA, with their two boys, Alex (11) and Evan (7).

FRONT OFFICE EXECUTIVES



HEATHER DARNEYVICE PRESIDENT OF COMMUNITY RELATIONS / EXECUTIVE DIRECTOR, RAVENS FOUNDATION

COLLEGE: TOWSON BORN: 5/19, BALTIMORE, MD

A Towson University graduate and Baltimore native, Darney enters her 11th season with the Ravens. After working for the Baltimore Orioles for four years in special event management, she joined the Ravens in 2011 to provide oversight of the team's philanthropic initiatives. In her role as vice president of community relations, Darney is responsible for developing, implementing and administering the team's overall strategic charitable outreach efforts. This includes orchestrating over 300 player appearances annually that include hospital and school visits, food, toy and book drives, and fitness, education and literacy events. Additionally, Darney continues to serve as the executive director of the Ravens Foundation, Inc., where she manages and directs all fundraising, grant programs and initiatives executed by the team's charitable arm. Through this dual role, Darney annually manages the distribution of millions of dollars in combined contributions to over 2,000 nonprofit organizations throughout the Baltimore area. In 2019, Darney was named one of *Baltimore Business Journal's* "40 Under 40" honorees. Heather and her husband, Ed, have two daughters, Ava (7) and Julia (4).

EXP. [NFL/RAVENS]: 11/11



PATRICK GLEASON
VICE PRESIDENT OF PUBLIC RELATIONS

COLLEGE: COLORADO BORN: 7/21/82, DENVER, CO EXP. [NFL/RAVENS]: 17/17

Gleason enters his 17th season with the Ravens, serving as the primary point of contact for player and assistant coach interview requests. He is responsible for the development and execution of all football publicity efforts, also working closely with the organization's digital media, broadcasting and marketing departments. Additionally, Gleason plays a significant role in organizational messaging and communication to Ravens stakeholders. He is part of a Ravens' staff that has earned three (2010, 2012 & 2016) Pete Rozelle Awards, an honor given by the Professional Football Writers of America to the NFL PR team that strives for excellence in its relationships with the media. Gleason has also been invited by the NFL to help direct PR efforts for five Pro Bowls. He originally joined the franchise as an intern in 2005 after graduating from the University of Colorado, where he spent four years working in the sports information office. Gleason currently sits on the board of the Ravens Foundation, Inc. He and his wife, Erin, have a son, Jackson (3).



KATE KASABULA
VICE PRESIDENT OF CLIENT SERVICES

COLLEGE: DUKE BORN: 3/12, BALTIMORE, MD EXP. (NFL/RAVENS): 19/19

Kate (Kaiser) Kasabula enters her 19th season with the Ravens. She oversees a team that ensures the execution and fulfillment of all corporate partnerships, totaling over 150 contracts. Kate and her team serve as liaisons between partners and internal departments to fulfill assets such as media, hospitality, signage and promotions. During her time with the Ravens, Kasabula has served in various roles within the corporate sales department, both in sales service and as an account executive, and she was a staff member during the Ravens 2012 Super Bowl season. Prior to the Ravens, she attended Duke University, where she played on the women's lacrosse team. At Duke, Kasabula was a four-time All-American, a Tewaaraton Trophy finalist, given annually to the most outstanding college lacrosse player, and an ACC 50th Anniversary Team selection. Additionally, she earned a silver medal with the United States Women's World Cup Lacrosse Team in 2005. Prior to her collegiate endeavors, Kate attended Notre Dame Prep in Towson, MD, and was inducted into its Athletic Hall of Fame in 2010. She was also honored by the US Lacrosse Baltimore Chapter and was inducted into its Hall of Fame in 2014. Kate and her husband, Brian, have two children, Connor (8) and Caroline (6).

FRONT OFFICE EXECUTIVES



ASHEESH KINRA
VICE PRESIDENT OF INFORMATION TECHNOLOGY

EDUCATION: CTREC BORN: 10/16/78, BANGALORE, INDIA

EXP. [NFL/RAVENS]: 16/1

Asheesh Kinra enters his first season with the Ravens after joining the team in June 2021. Prior to moving to Baltimore, he served for the last 12 years as the vice president of information technology for the Washington Football Team. In that role, he worked with both the WFT's business and football departments helping to ensure their IT systems were efficient and productive. He also led the rebrand process to acquire the domain and update all technology to the new brand name. Kinra also managed IT for team owner Daniel Snyder's ancillary businesses. In addition to his time with the WFT, he has worked in law firms, software security companies, an IT consultant company assisting biotechnology, real estate and financial firms. Asheesh currently lives in downtown Baltimore.



JAY O'BRIEN
VICE PRESIDENT OF BROADCASTING & GAMEDAY PRODUCTIONS

COLLEGE: LOYOLA (BALTIMORE) BORN: 2/11/83, HELMETTA, NJ

EXP. (NFL/RAVENS): 18/18

Jay O'Brien leads Ravens Productions, an award-winning team responsible for all brand video, including social and digital video content, in-stadium game presentation, television shows and preseason game broadcasts. He also serves as executive producer of the Ravens' gameday production, which was recognized by the NFL's 2019 Voice of the Fan survey as the league's top video board content and No. 2 in game entertainment. O'Brien was the Ravens' lead to debut the team's Mixed Reality Raven in partnership with The Famous Group in 2019 and received the 2020 Sports Business Award for Best in Sports Technology. He also played lead roles in the Ravens' pioneering partnerships with Skycam and Intel True View to enhance the team's fan experience. More recently, O'Brien and Ravens Productions received the team's first-ever national Sports Emmys Award for Outstanding Long Feature for their NFL Network co-production of "The Gift of Gaba." O'Brien has earned 20 regional Emmy Awards, and in 2017, the Baltimore Business Journal named him to its "40 Under 40" list. He serves on the board of the Ravens Foundation, earned an undergraduate degree in journalism from Loyola College and a master's in business administration from Towson and the University of Baltimore. Jay and his wife, Alex, have a daughter, Siena (6), and a son, Shea (4).



DARREN SANDERSVICE PRESIDENT OF SECURITY

BORN: 5/10/66, BALTIMORE, MD

EXP. (NFL/RAVENS): 18/18

Darren Sanders oversees all security-related matters for the organization, including ownership, players, coaches and staff. He is responsible for security measures taken at the team hotels, serves as a personal security escort, directs security at the team's training facility and provides personal safety/security outside of work-related functions. Sanders also provides education on the NFL's personal conduct policy, as well as training and best practices related to state, traffic and weapons laws. Prior to joining the Ravens, Sanders spent 17 years with the Baltimore Police Department, including 11 as a Detective in Criminal Investigation Division, Drug Enforcement Section. In that role, he was selected to serve on the DEA task force, where he received numerous honors for his work in drug enforcement. Sanders also spent time with the BPD's Homicide Division and on uniform patrol. Darren is active in the Baltimore community, where he serves on the Executive Board of the National Academy Foundation, acts as a mentor in Baltimore City's "Year Up" program and is a member at Messiah Community Church.



KEVIN BYRNE SENIOR ADVISOR, PUBLIC RELATIONS

COLLEGE: MARQUETTE

BORN: 8/20/49, CLEVELAND, OH

EXP. [NFL/RAVENS]: 43/26

After 41 seasons working for the Ravens franchise, Kevin Byrne officially retired in May 2020. However, he remains on staff as a consultant to the team through the 2021 season. He is an original Raven, moving with then-owner Art Modell from Cleveland in January of 1996. Byrne, who is one of the most highly-respected public relations officials in sports, was a vice president with the Browns from 1981-95 prior to the team's move to Baltimore. Led by Byrne, the Ravens' PR staff earned three (2010, 2012) & 2016) Pete Rozelle Awards, voted by the Pro Football Writers of America (PFWA). The award is given to the NFL PR team that consistently strives for excellence in its service for and relationships with the media. Following the 2019 season, Byrne was nominated for the PFWA's Jack Horrigan Award – given to a league or club official for his or her qualities and professional style in helping the pro football writers do their job. Over the course of his career, Byrne has also provided media relations assistance at 25 Super Bowls and two Pro Bowls at the NFL's request. In 2012, Byrne accepted the Lifetime Achievement Award from Marquette's Department of Intercollegiate Athletics at the university's annual alumni awards ceremony. Byrne, who was on the committee to select Super Bowl-winning head coaches Brian Billick and John Harbaugh, attended St. Edward (Lakewood, OH) HS and was named the St. Edward Alumnus of the Year (2000). He and his wife, Sally, are the parents of Shannon, Sean, Tim and Conor, and the grandparents of Tim's son, Wyatt (11).

RAVENS STAFF HEADSHOTS



T.J. A'BECKET
Ticket Operations &
Distribution Sr. Manager



ANNELIESE AKINS Graphic Designer



BRENT AIREY Motion Graphics Designer



RODNEY ALLEN Security Manager



TRICIA AOKI Client Services Manager



JEFF ATKINSON Cinematographer



TREY BENNETT Sr. Manager, Corporate Sales



DR. TRICIA BENT-GOODLEY
Team Clinician



MARK BIENVENU Sr. Director of Football Video Operations



JILLIAN BLACK Sr. Payroll Manager



MICHAEL BLANKENSHIP
Assistant Certified
Athletic Trainer/
Physical Therapist



ADAM BLENCKSTONE
Ticket Sales
Representative



JERRY BOLLING Team Services Manager



KATIE BOLLINGER Manager, Marketing & Fan Development



KEVIN BOYLE Systems Administrator



MATT BREVET
Director of
Production



DENNY BROTHERS
Team Services
Assistant



CLIFTON BROWN Staff Writer



JORDAN BROWN Equipment Coordinator



AVON BRYANT Assistant Manager of Team Services



RYAN BURNS Manager, Corporate Sales & Suites



CASSIE CALVERT Social Media Manager



DAVID CAMAK **Team Services** Assistant



HAYWARD CASWELL Manager, Suite Services & Operations



MATT CAVRAK Groundskeeper



TYLER CHERIGO Sales Coordinator



BOBBY CHESNEY Team Services Assistant



JASMINE CHIAZOR **Human Resources** Coordinator



DANA CLINE Sr. Payables Manager



JOHN CLINE **Director of Event** Operations



ANDREW COHEN Sr. Business Analyst



EVAN COHEN Sr. Manager, Stadium Operations



DAN CONDON **Director of Sales**



EDDIE COUGHLAN Director of Photography



PHIL CUNNINGHAM Sr. Producer/ Editor



JACK DANA Manager, Production & Media Assets



DENARD DAVIS Team Services Assistant



VERNON DENNIS Public Relations Coordinator



ERIN DISNEY Digital Media Manager



LISA DIXON Sr. Dir. of Special Events/Special Asst. to the Owner & President



LOUIS DIXON Team Services Assistant



KEVIN DOMBOSKI Assistant Certified Athletic Trainer



GARRETT DOWNING Social Media Director/ **Digital Host**



DEANDRA DUGGANS Director, Advertising & Branding



JOHN EISENBERG Columnist



JOAN FENNEKOHL Sr. Director of **Team Travel**

83



COLLIN FERGUSON Football Video Operations Sr. Manager



KIM FERGUSON Director, Activation & Fan Development



BRYAN FILKINS Head Groundskeeper -**UAPC**



FRANK FORNOFF Security Manager



COLLIN FRANCIS Assistant Certified Athletic Trainer



DENNIS FRYER Ticket Sales & **Hospitality Director**



JAMES FULTON Team Services Assistant



TINA GALDIERI Cheer Coordinator



MICHELE GEIMAN Seamstress



DAVID GHOSTLAW **Team Operations** Manager



JEROME GILMORE Team Services Assistant



LUCAS GRABBE Ticket Sales Representative



SHELBY GRANATH Producer/ Editor



QUAN GRIFFIN Team Services Assistant



STEVE GROFF **Director of Broadcast Technical Operations**



MEGAN GRONDZKI Retail Sr. Manager



COLLEEN HELAK Guest Experience Sr. Manager



DAVE HERINGER Social Media Graphic Designer



PHIL HOFFMANN Team Photographer



PATTI HOLTERY Sr. Payroll Specialist



CINDY HORSEMAN Sr. Manager, Media & Client Services



JAMES HOWARD Team Services Assistant



SHAWN HUBBARD Team Photographer



ERIC HUBBS Ticket Sales & **Hospitality Services** Manager



LAURA HUMPHREYS Sr. Manager, Marketing & Activation



CHRIS INOUYE Sr. Director of Retail



PETER JACOBSEN **Customer Service** & ADA Seating Coordinator



JUSTIN JAMES Team Services Assistant



MARCUS JENKINS Ticket Sales Representative



JORDYN JOHNSON Marketing Program & Events Manager



RAVEN JONES Customer Service & Ticket Programs Coordinator



BRITTANY JORGE Motion Graphics Designer



JOSH KATZ **Business Analyst**



SEAN KAUFFMAN Head Groundskeeper -M&T Bank Stadium



CIARA KAVANAGH Ticket Services Manager



MATT KEMPEL Client Services Manager



MATT KLUG Facilities Maintenance Manager



JAROD KNOPP Assistant Groundskeeper



REBA KOPPELMAN Sr. Director of Finance



BETSY LAMB Customer Service Assistant



DAVE LANG Director of Digital Strategy & Innovation



KELLY LEKAS Receptionist



KEN LISSE Senior Designer



MATT LITTLE Sr. Manager, Marketing & Football Outreach



JILLIAN MAGNOTTA Suites & Services Manager



ILSA MARDEN Director, Events & Game Entertainment



JESSICA MARKISON Sr. Director of Compliance & Risk Management



CHRIS MARROQUIN Asst. Athletic Trainer/ **Physical Therapist**



KEITH MATHEWS Sr. Director of Facilities Maintenance



ADAM MAZALEWSKI **Ticket Operations** Director



LIZ McCROSKEY **Accounting Manager**



MARLON McLEAN Assistant Facilities Manager



MICHAEL MEKOLON Team Services Assistant



DREW MEYER Community Relations Coordinator



RYAN MINK **Editorial Director**



NICK MODISETT Cinematographer



KIM NIGGEL Medical Services Assistant



TORY NYMICK Marketing Communications Coordinator



JEREMY PARKS Sr. Database Architect



ELLI PELTONEN Customer Service & **Upper Level Coordinator**



P.J. PETEL Assistant Head Groundskeeper/ **Equipment Assistant**



NICK PREVAS Graphic Design Manager



JOEY PULONE Team Photographer



WILL RANNEY Groundskeeper/ Equipment Assistant



BUD REINECKE Director of Team Services



MARISOL RENNER Director of **Publications**



KATHY RESNIK Seamstress



KORI RICHARDSON Team Services Assistant



SCOTT ROTIER Assistant Equipment Manager



ADAM RUDEL Manager, Marketing & Football Outreach



DAVID SAUNDERS Data Developer



NATALIE SHAFFER Seamstress



KENDRA SHAPANUS Seamstress



RON SHAPIRO Special Advisor to the Owner



MOE SHOOTS Guest Experience Manager



EBONY SHORT Sewing Manager




GWEN SIECK Ticket Sales Representative



CRAIG SINGLETERRY Director of Security



MOLLY SJURSON Sr. Client Services Manager



BRANDEN SMITH Team Services Assistant



CHANEL SMITH Digital Strategy & **Innovation Coordinator**



MIKE SOTKA Security Manager



JASON STEVENS Team Services Assistant



BILLY STEWART Groundskeeper



KRISTIN STORTINI Deputy General Counsel



JOHN SWANN Team Services Assistant



JUSTIN SYHARATH Groundskeeper



KELLY TALLANT Community Relations Sr. Manager



RICH TAMAYO Director of Guest Experience



JULIE TAMBUSSI Director of Human Resources



ANNETTE TENNANT Seamstress



FRANK THOMAS **Team Services** Assistant



MIKE THOMAS
Asst. Athletic Trainer/
Physical Therapist



ROB TUNE
Marketing Program
& Events Manager



JEREMY TUNSTALL Equipment Coordinator



TOM VALENTE
Director of
Public Relations



BRIANA VAUGHN Community Relations Manager



CHRIS WACK Sr. Corporate Sales Manager



JOBIE WALDT
Director of Stadium
Operations



ADAM WEBSTER
Team Services
Assistant



VALARIE WIDEMAN Player Services Manager



KEVIN WILKINS Football Video Operations Coordinator



BRANDON WILLIAMS
Mascot Program
Manager



CODY WILLIAMS
Director of Business
Intelligence & Digital
Sponsorship



TOM WOOD Senior Equipment Manager



EVAN WOODARD
Information Technology
Security Manager



JAWAN YANCEY
Team Services
Assistant



JOHN ZIEMANN Marching Band President

2021 RAVENS STAFF NOT PICTURED:

Nick Berry / Client Services Coordinator Travis Hawkins / Player Personnel Assistant James Oncea / Football Systems Developer Andrew Rogan / Player Personnel Assistant Christian Smith / Sr. Network Administrator Gina Sorce / Manager, Media Sponsorship

ALWAYS MORE.

NEUER LESS.



UNDER ARMOUR PERFORMANCE CENTER





The Ravens moved into their Owings Mills, MD, training facility in mid-October of 2004. The building, which was named the Under Armour Performance Center in June of 2012, features a brick and stone exterior. The fieldhouse is 83,962 square feet and includes a strength-training area and a full-size indoor practice field. The facility's outdoor practice fields and fieldhouse sit on 32 acres. Almost all of the project's physical



construction was provided by Baltimore-area companies and workers.

When the 2016 season concluded, the Ravens launched a \$45 million project to upgrade and expand the Under Armour Performance Center. The massive construction undertaking was fully completed in the summer of 2018.

Over an 18-month project, the Ravens demolished the facility's original one-story north wing, which housed much of the organization's business operations. A new two-story wing was constructed, increasing the area from 9,095 square feet to 23,000 square feet. That expansion created more space for the business side while also providing additional room to enhance the football team's facilities, including the players' locker room, team auditorium, position meeting rooms, scouting/ coaching offices and cafeteria.

The Ravens have held training camp at their facility since 2011, and part of the recent renovation project included purchasing more land that surrounds the UAPC. The added space is used for parking and allows the organization to safely host nearly 2,000 fans per day during training camp. In all, there are 775 parking spaces at the facility (525 paved and 250 grass spots).



The Under Armour Performance Center's new north wing (middle right) achieved the prestigious LEED Gold level certification, further recognizing the Ravens' commitment/ dedication to sustainability and environmental stewardship.



 $The\ Under\ Armour\ Performance\ Center's\ total\ building\ measures\ 232,864\ sq.\ feet.$



The Under Armour Performance Center's practice fields and new north wing.



In the spring of 2018, the Ravens renovated player meeting rooms and the team's locker room (new version shown above) as part of the facility's recent overall expansion.

UNDER ARMOUR PERFORMANCE CENTER

The facility includes an updated full-service kitchen/cafeteria, player support functions, basketball and racquetball courts, TV/radio studios, plus state-of-the-art requirements for NFL training. Also included at the facility are executive offices, meeting rooms, three outdoor fields and media areas that offer high-speed Internet capability.



"Everything a team needs to help prepare it to win is available to us. Steve [Bisciotti] delivered a first-class, state-of-the-art training facility and office complex." - Ravens Executive Vice President Ozzie Newsome



The Ravens' have a world-class weight room and conditioning and recovery center, providing players everything they need to train at peak performance.



The Ravens have three Bermuda grass fields on the grounds of their training complex at the Under Armour Performance Center in Owings Mills.



The Under Armour Performance Center houses a state-of-the-art production studio the team utilizes for in-house digital and TV broadcasting purposes.



The Ravens' indoor facility has a full, 100-yard field made of Shaw Sports Turf that the team uses for offseason training purposes or when the weather becomes inclement.

MEDICAL TEAM



DR. ANDREW TUCKER Chief Medical Officer Head Team Physician (Bio on p. 72.)



DR. LEIGH ANN CURL Head Orthopedic Surgeon MedStar Health



DR. SEAN CURTIN Associate Team Physician MedStar Health



DR. FRANK DAWSON Associate Team Physician MedStar Health



DR. JAMES DREESE Associate Team Physician MedStar Health



DR. RICHARD LEVINE Associate Team Physician MedStar Health



DR. ALAN SOKOLOFF **Team Chiropractor**



DR. DAVID BALLENGER **Team Chiropractor**



DR. PAUL PETTAY Manual Therapy Specialist











Leveling the Playing Field on Ravens Walk



Chuck Clark Participates in PLAY 60 Assembly

The Ravens Foundation, Inc. is committed to improving, encouraging and enabling the healthy development of youth in Maryland. The foundation focuses on programs that help youth and their families with various needs, including housing, hunger, education, athletics and mentoring.

Charitable Partners – The Ravens Foundation recognizes and gives financial and volunteer support to several Baltimore-area charitable partners, including Athletes Serving Athletes, Leveling the Playing Field, Next One Up, and Reading Partners.

Ravens Youth Football Grant – Alongside Under Armour, the Ravens Foundation provides grants for new football equipment and apparel for football teams in Maryland. Packages include jerseys, cleats, field equipment or heat and hydration support for all teams within the program. Since its launch ten years ago, the grant has awarded apparel to over 4,000 area children.

Ravens PLAY 60 Grant – Now in its 15th year, the Ravens' PLAY 60 Grant has supported over 250 programs and more than 29,000 youth with over \$1.4 million in funding to encourage physical fitness and nutrition education among youth.

Ravens Scholars – For 13-consecutive years, the Ravens have recognized at least five outstanding high school seniors by awarding a \$5,000 renewable scholarship (\$20,000 over four years) to support each scholar's respective college education. Since 2010, the team has committed over \$1.1 million in scholarship funding.

COMMUNITY IMPACT

The Ravens continued to support a number of local causes and organizations through financial and in-kind donations in 2020. Please note, some of the numbers below reflect multi-year commitments.

\$9.3 MILLION IN DONATIONS by the Ravens and The Stephen and Renee Bisciotti Foundation for COVID-19 and Social Justice Support

\$3.4 MILLION COMMITTED by the Ravens in support of domestic violence and sexual assault awareness

1.5 MILLION+ MEALS DONATED by players and coaches

\$1.4 MILLION DONATED to local nonprofits through the PLAY 60 Grant (since 2007)

\$685,000+ RAISED for the Maryland Food Bank through the annual Food and Funds Drive

\$530,000+ BOOKS DISTRIBUTED to children through the Ravens' Book Mobile program

75,000 POUNDS of food have been distributed through the Ravens, Care First and Maryland Food Bank Fresh Food Mobile (since 2019)

500 COATS DONATED along with cold-weather items to men at the Helping Up Mission Shelter

ALL COMMUNITY TEAM



The mission of the All Community Team (ACT) is to increase corporate and community awareness of the Ravens Foundation, player foundations and associated local charitable organizations. Through a wide variety of activities and events, the ACT makes a positive

impact in the Maryland area while strengthening ties between the Ravens, their partners and the community. Title sponsor M&T Bank joins additional Baltimore corporations, as the ACT provides financial and volunteer support to many of the Ravens' community service projects.







For its 2020 signature project, the Ravens Foundation partnered with KABOOM! to help build a new, child-designed playground for the students of Edgecombe Circle Elementary School in Baltimore City. This is the fifth time the Ravens have teamed up with KABOOM! – the nonprofit organization focused on ending playspace inequity – also building playgrounds at Douglass Homes (2018), German Park (2011), Good Samaritan Hospital Child Development Center (2009) and Collington Square School (2007).

Prior to construction, students from the school took part in a "virtual design day," where they creatively compiled ideas to execute their dream playground. With the help of the Ravens and KABOOM!, their vision was turned into a reality a few months later.

Although COVID-19 safety precautions prevented Ravens players and staff from participating in the traditional outing in 2020, the team will be able to have a more hands-on involvement for the 2021 project hosted again at Edgecombe Circle Elementary, in addition to Curtis Bay Elementary School.











MILITARY APPRECIATION

In association with the NFL's Salute to Service Campaign, the Ravens honor veterans and active duty members of the military all year in many ways, including hosting military members at training camp and practices, visiting veteran hospitals, hosting workouts for wounded warriors and paralyzed veterans, hosting deployment reunions at M&T Bank Stadium (right), and showing support through care packages, letters and daily communication. At each home game, the Ravens honor groups that include military representatives, first responders, veterans and/or wounded warriors through the CSX Seats for Service program. Additionally, the team honors active and veteran service members with the Cigna Hometown Hero Award during an in-game presentation.



COVID SUPPORT

The Baltimore Ravens have remained committed to supporting healthcare workers and nonprofits determined to help those in need during the COVID-19 pandemic. Since March of 2020, the Ravens donated over \$2.35 million, including substantial donations to the Maryland Food Bank, the Fund for Educational Excellence, the United Way of Central Maryland and the Baltimore Community Foundation. Additionally, the Ravens donated \$250,000 to the Baltimore Health Corps, which recruits, trains and employs more than 300 jobless residents to serve as contact tracers. In addition to financial support, the Ravens and M&T Bank Stadium hosted an emergency blood drive, and the stadium served as a COVID-19 mass vaccination site.



YOUTH FOOTBALL & CONCUSSION AWARENESS

Ravens RISE is the team's football outreach program that provides all youth and high school athletes opportunities to "Play Like A Raven." The program offers football clinics and 7-on-7 tournaments throughout the state, Ravens home game ticket donations, monetary donations to area football programs, opportunities to play at M&T Bank Stadium and recognitions including: High School Coach of the Week and Year as well as Team Mom of the Year. To date, there are over 500 youth football programs involved with Ravens RISE throughout the state of Maryland. Interested players, coaches and parents are encouraged to register at www.baltimoreravens.com/rise and become part of the Ravens RISE youth football movement.



PLAY 60

Each year, the Ravens continue their commitment to promoting healthy and active lifestyles among today's youth through the NFL PLAY 60 campaign. Although the Ravens were unable to host traditional school assemblies in 2020, the team delivered virtual programming through the PLAY 60 Champion, Recipe of the month and instructional fitness activities and insight. Through special partnerships with the American Dairy Association North East, Carroll County Project ACES (Active Children Excel in School) and Baltimore and Howard County Public School Systems, the team annually delivers the PLAY 60 message to more than 125,000 local youth across the Baltimore metro area.







BRLI

The Baltimore Ravens and T. Rowe Price have partnered once again to facilitate the High School Leadership Institute. In its third year, the program continued its mission to develop and empower high school students to become collaborative leaders and productive members of their communities. The institute works with ADDO, a leadership organization, to encourage students to learn valuable leadership lessons, introduce them to local industry leaders, expose them to leadership insights and equip them with tools needed to make an impactful difference in their communities. The 2020 programing included nearly 100 students from Baltimore County, Baltimore City and other select Baltimore-area high schools who participated in a detailed virtual leadership experience.



PURPLE

Purple is the official Baltimore Ravens club created just for women. The goal of Purple is to provide female Ravens fans a community entirely for themselves and a forum to stay involved with the team and each other through updates, special offers, events and more. Each year, members of Purple participate in the annual A Purple Evening. The capstone event, which traditionally draws over 5,000 female fans to M&T Bank Stadium, features on-field activities, Football 101 sessions, fan forums, autograph and photo stations with nearly 25 Ravens players, including **Tyus Bowser** (right), and exclusive stadium access. Members of Purple also annually have the opportunity to participate in various female-based events, such as the Purple Wine & Dine, Sip 'N Paint, Purple Poses & Pints and the Purple Away Game Trip.



SOCIAL JUSTICE EFFORTS

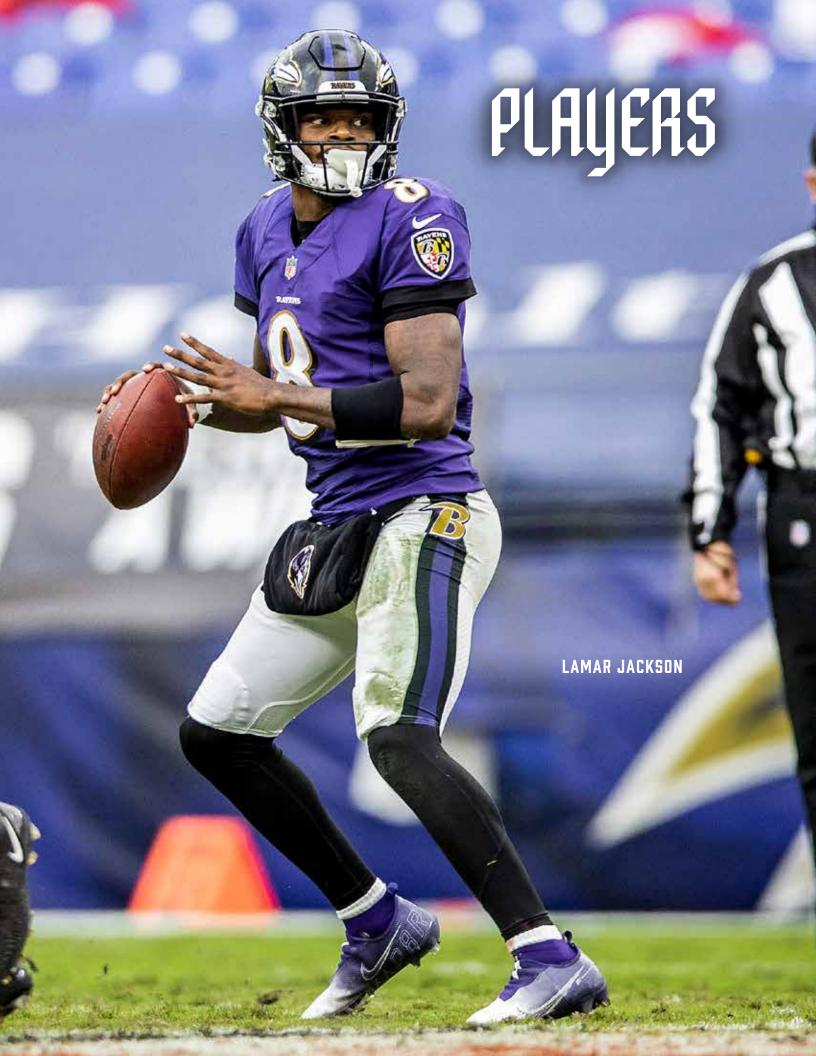
Since 2017, the Ravens have donated over \$3.2 million to local organizations promoting social justice while encouraging players to be at the forefront of change. In June of 2020, the Ravens and The Stephen and Renee Bisciotti Foundation donated \$1 million to support 28 Baltimore-area nonprofits who are committed to social justice reform. In addition to financial support, Ravens players and executives have facilitated discussions with several politicians including Maryland U.S Senator Ben Cardin and the late Congressman Elijah Cummings. In August of 2020, Ravens players and coaches teamed up to write an impassioned statement advocating for specific systematic changes which they ultimately signed the next day and delivered to then-U.S. Senate Majority Leader Mitch McConnell.



HOLIDAY HAPPENINGS

Each year, Ravens players and alumni provide thousands of families with support, including food and presents, during the holidays. While 2020 assistance was mainly virtual, Ravens players continued to find new and unique ways to spread holiday cheer across the city. The 2020 food and gift distributions featured the support of more than 12 players, including Anthony Averett, Bradley Bozeman (right), Calais Campbell, Marlon Humphrey, Anthony Levine Sr., Pernell McPhee, Marcus Peters, Jimmy Smith and Ronnie Stanley. In November, the Ravens hosted the 17th Annual Helping Up Mission Coat Giveaway. Although players and coaches were unable to attend in person, the Ravens still made sure they continued the long-standing tradition of donating coats, hats and gloves to homeless men at the treatment center.





— KEY TRANSACTIONS —

- Signed a Reserve/Future contract with Baltimore on 1/18/21
- Was activated from the practice squad (COVID replacement elevation) on 12/2/20 at Pit.
- Signed to Baltimore's practice squad on 9/6/20 after being waived at the end of training camp on 9/5/20
- Signed a Reserve/Future contract with the Baltimore Ravens on 1/12/20
- Signed to Baltimore's practice squad on 9/1/19 after being waived at the end of training camp on 8/31/19
- Originally signed with the Ravens as a rookie free agent on 5/6/19

— CAREER HIGHLIGHTS —

 Has logged one game in his career, seeing 8 defensive snaps and 8 special teams snaps at Pit. (12/2/20)

— PERSONAL —

- In 2018, played in the Alliance of American Football league...Also played in The Spring League, a developmental football league, in 2018...In 2017, suited up for the Salina Liberty of the Champions Indoor Football league
- Last name is pronounced: uh-DAY-oh-yay

2020: (BALTIMORE RAVENS – 1/0, 0/0)

• Made his NFL debut, seeing 8 defensive snaps and 8 special teams snaps at Pit. (12/2)

2019: (BALTIMORE RAVENS – 0/0, 0/0)

- Spent the entire season on Baltimore's practice squad
- Signed with the Ravens on 5/6 and joined the practice squad on 9/1

— COLLEGE —

- Used his fifth year of collegiate eligibility in 2015 to try out for the Southeast Missouri State football team, playing in four games, notching 2 tackles, 1 TFL and 1 QB hit
- Played college basketball for four years, beginning at Ball State, where he earned Mid-American Conference All-Freshman Team honors and appeared in 30 games (2011-12)...Then played basketball for John A. Logan College (IL) and Western Kentucky before Southeast Missouri State, where he averaged 5.2 points and 4.1 rebounds per game

- HIGH SCHOOL -

 Prepped at Marion (IL) HS, where he played football and baskethall



— ADEOYE'S COMMUNITY IMPACT —

- Attended the Ravens' 15th annual Holiday Helpers event at Target to shop for gifts with Baltimore youth in need (2019)
- Joined Ravens alumni and teammates during former player Jameel McClain's 53 Families Thanksgiving event to serve a warm meal to families in need (2019)
- Joined teammates in supporting former teammate Michael Pierce at his Turkey Distribution for residents of the Waverly neighborhood in Baltimore City during Thanksgiving (2019)
- Supported children of service members at Fort Meade by participating in the Ravens' Salute to Service Military Kids Clinic (2019)
- Alongside teammates, participated as a celebrity bowler in Anthony Levine Sr.'s Celebrity Bowling Night to benefit his 4every1
 Foundation (2019)
- Participated in a bike distribution for students from Wavery Elementary/Middle School and YMCA to kick off the 2019 Play 60 Challenge (2019)
- Participated in the organization-wide day of service, Caw to Action a celebration of the NFL's Huddle for 100 initiative (2019)
- Participated in Anthony Levine Sr.'s 10th Annual Home Run Derby & Softball Game with Ravens teammates (2019)
- Assisted with director of player engagement Jameel McClain's 53 Families Foundation Football & Fitness Clinic (2019)
- Participated in the Ravens' Signature Project with M&T Bank to renovate the facility and visit with children at the Webster Kendrick Boys & Girls Club in Baltimore (2019)
- Is a co-founder of the Honorable Young Men Club, a non-profit dedicated to helping young men reach their full potential, also serves as a mentor with the organization

51 AARON ADEOYE

			A	ARON	I Al	DEO	YE'S	NFL F	REGU	LAR S	EASO	N DE	FENS	IVE !	STAT	IST	ICS									
							T/	ACKLES	3			I	NTERC	EPTI	ONS		Fl	JMBL	ES			ST			MIS	C
DATE	TEAM	GP	GS	TK	S	Α	TFL	YDS	SK	YDS	QBH	NO	YDS	LG	TD	PD	FF	FR	YDS	TK	S	Α	FF	FR	S	Α
2019	Ravens	0	0	0	0	0	0	0	0.0	0.0	0	0	0	0	0	0	0	0	0	0	0	0	0	0	0	0
2020	Ravens	1	0	0	0	0	0	0	0.0	0.0	0	0	0	0	0	0	0	0	0	0	0	0	0	0	0	0
NFL TO	TALS	1	0	0	0	0	0	0	0.0	0.0	0	0	0	0	0	0	0	0	0	0	0	0	0	0	0	0

				AAR	ON	ΑD	EOYE	'S NF	L PO	STSE/	450N	DEFE	NSIVE	ST	ATIS	TICS										
							T	CKLES	3			II	NTERC	EPTI	ONS		FU	JMBL	ES			ST			MIS	С
DATE	TEAM	GP	GS	TK	S	Α	TFL	YDS	SK	YDS	QBH	NO	YDS	LG	TD	PD	FF	FR	YDS	TK	S	Α	FF	FR	S	Α
2019	Ravens	0	0	0	0	0	0	0	0.0	0.0	0	0	0	0	0	0	0	0	0	0	0	0	0	0	0	0
2020	Ravens	0	0	0	0	0	0	0	0.0	0.0	0	0	0	0	0	0	0	0	0	0	0	0	0	0	0	0
NFL TO	ΓALS	0	0	0	0	0	0	0	0.0	0.0	0	0	0	0	0	0	0	0	0	0	0	0	0	0	0	0

2020 GAME-BY-GAME REGULAR-SEASON STATISTICS (RAVENS)

						T/	ACKLE	S			IN	TERCEP'	TIONS		FUM	BLES			S	Γ			MIS	C		
DATE	OPPONENT	P/S	TK	S	Α	SK	YDS	TFL	YDS	QBH	NO	YDS LG	TD	PD	FF F	R YE	S :	ГК	S	۱ F	F	FR	S	Α	W/L	SCORE
09/13	Browns										Р	RACTICE	SQUAD)											W	38-6
09/20	at Texans										Р	RACTICE	SQUAD)											W	33-16
09/28	Chiefs										Р	RACTICE	SQUAD)											L	20-34
10/04	at Washington										Р	RACTICE	SQUAD)											W	31-17
10/11	Bengals										Р	RACTICE	SQUAD)											W	27-3
10/18	at Eagles										Р	RACTICE	SQUAD)											W	30-28
11/01	Steelers										Р	RACTICE	SQUAD)											L	24-28
11/08	at Colts										Р	RACTICE	SQUAD)											W	24-10
11/15	at Patriots										Р	RACTICE	SQUAD)											L	17-23
11/22	Titans										Р	RACTICE	SQUAD)											L	24-30+
12/02	at Steelers	Р	0	0	0	0.0	0.0	0	0	0	0	0 0	0	0	0	0	0	0	0 ()	0	0	0	0	L	14-19
12/08	Cowboys										Р	RACTICE	SQUAD)											W	34-17
12/14	at Browns										Р	RACTICE	SQUAD)											W	47-42
12/20	Jaguars										Р	RACTICE	SQUAD)											W	40-14
12/27	Giants										Р	RACTICE	SQUAD)											W	27-13
01/03	at Bengals										Р	RACTICE	SQUAD)											W	38-3
2020 TO	TALS	1-0	0	0	0	0.0	0.0	0	0	0	0	0 (0	0	0	0	0	0	0 ()	0	0	0	0	11-5	

2020 GAME-BY-GAME POSTSEASON STATISTICS (RAVENS)

						T	ACKLE	ES			I	NTERO	EPT	IONS		Fl	JMBI	LES			ST			MIS	SC		
DATE	OPPONENT	P/S	TK	S	Α	SK	YDS	TFL	YDS	QBH	NO	YDS	LG	TD	PD	FF	FR	YDS	TK	S	Α	FF	FR	S	A	W/L	SCORE
01/10	at Titans											PRAC ⁻	TICE :	SQUA	۱D											W	20-13
01/16	at Bills											PRAC ⁻	TICE :	SQUA	۸D											L	3-17
2020 TO	TALS		0	0	0	0.0	0.0	0	0	0	0	0	0	0	0	0	0	0	0	0	0	0	0	0	0	1-1	



+ - Overtime

— KEY TRANSACTIONS —

- Otaro Alaka was placed on Injured Reserve (knee) on 10/12/20 after appearing in five games
- Placed on Injured Reserve on 9/28/19
- Signed by the Ravens as a rookie free agent on 5/3/19...Was one of two (G/C Patrick Mekari) undrafted RFAs to make the Ravens' Week 1 53-man roster

— CAREER HIGHLIGHTS —

 Has appeared in five games, producing 1 special teams tackle, in his career

— PERSONAL —

- Brother (Temi) played WR at Rice and South Florida...
 Primarily played soccer as a child...Began playing football in emulation of his older brother, who excelled in the sport
- His all-time favorite movie is The Dark Knight

2020: (BALTIMORE RAVENS – 5/0, INJURED RESERVE)

 Appeared in five games, producing 1 special teams tackle before being placed on Injured Reserve (knee) on 10/12

2019: (BALTIMORE RAVENS – 0/0, INJURED RESERVE)

- Placed on Injured Reserve (hamstring) on 9/28
- Was a gameday inactive Weeks 1-3

— COLLEGE —

- Appeared in 53 games (45 starts) at Texas A&M, recording 276 tackles (129 solo) and 11.5 sacks
- In his senior campaign, led the team with 79 total tackles and 14.5 TFL (-52 yards), adding 4 sacks and 1 FF...Honored as the *College Sports Madness* National and SEC Defensive Player of the Week vs. LSU...Bestowed the Strength and Conditioning Defensive Aggie Award and the team's Defense Unselfish Leadership Award
- Ranked third on the team as a junior with 78 tackles and finished second with 5.5 sacks...Topped the Aggies defense with 12 TFL (-57 yards)
- Finished third on the team with 74 tackles (30 solo) in his sophomore campaign
- Granted a medical redshirt in 2015 after a season-ending shoulder injury
- As a true freshman, recorded 33 tackles (21 solo)...Earned Defensive MVP honors in the AutoZone Liberty Bowl after recording 7 tackles and 1.5 TFL against West Virginia
- Graduated with a degree in supply chain management

- HIGH SCHOOL -

- Attended Cypress Falls (Houston, TX) HS, where he was a consensus four-star recruit and chose Texas A&M over Texas, Florida State, LSU, Michigan and Oklahoma, among others
- As a senior, totaled 88 tackles, 20 TFL and 11 sacks
- Contributed 36 tackles, 12 TFL and 3 sacks as a junior



— ALAKA'S COMMUNITY IMPACT —

- Visited with patients unable to go home for the holidays at Medstar Union Memorial Hospital (2019)
- Alongside teammates, participated as a celebrity bowler in Anthony Levine Sr.'s Celebrity Bowling Night to benefit his 4every1 Foundation (2019)
- Participated in a bike distribution for students from Wavery Elementary/Middle School and YMCA to kick off the 2019 Play 60 Challenge (2019)
- Participated in the Ravens' Signature Project with M&T Bank to renovate the facility and visit with children at the Webster Kendrick Boys & Girls Club in Baltimore (2019)

			Ĺ	ITAR	0 A	LAK	(A'S	NFL R	EGUL	AR S	EASOI	V DEI	FENSI	VE S	TAT	ISTIL	CS									
							T	ACKLES	3			ı	NTERO	EPTI	ONS		FU	IMBL	ES			ST			MISO	C
DATE	TEAM	GP	GS	TK	S	Α	TFL	YDS	SK	YDS	QBH	NO	YDS	LG	TD	PD	FF	FR	YDS	TK	S	Α	FF	FR	S	Α
2019	Ravens	0	0	0	0	0	0	0	0.0	0.0	0	0	0	0	0	0	0	0	0	0	0	0	0	0	0	0
2020	Ravens	5	0	0	0	0	0	0	0.0	0.0	0	0	0	0	0	0	0	0	0	1	0	1	0	0	0	0
NFL TO	TALS	5	0	0	0	0	0	0	0.0	0.0	0	0	0	0	0	0	0	0	0	1	0	1	0	0	0	0

50 OTARO ALAKA

				OTA	ARO	AL	.AKA'	S NFL	. POS	TSEA	SON C	IEFEI	NSIVE	STA	TIST	rics										
							T	ACKLES	3			ı	NTERC	EPTI	ONS		FU	IMBL	ES			ST			MIS	С
DATE	TEAM	GP	GS	TK	S	Α	TFL	YDS	SK	YDS	QBH	NO	YDS	LG	TD	PD	FF	FR	YDS	TK	S	Α	FF	FR	S	Α
2019	Ravens	0	0	0	0	0	0	0	0.0	0.0	0	0	0	0	0	0	0	0	0	0	0	0	0	0	0	0
2020	Ravens	0	0	0	0	0	0	0	0.0	0.0	0	0	0	0	0	0	0	0	0	0	0	0	0	0	0	0
NFL TO	TALS	0	0	0	0	0	0	0	0.0	0.0	0	0	0	0	0	0	0	0	0	0	0	0	0	0	0	0

2020 GAME-BY-GAME REGULAR-SEASON STATISTICS (RAVENS)

						T/	ACKLE	S			IN	ITERC	EPTI	ONS		FU	MBL	ES			ST			MIS	C		
DATE	OPPONENT	P/S	TK	S	Α	SK	YDS	TFL	YDS	QBH	NO	YDS	LG	TD	PD	FF	FR	YDS	TK	S	Α	FF	FR	S	Α	W/L	SCORE
09/13	Browns	Р	0	0	0	0.0	0.0	0	0	0	0	0	0	0	0	0	0	0	0	0	0	0	0	0	0	W	38-6
09/20	at Texans	Р	0	0	0	0.0	0.0	0	0	0	0	0	0	0	0	0	0	0	0	0	0	0	0	0	0	W	33-16
09/28	Chiefs	Р	0	0	0	0.0	0.0	0	0	0	0	0	0	0	0	0	0	0	0	0	0	0	0	0	0	L	20-34
10/04	at Washington	Р	0	0	0	0.0	0.0	0	0	0	0	0	0	0	0	0	0	0	0	0	0	0	0	0	0	W	31-17
10/11	Bengals	Р	0	0	0	0.0	0.0	0	0	0	0	0	0	0	0	0	0	0	1	0	1	0	0	0	0	W	27-3
10/18	at Eagles										11	NJURE	D RE	SERV	E											W	30-28
11/01	Steelers										11	NJURE	D RE	SERV	Ε											L	24-28
11/08	at Colts										11	NJURE	D RE	SERV	Ε											W	24-10
11/15	at Patriots										11	NJURE	D RE	SERV	Ε											L	17-23
11/22	Titans										11	NJURE	D RE	SERV	Ε											L	24-30+
12/02	at Steelers										11	NJURE	D RE	SERV	Ε											L	14-19
12/08	Cowboys										11	NJURE	D RE	SERV	Ε											W	34-17
12/14	at Browns										11	NJURE	D RE	SERV	Ε											W	47-42
12/20	Jaguars										11	NJURE	D RE	SERV	Ε											W	40-14
12/27	Giants										11	NJURE	D RE	SERV	Ε											W	27-13
01/03	at Bengals										11	NJURE	D RE	SERV	E											W	38-3
2020 TO	TALS	5-0	0	0	0	0.0	0.0	0	0	0	0	0	0	0	0	0	0	0	1	0	1	0	0	0	0	11-5	

^{+ -} Overtime

2020 GAME-BY-GAME POSTSEASON STATISTICS (RAVENS)

						T.	ACKLE	ES			ll.	NTERC	EPT	IONS		Fl	JMBL	.ES			ST			MIS	C		
DATE	OPPONENT	P/S	TK	S	Α	SK	YDS	TFL	YDS	QBH	NO	YDS	LG	TD	PD	FF	FR	YDS	TK	S	Α	FF	FR	S	Α	W/L	SCORE
01/10	at Titans										I	NJURI	ED RE	ESER'	٧E											W	20-13
01/16	at Bills										I	NJURI	ED RE	ESER'	٧E											L	3-17
2020 TO	PIAT		0	Λ	Λ	0.0	0.0	Λ	n	n	Λ	0	Λ	Λ	n	n	n	n	n	Λ	Λ	Λ	Λ	<u> </u>	Λ	1-1	



— KEY TRANSACTIONS —

 Mark Andrews was selected by the Ravens in the third round (86th overall) of the 2018 NFL Draft...Was the second of two third-round picks (Oklahoma teammate T Orlando Brown Jr., 83rd) by the Ravens

— HONORS —

Pro Bowl (2019)

— CAREER HIGHLIGHTS —

- In 2020, became the first tight end in Ravens history to produce multiple seasons (2019-20) with at least 700 receiving yards and 7 receiving TDs
- Since 2019, his 11 red zone TD receptions are tied with Travis Kelce for the most by an NFL TE...His 17 total receiving TDs over that span are tied with WR DK Metcalf for the NFL's eighth most
- In 2020, totaled 58 receptions for 701 yards and 7 receiving TDs for the NFL's seventh-best scoring offense (29.3 ppg) and fourth-best third-down offense (48.8%)...Helped block for the NFL's No. 1 rushing attack (191.9 ypg), which produced the third-most yards (3,071) ever in a 16-game NFL season
- Finished 2019 with team highs in receptions (64), receiving yards (852) and receiving TDs (10), helping Baltimore produce the NFL's No. 1 scoring offense (33.2 ppg)...The Ravens became the first team in NFL history to average at least 200 rushing (206.0) and 200 net passing yards (201.6) per game in a season
- Helped set new single-season franchise records for total TDs (64), points (531), rushing yards (3,296) and total net yards (6.521) in 2019
- In 2019, produced the single-season franchise record for TD catches (10) by a TE
- His 10 receiving TDs tied (LAR's Cooper Kupp) for No. 2 in the NFL and ranked No. 1 among all TEs in 2019
- Is one of three Ravens ever to post at least 10 receiving TDs in a season (Torrey Smith, 11 in 2014; Michael Jackson, 14 in 1996), doing so in 2019
- On 12/1/19 vs. SF, scored Baltimore's 48th total TD of the season, setting a new franchise record (12/1/19)
- Became the first Ravens TE to post back-to-back 100-yard receiving games in the victory vs. Ari. (9/15/19)...Tallied a career-high 112 yards and 1 TD on 8 catches
- Posted then-career highs in receiving yards (108) and receptions (8) to help the Ravens produce franchise-records in yards (643) and points (59) in the season-opening, 59-10 victory at Mia. (9/8/19)

- In 2018, became the Ravens' record holder for most receptions (34) and receiving yards (552) in a season by a rookie TE, passing Maxx Williams (32 for 268 in 2015)
- Andrews' 552 receiving yards in 2018 ranked No. 1 among all NFL rookie TEs...His 34 receptions stood third
- With 34 receptions for 552 yards and 3 TDs in 2018, he helped the Ravens produce a then-single-season team-record 5,999 total net yards
- Owns the two longest regular season receptions by TE in Ravens history, registering a 68-yard catch at LAC (12/22/18) and a record 74-yarder vs. Oak. (11/25/18), which was the second-longest reception by a rookie NFL TE since 1992 (Tyji Armstrong, 81t)

- PERSONAL -

- Was diagnosed with Type 1 diabetes and wears an insulin pump, except when he plays football...Passionate spokesperson for those with diabetes and educating youth about its effects and ways to overcome them
- Father, Paul, and brother, Jack, are urologists, while his sister, Annie, is a dentist...Mother, Martha, and another brother, Charlie, both work in real estate

2020: (BALTIMORE RAVENS – 14/2, 2/1)

- Totaled 58 receptions for 701 yards and 7 receiving TDs for the NFL's seventh-best scoring offense (29.3 ppg) and fourthbest third-down offense (48.8%)...Became the first TE in Ravens history to produce multiple seasons (2019-20) with at least 700 receiving yards and 7 receiving TDs...Helped block for the NFL's No. 1 rushing attack (191.9 ypg), which produced the third-most yards (3,071) ever in a 16-game NFL season
- Recorded a postseason career-high 4 receptions for 41 yards in the 20-13 Wild Card Playoff win at Ten. (1/10/21)...Also helped the Ravens convert on 7-of-13 (54%) third downs
- Recorded 27 receiving yards on 4 catches in the 38-3 win at Cin. (1/3/21), becoming the first Ravens TE to produce multiple seasons (2019) with 700-plus receiving yards and at least 7 TDs...Helped the Ravens convert on 11-of-17 (65%) third downs and register their fifth-consecutive victory to earn the franchise's third-straight playoff berth
- Tallied a team-high 76 yards on 6 receptions, including 2 that gained 20-plus yards, in the 27-13 win vs. NYG (12/27)
- Caught all 5 of his targets for 66 yards and 1 TD in the 40-14 win vs. Jax. (12/20)...His 3-yard TD reception was his 20th-career TD catch, surpassing WR Torrey Smith (19) for the most by an original Raven in his first three seasons

89 MARK ANDREWS

- Recorded a team-high 5 receptions for 78 yards in the 47-42 win at Cle. (12/14)...All five of his receptions went for first downs, producing three (for 32 yards) on the Ravens' final possession leading to up the game-winning 55-yard FG by K Justin Tucker
- Recorded a season-high 93 receiving yards, including a 31-yard TD, on 5 catches, all of which resulted in a first down, vs. Ten. (11/22)...The score marked his 19th-career receiving TD, tying WR Torrey Smith for the most by a Ravens' draft pick in his first three NFL seasons
- Led the team with a season-high 7 receptions for 61 yards at NE (11/15)...Collected a 13-yard reception on Baltimore's 94yard TD drive in the second quarter and tallied 2 key receptions during the Ravens' third-quarter TD drive to make it a one-score deficit
- Posted 6 receptions for 56 yards and 1 TD in the 27-3 win vs. Cin. (10/11)...Successfully converted 3 third-down catches, including a 5-yard TD reception on Baltimore's 15-play TD drive in the first quarter
- Recorded 3 receptions for 57 yards and 2 TDs, marking his fourth-career multi-score game, in the 31-17 win at Was. (10/4)
- Registered 2 TD catches for the third time in his career in the season-opening win vs. Cle. (9/13)...Finished with 5 receptions for 58 yards (11.6 avg.), including a long of 21

2019: (BALTIMORE RAVENS – 15/4, 1/0)

- Finished 2019 with team highs in receptions (64), receiving yards (852) and receiving TDs (10), helping Baltimore produce the NFL's No. 1 scoring offense (33.2 ppg)...Ravens became the first team in league history to average at least 200 rushing (206.0) and 200 net passing yards (201.6) per game in a season
- Helped the Ravens set new single-season franchise records for total TDs (64), points (531), rushing yards (3,296) and total net yards (6,521)
- His 10 receiving TDs tied (LAR's Cooper Kupp) for second in the NFL and ranked No. 1 among all TEs...The 10 TDs are also a single-season record by a Ravens' TE
- Posted 93 yards and 2 TDs on 6 receptions, extending his franchise record for single-season TDs by a TE (10) in the 31-15 win at Cle. (12/22)...Helped clinch the franchise's firstever No. 1 playoff seed...Became one of only three Ravens to post at least 10 receiving TDs in a season (Torrey Smith, 11 in 2014, Michael Jackson, 14 in 1996)
- Finished with 52 receiving yards on 4 receptions and recorded his eighth TD catch of the year, setting a new single-season franchise record by a TE, in the 42-21 victory vs. NYJ (12/12)
- Posted a game-high 50 receiving yards on 3 receptions, including a 20-yard TD catch, in the 20-17 win vs. SF (12/1)...
 His TD tied the Ravens' single-season franchise record for TD receptions by a TE (7, shared with Dennis Pitta, 2012, and Todd Heap, 2005) and marked Baltimore's 48th total TD of the season, setting a new franchise record

- Tallied 4 catches for 75 yards, including an 18-yard TD, in the 41-7 victory vs. Hou. (11/17)
- Led the Ravens in receptions (6) for 53 yards and scored a career-high 2 TDs in the 49-13 win at Cin. (11/10)
- Posted 4 receptions for 31 yards, including a 9-yard TD strike from QB Lamar Jackson, vs. Cle. (9/29)...Tied a single-season career-high by catching his third TD of 2019
- With 8 catches for 112 yards and 1 TD, became the first Ravens TE ever to post back-to-back 100-yard receiving games in the 23-17 win vs. Ari. (9/15)...Has produced two of the 10 all-time 100-yard receiving games by a Ravens' TE
- Posted then-career highs in receiving yards (108) and receptions (8) to help the Ravens produce a franchise-record 643 yards of offense in the season-opening, 59-10 victory at Mia. (9/8)...His 3-yard TD connection with QB Robert Griffin III helped Baltimore set a franchise record for most points scored in a game (59)

2018: (BALTIMORE RAVENS – 16/3, 1/0)

- Set the record for most receiving yards (552) and receptions (34) in a season by a Ravens' rookie tight end...Added 3 receiving TDs
- Finished No. 1 among all NFL rookie TEs in receiving yards (553), helping the Ravens produce a then-single-season team-record 5,999 total yards
- Recorded 4 receptions for 54 yards including a 28-yard catch to set up a K Justin Tucker FG in the first quarter — in the 26-24 win vs. Cle. (12/30)
- Posted a career-high 83 receiving yards on 2 catches, including a 68-yard TD grab, in the 22-10 win at LAC (12/22)...Andrews owns the two longest regular season receptions by a Ravens' tight end, registering a record 74yarder vs. Oak. in Week 12 (11/25)
- Hauled in a 74-yard reception in the 34-17 win vs. Oak. (11/25)...Marked the longest catch ever in regular season play by a Ravens' tight end...His reception is also the longest by a rookie TE in 2018 and second longest by a rookie TE since 1992 (Tyji Armstrong, 81t)...Became the Ravens' record holder for most receiving yards in a season by a rookie TE, passing Maxx Williams (268 in 2015)
- Produced the second TD of his career on an 8-yard reception vs. NO (10/21)...Also provided a key block on WR John Brown's 56-yard reception in the second quarter
- Posted 2 catches for 59 receiving yards, marking the thenmost single-game receiving yards by a rookie TE in Ravens history, in the 27-14 win vs. Den. (9/23)...Both catches (29 and 30 yards) helped set up scoring drives for Baltimore
- Made his first-career start and caught his first-career TD (1 yard), registering 3 catches for 17 yards at Cin. (9/13)
- Played his first-career NFL game, posting 3 catches for 31 yards in the 47-3 season-opening win vs. Buf. (9/9)

89 MARK ANDREWS

— COLLEGE —

- Finished his career as Oklahoma's all-time leader in receiving yards (1,765) by a tight end, also producing 112 catches and 22 TDs
- Finished his OU career ranking sixth overall in TD receptions (22), 11th in 100-yard games (3), 11th in receiving yards (1,765) and 16th (second among TEs) with 112 receptions
- Posted 62 catches for 958 yards and 8 TDs, en route to winning the 2017 John Mackey Award (nation's top TE) and being named a unanimous first-team All-American
- Helped lead the Sooners to appearances in the 2018 CFP Semifinal (Rose Bowl), the 2017 Sugar Bowl and the 2016 Orange Bowl
- Awarded first-team All-Big 12 honors (2015-17) and academic All-Big 12 honors (first team, 2015-16, second team, 2017)

— HIGH SCHOOL —

- Prepped at Desert Mountain (Scottsdale, AZ) HS, where he was a three-year starter and posted 68 receptions for 1,122 yards and 17 TDs as a senior TE in 2013
- Tallied 81 catches for 1,494 yards and 21 TDs as a junior
- Made 58 catches for 1,058 yards and 10 TDs as a sophomore



— ANDREWS' COMMUNITY IMPACT —

- Is a spokesperson for and heavily involved with Juvenile Diabetes Research Foundation...When Andrews was nine years old, he was diagnosed with Type 1 diabetes, and ever since, has used his platform to inspire others battling the condition and help raise awareness
- Recipient of Ravens' 2020 Ed Block Courage Award, which is presented to the player who exemplifies a commitment to principles of sportsmanship and courage, also recognizing a player's efforts on the field and his ability to overcome adversity and inspire
- Participated in My Cause My Cleats to benefit The Juvenile Diabetes Research Foundation and raise awareness about Type 1 diabetes (2020)
- Participated in "Mask on Maryland" Public Service Announcement (2020)
- Participated in the Ravens' virtual celebration video for students in the Class of 2020
- Supported former teammate Hayden Hurst at the Hayden Hurst Family Foundation Fundraiser at Harryman House, benefitting mental health awareness in adolescents and teenagers (2019)
- Raised money for Type 1 diabetes research through the JDRF One Walk, the same cause he championed for the NFL's "My Cause, My Cleats" initiative the previous season (2019)
- Participated in and hosted a live session for the Children with Diabetes Friends For Life conference (2018, 2019)
- Joined teammates to sign autographs and play games during the Ravens' A Purple Evening, the team's annual event dedicated to female fans (2018)
- Participated in the team's KaBoom! community playground build in the Douglass Homes neighborhood alongside teammates, Ravens staff and volunteers (2018)

89 MARK ANDREWS

		ı	MARK AN	IDREWS' I	NFL REGULA	R SEASON	RUSHING	/RECEIVII	NG STATIS	TICS			
					RECI	IVING				RU:	SHING		
DATE	TEAM	GP	GS	NO.	YDS.	AVG.	LG	TD	NO.	YDS.	AVG.	LG	TD
2018	Ravens	16	3	34	552	16.2	74	3	0	0	0.0	0	0
2019	Ravens	15	4	64	852	13.3	51	10	0	0	0.0	0	0
2020	Ravens	14	2	58	701	12.1	39	7	0	0	0.0	0	0
NFL TO	TALS	45	9	156	2,105	13.5	74	20	0	0	0.0	0	0

			MARK	ANDREWS	' NFL POST	SEASON R	USHING/R	ECEIVING	STATISTIL	CS .			
					REC	EIVING				RUS	SHING		
DATE	TEAM	GP	GS	NO.	YDS.	AVG.	LG	TD	NO.	YDS.	AVG.	LG	TD
2018	Ravens	1	0	3	31	10.3	13	0	0	0	0.0	0	0
2019	Ravens	1	0	4	39	9.8	16	0	0	0	0.0	0	0
2020	Ravens	2	1	8	69	8.6	17	0	0	0	0.0	0	0
NFL TO	TALS	4	1	15	139	9.3	17	0	0	0	0.0	0	0

SINGLE-GAME HIGHS: RECEIVING

Receptions 8 vs. Arizona Cardinals, Sep 15, 2019

...1 more at 8.

Receiving Yards 112 vs. Arizona Cardinals, Sep 15, 2019 **Longest Receptions** 74 vs. Oakland Raiders, Nov 25, 2018

Receiving TDs 2 at Washington, Oct 04, 2020

...3 more at 2.

Receiving Average 19.2 vs. Tennessee Titans, Nov 22, 2020

2020 GAME-BY-GAME REGULAR-SEASON STATISTICS (RAVENS)

				REC	EIVING				RUS	SHING				
DATE	OPPONENT	P/S	NO.	YDS.	AVG.	LG	TD	NO.	YDS.	AVG.	LG	TD	W/L	SCORE
09/13	Browns	Р	5	58	11.6	21	2	0	0	0.0	0	0	W	38-6
09/20	at Texans	Р	1	29	29.0	29	0	0	0	0.0	0	0	W	33-16
09/28	Chiefs	Р	3	22	7.3	13	0	0	0	0.0	0	0	L	20-34
10/04	at Washington	S	3	57	19.0	25t	2	0	0	0.0	0	0	W	31-17
10/11	Bengals	Р	6	56	9.3	14	1	0	0	0.0	0	0	W	27-3
10/18	at Eagles	Р	2	21	10.5	11	0	0	0	0.0	0	0	W	30-28
11/01	Steelers	Р	3	32	10.7	18	0	0	0	0.0	0	0	L	24-28
11/08	at Colts	Р	3	22	7.3	13	0	0	0	0.0	0	0	W	24-10
11/15	at Patriots	S	7	61	8.7	13	0	0	0	0.0	0	0	L	17-23
11/22	Titans	Р	5	96	19.2	31t	1	0	0	0.0	0	0	L	24-30+
12/02	at Steelers					RES	SERVE/CO	VID-19					L	14-19
12/08	Cowboys					RES	SERVE/CO'	VID-19					W	34-17
12/14	at Browns	Р	5	78	15.6	39	0	0	0	0.0	0	0	W	47-42
12/20	Jaguars	Р	5	66	13.2	27	1	0	0	0.0	0	0	W	40-14
12/27	Giants	Р	6	76	12.7	25	0	0	0	0.0	0	0	W	27-13
01/03	at Bengals	Р	4	27	6.8	9	0	0	0	0.0	0	0	W	38-3
2020 TC	TALS	14-2	58	701	12.1	39	7	0	0	0.0	0	0	11-5	
+ - Overtin	ne		,				'							

²⁰²⁰ GAME-BY-GAME POSTSEASON STATISTICS (RAVENS)

									_	-			
				REC	EIVING				RU	SHING			
DATE	OPPONENT	P/S	NO.	YDS.	AVG.	LG	TD	NO.	YDS.	AVG.	LG	TD W/L	SCORE
01/10	at Titans	S	4	41	10.3	17	0	0	0	0.0	0	0 W	20-13
01/16	at Bills	Р	4	28	7.0	14	0	0	0	0.0	0	0 L	3-17
2020 TO	OTALS	2-1	8	69	8.6	17	0	0	0	0.0	0	0 1-1	

— KEY TRANSACTIONS —

- Activated from Injured Reserve/Designated to Return (shoulder) on 12/4/20
- Placed on Injured Reserve/Designated to Return (shoulder) on 10/22/20
- Anthony Averett was selected by the Ravens in the fourth round (118th overall) of the 2018 NFL Draft...Was the first of three (Kenny Young, 122nd, and Jaleel Scott, 132nd) players selected in the round

— CAREER HIGHLIGHTS —

- Played in 10 games (four starts) in 2020, recording 27 tackles (22 solo) and a career-high 7 PD for the NFL's No. 2 scoring defense (18.9 ppg) and No. 2 third-down defense (34.0%)
- Totaled 14 tackles and 2 PD in 2019, helping Baltimore's defense rank No. 3 in points (17.6) and No. 4 in yards (300.6) allowed per game
- In 2018, posted 2 tackles on special teams and 3 stops and 2 PD from scrimmage for the league's No. 1 overall (292.9 ypg) and No. 2 scoring (17.9 ppg) defense
- Recorded a then-career-high 2 solo tackles at KC (12/9/18)
- Posted his first-career tackle for a defense that registered 6 sacks, 2 INTs and allowed just 153 yards of offense in the 47-3 season-opening win vs. Buf. (9/9/18)

— PERSONAL —

- Is the nephew of former Ravens LT Bryant McKinnie, who was a member of the Super Bowl XLVII championship team
- In 2018, was reunited with Ravens CB Marlon Humphrey from Alabama, where they starred together for two seasons and were "locker buddies"
- Majored in exercise science at Alabama

2020: (BALTIMORE RAVENS – 10/4, 2/1)

- Played in 10 games (four starts), recording 27 tackles (22 solo) and a career-high 7 PD for the NFL's No. 2 scoring defense (18.9 ppg) and No. 2 third-down defense (34.0%)...Started in the Ravens' final three games after returning from a stint on the IR (shoulder) that sidelined him from Weeks 8-12
- Notched 1 special teams tackle and contributed in coverage on defense in the 20-13 Wild Card Playoff win at Ten. (1/10/21)...Baltimore limited Tennessee to 4-of-12 (33%) on third down and 158 net passing yards

- Registered 2 solo tackles and 2 PD in the 38-3 win at Cin. (1/3/21), helping limit the Bengals' passing attack to 48 yards, marking the fewest net passing yards allowed in Ravens single-game franchise history...The defense limited starting QB Brandon Allen to a passer rating of 0.0, marking the third time in franchise history that feat has been accomplished (Nathan Peterman 9/9/18; Eli Manning 12/12/04)...Baltimore registered its fifth-consecutive victory to earn the franchise's third-straight playoff berth
- Saw action on all 64 defensive snaps, recording 5 tackles (4 solo) and 2 PD in the 27-13 win vs. NYG (12/27)...Also helped limit the Giants to 1-of-10 (10%) on third down, matching the Ravens' eighth-best defensive third-down percentage in single-game franchise history
- Played 55 defensive snaps, producing a career-high 6 tackles (5 solo) and 1 PD vs. Dal. (12/8)
- Made his first start of the season, producing 5 tackles (all solo) and 1 PD in the 31-17 win at Was. (10/4)...Also helped limit Washington to 4-of-13 (31%) on third down
- Collected a career-high 4 tackles in relief of CB Tavon Young at Hou. (9/22)...Also helped limit the Texans' offense to 5of-14 (36%) on third down, en route to Baltimore's 14thconsecutive regular season victory

2019: (BALTIMORE RAVENS – 9/3, 0/0)

- Posted 14 tackles and 2 PD in 2019, helping Baltimore's defense rank No. 3 in points (17.6) and No. 4 in yards (300.6) allowed per game
- Started and posted 1 tackle in the 28-10 win vs. Pit. (12/29)
- Posted 2 tackles and saw action on special teams in the 30-16 victory at Sea. (10/20)
- Posted 4 solo tackles for a defense that limited the Cardinals to 2-of-11 (18%) on third down in the 23-17 win vs. Ari. (9/15)
- Registered 4 tackles and a career-high 2 PD for a defense that allowed just 200 yards of offense in the season-opening, 59-10 victory at Mia. (9/8)

2018: (BALTIMORE RAVENS – 11/0, 1/0)

- Posted 2 tackles on special teams and 3 stops from scrimmage for the league's No. 1 overall (292.9 ypg) and No. 2 scoring (17.9 ppg) defense
- Recorded 2 solo tackles at KC (12/9)
- Played 7 snaps on defense and 16 snaps on special teams in the 34-17 win vs. Oak. (11/25)
- Was a gameday inactive (hamstring) in games 3-7
- Posted his first-career tackle and PD for a defense that registered 6 sacks, 2 INTs and limited the Bills to 153 yards of offense in the 47-3 season-opening win vs. Buf. (9/9)

23 ANTHONY AVERETT

— COLLEGE —

- Played in 36 games (27 starts), recording 98 tackles (71 solo),
 7 TFL, 2 sacks (-23 yards), 16 PD, 2 FFs and 1 INT
- During his two years as a starter (2016-17), Alabama registered a 27-2 record and won the 2017 National Championship...Was also a member of the Crimson Tide team that won the 2015 national title
- In 2017, helped the Alabama defense lead the nation in scoring (11.9 ppg), total defense (260.4 ypg) and rushing (94.7 ypg) after earning individual Preseason first-team All-SEC

 Named Defensive Player of the Week by Alabama coaches (Weeks 2 & 10, 2017 and Weeks 13 & 14, 2016)

- HIGH SCHOOL -

- Prepped at Woodbury (NJ) HS, where he played football and was a standout track and field athlete
- Posted 106 tackles, 12 PD and 5 INTs as a senior in 2012
- Posted the nation's top high school long jump mark as a junior (25 feet, 2.5 inches) and won New Jersey state titles in the 55-meter dash and high jump...Also finished second in the 2012 Penn Relays long jump





— AVERETT'S COMMUNITY IMPACT —

- Donated Shop Rite gift cards and athletic training equipment to students in his hometown of Woodbury, NJ (2020)
- Alongside teammates, participated as a celebrity bowler in Anthony Levine Sr.'s Celebrity Bowling Night to benefit his 4every1 Foundation (2018)
- Participated in the Players Philanthropy Fund's Second Annual Beltway Boards & Brews Cornhole Tournament at the Baltimore Museum of Industry (2018)
- Joined Ravens alumni and teammates during Jameel McClain's 53 Families Thanksgiving event to serve a warm meal to families in need (2018)
- Participated in the team's KaBoom! community playground build in the Douglass Homes neighborhood alongside teammates, Ravens staff and volunteers (2018)

			ANT	HON	Y AI	VER	ETT'S	S NFL	REG	ULAR	SEAS	ON D	EFEN	SIVE	STA	TIST	TICS									
				TA	CKLES	;		INTERCEPTIONS						MBL	ES		ST				MISC					
DATE	TEAM	GP	GS	TK	S	Α	TFL	YDS	SK	YDS	QBH	NO	YDS	LG	TD	PD	FF	FR	YDS	TK	S	Α	FF	FR	S	Α
2018	Ravens	11	0	3	3	0	0	0	0.0	0.0	0	0	0	0	0	2	0	0	0	2	2	0	0	0	0	0
2019	Ravens	9	3	14	13	1	1	4	0.0	0.0	0	0	0	0	0	2	0	0	0	1	1	0	0	0	0	0
2020	Ravens	10	4	27	22	5	0	0	0.0	0.0	0	0	0	0	0	7	0	0	0	0	0	0	0	0	0	0
NFL TO	ΓALS	30	7	44	38	6	1	4	0.0	0.0	0	0	0	0	0	11	0	0	0	3 3 0 0				0	0	0

			A	NTH	JNY	/ Al	/ERE	TT'S N	IFL P	OSTS	EASO!	N DEI	FENSI	VE S	TAT	ISTIL	:5									
							T	ACKLES	3			I	NTERC	EPTI	ONS		FU	IMBL	ES			ST			MIS	С
DATE	TEAM	GP	GS	TK	S	Α	TFL	YDS	SK	YDS	QBH	NO	YDS	LG	TD	PD	FF	FR	YDS	TK	S	Α	FF	FR	S	Α
2018	Ravens	1	0	0	0	0	0	0	0.0	0.0	0	0	0	0	0	0	0	0	0	1	1	0	0	0	0	0
2019	Ravens	0	0	0	0	0	0	0	0.0	0.0	0	0	0	0	0	0	0	0	0	0	0	0	0	0	0	0
2020	Ravens	2	1	1	1	0	0	0	0.0	0.0	0	0	0	0	0	0	0	0	0	1	1	0	0	0	0	0
NFL TO	TALS	3	1	1	1	0	0	0	0.0	0.0	0	0	0	0	0	0	0	0	0	2	2	0	0	0	0	0

23 ANTHONY AVERETT

SINGLE-GAME HIGHS: DEFENSIVE

Total Tackles Passes Defensed 6 vs. Dallas Cowboys, Dec 08, 2020 2 at Cincinnati Bengals, Jan 03, 2021 ...2 more at 2. Tackles For Loss
Special Teams Tackles

1 vs. Pittsburgh Steelers, Dec 29, 2019 1 vs. Houston Texans, Nov 17, 2019 ...2 more at 1.

2020 GAME-BY-GAME REGULAR-SEASON STATISTICS (RAVENS)

						T/	ACKLE	S			II	NTERC	EPTI	ONS		FU	MBL	ES			ST			MIS	C		
DATE	OPPONENT	P/S	TK	S	Α	SK	YDS	TFL	YDS	QBH	NO	YDS	LG	TD	PD	FF	FR	YDS	TK	S	Α	FF	FR	S	Α	W/L	SCORE
09/13	Browns	Р	0	0	0	0.0	0.0	0	0	0	0	0	0	0	0	0	0	0	0	0	0	0	0	0	0	W	38-6
09/20	at Texans	Р	4	4	0	0.0	0.0	0	0	0	0	0	0	0	0	0	0	0	0	0	0	0	0	0	0	W	33-16
09/28	Chiefs	Р	2	0	2	0.0	0.0	0	0	0	0	0	0	0	0	0	0	0	0	0	0	0	0	0	0	L	20-34
10/04	at Washington	S	5	5	0	0.0	0.0	0	0	0	0	0	0	0	1	0	0	0	0	0	0	0	0	0	0	W	31-17
10/11	Bengals	Р	0	0	0	0.0	0.0	0	0	0	0	0	0	0	0	0	0	0	0	0	0	0	0	0	0	W	27-3
10/18	at Eagles	Р	0	0	0	0.0	0.0	0	0	0	0	0	0	0	0	0	0	0	0	0	0	0	0	0	0	W	30-28
11/01	Steelers										11	NJURE	D RE	SERV	E											L	24-28
11/08	at Colts										11	NJURE	D RE	SERV	E											W	24-10
11/15	at Patriots										11	NJURE	D RE	SERV	E											L	17-23
11/22	Titans										11	NJURE	D RE	SERV	E											L	24-30+
12/02	at Steelers										11	NJURE	D RES	SERV	E											L	14-19
12/08	Cowboys	Р	6	5	1	0.0	0.0	0	0	0	0	0	0	0	1	0	0	0	0	0	0	0	0	0	0	W	34-17
12/14	at Browns										0	N INA	CTIV	E LIS	T											W	47-42
12/20	Jaguars	S	3	2	1	0.0	0.0	0	0	0	0	0	0	0	1	0	0	0	0	0	0	0	0	0	0	W	40-14
12/27	Giants	S	5	4	1	0.0	0.0	0	0	0	0	0	0	0	2	0	0	0	0	0	0	0	0	0	0	W	27-13
01/03	at Bengals	S	2	2	0	0.0	0.0	0	0	0	0	0	0	0	2	0	0	0	0	0	0	0	0	0	0	W	38-3
2020 TO	TALS	10-4	27	22	5	0.0	0.0	0	0	0	0	0	0	0	7	0	0	0	0	0	0	0	0	0	0	11-5	

^{+ -} Overtime

2020 GAME-BY-GAME POSTSEASON STATISTICS (RAVENS)

						T.	ACKLE	S			II.	NTERC	EPT	IONS		FU	JMBL	.ES			ST			MIS	C		
DATE	OPPONENT	P/S	TK	S	Α	SK	YDS	TFL	YDS	QBH	NO	YDS	LG	TD	PD	FF	FR	YDS	TK	S	Α	FF	FR	S	Α	W/L	SCORE
01/10	at Titans	Р	0	0	0	0.0	0.0	0	0	0	0	0	0	0	0	0	0	0	1	1	0	0	0	0	0	W	20-13
01/16	at Bills	S	1	1	0	0.0	0.0	0	0	0	0	0	0	0	0	0	0	0	0	0	0	0	0	0	0	L	3-17
2020 TC	TALS 2-1 1		1	0	0.0	0.0	0	0	0	0	0	0	0	0	0	0	0	1	1	0	0	0	0	0	1-1		



- Re-signed (one-year deal) with the Ravens on 3/16/21
- Chris Board signed with the Ravens as a rookie free agent on 5/4/18...Was one of three (WR/RS Janarion Grant and CB Darious Williams) undrafted rookies to make the Ravens' Week 1 53-man roster

— CAREER HIGHLIGHTS —

- Saw action on defense and special teams in all 16 games (two starts) in 2020...Produced career highs in tackles (24 18 solo), sacks (2.5), TFL (2) and QBHs (5), while registering his first-career FF and a PD for the NFL's No. 2 scoring defense (18.9 ppg) and No. 2 third-down defense (34.0%)...Added 7 special teams tackles as a key contributor for a unit that allowed only 5.7 yards per punt return (No. 4 in the NFL)
- Made his first-career start and teamed with S DeShon Elliott to help corral QB Ben Roethlisberger, producing the first sack and FF of his career, vs. Pit. (11/1/20)
- In 2019, tallied 6 special teams tackles and 5 tackles from scrimmage, helping Baltimore's defense rank No. 3 in points (17.6) and No. 4 in yards (300.6) allowed per game
- In 2018, led the Ravens with 12 special teams tackles (8 solo), playing in all 16 games (and 1 postseason contest) as an undrafted rookie free agent
- Made his first-career tackle from scrimmage in the Wild Card game vs. LAC (1/6/19)

- PERSONAL -

 Graduated with a degree in accounting & criminal justice, with a minor in psychology from NDSU

2020: (BALTIMORE RAVENS – 16/2, 2/0)

- Saw action on defense and special teams in all 16 games (two starts)...Produced career highs in tackles (24 18 solo), sacks (2.5), TFL (2) and QBHs (5), while registering his first-career FF and a PD for the NFL's No. 2 scoring defense (18.9 ppg) and No. 2 third-down defense (34.0%)...Added 7 special teams tackles as a key contributor for a unit that allowed only 5.7 yards per punt return (No. 4 in the NFL)
- Posted 1 solo tackle in the 20-13 Wild Card Playoff win at Ten. (1/10/21)...Baltimore limited Tennessee to 4-of-12 (33%) on third down and 158 net passing yards

- Saw action in 23 defensive snaps and 17 special teams snaps, notching 3 solo tackles and a career-high 2 sacks, while adding 1 ST tackle in the 27-13 win vs. NYG (12/27) ... One of his two sacks came on the back end of Baltimore's three-consecutive takedowns of Giants QB Daniel Jones... Also helped limit the Giants to 1-of-10 (10%) on third down, matching the Ravens' eighth-best defensive third-down percentage in single-game franchise history
- Has recorded 6 ST tackles, marking a career high and the second most by a Raven this season (Justice Hill – 9)
- Made his first-career start vs. Pit. (11/1)...Teamed with S DeShon Elliott to help corral QB Ben Roethlisberger, producing the first sack and FF of his career...Also helped limit the league's third-best third down offense entering the game (51.1%) to 3-of-9 (33%) on third down

2019: (BALTIMORE RAVENS – 15/0, 1/0)

- Posted 6 special teams tackles and tallied 5 defensive stops in 2019, helping Baltimore's defense rank No. 3 in points (17.6) and No. 4 in yards (300.6) allowed per game
- Left the game with a concussion in the victory at Buf. (12/8)
- Part of a defense that allowed just 269 total yards in the 26-23 OT victory at Pit. (10/6)
- Helped hold the Cardinals to 20 rushing yards and 2-of-11 (18%) on third down in the 23-17 win vs. Ari. (9/15)
- Recorded 1 TFL for a defense that allowed just 200 yards of offense in the season-opening, 59-10 victory at Mia. (9/8)

2018: (BALTIMORE RAVENS – 16/0, 1/0)

- Led the Ravens with 12 special teams tackles (8 solo), playing in all 16 games (and 1 postseason contest) as an undrafted rookie free agent
- Made his first-career tackle from scrimmage in the Wild Card game vs. LAC (1/6/19)
- Saw action on special teams and registered a key ST tackle in the fourth quarter to solidify the Ravens' 26-14 victory at Pit. (9/30)
- Registered a team-high 2 ST tackles at Cin. (9/13)
- In his first-career NFL game, saw action on special teams in the 47-3 season-opening win vs. Buf. (9/9)

— COLLEGE —

- Appeared in 57 games (19 starts) at North Dakota State, finishing his career with 124 total tackles (59 solo), including 5 TFL, and 5 PD
- Tallied a career-high 54 tackles (27 solo), including 4 TFL, and 2 PD as a senior, helping lead the Bison to an FCS National Championship (its sixth in seven years)

107

49 CHRIS BOARD

- As a junior, played in 13 games (two starts), making 17 tackles from scrimmage...Was NDSU's co-leading tackler on special teams (9)
- Played in all 15 games as a sophomore, including four starts at strong safety...Made 15 special teams tackles and 31 stops from scrimmage

- HIGH SCHOOL -

- Prepped at Timber Creek (Orlando, FL) HS, where he was a second-team All-State safety his senior year
- Was an All-Metro and All-District first-teamer after leading the Wolves to a 10-3 record, posting 109 tackles & 4 INTs



— BOARD'S COMMUNITY IMPACT —

- Visited with patients unable to go home for the holidays at Medstar Union Memorial Hospital (2019)
- Joined Ravens alumni and teammates during director of player engagement Jameel McClain's 53 Families Thanksgiving event to serve a warm meal to families in need (2019)
- Participated in the St. John Baptist 5K Run, Walk and Roll/Walk for Bobbi Engram Foundation, hosted by Ravens TEs coach Bobby Engram (2019)
- Joined teammates to sign autographs and play games during the Ravens' *A Purple Evening*, the team's annual event dedicated to female fans (2019)
- Alongside teammates, participated as a celebrity bowler in Anthony Levine Sr.'s Celebrity Bowling Night to benefit his 4every1
 Foundation (2019)
- Participated in the organization-wide day of service, Caw to Action a celebration of the NFL's Huddle for 100 initiative (2019)
- Assisted with director of player engagement Jameel McClain's 53 Families Foundation Football & Fitness Clinic (2019)
- Joined Ravens alumni and teammates during director of player engagement Jameel McClain's 53 Families Thanksgiving event to serve a warm meal to families in need (2018)
- Alongside Ravens teammates, helped distribute shoes to students at Collington Square Elementary/Middle School with Samaritan's Feet (2018)
- Joined teammates at Matthew Judon's Karaoke and Lip Sync Party to benefit his 10/91 Foundation (2018)
- Participated in the team's KaBoom! community playground build in the Douglass Homes neighborhood alongside teammates and Ravens staff (2018)

			[HRIS	5 BO	ARD	'S NF	L RE	GULA	R SEA	ASON	DEFE	NSIV	E ST	ATIS	STIC	S									
							TA	CKLES				I	NTERC	EPTI	ONS		FU	IMBL	ES		;	ST			MIS	С
DATE	TEAM	GP	GS	TK	S	Α	TFL	YDS	SK	YDS	QBH	NO	YDS	LG	TD	PD	FF	FR	YDS	TK	S	Α	FF	FR	S	Α
2018	Ravens	16	0	0	0	0	0	0	0.0	0.0	0	0	0	0	0	0	0	0	0	12	8	4	0	0	0	0
2019	Ravens	15	0	5	3	2	1	1	0.0	0.0	0	0	0	0	0	0	1	0	0	5	3	2	0	0	0	0
2020	Ravens	16	2	24	15	9	2	10	2.5	11.0	5	0	0	0	0	1	1	0	0	7	5	2	0	0	0	0
NFL TO	TALS	47	2	29	18	11	3	11	2.5	11.0	5	0	0	0	0	1	2	0	0	24	16	8	0	0	0	0

				CH	RIS	BO.	ARD'S	S NFL	POS'	TSEAS	SON D	EFEN	ISIVE	STA	TIST	ICS										
							T/	CKLES	3			I	NTERC	EPTI	ONS		FL	JMBL	ES			ST			MIS	С
DATE	TEAM	GP	GS	TK	S	Α	TFL	YDS	SK	YDS	QBH	NO	YDS	LG	TD	PD	FF	FR	YDS	TK	S	Α	FF	FR	S	Α
2018	Ravens	1	0	1	1	0	0	0	0.0	0.0	0	0	0	0	0	0	0	0	0	0	0	0	0	0	0	0
2019	Ravens	1	0	0	0	0	0	0	0.0	0.0	0	0	0	0	0	0	0	0	0	0	0	0	0	0	0	0
2020	Ravens	2	0	1	1	0	0	0	0.0	0.0	0	0	0	0	0	0	0	0	0	0	0	0	0	0	0	0
NFL TO	TALS	4	0	2	2	0	0	0	0.0	0.0	0	0	0	0	0	0	0	0	0	0	0	0	0	0	0	0

SINGLE-GAME HIGHS: DEFENSIVE

Total Tackles4 at Washington, Oct 04, 2020Sacks2.0 vs. New York Giants, Dec 27, 2020Passes Defensed1 at Philadelphia Eagles, Oct 18, 2020

Forced Fumbles

Tackles For Loss Special Teams Tackles 1 vs. Pittsburgh Steelers, Nov 01, 2020 ...1 more at 1.

2 vs. New York Giants, Dec 27, 2020 2 at Washington, Oct 04, 2020 ...3 more at 2.

49 CHRIS BOARD

2020 GAME-BY-GAME REGULAR-SEASON STATISTICS (RAVENS)

						T/	CKLES	S			II.	NTERC	EPTI	ONS		FU	MBL	ES			ST			MIS	C		
DATE	OPPONENT	P/S	TK	S	Α	SK	YDS	TFL	YDS	QBH	NO	YDS	LG	TD	PD	FF	FR	YDS	TK	S	Α	FF	FR	S	Α	W/L	SCORE
09/13	Browns	Р	0	0	0	0.0	0.0	0	0	0	0	0	0	0	0	0	0	0	0	0	0	0	0	0	0	W	38-6
09/20	at Texans	Р	0	0	0	0.0	0.0	0	0	0	0	0	0	0	0	0	0	0	1	1	0	0	0	0	0	W	33-16
09/28	Chiefs	Р	0	0	0	0.0	0.0	0	0	0	0	0	0	0	0	0	0	0	1	1	0	0	0	0	0	L	20-34
10/04	at Washington	Р	4	1	3	0.0	0.0	0	0	0	0	0	0	0	0	0	0	0	2	1	1	0	0	0	0	W	31-17
10/11	Bengals	Р	2	0	2	0.0	0.0	0	0	0	0	0	0	0	0	0	0	0	0	0	0	0	0	0	0	W	27-3
10/18	at Eagles	Р	0	0	0	0.0	0.0	0	0	0	0	0	0	0	1	0	0	0	1	1	0	0	0	0	0	W	30-28
11/01	Steelers	S	2	1	1	0.5	1.0	0	0	0	0	0	0	0	0	1	0	0	0	0	0	0	0	0	0	L	24-28
11/08	at Colts	Р	2	2	0	0.0	0.0	0	0	0	0	0	0	0	0	0	0	0	0	0	0	0	0	0	0	W	24-10
11/15	at Patriots	Р	3	2	1	0.0	0.0	0	0	0	0	0	0	0	0	0	0	0	0	0	0	0	0	0	0	L	17-23
11/22	Titans	Р	2	1	1	0.0	0.0	0	0	1	0	0	0	0	0	0	0	0	0	0	0	0	0	0	0	L	24-30+
12/02	at Steelers	Р	2	2	0	0.0	0.0	0	0	0	0	0	0	0	0	0	0	0	0	0	0	0	0	0	0	L	14-19
12/08	Cowboys	Р	1	1	0	0.0	0.0	0	0	1	0	0	0	0	0	0	0	0	1	1	0	0	0	0	0	W	34-17
12/14	at Browns	S	2	2	0	0.0	0.0	0	0	1	0	0	0	0	0	0	0	0	0	0	0	0	0	0	0	W	47-42
12/20	Jaguars	Р	1	0	1	0.0	0.0	0	0	0	0	0	0	0	0	0	0	0	0	0	0	0	0	0	0	W	40-14
12/27	Giants	Р	3	3	0	2.0	10.0	2	10	2	0	0	0	0	0	0	0	0	1	0	1	0	0	0	0	W	27-13
01/03	at Bengals	Р	0	0	0	0.0	0.0	0	0	0	0	0	0	0	0	0	0	0	0	0	0	0	0	0	0	W	38-3
2020 TO	TALS	16-2	24	15	9	2.5	11.0	2	10	5	0	0	0	0	1	1	0	0	7	5	2	0	0	0	0	11-5	

^{+ -} Overtime

						T.	ACKLE	S			II	NTERC	EPT	ONS		FU	JMBL	.ES			ST			MIS	C		
DATE	OPPONENT	P/S	TK	S	Α	SK	YDS	TFL	YDS	QBH	NO	YDS	LG	TD	PD	FF	FR	YDS	TK	S	Α	FF	FR	S	Α	W/L	SCORE
01/10	at Titans	Р	1	1	0	0.0	0.0	0	0	0	0	0	0	0	0	0	0	0	0	0	0	0	0	0	0	W	20-13
01/16	at Bills	Р	0	0	0	0.0	0.0	0	0	0	0	0	0	0	0	0	0	0	0	0	0	0	0	0	0	L	3-17
2020 TO	TALS	2-0	1	1	0	0.0	0.0	0	0	0	0	0	0	0	0	0	0	0	0	0	0	0	0	0	0	1-1	



- Re-signed (four-year deal) with the Ravens on 3/16/21
- Tyus Bowser was selected by the Ravens in the second round (47th overall) of the 2017 NFL Draft

— HONORS —

Pepsi Rookie of the Week (Week 2, 2017)

— CAREER HIGHLIGHTS —

- Recorded 3 INTs in 2020, marking a career high and the second most on the team (Marcus Peters - 4)
- In 2020, produced career highs with 34 tackles, 4 TFL, 14 QBHs, 3 INTs and 5 PD, while adding 2 sacks for the NFL's No. 2 scoring defense (18.9 ppg) and No. 2 third-down defense (34.0%)
- In 2019, posted 20 tackles, 5 sacks (-35 yards), 2 PD, 1 FF and 1 FR-TD, helping Baltimore's defense rank No. 3 in points (17.6) and No. 4 in yards (300.6) allowed per game...The Ravens' 6 defensive TDs tied Tampa Bay for No. 1 in the NFL
- Posted a 33-yard FR-TD the first TD of his career in the 49-13 win at Cin. (11/10/19)
- Registered his first-career INT (returned for 27 yards) and tallied 1 sack vs. Cle. (9/17/17)

— PERSONAL —

- Played shooting guard on the Houston basketball team during the 2013-14 and 2014-15 seasons
- Said that his basketball background has helped with his ability to play coverage linebacker
- Graduated with a degree in retailing & consumer science

2020: (BALTIMORE RAVENS – 16/2, 2/0)

- Produced career highs with 34 tackles, 4 TFL, 14 OBHs, 3 INTs and 5 PD, while adding 2 sacks for the NFL's No. 2 scoring defense (18.9 ppg) and No. 2 third-down defense (34.0%)
- Recorded 2 tackles on defense and added 1 special teams stop in the 20-13 Wild Card Playoff win at Ten. (1/10/21)...Baltimore limited Tennessee to 4-of-12 (33%) on third down and held Derrick Henry to 40 rushing yards on 18 carries (2.2 ypc)
- Registered 3 solo tackles, 1 TFL and 1 QBH in the 38-3 win at Cin. (1/3/21), helping limit the Bengals' passing attack to 48 yards, marking the fewest net passing yards allowed in Ravens single-game franchise history...The defense held starting QB Brandon Allen to a passer rating of 0.0, marking the third time in franchise history that feat has been accomplished (Nathan Peterman 9/9/18; Eli Manning 12/12/04)...Baltimore registered its fifth-consecutive victory to earn the franchise's third-straight playoff berth

- Notched 3 tackles (1 solo) and his third INT of the season notching three in four games in the 47-42 win at Cle. (12/14)...Returned the pick 17 yards to the Cleveland 1-yard line, allowing RB J.K. Dobbins to jolt into the end zone on the next play
- Registered 3 tackles, a career-high 3 QBHs and a red zone INT at Pit. (12/2)...It marked his second-consecutive game with a takeaway...Also helped stop Pittsburgh short of the end zone on 3-of-4 goal-to-go possessions
- Made 2 tackles and secured his second-career INT, returning it 25 yards to the Titans' 22-yard line, vs. Ten. (11/22)...His takeaway led to a 30-yard FG by K Justin Tucker, giving Baltimore its first points of the game
- Tallied 4 tackles (2 solo) and 1 QBH in the 27-3 win vs. Cin (10/11)...The Ravens finished with 15 QBHs
- Produced 1 sack for the second-consecutive game, marking his first career back-to-back performance with a sack, in the 33-16 win at Hou. (9/20)...Also helped limit the Texans' offense to 5-of-14 (36%) on third down, en route to Baltimore's 14th-consecutive regular season victory
- Collected a fourth-down sack (-14 yards), 2 solo tackles, 1 QB hit and 1 PD in the season-opening victory vs. Cle. (9/13)...Baltimore's defense limited Cleveland to 0-for-3 on fourth down and 3-of-12 (25%) on third down

2019: (BALTIMORE RAVENS – 16/0, 1/0)

- Totaled 20 tackles, 5 sacks (-35 yards), 2 PD, 1 FF and 1 FR-TD in 2019, helping Baltimore's defense rank No. 3 in points (17.6) and No. 4 in yards (300.6) allowed per game...The Ravens' 6 defensive TDs tied (TB) for No. 1 in the NFL
- Posted a strip-sack (-11 yards) of QB Sam Darnold, whose fumble was recovered by DE Jihad Ward and led to WR Marquise Brown's 24-yard TD on the ensuing possession, in the 42-21 win vs. NYJ (12/12)
- Totaled 3 tackles, including a career-high 2 sacks (-10 yards), helping limit the Texans to 232 total yards in the 41-7 victory vs. Hou. (11/17)
- Picked up a QB Ryan Finley fumble forced by FB/DL Pat Ricard and ran to the end zone for a 33-yard score – the first TD of his career – in the 49-13 win at Cin. (11/10)
- Recorded a career-high 3 tackles in the victory at Sea. (10/20)
- Registered his second sack (-9 yards) of the season for a defense that held the Bengals to 250 yards in the 23-17 victory vs. Cin. (10/13)
- Part of a defense that allowed just 269 total yards in the 26-23 OT victory at Pit. (10/6)
- Sacked QB Baker Mayfield (-5 yards) vs. Cle. (9/29)

54 TYUS BOWSER

- Part of a defense that limited the Cardinals to 20 rushing yards and 2-of-11 (18%) on third down vs. Ari. (9/15)
- Recorded 1 tackle and 1 QBH for a defense that allowed just 200 yards of offense in the Week 1 victory at Mia. (9/8)

2018: (BALTIMORE RAVENS – 15/0, 1/0)

- Produced 6 special teams tackles, also tallying 5 tackles from scrimmage and a half-sack for the league's No. 1 overall (292.9 ypg) and No. 2 scoring (17.9 ppg) defense
- Registered a half-sack (-2 yards), helping the Ravens hold the Bengals to 255 total yards – including 48 rushing – in the 24-21 win vs. Cin. (11/18)
- Recorded 1 tackle and a TFL for a defense that registered 6 sacks, 2 INTs and limited the Bills to just 153 yards of offense in the 47-3 season-opening win vs. Buf. (9/9)

2017: (BALTIMORE RAVENS – 16/0)

- Totaled 9 tackles (7 solo), 3 sacks (-13 yards), 1 INT (returned 27 yards) and 3 PD for a unit that led the league in both takeaways (34) and INTs (22)...Saw action in all 16 games as a rookie
- Recorded the third QB drop of his career, sacking Ben Roethlisberger (-6 yards) at Pit. (12/10)
- Recorded 1 sack (-5 yards) for a defense that posted a shutout and allowed a season-low 196 yards in a 40-0 win vs. Mia. (10/26)

- Registered his first-career INT (returned for 27 yards) and registered 1 sack vs. Cle. (9/17)...It marked the 17th time in Ravens history that a defender posted at least 1 sack and 1 INT in a game...Additionally, Bowser and S Dawan Landry (12/24/06 vs. Pit.) are the only Ravens rookies to accomplish the feat...Earned Pepsi Rookie of the Week honors
- Posted his first-career tackle for a defense that forced 5 turnovers (4 INTs and 1 FR) and posted the 11th shutout in team history in the 20-0, season-opening win at Cin. (9/10)

— COLLEGE —

- Played in 48 games (23 starts) during his four-year career at Houston, recording 136 tackles (70 solo), 21.5 sacks (-144 yards), 27.5 TFL, 2 INTs, 8 PD, 3 FFs and 2 FRs
- Finished his career ranked seventh on the Houston's all-time sacks list (21.5 sacks)
- Recorded the second-most TFL (12) and tied for the most sacks (8.5) despite missing five games as a senior in 2016...Was named second-team American Athletic Conference and second-team All-AAC by *Phil Steele* his senior year

- HIGH SCHOOL -

 Prepped at John Tyler (Tyler, TX) HS, where he was named the 16-4A District Defensive MVP, ETSN 4A co-Defensive Player of the Year and AP Class 4A first-team All-State for his senior campaign that included 59 tackles and 24 sacks



— BOWSER'S COMMUNITY IMPACT —

- Participated in virtual programming for the Ravens' annual Beach Bash fan convention (2020)
- Joined teammates to converse and play games (virtually) during the Ravens' A Purple Evening, the team's annual event dedicated to female fans (2020)
- Joined teammates to sign autographs and play games during the Ravens' *A Purple Evening*, the team's annual event dedicated to female fans (2019)
- Alongside teammates, participated as a celebrity bowler in Anthony Levine Sr.'s Celebrity Bowling Night to benefit his 4every1 Foundation (2019)
- Participated in the organization-wide day of service, Caw to Action a celebration of the NFL's Huddle for 100 initiative (2019)
- Participated in Anthony Levine Sr.'s 10th Annual Home Run Derby & Softball Game with Ravens teammates (2019)
- Assisted with director of player engagement Jameel McClain's 53 Families Foundation Football & Fitness Clinic (2019)
- Participated in the Ravens' Signature Project with M&T Bank to renovate the facility and visit with children at the Webster Kendrick Boys & Girls Club in Baltimore (2019)
- Annually hosts his Tyus Bowser Football Camp each June in Tyler, Texas (2018-19)
- Participated in the team's KaBoom! playground build in the Douglass Homes neighborhood alongside teammates, Ravens staff and volunteers (2018)...Also joined in refurbishing a Boys & Girls Club in Northwest Baltimore (2019)
- Has twice (2018-19) attended the Ravens' annual Beach Bash fan convention in Ocean City, MD
- Joined the 2017 rookie class at the Helping Up Mission men's shelter in Baltimore City, visiting with and serving dinner to members of the community
- Participated in the Rayens' "Sip' N Paint" event for breast cancer survivors and those still undergoing treatment (2017)
- Joined Ravens alumni and teammates Jameel McClain's 53 Families Thanksgiving event to serve a warm meal to families in need during the holiday (2017-18)
- Joined teammates as a celebrity shopper during former teammate Benjamin Watson's Big BENefit Holiday Shopping Event (2017)

54 TYUS BOWSER

			ΤY	US .	BOV	VSE	R'S N	FL RE	GULA	R SEA	ASON	DEFL	ENSIV	E 51	ATI	STIC	S									
							TA	CKLES	3			I	NTERC	EPTI	ONS		FU	MBL	ES		;	ST			MIS	C
DATE	TEAM	GP G	S	TK	S	Α	TFL	YDS	SK	YDS	QBH	NO	YDS	LG	TD	PD	FF	FR	YDS	TK	S	Α	FF	FR	S	Α
2017	Ravens	16	0	9	7	2	3	13	3.0	13.0	4	1	27	27	0	3	0	0	0	2	2	0	0	0	0	0
2018	Ravens	15	0	5	2	3	1	25	0.5	2.0	1	0	0	0	0	0	0	0	0	6	4	2	0	0	0	0
2019	Ravens	16	0	20	16	4	3	24	5.0	35.0	10	0	0	0	0	2	1	1	33	4	4	0	0	0	0	0
2020	Ravens	16	2	34	17	17	4	26	2.0	23.0	14	3	53	25	0	5	0	0	0	0	0	0	0	0	0	0
NFL TO	TALS	63	2	68	42	26	11	88	10.5	73.0	29	4	80	27	0	10	1	1	33	12	10	2	0	0	0	0

				TYL	IS E	30V	/SER'	'S NFL	. POS	STSEA	SON L	DEFE	NSIVE	STA	ATIST	TICS										
							T/	ACKLES	3			I	NTERC	EPTI	ONS		FU	MBLI	ES			ST			MIS	С
DATE	TEAM	GP	GS	TK	S	Α	TFL	YDS	SK	YDS	QBH	NO	YDS	LG	TD	PD	FF	FR	YDS	TK	S	Α	FF	FR	S	Α
2018	Ravens	1	0	0	0	0	0	0	0.0	0.0	1	0	0	0	0	0	0	0	0	0	0	0	0	0	0	0
2019	Ravens	1	0	0	0	0	0	0	0.0	0.0	0	0	0	0	0	1	0	0	0	0	0	0	0	0	0	0
2020	Ravens	2	0	3	2	1	1	2	0.0	0.0	0	0	0	0	0	1	0	0	0	1	1	0	0	0	0	0
NFL TO	TALS	4	0	3	2	1	1	2	0.0	0.0	1	0	0	0	0	2	0	0	0	1	1	0	0	0	0	0

SINGLE-GAME HIGHS: DEFENSIVE

Total Tackles 5 vs. Jacksonville Jaguars, Dec 20, 2020 **Sacks** 2.0 vs. Houston Texans, Nov 17, 2019

Passes Defensed 1 at Cleveland Browns, Dec 14, 2020

...9 more at 1.

Forced Fumbles 1 vs. New York Jets, Dec 12, 2019
Fumble Recoveries 1 at Cincinnati Bengals, Nov 10, 2019

Tackles For Loss 1 at Cincinnati Bengals, Jan 03, 2021

...10 more at 1.

Interceptions 1 at Cleveland Browns, Dec 14, 2020

...3 more at 1.

Interception Return Yards 27 vs. Cleveland Browns, Sep 17, 2017 Special Teams Tackles 1 at Buffalo Bills, Dec 08, 2019

...11 more at 1.

Longest Opponent's Fumble Return 33 at Cincinnati Bengals, Nov 10, 2019

2020 GAME-BY-GAME REGULAR-SEASON STATISTICS (RAVENS)

						TA	CKLES	•			IN	ITERC	EPTI	ONS		FU	MBL	ES			ST			MIS	C		
DATE	OPPONENT	P/S	TK	S	Α	SK	YDS	TFL	YDS	QBH	NO	YDS	LG	TD	PD	FF	FR	YDS	TK	S	Α	FF	FR	S	Α	W/L	SCORE
09/13	Browns	Р	2	2	0	1.0	14.0	1	14	1	0	0	0	0	1	0	0	0	0	0	0	0	0	0	0	W	38-6
09/20	at Texans	Р	3	3	0	1.0	9.0	1	9	2	0	0	0	0	0	0	0	0	0	0	0	0	0	0	0	W	33-16
09/28	Chiefs	Р	2	2	0	0.0	0.0	0	0	1	0	0	0	0	0	0	0	0	0	0	0	0	0	0	0	L	20-34
10/04	at Washington	Р	2	1	1	0.0	0.0	1	1	1	0	0	0	0	0	0	0	0	0	0	0	0	0	0	0	W	31-17
10/11	Bengals	Р	4	2	2	0.0	0.0	0	0	1	0	0	0	0	0	0	0	0	0	0	0	0	0	0	0	W	27-3
10/18	at Eagles	Р	0	0	0	0.0	0.0	0	0	2	0	0	0	0	0	0	0	0	0	0	0	0	0	0	0	W	30-28
11/01	Steelers	Р	1	0	1	0.0	0.0	0	0	1	0	0	0	0	1	0	0	0	0	0	0	0	0	0	0	L	24-28
11/08	at Colts	Р	0	0	0	0.0	0.0	0	0	0	0	0	0	0	0	0	0	0	0	0	0	0	0	0	0	W	24-10
11/15	at Patriots	Р	0	0	0	0.0	0.0	0	0	0	0	0	0	0	0	0	0	0	0	0	0	0	0	0	0	L	17-23
11/22	Titans	Р	2	0	2	0.0	0.0	0	0	0	1	25	25	0	1	0	0	0	0	0	0	0	0	0	0	L	24-30+
12/02	at Steelers	Р	3	0	3	0.0	0.0	0	0	3	1	11	11	0	1	0	0	0	0	0	0	0	0	0	0	L	14-19
12/08	Cowboys	S	4	1	3	0.0	0.0	0	0	0	0	0	0	0	0	0	0	0	0	0	0	0	0	0	0	W	34-17
12/14	at Browns	Р	3	1	2	0.0	0.0	0	0	0	1	17	17	0	1	0	0	0	0	0	0	0	0	0	0	W	47-42
12/20	Jaguars	Р	5	2	3	0.0	0.0	0	0	0	0	0	0	0	0	0	0	0	0	0	0	0	0	0	0	W	40-14
12/27	Giants	Р	0	0	0	0.0	0.0	0	0	1	0	0	0	0	0	0	0	0	0	0	0	0	0	0	0	W	27-13
01/03	at Bengals	S	3	3	0	0.0	0.0	1	2	1	0	0	0	0	0	0	0	0	0	0	0	0	0	0	0	W	38-3
2020 TO	TALS	16-2	34	17	17	2.0	23.0	4	26	14	3	53	25	0	5	0	0	0	0	0	0	0	0	0	0	11-5	
+ - Overtin	ne																										

						T.	ACKLE	ES			II	NTERC	EPT	IONS		FL	JMBL	.ES			ST			MIS	C		
DATE	OPPONENT	P/S	TK	S	Α	SK	YDS	TFL	YDS	QBH	NO	YDS	LG	TD	PD	FF	FR	YDS	TK	S	Α	FF	FR	S	Α	W/L	SCORE
01/10	at Titans	Р	2	1	1	0.0	0.0	0	0	0	0	0	0	0	0	0	0	0	1	1	0	0	0	0	0	W	20-13
01/16	at Bills	Р	1	1	0	0.0	0.0	1	2	0	0	0	0	0	1	0	0	0	0	0	0	0	0	0	0	L	3-17
2020 TC	TALS	2-0	3	2	1	0.0	0.0	1	2	0	0	0	0	0	1	0	0	0	1	1	0	0	0	0	0	1-1	

 Miles Boykin was selected by the Ravens in the third round (93rd overall) of the 2019 NFL Draft...Was the second of two Ravens' picks in the third round (OLB Jaylon Ferguson)

— CAREER HIGHLIGHTS —

- Registered a career-high 4 TD receptions in 2020
- In 2020, played in all 16 games (13 starts), registering a career-high 19 receptions for 266 receiving yards and 4 TDs for the NFL's seventh-best scoring offense (29.3 ppg) and fourth-best third-down offense (48.8%)...Also contributed as an integral blocker in the Ravens' top-ranked rushing attack (191.9 ypg), which produced the third-most yards (3,071) ever in a 16-game NFL season
- Finished his rookie season (2019) with 13 catches for 198 yards and 3 TDs, helping the Ravens produce the league's No. 1 scoring offense (33.2 ppg)
- Hauled in 2 receptions, including a 50-yarder that set up a K Justin Tucker FG, for a career-high 55 yards in the 30-16 win at Sea. (10/20/19)
- In his NFL debut, posted a 5-yard TD on his first-careerreception in the 59-10, season-opening victory at Mia. (9/8/19)...Helped the Ravens set single-game franchise records in yards (643) and points (59)

- PERSONAL -

- Wore No. 81 in college in honor of Calvin Johnson, one of his favorite receivers, and his brother and teammate, George, who gave him the number in high school after an injury halted his football career
- Graduated with a degree in marketing

2020: (BALTIMORE RAVENS – 16/13, 2/2)

- Played in all 16 games (13 starts), registering a career-high 19 receptions for 266 receiving yards and 4 TDs for the NFL's seventh-best scoring offense (29.3 ppg) and fourth-best thirddown offense (48.8%)...Also contributed as an integral blocker in the Ravens' top-ranked rushing attack (191.9 ypg), which produced the third-most yards (3,071) ever in a 16game NFL season
- Made his first-career postseason start in the 20-13 Wild Card Playoff win at Ten. (1/10/21)...Helped block for an offense that totaled a postseason franchise-record 236 rushing yards and a 6.7 yards-per-carry mark
- Made a 43-yard TD reception for his career-high fourth scoring grab of the season in the 38-3 win at Cin. (1/3/21)...Helped the Ravens convert on 11-of-17 (65%) third downs and register their fifth-consecutive victory to earn the franchise's third-straight playoff berth

- Made a leaping 4-yard touchdown catch to put the Ravens up by 9 in the 40-14 win vs. Jax. (12/20)...It marked his third TD of the season, matching his career high set as a rookie in 2019
- Secured a career-long 38-yard TD reception on Baltimore's first play following an ILB Patrick Queen INT vs. Dal. (12/8)...It marked the fifth receiving TD of his career and his second score this season
- Capped off a 9-play 75-yard drive with a 6-yard TD reception in the back corner of the end zone to give Baltimore its first points vs. Pit. (11/1)...Totaled 2 receptions for 20 yards and 1 TD...Also helped block for a Baltimore rushing attack that produced 265 rushing yards
- Caught a 15-yard throw from P Sam Koch on a fake punt in the 31-17 win at Was. (10/4)...The fourth-down conversion eventually led to a Ravens TD
- Collected a career-high 4 catches for 38 yards in the 33-16 win at Hou. (9/20)...Also made key blocks in the run game, helping the rushing attack produce 230 yards

2019: (BALTIMORE RAVENS – 16/11, 1/0)

- Finished with 13 catches for 198 yards and 3 TDs, helping the Ravens produce the NFL's No. 1 scoring offense (33.2 ppg)
- Helped the Ravens set new single-season franchise records for total TDs (64), points (531), rushing yards (3,296) and total net yards (6,521)
- Caught a 5-yard TD pass from QB Lamar Jackson, marking his third TD of the season, in the 42-21 win vs. NYJ (12/12)
- Caught 2 passes and led the Ravens in receiving yards (54) as part of the team's 480 yards of offense in the 45-6 win at LAR (11/25)
- Hauled in 2 receptions, including a 50-yarder that set up a K Justin Tucker FG, for a career-high 55 yards in the 30-16 win at Sea. (10/20)
- Posted a career-high 3 receptions for 32 yards, including a 9vard TD, vs. Cle. (9/29)
- In his NFL debut, posted a 5-yard TD on his first-careerreception in the 59-10 win at Mia. (9/8)...The Ravens set single-game franchise records in yards (643) and points (59)

— COLLEGE —

- Finished his college career with 77 receptions for 1,206 yards (15.7 avg.) and 11 TDs
- In his senior season, named Notre Dame Offensive Player of the Year after leading the team with 872 receiving yards and 8 TDs on 59 catches
- Recorded at least 1 TD catch in six-straight games in 2018, the longest streak by an Irish WR since Will Fuller in 2014

80 MILES BOYKIN

 Named the 2018 Citrus Bowl MVP after snagging a gamewinning 55-yard TD catch with one hand to help Notre Dame secure a 21-17, come-from-behind victory vs. LSU

— HIGH SCHOOL —

- Prepped at Providence Catholic (New Lenox, IL), where he caught 65 passes for 1,035 yards (15.9 avg.) and 19 TDs as a senior, en route to the Illinois Class 7A state title... Caught 51 passes as junior in 2013 for 730 yards and 13 TDs
- Named Illinois Player of the Year by Champaign News-Gazette and awarded first-team honors on Chicago Tribune and Champaign News-Gazette All-State teams and Chicago Sun-Times All-Area team (2014)
- Also played basketball, leading the Celtics to a Catholic League Championship and a regional title as a senior





— BOYKIN'S COMMUNITY IMPACT —

- Participated in Crucial Catch PSA to encourage fans to get early detection cancer screenings (2020)
- Joined teammates to converse and play games (virtually) during the Ravens' A Purple Evening, the team's annual event dedicated to female fans (2020)
- Hosted virtual meet & greets with fans to raise money for the United Way's COVID-19 Relief Fund (2020)
- Attended the Ravens' annual Holiday Helpers event at Target to shop for gifts with Baltimore youth in need (2019)
- Supported teammates Willie Snead IV and former teammate Seth Roberts at their Turkey Giveaway at Zion Baptist Church for Baltimore City residents during Thanksgiving (2019)
- Supported children of service members at Fort Meade by participating in the Ravens' Salute to Service Military Kids Clinic (2019)
- Alongside teammates, participated in the St. John Baptist 5K Run, Walk and Roll/Walk for Bobbi Engram Foundation, hosted by tight ends coach Bobby Engram (2019)
- Signed autographs and played games at the Ravens' A Purple Evening, the team's annual event dedicated to female fans (2019)
- Participated as a celebrity bowler in Anthony Levine Sr.'s Celebrity Bowling Night to benefit his 4every1 Foundation (2019)
- Participated in the organization-wide day of service, Caw to Action a celebration of the NFL's Huddle for 100 initiative (2019)
- Participated in Anthony Levine Sr.'s 10th Annual Home Run Derby & Softball Game with Ravens teammates (2019)
- Participated in the Ravens' Signature Project with M&T Bank to renovate the facility and visit with children at the Webster Kendrick Boys & Girls Club in Baltimore (2019)

			MILES B	OYKIN'S N	FL REGULA	R SEASON	RUSHING/	RECEIVIN	G STATIS1	TICS			
					REC	EIVING				RU	SHING		
DATE	TEAM	GP	GS	NO.	YDS.	AVG.	LG	TD	NO.	YDS.	AVG.	LG	TD
2019	Ravens	16	11	13	198	15.2	50	3	0	0	0.0	0	0
2020	Ravens	16	13	19	266	14.0	43t	4	0	0	0.0	0	0
NFL TO	TALS	32	24	32	464	14.5	50	7	0	0	0.0	0	0

80 MILES BOYKIN

			MILES	BOYKIN'S	NFL POST	SEASON RU	SHING/RE	CEIVING	STATISTIC	5			
					REC	EIVING				RUS	SHING		
DATE	TEAM	GP	GS	NO.	YDS.	AVG.	LG	TD	NO.	YDS.	AVG.	LG	TD
2019	Ravens	1	0	3	26	8.7	13	0	0	0	0.0	0	0
2020	Ravens	2	2	3	20	6.7	11	0	0	0	0.0	0	0
NFL TO	TALS	3	2	6	46	7.7	13	0	0	0	0.0	0	0

SINGLE-GAME HIGHS: RECEIVING

Receptions Receiving Yards Longest Receptions 4 at Houston Texans, Sep 20, 2020 55 at Seattle Seahawks, Oct 20, 2019 50 at Seattle Seahawks, Oct 20, 2019 **Receiving TDs**

1 at Cincinnati Bengals, Jan 03, 2021

...6 more at 1.

Special Teams Tackles 1 at Cleveland Browns, Dec 14, 2020

...1 more at 1.

Receiving Average

12.3 vs. Cleveland Browns, Sep 13, 2020

2020 GAME-BY-GAME REGULAR-SEASON STATISTICS (RAVENS)

				REC	EIVING				RUS	SHING				
DATE	OPPONENT	P/S	NO.	YDS.	AVG.	LG	TD	NO.	YDS.	AVG.	LG	TD	W/L	SCORE
09/13	Browns	S	3	37	12.3	25	0	0	0	0.0	0	0	W	38-6
09/20	at Texans	S	4	38	9.5	14	0	0	0	0.0	0	0	W	33-16
09/28	Chiefs	P	1	8	8.0	8	0	0	0	0.0	0	0	L	20-34
10/04	at Washington	S	2	28	14.0	15	0	0	0	0.0	0	0	W	31-17
10/11	Bengals	P	0	0	0.0	0	0	0	0	0.0	0	0	W	27-3
10/18	at Eagles	S	1	11	11.0	11	0	0	0	0.0	0	0	W	30-28
11/01	Steelers	S	2	20	10.0	14	1	0	0	0.0	0	0	L	24-28
11/08	at Colts	S	1	11	11.0	11	0	0	0	0.0	0	0	W	24-10
11/15	at Patriots	S	0	0	0.0	0	0	0	0	0.0	0	0	L	17-23
11/22	Titans	P	0	0	0.0	0	0	0	0	0.0	0	0	L	24-30+
12/02	at Steelers	S	0	0	0.0	0	0	0	0	0.0	0	0	L	14-19
12/08	Cowboys	S	1	38	38.0	38t	1	0	0	0.0	0	0	W	34-17
12/14	at Browns	S	1	15	15.0	15	0	0	0	0.0	0	0	W	47-42
12/20	Jaguars	S	1	4	4.0	4t	1	0	0	0.0	0	0	W	40-14
12/27	Giants	S	1	13	13.0	13	0	0	0	0.0	0	0	W	27-13
01/03	at Bengals	S	1	43	43.0	43t	1	0	0	0.0	0	0	W	38-3
2020 TO	TALS	16-13	19	266	14.0	43T	4	0	0	0.0	0	0	11-5	
+ - Overtin	ne													

2020 GAME-BY-GAME POSTSEASON STATISTICS (RAVENS)

				REC	EIVING				RU:	SHING				
DATE	OPPONENT	P/S	NO.	YDS.	AVG.	LG	TD	NO.	YDS.	AVG.	LG	TD	W/L	SCORE
01/10	at Titans	S	0	0	0.0	0	0	0	0	0.0	0	0	W	20-13
01/16	at Bills	S	3	20	6.7	11	0	0	0	0.0	0	0	L	3-17
2020 TO	TALS	2-2	3	20	6.7	11	0	0	0	0.0	0	0	1-1	



115

- Placed on Injured Reserve (knee) on 11/17/20
- Signed a three-year extension with the Ravens on 3/7/19
- Selected by the Ravens in the fifth round (171st overall) of the 2015 NFL Draft
- Was the first of two Baltimore draft picks in the fifth round (G Robert Myers, 176th)

— CAREER HIGHLIGHTS —

- In 2020, started all nine games in which he appeared, recording 14 receptions for 113 yards and 2 TDs before suffering a season-ending knee injury in Week 10...Helped block for the NFL's No. 1 rushing attack (191.9 ypg), which produced the third-most yards (3,071) ever in a 16-game NFL season...Baltimore owned the seventh-best scoring offense (29.3 ppg) and fourth-best third-down offense (48.8%)...The Ravens also tallied a franchise-record 24 rushing TDs
- In 2019, recorded career-highs in receiving yards (321), receptions (31) and receiving TDs (2), helping the Ravens produce the league's No. 1 scoring offense (33.2 ppg)...Was a key run-blocker, assisting Baltimore in setting a new NFL single-season record for rushing yards (3,296)...Baltimore also became the first team in NFL history to average at least 200 rushing (206.0) and 200 net passing (201.6) yards per game in a season
- In 2019, helped the Ravens set new single-season franchise records for total TDs (64), points (531), rushing yards (3,296) and total net yards (6,521)
- Posted a career-high 78 yards on 4 catches in the victory at Cin. (11/10/19)
- Scored his first pro TD (on a 5-yard pass from QB Lamar Jackson) on the 91st reception of his five-year career in the 37-20 victory vs. NE (11/3/19)
- In 2018, posted 23 receptions for a then-career-high 213 yards, helping the Ravens' offense produce a then-singleseason team-record 5,999 total net yards
- In 2017, posted 28 catches for 213 yards, helping Baltimore post the NFL's No. 9 scoring attack (24.7 ppg)
- Recorded 44 receiving yards on 6 receptions (7.3 avg.) in 2016, helping QB Joe Flacco post a franchise-record 4,317 passing yards
- Registered 153 yards on 18 receptions (8.5 avg.) for the league's No. 8 passing attack (266.9 ypg), which gained a single-season franchise-record 4,271 net passing yards, as a rookie in 2015

— PERSONAL —

- Has two sisters who were college athletes: Lauren was a four-year starter in basketball at Muhlenberg (PA) College, while Kate played soccer for two seasons at Susquehanna (PA) University
- Favorite hobbies are fishing and building remote-controlled cars and planes
- Nick and his wife, Kristina, have a son, Broc Ryan (1) and a newborn daughter, Blakely Grace.
- Went to long-snapping camps in high school, initially thinking he would be primarily a long snapper in college

2020: (BALTIMORE RAVENS – 9/9, INJURED RESERVE)

- Started all nine games in which he appeared, recording 14 receptions for 113 yards and 2 TDs before suffering a season-ending knee injury in Week 10...Helped block for the NFL's No. 1 rushing attack (191.9 ypg), which produced the third-most yards (3,071) ever in a 16-game NFL season...Baltimore owned the seventh-best scoring offense (29.3 ppg) and fourth-best third-down offense (48.8%)...The Ravens also tallied a franchise-record 24 rushing TDs
- Played an integral role as a blocker in Baltimore's rushing attack before suffering a season-ending knee injury in the third quarter at NE (11/15)
- Led the team with a season-high 46 yards on 4 receptions in the win at Ind. (11/8)...Baltimore scored 17 unanswered in the second half to capture the victory and set an NFL record with its 31st-straight game scoring at least 20 points
- Totaled 3 receptions for 33 yards and 1 TD in the 30-28 win at Phi. (10/18)...His 7-yard TD reception capped-off Baltimore's 9-play, 47-yard opening drive...Boyle's 2 TD receptions this season already match his single-season high set in 2019
- Caught a fourth quarter 5-yard TD pass from QB Lamar Jackson to make it a one-score game vs. KC (9/28)...Also helped Baltimore rush for 158 yards on 21 attempts, producing a 7.5 yards per carry average, which stands as the third-highest single-game clip in franchise history (8.37 vs. Cle. on 9/14/03 & 7.7 vs. Det. on 12/13/09)

2019: (BALTIMORE RAVENS – 16/15, 1/1)

- Posted career highs in receiving yards (321), catches (31) and receiving TDs (2), helping Baltimore produce the league's No. 1 scoring offense (33.2 ppg)
- Was a key run-blocker, assisting the Ravens in setting a new NFL single-season record for rushing yards (3,296)...Baltimore became the first team in NFL history to average at least 200 rushing (206.0) and 200 net passing (201.6) yards per game in a season

86 NICK BOYLE

- Helped the Ravens set new single-season franchise records for total TDs (64), points (531), rushing yards (3,296) and total net yards (6,521)
- Posted a 3-yard TD catch and helped the Ravens clinch a playoff berth in the 24-17 win at Buf. (12/8)
- Posted a career-high 78 yards on 4 catches to help the Ravens produce 379 yards in the 49-13 win at Cin. (11/10)
- Scored his first pro TD (on a 5-yard pass from QB Lamar Jackson) on the 91st reception of his five-year career in the 37-20 victory vs. NE (11/3)...Led the Ravens in receptions (5) for 27 yards
- Helped the Ravens set single-game franchise records in yards (643) and points (59) in the 59-10, season opening victory at Mia. (9/8)

2018: (BALTIMORE RAVENS – 16/13, 1/0)

- Posted 23 receptions for a then-career-high 213 yards, helping the Ravens produce a then-single-season teamrecord 5,999 total net yards
- Recorded 36 receiving yards on 4 catches 2 of which gained first downs – in the 24-21 win vs. Cin. (11/18)
- Started and posted 36 receiving yards on 3 catches in the 26-14 win at Pit. (9/30)...Baltimore's offense tallied 451 total yards, the most ever by a Ravens' team at Pittsburgh
- Started and posted a then-career high in receiving yards (40) and tied a then-career high in long gain (25) on 3 catches in the 47-3 season-opening win vs. Buf. (9/9)

2017: (BALTIMORE RAVENS – 15/11)

- Registered 28 receptions for 203 yards, helping the Ravens produce the NFL's ninth-ranked scoring attack (24.7 ppg)...Over the last nine games of the season, Baltimore averaged the league's second-most points per contest (29.4)
- Produced 4 catches for 29 yards and helped pave the way for 174 rushing yards in a 40-0 win vs. Mia. (10/26)
- Started and caught a 14-yard pass in the 20-0, seasonopening victory at Cin. (9/10)

2016: (BALTIMORE RAVENS – 6/0)

- Played in the final six games after being activated to the 53-man roster from the Commissioner's Permission Exempt List on 11/26/16...Tallied 6 receptions for 44 yards in helping QB Joe Flacco record a single-season franchise-record 4,317 passing yards
- Posted his first catch of the season with a 20-yard reception on a scoring drive, finishing with 24 receiving yards on 2 receptions in the 38-6 win vs. Mia. (12/4)
- Saw action from scrimmage and on special teams in the 19-14 victory vs. Cin. (11/27) after being activated to the Ravens' 53-man roster on 11/26

2015: (BALTIMORE RAVENS – 11/2)

- Registered 153 yards on 18 receptions (8.5 avg.) for the league's No. 8 passing attack (266.9 ypg), which gained a then-single-season franchise-record 4,271 net passing yards
- Caught a QB Joe Flacco pass to convert a 2-point attempt and posted 20 yards on 2 receptions at Ari. (10/26)
- In his first NFL start, posted 12 receiving yards on 3 catches for an offense that scored 16 unanswered points in the 23-20, OT victory at Pit. (10/1)...Secured a key 7-yard reception to convert a first down on fourth-and-1 on a drive that ended in a K Justin Tucker FG in the fourth quarter

— COLLEGE —

- Played in 41 games (36 starts) at Delaware, catching 101 passes for 984 yards (9.7 avg.) and 12 TDs...Became the alltime leader among TEs for receptions and ranked No. 2 in receiving yards and TDs
- Posted 37 catches for 304 yards and 4 TDs as a senior in 2014, earning first-team All-CAA and second-team (The Sports Network) and third-team (Beyond Sports Network) All-America recognition
- Majored in economics

- HIGH SCHOOL -

- Prepped at High Point Regional (Sussex, NJ) HS, where he was a three-year starter on both sides of the ball
- Earned first-team All-Conference honors on defense as a senior, posting a single-season school record 10 sacks
- Was also an All-Conference selection in basketball, serving as a three-year starter and team captain

86 NICK BOYLE



— BOYLE'S COMMUNITY IMPACT —

- Surprised 2020 Touchdown for Teachers award recipient, Katie McDonald, with a congratulatory virtual meet & greet (2020)
- Participated in the Ravens' virtual celebration video for students in the Class of 2020
- Along with his wife, Christina, made a \$25,000 donation to the Maryland Food Bank that provided 75,000 meals to those affected by the COVID-19 health crisis (2020)
- Continued support of Special Olympics Maryland by attending the Polar Bear Plunge (2020)
- Supported former teammate Hayden Hurst at the Hayden Hurst Family Foundation Fundraiser at Harryman House, benefitting mental health awareness in adolescents and teenagers (2019)
- Participated in the organization-wide day of service, Caw to Action a celebration of the NFL's Huddle for 100 initiative (2019)
- Attended the Ravens' annual Holiday Helpers event at Target to shop for gifts with Baltimore youth in need (2018)
- Continued to promote the NFL and Ravens' PLAY 60 initiative by participating in the PLAY 60 Caravan at Rodgers Forge Elementary School (2018) and Friendship Valley Elementary School (2019)
- Alongside teammates, participated as a celebrity bowler in Anthony Levine Sr.'s Celebrity Bowling Night to benefit his 4every1
 Foundation (2018)
- Participated in the Players Philanthropy Fund's Second Annual Beltway Boards & Brews Cornhole Tournament at the Baltimore Museum of Industry (2018)
- Participated in Special Olympics Maryland's Howard County Inspiration Walk (2018)
- Supported the NFL and Ravens' PLAY 60 initiative, the movement for a more active generation, by participating in the team's PLAY 60 All Abilities Clinic with over 100 athletes from Special Olympics Maryland (2017-19)
- Joined teammates and Ravens staff members to renovate Mary Ann Winterling Elementary School in downtown Baltimore (2017)
- Joined teammates as a celebrity shopper during former player Benjamin Watson's Big BENefit Holiday Shopping Event (2017)
- Joined teammates to sign autographs and play games during the Ravens' *A Purple Evening*, the team's annual event dedicated to female fans (2017, 2019)
- Supported the Cecil County Special Olympics by attending the Pine Grove Inn's annual chili cook-off (2016)
- Attended the Goodwill Gridiron Halloween party to benefit Goodwill Industries of the Chesapeake (2015)

	NICK BOYLE'S NFL REGULAR SEASON RUSHING/RECEIVING STATISTICS												
			RECEIVING RUSHING										
DATE	TEAM	GP	GS	NO.	YDS.	AVG.	LG	TD	NO.	YDS.	AVG.	LG	TD
2015	Ravens	11	2	18	153	8.5	25	0	0	0	0.0	0	0
2016	Ravens	6	0	6	44	7.3	20	0	0	0	0.0	0	0
2017	Ravens	15	11	28	203	7.3	16	0	0	0	0.0	0	0
2018	Ravens	16	13	23	213	9.3	25	0	0	0	0.0	0	0
2019	Ravens	16	15	31	321	10.4	35	2	0	0	0.0	0	0
2020	Ravens	9	9	14	113	8.1	21	2	0	0	0.0	0	0
NFL TO	TALS	73	50	120	1.047	8.7	35	4	0	0	0.0	0	0

	NICK BOYLE'S NFL POSTSEASON RUSHING/RECEIVING STATISTICS													
	RECEIVING RUSHING													
DATE	TEAM	GP	GS	NO.	YDS.	AVG.	LG	TD	NO.	YDS.	AVG.	LG	TD	
2018	Ravens	1	0	0	0	0.0	0	0	0	0	0.0	0	0	
2019	Ravens	1	1	0	0	0.0	0	0	0	0	0.0	0	0	
2020	Ravens	0	0	0	0	0.0	0	0	0	0	0.0	0	0	
NEL TO	TALS	2	1	0	0	0.0	0	0	0	0	0.0	0	0	

SINGLE-GAME HIGHS: RECEIVING

Receptions 5 vs. New England Patriots, Nov 03, 2019

...1 more at 5.

Receiving Yards 78 at Cincinnati Bengals, Nov 10, 2019

Longest Receptions Receiving TDs

35 at Cincinnati Bengals, Nov 10, 2019 1 at Philadelphia Eagles, Oct 18, 2020

...3 more at 1.

86 NICK BOYLE

2020 GAME-BY-GAME REGULAR-SEASON STATISTICS (RAVENS)

		RECEIVING RUSHING												
DATE	OPPONENT	P/S	NO.	YDS.	AVG.	LG	TD	NO.	YDS.	AVG.	LG	TD	W/L	SCORE
09/13	Browns	S	2	3	1.5	4	0	0	0	0.0	0	0	W	38-6
09/20	at Texans	S	1	11	11.0	11	0	0	0	0.0	0	0	W	33-16
09/28	Chiefs	S	1	5	5.0	5t	1	0	0	0.0	0	0	L	20-34
10/04	at Washington	S	1	9	9.0	9	0	0	0	0.0	0	0	W	31-17
10/11	Bengals	S	1	2	2.0	2	0	0	0	0.0	0	0	W	27-3
10/18	at Eagles	S	3	33	11.0	17	1	0	0	0.0	0	0	W	30-28
11/01	Steelers	S	0	0	0.0	0	0	0	0	0.0	0	0	L	24-28
11/08	at Colts	S	4	46	11.5	21	0	0	0	0.0	0	0	W	24-10
11/15	at Patriots	S	1	4	4.0	4	0	0	0	0.0	0	0	L	17-23
11/22	Titans					IN.	JURED RES	SERVE					L	24-30+
12/02	at Steelers					IN.	JURED RES	SERVE					L	14-19
12/08	Cowboys					IN.	JURED RES	SERVE					W	34-17
12/14	at Browns					IN.	JURED RES	SERVE					W	47-42
12/20	Jaguars					IN.	JURED RES	SERVE					W	40-14
12/27	Giants					IN.	JURED RES	SERVE					W	27-13
01/03	at Bengals					IN.	JURED RES	SERVE					W	38-3
2020 TO	TALS	9-9	14	113	8.1	21	2	0	0	0.0	0	0	11-5	

^{+ -} Overtime

2020 GAME-BY-GAME POSTSEASON STATISTICS (RAVENS)

				RECEIVING RUSHING										
DATE	OPPONENT	P/S	NO.	YDS.	AVG.	LG	TD	NO.	YDS.	AVG.	LG	TD	W/L	SCORE
01/10	at Titans			INJURED RESERVE \									W	20-13
01/16	at Bills					IN	JURED RES	ERVE					L	3-17
2020 TOTALS		0-0	0	0	0.0	0	0	0	0	0.0	0	0	1-1	



119

 Bradley Bozeman was selected by the Ravens in the sixth round (215th overall) of the 2018 NFL Draft...Was the third (S DeShon Elliott, 190th, and T Greg Senat, 212th) of Baltimore's three picks in the round

- HONORS -

• Ravens NFL Walter Payton Man of the Year (2020)

— CAREER HIGHLIGHTS —

- Blocks for a rushing attack that has topped 100 rushing yards in 39-consecutive games, marking the second-longest streak of its kind in NFL history (Pittsburgh – 43 games, 1974-77)
- In 2020, started at LG in all 16 games, helping block for the NFL's No. 1 rushing attack (191.9 ypg), which produced the third-most yards (3,071) ever in a 16-game NFL season...Baltimore owned the seventh-best scoring offense (29.3 ppg) and fourth-best third-down offense (48.8%)...The Ravens also tallied a franchise-record 24 rushing TDs
- Started at LG and helped block for a rushing attack that totaled 110 ground yards and 2 TDs in the 24-10 win at Ind. (11/8/20)...Baltimore scored 17 unanswered in the second half to capture the victory and set an NFL record with its 31st-straight game scoring at least 20 points
- In 2019, helped the Ravens set an NFL record for single-season rushing yards (3,296) and produce the NFL's No. 1 scoring offense (33.2 ppg)...Assisted Baltimore in becoming the first team in NFL history to average at least 200 rushing (206.0) and 200 net passing (201.6) yards per game in a season
- Helped the Ravens set new single-season franchise records for total TDs (64), points (531), rushing yards (3,296) and total net yards (6,521)
- Blocked for NFL MVP QB Lamar Jackson, who produced one
 of the greatest seasons ever by a QB in 2019...Jackson threw
 an NFL-high 36 TDs (also a franchise record) and posted
 1,206 rushing yards, the most by a QB in NFL single-season
 history
- In the Week 15 win vs. NYJ, blocked for QB Lamar Jackson, who set the NFL single-season rushing record for a QB and threw 5 TD passes in a game for the third time in the 2019 season (12/12/19)
- In 2018, helped the Ravens produce the NFL's No. 2 rushing attack, totaling 2,441 yards (152.6 ypg)...Marked the thensecond-most rushing yards in franchise single-season history

- Played 28 snaps at LG, seeing relief for G/T James Hurst, as part of an offensive line that helped pave the way for 242 rushing yards in the 20-12 win vs. TB (12/16/18)...Baltimore became the first team since 1976 (Steelers) to rush for at least 190 yards in five-consecutive games
- Made his first-career start at LG for an O-line that helped the offense record 351 total yards vs. NO (10/21/18)...Filled in for an injured G/T Alex Lewis (neck)

— PERSONAL —

- Made headlines after Alabama's 2017 National Championship win by proposing to his wife, Nikki, on the field...Bozeman and Nikki were married in March 2019
- The couple launched the Bradley and Nikki Bozeman Foundation, which works with at-risk children and their families with a focus on the dangers of childhood bullying, aiming to reinforce the importance of respect and standing up for others in vulnerable positions...The foundation also focuses on food security in underserved communities, regularly distributing thousands of meals to those in need
- Graduated with a degree in exercise & sport science from the University of Alabama and is pursuing a master's in sports business management

2020: (BALTIMORE RAVENS – 16/16, 2/2)

- Started at LG in all 16 games, helping block for the NFL's No.
 1 rushing attack (191.9 ypg), which produced the third-most yards (3,071) ever in a 16-game NFL season...Baltimore owned the seventh-best scoring offense (29.3 ppg) and fourth-best third-down offense (48.8%)...The Ravens also tallied a franchise-record 24 rushing TDs
- Started at LG and helped block for an offense that totaled a postseason franchise-record 236 rushing yards and a 6.7 yards-per-carry mark in the 20-13 Wild Card Playoff win at Ten. (1/10/21)
- Started at LG and helped block for an offense that totaled a franchise-record 404 rushing yards in the 38-3 win at Cin. (1/3/21)...The 404 rushing yards stand as the fourth most in an NFL game since 1950 and the second most since the 1970 merger...Baltimore registered its fifth-consecutive victory to earn the franchise's third-straight playoff berth
- Started at LG and helped block for an offense that totaled 249 rushing yards in the 27-13 win vs. NYG (12/27)
- Started at LG and helped block for an offense that totaled 250 passing yards and 159 rushing yards in the 40-14 win vs. Jax. (12/20)...Also helped the offense convert on 8-of-12 third downs and notch 40 points for the second-straight week
- Started at LG and helped the offense produce 231 rushing yards and a franchise-tying 5 rushing TDs in the 47-42 win at Cle. (12/14)

77 BRADLEY BOZEMAN

- Started at LG and helped the offense produce a season-high 294 rushing yards (the fourth most in single-game franchise history), including a 2020 NFL single-game high 5 rushes of 20+ yards, vs. Dal. (12/8)
- Started at LG and helped block for a rushing attack that totaled 110 ground yards and 2 TDs in the 24-10 win at Ind. (11/8)...Baltimore scored 17 unanswered in the second half to capture the victory and set an NFL record with its 31ststraight game scoring at least 20 points
- Started at LG and helped the offense produce 265 rushing yards against the league's second-ranked run defense entering the game (68.8 yards) vs. Pit. (11/1)...Baltimore's 265 rushing yards marked the most the Ravens have had in a game vs. Pittsburgh and the most the Steelers have allowed since 1993 (267 vs. Seattle)
- Started at LG and helped the offense produce 182 rushing yards on 37 carries (4.9 avg) in the 30-28 win at (10/18)...Helped QB Lamar Jackson (108) record his seventhcareer 100-yard rushing game
- Started at LG and helped the Ravens produce 161 rushing yards on 24 attempts (6.7 avg) in the 27-3 win vs. Cin. (10/11)
- Helped the Ravens produce 206 passing yards and 144 rushing yards in the 31-17 win at Was. (10/4)
- Helped Baltimore rush for 158 yards on 21 attempts, producing a 7.5 yards-per-carry average vs. KC (9/28)...The 7.5 yards per carry stands as the third-highest single-game clip in franchise history (8.37 vs. Cle. on 9/14/03 & 7.7 vs. Det. on 12/13/09)
- Helped pave the way for Baltimore's rushing attack to gain 230 yards in the 33-16 win at Hou. (9/20)...Also blocked for QB Lamar Jackson, who completed 18-of-24 passes (75%) for 204 yards and 1 TD
- Helped block for QB Lamar Jackson, who completed 20-of-25 (80%) passes for 275 yards and 3 TDs, producing a 152.1 passer rating in the season-opening win vs. Cle. (9/13)...Jackson also added a team-high 45 rushing yards on 7 carries (6.4 avg.)

2019: (BALTIMORE RAVENS – 16/16, 1/1)

- Helped Baltimore set an NFL record for single-season rushing yards (3,296) and produce the NFL's No. 1 scoring offense (33.2 ppg) in 2019
- The Ravens became the first team in NFL history to average at least 200 rushing (206.0) and 200 net passing yards per game (201.6) in a season
- Helped the Ravens set new single-season franchise records for total TDs (64), points (531), rushing yards (3,296) and total net yards (6,521)
- Blocked for NFL MVP QB Lamar Jackson, who produced one
 of the greatest seasons ever...Jackson threw an NFL-high 36
 TDs (also a franchise record) and had 1,206 rushing yards, the
 most by a QB in NFL single-season history

- Helped QB Lamar Jackson become the first player in NFL history with at least 350 passing yards and 100 rushing yards in a game (includes regular season and postseason) in the Divisional Playoff vs. Ten. (1/11/20)
- Blocked for QB Lamar Jackson, who set a new single-season team record in passing TDs (36), in the 31-15 win at Cle. (12/22)...Jackson also rushed (103 yards) for his NFL recordextending fifth 100-yard game in 2019
- Helped the Ravens set a new single-season franchise record for rushing yards in the win vs. NYJ (12/12)...Blocked for QB Lamar Jackson, who set the NFL single-season rushing record for a QB and threw 5 TD passes
- Helped the Ravens produce 480 yards of offense (including a season-best 285 rushing) in the 45-6 win at LAR (11/25)...Blocked for QB Lamar Jackson, who threw 5 TD passes and rushed for 95 yards
- Protected QB Lamar Jackson, who completed 17 of 24 passes for 222 yards and 4 TDs (139.2 rating) in the 41-7 victory vs. Hou. (11/17)
- Blocked for QB Lamar Jackson in the 49-13 win at Cin. (11/10), helping him post his second perfect rating (158.3) of the year on 15-of-17 passing for 223 yards and 3 TDs
- Helped QB Lamar Jackson become the first player ever to pass for at least 200 yards (236) and rush for 150 yards (152) in a regular season game in the 23-17 win vs. Cin. (10/13)
- Protected QB Lamar Jackson, helping him become the only player in league history to throw for at least 250 yards and rush for at least 120 yards in the 23-17 win vs. Ari. (9/15)
- Helped Baltimore set single-game franchise records in yards (643) and points (59) in the 59-10, season-opening victory at Mia. (9/8)...Protected QB Lamar Jackson, allowing him to register career highs in yards (324) and TDs (5) while producing a perfect 158.3 passer rating...Helped block for RB Mark Ingram II, who tallied 107 rushing yards and 2 TDs

2018: (BALTIMORE RAVENS – 14/1, 1/0)

- Helped the Ravens produce the NFL's No. 2 rushing attack, totaling 2,441 yards (152.6 ypg)...Marked the then-secondmost rushing yards in franchise single-season history
- Played 28 snaps at LG, seeing relief for G/T James Hurst, as part of an offensive line that helped pave the way for 242 rushing yards in the 20-12 win vs. TB (12/16)...Baltimore became the first team since 1976 (Steelers) to rush for at least 190 yards in five-consecutive games
- Made his first-career start at LG for an O-line that helped the offense record 351 total yards vs. NO (10/21)...Filled in for an injured G/T Alex Lewis (neck)
- Played 17 snaps at LG, seeing relief for an injured G/T Alex Lewis (neck), in the 21-0 win at Ten. (10/14)...Helped the Ravens' line to not allow a sack of QB Joe Flacco
- In his first-career NFL game, played 7 snaps on special teams and 25 snaps on offense, seeing relief for RG Marshal Yanda in the 47-3 season-opening win vs. Buf. (9/9)

77 BRADLEY BOZEMAN

— COLLEGE —

- Appeared in 53 career games (31 starts) in five seasons at Alabama, starting at center for his last two years...Alabama finished 64-7 and won two national championships (2015, 2017) during his playing career
- Anchored a unit that was a finalist for the Joe Moore Award (Most Outstanding O-Line) in 2016 and 2017
- Blocked for 17 100-yard rushers in 31 career starts
- As a captain in 2017, earned first-team Associated Press All-SEC honors while garnering second-team All-SEC recognition from the conference coaches...Also named a second-team All-American by all five major outlets and Sports Illustrated

- HIGH SCHOOL -

- Prepped at Handley (Roanoke, AL) HS, where he was a fourstar offensive lineman and rated the No. 14 overall player in the state of Alabama and the No. 26 offensive tackle nationally by *Rivals.com*
- Was rated No. 7 overall on the final AL.com A-List
- Earned first-team 3A All-State honors from the Alabama Sports Writers Association as a junior in 2011



— BOZEMAN'S COMMUNITY IMPACT —

- Received Citation from the City Council of Baltimore for his outstanding charitable commitment to the Greater Baltimore area (2021)
- Selected as the Ravens' 2020 Walter Payton Man of the Year Nominee
- Joined teammates to converse and play games (virtually) during the Ravens' A Purple Evening, the team's annual event dedicated to female fans (2020)
- Helped to launch the 2020 Baltimore Ravens Leadership Institute with virtual video session for student participants (2020)
- Hosted bi-weekly food distributions across MD for food insecure families since the onset of the COVID-19 pandemic (2020)
- Hosted a Thanksgiving turkey giveaway with teammate Calais Campbell at M&T Bank Stadium (2020)
- Participated in the Ravens' virtual celebration video for students in the Class of 2020
- Along with his wife, Nikki, embarked on a cross-country tour to hold anti-bullying assemblies at middle schools all over the U.S. (2020)
- Attended the Ravens' annual Holiday Helpers event at Target to shop for gifts with Baltimore youth in need (2019)
- Joined teammates in a flag-football game with the students at St. Vincent's Villa (2019)
- Hosted the inaugural Bradley and Nikki Bozeman Halloween Costume Party in support of the Bradley and Nikki Bozeman Foundation (2019)
- Supported former teammate Hayden Hurst at the Hayden Hurst Family Foundation Fundraiser at Harryman House, benefitting mental health awareness in adolescents and teenagers (2019)
- Participated in the organization-wide day of service, Caw to Action a celebration of the NFL's Huddle for 100 initiative (2019)
- Joined teammates to sign autographs and play games during the Ravens' *A Purple Evening*, the team's annual event dedicated to female fans (2018-19)
- In 2018, launched the Bradley and Nikki Bozeman Foundation, which seeks to make a difference in the lives of at-risk children and their families, with a focus on the dangers of childhood bullying
- Hosted anti-bullying assemblies at various Baltimore schools (2018)
- Joined Ravens alumni and teammates during director of player engagement Jameel McClain's 53 Families Thanksgiving event to serve a warm meal to families in need (2018)
- Participated in the team's KaBoom! community playground build in the Douglass Homes neighborhood alongside teammates, staff and volunteers (2018)

BRADLEY BOZEMAN'S NFL REGULAR SEASON STATISTICS										
DATE	TEAM	GP	GS							
2018	Ravens	14	1							
2019	Ravens	16	16							
2020	Ravens	16	16							
NFL TOT	ALS	46	33							

77 BRADLEY BOZEMAN

	BRADLEY BOZEMAN'S NFL POSTSEASON STATISTICS											
DATE	TEAM	GP	GS									
2018	Ravens	1	0									
2019	Ravens	1	1									
2020	Ravens	2	2									
NFL TO	NFL TOTALS 4 3		3									

2020 GAME-BY-GAME REGULAR-SEASON STATISTICS (RAVENS)

OPPONENT		P/S	W/L	SCORE
Brown	s	S	W	38-6
at Texan	S	S	W	33-16
Chiefs	3	S	L	20-34
at Wa	ashington	S	W	31-17
В	Bengals	S	W	27-3
at	t Eagles	S	W	30-28
	Steelers	S	L	24-28
at	Colts	S	W	24-10
at Patr	iots	S	L	17-23
Titan	18	S	L	24-30+
at S	Steelers	S	L	14-19
Co	wboys	S	W	34-17
at Br	owns	S	W	47-42
Jag	guars	S	W	40-14
(Giants	S	W	27-13
	at Bengals	S	W	38-3
T	TALS	16-16	11-5	

+ - Overtime

DATE	OPPONENT	P/S	W/L	
1/10	at Titans	S	W	
01/16	at Bills	S	L	
2020 TO	TALS	2-2	1-1	



- Placed on Injured Reserve (knee) on 1/9/21
- Ben Bredeson was selected by the Ravens in the fourth round (143rd overall) of the 2020 NFL Draft

— CAREER HIGHLIGHTS —

- Appeared in 10 games in 2020, primarily on special teams, in his rookie campaign...Occasionally appeared as an extra Olineman as part of Baltimore's "jumbo" formation...Helped block for the NFL's No. 1 rushing attack (191.9 ypg), which produced the third-most yards (3,071) ever in a 16-game NFL season...Baltimore owned the seventh-best scoring offense (29.3 ppg) and fourth-best third-down offense (48.8%)...The Ravens also tallied a franchise-record 24 rushing TDs
- Made his NFL debut, seeing action on four offensive snaps and four special teams snaps, in the 31-17 win at Was. (10/4/20)

- PERSONAL -

- Has a photographic memory and challenged himself by taking the ACT exam in sixth grade, when he scored higher than 75 percent of high schoolers who took it that year
- As a youngster in Wisconsin, enjoyed playing ice hockey and looked up to former NHL players Nicklas Lidstrom and Chris Chelios...His father, Mike, built a hockey rink complete with full boards in the Bredeson's backyard
- His older brother, Jack, spent four years on the Michigan baseball team...Father, Mike, played football at Illinois State...Mother, Deb, competes in national retriever field trials, a competition for hunting dogs, which measures how well they can retrieve in the field at long distances
- Majored in psychology at Michigan

2020: (BALTIMORE RAVENS – 13/1, 0/0)

- Appeared in 10 games in 2020, primarily on special teams, in his rookie campaign...Occasionally appeared as an extra Olineman as part of Baltimore's "jumbo" formation...Helped block for the NFL's No. 1 rushing attack (191.9 ypg), which produced the third-most yards (3,071) ever in a 16-game NFL season...Baltimore owned the seventh-best scoring offense (29.3 ppg) and fourth-best third-down offense (48.8%)...The Ravens also tallied a franchise-record 24 rushing TDs
- Made his NFL debut, seeing action on four offensive snaps and four special teams snaps, in the 31-17 win at Was. (10/4/20)

— COLLEGE —

- Played in 51 career games (46 starts) at LG as a four-year letterman (2016-19) for the Wolverines
- Twice voted a team captain by his teammates (2018-19)
- Was named second-team All-American by the Walter Camp Football Foundation (2019), third-team All-American by the AP (2019), first-team All-Big Ten by coaches and media (2019), second-team All-Big Ten by coaches and media (2017-18) and academic All-Big Ten (2017)...Was a corecipient of the Hugh H. Rader Memorial Award (2019)

- HIGH SCHOOL -

- Prepped at Arrowhead (Hartland, WI) HS, where he helped the team to WIAA Division I state championships in 2012 and 2013 and state runner-up finishes in 2014 and 2015...Named an ESPN four-star prospect and rated as the 58th-best player nationally in the ESPN 300
- Participated in the 2016 Under Armour All-American Game in Orlando, Florida
- In 2015, was named Wisconsin's Gatorade Player of the Year, first-team *USA Today* All-American and first-team *MaxPreps* All-American

	BEN BREDESON'S NFL REGULAR SEASON STATISTICS												
DATE	TEAM	GP	GS										
2020	Ravens	10	0										
NFL TO	TALS	10	0										
				BEN BREDESON'S NFL POSTSEASON STATISTICS									
DATE	TEAM	GP	GS										
2020	Ravens	0	0										
NFL TO	TALS	0	0										


67 BEN BREDESON

2020 GAME-BY-GAME REGULAR-SEASON STATISTICS (RAVENS)

DATE	OPPONENT	P/S		W/L	SCORE
09/13	Browns		ON INACTIVE LIST	W	38-6
09/20	at Texans		ON INACTIVE LIST	W	33-16
09/28	Chiefs		ON INACTIVE LIST	L	20-34
10/04	at Washington	Р		W	31-17
10/11	Bengals	Р		W	27-3
10/18	at Eagles		ON INACTIVE LIST	W	30-28
11/01	Steelers		ON INACTIVE LIST	L	24-28
11/08	at Colts	Р		W	24-10
11/15	at Patriots	Р		L	17-23
11/22	Titans		ON INACTIVE LIST	L	24-30+
12/02	at Steelers	Р		L	14-19
12/08	Cowboys	Р		W	34-17
12/14	at Browns	Р		W	47-42
12/20	Jaguars	Р		W	40-14
12/27	Giants	Р		W	27-13
01/03	at Bengals	Р		W	38-3
2020 TO	TALS	10-0		11-5	

+ - Overtime

DATE	OPPONENT	P/S		W/L	SCORE
01/10	at Titans		INJURED RESERVE	W	20-13
01/16	at Bills		INJURED RESERVE	L	3-17
2020 TC	TALS	0-0		1-1	



 Marguise Brown was selected by the Ravens in the first round (25th overall) of the 2019 NFL Draft

— CAREER HIGHLIGHTS —

- His 15 receiving TDs since he was drafted in 2019 tie (Torrev Smith) for the most by a homegrown Raven in his first two seasons
- With 101 receiving yards in the season-opening win vs. Cle. (9/13/20) of the 2020 season and 147 receiving yards in the season-opening win at Mia. (9/18/19) of the 2019 season, Brown became the fifth player in NFL history, and first since Louis Lipps (1984-85), with at least 100 receiving yards on Kickoff Weekend during both his rookie and second season
- In 2020, led the team and set new career-highs in receptions (58), receiving yards (769) and receiving TDs (8) in 16 games of action (14 starts) for the for the NFL's seventh-best scoring offense (29.3 ppg) and fourth-best third-down offense (48.8%)...Ended the regular season with a TD in five of his final six games
- Finished his 2019 rookie season with 46 receptions for 584 receiving yards and 7 TDs, helping the Ravens produce the league's No. 1 scoring offense (33.2 ppg)
- His 7 TD catches in 2019 tied (Marlon Brown, 2013 & Torrey Smith, 2011) for the most by a rookie in team history
- Helped the Ravens set new single-season franchise records for total TDs (64), points (531), rushing yards (3,296) and total net yards (6,521)
- Recorded game highs in catches (7) and receiving yards (126) in the Divisional Playoff vs. Ten. (1/11/20)...Became the first rookie in franchise history to surpass the 100-yard receiving mark in a playoff game, while his 126 yards also stand as the second most in a Ravens' playoff game (Anguan Boldin, 145 yards on 1/6/13 vs. Ind.)
- Posted 147 yards and 2 TDs on 4 receptions (36.8 avg.) in his NFL debut at Mia. (9/8/19)...Brown scored 47- and 83-yard TDs on his first two NFL catches to become the first player in league history to notch two 40-plus-yard TD catches in a career debut

- PERSONAL -

- Nickname is "Hollywood." which is the city where Brown grew up...Sports announcer Gus Johnson first coined the nickname while calling a big game of Brown's in 2017
- Received a "Key to the City" in his hometown of Hollywood, FL, on 7/4/21

- Originally didn't receive a D-I scholarship offer out of high school...Opted to play at College of the Canvons (Santa Clarita, CA) for one year...To pay for school, worked at Six Flags as an operator on the ride "Full Throttle"
- Played Pop Warner football against QB Lamar Jackson
- Is the cousin of WR Antonio Brown
- Majored in human relations at Oklahoma

2020: (BALTIMORE RAVENS – 16/14, 2/1)

- Led the team and set new career-highs in receptions (58). receiving vards (769) and receiving TDs (8) in 16 games of action (14 starts) for the for the NFL's seventh-best scoring offense (29.3 ppg) and fourth-best third-down offense (48.8%)...Ended the regular season with a TD in five of his final six games...His 15 receiving TDs since he was drafted in 2019 tie (Torrey Smith) for the most by a homegrown Raven in his first two seasons
- Produced a team-high 87 receiving vards on 4 catches in the Divisional Playoff at Buf. (1/16/21)
- Produced a team-high 109 receiving yards on 7 receptions, while adding 19 yards on 2 rushes, in the 20-13 Wild Card Playoff win at Ten. (1/10/21)...Also helped the Ravens convert on 7-of-13 (54%) third downs...His 235 career postseason receiving yards are the most by a Raven in his first two playoff appearances...Brown also joined WR Anguan Boldin (three) as the only Ravens to record multiple postseason games with 100-plus receiving yards
- Produced a team-high 41 receiving yards and 2 TDs on 5 receptions in the 38-3 win at Cin. (1/3/21), finishing the season with a career-high 8 TD scoring grabs...Helped the Ravens convert on 11-of-17 (65%) third downs and register their fifth-consecutive victory to earn the franchise's thirdstraight playoff berth
- Caught all 4 of his targets for 25 yards and 1 TD in the 27-13 win vs. NYG (12/27)...His 6-yard score capped off a 13-play, 82-yard opening drive
- Registered a team-high 6 receptions for 98 yards in the 40-14 win vs. Jax. (12/20)...His 44-yard catch down the left sideline was the game's longest play, and a few plays later, OB Lamar Jackson connected with TF Mark Andrews for a 3vard TD
- Tallied 2 receptions for 50 yards and a TD in the 47-42 win at Cle. (12/14)...Got behind the defense on a crucial fourthand-5 with just under 2:00 left in the game, hauling in a 44yard go-ahead TD from QB Lamar Jackson
- Produced a team-high 39 yards on 5 catches, including a 20yard TD in the corner of the end zone, vs. Dal. (12/8)...It marked his fourth TD of the season and his second-straight game with a receiving score

5 MARQUISE BROWN

- Notched 85 receiving vards, including a season-long 70-vard TD, on 4 catches at Pit. (12/2)
- Caught a 3-yard TD pass for Baltimore to regain the lead in the third quarter vs. Pit. (11/1)
- Finished with a team-high 57 receiving yards on 4 receptions (14.3 avg) in the 30-28 win at Phi. (10/18)...His 20-vard reception in the third quarter was part of Baltimore's 5-play, 63-yard TD drive that extended its lead to 18 points
- Recorded his first TD reception of the season and finished with a team-high 77 yards on 6 catches in the 27-3 win vs. Cin. (10/11)...Also added a 30-yard KOR
- Tallied 4 receptions for a team-high 86 yards (21.5 avg), including two 30-plus-yard receptions, in the 31-17 win at Was. (10/4)
- Led Baltimore in receiving yards (42) for the secondconsecutive week and finished with a team-high 5 receptions in the 33-16 win at Hou. (9/20)
- Produced 101 yards on 5 receptions, marking his secondcareer 100-yard performance, in the season-opening win vs. Cle. (9/13)...Also reeled in the game's biggest play on a 47yard strike from QB Lamar Jackson...With 101 receiving vards in Week 1 of the 2020 season and 147 receiving vards in Week 1 of the 2019 season, Brown became the fifth player in NFL history, and first since Louis Lipps (1984-85), with at least 100 receiving yards on Kickoff Weekend during both his rookie and second season

2019: (BALTIMORE RAVENS – 14/11, 1/1)

- Finished his rookie season with 46 receptions for 584 receiving yards and 7 receiving TDs, helping the Ravens produce the league's No. 1 scoring offense (33.2 ppg)...His 7 TDs tied (Marlon Brown, 2013 & Torrey Smith, 2011) for the most by a rookie in team history
- Helped the Ravens set new single-season franchise records for total TDs (64), points (531), rushing yards (3,296) and total net vards (6.521)
- Recorded game highs in catches (7) and receiving yards (126) in the Divisional Playoff vs. Ten. (1/11/20)...Became the first rookie in franchise history to surpass the 100-yard receiving mark in a playoff game, while his 126 yards also stand as the second most in a Ravens' playoff game (Anguan Boldin, 145 yards on 1/6/13 vs. Ind.)...Helped Baltimore register a franchise single-game playoff record 530 yards of offense
- Caught 4 passes for 45 yards, including a 24-yard TD, tying the Ravens' record for total TDs (7) by a rookie, in the 42-21 win vs. NYJ (12/12)

- Led the Ravens with 5 receptions for 42 yards and 2 TD catches, contributing to the 480 yards of offense in the 45-6 win at LAR (11/25)
- Recorded a game-high 80 yards on 4 receptions, including a 20-vard TD, to help the Ravens produce 379 yards of offense in the victory at Cin. (11/10)
- Contributed 48 yards on 3 receptions, helping the Ravens produce 372 total yards of offense in the 37-20 victory vs. NE (11/3) on Sunday Night Football
- Was a gameday inactive (ankle) in Weeks 6-7
- Posted 22 yards and 1 TD an 11-yard strike from QB Lamar Jackson – on 3 receptions in the 26-23 OT win at Pit. (10/6)
- Recorded 49 yards on 2 receptions, helping the Ravens produce 452 yards of offense at KC (9/22)
- Caught 8 passes for 86 yards, including a 41-yard, fourthquarter grab on third-and-11 to help seal Baltimore's 23-17 win vs. Ari. (9/15)
- Posted 147 yards and 2 TDs on 4 receptions (36.8 avg.) in his NFL debut at Mia. (9/8)...Helped the Ravens set single-game franchise records in yards (643) and points (59)...Brown scored 47- and 83-vard TDs on his first two NFL catches to become the first player in league history to notch two 40plus-yard TD catches in a career debut...His 83-yard catch ties for the fifth-longest pass play in franchise history and is the longest reception ever by a Ravens' rookie...His 144 receiving yards in the first quarter are the most ever recorded by a Raven in a first quarter and third most in any quarter (Qadry Ismail: 210 in Q3, 12/12/99 at Pit.; Derrick Alexander: 166 in Q2, 12/1/96 vs. Pit.)

— COLLEGE —

- Registered 132 catches for 2,413 yards and 17 TDs. averaging 89.4 receiving yards per game and 18.3 yards per catch in two seasons at OU
- In 2018, tied for the national lead in receptions of 40-plus yards (11), 50-plus yards (7) and 60-plus yards (4)
- In 2018, tallied 1,318 receiving yards, which rank as the fourth most in Sooner single-season history
- Was awarded 2018 first-team All-American by the AP. ESPN and Sports Illustrated, second-team All-American by AFCA and FWAA and first-team All-Big 12 by coaches and media
- Was also a 2018 Biletnikoff Award (nation's top WR) semifinalist

— HIGH SCHOOL —

 Prepped at Chaminade-Madonna (Hollywood, FL) HS, where he lettered in football and track



— BROWN'S COMMUNITY IMPACT —

- Participated in "Mask on Maryland" Public Service Announcement (2020)
- Alongside teammates, attended the inaugural Bradley and Nikki Bozeman Foundation Halloween Costume Party in support of the foundation's anti-bullying initiative (2019)
- Participated in the Ravens' Signature Project with M&T Bank to renovate the facility and visit with children at the Webster Kendrick Boys & Girls Club in Baltimore (2019)

5 MARQUISE BROWN

MARQUISE BROWN'S NFL REGULAR SEASON RUSHING/RECEIVING STATISTICS													
					RUS	HING							
DATE	TEAM	GP	GS	NO.	YDS.	AVG.	LG	TD	NO.	YDS.	AVG.	LG	TD
2019	Ravens	14	11	46	584	12.7	83t	7	0	0	0.0	0	0
2020	Ravens	16	14	58	769	13.3	70t	8	1	1	1.0	1	0
NFL TOTALS 30 25				104	1,353	13.0	83T	15	1	1	1.0	1	0

			MARQUI	SE BROWN	I'S NFL POS	STSEASON I	RUSHING/	RECEIVIN	G STATIS1	TICS .					
	RECEIVING RUSHING E TEAM GP GS NO. YDS. AVG. LG TD NO. YDS. AVG. LG														
DATE	TEAM	GP	GS	NO.	YDS.	AVG.	TD	NO.	YDS.	AVG.	LG	TD			
2019	Ravens	1	1	7	126	18.0	38	0	0	0	0.0	0	0		
2020	Ravens	2	1	11	196	17.8	30	0	2	19	9.5	15	0		
NFL TO	TALS	3	2	18	322	17.9	38	0	2	19	9.5	15	0		

SINGLE-GAME HIGHS: RUSHING/RECEIVING

Rush Attempts
Rushing Yards
Longest Runs
Receptions
Receiving Yards
Longest Receptions

1 vs. Cincinnati Bengals, Oct 11, 2020 1 vs. Cincinnati Bengals, Oct 11, 2020 1 vs. Cincinnati Bengals, Oct 11, 2020 8 vs. Arizona Cardinals, Sep 15, 2019 147 at Miami Dolphins, Sep 08, 2019 83t at Miami Dolphins, Sep 08, 2019 **Receiving TDs**

All-Purpose Yards Kickoff Returns Kickoff Return Yards Longest Kickoff Return Receiving Average 2 at Cincinnati Bengals, Jan 03, 2021

...2 more at 2.

147 at Miami Dolphins, Sep 08, 2019 1 vs. Cincinnati Bengals, Oct 11, 2020 30 vs. Cincinnati Bengals, Oct 11, 2020 30 vs. Cincinnati Bengals, Oct 11, 2020 36.8 at Miami Dolphins, Sep 08, 2019

2020 GAME-BY-GAME REGULAR-SEASON STATISTICS (RAVENS)

				REC	CEIVING				RU:	SHING				
DATE	OPPONENT	P/S	NO.	YDS.	AVG.	LG	TD	NO.	YDS.	AVG.	LG	TD	W/L	SCORE
09/13	Browns	Р	5	101	20.2	47	0	0	0	0.0	0	0	W	38-6
09/20	at Texans	S	5	42	8.4	25	0	0	0	0.0	0	0	W	33-16
09/28	Chiefs	S	2	13	6.5	7	0	0	0	0.0	0	0	L	20-34
10/04	at Washington	S	4	86	21.5	33	0	0	0	0.0	0	0	W	31-17
10/11	Bengals	S	6	77	12.8	30	1	1	1	1.0	1	0	W	27-3
10/18	at Eagles	S	4	57	14.3	20	0	0	0	0.0	0	0	W	30-28
11/01	Steelers	S	1	3	3.0	3t	1	0	0	0.0	0	0	L	24-28
11/08	at Colts	S	3	38	12.7	20	0	0	0	0.0	0	0	W	24-10
11/15	at Patriots	S	2	14	7.0	8	0	0	0	0.0	0	0	L	17-23
11/22	Titans	S	0	0	0.0	0	0	0	0	0.0	0	0	L	24-30+
12/02	at Steelers	S	4	85	21.3	70t	1	0	0	0.0	0	0	L	14-19
12/08	Cowboys	S	5	39	7.8	20t	1	0	0	0.0	0	0	W	34-17
12/14	at Browns	S	2	50	25.0	44t	1	0	0	0.0	0	0	W	47-42
12/20	Jaguars	S	6	98	16.3	44	0	0	0	0.0	0	0	W	40-14
12/27	Giants	Р	4	25	6.3	9	1	0	0	0.0	0	0	W	27-13
01/03	at Bengals	S	5	41	8.2	18t	2	0	0	0.0	0	0	W	38-3
2020 TO	OTALS	16-14	58	769	13.3	70T	8	1	1	1.0	1	0	11-5	

^{+ -} Overtime

				REC	EIVING				RU	SHING				
DATE	OPPONENT	P/S	NO.	YDS.	AVG.	LG	TD	NO.	YDS.	AVG.	LG	TD	W/L	SCORE
01/10	at Titans	Р	7	109	15.6	28	0	2	19	9.5	15	0	W	20-13
01/16	at Bills	S	4	87	21.8	30	0	0	0	0.0	0	0	L	3-17
2020 TC	TALS	2-1	11	196	17.8	30	0	2	19	9.5	15	0	1-1	

- Signed a Reserve/Future contract with the Ravens on 1/22/21
- Activated from Pittsburgh's practice squad (standard elevation) on 10/18/20 vs. Cle. and 1/3/21 at Cle.
- Signed to the Steelers' active roster from Indianapolis' practice squad on 11/16/19
- Signed to the Colts' practice squad on 11/11/19
- Waived by Indianapolis on 11/9/19
- Placed on Injured Reserve on 8/12/18
- Originally selected by the Indianapolis Colts in the sixth round (185th overall) of the 2018 NFL Draft

— CAREER HIGHLIGHTS —

 Has appeared in 15 career games (six starts) since being drafted by the Colts in 2018, totaling 9 catches for 124 yards (13.8 avg.)

— PERSONAL —

- Aspires to have his own charitable foundation supporting single-parent homes
- Played running back as a kid before transitioning to quarterback in high school and wide receiver in college

2020: (PITTSBURGH STEELERS – 2/0)

Appeared in two games for the Steelers in 2020

2019: (INDIANAPOLIS COLTS / PIT. STEELERS – 13/6)

 Saw action in seven games (three starts) with Indianapolis, before being signed by the Steelers from the Colts' practice squad...Saw action in six games for Pittsburgh (three starts)...Caught a total of 9 passes for 124 yards on the season Made his Steelers debut, catching 1 pass for 35 yards at Cin. (11/24)

2018: (INDIANAPOLIS COLTS – 0/0, INJURED RESERVE)

• Spent the entire 2018 season on Injured Reserve (knee)

— COLLEGE —

- Saw action in 42 games (14 starts) at Clemson from 2015-17 and compiled 130 receptions for 2,040 yards and 20 TDs
- As a junior in 2017, was a third-team All-ACC selection after recording 58 receptions for 734 yards and 6 TDs over 14 games (13 starts)...Had a game-high 6 receptions for 75 yards against No. 4 Alabama in the Sugar Bowl (1/1/18)
- As a sophomore in 2016, finished second on the team with 9 TD receptions on 38 catches over 15 games...Averaged a team-best 19.1 yards-per-catch, one of the top single-season figures in Clemson history...Had 5 catches for 94 yards in the National Championship win over Alabama, including a 43yard catch and run
- As a freshman in 2015, recorded 34 catches for 582 yards and 5 TDs in 13 games (one start)...His 17.1 yards per catch average was the best on the team, and his 5 TD receptions tied for third most...Posted 2 catches in the ACC Championship game against North Carolina
- Studied sports communications

— HIGH SCHOOL —

- Played mostly quarterback at Tampa Bay Technical (Tampa, FL) HS
- Recorded 1,892 rushing yards and 19 TDs along with 5 passing TDs as a senior, earning second-team All-American honors by USA Today
- As a junior, tallied 1,900 rushing yards and 13 TDs
- Collected 1,627 rushing yards and 10 TDs his sophomore year

			DEON	CAIN'S NF	L REGULAR	SEASON RI	USHING/R	ECEIVING	STATISTIL	CS .				
					REC	EIVING				RU	SHING			
DATE	TE TEAM GP GS NO. YDS. AVG. LG TD NO. YDS. AVG. LG T													
2018	Colts	0	0	0	0	0	0	0	0	0.0	0	0		
2019	Colts	7	3	4	52	25	0	0	0	0.0	0	0		
	TE TEAM GP GS NO. YDS. AVG. LG TD NO. YDS. AVG. 18 Colts 0 0 0 0 0 0.0 0 0 0													
2019	Steelers	6	3	5	0	0	0	0.0	0	0				
2019	TOTAL	13			124	13.8	35				0.0		0	
2020	Steelers	2	0	0	0	0.0	0	0	0	0	0.0	0	0	
NFL TO	TALS	15	6	9	124	13.8	35	0	0	0	0.0	0	0	

17 DEON CAIN

			DEO	N CAIN'S N	NFL POSTSE	ASON RUS	HING/REC	EIVING S	TATISTICS				
			RUS	SHING									
DATE	TEAM	GP	GS	NO.	YDS.	AVG.	LG	TD	NO.	YDS.	AVG.	LG	TD
2018	Colts	0	0	0	0	0.0	0	0	0	0	0.0	0	0
2020	Steelers	0	0	0	0	0.0	0	0	0	0	0.0	0	0
NFL TO	TALS	0	0	0	0	0.0	0	0	0	0	0.0	0	0

SINGLE-GAME HIGHS: RECEIVING

Receptions 2 at New York Jets, Dec 22, 2019

2020 TOTALS

...1 more at 2.

Receiving Yards 35 at Cincinnati Bengals, Nov 24, 2019

0-0

...1 more at 35.

Longest Receptions

All-Purpose Yards 35 at Cir

35 at Cincinnati Bengals, Nov 24, 2019 35 at Cincinnati Bengals, Nov 24, 2019

...1 more at 35.

0.0

0 12-4

2020 GAME-BY-GAME REGULAR-SEASON STATISTICS (STEELERS)

				REC	EIVING				RU	SHING				
DATE	OPPONENT	P/S	NO.	YDS.	AVG.	LG	TD	NO.	YDS.	AVG.	LG	TD	W/L	SCORE
09/14	at Giants						DID NOT P	LAY					W	26-16
09/20	Broncos						DID NOT P	LAY					W	26-21
09/27	Texans					Р	RACTICE S	QUAD					W	28-21
10/11	Eagles					P	RACTICE S	QUAD					W	38-29
10/18	Browns					Р	RACTICE S	QUAD					W	38-7
10/25	at Titans					Р	RACTICE S	QUAD					W	27-24
11/01	at Ravens					P	RACTICE S	QUAD					W	28-24
11/08	at Cowboys					Р	RACTICE S	QUAD					W	24-19
11/15	Bengals					P	RACTICE S	QUAD					W	36-10
11/22	at Jaguars					Р	RACTICE S	QUAD					W	27-3
12/02	Ravens					Р	RACTICE S	QUAD					W	19-14
12/07	Washington					P	RACTICE S	QUAD					L	17-23
12/13	at Bills					P	RACTICE S	QUAD					L	15-26
12/21	at Bengals					Р	RACTICE S	QUAD					L	17-27
12/27	Colts					P	RACTICE S	QUAD					W	28-24
01/03	at Browns					P	RACTICE S	QUAD					L	22-24

2020 GAME-BY-GAME POSTSEASON STATISTICS (STEELERS)

0.0

				REC	EIVING				RU:	SHING				
DATE	OPPONENT	P/S	NO.	YDS.	AVG.	LG	TD	NO.	YDS.	AVG.	LG	TD	W/L	SCORE
01/10	Browns					PI	RACTICE S	QUAD					L	37-48
2020 TC	TALS	0-0	0	0	0.0	0	0	0	0	0.0	0	0	0-1	



- Signed a one-year contract extension (through 2021) with the Ravens on 3/21/20
- Acquired by Baltimore from the Jacksonville Jaguars on 3/19/20 in exchange for a 2020 fifth-round draft choice
- Signed with Jacksonville as an unrestricted free agent (Ari.) on 3/10/17
- Re-signed with the Cardinals on 5/10/12
- Originally selected by the Arizona Cardinals in the second round (50th overall) of the 2008 NFL Draft

— HONORS —

- Six-time Pro Bowler (2014-15, 2017-20)
- NFL All-Decade Team (2010s)
- NFL Walter Payton Man of the Year (2019)
- Bart Starr Award (2019)
- PFWA AII-AFC Team (2019)
- Pro Bowl Defensive MVP Award (2019)
- Two-time AFC Defensive Player of the Week (Week 6, 2020; Week 3, 2019)
- AP first-team All-Pro as a DE (2017)
- PFWA and Sporting News Defensive Player of the Year (2017)
- NFL 101 Awards AFC Defensive Player of the Year (2017)
- AP second-team All-Pro as a DT (2016-17)
- NFLPA Community MVP (Nov. 2014, Oct. 2016, Oct. 2019)
- AP second-team All-Pro as a DE (2014)
- Pop Warner Humanitarian Award (2015)

— CAREER HIGHLIGHTS —

- Has played in 198 games with 180 starts during his 13-year career, which both rank as the most among active NFL defensive linemen...Has totaled 715 tackles (529 solo), 92 sacks, 156 TFL, 14 FFs, 11 FRs (3 returned for TDs), 54 PD and 3 INTs...His 7 blocked kicks are the second most since 2008 (Denico Autry - 8)
- In 2020, Campbell notched his 12th-consecutive season with at least 4 sacks, marking the NFL's longest such active streak
- Earning his sixth-overall and fourth-consecutive Pro Bowl nod in 2020, Campbell started all 12 games in which he appeared, producing 28 tackles, 4 sacks, 10 QBHs, 5 TFL and 6 PD for the NFL's No. 2 scoring defense (18.9 ppg) and No. 2 third-down defense (34.0%)
- Since 2017, is one of nine NFL defenders to compile at least 200 tackles and 30 sacks

- Recorded at least 6 sacks in all but three seasons of his 12year NFL career (2020, 4; 2015, 5; 2008, 0)
- Is one of only five active D-linemen with more than 50-career PD (Carlos Dunlap, 62; J.J. Watt, 61; Jason Pierre-Paul, 57; Calais Campbell, 54; Cameron Jordan, 50)
- Since 2008, his 156 TFL rank No. 2 in the NFL, trailing only J.J. Watt's 172

— PERSONAL —

- Grew up in a household of 10 (five brothers, two sisters)
- While in seventh grade, both his parents lost their jobs as accountants, and the family lived out of a homeless shelter for eight months
- His younger brother, Jared, played safety at Miami (FL) and spent time with the Cardinals during training camp in 2011...His older brother, Ciare, was a DB at Colorado State from 2004-05, and his brother, Raj, played football at Butte and Orange County Junior Colleges and was a WR at Adams State...His brother, Severin, played football at the University of Montana
- In 2007, graduated with a degree in sociology from the University of Miami (FL)

2020: (BALTIMORE RAVENS – 12/12, 2/2)

- In his first season as a Raven, started all 12 games in which he appeared, producing 28 tackles, 4 sacks, 10 QBHs, 5 TFL and 6 PD for the NFL's No. 2 scoring "D" (18.9 ppg) and No. 2 third-down "D" (34.0%)...Earned his sixth-overall and fourth-consecutive Pro Bowl nod...His 4 sacks led Baltimore's D-line, as he reached that number for the 12-consecutive year, marking the NFL's longest such active streak
- Recorded 2 tackles in the 20-13 Wild Card Playoff win at Ten. (1/10/21)...Baltimore limited Tennessee to 4-of-12 (33%) on third down and held Derrick Henry to 40 rushing yards on 18 carries (2.2 ypc)
- Earned AFC Defensive Player of the Week Honors after a standout performance in which he recorded 5 tackles (4 solo) and a game-high 3 sacks and 4 TFL in the 30-28 win at Phi. (10/18)...lt marked Campbell's fourth performance of at least 3 sacks in his career, and his 4 TFL matched a career high...Baltimore produced its highest single-game QBHs total (17) since 2006
- Finished with 2 tackles (all solo) and 1 QBH in the 27-3 win vs. Cin (10/11)...The Ravens finished with 15 QBHs, tying their third-highest output since the stat began being tracked in 2006
- Batted down a third-down throw, forcing a Washington FGA (54 yards, no good) in the 31-17 win at Was. (10/4)...Also helped limit Washington to 4-of-13 (31%) on third down

- Delivered his first sack as Raven, adding 5 tackles (2 solo) and a team-high 3 QBHs in the 33-16 win at Hou. (9/20)...Also helped limit the Texans' offense to 5-of-14 (36%) on third down, to Baltimore's 14th-consecutive regular season victory
- Posted a career-high 3 PD in his Ravens debut, including a deflection that resulted in a CB Marlon Humphrey INT on the team's first-defensive sequence, in the season-opening win vs. Cle. (9/13)

2019: (JACKSONVILLE JAGUARS - 16/16)

- Started all 16 games for the fifth-consecutive season and for the seventh time in his 12-year career...Collected 56 tackles (37 solo), 10 TFL, 6.5 sacks, 2 FFs, 1 PD, and 1 FR for a TD, en route to his fifth-career and third-consecutive Pro Bowl
- Scored his third-career TD on an 8-yard return of a FF by DE Yannick Ngakoue in the fourth quarter to help seal a 38-20 victory vs. Ind. (12/29)
- Recorded back-to-back games with a sack, producing 1 sack and 5 tackles (4 solo) vs. Hou. (11/3)
- Logged 3 QBHs and 1.5 sacks of Jacksonville's 8 on the day...Helped limit RB Le'Veon Bell to a season-low 23 rushing yards in the Jaguars' 29-15 victory vs. NYJ (10/27)
- Collected 5 tackles (4 solo) and his first FF of the season vs. NO (10/13)
- Tied his season high with 6 tackles and blocked a 56-yard FG attempt at Car. (10/6), marking the first blocked FG by a Jaguar since 2015
- Registered 6 solo tackles, 5 QBHs, 3 sacks and tied a career high with 4 TFL in Jacksonville's first win of the season vs. Ten. (9/19)...Became the first player in franchise history to post multiple games with at least 3 sacks

2018: (JACKSONVILLE JAGUARS – 16/16)

- Started all 16 games and was selected as a defensive captain by his teammates...Set a single-season career high with 20 TFL, tied a career high with 72 tackles (53 solo) and led the team with 10.5 sacks (-73.5 yards), becoming the first player in Jaguars history to record double-digit sacks in consecutive seasons...Named to his fourth-overall and second-consecutive Pro Bowl
- Closed the season with three-consecutive games with at least 1 sack...Totaled 7 tackles (5 solo), 1.5 sacks and 1 TFL at Hou. (12/30)
- Tallied 1 sack, 2 TFL and recovered his own FF in a 17-7 victory at Mia. (12/23)
- Recorded 7 tackles (6 solo), 1 sack and 2 TFL, helping contain RB Adrian Peterson to 51 yards on 19 carries (2.7 avg.) vs. Was. (12/16)
- Posted 1 sack, 2 TFL and 1 PD in the franchise's seventh shutout victory vs. Ind. (12/2)...The Jaguars held Indianapolis' offense to 5-of-18 (28%) on third down
- Notched 4 tackles and 1 sack...Helped hold the Steelers' rushing attack to a season-low 26 yards vs. Pit. (11/18)

- Registered 5 tackles and produced his second-consecutive game with 2 TFL at Ind. (11/11)
- Compiled 6 tackles (4 solo), 1 sack and 2 TFL vs. Phi. (10/28)
- Led the team with a season-high total of 9 tackles (5 solo) vs. Hou. (10/21)
- Posted 6 tackles (4 solo) and notched his fourth sack through the team's first six games at Dal. (10/14)
- Produced 5 solo tackles, a season-high 2 sacks and 1 TFL Ten. (9/23)

2017: (JACKSONVILLE JAGUARS – 16/16, 3/3)

- Started all 16 games and totaled 67 tackles (47 solo), 14.5 sacks, 14 TFL, 3 PD, 3 FFs and 1 FR for league's best pass defense (169.9 ypg.)...His career-best 14.5 sacks (-96 yards) were the second most in the NFL and broke the Jaguars' single-season team record established in 1999 (Tony Brackens, 12)...Named to his third-career Pro Bowl and earned AP All-Pro recognition as a DE and DT...Also named the PFWA Defensive Player of the Year
- Recorded 6 tackles (3 solo) and 4 QBHs in a Wild Card win vs. Buf. (1/7/18)
- Wrapped up the regular season with 7 tackles (4 solo) and 2 TFL at Ten. (12/31), marking his fifth performance of the season with at least 2 TFL
- Recorded a season-high 8 tackles (4 solo) and added 1 PD at SF (12/24)
- Tallied his fourth multi-sack performance of the 2017 campaign, collecting 5 tackles (4 solo), 2 sacks, 2 TFL and 1 PD in a 45-7 victory vs. Hou. (12/17)
- Recorded 4 solo tackles, 1 sack and 1 TFL vs. Ind. (12/3)...Reached 12.5 sacks for the season, eclipsing Tony Brackens' single-season franchise record of 12 sacks (1999)
- Posted a 10-yard scoop-and-score TD, marking the second TD of his career at Ari. (11/26)
- Notched a half-sack and 1 FF in a 19-7 victory at Cle. (11/19)
- Posted 1 sack and 2 TFL in the Jaguars' stinglest defensive performance of the season, allowing just 29 rushing yards and 119 passing yards vs. Cin. (11/5)
- With his second-consecutive 2-sack performance, Campbell reached 10 sacks through seven games, already eclipsing his previous single-season high (9, 2013)...Added 1 TFL and 1 FF in the shutout victory at Ind. (10/22)
- Registered 6 tackles (3 solo), 1 TFL and 1 sack at NYJ (10/1)
- Recorded 1 FF and notched a half-sack for a defense that held the Ravens' passing attack to a season-low 52 yards vs. Bal. (9/24)
- Set a franchise record for most sacks in a single game with 4 at Hou. (9/10)...Campbell's 4 sacks were also a personal single-game career high, and his 3.5 sacks in the first half were the most by a single player in a half since 2015 (LB Khalil Mack, Week 14, 5; DE Cameron Wake, Week 6, 4)

2016: (ARIZONA CARDINALS – 16/16)

- Started 16 games for the second-consecutive season and fourth time in his career...Totaled 53 tackles (34 solo), 12 TFL and 8 sacks for a Cardinals' defense that led the league in sacks (48.0) and allowed the second-lowest yards per game average in the NFL (305.2 ypg)...Added 2 FFs, a careerhigh 3 FRs, 1 INT and 6 PD...Returned 1 FR for a TD, reaching the end zone for the first time in his career
- Tallied 3 tackles (1 solo), 1.5 sacks and 1 TFL in a 44-6 victory to close out the season at LAR (1/1/17)...The Cardinals' defense held the Rams to 2-of-14 on third down (14%)
- Recovered an aborted snap, notching his second-consecutive game with a FR...Added a half sack of QB Russell Wilson at Sea. (12/24)
- Registered his first-career TD on a 53-yard scoop-and-score to put Arizona ahead 13-10 vs. NO (12/18)...Added 2 sacks and 2 TFL, marking his second 2-sack, 2-TFL performance of the season
- Tallied 1 sack, 1 FF and 1 PD vs. Was. (12/4)
- Recorded a season-high 9 tackles (1 solo) for a defense that allowed a season-low 24 rushing yards against the defending NFC Champions at Car. (10/30)
- Had a breakout performance at SF (10/6), collecting his first 2 sacks of the season, 1 INT and 2 TFL in the victory
- Opened the season with a FR vs. NE (9/1)

2015: (ARIZONA CARDINALS – 16/16, 2/2)

- Started 16 games for the third time in his career and was chosen as a defensive captain for the second-consecutive season...Led the defensive line with 61 tackles (46 solo) and tied for the team lead with 16 TFL...Added 5 sacks, 3 PD and 1 FR, earning Pro Bowl honors for the second-consecutive season...Helped Arizona post a franchise-best 13-3 record
- Recorded 6 tackles (5 solo), a season-high 2.5 sacks and his fourth 3-TFL output of the season in the Cardinals' ninthstraight victory of the season vs. GB (12/27)
- Recovered the game-sealing fumble forced by DE Dwight Freeney in a 23-20 victory vs. Min. (12/10)
- Tied his career high with a team-leading 11 tackles (10 solo)...Added a half-sack and 3 TFL vs. STL (10/4)

2014: (ARIZONA CARDINALS – 14/14, 1/1)

- Led the defensive line with 58 tackles (48 solo) and 16 TFL, finishing second on the team with 7 sacks...Added 1 INT, 1 FF and 3 PD as a first-time defensive captain for Arizona...Earned his first Pro Bowl selection
- Closed out the season with 5 tackles (all solo), 2 TFL and 1 PD at SF (12/28)
- Recorded 6 tackles (5 solo), including a game-sealing fourthdown tackle of WR Jason Avant vs. KC (12/7)...Added 1 sack. 1 TFL and 1 PD
- Registered a then-career high 3 sacks...Added 6 tackles (4 solo) and 3 TFL at Sea. (11/23)
- Posted 6 tackles (5 solo), 2 sacks and a season-high 4 TFL vs. STL (11/9)

- Intercepted QB Peyton Manning and returned it 23 yards to set up Arizona at the Broncos' 5-yard line...RB Andre Ellington punched it into the end zone on the first play following the turnover...Added 1 PD and 1 TFL at Den. (10/5)
- Set a season high with 10 solo tackles...Added 1 sack and 3 TFL at NYG (9/14)

2013: (ARIZONA CARDINALS – 16/16)

- Started all 16 games and led the defensive line with 58 tackles (45 solo)...Tied for the team lead with 14 TFL and finished second on the team with a then-career-high 9 sacks...Helped Arizona's rush defense finish as the league's best (84.4 ypg)
- Finished the season with a 5-tackle (4 solo) and 1-sack performance vs. SF (12/29)
- Recorded 4 tackles (3 solo), 2 sacks and 2 TFL at Sea. (12/22)
- Tallied 5 tackles (all solo), 1 sack, 2 TFL and a season-high 2 PD vs Atl. (10/27)
- Notched a season-high 8 tackles (7 solo), 1 FR and 1 TFL in a Thursday matchup vs. Sea. (10/17)
- Registered 4 tackles (all solo), 2 sacks, and earned his first-career safety vs. Car. (10/6)...Added 1 FF, which was returned 43 yards by CB Antoine Cason and set up an Arizona TD on the ensuing possession
- Collected his first sack and first FR of the 2013 campaign vs. Det. (9/15)

2012: (ARIZONA CARDINALS – 13/12)

- Led the defensive line with 63 tackles (50 solo) and finished No. 2 on the team with 6.5 sacks...Also added 13 TFL, 6 PD and a blocked FG
- Closed out the season with his third-consecutive 1-sack performance...Added 1 TFL at SF (12/30)
- Notched his fourth-straight game of 8 tackles (7 solo)...Added 1 sack and 1 PD vs. Chi. (12/23)
- Tallied 8 tackles (7 solo), 1 sack and tied a career high with 4 TFL vs. Det. (12/16)
- Collected 8 tackles (5 solo) and a half-sack at GB (11/4)
- Posted 6 tackles (all solo), 1 sack and 2 TFL vs. SF (10/29)
- Helped limit the Vikings' passing attack to a season-low 43 yards at Min. (10/21)
- Registered 5 tackles (all solo) and 2 TFL vs. Buf. (10/14)
- Recorded a season-high 10 tackles (7 solo), 2 sacks and 2 TFL at NE (9/16)...His second sack occurred on the Patriots' final drive of the game, which resulted in a missed FG

2011: (ARIZONA CARDINALS – 16/16)

- Started all 16 games for the first time in his career...Set a career high with 72 tackles (53 solo) and posted a teamleading 8 sacks...Added 13 TFL, a career-high 10 PD, 2 FFs, 1 FR and 1 INT...Blocked a career-high 3 FGs, which is tied for the second-highest single-season total in NFL history
- Collected 7 tackles (4 solo), 1 sack, 1 FF, 1 TFL and 2 PD at Cin. (12/24)

- Recorded his first-career INT, picking off QB Michael Vick at Phi. (11/13)...Helped limit the Eagles' offense to 3-of-15 (20%) on third down
- Blocked a 42-yard FG at the end of regulation to send the game into OT...Added 6 tackles (all solo), 2 sacks and a season-high 3 TFL in the overtime victory vs. STL (11/6)
- Tallied 6 tackles (all solo) and a FF at NYG (10/2)
- Notched 10 tackles (5 solo) and 2.5 sacks, marking a season high for both categories at Sea. (9/25)

2010: (ARIZONA CARDINALS – 15/15)

- Started 15 games for the second-consecutive season...Set a then-career high with 60 tackles (46 solo) and registered a team-leading 6 sacks (-49 yards)...Added his first-career FR, 2 PD and 13 TFL
- Registered his second-consecutive game with a sack in the 27-26 victory at Dal. (12/25)
- Set a career high with 11 tackles (9 solo) and 4 TFL...Added 1 sack at Car. (12/19)
- Recovered a QB Kyle Orton fumble, marking the first FR of his career vs. Den. (12/12)
- Notched a 6-tackle (3 solo), 1-sack and 2-TFL performance vs. Sea. (11/14)
- Tallied 4 tackles (all solo) and 1 sack at Sea. (10/24)
- Opened the season with 1 sack, 1 PD and 1 TFL in a victory at STL (9/12)

2009: (ARIZONA CARDINALS – 16/15, 2/1)

- Saw action in all 16 games (15 starts) and tied DE Darnell Dockett with a team-high 7 sacks...Also recorded 46 tackles (35 solo), 8 TFL, 5 PD and 1 FF...Added special teams contributions, blocking 2 FGs as one of only seven players to block multiple kicks in 2009
- Registered 1 sack for the second-consecutive game...Added 5 tackles (4 solo) and 1 TFL at SF (12/14)
- Totaled 4 tackles (3 solo), 1 sack of QB Brett Favre, and 1 TFL in a 30-17 victory vs. Min. (12/6)
- Recorded 1 FF, knocking the ball loose from a scrambling QB Marc Bulger at STL (11/22)
- Posted a season-high 7 tackles (6 solo) vs. Car. (11/1)
- Tallied 3 tackles (2 solo), a season-high 1.5 sacks and 2 TFL at Sea. (10/18)
- Credited with his first-career sack, recording a half-sack of QB David Garrard...Also blocked a 46-yard FG, resulting in an 83-yard TD return by S Antrel Rolle at Jax. (9/20)

2008: (ARIZONA CARDINALS – 16/0, 4/0)

- Saw action in all 16 regular season games and four postseason games, including Super Bowl XLIII, in his rookie season...Totaled 21 tackles (17 solo), 2 TFL, 1 PD and 1 FF...Added 8 special teams tackles as a key contributor on that unit
- Collected 1 tackle in each of Arizona's four postseason games, including Super Bowl XLIII against Pit. (2/1/09)
- Credited with his first-career FF vs. Dal (10/12)
- Recorded his first-career tackle in the Cardinals' season opener at SF (9/7)

— COLLEGE —

- Played in 36 career games (25 starts) with the Hurricanes before entering the NFL Draft following his junior season
- Finished his career with 158 tackles, 19.5 sacks, 37.5 TFL, 5
 FFs. 3 FRs and 1 INT
- Started all 12 games at DE as a junior, finishing the season with 50 tackles and a team-high 12 TFL...Added 6.5 sacks, 2 FFs, 2 FRs and his first-career INT
- Started 12 of 13 games at DE as a sophomore and was named the team's MVP...Ranked second on the team with 80 tackles and 10.5 sacks, including a streak of sevenconsecutive games with at least 1 sack (second-longest streak in school history)...Also led the ACC with 20 TFL (fourth best in the nation) and collected 3 FFs and 1 FR
- Appeared in all 12 games (one start) as a freshman, totaling 35 tackles, 2.5 sacks and 5.5 TFL
- Named a two-time All-ACC selection

— HIGH SCHOOL —

- Prepped at Denver South (Aurora, CO) HS and was a twotime All-State selection as a DE his junior and senior seasons, while also playing TE (senior)
- Established a Colorado state record with 57 sacks over his four seasons, with 38 coming in his final two years
- As a senior, recorded 19 sacks, 188 tackles and 2 INTs on defense...Added 38 receptions for 412 yards and 4 TDs at TE
- As a junior, recorded a combined 5 TDs off blocked kicks and fumble recoveries in addition to his 19 sacks, 109 tackles and 3 blocked punts
- Garnered All-State accolades in basketball (junior, 2003) and competed in track and field, qualifying for the state meet in both discus and shot put

— CAMPBELL'S COMMUNITY IMPACT —

- Along with his seven siblings, founded the Charles Richard Campbell Foundation, named for and in honor of his father, aimed at supporting disadvantaged youth to reach their full potential...Leads work with the CRC Foundation including the CRC Reading Program, National Guard Kids Camp and Calais' Kroc Stars, in addition to numerous annual fundraising and donation efforts...For more information on Calais' foundation, visit: thecrcfoundation.org/scholarship/
- Through his foundation, annually awards a \$10,000 scholarship to a college-bound African-American high school senior
- Has donated over \$30,000 to Phoenix and Jacksonville-area nonprofits through the Cheer for a Cause program in which the CRC Foundation donates a dollar amount in accordance with Campbell's on-field performance to the charity of a Campbell jersey-wearing fan's choosing
- In partnership with the Salvation Army Ray & Joan Kroc Center of Phoenix, established the Calais' Kroc Stars after-school program, which provided a multitude of enrichment programs and meals after school for Phoenix-area students
- Established the CRC After School program, which provides evening activities for Phoenix-area students 5-13, including financial literacy, college preparation, career education and leadership
- Donated \$30,000 to his alma mater, South High School in Denver, to help with the process of switching its nickname from the Rebels to the Ravens...The money will aid in new uniforms, gym flooring and signage throughout the school.
- Participated in PSA for Ravens' and Leidos' "Tackling Opioid Addiction" campaign (2020-21)
- Joined students at Coppin Academy High School in Baltimore for a virtual discussion about racism (2020)
- Partnered with Old Spice and met with local students to discuss the film "Black Boys" (2020)
- Participated in "Mask on Maryland" Public Service Announcement (2020)
- Launched the "Charles Richard Campbell Lend-A-Hand Fund" to provide select Baltimore County households with emergency bill assistance (2020)
- Participated in the Ravens' "Register to Vote" Campaign PSA (2020)
- Involved in the "Be Safe to Stay Safe" PSA encouraging social distancing and mask wearing during the COVID-19 pandemic (2020)
- Participated in "Help Tackle Hunger" campaign PSA (2020)
- Participated in 2020 Draft-a-Thon COVID-19 relief PSA, encouraging fan donations (2020)
- Participated in live Q&A for 2020 Draft-a-Thon virtual fundraiser (2020)
- Partnered with CDC Foundation to provide 100 laptops for Baltimore city students (2020)
- In 2019, received the league's highest community honor, the NFL Water Payton Man of the Year Award...He also earned the 2019 Bart Starr Award for exceptional character, which is voted on by NFL players
- Gave \$1.6 million to his alma mater, the University of Miami, establishing the Calais Campbell Football Defensive Lineman Endowment, a full scholarship for defensive lineman on the Miami football team (2015)
- Received the 2015 Pop Warner Humanitarian Award
- Honored as the November 2014 recipient of the NFLPA Community MVP
- Selected as the Arizona Cardinals Walter Payton Man of the Year (2011, 2014)
- Had held a number of "Christmas with Calais" holiday shopping events for youth (2012, 2014-16, 2018)

			CAL	.AIS I	CAMF	BELL	.'S NI	FL RE	GULA	R SEA!	SON D	EFE	NSIVE	ST	ATI5	TIC	5									
							TAC	KLES				11	ITERC	EPTI	ONS		FU	MBL	ES			ST			MIS	С
DATE	TEAM	GP	GS	TK	S	Α	TFL	YDS	SK	YDS	QBH	NO	YDS	LG	TD	PD	FF	FR	YDS	TK	S	Α	FF	FR	S	Α
2008	Cardinals	16	0	21	17	4	2	2	0.0	0.0	1	0	0	0	0	1	1	0	0	8	7	1	0	0	0	0
2009	Cardinals	16	15	46	35	11	8	0	7.0	50.5	14	0	0	0	0	5	1	0	0	1	1	0	0	0	0	0
2010	Cardinals	15	15	60	46	14	13	0	6.0	49.0	7	0	0	0	0	2	0	1	0	0	0	0	0	0	0	0
2011	Cardinals	16	16	72	53	19	13	0	8.0	64.0	17	1	0	0	0	10	2	1	0	0	0	0	0	0	0	0
2012	Cardinals	13	12	63	50	13	13	0	6.5	28.0	12	0	0	0	0	6	0	0	0	0	0	0	0	0	0	0
2013	Cardinals	16	16	58	45	13	14	55	9.0	52.5	21	0	0	0	0	6	1	2	2	0	0	0	0	0	0	0
2014	Cardinals	14	14	58	48	10	16	64	7.0	50.0	11	1	23	23	0	3	1	0	0	0	0	0	0	0	0	0
2015	Cardinals	16	16	61	46	15	16	59	5.0	36.5	20	0	0	0	0	3	0	1	0	0	0	0	0	0	0	0
2016	Cardinals	16	16	53	34	19	12	61	8.0	67.5	21	1	1	1	0	6	2	3	53	0	0	0	0	0	0	0
2017	Jaguars	16	16	67	47	20	14	80	14.5	96.0	30	0	0	0	0	3	3	1	10	0	0	0	0	0	0	0
2018	Jaguars	16	16	72	53	19	20	89	10.5	73.5	22	0	0	0	0	2	1	1	0	0	0	0	0	0	0	0
2019	Jaguars	16	16	56	37	19	10	57	6.5	47.0	25	0	0	0	0	1	2	1	8	0	0	0	0	0	0	0
2020	Ravens	12	12	28	18	10	5	29	4.0	27.5	10	0	0	0	0	6	0	0	0	0	0	0	0	0	0	0
NFL TO	TALS	198	180	715	529	186	156	496	92.0	642.0	211	3	24	23	0	54	14	11	73	9	8	1	0	0	0	0

			C	ALA	IS C	4MP	BELL	'S NF	L PO	STSE/	450N	DEFI	ENSIV	E ST	ATIS	STIC	5									
							TAC	CKLES				ı	NTERC	EPTI	ONS		FU	MBL	ES			ST			MIS	C
DATE	TEAM	GP	GS	TK	S	Α	TFL	YDS	SK	YDS	QBH	NO	YDS	LG	TD	PD	FF	FR	YDS	TK	S	Α	FF	FR	S	Α
2008	Cardinals	4	0	4	3	1	0	0	0.0	0.0	0	0	0	0	0	1	0	0	0	4	4	0	0	0	0	0
2009	Cardinals	2	1	5	5	0	0	0	0.0	0.0	2	0	0	0	0	0	0	0	0	0	0	0	0	0	0	0
2014	Cardinals	1	1	4	0	4	0	0	0.0	0.0	1	0	0	0	0	0	0	0	0	0	0	0	0	0	0	0
2015	Cardinals	2	2	5	1	4	0	0	0.0	0.0	0	0	0	0	0	1	0	0	0	0	0	0	0	0	0	0
2017	Jaguars	3	3	11	7	4	0	0	0.0	0.0	4	0	0	0	0	0	0	0	0	0	0	0	0	0	0	0
2020	Ravens	2	2	4	1	3	0	0	0.0	0.0	1	0	0	0	0	1	0	0	0	0	0	0	0	0	0	0
NFL TO	TALS	14	9	33	17	16	0	0	0.0	0.0	8	0	0	0	0	3	0	0	0	4	4	0	0	0	0	0

SINGLE-GAME HIGHS: DEFENSIVE

Total Tackles 11 vs. St. Louis Rams, Oct 04, 2015

...1 more at 11.

4.0 at Houston Texans, Sep 10, 2017 Sacks **Passes Defensed** 3 vs. Cleveland Browns, Sep 13, 2020 **Forced Fumbles** 1 at Tennessee Titans, Nov 24, 2019

...13 more at 1.

1 vs. Indianapolis Colts, Dec 29, 2019 **Fumble Recoveries**

...10 more at 1.

Tackles For Loss

4 at Philadelphia Eagles, Oct 18, 2020 ...4 more at 4.

1 at San Francisco 49ers, Oct 06, 2016 Interceptions

...2 more at 1.

Interception Return Yards 23 at Denver Broncos, Oct 05, 2014 **Safeties**

1 at San Francisco 49ers, Oct 06, 2016

...1 more at 1.

Special Teams Tackles 2 at Seattle Seahawks, Nov 16, 2008

2020 GAME-BY-GAME REGULAR-SEASON STATISTICS (RAVENS)

						T/	CKLES	3			IN	ITERC	EPTI	ONS		FU	IMBL	ES			ST			MIS	C		
DATE	OPPONENT	P/S	TK	S	Α	SK	YDS	TFL	YDS	QBH	NO	YDS	LG	TD	PD	FF	FR	YDS	TK	S	Α	FF	FR	S	Α	W/L	SCORE
09/13	Browns	S	1	1	0	0.0	0.0	0	0	0	0	0	0	0	3	0	0	0	0	0	0	0	0	0	0	W	38-6
09/20	at Texans	S	5	2	3	1.0	4.5	1	0	3	0	0	0	0	0	0	0	0	0	0	0	0	0	0	0	W	33-16
09/28	Chiefs	S	4	2	2	0.0	0.0	0	0	0	0	0	0	0	1	0	0	0	0	0	0	0	0	0	0	L	20-34
10/04	at Washington	S	4	2	2	0.0	0.0	0	0	2	0	0	0	0	1	0	0	0	0	0	0	0	0	0	0	W	31-17
10/11	Bengals	S	2	2	0	0.0	0.0	0	0	1	0	0	0	0	0	0	0	0	0	0	0	0	0	0	0	W	27-3
10/18	at Eagles	S	5	4	1	3.0	23.0	4	29	4	0	0	0	0	0	0	0	0	0	0	0	0	0	0	0	W	30-28
11/01	Steelers	S	2	2	0	0.0	0.0	0	0	0	0	0	0	0	1	0	0	0	0	0	0	0	0	0	0	L	24-28
11/08	at Colts	S	1	0	1	0.0	0.0	0	0	0	0	0	0	0	0	0	0	0	0	0	0	0	0	0	0	W	24-10
11/15	at Patriots										10	I INAC	TIVE	LIST	Γ.											L	17-23
11/22	Titans										10	I INAC	TIVE	LIST	Г											L	24-30+
12/02	at Steelers										RES	SERVE	/COV	'ID-1	9											L	14-19
12/08	Cowboys	S	2	2	0	0.0	0.0	0	0	0	0	0	0	0	0	0	0	0	0	0	0	0	0	0	0	W	34-17
12/14	at Browns	S	1	0	1	0.0	0.0	0	0	0	0	0	0	0	0	0	0	0	0	0	0	0	0	0	0	W	47-42
12/20	Jaguars										10	I INAC	TIVE	LIST	Γ											W	40-14
12/27	Giants	S	1	1	0	0.0	0.0	0	0	0	0	0	0	0	0	0	0	0	0	0	0	0	0	0	0	W	27-13
01/03	at Bengals	S	0	0	0	0.0	0.0	0	0	0	0	0	0	0	0	0	0	0	0	0	0	0	0	0	0	W	38-3
2020 TO	TALS	12-12	28	18	10	4.0	27.5	5	29	10	0	0	0	0	6	0	0	0	0	0	0	0	0	0	0	11-5	

^{+ -} Overtime

						Т	ACKL	ES			II	NTERC	EPTI	ONS		FU	JMBL	.ES			ST			MIS	C		
DATE	OPPONENT	P/S	TK	S	Α	SK	YDS	TFL	YDS	QBH	NO	YDS	LG	TD	PD	FF	FR	YDS	TK	S	Α	FF	FR	S	A	W/L	SCORE
01/10	at Titans	S	2	1	1	0.0	0.0	0	0	1	0	0	0	0	0	0	0	0	0	0	0	0	0	0	0	W	20-13
01/16	at Bills	S	2	0	2	0.0	0.0	0	0	0	0	0	0	0	1	0	0	0	0	0	0	0	0	0	0	L	3-17
2020 TC	TALS	2-2	4	1	3	0.0	0.0	0	0	1	0	0	0	0	1	0	0	0	0	0	0	0	0	0	0	1-1	

- Signed a three-year contract extension (through 2023) with the Ravens on 2/10/20
- Chuck Clark was selected by the Ravens in the sixth round (186th overall) of the 2017 NFL Draft

— CAREER HIGHLIGHTS —

- Started in all 16 games in 2020 and produced a career-high 96 tackles (57 solo), 1.5 sacks, 3 TFL, 4 QBHs and 3 FRs, one of which he returned 65 yards for a TD...Helped guide the NFL's No. 2 scoring defense (18.9 ppg) and No. 2 third-down defense (34.0%)...Also notched 2 of Baltimore's leagueleading 25 FFs
- Recorded 3 solo tackles, 1 PD and 2 FRs including a 65-yard TD return off a CB Marcus Peters strip in the 24-10 win at Ind. (11/8/20)...The FR-TD marked Clark's first-career D-TD, and the 65-yard return was the second longest in franchise history (Marlon Humphrey, 70 yards, 11/3/19 vs. NE)
- In 2019, totaled team and career highs in tackles (68), adding 1 sack, 1 INT, 9 PD and 2 FF...Helped the Ravens' defense rank No. 3 in points (17.6) and No. 4 in yards (300.6) allowed per game
- Recorded 7 tackles, including his first-career sack that also forced a fumble, in the 20-17 win vs. SF (12/1/19)
- Returned his first-career INT 5 yards, helping set up a gametying TD drive in the third quarter at KC (12/9/18)

- PERSONAL -

- Looked up to NFL safeties Sean Taylor and Brian Dawkins when he was younger...One of his favorite current players is S Tyrann Mathieu
- He and his wife, Aysha, welcomed their first child, Charleé Reign Clark, in October of 2019
- Blueberry pancakes and blueberry donuts are two of his favorite foods
- Following football, would like to pursue a career working to help guide and counsel troubled teens
- Graduated with a human development degree and minor in sociology from Virginia Tech

2020: (BALTIMORE RAVENS – 16/16, 2/2)

Started in all 16 games and produced a career-high 96 tackles (57 solo), 1.5 sacks, 3 TFL, 4 QBHs and 3 FRs, one of which he returned 65 yards for a TD...Helped guide the NFL's No. 2 scoring defense (18.9 ppg) and No. 2 third-down defense (34.0%)...Also notched 2 of Baltimore's league-leading 25 FFs

- Posted 3 tackles (2 solo) in the 20-13 Wild Card Playoff win at Ten. (1/10/21)...Baltimore limited Tennessee to 4-of-12 (33%) on third down and held Derrick Henry to 40 rushing yards on 18 carries (2.2 ypc)
- Registered 4 tackles (3 solo), 1 INT and 1 PD in the 38-3 win at Cin. (1/3/21), helping limit the Bengals' passing attack to 48 yards, marking the fewest net passing yards allowed in Ravens single-game franchise history...The defense held starting QB Brandon Allen to a passer rating of 0.0, marking the third time in franchise history that feat has been accomplished (Nathan Peterman 9/9/18; Eli Manning 12/12/04)...Baltimore registered its fifth-consecutive victory to earn the franchise's third-straight playoff berth
- Led the team with 9 tackles (4 solo) in the 47-42 win at Cle. (12/14)
- Produced a career-high 13 tackles (5 solo) and 1 TFL at Pit. (12/2)...Also helped stop Pittsburgh short of the end zone on 3-of-4 goal-to-go possessions
- Totaled 7 tackles (5 solo), including a key third-down stop in the fourth quarter to force a three-and-out, at NE (11/15)
- Recorded 3 solo tackles, 1 PD and 2 FRs including a 65-yard TD return off a CB Marcus Peters strip in the 24-10 win at Ind. (11/8)...The FR-TD marked Clark's first-career D-TD, and the 65-yard return was the second longest in Ravens franchise history (Marlon Humphrey, 70 yards, 11/3/19 vs. NE)...Baltimore's defense pitched a second-half shutout to help secure the team's 10th-consecutive road victory
- Tied (LB Patrick Queen) for the team lead with 9 tackles (5 solo), adding 1 sack and 2 QBHs in the 27-3 vs. Cin. (10/11)...Baltimore had five different DBs record at least 1 sack, marking the first time in NFL history that this feat has been accomplished
- Produced 6 tackles (4 solo) and helped limit Washington to 4of-13 (31%) on third down in the 31-17 win at Was. (10/4)
- Finished with a team-high 10 tackles (6 solo) and produced a
 FF on the Chiefs' first possession of the second half vs. KC
 (9/28)...It was his second forced fumble in the first three
 games of the season, already tying his single-season career-high mark set in 2019
- Notched 6 tackles (4 solo) and a half-sack in the 33-16 win at Hou. (9/20)...Also helped limit the Texans' offense to 5-of-14 (36%) on third down, en route to Baltimore's 14thconsecutive regular season victory
- Finished with 6 tackles (4 solo) and forced a goal-to-go fumble of RB Kareem Hunt in the season-opening win vs. Cle. (9/13)...Baltimore's defense limited Cleveland to 0-for-3 on fourth down and 3-of-12 (25%) on third down

36 CHUCK CLARK

2019: (BALTIMORE RAVENS – 16/12, 1/1)

- Totaled a team-high 68 tackles, 1 sack (-8 yards), 1 INT, 9 PD and 2 FF in 2019...Helped Baltimore's defense rank No. 3 in points (17.6) and No. 4 in yards (300.6) allowed per game
- Posted a team-leading 9 tackles for a defense that allowed a season-low 168 yards in the 28-10 victory vs. Pit. (12/29)
- Registered a career-high 4 PD in the win at Cle. (12/22), helping clinch the franchise's first-ever No. 1 playoff seed
- Recorded his first INT of the season (and second of his career) in the 42-21 win vs. NYJ (12/12)
- Recorded a game-high 7 tackles, including his first-career sack (-8 yards) that also forced a fumble, in the win vs. SF (12/1)...His FF was recovered by DT Brandon Williams and set up TE Mark Andrews' 20-yard TD catch on the ensuing drive
- Tallied 5 tackles and 1 PD, helping limit the Texans to 232 total yards in the 41-7 victory vs. Hou. (11/17)
- Totaled 7 tackles and his first-career FF (recovered by S Earl Thomas III) in the 49-13 win at Cin. (11/10)
- Posted a career-high 7 tackles and his second PD of the season in the 30-16 win at Sea. (10/20)
- In his third-career start, posted 3 tackles for a defense that limited the Bengals to 250 yards in the win vs. Cin. (10/13)
- Part of a defense that allowed just 269 total yards in the 26-23 OT victory at Pit. (10/6)
- In his second-career start, posted 6 tackles at KC (9/22)
- Part of a defense that held the Cardinals to just 20 rushing yards and 2-of-11 (18%) on third down in the 23-17 win vs. Ari. (9/15)
- Posted 1 tackle and 1 PD for a defense that allowed just 200 yards of offense in the season-opening victory at Mia. (9/8)

2018: (BALTIMORE RAVENS- 16/1, 1/0)

- Finished second on the team with 8 special teams tackles...Also tallied 14 tackles from scrimmage, 1 PD and 1 INT for the league's No. 1 overall (292.9 ypg) and No. 2 scoring (17.9 ppg) defense
- Returned his first-career INT 5 yards, helping set up a gametying TD drive in the third quarter at KC (12/9)...Also posted 4 tackles (2 solo)

- In his first-career start, recorded 4 tackles (3 solo) in the 26-16 win at Atl. (12/2), helping limit the Falcons to just 97 passing yards and 131 overall
- Posted 3 tackles (2 solo) for a defense that limited the Raiders to 249 total yards in the victory vs. Oak. (11/25)...Oakland was also 3-of-13 (23%) on third down...Saw action for 27 snaps on defense, replacing injured S Tony Jefferson (ankle)
- Played 22 snaps on special teams and recorded 1 solo tackle for a defense that held the Broncos to just 173 passing yards in the win vs. Den. (9/23)

2017: (BALTIMORE RAVENS - 15/0)

- Produced 8 special teams tackles while adding 5 tackles from scrimmage (all solo) and 2 PD for a unit that led the league in both takeaways (34) and interceptions (22)
- Recorded a career-best 2 tackles from scrimmage vs. (12/31)
- Notched his first-career special teams tackle in a 24-10 win vs. Cle. (9/17)
- In his first-career game, saw action on special teams and for a defense that forced 5 turnovers (4 INTs and 1 FR) and posted the 11th shutout in franchise history in the 20-0, season-opening victory at Cin. (9/10)

— COLLEGE —

- Finished third on the team with 94 total tackles, adding 2 PD and 1 FF en route to earning first-team All-ACC honors by Pro Football Focus and honorable mention All-ACC by ACSMA
- As a junior, tallied a career-high 107 tackles (65 solo), including 3 TFL and 1 sack...Added 1 INT, 9 PD and 1 FR
- Produced 22 tackles from scrimmage as a true freshman...Selected to the All-ACC Academic Team

— HIGH SCHOOL —

- Prepped at King's Fork (Suffolk, VA) HS, where he was tabbed second-team All-State as a senior (2012) and garnered first-team All-Region, All-District and All-Tidewater honors as a junior and senior...Was named the Southeastern District Defensive Player of the Year both his junior and senior seasons
- As a senior, tallied 57 tackles and 4 INTs (3 returned for TDs)...Also returned 6 punts for 188 yards and 1 TD...Recorded 58 tackles and 5 FRs as a junior, in addition to rushing for 788 yards and 6 TDs

36 CHUCK CLARK



— CLARK'S COMMUNITY IMPACT —

- Joined teammates to converse and play games (virtually) during the Ravens' A Purple Evening, the team's annual event dedicated to female fans (2020)
- Shared words of encouragement for youth athletes who missed their sports season due to the pandemic (2020)
- Attended the Ravens annual Holiday Helpers event at Target to shop for gifts with Baltimore youth in need (2018-19)
- Joined teammate Brandon Carr in supporting breast cancer patients with custom fitted wigs (2019)
- Alongside teammates, participated in the St. John Baptist 5K Run, Walk and Roll/Walk for Bobbi Engram Foundation, hosted by tight ends coach Bobby Engram (2019)
- Alongside teammates, attended the inaugural Bradley and Nikki Bozeman Foundation Halloween Costume Party in support of the foundation's anti-bullying initiative (2019)
- Participated in the organization-wide day of service, Caw to Action a celebration of the NFL's Huddle for 100 initiative (2019)
- Participated in Anthony Levine Sr.'s 10th Annual Home Run Derby & Softball Game with Ravens teammates (2019)
- Assisted with director of player engagement Jameel McClain's 53 Families Foundation Football & Fitness Clinic (2019)
- Participated in the Ravens' Signature Project with M&T Bank to renovate the facility and visit with children at the Webster Kendrick Boys & Girls Club in Baltimore (2019)
- Helped promote PLAY 60, the NFL movement for an active generation, by participating in the team's PLAY 60 All Abilities Clinic
 with over 100 athletes from Special Olympics Maryland (2019), participating in the PLAY 60 Caravan at Rodgers Forge Elementary
 School (2018), Hometown Huddle, a day of play at the UA House in downtown Baltimore (2018) and an assembly at Sudbrook
 Middle School (2017)
- Helped build HOPE kits with teammate Brandon Carr at the Under Armour Performance Center, which were sent to breast cancer patients at Johns Hopkins and Medstar Union Memorial Hospital (2018)
- Joined the 2017 rookie class at the Helping Up Mission men's shelter in Baltimore City, visiting with and serving dinner to residents (2017)

			C	HUCK	(CLA	RK'S	S NFL	. REG	ULAF	R SEA	SON C	IEFE	NSIVE	ST/	ATIS	TICS	;									
							TAC	KLES				II	NTERC	EPTI	ONS		FU	MBL	ES		;	ST			MIS	C
DATE	TEAM	GP	GS	TK	S	Α	TFL	YDS	SK	YDS	QBH	NO	YDS	LG	TD	PD	FF	FR	YDS	TK	S	Α	FF	FR	S	Α
2017	Ravens	15	0	5	5	0	0	0	0.0	0.0	0	0	0	0	0	2	0	0	0	8	7	1	0	0	0	0
2018	Ravens	16	2	13	10	3	0	0	0.0	0.0	0	1	5	5	0	1	0	0	0	8	6	2	0	0	0	0
2019	Ravens	16	12	68	43	25	2	5	1.0	8.0	3	1	12	12	0	9	2	0	0	5	2	3	0	0	0	0
2020	Ravens	16	16	96	57	39	3	9	1.5	11.0	4	1	0	0	0	4	2	3	66	0	0	0	0	0	0	0
NFL TO	TALS	63	30	182	115	67	5	14	2.5	19.0	7	3	17	12	0	16	4	3	66	21	15	6	0	0	0	0

				CHL	ICK	CL	ARK'	S NFL	POS	TSEA	SON L	IEFEI	NSIVE	STA	TIST	ICS										
TACKLES									INTERCEPTIONS					FUMBLES				ST				MIS	C			
DATE	TEAM	GP	GS	TK	S	Α	TFL	YDS	SK	YDS	QBH	NO	YDS	LG	TD	PD	FF	FR	YDS	TK	S	Α	FF	FR	S	Α
2018	Ravens	1	0	0	0	0	0	0	0.0	0.0	0	0	0	0	0	0	0	0	0	0	0	0	0	0	0	0
2019	Ravens	1	1	2	1	1	0	0	0.0	0.0	0	0	0	0	0	0	0	0	0	0	0	0	0	0	0	0
2020	Ravens	2	2	7	4	3	1	0	0.0	0.0	0	0	0	0	0	0	0	0	0	0	0	0	0	0	0	0
NFL TO	TALS	4	3	9	5	4	1	0	0.0	0.0	0	0	0	0	0	0	0	0	0	0	0	0	0 0 0 0		0	0

SINGLE-GAME HIGHS: DEFENSIVE

Total Tackles 13 at Pittsburgh Steelers, Dec 02, 2020 **Sacks** 1.0 vs. Cincinnati Bengals, Oct 11, 2020

...1 more at 1.0.

Passes Defensed4 at Cleveland Browns, Dec 22, 2019Forced Fumbles1 vs. Kansas City Chiefs, Sep 28, 2020

...3 more at 1.

Fumble Recoveries 2 at Indianapolis Colts, Nov 08, 2020

Tackles For Loss 1 at Pittsburgh Steelers, Dec 02, 2020

...4 more at 1.

Interceptions 1 at Cincinnati Bengals, Jan 03, 2021

...2 more at 1.

Interception Return Yards 12 vs. New York Jets, Dec 12, 2019 Special Teams Tackles 2 vs. Buffalo Bills, Sep 09, 2018


36 CHUCK CLARK

2020 GAME-BY-GAME REGULAR-SEASON STATISTICS (RAVENS)

			TACKLES			11	INTERCEPTIONS FUMBLES								ST				MIS	C							
DATE	OPPONENT	P/S	TK	S	Α	SK	YDS	TFL	YDS	QBH	NO	YDS	LG	TD	PD	FF	FR	YDS	TK	S	Α	FF	FR	S	Α	W/L	SCORE
09/13	Browns	S	6	4	2	0.0	0.0	0	0	0	0	0	0	0	0	1	0	0	0	0	0	0	0	0	0	W	38-6
09/20	at Texans	S	6	4	2	0.5	4.0	0	0	1	0	0	0	0	0	0	0	0	0	0	0	0	0	0	0	W	33-16
09/28	Chiefs	S	10	6	4	0.0	0.0	0	0	0	0	0	0	0	0	1	0	0	0	0	0	0	0	0	0	L	20-34
10/04	at Washington	S	6	3	3	0.0	0.0	0	0	0	0	0	0	0	0	0	0	0	0	0	0	0	0	0	0	W	31-17
10/11	Bengals	S	9	5	4	1.0	7.0	1	7	2	0	0	0	0	0	0	0	0	0	0	0	0	0	0	0	W	27-3
10/18	at Eagles	S	3	2	1	0.0	0.0	0	0	0	0	0	0	0	0	0	1	1	0	0	0	0	0	0	0	W	30-28
11/01	Steelers	S	2	2	0	0.0	0.0	1	1	0	0	0	0	0	0	0	0	0	0	0	0	0	0	0	0	L	24-28
11/08	at Colts	S	3	3	0	0.0	0.0	0	0	0	0	0	0	0	1	0	2	65	0	0	0	0	0	0	0	W	24-10
11/15	at Patriots	S	7	5	2	0.0	0.0	0	0	0	0	0	0	0	0	0	0	0	0	0	0	0	0	0	0	L	17-23
11/22	Titans	S	5	4	1	0.0	0.0	0	0	0	0	0	0	0	0	0	0	0	0	0	0	0	0	0	0	L	24-30+
12/02	at Steelers	S	13	5	8	0.0	0.0	1	1	0	0	0	0	0	0	0	0	0	0	0	0	0	0	0	0	L	14-19
12/08	Cowboys	S	5	1	4	0.0	0.0	0	0	0	0	0	0	0	0	0	0	0	0	0	0	0	0	0	0	W	34-17
12/14	at Browns	S	10	5	5	0.0	0.0	0	0	0	0	0	0	0	0	0	0	0	0	0	0	0	0	0	0	W	47-42
12/20	Jaguars	S	3	2	1	0.0	0.0	0	0	0	0	0	0	0	0	0	0	0	0	0	0	0	0	0	0	W	40-14
12/27	Giants	S	4	3	1	0.0	0.0	0	0	1	0	0	0	0	1	0	0	0	0	0	0	0	0	0	0	W	27-13
01/03	at Bengals	S	4	3	1	0.0	0.0	0	0	0	1	0	0	0	2	0	0	0	0	0	0	0	0	0	0	W	38-3
2020 TO	TALS	16-16	96	57	39	1.5	11.0	3	9	4	1	0	0	0	4	2	3	66	0	0	0	0	0	0	0	11-5	

+ - Overtime

						T.	ACKLE	S			II	NTERC	EPT	IONS		FU	MBL	.ES			ST			MIS	C		
DATE	OPPONENT	P/S	TK	S	Α	SK	YDS	TFL	YDS	QBH	NO	YDS	LG	TD	PD	FF	FR	YDS	TK	S	Α	FF	FR	S	Α	W/L	SCORE
01/10	at Titans	S	3	2	1	0.0	0.0	0	0	0	0	0	0	0	0	0	0	0	0	0	0	0	0	0	0	W	20-13
01/16	at Bills	S	4	2	2	0.0	0.0	1	0	0	0	0	0	0	0	0	0	0	0	0	0	0	0	0	0	L	3-17
2020 TOTALS 2-2		2-2	7	4	3	0.0	0.0	1	0	0	0	0	0	0	0	0	0	0	0	0	0	0	0	0	0	1-1	



- Signed to Baltimore's 53-man roster from the practice squad on 10/12/20
- Activated from the practice squad (standard elevation) on 10/10/20 (vs. Cin.)
- Signed to the Rayens' practice squad on 9/6/20
- Waived by Baltimore on 9/5/20
- Signed with the Ravens as a undrafted rookie free agent on 4/30/20

— CAREER HIGHLIGHTS —

- Started at center in two games during his rookie campaign in 2020, filling in for C Patrick Mekari...Helped block for the NFL's No. 1 rushing attack (191.9 ypg), which produced the third-most yards (3,071) ever in a 16-game NFL season...Baltimore owned the seventh-best scoring offense (29.3 ppg) and fourth-best third-down offense (48.8%)...The Ravens also tallied a franchise-record 24 rushing TDs
- Started at center in place of the injured C Patrick Mekari (back) and helped block for an offense that totaled a franchise-record 404 rushing yards in the 38-3 win at Cin. (1/3/21)...The 404 rushing yards stand as the fourth most in an NFL game since 1950 and the second most since the 1970 merger
- Started at center in his NFL debut, seeing all 54 offensive snaps at Pit. (12/2/20)

- PERSONAL -

- In 2016, impressed Missouri coaches with his dedication in the weight room and was awarded the team's Lifter of the Year award at the postseason honors banquet
- Chose Mizzou over offers from Iowa State, Minnesota, Illinois and Rutgers

2020: (BALTIMORE RAVENS – 2/2, 0/0)

• Started at center in two games during his rookie campaign, filling in for C Patrick Mekari...Helped block for the NFL's No. 1 rushing attack (191.9 ypg), which produced the third-most yards (3,071) ever in a 16-game NFL season...Baltimore owned the seventh-best scoring offense (29.3 ppg) and fourth-best third-down offense (48.8%)...The Ravens also tallied a franchise-record 24 rushing TDs

- Started at center in place of the injured C Patrick Mekari (back) and helped block for an offense that totaled a franchise-record 404 rushing yards in the 38-3 win at Cin. (1/3/21)...The 404 rushing yards stand as the fourth most in an NFL game since 1950 and the second most since the 1970 merger...Baltimore registered its fifth-consecutive victory to earn the franchise's third-straight playoff berth
- Started at center in his NFL debut, seeing all 54 offensive snaps at Pit. (12/2/)

— COLLEGE —

- A three-year starter (2017-19) at center who was heralded for his leadership, strength and durability as an anchor of Missouri's offensive line... Started all 38 games of his career before declaring for the NFL Draft following his junior year
- Started all 12 contests in 2019 and was part of an 0-line that helped the Tigers' rushing attack average 151.7 ypg
- Started all 13 games at center in 2018 and was a key performer for an O-line that helped the offense rank 13th nationally (third in the SEC) in total offense (481.8 avg.), 18th nationally (third in the SEC) in scoring (36.6 ppg) and 18th nationally (third in the SEC) in third-down conversions (46.4)...The Tigers also ranked sixth nationally (first in the SEC) in fewest TFL allowed (4.0 avg.) and eighth nationally (first in the SEC) in fewest sacks allowed (1.0 avg.)
- Earned SEC All-Freshman honors after starting all 13 games at center in his first year (2017) of game action...Was also named the team's 2017 Team Underclassman Leadership Award recipient...Mizzou led the SEC (eighth nationally) in total offense (502.2 ypg) for the second-straight season...The O-line led the country in fewest TFL allowed (2.85 avg.) for the second-straight season and led the SEC (fifth nationally) in fewest sacks allowed (1.00 avg.)
- Redshirted in 2016
- Majored in parks, recreation and sport

- HIGH SCHOOL -

- Prepped at Webb City (MO) HS, helping the football team capture three state championships
- Was a multi-sport athlete who also played basketball

	TRYSTAN COLON'S NFL REGULAR SEASON STATISTICS													
DATE	TEAM	GP	GS											
2020	Ravens	2	2											
NFL TO	ΓALS	2	2											

63 TRYSTAN COLON

				TRYSTAN COLON'S NFL POSTSEASON STATISTICS
DATE	TEAM	GP	GS	
2020	Ravens	0	0	
NFL TO	TALS	0	0	

2020 GAME-BY-GAME REGULAR-SEASON STATISTICS (RAVENS)

DATE	OPPONENT	P/S		W/L	SCORE
09/13	Browns		PRACTICE SQUAD	W	38-6
09/20	at Texans		PRACTICE SQUAD	W	33-16
09/28	Chiefs		PRACTICE SQUAD	L	20-34
10/04	at Washington		PRACTICE SQUAD	W	31-17
10/11	Bengals		ON INACTIVE LIST	W	27-3
10/18	at Eagles		ON INACTIVE LIST	W	30-28
11/01	Steelers		ON INACTIVE LIST	L	24-28
11/08	at Colts		DID NOT PLAY (NON-INJURY)	W	24-10
11/15	at Patriots		DID NOT PLAY (NON-INJURY)	L	17-23
11/22	Titans		DID NOT PLAY (NON-INJURY)	L	24-30+
12/02	at Steelers	S		L	14-19
12/08	Cowboys		ON INACTIVE LIST	W	34-17
12/14	at Browns		ON INACTIVE LIST	W	47-42
12/20	Jaguars		ON INACTIVE LIST	W	40-14
12/27	Giants		ON INACTIVE LIST	W	27-13
01/03	at Bengals	S		W	38-3
2020 TO	TALS	2-2		11-5	
+ - Overtin	ne				

DATE	OPPONENT	P/S		W/L	SCORE
01/10	at Titans		DID NOT PLAY (NON-INJURY)	W	20-13
01/16	at Bills		DID NOT PLAY (NON-INJURY)	L	3-17
2020 TO	TALS	0-0		1-1	



- Signed a Reserve/Future contract with Baltimore on 1/18/21
- Was activated from the practice squad (COVID replacement elevation) on 12/2/20 at Pit.
- Signed to the Ravens' practice squad on 9/6/20
- Waived by Baltimore on 9/5/20
- Originally signed with the Ravens as a undrafted rookie free agent on 5/7/20

— CAREER HIGHLIGHTS —

 Has logged one game in his career, seeing 21 defensive snaps and posting 1 tackle at Pit. (12/2/20)

- PERSONAL -

 Says his parents, Booker and Robin Berry-Crawford, have had the biggest impact on his life

2020: (BALTIMORE RAVENS – 1/0, 0/0)

 Made his NFL debut, seeing 21 defensive snaps and posting 1 tackle at Pit. (12/2)

— COLLEGE —

- Played in 42 games (35 starts) on the Tar Heels' defensive line, registering 128 tackles (51 solo), 15.5 TFL, 7 sacks, 1 FF and 1 FR
- Started all 13 games as a senior and earned All-ACC honorable mention honors after recording 50 tackles (23 solo) and 3 sacks

- Added 9 TFL, which tied for second most on the team...His 91.2 run defense grade was the best among Power 5 interiorD -linemen, according to Pro Football Focus
- In 2018, appeared in only two games after suffering an injury in fall camp
- As a sophomore in 2017, started all 12 games at DT and tallied 29 tackles (12 solo), 5 TFL, 3 sacks and 1 FR
- Played in all 13 games (10 starts) as a redshirt freshman and finished with 42 tackles (15 solo), 1.5 TFL and 1 sack...Made a career-high 10 tackles (5 solo) and earned his first-career sack in a 41-7 win vs. The Citadel
- In 2015, granted a medical redshirt after playing in just two games before suffering a season-ending knee injury
- Earned bachelor's degrees in economics and management and society

— HIGH SCHOOL —

- Prepped at Stone Bridge (Ashburn, VA) HS, earning first-team 5A All-State honors and All-Metro honorable mention as a senior
- Collected 69 total tackles and 8 sacks as a junior, helping his team reach the Virginia 5A North Region Semifinals
- Finished third in Virginia state wrestling championships as a junior in high school

			ΔΔ	RUN I	CD A	W	'nan'	'S NFI	RFG	III AR	SFAS	INN I	1FFFN	ISIVI	ST.	ΔTIS	TICS									
	AARON CRAWFORD'S NFL REGULAR SEASON DEFENSIVE STATISTICS TACKLES INTERCEPTIONS FUMBLES ST MIS ATE TEAM CP CS IN S A TEL VDS SN VDS ORN NO VDS LG TD DD EE ED VDS TN S A EE ED S															.										
DATE																_	Α									
2020	Ravens	1	0	1	0	1	0	0	0.0	0.0	0	0	0	0	0	0	0	0	0	0	0	0	0	0	0	0
NFL TO	TALS	1	0	1	0	1	0	0	0.0	0.0	0	0	0	0	0	0	0	0	0	0	0	0	0	0	0	0
			F	ARU	N C	RA	NFOR	łD'5 N	IFL P	05TS	easoi	V DEI	ENSI	VE 5	TAT	15TIL	:5									

						1/41					LAUUI	·	LIVUI	,	IAII											
		TACKLES TEAM GP GS TK S A TFL YDS SK YDS OBH NO															FL	JMBLI	ES			ST			MIS	3C
DATE	TEAM	GP	GS	TK	S	A	TFL	YDS	SK	YDS	QBH	NO	YDS	LG	TD	PD	FF	FR	YDS	TK	S	Α	FF	FR	S	Α
2020	Ravens	0	0	0	0	0	0	0	0.0	0.0	0	0	0	0	0	0	0	0	0	0	0	0	0	0	0	0
NFL TO	TALS	0	0	0	0	0	0	0	0.0	0.0	0	0	0	0	0	0	0	0	0	0	0	0	0	0	0	0

97 AARON CRAWFORD

2020 GAME-BY-GAME REGULAR-SEASON STATISTICS (RAVENS)

						TA	CKLES			II	NTERC	EPTI(ONS		FUMB	LES			ST			MI	SC		
DATE	OPPONENT	P/S	TK	S	Α	SK	YDS TFI	. YDS	QBH	NO	YDS	LG	TD P	D F	F FF	YDS	TK	S	Α	FF	FR	S	Α	W/L	SCORE
09/13	Browns									ı	PRACT	ICE S	QUAD											W	38-6
09/20	at Texans										PRACT	ICE S	QUAD											W	33-16
09/28	Chiefs									- 1	PRACT	ICE S	QUAD											L	20-34
10/04	at Washington										PRACT	ICE S	QUAD											W	31-17
10/11	Bengals										PRACT	ICE S	QUAD											W	27-3
10/18	at Eagles									- 1	PRACT	ICE S	QUAD											W	30-28
11/01	Steelers										PRACT	ICE S	QUAD											L	24-28
11/08	at Colts									- 1	PRACT	ICE S	QUAD											W	24-10
11/15	at Patriots									- 1	PRACT	ICE S	QUAD											L	17-23
11/22	Titans										PRACT	ICE S	QUAD											L	24-30+
12/02	at Steelers	Р	1	0	1	0.0	0.0	0	0	0	0	0	0	0	0 0	0	0	0	0	0	0	0	0	L	14-19
12/08	Cowboys									-	PRACT	ICE S	QUAD											W	34-17
12/14	at Browns										PRACT	ICE S	QUAD											W	47-42
12/20	Jaguars										PRACT	ICE S	QUAD											W	40-14
12/27	Giants										PRACT	ICE S	QUAD											W	27-13
01/03	at Bengals										PRACT	ICE S	QUAD											W	38-3
2020 TC	TALS	1-0	1	0	1	0.0	0.0	0	0	0	0	0	0	0	0 0	0	0	0	0	0	0	0	0	11-5	

^{+ -} Overtime

						T	ACKLE	S			I	NTERC	EPT	ONS		FU	JMBL	.ES			ST			MIS	SC		
DATE	OPPONENT	P/S	TK	S	Α	SK	YDS	TFL	YDS	QBH	NO	YDS	LG	TD	PD	FF	FR	YDS	TK	S	Α	FF	FR	S	Α	W/L	SCORE
01/10	at Titans											PRAC1	ICE S	SQUA	νD											W	20-13
01/16	at Bills											PRAC1	ICE S	SQUA	۱D											L	3-17
2020 TC	TALS		0	0	0	0.0	0.0	0	0	0	0	0	0	0	0	0	0	0	0	0	0	0	0	0	0	1-1	



• J.K. Dobbins was selected by the Ravens in the second round (55th overall) of the 2020 NFL Draft...Declared for the draft following his junior season at Ohio State

— CAREER HIGHLIGHTS —

- Saw action in 15 games (one start) in his rookie campaign (2020), producing 805 rushing yards (second most by a rookie in franchise history) and a Ravens' rookie-record 9 TDs (all rushing)...Added 18 receptions for 120 yards
- Ended the regular season with a six-game streak of 50-plus rushing yards and a rushing TD, which ties (Eric Dickerson & Franco Harris) for the longest rookie streak of its kind since the 1970 merger
- In 2020, his 6.0 rushing average led all NFL RBs and marked the second-highest (Alvin Kamara – 6.1 in 2017) rookie average since the 1970 merger (min. 100 carries)

- PERSONAL -

- Full name is J'Kaylin Dobbins
- His late father, Lawrence, also attended La Grange (TX) HS, where he was a standout football and track athlete, winning the '98 Texas Class 3A 100-meter championship...His father ran track at Lincoln University, where his 4x100 meter relay team finished second in the 1999 national championships
- In 2019, Dobbins was named recipient of the Earl Campbell
 Tyler Rose Award as the nation's Offensive Player of the
 Year, honoring the top offensive player in Division I football
 who also exhibits the "enduring characteristics that define
 Earl Campbell: integrity, performance, teamwork,
 sportsmanship, drive, community and tenacity; specifically,
 tenacity to persist and determination to overcome adversity
 and injury in pursuit of reaching goals"
- Majored in consumer and family financial services

2020: (BALTIMORE RAVENS - 15/1, 2/1)

Saw action in 15 games (one start), producing 805 rushing yards (second most by a rookie in franchise history) and a Ravens' rookie-record 9 TDs (all rushing)...Was a key contributor for Baltimore's NFL's No. 1 rushing attack (191.9 ypg), which produced the third-most yards (3,071) ever in a 16-game NFL season...The Ravens owned the seventh-best scoring offense (29.3 ppg) and fourth-best third-down offense (48.8%)...Baltimore also tallied a franchise-record 24 rushing TDs...Added 18 receptions for 120 yards...His 6.0 rushing average led all NFL RBs and marked the second-highest (Alvin Kamara — 6.1 in 2017) rookie average since the 1970 merger (min. 100 carries)

- Ended the regular season with a six-game streak of 50-plus rushing yards and a rushing TD, which ties (Eric Dickerson & Franco Harris) for the longest rookie streak of its kind since the 1970 merger
- Contributed 43 yards and 1 rushing TD on 9 carries for a
 Baltimore rushing attack that totaled a postseason franchiserecord 236 rushing yards and a 6.7 yards-per-carry mark in
 the 20-13 Wild Card Playoff win at Ten. (1/10/21)...His
 seven-straight games with a rushing TD (including
 postseason) marked the second-longest rookie streak in NFL
 history (Maurice Jones-Drew eight)...Dobbins also became
 the Ravens' second rookie RB in franchise history to record a
 postseason rushing TD (Jamal Lewis 2000)
- Led a franchise record-setting 404-yard single-game rushing output with 160 yards and 2 TDs on 13 carries in the 38-3 win at Cin. (1/3/21)...With his eighth and ninth touchdown scores of the season, Dobbins surpassed Marquise Brown (2019), Marlon Brown (2013) and Torrey Smith (2011), who each had 7 receiving TDs in their rookie campaigns, for the most total TDs by a Ravens' rookie...Dobbins' 72-yard TD-scamper was the longest-ever rushing TD by a Ravens' rookie and the longest rushing TD by an NFL rookie since 2018 (three players)...Baltimore registered its fifth-consecutive victory to earn the franchise's third-straight playoff berth
- Registered 77 rushing yards and 1 TD on 11 carries (7.0 avg) in the 27-13 win vs. NYG (12/27)...With his seventh rushing TD of the season, Dobbins set the record for most rushing TDs by a rookie in Ravens franchise history...His five-consecutive performances of at least 50 rushing yards and a rushing TD rank second (tied) among NFL rookies dating back to 1970
- Totaled 14 carries for 64 yards and 1 TD, while adding a 17-yard reception in the 40-14 win vs. Jax. (12/20)... Eclipsed 50 rushing yards and notched a rushing TD for the fourth-consecutive game, setting a Ravens rookie record...With the rushing TD, Dobbins tied RB Jamal Lewis (6 in 2000) for the most rushing TDs by a rookie in Ravens single-season history
- Recorded 53 rushing yards and 1 TD on 13 carries in the 47-42 win at Cle. (12/14)...Capitalized on a Tyus Bowser INT, rushing it in for a score from 1-yard line on the next play...Also muscled in a two-point conversion to put Baltimore ahead by 7 with under 2:00 left in the game
- Tallied 71 rushing yards and 1 TD on 11 carries (6.5 avg) for a ground attack that produced a season-high 294 yards (the fourth most in single-game franchise history) vs. Dal. (12/8)
- Produced a team-high 70 rushing yards on 15 carries, including a 1-yard TD burst, vs. Ten. (11/22)...Was on the receiving end of the 2-point conversion following his TD, giving Baltimore a 14-7 lead in the second quarter

27 J.K. DOBBINS

- Spearheaded Baltimore's 265-yard rushing output with 113 rushing yards on 15 carries (7.5 avg) against the league's second-ranked run defense entering the game (68.8 yards) vs. Pit. (11/1)...Baltimore's 265 rushing yards were the most the Ravens have had in a game vs. Pittsburgh and the most the Steelers have allowed since 1993 (267 vs. Seattle)
- Broke a game-long 44-yard rush late in the fourth quarter, permitting the Ravens to line up in victory formation in the 33-16 win at Hou. (9/20)...Was a key member of a Baltimore rushing attack that totaled 230 yards
- Rushed 7 times for 22 yards and 2 TDs in the season-opening win vs. Cle. (9/13)...Became the first Ravens rookie to tally 2 rushing TDs in his NFL debut...Capped the Ravens' second 99-vard TD drive in team history with a 3-yard TD run

— COLLEGE —

- Posted 4,459 rushing yards and 38 TDs on 725 carries (6.2 avg.) in three seasons at Ohio State...Added 645 receiving yards and 5 TDs on 71 receptions during his tenure
- Became the first Ohio State player to rush for 1,000 yards as a freshman, sophomore and junior
- Finished his career as the school's second-leading rusher of all time (Archie Griffin – 5,589 yards)
- Averaged 106.2 rushing yards per game and totaled 5,104 allpurpose yards throughout his career, with both ranking second in school history

2

1

4 vs. Kansas City Chiefs, Sep 28, 2020

19

NFL TOTALS

Receptions

- Averaged 6.2 yards per carry during his career (second best in school history), while his 43 total TDs tie for fifth most (J.T. Barrett)
- Posted 19 100-yard rushing performances (Ohio State finished 18-1 in those games)
- Earned the Earl Campbell Tyler Rose Award winner as the nation's Offensive Player of the Year (2019), First-team All-American by the FWAA (2019), First-team All-Big Ten by coaches and media (2019), Doak Walker Award finalist (2019), Second-team All-Big Ten by coaches and media (2017-18) and Freshman All-American by ESPN (2017)

— HIGH SCHOOL —

- Prepped at La Grange (TX) HS, where he was a consensus four-star recruit and ranked Top 50 nationally among all players (No. 43 overall by 247Sports and No. 44 by ESPN)
- Named a U.S. Army All-American
- Played in just one snap his senior year after suffering a right leg injury
- Recorded 2,740 rushing yards and 35 TDs as a junior, en route to earning Class 4A All-State honors by the Associated Press and Texas Sports Writers Association

45

11.3

31

0

• Posted 2,243 yards and 37 TDs as a sophomore

4

Helped La Grange to two state playoff appearances

			J.K. DC	IBBINS' NF	L REGULAR	R SEASON R	USHING/R	ECEIVING	STATISTI	CS .					
					RU	ISHING				REC	EIVING				
DATE															
2020	Ravens	15	1	134	805	6.0	72t	9	18	120	6.7	19	0		
NFL TO	10 Ravens 15 1 134 805 6.0 72t 9 18 120 6.7 19 TOTALS 15 1 134 805 6.0 72T 9 18 120 6.7 19														
			J.K.	DOBBINS'	NFL POSTS	EASON RUS	SHING/REC	EIVING S	TATISTICS	!					
					RU	SHING				REC	EIVING				
DATE	TEAM	GP	GS	NO.	YDS.	AVG.	LG	TD	NO.	YDS.	AVG.	LG	TD		
2020	Ravens	2	1	19	85	4.5	13	1	4	45	11.3	31	0		

SINGLE-GAME HIGHS: RUSHING/RECEIVING

4.5

13

1

Rush Attempts	15 vs. Tennessee Titans, Nov 22, 2020	Receiving Yards	38 vs. Kansas City Chiefs, Sep 28, 2020
	1 more at 15.	Longest Receptions	19 vs. Kansas City Chiefs, Sep 28, 2020
Rushing Yards	160 at Cincinnati Bengals, Jan 03, 2021	All-Purpose Yards	160 at Cincinnati Bengals, Jan 03, 2021
Longest Runs	72t at Cincinnati Bengals, Jan 03, 2021	Most TDs	2 at Cincinnati Bengals, Jan 03, 2021
Rushing TDs	2 at Cincinnati Bengals, Jan 03, 2021		1 more at 2.
	1 more at 2.	Rushing Average	12.3 at Cincinnati Bengals, Jan 03, 2021

85

27 J.K. DOBBINS

2020 GAME-BY-GAME REGULAR-SEASON STATISTICS (RAVENS)

				RU	SHING				REC	EIVING				
DATE	OPPONENT	P/S	NO.	YDS.	AVG.	LG	TD	NO.	YDS.	AVG.	LG	TD	W/L	SCORE
09/13	Browns	Р	7	22	3.1	12	2	0	0	0.0	0	0	W	38-6
09/20	at Texans	Р	2	48	24.0	44	0	1	13	13.0	13	0	W	33-16
09/28	Chiefs	Р	1	6	6.0	6	0	4	38	9.5	19	0	L	20-34
10/04	at Washington	Р	5	16	3.2	14	0	1	1	1.0	1	0	W	31-17
10/11	Bengals	Р	1	34	34.0	34	0	3	21	7.0	9	0	W	27-3
10/18	at Eagles	Р	9	28	3.1	16	0	2	1	0.5	2	0	W	30-28
11/01	Steelers	Р	15	113	7.5	28	0	1	8	8.0	8	0	L	24-28
11/08	at Colts	Р	12	30	2.5	8	0	2	5	2.5	6	0	W	24-10
11/15	at Patriots	Р	5	13	2.6	4	0	1	1	1.0	1	0	L	17-23
11/22	Titans	Р	15	70	4.7	11	1	2	15	7.5	9	0	L	24-30+
12/02	at Steelers					RES	SERVE/CO	VID-19					L	14-19
12/08	Cowboys	Р	11	71	6.5	30	1	0	0	0.0	0	0	W	34-17
12/14	at Browns	Р	13	53	4.1	13	1	0	0	0.0	0	0	W	47-42
12/20	Jaguars	Р	14	64	4.6	11	1	1	17	17.0	17	0	W	40-14
12/27	Giants	S	11	77	7.0	25	1	0	0	0.0	0	0	W	27-13
01/03	at Bengals	Р	13	160	12.3	72t	2	0	0	0.0	0	0	W	38-3
2020 TC	TALS	15-1	134	805	6.0	72T	9	18	120	6.7	19	0	11-5	

2020 GAME-BY-GAME POSTSEASON STATISTICS (RAVENS)

				RU	SHING				REC	EIVING				
DATE	OPPONENT	P/S	NO.	YDS.	AVG.	LG	TD	NO.	YDS.	AVG.	LG	TD	W/L	SCORE
01/10	at Titans	S	9	43	4.8	12	1	1	-6	-6.0	-6	0	W	20-13
01/16	at Bills	Р	10	42	4.2	13	0	3	51	17.0	31	0	L	3-17
2020 TC	TALS	2-1	19	85	4.5	13	1	4	45	11.3	31	0	1-1	



+ - Overtime

- Placed on Injured Reserve (shoulder) on 11/10/20
- Signed to Baltimore's 53-man roster from the practice squad on 10/9/20
- Activated from the practice squad (standard elevation) on 9/28/20 (vs. KC) and 10/4/20 (at Was.)
- Signed to the Ravens' practice squad on 9/6/20
- Waived by Baltimore on 9/5/20
- Signed with the Ravens as a undrafted rookie free agent on 5/5/20

— CAREER HIGHLIGHTS —

 Saw action in six games in 2020 after beginning the season on the practice squad, posting 1 solo tackle and 1 special teams tackle

- PERSONAL -

Played with his brother, Tommie, at Northern Arizona

2020: (BALTIMORE RAVENS – 6/0, 0/0)

- Saw action in six games after beginning the season on the practice squad, posting 1 solo tackle and 1 special teams tackle, before being placed on Injured Reserve (shoulder) on 11/10
- Saw his first snaps on defense (4) and registered his firstcareer tackle in the 31-17 win at Was. (10/4)

— COLLEGE —

 Appeared in 44 games (40 starts) at Northern Arizona, totaling 197 tackles (139 solo), 8.5 TFL, 1 sack, 8 INTs, 41 PD, 3 FFs and 2 blocked kicks during his four-year career

- Was a two-time first-team All-Big Sky selection (2018-19), named second-team All-Big Sky as a sophomore (2017) and earned honorable mention recognition as a freshman (2016)
- Started every game for the Lumberjacks for the thirdconsecutive season as a senior in 2019...Tallied career highs in tackles (68), PD (12) and FFs (2)...Added 1 TFL and blocked a PAT
- Posted 33 tackles (25 solo), 2 TFL, 3 INTs, 9 PD and 1 FF while starting all 10 games as a junior in 2018
- Started all 12 games as a sophomore, collecting 49 tackles (29 solo), 3 TFL, 3 INTs, 9 PD...Added 6 KORs for 127 yards (21.2 avg.)
- Played in all 11 games (seven starts) as a freshman, recording a team-high 2 INTs, 47 tackles (33 solo), 2.5 TFL, 1 sack, 11 PD and blocked a PAT...Added 1 PR for 40 vards...Named the team's Newcomer of the Year
- Also competed in track and field as a freshman...Captured the bronze medal at the Big Sky Outdoor Track & Field Championships in the 60-meter hurdles with a time of 8.21 seconds...Placed fifth in the long jump and 110-meter hurdles
- Majored in health science-fitness wellness

- HIGH SCHOOL -

- Prepped at Colony (Ontario, CA) HS, where he played all three phases on the football field...As a senior in 2015, totaled 295 rushing yards, 3 ground scores, 523 receiving yards, 5 receiving TDs, 19 KORs for 494 yards (26.0 avg.) and 11 PRs for 250 yards (22.7 avg.)...Added 92 tackles (48 solo) and 7 INTs on defense
- Also lettered in track and field all four years...In 2016, placed fifth in the state in the 110-meter hurdles and qualified for the long jump finals

			Kŀ	IALII	L Di	ORS	EY'S	NFL F	REGU	LAR S	EASO	N DE	FENS	IVE S	STAI	ISTI	CS									
	E TEAM GP GS TK S A TFL YDS SK YDS QBH NO YDS LG TD PD FF FR YDS TK S A FF FR S														MIS	C										
DATE	TEAM	GP	GS	TK	S	Α	TFL	YDS	SK	YDS	QBH	NO	YDS	LG	TD	PD	FF	FR	YDS	TK	S	Α	FF	FR	S	Α
2020	Ravens	6	0	1	1	0	0	0	0.0	0.0	0	0	0	0	0	0	0	0	0	1	1	0	0	0	0	0
NFL TO	TALS	6	0	1	1	0	0	0	0.0	0.0	0	0	0	0	0	0	0	0	0	1	1	0	0	0	0	0
				KHA	LIL	00	RSEY	'S NF	L PO	STSE/	ASON .	OEFE	NSIV	STA	ATIS	TICS										
							T/	ACKLES	3			I	NTERC	EPTI	ONS		FL	JMBL	ES			ST			MIS	C
DATE	TEAM	GP	GS	TK	S	Α	TFL	YDS	SK	YDS	QBH	NO	YDS	LG	TD	PD	FF	FR	YDS	TK	S	Α	FF	FR	S	Α
2020	Ravens	0	0	0	0	0	0	0	0.0	0.0	0	0	0	0	0	0	0	0	0	0	0	0	0	0	0	0
NFL TO	TALS	0	0	0	0	0	0	0	0.0	0.0	0	0	0	0	0	0	0	0	0	0	0	0	0	0	0	0

SINGLE-GAME HIGHS: DEFENSIVE

Total Tackles 1 at Washington, Oct 04, 2020 Special Teams Tackles 1 at Indianapolis Colts, Nov 08, 2020

31 KHALIL DORSEY

2020 GAME-BY-GAME REGULAR-SEASON STATISTICS (RAVENS)

						T/	ACKLE	S			II.	NTERC	EPTI	ONS		FU	MBL	ES			ST			MIS	C		
DATE	OPPONENT	P/S	TK	S	Α	SK	YDS	TFL	YDS	QBH	NO	YDS	LG	TD	PD	FF	FR	YDS	TK	S	Α	FF	FR	S	Α	W/L	SCORE
09/13	Browns										F	PRACT	ICE S	QUA	D											W	38-6
09/20	at Texans										F	PRACT	ICE S	QUA	D											W	33-16
09/28	Chiefs	Р	0	0	0	0.0	0.0	0	0	0	0	0	0	0	0	0	0	0	0	0	0	0	0	0	0	L	20-34
10/04	at Washington	Р	1	1	0	0.0	0.0	0	0	0	0	0	0	0	0	0	0	0	0	0	0	0	0	0	0	W	31-17
10/11	Bengals	Р	0	0	0	0.0	0.0	0	0	0	0	0	0	0	0	0	0	0	0	0	0	0	0	0	0	W	27-3
10/18	at Eagles	Р	0	0	0	0.0	0.0	0	0	0	0	0	0	0	0	0	0	0	0	0	0	0	0	0	0	W	30-28
11/01	Steelers	Р	0	0	0	0.0	0.0	0	0	0	0	0	0	0	0	0	0	0	0	0	0	0	0	0	0	L	24-28
11/08	at Colts	Р	0	0	0	0.0	0.0	0	0	0	0	0	0	0	0	0	0	0	1	1	0	0	0	0	0	W	24-10
11/15	at Patriots										ll.	NJURE	D RE	SERV	Έ											L	17-23
11/22	Titans										ll.	NJURE	D RE	SERV	Έ											L	24-30+
12/02	at Steelers										ll.	NJURE	D RE	SERV	Έ											L	14-19
12/08	Cowboys										- 11	NJURE	D RE	SERV	Έ											W	34-17
12/14	at Browns										- 11	NJURE	D RE	SERV	Έ											W	47-42
12/20	Jaguars										ll.	NJURE	D RE	SERV	Έ											W	40-14
12/27	Giants										II	NJURE	D RE	SERV	Έ											W	27-13
01/03	at Bengals										ll.	NJURE	D RE	SERV	Έ											W	38-3
2020 TO	TALS	6-0	1	1	0	0.0	0.0	0	0	0	0	0	0	0	0	0	0	0	1	1	0	0	0	0	0	11-5	

^{+ -} Overtime

						T	ACKLE	S			I	NTERC	EPT	IONS		FL	JMBL	.ES			ST			MIS	C		
DATE	OPPONENT	P/S	TK	S	Α	SK	YDS	TFL	YDS	QBH	NO	YDS	LG	TD	PD	FF	FR	YDS	TK	S	Α	FF	FR	S	Α	W/L	SCORE
01/10	at Titans											INJURE	D RE	SER	٧E											W	20-13
01/16	at Bills											INJURE	ED RE	SER\	٧E											L	3-17
2020 TC	TALS		0	0	0	0.0	0.0	0	0	0	0	0	0	0	0	0	0	0	0	0	0	0	0	0	0	1-1	



 Devin Duvernay was selected by the Ravens in the third round (92nd overall) of the 2020 NFL Draft...Was the second of four Ravens' picks (DE Justin Madubuike, LB Malik Harrison and G Tyre Phillips) in the round

— CAREER HIGHLIGHTS —

- Played in all 16 games (three starts) in his 2020 rookie campaign, seeing action on special teams (as the primary kick returner) and offense...Returned 21 kicks for 578 yards and 1 TD, while adding 4 punt returns for 46 yards...Became the fifth Ravens rookie and the youngest Raven (23 years, 16 days) in franchise history to register a KOR-TD...The Ravens posted a 26.7 KOR average, ranking as the NFL's second-best mark...Also tallied 20 receptions for 201 yards and 4 rushes for 70 yards as part of the NFL's No. 1 rushing attack (191.1 ypg)
- Registered a 93-yard KOR-TD in Week 3 vs. KC (9/28/20), marking 1 of only 7 NFL KOR-TDs in 2020...Became the fifth Ravens rookie and the youngest Raven (23 years, 16 days) in franchise history to have a KOR-TD

- PERSONAL -

- His twin brother, Donovan, was a DB for the Longhorns and transferred to Northwestern State
- Is a first cousin of Arizona Cardinals QB Kyler Murray
- Uncle, Calvin Murray, played baseball at Texas...Uncle, Kevin Murray, played QB at Texas A&M in the 1980, while another uncle, Charles Murray, played WR at North Texas in the late 1970s...Uncle, Vince Murray, played DB at Tulsa in 2017 and suited up for the Salina Liberty of the Champions Indoor Football league
- Graduated from the University of Texas with a degree in sport management and a minor in business
- Last name is pronounced: DOO-ver-nay

2020: (BALTIMORE RAVENS – 16/3, 2/0)

Played in all 16 games (three starts) in his rookie campaign, seeing action on special teams (as the primary kick returner) and offense...Returned 21 kicks for 578 yards and 1 TD, while adding 4 punt returns for 46 yards...The Ravens posted a 26.7 KOR average, ranking as the NFL's second-best mark....Registered a 93-yard KOR-TD in Week 3 vs. KC, marking 1 of only 7 NFL KOR-TDs in 2020...Became the fifth Ravens rookie and the youngest Raven (23 years, 16 days) in franchise history to have a KOR-TD...Also tallied 20 receptions for 201 yards and 4 rushes for 70 yards as part of the NFL's No. 1 rushing attack (191.1 ypg)

- Made his postseason debut in the 20-13 Wild Card Playoff win at Ten. (1/10/21)...Served as Baltimore's primary punt returner (3 fair catches) and kick returner, totaling 1 KOR for 20 yards
- Recorded a career-high 39-yard reception on third-and-14 vs. Pit (11/1)...The drive would culminate in a go-ahead TD reception by WR Marquise Brown...Duvernay became the third Ravens WR and first Ravens rookie WR to produce a run and catch of at least 35 yards respectively in the same season
- Set career-high marks with 3 receptions and 31 yards in the 30-28 win at Phi. (10/18)...His 17-yard reception came on Baltimore's 9-play, 47-yard opening drive that resulted in a TE Nick Boyle TD
- Ran an end-around reverse for a career-high 42 yards in the 27-3 win vs. Cin. (10/11)...Teamed with RB J.K. Dobbins to become the first Ravens rookie tandem to each record a 30plus-yard rush in a single game
- Returned a kickoff 93 yards for a TD, shrinking the deficit to 3 points in the second quarter vs. KC (9/28)...Duvernay became the fifth Ravens rookie and the youngest Raven (23 years, 16 days) in franchise history to register a KOR-TD
- Made his NFL debut, recording his first-career reception for a 12-yard gain, in the season-opening win vs. Cle. (9/13)...Contributed on special teams with 2 KORs for 64 yards, including a long of 38 yards

— COLLEGE —

- Finished his Texas career with 176 receptions for 2,468 yards (14.0 ypc) and 16 TDs in 52 games (30 starts)
- Led all Big 12 WRs in receptions (106), receptions per game (8.2), receiving yards (1,341) and receiving yards per game (106.6) in 2019...Ranked third in receiving TDs (9)
- Became the 10th 2,000-yard career receiver in Longhorns' history after a 9-catch, 107-yard performance at lowa State
- As a true freshman, tallied three-consecutive games with a TD reception, which stands as the seventh-longest streak in school history
- Earned first-team All-Big 12 (2019) and honorable mention Big 12 Offensive Player of the Year honors (2019)...Was a Earl Campbell Tyler Rose Award semifinalist (2019), two-time Big 12 Offensive Player of the Week (2019) and three-time Academic All-Big 12 selection (2017-19)

- HIGH SCHOOL -

 Prepped at Sachse (TX) HS, where he totaled 170 receptions for 2,906 yards and 36 TDs...Added 105 rushes for 1,077 yards and 11 TDs over his last three seasons...Also recorded 2 KOR-TDs over that span

13 DEVIN DUVERNAY

- Named All-American, a two-time All-State selection, three-time All-District honoree...In 2015, was first-team 6A All-State by the Associated Press and Texas Sports Writers Association, first-team All-USA Texas by USA Today and first-team All-District 11-6A
- Rated the No. 41 player nationally (No. 4 WR) and No. 3 WR in Texas by Scout.com (also ranked No. 42 nationally (No. 3 WR) and No. 6 WR in Texas by ESPN)
- Won the 2015 100m 6A state championship in track and field with a time of 10.27 seconds

		0	EVIN DUV	ERNAY'S	NFL REGUL	AR SEASOI	I RUSHIN	G/RECEIV	ING STATI	STICS				
	RECEIVING RUSHING													
DATE	TEAM	GP	GS	NO.	YDS.	AVG.	LG	TD	NO.	YDS.	AVG.	LG	TD	
2020	Ravens	16	3	20	201	10.1	39	0	4	70	17.5	42	0	
NFL TO	TALS	16	3	20	201	10.1	39	0	4	70	17.5	42	0	

			DEVIN D	UVERNAY	'S NFL POS	TSEASON F	RUSHING/I	RECEIVIN	G STATISTI	ICS			
							RUS	SHING					
DATE	TEAM	GP	GS	NO.	TD	NO.	YDS.	AVG.	LG	TD			
2020	Ravens	2	0	0	0	0.0	0	0	0	0	0.0	0	0
NFL TO	TALS	2	0	0	0	0.0	0	0	0	0	0.0	0	0

			DEVIN DUV	/ERNAY'S N	FL REGULA	R SEASON	I RETURN S	TATISTIC	S			
			KICKOF	F RETURNS				PUNT RETU	RNS			
DATE	TEAM	RET.	YDS.	AVG.	TD	NO.	FC	YDS.	AVG.	LG	TD	
2020	Ravens	21	578	27.5	93t	1	4	2	46	11.5	19	0
NFL TO	TALS	21	578	27.5	93T	1	4	2	46	11.5	19	0

			DEVIN D	UVERNAY'S	NFL POST	SEASON I	RETURN ST.	ATISTICS				
			KICKOFF	RETURNS				PUNT RETU	RNS			
DATE	TEAM	RET.	YDS.	AVG.	TD	NO.	FC	YDS.	AVG.	LG	TD	
2020	Ravens	1	20	20.0	0	0	4	0	0.0	0	0	
NFL TO	TALS	1	20	20.0	20	0	0	4	0	0.0	0	0

SINGLE-GAME HIGHS: RUSHING/RECEIVING

Rush Attempts

Rushing Yards Longest Runs Receptions

Receiving Yards Longest Receptions All-Purpose Yards Kickoff Returns 1 at Cincinnati Bengals, Jan 03, 2021

...3 more at 1.

42 vs. Cincinnati Bengals, Oct 11, 2020 42 vs. Cincinnati Bengals, Oct 11, 2020 3 at Pittsburgh Steelers, Dec 02, 2020

...2 more at 3.

45 at New England Patriots, Nov 15, 2020 39 vs. Pittsburgh Steelers, Nov 01, 2020 126 vs. Kansas City Chiefs, Sep 28, 2020 3 at Cleveland Browns, Dec 14, 2020 ...1 more at 3.

Miscellaneous Tackles
Most TDs

Kickoff Return Yards Longest Kickoff Return Kickoff Return TDs Punt Return Yards Longest Punt Return Punt Returns

119 vs. Kansas City Chiefs, Sep 28, 2020 93t vs. Kansas City Chiefs, Sep 28, 2020 1 vs. Kansas City Chiefs, Sep 28, 2020 36 vs. New York Giants, Dec 27, 2020 19 vs. New York Giants, Dec 27, 2020 2 at Cincinnati Bengals, Jan 03, 2021 ...1 more at 2. 1 vs. Tennessee Titans, Nov 22, 2020

1 vs. Kansas City Chiefs, Sep 28, 2020

13 DEVIN DUVERNAY

2020 GAME-BY-GAME REGULAR-SEASON STATISTICS (RAVENS)

				REC	EIVING				RU:	SHING				
DATE	OPPONENT	P/S	NO.	YDS.	AVG.	LG	TD	NO.	YDS.	AVG.	LG	TD	W/L	SCORE
09/13	Browns	Р	1	12	12.0	12	0	0	0	0.0	0	0	W	38-6
09/20	at Texans	Р	1	19	19.0	19	0	0	0	0.0	0	0	W	33-16
09/28	Chiefs	Р	2	7	3.5	7	0	0	0	0.0	0	0	L	20-34
10/04	at Washington	Р	1	4	4.0	4	0	0	0	0.0	0	0	W	31-17
10/11	Bengals	Р	2	17	8.5	9	0	1	42	42.0	42	0	W	27-3
10/18	at Eagles	Р	3	31	10.3	17	0	0	0	0.0	0	0	W	30-28
11/01	Steelers	Р	1	39	39.0	39	0	0	0	0.0	0	0	L	24-28
11/08	at Colts	Р	0	0	0.0	0	0	1	-1	-1.0	-1	0	W	24-10
11/15	at Patriots	Р	3	45	15.0	19	0	0	0	0.0	0	0	L	17-23
11/22	Titans	Р	1	5	5.0	5	0	0	0	0.0	0	0	L	24-30+
12/02	at Steelers	S	3	20	6.7	8	0	0	0	0.0	0	0	L	14-19
12/08	Cowboys	S	1	2	2.0	2	0	0	0	0.0	0	0	W	34-17
12/14	at Browns	Р	0	0	0.0	0	0	0	0	0.0	0	0	W	47-42
12/20	Jaguars	Р	0	0	0.0	0	0	0	0	0.0	0	0	W	40-14
12/27	Giants	Р	1	0	0.0	0	0	1	7	7.0	7	0	W	27-13
01/03	at Bengals	S	0	0	0.0	0	0	1	22	22.0	22	0	W	38-3
2020 TC	TALS	16-3	20	201	10.1	39	0	4	70	17.5	42	0	11-5	

^{+ -} Overtime

2020 GAME-BY-GAME POSTSEASON STATISTICS (RAVENS)

						RU:	SHING							
DATE	OPPONENT	P/S	NO.	YDS.	AVG.	LG	TD	NO.	YDS.	AVG.	LG	TD	W/L	SCORE
01/10	at Titans	Р	0	0	0.0	0	0	0	0	0.0	0	0	W	20-13
01/16	at Bills	Р	0	0	0.0	0	0	0	0	0.0	0	0	L	3-17
2020 TO	TALS	2-0	0	0	0.0	0	0	0	0	0.0	0	0	1-1	

2020 GAME-BY-GAME REGULAR-SEASON STATISTICS (RAVENS)

				KICKOF	F RETURNS					PUNT RET	JRNS				
DATE	OPPONENT	P/S	RET	YDS	AVG	LG	TD	NO	FC	YDS	AVG	LG	TD	W/L	SCORE
09/13	Browns	Р	2	64	32.0	38	0	0	0	0	0.0	0	0	W	38-6
09/20	at Texans	Р	3	55	18.3	21	0	0	0	0	0.0	0	0	W	33-16
09/28	Chiefs	Р	2	119	59.5	93t	1	0	0	0	0.0	0	0	L	20-34
10/04	at Washington	Р	0	0	0.0	0	0	0	0	0	0.0	0	0	W	31-17
10/11	Bengals	Р	0	0	0.0	0	0	0	0	0	0.0	0	0	W	27-3
10/18	at Eagles	Р	1	37	37.0	37	0	0	0	0	0.0	0	0	W	30-28
11/01	Steelers	Р	1	20	20.0	20	0	0	0	0	0.0	0	0	L	24-28
11/08	at Colts	Р	1	23	23.0	23	0	0	0	0	0.0	0	0	W	24-10
11/15	at Patriots	Р	1	24	24.0	24	0	0	0	0	0.0	0	0	L	17-23
11/22	Titans	Р	2	54	27.0	37	0	0	0	0	0.0	0	0	L	24-30+
12/02	at Steelers	S	2	44	22.0	26	0	0	0	0	0.0	0	0	L	14-19
12/08	Cowboys	S	1	28	28.0	28	0	0	0	0	0.0	0	0	W	34-17
12/14	at Browns	Р	3	71	23.7	26	0	0	0	0	0.0	0	0	W	47-42
12/20	Jaguars	Р	0	0	0.0	0	0	0	0	0	0.0	0	0	W	40-14
12/27	Giants	Р	2	39	19.5	23	0	2	1	36	18.0	19	0	W	27-13
01/03	at Bengals	S	0	0	0.0	0	0	2	1	10	5.0	6	0	W	38-3
2020 TC	TALS	16-3	21	578	27.5	93T	1	4	2	46	11.5	19	0	11-5	

^{+ -} Overtime

				KICKOFF RETURNS						PUNT RETU	JRNS				
DATE	OPPONENT	P/S	RET	YDS	AVG	LG	TD	NO	FC	YDS	AVG	LG	TD	W/L	SCORE
01/10	at Titans	Р	1	20	20.0	20	0	0	3	0	0.0	0	0	W	20-13
01/16	at Bills	Р	0	0	0.0	0	0	0	1	0	0.0	0	0	L	3-17
2020 TO	TALC	2-0	1	20	20.0	20	n	Λ.	1	Λ	0.0	n	n	1.1	

- Signed a two-year extension (through 2023) with the Ravens on 6/7/21
- Activated from the Ravens' practice squad on 10/13/18
- Signed to Baltimore's practice squad on 9/2/18
- Signed with Baltimore as a rookie free agent on 5/4/18

— CAREER HIGHLIGHTS —

- Has rushed for a first down on 30.9% of his carries during his three-year career (since 2018), ranking No. 1 in the NFL among RBs (min. 300 attempts).
- Surpassed 700 rushing yards (723) in 2020 alongside QB Lamar Jackson (1,005) and RB J.K. Dobbins (805)...The 2020 Ravens joined the 2019 Ravens and 2011 Panthers as the only teams ever with three 700-yard rushers
- In 2020, recorded a career-high 723 rushing yards and 6 TDs on 144 attempts for the NFL's No. 1 ranked rushing attack (191.9 ypg), which produced the third-most yards (3,071) ever in a 16-game NFL season...Also added a career-high 9 receptions for 129 yards...Baltimore tallied a franchise-record 24 rushing TDs, also producing the NFL's seventh-best scoring offense (29.3 ppg) and fourth-best third-down offense (48.8%)
- In 2019, rushed for 711 yards and 2 TDs on 133 attempts for the NFL's No. 1 scoring offense (33.2 ppg) and helped set new single-season franchise records for total TDs (64), points (531), rushing yards (3,296) and total net yards (6,521)...The Ravens became the first team in NFL history to to average at least 200 rushing (206.0) and 200 net passing (201.6) yards per game in a season
- Rushed for a career-high 130 yards on 21 attempts and helped the Ravens set a new NFL single-season record for rushing yards (3,296) in the 28-10 victory vs. Pit. (12/29/19)
- As a rookie In 2018, posted a team-high 718 rushing yards and 2 TDs on 137 carries for the NFL's second-ranked rushing attack (152.6 ypg)
- In 2018, despite not playing until Week 6, finished fifth in the NFL in rushing yards by a rookie RB (second among undrafted players behind Denver's Phillip Lindsay)
- Rushed for over 100 yards, finishing with 118 on 23 carries (5.1 avg.) in the 34-17 win vs. Oak. (11/25/18)...Became the second rookie in franchise history to have back-to-back 100-yard rushing games (Jamal Lewis, 2000, Weeks 12-13)...Edwards is also the sixth undrafted rookie in the NFL's common draft era to produce 100-plus rushing yards in consecutive games

 Rushed for 115 yards and his first-career TD on 17 carries in the 24-21 win vs. Cin. (11/18/18)...Added a successful 2point conversion run that tied the score...Edwards' 115 rushing yards were the most ever by a Ravens' rookie who signed as an undrafted free agent...Edwards and QB Lamar Jackson (119) became the first rookie RB-QB teammates to each rush for 100 yards in a game in NFL history

- PERSONAL -

- Born in the middle of the Liberian Civil War, Edwards and his family fled the violence to find a better life in the U.S.
- During the 2020 offseason, began his rapping career under the moniker "Gusto"
- Earned a bachelor's degree from Miami, and while at Rutgers, was a graduate student in the adult & continuing education program

2020: (BALTIMORE RAVENS – 16/6, 2/1)

- Recorded a career-high 723 rushing yards and 6 TDs on 144 attempts for the NFL's No. 1 ranked rushing attack (191.9 ypg), which produced the third-most yards (3,071) ever in a 16-game NFL season...Surpassed 700 rushing yards alongside QB Lamar Jackson and RB J.K. Dobbins, as the 2020 Ravens joined the 2019 Ravens and 2011 Panthers as the only teams ever with three 700-yard rushers in an NFL season...Also added a career-high 9 receptions for 129 yards...Baltimore tallied a franchise-record 24 rushing TDs, also producing the NFL's seventh-best scoring offense (29.3 ppg) and fourth-best third-down offense (48.8%)
- Posted 38 rushing yards on 8 carries as part of a Baltimore rushing attack that totaled a postseason franchise-record 236 rushing yards and a 6.7 yards-per-carry mark in the 20-13 Wild Card Playoff win at Ten. (1/10/21)
- Posted 60 rushing yards on 12 carries as part of the Ravens'
 404-yard rushing attack in the 38-3 win at Cin. (1/3/21)...The
 404 rushing yards set a franchise single-game high, also
 standing as the fourth most in an NFL game since 1950 and
 the second most since the 1970 merger...Baltimore
 registered its fifth-consecutive victory to earn the franchise's
 third-straight playoff berth
- Recorded a team-high 85 rushing yards on 15 attempts, while adding 37 receiving yards on 2 receptions in the 27-13 win vs. NYG (12/27)...Led the Ravens' 249-yard rushing output, as Baltimore eclipsed 200 rushing yards for an NFL-high fifth time this season
- Tallied 49 yards and 2 TDs on 7 carries in the 47-42 win at Cle. (12/14)...The two-rushing-TD performance marked the first multi-score game of his career...Also teamed with QB Lamar Jackson to become the first duo in Ravens history to register 2+ rushing touchdowns in the same game

35 GUS EDWARDS

- Tallied a season-high 101 rushing yards on 7 carries (14.4 avg) for a ground attack that produced a season-high 294 yards (the fourth most in single-game franchise history) vs. Dal. (12/8)
- Capitalized on a Baltimore takeaway (DB/LB Anthony Levine FR) with a 1-yard TD run at Pit. (12/2)
- Produced 42 rushing yards on 7 careers (6.0 avg), adding a career-long 31-yard reception at NE (11/15)...Moved the sticks on a third-down carry in the first quarter and a key fourth-down carry in the third quarter, leading to a WR Willie Snead IV TD reception that made it a one-score deficit
- Capped off a 10-play, 54-yard drive with a 1-yard TD run in the third quarter to give Baltimore a lead it never relinquished in the 24-10 win at Ind. (11/8)...Baltimore scored 17 unanswered in the second half to capture the victory and set an NFL record with its 31st-straight game scoring at least 20 points
- Contributed to Baltimore's 265-yard rushing output with 87 rushing yards and 1 TD against the league's second-ranked run defense entering the game (68.8 yards) vs. Pit. (11/1)...Baltimore's 265 rushing yards were the most the Ravens have had in a game vs. Pittsburgh and the most the Steelers have allowed since 1993 (267 vs. Seattle)
- Tallied 26 rushing yards and his first rushing TD of the season in the 30-28 win at Phi. (10/18)
- Tallied a game-high 73 rushing yards on 10 carries as a key member of a Baltimore rushing attack that totaled 230 yards in the 33-16 win at Hou. (9/20)

2019: (BALTIMORE RAVENS – 16/1, 1/0)

- Rushed for 711 yards and 2 TDs for the NFL's No. 1 scoring offense (33.2 ppg)...Helped set new single-season franchise records for total TDs (64), points (531), rushing yards (3,296) and total net yards (6,521)
- The Ravens became the first team in NFL history to average at least 200 rushing (206.0) and 200 net passing (201.6) yards per game in a season
- Rushed for a career-high 130 yards on 21 attempts and helped the Ravens set a new NFL single-season record for rushing yards (3,296) in the victory vs. Pit. (12/29)...Marked the fifth 100-yard rushing game of his career
- Totaled 35 yards on 5 carries, helping set a new singleseason franchise record for rushing yards vs. NYJ (12/12)
- Contributed 55 yards on 14 carries as part of the Ravens' 480 yards of offense (including a season-high 285 rushing) in the win at LAR (11/25)
- Contributed 112 rushing yards and 1 TD on 8 attempts as part
 of the Ravens' 256 rushing yards in the 41-7 victory vs. Hou.
 (11/17)...His 63-yard TD marked a career long and is the
 Ravens' longest rush of the season
- Recorded 27 yards and 1 TD on 7 carries to help Baltimore produce 210 rushing yards in the 37-20 victory vs. NE (11/3)...His 12-yard score marked his first TD of the season and the third of his career

- Gained 35 yards on 8 carries as part of Baltimore's 199 total rushing yards in the 30-16 win at Sea. (10/20)
- Posted 34 yards on 6 carries, helping Baltimore produce 497 vards of offense in the 23-17 victory vs. Cin. (10/13)
- Tallied 56 rushing yards on 17 carries, contributing to 643 yards of total offense and 59 points scored (both franchise records) in the 59-10, season-opening victory at Mia. (9/8)

2018: (BALTIMORE RAVENS – 11/6, 1/1)

- Posted a team-high 718 rushing yards and 2 TDs on 137 carries for the NFL's second-ranked rushing attack (152.6 ypg)...Baltimore finished with the then-second-most rushing yards (2,441) in franchise single-season history...Despite not playing until Week 6, finished fifth in the NFL in rushing yards by a rookie running back (second among undrafted players behind Denver's Phillip Lindsay)
- Contributed 76 of the team's 296 rushing yards in the 26-24 win vs. Cle. (12/30)...The 296 yards set a season high and stand as the third most in franchise single-game history
- Led the team with 92 rushing yards on 14 carries, adding a 13-yard catch, in the 22-10 win at LAC (12/22)...Baltimore rushed for at least 150 yards in the sixth-consecutive game
- Produced a game-high 104 yards on 19 carries in the win vs. TB (12/16)...With 242 rushing yards, Baltimore rushed for over 190 yards in its fifth-straight game, marking the NFL's first such occurrence by a team since 1976 (Steelers)
- Recorded 16 carries for 67 yards at KC (12/9), contributing to the Ravens' 194 rushing yards...Baltimore became the first team since 2003 (Denver) to rush for at least 190 yards in four-consecutive games
- Led the team with 21 carries for 82 yards in the 26-16 win at Atl. (12/2), helping the Ravens rush for 207 yards...Marked the first time in franchise history Baltimore rushed for at least 200 yards in three-consecutive games
- For the second-straight week, rushed for over 100 yards, finishing with 118 on 23 carries (5.1 avg.) in the 34-17 win vs. Oak. (11/25)...Became the second rookie in franchise history to have back-to-back 100-yard rushing games (Jamal Lewis, 2000, Weeks 12-13)...Edwards became the sixth undrafted rookie in the NFL's common draft era to produce 100-plus rushing yards in consecutive games
- Rushed for 115 yards and his first-career TD on 17 carries in the 24-21 win vs. Cin. (11/18)...Added a successful 2-point conversion run that tied the score at 21 late in the third quarter...Edwards' 115 rushing yards are the most ever by a Ravens' rookie who signed as an undrafted free agent...Edwards and QB Lamar Jackson (119) became the first rookie RB-QB teammates to each rush for 100 yards in a game in NFL history

— COLLEGE —

 Spent the first four years (2013-16) of his career playing for the Miami Hurricanes and then transferred to Rutgers as a fifth-year senior in 2017

35 GUS EDWARDS

- Starting all 12 games at Rutgers in 2017, split the Homer Hazel Award for the team's MVP with Sebastian Joseph...Rushed for 512 yards in conference play, the most by a Scarlet Knight in a season since Rutgers joined the Big Ten Conference
- Saw action in 11 games as a redshirt junior (2016) at Miami, totaling 290 rushing yards and 1 TD on 59 carries
- Received a medical redshirt in 2015 after sustaining a season-ending foot injury in a scrimmage

- HIGH SCHOOL -

- Prepped at Tottenville (Staten Island, NY) HS, where he led his team to the playoffs by rushing for 868 yards and 11 TDs as a senior
- Three-star recruit by ESPN, 247Sports, Rivals and Scout... Rated as nation's No. 1 fullback by Rivals...Rated No. 40 nationally among running backs by 247Sports and No. 46 by Scout



— EDWARDS' COMMUNITY IMPACT —

- Partnered with UnitedHealthcare to help beautify the school grounds of Cradlerock (Columbia, MD) Elementary School...Spent an afternoon painting, weeding and rejuvenating a basketball court (2021)
- Attended the Ravens' annual Holiday Helpers event at Target to shop for gifts with Baltimore youth in need (2019)
- Held a Q&A session with students alongside Bright Future Mental Health Services (2019)
- Joined teammates to sign autographs and play games during the Ravens' A Purple Evening, the team's annual event dedicated to female fans (2019)
- Participated in the organization-wide day of service, Caw to Action a celebration of the NFL's Huddle for 100 initiative (2019)
- Participated in Anthony Levine Sr.'s 10th Annual Home Run Derby & Softball Game with Ravens teammates (2019)
- Assisted with director of player engagement Jameel McClain's 53 Families Foundation Football & Fitness Clinic (2019)
- Participated in the Ravens' Signature Project with M&T Bank to renovate the facility and visit with children at the Webster Kendrick Boys & Girls Club in Baltimore (2019)
- Participated in the Ravens' Hometown Huddle for a day of play at the UA House in downtown Baltimore to promote the Ravens' PLAY 60 message (2018)

			GUS ED\	NARDS' N	FL REGULAF	R SEASON F	RUSHING/R	ECEIVING	STATISTI	CS			
						REC	EIVING						
DATE	TEAM	GP	GS	NO.	YDS.	AVG.	LG	TD	NO.	YDS.	AVG.	LG	TD
2018	Ravens	11	6	137	718	5.2	43	2	2	20	10.0	13	0
2019	Ravens	16	1	133	711	5.3	63t	2	7	45	6.4	10	0
2020	Ravens	16	6	144	723	5.0	36	6	9	129	14.3	34	0
NFL TO	ΓALS	43	13	414	2,152	5.2	63T	10	18	194	10.8	34	0

			GUS E	'DWARDS'	NFL POSTS	SEASON RU	SHING/RE	CEIVING :	STATISTIC	5			
					RUS	SHING				REC	EIVING		
DATE	TEAM	GP	GS	NO.	YDS.	AVG.	LG	TD	NO.	YDS.	AVG.	LG	TD
2018	Ravens	1	1	8	23	2.9	5	0	0	0	0.0	0	0
2019	Ravens	1	0	3	20	6.7	19	0	0	0	0.0	0	0
2020	Ravens	2	1	18	80	4.4	12	0	0	0	0.0	0	0
NFL TO	TALS	4	2	29	123	4.2	19	0	0	0	0.0	0	0

SINGLE-GAME HIGHS: RUSHING/RECEIVING

Rush Attempts Rushing Yards Longest Runs Rushing TDs Receptions 23 vs. Oakland Raiders, Nov 25, 2018 130 vs. Pittsburgh Steelers, Dec 29, 2019 63t vs. Houston Texans, Nov 17, 2019 2 at Cleveland Browns, Dec 14, 2020 2 vs. New York Giants, Dec 27, 2020 ...3 more at 2. Receiving Yards Longest Receptions All-Purpose Yards Most TDs Rushing Average 37 vs. New York Giants, Dec 27, 2020 34 vs. Jacksonville Jaguars, Dec 20, 2020 132 vs. Pittsburgh Steelers, Dec 29, 2019 2 at Cleveland Browns, Dec 14, 2020 14.4 vs. Dallas Cowboys, Dec 08, 2020

35 GUS EDWARDS

2020 GAME-BY-GAME REGULAR-SEASON STATISTICS (RAVENS)

				RU:	SHING				REC	EIVING				
DATE	OPPONENT	P/S	NO.	YDS.	AVG.	LG	TD	NO.	YDS.	AVG.	LG	TD	W/L	SCORE
09/13	Browns	Р	4	17	4.3	13	0	0	0	0.0	0	0	W	38-6
09/20	at Texans	Р	10	73	7.3	22	0	0	0	0.0	0	0	W	33-16
09/28	Chiefs	Р	4	39	9.8	24	0	0	0	0.0	0	0	L	20-34
10/04	at Washington	Р	9	38	4.2	13	0	0	0	0.0	0	0	W	31-17
10/11	Bengals	Р	7	25	3.6	6	0	0	0	0.0	0	0	W	27-3
10/18	at Eagles	Р	14	26	1.9	7t	1	0	0	0.0	0	0	W	30-28
11/01	Steelers	S	16	87	5.4	25	1	0	0	0.0	0	0	L	24-28
11/08	at Colts	S	11	23	2.1	5	1	2	11	5.5	7	0	W	24-10
11/15	at Patriots	Р	7	42	6.0	11	0	1	31	31.0	31	0	L	17-23
11/22	Titans	S	3	6	2.0	3	0	0	0	0.0	0	0	L	24-30+
12/02	at Steelers	S	9	10	1.1	6	1	0	0	0.0	0	0	L	14-19
12/08	Cowboys	Р	7	101	14.4	36	0	0	0	0.0	0	0	W	34-17
12/14	at Browns	Р	7	49	7.0	19t	2	1	4	4.0	4	0	W	47-42
12/20	Jaguars	S	9	42	4.7	7	0	2	36	18.0	34	0	W	40-14
12/27	Giants	Р	15	85	5.7	32	0	2	37	18.5	27	0	W	27-13
01/03	at Bengals	S	12	60	5.0	11	0	1	10	10.0	10	0	W	38-3
2020 TC	TALS	16-6	144	723	5.0	36	6	9	129	14.3	34	0	11-5	

^{+ -} Overtime

				RU	SHING				REC	EIVING				
DATE	OPPONENT	P/S	NO.	YDS.	AVG.	LG	TD	NO.	YDS.	AVG.	LG	TD	W/L	SCORE
01/10	at Titans	Р	8	38	4.8	8	0	0	0	0.0	0	0	W	20-13
01/16	at Bills	S	10	42	4.2	12	0	0	0	0.0	0	0	L	3-17
2020 TO	TALS	2-1	18	80	4.4	12	0	0	0	0.0	0	0	1-1	



- Placed on Injured Reserve (knee) on 10/15/19
- Placed on Injured Reserve after suffering a fractured forearm in the preseason win at Mia. (8/25/18)
- Was selected by the Ravens in the sixth round (190th overall) of the 2018 NFL Draft...Was the first of Baltimore's three picks in the round (T Greg Senat, 212th and C Bradley Bozeman, 215th)

— CAREER HIGHLIGHTS —

- In 2020, totaled a career-high 80 tackles (51 solo), 2.5 sacks, 3 TFL, 5 QBHs, 2 FFs and 4 PD for the NFL's No. 2 scoring defense (18.9 ppg) and No. 2 third-down unit (34.0%)... Baltimore led the NFL with 25 FFs.
- Played in six games in 2019, recording 3 tackles and 1 PD, before being placed on IR (knee) on 10/15/19
- Placed on Injured Reserve after suffering a fractured forearm in the preseason win at Mia. (8/25/18)

- PERSONAL -

- Nickname is "The Joker"...Is a fan of the character and created a celebratory move inspired by the villian
- Enjoys skateboarding and is a big movie buff
- Majored in corporate communications at Texas

2020: (BALTIMORE RAVENS – 16/16, 2/2)

- In 2020, totaled a career-high 80 tackles (51 solo), 2.5 sacks, 3 TFL, 5 QBHs, 2 FFs and 4 PD for the NFL's No. 2 scoring defense (18.9 ppg) and No. 2 third-down unit (34.0%)... Baltimore led the NFL with 25 FFs.
- Made his postseason debut, recording 4 tackles (3 solo) and a key third-down PD in the fourth quarter of the 20-13 Wild Card Playoff win at Ten. (1/10/21)...Baltimore limited Tennessee to 4-of-12 (33%) on third down and held Derrick Henry to 40 rushing yards on 18 carries (2.2 ypc)
- Recorded 7 tackles (5 solo) and a PD in the 47-42 win at Cle. (12/14)...Laid a big hit on RB Kareem Hunt to break up a short pass and force a third down, not allowing Cleveland to convert and forcing to punt
- Recorded 4 solo tackles in the 24-10 win at Ind. (11/8)...Baltimore's defense pitched a second-half shutout to help secure the team's 10th-consecutive road victory
- Produced a team-high 7 tackles (4 solo) and teamed with ILB Chris Board to help corral QB Ben Roethlisberger for a sack vs. Pit. (11/1)...Helped limit the league's third-best third down offense entering the game (51.1%) to 3-of-9 (33%) on third down

- Produced 3 tackles (2 solo), 1 OBH, 1 PD and the first 2 FFs of his career in the 30-28 win at Phi. (10/18)...Baltimore recovered one of his FFs and scored a TD on the ensuing possession...Also helped limit the Eagles to 3-of-12 (25%) on third down
- Produced 5 tackles (2 solo), 1 sack and 2 TFL in the 27-3 win vs. Cin. (10/11)...Baltimore had five different DBs record at least 1 sack, marking the first time in NFL history that this feat has been accomplished
- Collected 4 tackles and his first-career sack in the 33-16 win at Hou. (9/20)...Also made a key QBH on a fourth-and-1 attempt to force a turnover on downs...Helped limit the Texans' offense to 5-of-14 (36%) on third down, en route to Baltimore's 14th-consecutive regular season victory
- In his first-career NFL start, collected 5 tackles (2 solo) in the season-opening win vs. Cle. (9/13)...Baltimore's defense limited Cleveland to 0-for-3 on fourth down and 3-of-12 (25%) on third down

2019: (BALTIMORE RAVENS – 6/0, 0/0)

- Played in six games, recording 3 tackles and 1 PD, before being placed on Injured Reserve (knee) on 10/15
- Recorded his first-career PD for a defense that limited the Bengals to 250 yards in the 23-17 victory vs. Cin. (10/13)
- Part of a defense that allowed just 269 total yards in the 26-23 OT victory at Pit. (10/6)
- Tallied his first-career tackles (2 solo) vs. Cle. (9/29)
- Part of a defense that held the Cardinals to 20 rushing yards and 2-of-11 (18%) on third down in the win vs. Ari. (9/15)
- Made his NFL debut in the 59-10, season-opening victory at Mia (9/8), posting his first-career special teams tackle

2018: (BALTIMORE RAVENS – 0/0, 0/0)

 Spent the entire season on Injured Reserve after suffering a fractured forearm in the preseason

— COLLEGE —

- Started in all 12 games he appeared in his junior year, recording 63 tackles (50 solo), 15 PD, 6 INTs and 3 FFs
- In 2017, his 127 return yards on 6 INTs were the fourth-most in school history for a single season
- Returned an INT for a career-long 43 yards vs. Baylor
- In 2017, recorded first-career interception return for a TD (38 yards) at USC
- Earned several honors his final season at Texas, including first-team All-American by AFCA, Associated Press, FWAA, The Sporting News and WCFF, first-team All-Big 12 by league's coaches and AP

32 DESHON ELLIOTT

 Named Jim Thorpe Award finalist, awarded annually to the nation's best defensive back (2017)

— HIGH SCHOOL —

- Prepped at Rockwall-Heath (Rockwall, TX) HS, where he was an All-State and two-time All-District honoree and a 2015 Under Armour All-America Game participant
- As a senior, recorded 81 tackles, 5 PD, 3 INTs (1 returned for TD), 2 TFL and 1 FF, despite missing two games
- Also saw action on offense and special teams, catching 15 passes for 226 yards and 3 TDs and returning 7 punts





— ELLIOTT'S COMMUNITY IMPACT —

- Supported a free meal giveaway in Texas after severe storm damages (2021)
- Supported former teammate at Tony Jefferson's Shop with a Jock event for Baltimore youth at the holidays (2019)
- Alongside teammates, participated as a celebrity bowler in Anthony Levine Sr.'s Celebrity Bowling Night to benefit his 4every1 Foundation (2019)
- Visited with patients unable to go home for the holidays at Medstar Union Memorial Hospital (2018)

			DE	SHO	N EL	.L101	T'S I	NFL R	EGUL	AR SI	EASOI	V DEI	ENSI	VE S	TAT	ISTIL	CS .									
							TA	CKLES				I	NTERC	EPTI	ONS		FU	MBL	ES			ST			MIS	С
DATE	TEAM	GP	GS	TK	S	Α	TFL	YDS	SK	YDS	QBH	NO	YDS	LG	TD	PD	FF	FR	YDS	TK	S	Α	FF	FR	S	Α
2018	Ravens	0	0	0	0	0	0	0	0.0	0.0	0	0	0	0	0	0	0	0	0	0	0	0	0	0	0	0
2019	Ravens	6	0	3	3	0	0	0	0.0	0.0	0	0	0	0	0	1	0	0	0	3	3	0	0	0	0	0
2020	Ravens	16	16	80	51	29	3	15	2.5	14.0	5	0	0	0	0	4	2	0	0	0	0	0	0	0	0	0
NFL TO	TALS	22	16	83	54	29	3	15	2.5	14.0	5	0	0	0	0	5	2	0	0	3	3	0	0	0	0	0

				DES	HON	I EL	LIOT	T'S NF	L PO	STSE	ASON	DEFE	NSIV	E ST	ATI5	STICS	;									
							T/	ACKLES	3			I	NTERC	EPTI	ONS		FU	JMBLI	ES			ST			MIS	C
DATE	TEAM	GI	GS GS	TK	S	Α	TFL	YDS	SK	YDS	QBH	NO	YDS	LG	TD	PD	FF	FR	YDS	TK	S	Α	FF	FR	S	Α
2018	Ravens	() (0	0	0	0	0	0.0	0.0	0	0	0	0	0	0	0	0	0	0	0	0	0	0	0	0
2019	Ravens) (0	0	0	0	0	0.0	0.0	0	0	0	0	0	0	0	0	0	0	0	0	0	0	0	0
2020	Ravens	:	2 2	8	6	2	0	0	0.0	0.0	0	0	0	0	0	1	0	0	0	1	1	0	0	0	0	0
NFL TO	TALS		2 2	8	6	2	0	0	0.0	0.0	0	0	0	0	0	1	0	0	0	1	1	0	0	0	0	0

SINGLE-GAME HIGHS: DEFENSIVE

Total Tackles 7 at Cleveland Browns, Dec 14, 2020

...3 more at 7.

Sacks 1.0 vs. Cincinnati Bengals, Oct 11, 2020

...1 more at 1.0.

Passes Defensed 1 at Cleveland Browns, Dec 14, 2020

...4 more at 1.

Forced Fumbles2 at Philadelphia Eagles, Oct 18, 2020Tackles For Loss2 vs. Cincinnati Bengals, Oct 11, 2020Special Teams Tackles1 at Pittsburgh Steelers, Oct 06, 2019

...2 more at 1.

VETERANS

32 DESHON ELLIOTT

2020 GAME-BY-GAME REGULAR-SEASON STATISTICS (RAVENS)

						TA	CKLES	3			II.	NTERC	EPTI	ONS		FU	MBL	ES			ST			MIS	C		
DATE	OPPONENT	P/S	TK	S	Α	SK	YDS	TFL	YDS	QBH	NO	YDS	LG	TD	PD	FF	FR	YDS	TK	S	Α	FF	FR	S	Α	W/L	SCORE
09/13	Browns	S	5	2	3	0.0	0.0	0	0	0	0	0	0	0	0	0	0	0	0	0	0	0	0	0	0	W	38-6
09/20	at Texans	S	4	4	0	1.0	4.0	1	4	2	0	0	0	0	0	0	0	0	0	0	0	0	0	0	0	W	33-16
09/28	Chiefs	S	5	4	1	0.0	0.0	0	0	0	0	0	0	0	1	0	0	0	0	0	0	0	0	0	0	L	20-34
10/04	at Washington	S	3	2	1	0.0	0.0	0	0	0	0	0	0	0	1	0	0	0	0	0	0	0	0	0	0	W	31-17
10/11	Bengals	S	5	2	3	1.0	9.0	2	11	1	0	0	0	0	0	0	0	0	0	0	0	0	0	0	0	W	27-3
10/18	at Eagles	S	3	1	2	0.0	0.0	0	0	1	0	0	0	0	1	2	0	0	0	0	0	0	0	0	0	W	30-28
11/01	Steelers	S	7	4	3	0.5	1.0	0	0	1	0	0	0	0	0	0	0	0	0	0	0	0	0	0	0	L	24-28
11/08	at Colts	S	4	4	0	0.0	0.0	0	0	0	0	0	0	0	0	0	0	0	0	0	0	0	0	0	0	W	24-10
11/15	at Patriots	S	6	4	2	0.0	0.0	0	0	0	0	0	0	0	0	0	0	0	0	0	0	0	0	0	0	L	17-23
11/22	Titans	S	6	3	3	0.0	0.0	0	0	0	0	0	0	0	0	0	0	0	0	0	0	0	0	0	0	L	24-30+
12/02	at Steelers	S	7	5	2	0.0	0.0	0	0	0	0	0	0	0	0	0	0	0	0	0	0	0	0	0	0	L	14-19
12/08	Cowboys	S	7	7	0	0.0	0.0	0	0	0	0	0	0	0	0	0	0	0	0	0	0	0	0	0	0	W	34-17
12/14	at Browns	S	7	5	2	0.0	0.0	0	0	0	0	0	0	0	1	0	0	0	0	0	0	0	0	0	0	W	47-42
12/20	Jaguars	S	5	1	4	0.0	0.0	0	0	0	0	0	0	0	0	0	0	0	0	0	0	0	0	0	0	W	40-14
12/27	Giants	S	4	3	1	0.0	0.0	0	0	0	0	0	0	0	0	0	0	0	0	0	0	0	0	0	0	W	27-13
01/03	at Bengals	S	2	0	2	0.0	0.0	0	0	0	0	0	0	0	0	0	0	0	0	0	0	0	0	0	0	W	38-3
2020 TO	TALS	16-16	80	51	29	2.5	14.0	3	15	5	0	0	0	0	4	2	0	0	0	0	0	0	0	0	0	11-5	

+ - Overtime

						T	ACKLE	ES			II.	NTERC	EPTI	ONS		FU	IMBL	.ES			ST			MIS	C		
DATE	OPPONENT	P/S	TK	S	Α	SK	YDS	TFL	YDS	QBH	NO	YDS	LG	TD	PD	FF	FR	YDS	TK	S	Α	FF	FR	S	Α	W/L	SCORE
01/10	at Titans	S	4	3	1	0.0	0.0	0	0	0	0	0	0	0	1	0	0	0	0	0	0	0	0	0	0	W	20-13
01/16	at Bills	S	4	3	1	0.0	0.0	0	0	0	0	0	0	0	0	0	0	0	1	1	0	0	0	0	0	L	3-17
2020 TC	TALS	2-2	8	6	2	0.0	0.0	0	0	0	0	0	0	0	1	0	0	0	1	1	0	0	0	0	0	1-1	



- Re-signed by the Ravens (one-year contract) on 3/5/21
- Re-signed by the Ravens (one-year contract) on 3/21/20
- Signed by the Ravens on 11/12/19
- Placed on Injured Reserve by Oakland on 8/31/19 and was later released on 10/8/19
- Signed a contract extension with the Raiders on 3/12/18
- Originally selected by the Raiders in the fourth round (107th overall) of the 2014 NFL Draft

— HONORS —

• PFWA and Sports Illustrated All-Rookie teams (2014)

— CAREER HIGHLIGHTS —

- Produced 17 tackles (6 solo) and 1 PD in 13 games (three starts) in 2020, helping Baltimore's defense rank No. 2 in both points allowed (18.9) and third-down efficiency (34.0%)
- In 2019, recorded 6 tackles in four games, helping Baltimore's defense rank No. 3 in points (17.6) and No. 4 in yards (300.6) allowed per game
- In 2017 with Oakland, appeared in 16 games, setting a career high with 48 tackles and adding a half-sack
- As a rookie in 2014, appeared in all 16 games, earning Sports Illustrated and PFWA All-Rookie honors

- PERSONAL -

- Nicknamed "Jelly" by his high school football coach
- Participated in numerous Oakland community events...Helped the Raiders host the UCSF Benioff Children's Hospital Pediatric Prom (2017) and hosted a "Skills and Drills" football camp in his hometown of Monroe, LA

2020: (BALTIMORE RAVENS – 13/3, 1/0)

- Produced 17 tackles (6 solo) and 1 PD in 13 games (three starts), helping Baltimore's defense rank No. 2 in both points allowed (18.9) and third-down efficiency (34.0%)
- Notched 1 solo tackle in the 20-13 Wild Card Playoff win at Ten. (1/10/21)...Baltimore limited Tennessee to 4-of-12 (33%) on third down and held Derrick Henry to 40 rushing yards on 18 carries (2.2 ypc)
- Totaled 2 tackles (1 solo) in a standout performance for Baltimore's run defense in the 40-14 win vs. Jax. (12/20)...Helped limit Jacksonville's rushing attack to 62 yards on 22 carries (2.8 avg)
- Capitalized on his increased snap count (47), totaling a season-high 4 tackles (2 solo) at NE (11/15)

2019: (BALTIMORE RAVENS – 4/0, 1/0)

- After signing to the Ravens' 53-man roster in Week 11, posted 6 tackles in four games, helping Baltimore's defense rank No. 3 in points (17.6) and No. 4 in yards (300.6) allowed per game
- In his Ravens debut, posted 3 tackles as part of a defense that limited the Texans to 232 total yards in the 41-7 victory vs. Hou. (11/17)

2018: (OAKLAND RAIDERS – 6/1, 0/0)

- Missed 10 games after suffering a foot injury in Week
 1...Played in the final five games, totalling 7 tackles (3 solo)
- Notched a season-high 4 tackles (1 solo) at KC (12/30)

2017: (OAKLAND RAIDERS - 16/14, 0/0)

- Played in all 16 games for the second-straight year and tied a career high with 14 starts...Posted a career-high 48 tackles (27 solo) and a half-sack
- Recorded a career-high 7 tackles (3 solo) vs. KC (10/19)
- Notched a half-sack at Ten. (9/10)

2016: (OAKLAND RAIDERS – 16/4, 1/0)

- Saw action in all 16 games (four starts) and totaled 21 tackles (15 solo)
- Made his first-career postseason appearance, tallying 2 solo tackles in the Wild Card game at Hou. (1/7/17)
- Part of a defense that limited the Broncos' rushing attack to only 33 yards on the ground vs. Den. (11/6)
- Set a season high with 3 solo tackles in the season opener at NO (9/11)

2015: (OAKLAND RAIDERS - 12/9, 0/0)

- Appeared in 12 games (nine starts), missing time early in the season with an ankle injury...Totaled 22 tackles and 1 PD
- Part of a defensive unit that ranked fifth in the league in rushing defense (91.1 yards per game)
- Posted 3 tackles in five separate contests

2014: (OAKLAND RAIDERS – 16/14, 0/0)

- Played in all 16 games (14 starts) as a rookie and collected 21 tackles (16 solo) and 1 PD...Earned Sports Illustrated and PFWA All-Rookie honors
- Part of a dominant defensive effort, helping limit the Bills to just 13 rushing yards, which tied for the third-lowest opponent total in franchise history, vs. Buf. (12/21)
- Recorded his first-career PD, batting down a QB Peyton Manning pass vs. Den. (11/9)
- Made NFL debut and tallied 1 tackle at NYJ (9/7)

71 JUSTIN ELLIS

— COLLEGE —

- Played in 37 games (25 starts) at Louisiana Tech from 2010-13, with 14 starts coming at DT and 11 at nose guard...Totaled 102 tackles (37 solo), 2.5 sacks, 3 PD, 2 FFs and 2 FRs
- Started in all 12 games his senior season and earned All-Conference USA honorable mention after posting 48 tackles and 1.5 sacks

- HIGH SCHOOL -

- Prepped at Neville (Monroe, LA) HS, where he was named first-team All-State by the Louisiana Sports Writers Association as a senior and second-team All-State by the Louisiana Football Coaches Association as a junior...Also twice earned All-Northeast Louisiana honors from *The News-Star* (Monroe, LA)
- Lettered in track and field, finishing third in state of Louisiana in the shot put as a junior



— ELLIS' COMMUNITY IMPACT —

- Attended the Ravens' annual Holiday Helpers event at Target to shop for gifts with Baltimore youth in need (2019)
- Holds his annual Skills and Drills Football Camp for football athletes ages 8-15 in his hometown of Monroe, LA (2017-19)
- Has continuously supported youth-driven initiatives by representing Current Phenomenon, Inc., a non-profit based in his hometown aimed at supporting underprivileged youth, through the NFL's My Cause My Cleats campaign
- While with the Raiders, was extremely active in the community, participating in multiple community events, including hospital visits, various camps, and hosting the UCSF Benioff Children's Hospital Pediatric Prom alongside the Raiders

				JUST	IN E	LLIS	' NFL	REGL	JLAR	SEA!	SON D	EFEI	ISIVE	STA	TIST	ICS										
							TAC	KLES				ı	NTERC	EPTI	ONS		FU	MBL	ES			ST			MIS	C
DATE	TEAM	GP	GS	TK	S	Α	TFL	YDS	SK	YDS	QBH	NO	YDS	LG	TD	PD	FF	FR	YDS	TK	S	Α	FF	FR	S	Α
2014	Raiders	16	14	21	16	5	1	1	0.0	0.0	1	0	0	0	0	1	0	0	0	0	0	0	0	0	0	0
2015	Raiders	12	9	22	19	3	2	1	0.0	0.0	1	0	0	0	0	1	0	0	0	0	0	0	0	0	0	0
2016	Raiders	16	4	21	15	6	1	0	0.0	0.0	0	0	0	0	0	0	0	0	0	0	0	0	0	0	0	0
2017	Raiders	16	14	48	27	21	1	1	0.5	0.5	1	0	0	0	0	0	0	0	0	0	0	0	0	0	0	0
2018	Raiders	6	1	7	3	4	1	1	0.0	0.0	0	0	0	0	0	0	0	0	0	0	0	0	0	0	0	0
2019	Raiders	0	0	0	0	0	0	0	0.0	0.0	0	0	0	0	0	0	0	0	0	0	0	0	0	0	0	0
			,				W	ent fro	m 0a	kland t	o Balti	more.														
2019	Ravens	4	0	6	2	4	0	0	0.0	0.0	0	0	0	0	0	0	0	0	0	0	0	0	0	0	0	0
2019	TOTAL								0.0	0.0																0
2020	Ravens	13	3	17	6	11	0	0	0.0	0.0	0	0	0	0	0	1	0	0	0	0	0	0	0	0	0	0
NFL TO	TALS	83	45	142	88	54	6	4	0.5	0.5	3	0	0	0	0	3	0	0	0	0	0	0	0	0	0	0

				JU	STI	IN E	'LLIS'	NFL	POS1	SEAS	ON DE	FEN	SIVE !	STAT	ISTI	CS										
							T/	CKLES	;			I	NTERC	EPTI	ONS		FL	JMBLI	ES			ST			MIS	C
DATE	TEAM	GP	GS	TK	S	Α	TFL	YDS	SK	YDS	QBH	NO	YDS	LG	TD	PD	FF	FR	YDS	TK	S	Α	FF	FR	S	Α
2016	Raiders	1	0	2	0	2	0	0	0.0	0.0	0	0	0	0	0	0	0	0	0	0	0	0	0	0	0	0
2019	Ravens	1	0	1	1	0	0	0	0.0	0.0	0	0	0	0	0	0	0	0	0	0	0	0	0	0	0	0
2020	Ravens	1	0	1	1	0	0	0	0.0	0.0	0	0	0	0	0	0	0	0	0	0	0	0	0	0	0	0
NFL TO	TALS	3	0	4	2	2	0	0	0.0	0.0	0	0	0	0	0	0	0	0	0	0	0	0	0	0	0	0

SINGLE-GAME HIGHS: DEFENSIVE

Total Tackles Sacks 7 vs. Kansas City Chiefs, Oct 19, 2017 0.5 at Tennessee Titans, Sep 10, 2017 Passes Defensed

1 at Indianapolis Colts, Nov 08, 2020

...2 more at 1.

Tackles For Loss 1 vs. Pittsburgh Steelers, Dec 09, 2018

...5 more at 1.

71 JUSTIN ELLIS

2020 GAME-BY-GAME REGULAR-SEASON STATISTICS (RAVENS)

				1 0 1 0.0 0.0 0 0 0 0 0 0 0 0 0 0 0 0 0																							
DATE	OPPONENT	P/S	TK	S	Α	SK	YDS	TFL	YDS	QBH	NO	YDS	LG	TD	PD	FF	FR	YDS	TK	S	Α	FF	FR	S	Α	W/L	SCORE
09/13	Browns	Р	1	0	1	0.0	0.0	0	0	0	0	0	0	0	0	0	0	0	0	0	0	0	0	0	0	W	38-6
09/20	at Texans	Р	0	0	0	0.0	0.0	0	0	0	0	0	0	0	0	0	0	0	0	0	0	0	0	0	0	W	33-16
09/28	Chiefs	Р	0	0	0	0.0	0.0	0	0	0	0	0	0	0	0	0	0	0	0	0	0	0	0	0	0	L	20-34
10/04	at Washington	Р	0	0	0	0.0	0.0	0	0	0	0	0	0	0	0	0	0	0	0	0	0	0	0	0	0	W	31-17
10/11	Bengals										0	N INA	CTIV	E LIS	Т											W	27-3
10/18	at Eagles	S	1	1	0	0.0	0.0	0	0	0	0	0	0	0	0	0	0	0	0	0	0	0	0	0	0	W	30-28
11/01	Steelers										0	N INA	CTIV	E LIS	Т											L	24-28
11/08	at Colts	Р	1	0	1	0.0	0.0	0	0	0	0	0	0	0	1	0	0	0	0	0	0	0	0	0	0	W	24-10
11/15	at Patriots	Р	4	2	2	0.0	0.0	0	0	0	0	0	0	0	0	0	0	0	0	0	0	0	0	0	0	L	17-23
11/22	Titans	S	3	2	1	0.0	0.0	0	0	0	0	0	0	0	0	0	0	0	0	0	0	0	0	0	0	L	24-30+
12/02	at Steelers	S	0	0	0	0.0	0.0	0	0	0	0	0	0	0	0	0	0	0	0	0	0	0	0	0	0	L	14-19
12/08	Cowboys	Р	2	0	2	0.0	0.0	0	0	0	0	0	0	0	0	0	0	0	0	0	0	0	0	0	0	W	34-17
12/14	at Browns	Р	2	0	2	0.0	0.0	0	0	0	0	0	0	0	0	0	0	0	0	0	0	0	0	0	0	W	47-42
12/20	Jaguars	Р	2	1	1	0.0	0.0	0	0	0	0	0	0	0	0	0	0	0	0	0	0	0	0	0	0	W	40-14
12/27	Giants	Р	1	0	1	0.0	0.0	0	0	0	0	0	0	0	0	0	0	0	0	0	0	0	0	0	0	W	27-13
01/03	at Bengals										0	N INA	CTIV	E LIS	T											W	38-3
2020 TO	TALS	13-3	17	6	11	0.0	0.0	0	0	0	0	0	0	0	1	0	0	0	0	0	0	0	0	0	0	11-5	

^{+ -} Overtime

				TACKLES TK S A SK YDS TFL YDS (1 1 0 0.0 0.0 0 0 0 1 1 0 0.0 0.0 0 0							II	NTERC	EPTI	ONS		FU	IMBL	ES			ST			MIS	SC		
DATE	OPPONENT	P/S	TK	S	Α	SK	YDS	TFL	YDS	QBH	NO	YDS	LG	TD	PD	FF	FR	YDS	TK	S	Α	FF	FR	S	Α	W/L	SCORE
01/10	at Titans	Р	1	1	0	0.0	0.0	0	0	0	0	0	0	0	0	0	0	0	0	0	0	0	0	0	0	W	20-13
01/16	at Bills										(ANI NC	ACTIV	E LIS	ST											L	3-17
2020 TC	TALS	1-0	1	1	0	0.0	0.0	0	0	0	0	0	0	0	0	0	0	0	0	0	0	0	0	0	0	1-1	



 Jaylon Ferguson was selected by the Ravens in the third round (85th overall) of the 2019 NFL Draft...Was the first of two players (WR Miles Boykin) selected in the round

— CAREER HIGHLIGHTS —

- Saw action in 14 games (one start) in 2020, tallying 30 tackles (21 solo), 2 sacks, 7 TFL, 5 QBHs, 1 FR and 1 PD...Helped Baltimore's defense rank No. 2 in both points allowed (18.9) and third-down efficiency (34.0%)
- Posted a career-high 6 tackles (3 solo) and 1 TFL in the 27-3 win vs. Cin. (10/11/20)
- In his rookie season, recorded 31 tackles, 2.5 sacks, 1 PD and 1 FR, helping Baltimore's defense rank No. 3 in points (17.6) and No. 4 in yards (300.6) allowed per game
- Tallied his first-career sack (-7 yards) and first-career FR in the 41-7 victory vs. Hou. (11/17/19)
- With a career-high 46 defensive snaps, notched his first-career TFL in the 30-16 win at Sea. (10/20/19)

- PERSONAL -

- Following a devastating tornado strike, spent time on 2019 draft week lending a helping hand in the relief efforts surrounding his college community of Ruston, LA
- Nickname is "Sack Daddy"
- Graduated with a degree in general studies

2020: (BALTIMORE RAVENS – 14/1, 0/0)

- Saw action in 14 games (one start), tallying 30 tackles (21 solo), 2 sacks, 7 TFL, 5 QBHs, 1 FR and 1 PD...Helped Baltimore's defense rank No. 2 in both points allowed (18.9) and third-down efficiency (34.0%)
- Recorded 2 solo tackles, 1 sack (-7 yards), 2 QBHs and a season-high 2 TFL vs. Pit. (11/1)...Also helped limit the league's third-best third down offense entering the game (51.1%) to 3-of-9 (33%) on third down
- Tallied a career-high 6 tackles (3 solo) and 1 TFL in the 27-3 win vs. Cin. (10/11)...Helped limit the Bengals to 3-of-16 (18.8%) on third down
- Registered a fourth-quarter red zone sack (-18 yards) and helped limit Washington to 4-of-13 (31%) on third down in the 31-17 win at Was. (10/14)
- Recovered a Chuck Clark FF, marking the second fumble recovery of his career, vs. KC (9/28)

2019: (BALTIMORE RAVENS – 14/9, 1/1)

- In his rookie season, recorded 31 tackles, 2.5 sacks, 1 PD and 1 FR, helping Baltimore's defense rank No. 3 in points (17.6) and No. 4 in yards (300.6) allowed per game
- Posted a career-high 5 tackles, including 1 TFL, for a defense that held the Rams to just 22 rushing yards and 221 total vards in the 45-6 win at LAR (11/25)
- Posted 4 tackles, including his first-career sack (-7 yards) and first-career FR, helping limit the Texans to just 232 total yards in the 41-7 victory vs. Hou. (11/17)
- Posted 4 tackles in the 49-13 win at Cin. (11/10)
- With a career-high 46 defensive snaps, posted 3 tackles, including his first-career TFL, and 1 QB hit in the 30-16 win at Sea. (10/20)
- Posted his first-career PD for a defense that limited the Bengals to 250 yards in the 23-17 victory vs. Cin. (10/13)
- Posted his first-career NFL tackle as part of a defense that allowed just 269 total yards in the 26-23 OT win at Pit. (10/6)
- Made his NFL debut at KC (9/22), seeing action on 9 defensive snaps and 8 special teams plays

— COLLEGE —

- Recorded 187 tackles (111 solo), 45 sacks, 8 FFs, 4 FRs and 7 PD in 51 career games at Louisiana Tech
- Broke the all-time NCAA record for career sacks (45), besting longtime Ravens OLB Terrell Suggs, who posted 44 career sacks at Arizona State
- Earned Conference USA Defensive Player of the Year (2018), first-team All-Conference USA (2016-18), first-team All-Louisiana (2016-18) Walter Camp second-team All-America (2018), FWAA second-team All-America (2018), Sporting News second-team All-America (2018), AP third-team All-America (2018), FWAA Freshman All-America (2015), Sporting News Freshman All-America (2015), second-team All-Louisiana (2015), All-Conference USA honorable mention (2015) and Conference USA All-Freshman Team (2015)

- HIGH SCHOOL -

- Prepped at West Feliciana (St. Francisville, LA) HS, where he lettered four years in football and basketball
- Earned All-State honors, was an East All-Star and garnered district and metro MVP honors as a senior

45 JAYLON FERGUSON



NFL TOTALS

— FERGUSON'S COMMUNITY IMPACT —

- Alongside teammates, attended the inaugural Bradley and Nikki Bozeman Foundation Halloween Costume Party in support of the foundation's anti-bullying initiative (2019)
- Joined teammates to sign autographs and play games during the Ravens' A Purple Evening, the team's annual event dedicated to female fans (2019)
- Alongside teammates, participated as a celebrity bowler in Anthony Levine Sr.'s Celebrity Bowling Night to benefit his 4every1
 Foundation (2019)
- Participated in the organization-wide day of service, Caw to Action a celebration of the NFL's Huddle for 100 initiative (2019)
- Participated in the Ravens' Signature Project with M&T Bank to renovate the facility and visit with children at the Webster Kendrick Boys & Girls Club in Baltimore (2019)

			JAY	LUN	FEF	tiou:	iUN'E	i NFL	KEGI	JLAK	SEA5	JN UI	EFEN:	SIVE	SIA	1151	IL5									
2019 Ravens 14 9 31 20 11 6 24 2.5 18.0 9 0 0 0 0 1 0 1 0 0 0 0 0 0 0 0 0 0 0														С												
DATE	TEAM	GP	GS	TK	S	Α	TFL	YDS	SK	YDS	QBH	NO	YDS	LG	TD	PD	FF	FR	YDS	TK	S	Α	FF	FR	S	Α
2019	Ravens	14	9	31	20	11	6	24	2.5	18.0	9	0	0	0	0	1	0	1	0	0	0	0	0	0	0	0
2020	Ravens	14	1	30	21	9	7	36	2.0	25.0	5	0	0	0	0	1	0	1	0	0	0	0	0	0	0	0
NFL TO	TALS	28	10	61	41	20	13	60	4.5	43.0	14	0	0	0	0	2	0	2	0	0	0	0	0	0	0	0
			J	AYL	ON F	ERG	USOI	N'S Ni	FL PC	ISTSE	ASON	DEF	ENSIV	/E Si	TATI	STIC	S									
							TA	CKLES				IN	ITERCE	PTIO	NS		FUI	MBLE	S			ST			MIS	C
DATE	TEAM	GP	GS	TK	S	Α	TFL	YDS	SK	YDS	QBH	NO	YDS	LG	TD	PD	FF	FR	YDS	TK	S	Α	FF	FR	S	Α
2019	Ravens	1	1	1	1	0	0	0	0.0	0.0	1	0	0	0	0	0	0	0	0	0	0	0	0	0	0	0
2020	Ravens	0	0	0	0	0	0	0	0.0	0.0	0	0	0	0	0	0	0	0	0	0	0	0	0	0	0	0

SINGLE-GAME HIGHS: DEFENSIVE

0.0

0.0

Total Tackles 6 vs. Cincinnati Bengals, Oct 11, 2020

Sacks 1.0 vs. Pittsburgh Steelers, Nov 01, 2020

1 1 0

...3 more at 1.0.

Passes Defensed 1 at Cincinnati Bengals, Jan 03, 2021

...1 more at 1.

Fumble Recoveries 1 vs. Kansas City Chiefs, Sep 28, 2020

0 0 0

0

...1 more at 1.

Tackles For Loss 2 vs. Pittsburgh Steelers, Nov 01, 2020

...2 more at 2.

2020 GAME-BY-GAME REGULAR-SEASON STATISTICS (RAVENS)

						T/	ACKLE	S			II	NTERC	EPTI	ONS		FU	IMBL	ES			ST			MIS	C		
DATE	OPPONENT	P/S	TK	S	Α	SK	YDS	TFL	YDS	QBH	NO	YDS	LG	TD	PD	FF	FR	YDS	TK	S	Α	FF	FR	S	Α	W/L	SCORE
09/13	Browns	Р	1	1	0	0.0	0.0	0	0	1	0	0	0	0	0	0	0	0	0	0	0	0	0	0	0	W	38-6
09/20	at Texans	Р	0	0	0	0.0	0.0	0	0	0	0	0	0	0	0	0	0	0	0	0	0	0	0	0	0	W	33-16
09/28	Chiefs	Р	0	0	0	0.0	0.0	0	0	0	0	0	0	0	0	0	1	0	0	0	0	0	0	0	0	L	20-34
10/04	at Washington	Р	3	2	1	1.0	18.0	1	18	1	0	0	0	0	0	0	0	0	0	0	0	0	0	0	0	W	31-17
10/11	Bengals	Р	6	3	3	0.0	0.0	1	3	0	0	0	0	0	0	0	0	0	0	0	0	0	0	0	0	W	27-3
10/18	at Eagles	Р	2	1	1	0.0	0.0	1	0	0	0	0	0	0	0	0	0	0	0	0	0	0	0	0	0	W	30-28
11/01	Steelers	Р	2	2	0	1.0	7.0	2	10	2	0	0	0	0	0	0	0	0	0	0	0	0	0	0	0	L	24-28
11/08	at Colts	Р	3	3	0	0.0	0.0	0	0	0	0	0	0	0	0	0	0	0	0	0	0	0	0	0	0	W	24-10
11/15	at Patriots	Р	3	1	2	0.0	0.0	1	1	0	0	0	0	0	0	0	0	0	0	0	0	0	0	0	0	L	17-23
11/22	Titans	Р	1	1	0	0.0	0.0	0	0	0	0	0	0	0	0	0	0	0	0	0	0	0	0	0	0	L	24-30+
12/02	at Steelers	S	5	3	2	0.0	0.0	0	0	1	0	0	0	0	0	0	0	0	0	0	0	0	0	0	0	L	14-19
12/08	Cowboys	Р	2	2	0	0.0	0.0	1	4	0	0	0	0	0	0	0	0	0	0	0	0	0	0	0	0	W	34-17
12/14	at Browns										0	N INA	CTIV	E LIS	T											W	47-42
12/20	Jaguars	Р	2	2	0	0.0	0.0	0	0	0	0	0	0	0	0	0	0	0	0	0	0	0	0	0	0	W	40-14
12/27	Giants										0	N INA	CTIV	E LIS	T											W	27-13
01/03	at Bengals	Р	0	0	0	0.0	0.0	0	0	0	0	0	0	0	1	0	0	0	0	0	0	0	0	0	0	W	38-3
2020 TO	TALS	14-1	30	21	9	2.0	25.0	7	36	5	0	0	0	0	1	0	1	0	0	0	0	0	0	0	0	11-5	

+ - Overtime

45 Jaylon Ferguson

2020 GAME-BY-GAME POSTSEASON STATISTICS [RAVENS]

						- 17	ACKLE	:5				INTERC	EPI	UNS		FU	IMR	.ES			51			MIS	C		
DATE	OPPONENT	P/S	TK	S	Α	SK	YDS	TFL	YDS	QBH	NO	YDS	LG	TD	PD	FF	FR	YDS	TK	S	Α	FF	FR	S	Α	W/L	SCORE
01/10	at Titans											ON INA	\CTI\	/E LIS	ST											W	20-13
01/16	at Bills											ON INA	\CTI\	/E LIS	Τ											L	3-17
2020 TC	TALS		0	0	0	0.0	0.0	0	0	0	0	0	0	0	0	0	0	0	0	0	0	0	0	0	0	1-1	

ALL-TIME DEFENSIVE TOS [74 REGULAR SEASON, 5 POSTSEASON]

1996

• LB Mike Caldwell 45 INT return; 11/24 vs. Jax.

• CB Antonio Langham 40 INT return; 11/30 at Jax.

- S Rod Woodson 60 INT return; 9/13 at NYJ
- S Rod Woodson 18 INT return; 11/8 vs. Oak.

1999

- . S Rod Woodson 66 INT return; 11/7 at Cle.
- CB Duane Starks 43 INT return; 11/21 at Cin.
- S Rod Woodson 47 INT return; 12/5 vs. Ten.
- S Corey Harris 24 INT return; 12/19 vs. NO

2000

CB Chris McAlister 98 INT return; 12/24 vs. NYJ

2000 POSTSEASON

- LB Ray Lewis 50 INT return; 1/7/01 at Ten.
- CB Duane Starks 49 INT return; 1/28/01 vs. NYG

- · S Rod Woodson 47 INT return; 12/2 vs. Ind.
- LB Jamie Sharper 8 FR; 1/7/02 vs. Min.

- . LB Adalius Thomas 25 INT return; 11/10 vs. Cin.
- S Chad Williams 98 INT return; 12/1 at Cin.

2003

- S Ed Reed 54 INT return; 9/14 vs. Cle.
- CB Chris McAlister 83 INT return; 10/12 at Ari.
- . LB Ray Lewis 29 INT return; 11/30 vs. SF
- · S Chad Williams 52 INT return; 12/21 at Cle.

2003 POSTSEASON

• S Will Demps 56 INT return; 1/3/04 vs. Ten.

2004 (TIED CHI. FOR NFL LEAD IN DEFENSIVE TDs)

- · CB Chris McAlister 51 INT return; 9/19 vs. Pit.
- S Ed Reed 22 FR; 10/10 at Was.
- S Deion Sanders 48 INT return; 10/24 vs. Buf.
- S Ed Reed 106 INT return; 11/7 vs. Cle.
- S Chad Williams 44 INT return; 11/21 vs. Dal.
- CB Chris McAlister 64 FR; 12/5 vs. Cin.#
- OLB Jarret Johnson 6 INT return; 1/2/05 vs. Mia.

2005

- · LB Adalius Thomas 20 INT return; 12/4 vs. Hou.
- LB Adalius Thomas 35 FR; 12/19 vs. GB
- LB Adalius Thomas 9 FR; 1/1/06 at Cle.

2006 (RAVENS LED NFL IN DEFENSIVE TDs)

- CB Chris McAlister 60 INT return; 9/10 at TB
- CB Ronnie Prude 12 INT return; 10/29 at NO
- · S Dawan Landry 12 INT return; 10/29 at NO • S Ed Reed 25 INT (CB Samari Rolle lateral): 11/5 vs. Cin.
- . LB Adalius Thomas 57 FR; 11/26 vs. Pit.
- . CB Chris McAlister 31 INT return; 12/31 vs. Buf.

· LB Ray Lewis 35 INT return; 11/18 vs. Cle.

2008

- S Ed Reed 32 INT return; 9/21 vs. Cle.
- OLB Terrell Suggs 44 INT return; 10/19 at Mia.
- OLB Terrell Suggs 42 INT return; 11/2 at Cle.
- S Ed Reed 107 INT return; 11/23 vs. Phi.*
- · S Jim Leonhard 35 INT return; 11/30 at Cin.
- S Ed Reed 22 FR: 12/7 vs. Was.

2008 POSTSEASON

· S Ed Reed 64 INT return; 1/4/09 at Mia.

- DE Dwan Edwards FR in end zone: 10/4 at NE
- S Ed Reed 52 INT return; 10/11 vs. Cin.
- S Dawan Landry 48 INT return; 11/16 at Cle.

- LB Ray Lewis 24 INT return; 11/21 at Car.
- S Dawan Landry 23 INT (S Ed Reed lateral); 11/21 at Car.
- · CB Josh Wilson 12 INT return in OT; 12/13 at Hou.

2010 POSTSEASON

• DE Cory Redding 13 FR; 1/15/11 at Pit.

- DT Haloti Ngata 28 FR; 9/25 at STL
- LB Jameel McClain 6 FR; 10/2 vs. NYJ
- LB Jarret Johnson 26 FR; 10/2 vs. NYJ
- · CB Lardarius Webb 73 INT return; 10/2 vs. NYJ

2012

- · S Ed Reed 34 INT return; 9/10 vs. Cin.
- CB Cary Williams 63 INT return; 9/27 vs. Cle.

• LB Daryl Smith 37 INT return; 9/22 vs. Hou.

• S Will Hill III 44 INT return; 11/24 at NO

- · CB Jimmy Smith 24 INT return: 9/13 at Den.
- LB C.J. Mosley 41 FR; 9/27 vs. Cin.

• WR Chris Moore 0 FR (muffed punt snap in end zone); 10/23 at NYJ

- CB Jimmy Smith 47 FR; 10/8 at Oak.
- LB C.J. Mosley 63 INT return; 10/26 vs. Mia.
- · CB Jimmy Smith 50 INT return; 10/26 vs. Mia.
- · S Eric Weddle 45 INT return; 12/3 vs. Det.
- DT Brandon Williams 1 FR; 12/17 at Cle.

- OLB Terrell Suggs 43 FR; 11/25 vs. Oak.
- · CB Tavon Young 12 FR; 12/2 at Atl.
- CB Tavon Young 62 FR; 12/22 at LAC

- CB Marcus Peters 67 INT return; 10/20 at Sea.
- CB Marlon Humphrey 18 FR; 10/20 at Sea.
- CB Marlon Humphrey 70 FR; 11/3 vs. NE
- CB Marcus Peters 89 INT return; 11/10 at Cin.
- OLB Tyus Bowser 33 FR; 11/10 at Cin.
- DB Jordan Richards 0 FR (muffed punt snap in end zone); 12/29 vs. Pit.

- LB L.J. Fort 22 FR; 9/20 at Hou.
- LB Patrick Queen 52 FR; 10/11 vs. Cin.
- . S Chuck Clark 65 FR; 11/8 at Ind.

*NFL Record

#Own FR following S Ed Reed fumble after INT

- Re-signed (one-year contract) with the Ravens on 4/1/21
- Signed a two-year contract extension with the Ravens on 11/8/19
- Signed to the Ravens' 53-man roster on 9/30/19 after being released by the Eagles on 9/27/19
- Signed by Philadelphia on 3/4/19
- Elevated to Pittsburgh's active roster on 9/23/17
- Signed to Pittsburgh's practice squad on 9/13/17
- Waived by the Steelers on 9/12/17
- Signed by Pittsburgh on 11/15/16
- Waived by the Steelers on 11/12/16
- Elevated to Pittsburgh's active roster on 12/28/15
- Signed to the Steelers' practice squad on 9/6/15
- Acquired by the Steelers via waivers on 8/19/15
- Waived by the Patriots on 8/18/15
- Signed by the Patriots on 8/4/15 after being waived by the Bengals on 4/29/15
- Signed by the Bengals on 1/5/15
- Signed to the Bengals' practice squad on 11/11/14
- Released by the Seahawks on 11/11/14
- Signed to Seattle's practice squad on 11/6/14
- Waived by the Seahawks on 11/4/14
- Elevated to Seattle's active roster on 10/29/2014
- Signed to the Seahawks' practice squad on 10/21/14
- Waived by the Broncos on 8/30/14 after signing on 1/1/14
- Waived by the Browns on 9/1/13
- Originally signed with the Browns as an undrafted rookie free agent in 2012

— CAREER HIGHLIGHTS —

- In 2020, produced a career-high 46 tackles (28 solo) and registered 2 TFL, 2 PD, 2 FRs and 1 FF, while adding 8 special teams tackles...Returned one of his FRs 22 yards for his second-career TD...Helped Baltimore's defense rank No. 2 in both points allowed (18.9) and third-down efficiency (34.0%), also leading the NFL in FFs (25)
- Registered a 22-yard FR-TD return off a CB Marlon Humphrey FF in the 33-16 win at Hou. (9/20/20), marking his secondcareer D-TD
- In 2019, recorded 26 tackles, 2 sacks (-12 yards) and 1 PD, helping the Ravens' defense rank No. 3 in points (17.6) and No. 4 in yards (300.6) allowed per game

- In 2018, recorded 43 tackles, 1 sack and 1 FR-TD while with Pittsburgh
- In 2012, played in 16 games as a rookie with Cleveland, producing 13 tackles, 1 sack, 1 INT and 3 PD
- Recorded his first INT in his NFL debut vs. Phi. (9/9/12)

— PERSONAL —

- He and his wife, Stephanie, welcomed their first son, Benaiah James, in February of 2019
- His parents served in the Army and frequently moved to different military bases

2020: (BALTIMORE RAVENS – 14/8, 2/1)

- Produced a career-high 46 tackles (28 solo) and registered 2
 TFL, 2 PD, 2 FRs and 1 FF, while adding 8 special teams
 tackles...Returned one of his FRs 22 yards for his secondcareer TD...Helped Baltimore's defense rank No. 2 in both
 points allowed (18.9) and third-down efficiency (34.0%), also
 leading the NFL in FFs (25)
- Produced 5 tackles (4 solo), 1 TFL and 1 QBH in the Divisional Playoff at Buf. (1/16/21)...Also helped limit the Bills to 32 rushing yards on 16 carries (2.0 avg) and 4-of-13 (30.8%) on third down
- Posted 1 TFL in the 20-13 Wild Card Playoff win at Ten. (1/10/21)...Baltimore limited Tennessee to 4-of-12 (33%) on third down and held Derrick Henry to 40 rushing yards on 18 carries (2.2 ypc)
- Recorded 6 tackles (5 solo) and teamed with OLB Matthew Judon to make a game-sealing tackle on Philadelphia's 2point conversion attempt to tie the game in the 30-28 win at Phi. (10/18)...Also helped limit the Eagles to 3-of-12 (25%) on third down...Baltimore produced its highest single-game OBHs total (17) since 2006
- Registered a 22-yard FR-TD return off a CB Marlon Humphrey FF in the 33-16 win at Hou. (9/20)...lt marked Fort's secondcareer D-TD...Also helped limit the Texans' offense to 5of-14 (36%) on third down, en route to Baltimore's 14thconsecutive regular season victory
- Tallied 6 solo tackles, his first-career FF and 1 FR in the season-opening win vs. Cle. (9/13)...His recovery set up RB J.K. Dobbins' 2-yard TD, which was part of Baltimore's 17 points off turnovers

2019: (BALTIMORE RAVENS – 12/8, 1/1)

 After signing to the Ravens' 53-man roster in Week 5, recorded 26 tackles, 2 sacks (-12 yards) and 1 PD, helping Baltimore's defense rank No. 3 in points (17.6) and No. 4 in yards (300.6) allowed per game

3 L.J. FORT

- Sacked QB Josh Allen (-12 yards) on third down late in the fourth quarter, helping the Ravens seal the game and clinch their second-consecutive playoff berth in the 24-17 victory at Buf. (12/8)
- Saw a season-high 56 snaps on defense and 23 snaps on special teams in the 30-16 win at Sea. (10/20)...Posted 6 tackles, including 2 TFL, 1 QBH and 1 sack, marking his fourth-career sack and his first as a Rayen
- Made his first-career start as a Raven, posting 2 tackles and 1 PD for a defense that limited the Bengals to 250 yards in the victory vs. Cin. (10/13)
- Was signed by the Ravens on 9/30 after being waived by the Eagles on 9/27
- Played on special teams in games 1-4 for Philadelphia, registering 2 special teams tackles

2018: (PITTSBURGH STEELERS – 15/2, 0/0)

- Recorded 43 tackles (34 solo), 1 sack and 1 FR-TD...Saw action in 313 defensive snaps and a career-high 337 special teams snaps
- Started at ILB and led the team with 8 tackles (4 solo) in a 16-13 victory vs. Cin. (12/30)
- Made his first start as a Steeler and posted 4 tackles (3 solo) at Oak. (12/9)
- Led the team and registered a career-high 12 tackles (9 solo) vs. LAC (12/2)
- Tallied 6 solo tackles, 1 sack and recovered a fumble in the end zone for his first-career TD after LB T.J. Watt knocked the ball loose with a sack of QB Matt Ryan vs. Atl. (10/7)

2017: (PITTSBURGH STEELERS – 15/0, 1/0)

- Totaled 2 solo tackles, 1 sack and 4 PD...Ranked fourth on the team with 285 special teams snaps and posted the second-most special teams tackles (8), trailing only LB Tyler Matakevich (12)
- Recorded his first-career postseason tackle and 1 PD in the Divisional Playoff vs. Jax. (1/14/18)
- Sacked QB DeShone Kizer for a 7-yard loss and batted down a pass in the season-finale win vs. Cle. (12/31)

2016: (PITTSBURGH STEELERS – 14/0, 2/0)

• In his second season with the Steelers, tallied 2 solo tackles and 2 special team tackles...Appeared in the sixth-most special teams snaps on the team (208)

2015: (PITTSBURGH STEELERS – 0/0, 1/0)

 Spent most of the season on Pittsburgh's practice squad...Saw action on special teams in the Divisional Playoff at Den. (1/17/16)

2014: (SEATTLE SEAHAWKS – 1/0, 0/0)

• Spent time on Seattle's and Cincinnati's practice squads...Saw action on special teams for the Seahawks in Week 9 vs. Oak. (11/2)

2012: (CLEVELAND BROWNS – 16/1, 0/0)

- Played in all 16 games as a rookie with Cleveland, producing 13 tackles (8 solo), 1 sack, 1 INT and 3 PD
- Posted a season-high 9 tackles (5 solo) at NYG (10/7)
- Recorded 2 solo tackles, 2 PD and his first-career INT in his NFL debut vs. Phi. (9/9)

— COLLEGE —

- Saw action in 50 games for Northern Iowa from 2008-11, finishing No. 5 in career tackles (357) in school history
- As a senior in 2011, named the Missouri Valley Conference Defensive Player of the Year after tallying 185 tackles (67 solo) and 6 FFs...Also named the National FCS Defensive Player of the Year by College Sports Madness
- In 2010, posted 92 tackles (37 solo) and 3 INTs, earning second-team All-Missouri Valley Conference honors
- Majored in exercise science

— HIGH SCHOOL —

- Prepped at Waynesville (MO) HS, where he was named the Missouri Class 5A Player of the Year as a senior in 2007 after leading the Tigers to their first state title in school history
- Played both ways and earned All-State honors as a RB and All-Conference recognition as a LB...Rushed for 2,152 yards and 23 TDs while tallying 85 tackles, 8 sacks and 5 INTs (3 returned for TDs) on defense



— FORT'S COMMUNITY IMPACT —

• Supported former teammate Josh Bynes as a celebrity shopper at a holiday shopping event hosted by Joel Gamble and the Beyond the Basics Foundation (2019)

3 L.J. FORT

				L.J.	FOR	T'S	NFL I	REGU	LAR	SEAS	ON DE	FEN	SIVE	STA	TIST	ICS										
							TAC	KLES				I	NTERC	EPTI	ONS		FU	MBL	ES			ST			MIS	C
DATE	TEAM	GP	GS	TK	S	Α	TFL	YDS	SK	YDS	QBH	NO	YDS	LG	TD	PD	FF	FR	YDS	TK	S	Α	FF	FR	S	Α
2012	Browns	16	1	13	8	5	1	0	1.0	1.0	2	1	10	10	0	3	0	0	0	7	5	2	0	0	0	0
2014	Seahawks	1	0	0	0	0	0	0	0.0	0.0	0	0	0	0	0	0	0	0	0	0	0	0	0	0	0	0
2015	Steelers	0	0	0	0	0	0	0	0.0	0.0	0	0	0	0	0	0	0	0	0	0	0	0	0	0	0	0
2016	Steelers	14	0	2	2	0	0	0	0.0	0.0	1	0	0	0	0	0	0	0	0	2	1	1	0	0	0	0
2017	Steelers	15	0	2	2	0	1	7	1.0	7.0	1	0	0	0	0	4	0	0	0	9	7	2	0	0	0	0
2018	Steelers	15	2	43	34	9	3	11	1.0	7.0	3	0	0	0	0	0	0	1	0	5	4	1	0	0	0	0
2019	Eagles	4	0	0	0	0	0	0	0.0	0.0	0	0	0	0	0	0	0	0	0	2	1	1	0	0	0	0
	3		1				Wer	t from	Phila	adelphi	a to Ba	ltimo	re.			1								1		
2019	Ravens	12	8	26	14	12	4	19	2.0	12.0	2	0	0	0	0	1	0	0	0	9	7	2	0	0	0	0
2019	TOTAL	16	8	26	14	12	4	19	2.0	12.0	2	0	0	0	0	1	0	0	0	11	8	3	0	0	0	0
2020	Ravens	14	8	46	28	18	2	4	0.0	0.0	1	0	0	0	0	2	1	2	24	7	4	3	0	0	0	0
NFL TO	ΓALS	91	19	132	88	44	11	41	5.0	27.0	10	1	10	10	0	10	1	3	24	41	29	12	0	0	0	0

				L	.J.	FOI	RT'S I	NFL P	OSTS	EASO	IN DEI	ENS	IVE S	TATI	STIC	S										
							T/	ACKLES	;			II	NTERC	EPTI	ONS		FL	JMBL	ES			ST			MIS	C
DATE	TEAM	GP	GS	TK	S	Α	TFL	YDS	SK	YDS	QBH	NO	YDS	LG	TD	PD	FF	FR	YDS	TK	S	Α	FF	FR	S	Α
2015	Steelers	1	0	0	0	0	0	0	0.0	0.0	0	0	0	0	0	0	0	0	0	0	0	0	0	0	0	0
2016	Steelers	2	0	0	0	0	0	0	0.0	0.0	0	0	0	0	0	0	0	0	0	0	0	0	0	0	0	0
2017	Steelers	1	0	1	1	0	0	0	0.0	0.0	0	0	0	0	0	1	0	0	0	0	0	0	0	0	0	0
2019	Ravens	1	1	2	2	0	0	0	0.0	0.0	0	0	0	0	0	1	0	0	0	0	0	0	0	0	0	0
2020	Ravens	2	1	6	5	1	2	2	0.0	0.0	1	0	0	0	0	0	0	0	0	0	0	0	0	0	0	0
NFL TO	TALS	7	2	9	8	1	2	2	0.0	0.0	1	0	0	0	0	2	0	0	0	0	0	0	0	0	0	0

SINGLE-GAME HIGHS: DEFENSIVE

Total Tackles 12 vs. Los Angeles Chargers, Dec 02, 2018

Sacks 1.0 at Buffalo Bills, Dec 08, 2019

...4 more at 1.0.

Passes Defensed2 vs. Philadelphia Eagles, Sep 09, 2012Forced Fumbles1 vs. Cleveland Browns, Sep 13, 2020Fumble Recoveries1 at Houston Texans, Sep 20, 2020

...2 more at 1.

Tackles For Loss

Interceptions
Interception Return Yards
Special Teams Tackles

2 vs. Dallas Cowboys, Dec 08, 2020

 \dots 1 more at 2.

1 vs. Philadelphia Eagles, Sep 09, 2012 10 vs. Philadelphia Eagles, Sep 09, 2012

VETERANS

2 at Buffalo Bills, Dec 08, 2019

...4 more at 2.

2020 GAME-BY-GAME REGULAR-SEASON STATISTICS (RAVENS)

						TA	CKLES	;			IN	ITERCI	PTI	ONS		FU	MBLI	ES			ST			MIS	C		
DATE	OPPONENT	P/S	TK	S	Α	SK	YDS	TFL	YDS	QBH	NO	YDS	LG	TD	PD	FF	FR	YDS	TK	S	Α	FF	FR	S	Α	W/L	SCORE
09/13	Browns	Р	6	6	0	0.0	0.0	0	0	0	0	0	0	0	0	1	1	2	0	0	0	0	0	0	0	W	38-6
09/20	at Texans	S	0	0	0	0.0	0.0	0	0	1	0	0	0	0	0	0	1	22	1	1	0	0	0	0	0	W	33-16
09/28	Chiefs	S	5	2	3	0.0	0.0	0	0	0	0	0	0	0	0	0	0	0	0	0	0	0	0	0	0	L	20-34
10/04	at Washington	S	5	5	0	0.0	0.0	0	0	0	0	0	0	0	0	0	0	0	1	0	1	0	0	0	0	W	31-17
10/11	Bengals	S	2	0	2	0.0	0.0	0	0	0	0	0	0	0	0	0	0	0	0	0	0	0	0	0	0	W	27-3
10/18	at Eagles	S	6	5	1	0.0	0.0	0	0	0	0	0	0	0	0	0	0	0	1	1	0	0	0	0	0	W	30-28
11/01	Steelers	S	1	1	0	0.0	0.0	0	0	0	0	0	0	0	0	0	0	0	0	0	0	0	0	0	0	L	24-28
11/08	at Colts										10	I INAC	TIVE	LIST	•											W	24-10
11/15	at Patriots										10	I INAC	TIVE	LIST	•											L	17-23
11/22	Titans	Р	1	0	1	0.0	0.0	0	0	0	0	0	0	0	1	0	0	0	1	1	0	0	0	0	0	L	24-30+
12/02	at Steelers	S	6	3	3	0.0	0.0	0	0	0	0	0	0	0	0	0	0	0	0	0	0	0	0	0	0	L	14-19
12/08	Cowboys	Р	5	3	2	0.0	0.0	2	4	0	0	0	0	0	1	0	0	0	1	0	1	0	0	0	0	W	34-17
12/14	at Browns	Р	4	0	4	0.0	0.0	0	0	0	0	0	0	0	0	0	0	0	0	0	0	0	0	0	0	W	47-42
12/20	Jaguars	Р	1	1	0	0.0	0.0	0	0	0	0	0	0	0	0	0	0	0	0	0	0	0	0	0	0	W	40-14
12/27	Giants	Р	2	1	1	0.0	0.0	0	0	0	0	0	0	0	0	0	0	0	1	0	1	0	0	0	0	W	27-13
01/03	at Bengals	S	2	1	1	0.0	0.0	0	0	0	0	0	0	0	0	0	0	0	1	1	0	0	0	0	0	W	38-3
2020 TO	TALS	14-8	46	28	18	0.0	0.0	2	4	1	0	0	0	0	2	1	2	24	7	4	3	0	0	0	0	11-5	

^{+ -} Overtime

						T	ACKLE	S			I	NTERC	EPT	IONS		FU	IMBL	ES			ST			MIS	C		
DATE	OPPONENT	P/S	TK	S	Α	SK	YDS	TFL	YDS	QBH	NO	YDS	LG	TD	PD	FF	FR	YDS	TK	S	Α	FF	FR	S	Α	W/L	SCORE
01/10	at Titans	S	1	1	0	0.0	0.0	1	2	0	0	0	0	0	0	0	0	0	0	0	0	0	0	0	0	W	20-13
01/16	at Bills	Р	5	4	1	0.0	0.0	1	0	1	0	0	0	0	0	0	0	0	0	0	0	0	0	0	0	L	3-17
2020 TC	TALS	2-1	6	5	1	0.0	0.0	2	2	1	0	0	0	0	0	0	0	0	0	0	0	0	0	0	0	1-1	

- Signed a Reserve/Future contract with Baltimore on 2/8/21
- Placed on Injured Reserve (DFR) on 1/12/21
- Placed on Injured Reserve on 12/21/20
- Acquired off waivers by Baltimore on 11/18/20
- Released by Denver on 11/17/20
- Signed by the Broncos on 9/1/19
- Waived by Cincinnati on 8/31/19
- Originally selected by the Cincinnati Bengals in the fifth round (151st overall) of the 2018 NFL Draft

— CAREER HIGHLIGHTS —

- Has appeared in 30 games (eight starts) in three NFL seasons with Baltimore (2020), Denver (2019-20) and Cincinnati (2018), recording 43 tackles (37 solo) and 4 PD
- Saw action in four games (one start) as a Raven in 2020, posting 8 tackles (7 solo), while adding 2 special teams tackles and 1 FF for the unit...Prior to joining the Ravens on 11/18, competed in seven games (one start) for Denver, recording 3 solo tackles and 1 special teams tackle
- Appeared in all 16 games (six starts) for the Broncos in 2019, totaling 32 tackles (27 solo), 3 PD and 3 ST stops
- Saw action in three games with Cincinnati as a rookie in 2018 after spending the first 12 weeks of the season on Injured Reserve

— PERSONAL —

- Graduated with a degree in business administration & management from Illinois State
- Donated school supplies in his hometown of Wichita, KS, to the Wichita Children's Home
- Has two brothers, Isiah and Shaquille

2020: (BALTIMORE RAVENS / DEN. BRONCOS – 11/2, 0/0)

- Saw action in four games (one start) as a Raven, posting 8 tackles (7 solo), while adding 2 special teams tackles and 1 FF for the unit...Prior to joining the Ravens on 11/18, competed in seven games (one start) for Denver, recording 3 solo tackles and 1 special teams tackle
- Made his Ravens debut, seeing 17 defensive snaps and 11 special teams at Pit. (12/2)...Forced a ST fumble that set up the offense inside the red zone and led to a TD that put Baltimore ahead 7-6
- Was claimed off waivers by Baltimore from Denver on 11/18/20
- Competed in seven games (one start) for the Broncos in 2020 and recorded 3 solo tackles

2019: (DENVER BRONCOS – 16/6)

- Appeared in all 16 games (six starts) and collected 32 tackles (27 solo), 3 PD and 3 stops on special teams
- Recorded a career-high 9 tackles (8 solo) and 1 PD at Min. (11/17)
- Collected 7 tackles (5 solo) and 2 PD vs. Cle. (11/3)
- Totaled 3 tackles (2 solo) vs. KC (10/17)
- Recorded 2 solo tackles in his first career start vs. Ten. (10/13)

2018: (CINCINNATI BENGALS - 3/0)

- After originally being selected by the Bengals in the fifth round (151st overall) of the 2018 NFL Draft, appeared in three games after starting the season on Injured Reserve
- Made his NFL debut at LAC (12/19)

— COLLEGE —

- Appeared in 49 games (35 starts) at Illinois State, totaling 208 tackles (152 solo), 38 PD, 4 INTs and 3 sacks
- As a senior in 2017, started all 11 games for the Redbirds and was named a first-team All-American selection by the AFCA, STATS FCS, Phil Steele, and AP FCS All-America second-team selection after recording 57 tackles, a teamhigh 14 PD, 4.5 TFL, 2 sacks and 2 INTs
- Saw action in 12 games (11 starts) at CB for the Redbirds in 2016, earning an All-Missouri Valley first-team selection after collecting 59 tackles, 5.5 TFL, 2 INTs and led the conference with 15 PD
- In 2013, started all 13 games at CB, tallying 78 tackles (54 solo) and led the team with 10 PD
- As a redshirt freshman, played in 14 games and finished the season with 14 tackles (12 solo)
- Redshirted as a true freshman in 2013

— HIGH SCHOOL —

- Prepped at Wichita South (Wichita, KS) HS, where he was a three-year varsity starter...Missed most of his senior season due to injury
- As a junior, collected 40 tackles, 5 INTs and 15 PD
- Also competed in track & field, where he placed third in the state in the 100-meter dash and sixth in the 200-meter dash

33 DAVONTAE HARRIS

			DA	VON	TAE	HAI	RRIS'	NFL I	REGU	LAR S	GEASC	IN DE	FEN5	IVE :	STA	TIST	ICS									
							TA	CKLES				ı	NTERC	EPTI	ONS		FU	MBL	ES			ST			MIS	C
DATE	TEAM	GP	GS	TK	S	Α	TFL	YDS	SK	YDS	QBH	NO	YDS	LG	TD	PD	FF	FR	YDS	TK	S	Α	FF	FR	S	A
2017	Bengals	0	0	0	0	0	0	0	0.0	0.0	0	0	0	0	0	0	0	0	0	0	0	0	0	0	0	0
2018	Bengals	3	0	0	0	0	0	0	0.0	0.0	0	0	0	0	0	0	0	0	0	1	1	0	0	0	0	0
2019	Broncos	16	6	32	27	5	0	0	0.0	0.0	0	0	0	0	0	3	0	0	0	3	3	0	0	0	0	0
2020	Broncos	7	1	3	3	0	0	0	0.0	0.0	0	0	0	0	0	0	0	0	0	1	1	0	0	0	0	0
			'					Went f	rom C)enver	to Balt	imore				,										
2020	Ravens	4	1	8	7	1	0	0	0.0	0.0	0	0	0	0	0	1	0	0	0	2	2	0	1	0	0	0
2020	TOTAL	11	2	11	10	1	0	0	0.0	0.0	0	0	0	0	0	1	0	0	0	3	3	0	1	0	0	0
NFL TO	TALS	30	8	43	37	6	0	0	0.0	0.0	0	0	0	0	0	4	0	0	0	7	7	0	1	0	0	0

			ı	DAVL	INT	AE .	HARF	RIS' NI	FL PC	ISTSE	ASON	DEF	ENSI	/E S1	TATI	STIC	S									
							T/	ACKLES	3			I	NTERC	EPTI	ONS		FU	IMBL	ES			ST			MIS	С
DATE	TEAM	GP	GS	TK	S	Α	TFL	YDS	SK	YDS	QBH	NO	YDS	LG	TD	PD	FF	FR	YDS	TK	S	Α	FF	FR	S	Α
2020	Ravens	0	0	0	0	0	0	0	0.0	0.0	0	0	0	0	0	0	0	0	0	0	0	0	0	0	0	0
NFL TO	TALS	0	0	0	0	0	0	0	0.0	0.0	0	0	0	0	0	0	0	0	0	0	0	0	0	0	0	0

SINGLE-GAME HIGHS: DEFENSIVE

Total Tackles9 at Minnesota Vikings, Nov 17, 2019Special Teams Tackles2 at Kansas City Chiefs, Dec 15, 2019Passes Defensed2 vs. Cleveland Browns, Nov 03, 2019Special Teams Forced Fumbles1 at Pittsburgh Steelers, Dec 02, 2020

2020 GAME-BY-GAME REGULAR-SEASON STATISTICS (BRONCOS/RAVENS)

						TA	CKLE	S			IN	ITERC	EPTI	ONS		FU	MBL	ES			ST			MIS	C		
DATE	OPPONENT	P/S	TK	S	Α	SK	YDS	TFL	YDS	QBH	NO	YDS	LG	TD	PD	FF	FR	YDS	TK	S	Α	FF	FR	S	Α	W/L	SCORE
09/14	Titans	Р	0	0	0	0.0	0.0	0	0	0	0	0	0	0	0	0	0	0	0	0	0	0	0	0	0	L	14-16
09/20	at Steelers	Р	0	0	0	0.0	0.0	0	0	0	0	0	0	0	0	0	0	0	0	0	0	0	0	0	0	L	21-26
09/27	Buccaneers										0	N INA	CTIV	E LIS	Τ											L	10-28
10/01	at Jets											INA	CTIV	Έ												W	37-28
10/18	at Patriots	Р	0	0	0	0.0	0.0	0	0	0	0	0	0	0	0	0	0	0	0	0	0	0	0	0	0	W	18-12
10/25	Chiefs	Р	0	0	0	0.0	0.0	0	0	0	0	0	0	0	0	0	0	0	0	0	0	0	0	0	0	L	16-43
11/01	Chargers	Р	0	0	0	0.0	0.0	0	0	0	0	0	0	0	0	0	0	0	1	1	0	0	0	0	0	W	31-30
11/08	at Falcons	S	3	3	0	0.0	0.0	0	0	0	0	0	0	0	0	0	0	0	0	0	0	0	0	0	0	L	27-34
11/15	at Raiders	Р	0	0	0	0.0	0.0	0	0	0	0	0	0	0	0	0	0	0	0	0	0	0	0	0	0	L	12-37
										W		om Bro				15.											
11/22	Titans										RO	STER	EXEN	1PTIC	N											L	24-30+
12/02	at Steelers	Р	1	1	0	0.0	0.0	0	0	0	0	0	0	0	1	0	0	0	1	1	0	1	0	0	0	L	14-19
12/08	Cowboys	S	2	2	0	0.0	0.0	0	0	0	0	0	0	0	0	0	0	0	1	1	0	0	0	0	0	W	34-17
12/14	at Browns	Р	5	4	1	0.0	0.0	0	0	0	0	0	0	0	0	0	0	0	0	0	0	0	0	0	0	W	47-42
12/20	Jaguars	Р	0	0	0	0.0	0.0	0	0	0	0	0	0	0	0	0	0	0	0	0	0	0	0	0	0	W	40-14
12/27	Giants										IN	IJUREI	D RES	SERV	E											W	27-13
01/03	at Bengals										IN	IJUREI	D RES	SERV	E											W	38-3
2020 TO	TALS	11-2	11	10	1	0.0	0.0	0	0	0	0	0	0	0	1	0	0	0	3	3	0	1	0	0	0	8-8	

^{+ -} Overtime

						T.	ACKLE	S			I	NTERC	EPT	ONS		FL	JMBL	.ES			ST			MIS	C		
DATE	OPPONENT	P/S	TK	S	Α	SK	YDS	TFL	YDS	QBH	NO	YDS	LG	TD	PD	FF	FR	YDS	TK	S	Α	FF	FR	S	Α	W/L	SCORE
01/10	at Titans											INJURI	ED RE	SER	∕E											W	20-13
01/16	at Bills								INJ	URED	RESE	RVE - I	DESIG	SNAT	ED F	OR R	RETUI	RN								L	3-17
2020 TO	TALC		0	0	Λ	0.0	0.0	Λ	0	0	0	0	0	0	Λ	0	Λ.	Λ	0	^	Λ	0	0	Λ.	Λ	1 1	

 Malik Harrison was selected by the Ravens in the third round (98th overall) of the 2020 NFL Draft...Was the third of four Ravens' picks (DT Justin Madubuike, WR Devin Duvernay and G Tyre Phillips) selected in the round

— CAREER HIGHLIGHTS —

- Saw action in 16 games (six starts) during his rookie campaign in 2020, totaling 36 tackles (21 solo), 1 TFL and 1 PD on defense, while adding 7 special teams tackles...Helped Baltimore's defense rank No. 2 in both points allowed (18.9) and third-down efficiency (34.0%)
- Notched a career-high 6 tackles (3 solo) and game-high 5 ST tackles (3 solo) in the 24-10 win at Ind. (11/8/20)...
 Baltimore's defense pitched a second-half shutout to help secure the team's 10th-consecutive road victory
- Started in his NFL debut, registering 4 solo tackles and 1 PD in the season-opening win vs. Cle. (9/13/20)...Baltimore's defense limited Cleveland to 0-for-3 on fourth down and 3of-12 (25%) on third down

- PERSONAL -

- Grew up just 15 minutes from Ohio State University, in Walnut Ridge, OH
- Majored in human development and family science

2020: (BALTIMORE RAVENS – 16/7, 2/1)

- Saw action in 16 games (six starts) during his rookie campaign, totaling 36 tackles (21 solo), 1 TFL and 1 PD on defense, while adding 7 special teams tackles...Helped Baltimore's defense rank No. 2 in both points allowed (18.9) and third-down efficiency (34.0%)
- Started at LB and made his postseason debut in the 20-13 Wild Card Round win at Ten. (1/10/21)...Recorded 2 tackles on defense and assisted on 1 special teams stop...Baltimore limited Tennessee to 4-of-12 (33%) on third down and held Derrick Henry to 40 rushing yards on 18 carries (2.2 ypc)

- Notched a career-high 6 defensive tackles (3 solo) and game-high 5 ST tackles (3 solo) in the 24-10 win at Ind. (11/8)...Baltimore's defense pitched a second-half shutout to help secure the team's 10th-consecutive road victory
- Started in his NFL debut, registering 4 solo tackles and 1 PD in the season-opening win vs. Cle. (9/13)...Baltimore's defense limited Cleveland to 0-for-3 on fourth down and 3of-12 (25%) on third down

— COLLEGE —

- Totaled 205 tackles (136 solo), 29 TFL, 10 sacks, 1 INT, 3 FRs and 9 PD at Ohio State
- Played in 52 games (28 starts) over four seasons
- Helped Ohio State reach three-consecutive outright Big Ten championships (2017-19)
- Led the team in tackles as a senior (75) and junior (81)
- Collected 16.5 TFL in his senior campaign...Only Andy Katzenmoyer (23, 1996), Ryan Shazier (17, 2012 and 22.5, 2013) and Matt Wilhelm (19.5, 2002) had more TFL from the LB position in Buckeyes' single-season history
- Was named first-team All-Big Ten by coaches (2019), third-team All-American by the AP (2019), honorable mention All-Big Ten by coaches and media (2018) and OSU Scholar Athlete (2016)

— HIGH SCHOOL —

- Prepped at Walnut Ridge (Columbus, OH) HS, where he was a three-year starting QB and rotated between safety and LB on defense...Also saw action as a punter
- Boasted a superb senior year in which he passed for 1,161 yards and 8 TDs, also rushing for 897 yards and 15 scores...Added 40 tackles and 5 sacks on defense
- Also led Walnut Ridge to its first basketball state title since 1971 during the 2014-15 season...Won an impromptu team slam dunk contest
- Competed in the long jump, high jump and broke the school record as a member of the 4x200 meter relay team

			MΔ	I IK	HAR	RISI	7N'S	NFL I	RFGII	I AR S	FASN	N NF	FFNS	IVF !	STAI	IISTI	CS									
											_,															
							T.	ACKLES	;			ı	NTERC	EPT	IONS		Fl	JMBL	.es			ST			MIS	C
DATE	TEAM	GP	GS	TK	S	Α	TFI	L YDS	SK	YDS	QBH	NO	YDS	LG	TD	PD	FF	FR	YDS	TK	S	Α	FF	FR	S	A
2020	Ravens	16	7	36	21	15	1	1 1	0.0	0.0	0	0	0	0	0	1	0	0	0	8	5	3	0	0	0	0
NFL TO	TALS	16	7	36	21	15	1	1 1	0.0	0.0	0	0	0	0	0	1	0	0	0	8	5	3	0	0	0	0
				MALI	K H.	ARR	150k	V'S NF	L PO	STSE/	SON	DEFE	nsivi	e st	ATIS	TICS										
							T.	OVLEC					TEDAL	DTIC	NIC			MDLI	-0			CT			MIC	_
								CKLES					TERCE					MBLI				ST			MIS	L
DATE	TEAM	GP	GS	TK	S	Α.	TFL	YDS	SK	YDS	QBH	NO	YDS	LG	TD	PD	FF	FR	YDS	TK	S	Α	FF	FR	S	Α
2020	Ravens	2	1	2	0	2	0	0	0.0	0.0	0	0	0	0	0	0	0	0	0	2	0	2	0	0	0	(
NFL TO	TALS	2	1	2	0	2	0	0	0.0	0.0	0	0	0	0	0	0	0	0	0	2	0	2	0	0	0	0

40 MALIK HARRISON

SINGLE-GAME HIGHS: DEFENSIVE

Total Tackles Passes Defensed 7 vs. Tennessee Titans, Nov 22, 2020 1 vs. Cleveland Browns, Sep 13, 2020 Tackles For Loss
Special Teams Tackles


1 vs. Tennessee Titans, Nov 22, 2020 5 at Indianapolis Colts, Nov 08, 2020

2020 GAME-BY-GAME REGULAR-SEASON STATISTICS (RAVENS)

						TA	CKLES	5			II.	NTERC	EPTI	ONS		FU	MBL	ES			ST			MIS	C		
DATE	OPPONENT	P/S	TK	S	Α	SK	YDS	TFL	YDS	QBH	NO	YDS	LG	TD	PD	FF	FR	YDS	TK	S	Α	FF	FR	S	Α	W/L	SCORE
09/13	Browns	S	4	4	0	0.0	0.0	0	0	0	0	0	0	0	1	0	0	0	0	0	0	0	0	0	0	W	38-6
09/20	at Texans	S	1	1	0	0.0	0.0	0	0	0	0	0	0	0	0	0	0	0	0	0	0	0	0	0	0	W	33-16
09/28	Chiefs	Р	3	2	1	0.0	0.0	0	0	0	0	0	0	0	0	0	0	0	0	0	0	0	0	0	0	L	20-34
10/04	at Washington	Р	1	1	0	0.0	0.0	0	0	0	0	0	0	0	0	0	0	0	0	0	0	0	0	0	0	W	31-17
10/11	Bengals	Р	3	2	1	0.0	0.0	0	0	0	0	0	0	0	0	0	0	0	0	0	0	0	0	0	0	W	27-3
10/18	at Eagles	Р	0	0	0	0.0	0.0	0	0	0	0	0	0	0	0	0	0	0	1	0	1	0	0	0	0	W	30-28
11/01	Steelers	Р	3	1	2	0.0	0.0	0	0	0	0	0	0	0	0	0	0	0	0	0	0	0	0	0	0	L	24-28
11/08	at Colts	S	6	3	3	0.0	0.0	0	0	0	0	0	0	0	0	0	0	0	5	3	2	0	0	0	0	W	24-10
11/15	at Patriots	S	2	0	2	0.0	0.0	0	0	0	0	0	0	0	0	0	0	0	0	0	0	0	0	0	0	L	17-23
11/22	Titans	S	7	3	4	0.0	0.0	1	1	0	0	0	0	0	0	0	0	0	0	0	0	0	0	0	0	L	24-30+
12/02	at Steelers	Р	0	0	0	0.0	0.0	0	0	0	0	0	0	0	0	0	0	0	0	0	0	0	0	0	0	L	14-19
12/08	Cowboys	Р	2	1	1	0.0	0.0	0	0	0	0	0	0	0	0	0	0	0	0	0	0	0	0	0	0	W	34-17
12/14	at Browns	Р	0	0	0	0.0	0.0	0	0	0	0	0	0	0	0	0	0	0	0	0	0	0	0	0	0	W	47-42
12/20	Jaguars	S	1	1	0	0.0	0.0	0	0	0	0	0	0	0	0	0	0	0	0	0	0	0	0	0	0	W	40-14
12/27	Giants	S	2	2	0	0.0	0.0	0	0	0	0	0	0	0	0	0	0	0	1	1	0	0	0	0	0	W	27-13
01/03	at Bengals	Р	1	0	1	0.0	0.0	0	0	0	0	0	0	0	0	0	0	0	1	1	0	0	0	0	0	W	38-3
2020 TO	TALS	16-7	36	21	15	0.0	0.0	1	1	0	0	0	0	0	1	0	0	0	8	5	3	0	0	0	0	11-5	

^{+ -} Overtime

						T.	ACKLE	S			ll.	NTERC	EPT	ONS		FU	MBL	ES			ST			MIS	C		
DATE	OPPONENT	P/S	TK	S	Α	SK	YDS	TFL	YDS	QBH	NO	YDS	LG	TD	PD	FF	FR	YDS	TK	S	Α	FF	FR	S	A	W/L	SCORE
01/10	at Titans	S	2	0	2	0.0	0.0	0	0	0	0	0	0	0	0	0	0	0	1	0	1	0	0	0	0	W	20-13
01/16	at Bills	Р	0	0	0	0.0	0.0	0	0	0	0	0	0	0	0	0	0	0	1	0	1	0	0	0	0	L	3-17
2020 TO	TALS	2-1	2	0	2	0.0	0.0	0	0	0	0	0	0	0	0	0	0	0	2	0	2	0	0	0	0	1-1	



 Justice Hill was selected by the Baltimore Ravens in the fourth round (113th overall) of the 2019 NFL Draft...Was the first of three Ravens' picks (G Ben Powers & CB Iman Marshall) in the round

— CAREER HIGHLIGHTS —

- Appeared in 12 games in 2020, totaling a team-high 9 special teams tackles and producing 1 FF for a unit that allowed only 5.7 yards per punt return (fourth best in the NFL)...Also tallied 80 scrimmage yards on 12 carries and 5 catches, as Baltimore finished with the NFL's No. 1 ranked rushing attack (191.9 ypg), which produced the third-most yards (3,071) ever in a 16-game NFL season
- Rushed for 39 yards and 1 TD in the win vs. Pit. (12/29/19)
- Scored his first-career TD on an 18-yard run in the 31-15 win at Cle. (12/22/19), helping clinch the franchise's first-ever No. 1 playoff seed
- Recorded a career-high 46-yard KOR, also adding 7 rushing yards on 2 carries, in the 26-23 OT victory at Pit. (10/6/19)
- Posted 27 yards on 7 carries in his NFL debut in the 59-10, season-opening victory at Mia. (9/8/19)...Helped the Ravens set single-game franchise records in total net yards (643) and points (59)

- PERSONAL -

- Brother, Dax, is a junior DB at Michigan and was named the team's Defensive Rookie of the Year as a true freshman in 2019
- Is a barber who enjoys cutting hair for his friends
- Majored in finance at Oklahoma State

2020: (BALTIMORE RAVENS – 12/0, 2/0)

- Appeared in 12 games, totaling a team-high 9 special teams tackles and producing 1 FF for a unit that allowed only 5.7 yards per punt return (fourth best in the NFL)...Also tallied 80 scrimmage yards on 12 carries and 5 catches, as Baltimore finished with the NFL's No. 1 ranked rushing attack (191.9 ypg), which produced the third-most yards (3,071) ever in a 16-game NFL season
- Contributed primarily on special teams in the 20-13 Wild Card Playoff win at Ten. (1/10/21)
- Owns a team-high and career-high 9 ST tackles this season
- Totaled a season-high 35 rushing yards, while adding 2 catches for 5 yards at Pit. (12/2)

2019: (BALTIMORE RAVENS – 16/0, 1/0)

- In his rookie season, totaled 225 rushing yards and 2 TDs on 58 carries for the league's No. 1 scoring offense (33.2 ppg)...Helped the Ravens set a new NFL single-season record for rushing yards (3,296)
- Added 70 receiving yards on 8 catches, helping Baltimore become the first team in NFL history to average at least 200 rushing (206.0) and 200 net passing (201.6) yards per game in a season
- Helped the Ravens set new single-season franchise records for total TDs (64), points (531), rushing yards (3,296) and total net yards (6,521)
- Rushed for 39 yards and 1 TD in the win vs. Pit. (12/29)
- Scored his first-career TD on an 18-yard run in the 31-15 win at Cle. (12/22), helping clinch the franchise's first-ever No. 1 playoff seed
- Totaled 15 yards on 4 carries and helped set a new singleseason franchise record for rushing yards (2,830) in the 42-21 win vs. NYJ (12/12)
- Registered 31 rushing yards on 5 carries, helping Baltimore produce 497 total yards in the 23-17 victory vs. Cin. (10/13)
- Recorded a career-high 46-yard KOR, also adding 7 rushing vards on 2 carries, in the 26-23 OT victory at Pit. (10/6)
- Posted 47 yards on 2 KORs and was part of an offense that produced 452 yards at KC (9/22)
- Posted 27 yards on 7 carries in his NFL debut in the 59-10, season-opening victory at Mia. (9/8)...Helped the Ravens set single-game franchise records in offense (643) and points (59)

— COLLEGE —

- Registered 3,539 rushing yards and 30 TDs on 632 carries (5.6 avg.) in three seasons at Oklahoma State
- One of only seven players in Oklahoma State history with multiple 1,000-yard rushing seasons
- Awarded first-team All-Big 12 by coaches (2018), second-team All-Big 12 by media (2018), third-team All-America by Athlon (2018), CoSIDA Academic All-America second team (2018), Big 12 Football Scholar-Athlete of the Year (2018), first-team Academic All-Big 12 (2017-18), first-team All-Big 12 by coaches and media (2017), Doak Walker Award Semifinalist (2017), Thurman Thomas Award as OSU's most outstanding offensive player (2017), CoSIDA Academic All-America first team (2017), first-team Freshman All-America by FWAA (2016), first-team Freshman All-America by USA Today (2016), Big 12 Newcomer of the Year (2016), Big 12 Offensive Freshman of the Year (2016) and second-team All-Big 12 by coaches (2016)

43 JUSTICE HILL

- HIGH SCHOOL -

- Prepped at Booker T. Washington (Tulsa, OK) HS, where he was an All-State selection and the 6A-II Offensive Player of the Year as a senior (2015)...Tallied 198 carries for 1,948 yards and 32 TDs that season
- Also competed in track and field



— HILL'S COMMUNITY IMPACT —

- Supported children of service members at Fort Meade by participating in the Ravens' Salute to Service Military Kids Clinic (2019)
- Participated in the organization-wide day of service, Caw to Action a celebration of the NFL's Huddle for 100 initiative (2019)
- Participated in the Ravens' Signature Project with M&T Bank to renovate the facility and visit with children at the Webster Kendrick Boys & Girls Club in Baltimore (2019)
- Joined teammates to sign autographs and play games during the Ravens' A Purple Evening, the team's annual event dedicated to female fans (2018)

			JUSTICE	HILL'S NI	FL REGULAI	R SEASON I	RUSHING/F	RECEIVINI	S STATIST	ICS			
					RU	SHING				REC	EIVING		
DATE	TEAM	GP	GS	NO.	YDS.	AVG.	LG	TD	NO.	YDS.	AVG.	LG	TD
2019	Ravens	16	0	58	225	3.9	18t	2	8	70	8.8	14	0
2020	Ravens	12	0	12	60	5.0	19	0	5	20	4.0	8	0
NFL TO	TALS	28	0	70	285	4.1	19	2	13	90	6.9	14	0

			JUST	ICE HILL'S	NFL POSTS	SEASON RUS	SHING/RE	CEIVING !	STATISTICS	i			
					RUS	SHING				REC	EIVING		
DATE	TEAM	GP	GS	NO.	YDS.	AVG.	LG	TD	NO.	YDS.	AVG.	LG	TD
2019	Ravens	1	0	0	0	0.0	0	0	4	26	6.5	14	0
2020	Ravens	2	0	0	0	0.0	0	0	0	0	0.0	0	0
NEL TO	TALS	3	0	0	0	0.0	0	0	4	26	6.5	14	0

			JUSTICE	HILL'S NFL	REGULAR	SEASON I	RETURN ST	ATISTICS				
			KICKOFF	RETURNS					PUNT RETU	RNS		
DATE	TEAM	RET.	YDS.	AVG.	LG	TD	NO.	FC	YDS.	AVG.	LG	TD
2019	Ravens	12	227	18.9	46	0	0	0	0	0.0	0	0
2020	Ravens	0	0	0.0	0	0	0	0	0	0.0	0	0
NFL TO	TALS	12	227	18.9	46	0	0	0	0	0.0	0	0

JUSTICE HILL'S NFL POSTSEASON RETURN STATISTICS															
KICKOFF RETURNS								PUNT RETURNS							
DATE	TEAM	RET.	YDS.	AVG.	LG	TD	NO.	FC	YDS.	AVG.	LG	TD			
2019	Ravens	0	0	0.0	0	0	0	0	0	0.0	0	0			
2020	Ravens	0	0	0.0	0	0	0	0	0	0.0	0	0			
NFL TOTALS		0	0	0.0	0	0	0	0	0	0.0	0	0			

SINGLE-GAME HIGHS: RUSHING/RECEIVING

Rush Attempts
Rushing Yards
Longest Runs
Rushing TDs

10 vs. Pittsburgh Steelers, Dec 29, 2019
39 vs. Pittsburgh Steelers, Dec 29, 2019
19 at Pittsburgh Steelers, Dec 02, 2020
1 vs. Pittsburgh Steelers, Dec 29, 2019
...1 more at 1.

Receptions

Receptions

3 at Cleveland Browns, Dec 22, 2019

Receiving Yards
Longest Receptions

32 at Cleveland Browns, Dec 22, 2019
14 at Cleveland Browns, Dec 22, 2019

All-Purpose Yards Kickoff Returns

Kickoff Return Yards Longest Kickoff Return Most TDs

Rushing Average

60 vs. Arizona Cardinals, Sep 15, 2019 2 vs. New England Patriots, Nov 03, 2019

...4 more at 2.

47 at Kansas City Chiefs, Sep 22, 2019 46 at Pittsburgh Steelers, Oct 06, 2019 1 vs. Pittsburgh Steelers, Dec 29, 2019

...1 more at 1.

3.9 vs. Pittsburgh Steelers, Dec 29, 2019

...2 more at 3.9.

43 JUSTICE HILL

2020 GAME-BY-GAME REGULAR-SEASON STATISTICS (RAVENS)

RUSHING RECEIVING TD W/L DATE OPPONENT P/S AVG. LG AVG. YDS. TD LG **SCORE** 09/13 Browns ON INACTIVE LIST 38-6 09/20 at Texans ON INACTIVE LIST W 33-16 09/28 Chiefs ON INACTIVE LIST 20-34 L 10/04 at Washington Ρ 0 0 0.0 0 0 0.0 0 0 W 31-17 Bengals ON INACTIVE LIST W 10/11 27-3 10/18 at Eagles Р 0 0 0.0 0 0 0 0 0.0 0 0 W 30-28 11/01 Steelers Ρ 0 0 0.0 0 0 0 0.0 0 0 L 24-28 Ρ at Colts 0 W 24-10 11/08 0 0 0.0 0 0 0 0 0.0 0 11/15 at Patriots Ρ 0 0.0 0 0 3 3 0 17-23 0 1 3.0 L Ρ 11/22 Titans 0 0 0.0 0 0 0 0.0 0 0 L 24-30+ 12/02 at Steelers Ρ 9 35 3.9 19 0 2 5 2.5 6 0 L 14-19 Ρ 0 0.0 0 0 4 4 0 W 34-17 12/08 Cowboys 0 1 4.0 12/14 at Browns Ρ 4 4.0 4 0 0 0 0.0 0 0 W 47-42 P 0 40-14 0 0.0 0 0 W 12/20 Jaguars 0 1 8 8.0 8 12/27 Giants Ρ 0 0 0.0 0 0 0 0 0.0 0 0 W 27-13 01/03 at Bengals Р 2 21 10.5 16 0 0 0 0.0 0 0 W 38-3 12 5.0 19 5 20 4.0 0 11-5 **2020 TOTALS** 12-0 60 0 8

+ - Overtime

2020 GAME-BY-GAME POSTSEASON STATISTICS (RAVENS)

				RUSHING				RECEIVING						
DATE	OPPONENT	P/S	NO.	YDS.	AVG.	LG	TD	NO.	YDS.	AVG.	LG	TD	W/L	SCORE
01/10	at Titans	Р	0	0	0.0	0	0	0	0	0.0	0	0	W	20-13
01/16	at Bills	Р	0	0	0.0	0	0	0	0	0.0	0	0	L	3-17
2020 TOTALS		2-0	0	0	0.0	0	0	0	0	0.0	0	0	1-1	



175

- Signed a five-year contract extension (through 2026) with the Ravens on 10/1/20
- Selected by the Ravens in the first round (16th overall) of the 2017 NFL Draft...Declared for the NFL Draft following his redshirt sophomore season

- HONORS -

- Two-time Pro Bowler (2019-20)
- Associated Press first-team All-Pro (2019)
- Team MVP by Baltimore media (2018)

— CAREER HIGHLIGHTS —

- In 2020, led the NFL with a Ravens franchise record 8 FFs, tying for the second most by a DB in NFL single-season history...He became the first DB to register at least 8 FFs and a sack (2.5) in a single season (records kept since 2000)
- Earning his second-straight Pro Bowl selection in 2020, started all 15 games in which he played, posting 82 tackles (70 solo), 2.5 sacks, 4 TFL, 4 QBHs, 11 PD, 1 INT and a league-leading 8 FFs (also a Ravens' single-season record)...Helped Baltimore's defense rank No. 2 in both points allowed (18.9) and third-down efficiency (34.0%), also leading the NFL in FFs (25)
- Broke OLB Terrell Suggs' single-season franchise record of 7 FFs (2011) after a 2-FF performance at Cle. (12/14/20)
- In 2019, totaled 65 tackles, 3 INTs (-14 yards), a team-leading 14 PD, 3 FRs (2 were returned for TDs) and 2 FFs, helping the Ravens' defense rank No. 3 in points (17.6) and No. 4 in yards (300.6) allowed per game...Baltimore's 6 defensive TDs tied (TB) for No. 1 in the NFL
- Owns the longest FR in Ravens history, a 70-yard FR-TD recorded in the 37-20 victory vs. NE (11/3/19)
- Picked up a game-sealing WR DK Metcalf fumble and ran 18 yards to score his first-career TD (10/20/19 at Sea.)
- In 2018, produced 37 tackles, 2 INTs and led the Ravens with 15 PD, earning team MVP honors by Baltimore media
- Had a career-high 4 PD in the 20-12 win vs. TB (12/16/18)
- As a rookie in 2017, totaled 34 tackles, 2 INTs and finished second on the team with 11 PD for a unit that led the league in both takeaways (34) and INTs (22)
- Recorded his first-career INT (returned 15 yards) and tallied 3 tackles in a 23-0 win at GB (11/19)
- Earned his first-career start in the 30-17 win at Oak. (10/8)

— PERSONAL —

- Father, Bobby, was a first-team All-American RB at Alabama in 1986 and 1987, ranking third in Crimson Tide career rushing yards (3,420)...Bobby became a 1989 first-round draft pick of the Denver Broncos, where he played three seasons and earned 1990 Pro Bowl honors...Bobby also played for the Miami Dolphins in 1992
- Mother, Barbara, set Alabama-Birmingham's still-standing record in the outdoor 400 meters (53.30)
- Older brother, Maudrecus, played WR at Arkansas and UAB...Older sister, Breona, ran track at UAB...Younger sister, Brittley, is a standout hurdler at LSU
- During the 2019 offseason, earned his degree from Alabama, completing a pledge he made after declaring for the draft
- Spent much of the 2018, 2019 and 2021 offseasons serving as a volunteer track coach at Hoover (AL) HS

2020: (BALTIMORE RAVENS – 15/15, 2/2)

- Earning his second-straight Pro Bowl selection, started all 15 games in which he played, posting 82 tackles (70 solo), 2.5 sacks, 4 TFL, 4 QBHs, 11 PD, 1 INT and a league-leading 8 FFs (also a Ravens' single-season record)...Helped Baltimore's defense rank No. 2 in both points allowed (18.9) and third-down efficiency (34.0%), also leading the NFL in FFs (25)
- Registered 5 tackles (4 solo) and 1 PD in the 20-13 Wild Card Playoff win at Ten. (1/10/21)... Also helped limit the Titans to 4-of-12 (33%) on third down and 158 net passing yards
- Tallied a team-high 6 tackles (5 solo) and 3 PD, including a TD-saving breakup, in the 27-13 win vs. NYG (12/27)...Also helped limit the Giants to 1-of-10 (10%) on third down, matching the Ravens' eighth-best defensive third-down percentage in single-game franchise history
- Recorded 4 tackles (3 solo) and 2 FFs in the 47-42 win at Cle. (12/14)...Forcing his seventh and eighth fumbles of the season, Humphrey surpassed Terrell Suggs' 2011 campaign (7 FFs) for the most forced fumbles in Ravens single-season history...His 8 FFs tied an NFL record for the most FFs through a player's first 12 games played in a season (Charles Tillman in 2012 & Osi Umenyiora in 2010)
- Registered 7 tackles (6 solo), 2 PD and a career-high 2 FFs at Pit. (12/2)...Also helped stop Pittsburgh short of the end zone on 3-of-4 goal-to-go possessions
- Collected a team-high 8 solo tackles and added 1 sack and 1
 FF in the 30-28 win at Phi. (10/18)...It marked his thirdconsecutive game with a FF, and he produced a leagueleading 4 FFs through the first six weeks of the NFL
 season...Became the first DB since Walter Thurmond (2015)
 to register back-to-back performances with at least 1 sack
 and 1 FF

44 MARLON HUMPHREY

- Recorded 5 tackles (4 solo), 1 sack and 1 FF in the 27-3 win vs. Cin. (10/11)...Registered back-to-back games with a FF for the first time in his career and became the NFL's first defensive back to tally 3 FFs during the 2020 season...Baltimore had five different DBs record at least 1 sack, marking the first time in NFL history that this feat has been accomplished
- Collected a career-high 9 tackles (8 solo) and 1 FF and helped limit Washington to 4-of-13 (31%) on third down in the 31-17 win at Was. (10/14)...Humphrey helped force a turnover in each of the Ravens' first three victories (1 INT and 2 FFs)
- Produced 7 tackles (6 solo), a half-sack and 1 FF that resulted in a 22-yard FR-TD by ILB L.J. Fort in the 33-16 win at Hou. (9/20)...Also helped limit the Texans' offense to 5-of-14 (36%) on third down, en route to Baltimore's 14thconsecutive regular season victory
- Picked off QB Baker Mayfield on the game's opening drive, marking his eighth-career INT, in the season-opening win vs. Cle. (9.13)...Helped hold Pro Bowl WRs Jarvis Landry and Odell Beckham Jr. to a combined 8 receptions for 83 yards...Baltimore's defense limited Cleveland to 0-for-3 on fourth down and 3-of-12 (25%) on third down

2019: (BALTIMORE RAVENS - 16/15, 1/1)

- Produced 65 tackles, 3 INTs, a team-leading 14 PD, 3 FRs (2 of which were returned for TDs) and 2 FFs, helping Baltimore's defense rank No. 3 in points (17.6) and No. 4 in yards (300.6) allowed per game...The Ravens' 6 defensive TDs tied (TB) for No. 1 in the NFL
- Posted 4 tackles and 1 INT in the 31-15 win at Cle. (12/22), helping clinch the franchise's first-ever No. 1 playoff seed
- Blocked a 49ers' FG attempt and registered a game-high 7 tackles in the 20-17 win vs. SF (12/1)
- Posted 6 tackles and his second FR-TD in as many games in the 37-20 victory vs. NE (11/3)...His 70-yard FR came after ILB Patrick Onwuasor forced a WR Julian Edelman fumble and is the longest FR in Ravens history
- Posted 5 tackles, including 1 TFL, and 1 FR in the 30-16 win at Sea. (10/20)...Late in the fourth quarter, he picked up a game-sealing WR DK Metcalf fumble and ran 18 yards to score his first-career TD
- Registered 1 tackle, 1 QBH, 1 INT (-14 return yards) and 2 PD for a defense that limited the Bengals to 250 yards in the 23-17 victory vs. Cin. (10/13)
- Forced a WR JuJu Smith-Schuster fumble and recovered the ball, helping set up K Justin Tucker's game-winning, 46-yard FG in the 26-23 OT win at Pit. (10/6)...Had 3 tackles for a defense that allowed 269 total yards
- Posted 2 PD and 1 tackle, helping limit WR Odell Beckham Jr. to just 2 catches for 20 yards vs. Cle. (9/29)
- Registered 6 tackles, including 1 TFL, and 1 PD for a defense that limited the Cardinals to 2-of-11 (18%) on third down in the win vs. Ari. (9/15)
- Posted 2 PD, 1 INT and 1 TFL for a defense that allowed just 200 yards in the 59-10, season-opening win at Mia. (9/8)

2018: (BALTIMORE RAVENS – 14/8, 1/1)

- Produced 37 tackles (31 solo), 2 INTs and led the team with 15 PD for the league's No. 1 overall (292.9 ypg) and No. 2 scoring (17.9 ppg) defense...Was voted team MVP by local reporters who cover the Ravens
- Posted 1 solo tackle for a defense that limited the Chargers to just 243 total yards in the Wild Card vs. LAC (1/6/19)
- Registered a game-sealing INT, with 1:31 remaining in the fourth quarter, to secure the Ravens' 22-10 win at LAC (12/22)...Produced 3 tackles and 2 PD for a defense that limited the Chargers to a season-low 198 total yards
- Produced 1 INT and a career-high 4 PD including a gamesealing fourth-and-4 stop late in the fourth quarter — for a defense that held the Buccaneers to 156 passing yards, in the 20-12 win vs. TB (12/16)
- Recorded 2 PD in the 26-16 win at Atl. (12/2), helping limit the Falcons to just 97 passing yards, which are the fewest by an Atlanta offense since 1999 (105 at SF)
- Posted a game-clinching, fourth-down PD with 1:43 remaining to help seal the 24-21 win vs. Cin. (11/18)
- Recorded 4 tackles (3 solo), including 1 TFL, 1 PD and his first-career FF for a defense that registered 10 TFL, 8 PD and 5 sacks at Cle. (10/7)
- Recorded 4 solo tackles for a defense that allowed the Steelers just 47 second-half yards in the 26-14 win at Pit. (9/30)...Pittsburgh was also 2-of-12 (17%) on third down
- Started at CB and tied a career high with 7 tackles (5 solo) at Cin. (9/13)

2017: (BALTIMORE RAVENS - 16/5)

- Totaled 34 tackles (30 solo), 2 INTs and finished second on the team with 11 PD for a unit that led the league in both takeaways (34) and INTs (22)
- Started at CB and posted 5 solo tackles at Pit. (12/10)
- Saw extensive time when subbing for an injured CB Jimmy Smith (Achilles)...Recorded a team-leading 7 tackles and 1 INT (returned 18 yards) in a 44-20 win vs. Det. (12/3)
- Recorded his first-career INT (returned 15 yards) and tallied 3 tackles for a defense that forced 5 turnovers, registered 6 sacks and posted its third shutout of the season in a 23-0 win at GB (11/19)...It marked just the third time in franchise history the Ravens recorded 6 sacks and forced 5 turnovers
- Registered 4 tackles and 1 PD for a defense that posted a shutout and allowed a season-low 196 yards in a 40-0 win vs. Mia. (10/26)
- Earned his first-career start and posted 3 tackles for a defense that produced 3 sacks and held the Raiders to 245 total yards in the 30-17 victory at Oak. (10/8)
- Recorded 4 solo tackles and spent time matched up one-onone with standout Steelers WR Antonio Brown, helping limit him to 4 catches for 34 yards vs. Pit. (10/1)
- Saw action on special teams and competed from scrimmage for a defense that forced 5 turnovers (4 INTs and 1 FR) and posted the 11th shutout in franchise history, at Cin. (9/10)

44 MARLON HUMPHREY

— COLLEGE —

- Started all 29 games in which he played, posting 81 tackles, 5 INTs (1 returned for a TD), 13 PD and 3 FFs
- During his two years as a starter, Alabama registered a 28-2 record, making two appearances in the CFP National Championship...Crimson Tide won the 2015 national title
- In 2016, helped the Alabama defense lead the nation in scoring (13.0 ppg) and rushing (63.9 ypg), while ranking second in total defense (261.8 ypg)...Was also selected firstteam All-American by the FWAA
- In 2015, was named to the Freshman All-SEC Team, posting 45 tackles, 3 INTs and 8 PD

— HIGH SCHOOL—

- Prepped at Hoover (Birmingham, AL) HS, where he was a three-time Alabama Sports Writers Association's first-team 6A All-State honoree
- Tallied 13 INTs and 31 PD during his career, helping lead Hoover to State Championships in 2012 and 2013
- Named the 2013 Birmingham News Metro Boys Track Athlete of the Year...Posted a top time of 6.89 seconds in the indoor 60-meter dash, 7.80 in the 60-meter hurdles and a 48.11 best in the 400-meter hurdles



— HUMPHREY'S COMMUNITY IMPACT —

- Joined fellow teammate Pernell McPhee to provide Thanksgiving meals and turkeys for families at the YMCA at Weinberg (2020)
- Joined teammates to converse and play games (virtually) during the Ravens' A Purple Evening, the team's annual event dedicated to female fans (2020)
- Participated in live Q&A for the NFL's 2020 Draft-a-Thon virtual fundraiser (2020)
- Alongside teammates, participated in the St. John Baptist 5K Run, Walk and Roll/Walk for Bobbi Engram Foundation, hosted by tight ends coach Bobby Engram (2019)
- Alongside teammates, attended the inaugural Bradley and Nikki Bozeman Foundation Halloween Costume Party in support of the foundation's anti-bullying initiative (2019)
- Participated in the organization-wide day of service, Caw to Action a celebration of the NFL's Huddle for 100 initiative (2019)
- Hosted his Ball Speed and Agility Camp in his hometown of Hoover, AL (2019)
- Participated in Anthony Levine Sr.'s 10th Annual Home Run Derby & Softball Game with Ravens teammates (2019)
- Helped build HOPE kits with teammate Brandon Carr at the Under Armour Performance Center, which were sent to breast cancer patients at Johns Hopkins and MedStar Union Memorial Hospital (2018)
- Battled overseas military members in video game competitions in the Ravens' first Pros vs. GI Joes tournament (2018)
- Attended the Ravens annual Holiday Helpers event at Target to shop for gifts with Baltimore youth in need (2018-19)
- Teamed up with the Ravens and Verizon Wireless to "Pass it Forward" by surprising customers at Safeway with gift cards (2018)
- Helped distribute coats and cold-weather gear to residents at the annual Helping Up Mission coat distribution (2018)
- Attended Jimmy Seafood's "Shrimp & Gifts" event as a celebrity shopper (2018)
- Participated in the team's KaBoom! playground build in the Douglass Homes neighborhood alongside teammates. Rayens staff and volunteers (2018)
- Joined the 2017 rookie class at the Helping Up Mission men's shelter Baltimore City to visit and serve dinner to residents
- Participated in a police ride-along with law enforcement officials in West Baltimore to meet with local youth and discuss social justice topics (2017)
- Joined teammates to sign autographs and play games during the Ravens' A Purple Evening, the team's annual event dedicated to female fans (2017, 2019)
- Partnered with Jimmy's Famous Seafood for 9th Annual Toys for Tots Gala (2017)
- Supports current and former teammates' charitable endeavors including Anthony Levine Sr.'s Celebrity Bowling event (2017, 2019), Tony Jefferson's "Shop With A Jock" Shopping event, Matthew Judon's Karaoke and Lip Sync Party (2018) and Jameel McClain's 53 Families Thanksgiving event (2017-19)

44 MARLON HUMPHREY

			MAR	LON I	НИМЕ	HRE	Y'S I	NFL R	EGU	LAR S	EASO	N DE	FENS	IVE .	STA	TIST	ICS									
							TAC	KLES				II	NTERC	EPTI	ONS		FU	MBL	ES			ST			MIS	C
DATE	TEAM	GP	GS	TK	S	Α	TFL	YDS	SK	YDS	QBH	NO	YDS	LG	TD	PD	FF	FR	YDS	TK	S	Α	FF	FR	S	Α
2017	Ravens	16	5	34	30	4	1	5	0.0	0.0	0	2	33	18	0	11	0	0	0	0	0	0	0	0	0	0
2018	Ravens	14	8	37	31	6	3	6	0.0	0.0	0	2	0	0	0	15	1	0	0	0	0	0	0	0	0	0
2019	Ravens	16	15	65	53	12	4	7	0.0	0.0	1	3	14	14	0	14	2	3	91	0	0	0	0	0	0	0
2020	Ravens	15	15	82	70	12	4	44	2.5	14.5	4	1	8	8	0	11	8	0	0	0	0	0	0	0	0	0
NFL TO	TALS	61	43	218	184	34	12	62	2.5	14.5	5	8	55	18	0	51	11	3	91	0	0	0	0	0	0	0

			M	ARLI	IN I	HUM	1PHR	EY'S I	NFL F	POSTS	BEASO	N DE	FENS	IVE !	STAT	ISTI	CS									
							T/	CKLES	3			I	NTERC	EPTI	ONS		FU	IMBL	ES			ST			MIS	С
DATE	TEAM	GP	GS	TK	S	Α	TFL	YDS	SK	YDS	QBH	NO	YDS	LG	TD	PD	FF	FR	YDS	TK	S	Α	FF	FR	S	Α
2018	Ravens	1	1	1	1	0	0	0	0.0	0.0	0	0	0	0	0	0	0	0	0	0	0	0	0	0	0	0
2019	Ravens	1	1	2	2	0	0	0	0.0	0.0	0	0	0	0	0	0	0	0	0	0	0	0	0	0	0	0
2020	Ravens	2	2	7	5	2	0	0	0.0	0.0	0	0	0	0	0	1	0	0	0	0	0	0	0	0	0	0
NFL TO	TALS	4	4	10	8	2	0	0	0.0	0.0	0	0	0	0	0	1	0	0	0	0	0	0	0	0	0	0

SINGLE-GAME HIGHS: DEFENSIVE

Total Tackles 9 at Washington, Oct 04, 2020

Sacks 1.0 at Philadelphia Eagles, Oct 18, 2020

...1 more at 1.0.

Passes Defensed 4 vs. Tampa Bay Buccaneers, Dec 16, 2018

Forced Fumbles 2 at Cleveland Browns, Dec 14, 2020

...1 more at 2.

Fumble Recoveries 1 vs. New England Patriots, Nov 03, 2019

...2 more at 1.

Tackles For Loss 1 at Cleveland Browns, Dec 14, 2020

...11 more at 1.

Interceptions 1 vs. Cleveland Browns, Sep 13, 2020

...7 more at 1.

Interception Return Yards 18 vs. Detroit Lions, Dec 03, 2017

1 at Cleveland Browns, Dec 14, 2020

2020 GAME-BY-GAME REGULAR-SEASON STATISTICS (RAVENS)

Safeties

						T/	ACKLES	•			IN.	ITERC	EPTI	ONS		FU	MBL	ES			ST			MIS	SC.		
DATE	OPPONENT	P/S	TK	S	Α	SK	YDS	TFL	YDS	QBH	NO	YDS	LG	TD	PD	FF	FR	YDS	TK	S	Α	FF	FR	S	Α	W/L	SCORE
09/13	Browns	S	1	1	0	0.0	0.0	0	0	0	1	8	8	0	2	0	0	0	0	0	0	0	0	0	0	W	38-6
09/20	at Texans	S	7	6	1	0.5	0.5	0	0	1	0	0	0	0	0	1	0	0	0	0	0	0	0	0	0	W	33-16
09/28	Chiefs	S	6	3	3	0.0	0.0	0	0	1	0	0	0	0	2	0	0	0	0	0	0	0	0	0	0	L	20-34
10/04	at Washington	S	9	8	1	0.0	0.0	0	0	0	0	0	0	0	1	1	0	0	0	0	0	0	0	0	0	W	31-17
10/11	Bengals	S	5	4	1	1.0	8.0	1	8	1	0	0	0	0	0	1	0	0	0	0	0	0	0	0	0	W	27-3
10/18	at Eagles	S	8	8	0	1.0	6.0	1	6	1	0	0	0	0	0	1	0	0	0	0	0	0	0	0	0	W	30-28
11/01	Steelers	S	4	2	2	0.0	0.0	0	0	0	0	0	0	0	0	0	0	0	0	0	0	0	0	0	0	L	24-28
11/08	at Colts										RES	SERVE	/COV	/ID-1	9											W	24-10
11/15	at Patriots	S	5	5	0	0.0	0.0	0	0	0	0	0	0	0	0	0	0	0	0	0	0	0	0	0	0	L	17-23
11/22	Titans	S	8	8	0	0.0	0.0	1	5	0	0	0	0	0	0	0	0	0	0	0	0	0	0	0	0	L	24-30+
12/02	at Steelers	S	7	6	1	0.0	0.0	0	0	0	0	0	0	0	2	2	0	0	0	0	0	0	0	0	0	L	14-19
12/08	Cowboys	S	4	4	0	0.0	0.0	0	0	0	0	0	0	0	0	0	0	0	0	0	0	0	0	0	0	W	34-17
12/14	at Browns	S	4	3	1	0.0	0.0	1	25	0	0	0	0	0	1	2	0	0	0	0	0	0	0	0	0	W	47-42
12/20	Jaguars	S	7	6	1	0.0	0.0	0	0	0	0	0	0	0	0	0	0	0	0	0	0	0	0	0	0	W	40-14
12/27	Giants	S	6	5	1	0.0	0.0	0	0	0	0	0	0	0	3	0	0	0	0	0	0	0	0	0	0	W	27-13
01/03	at Bengals	S	1	1	0	0.0	0.0	0	0	0	0	0	0	0	0	0	0	0	0	0	0	0	0	0	0	W	38-3
2020 TO	TALS	15-15	82	70	12	2.5	14.5	4	44	4	1	8	8	0	11	8	0	0	0	0	0	0	0	0	0	11-5	

^{+ -} Overtime

						T	ACKLE	ES			I	NTERC	EPT	ONS		Fl	JMBL	.ES			ST			MIS	3C		
DATE	OPPONENT	P/S	TK	S	Α	SK	YDS	TFL	YDS	QBH	NO	YDS	LG	TD	PD	FF	FR	YDS	TK	S	Α	FF	FR	S	Α	W/L	SCORE
01/10	at Titans	S	5	4	1	0.0	0.0	0	0	0	0	0	0	0	1	0	0	0	0	0	0	0	0	0	0	W	20-13
01/16	at Bills	S	2	1	1	0.0	0.0	0	0	0	0	0	0	0	0	0	0	0	0	0	0	0	0	0	0	L	3-17
2020 TO	TALS	2-2	7	5	2	0.0	0.0	0	0	0	0	0	0	0	1	0	0	0	0	0	0	0	0	0	0	1-1	

- Signed a Reserve/Future contract with Baltimore on 1/18/21
- Was activated from the practice squad (COVID replacement elevation) on 12/2/20 at Pit., 12/20/20 vs. Jax. and (standard elevation) on 12/27/20 vs. NYG, 1/3/21 at Cin., 1/10/21 at Ten., 1/16/21 at Buf.
- Signed to the Ravens' practice squad on 9/6/20
- Waived by Baltimore on 9/5/20
- Signed with the Ravens as a undrafted rookie free agent on 4/30/20

— CAREER HIGHLIGHTS —

 Played in two regular season games and one postseason contest as a rookie...Has completed 3-of-5 passes for 15 yards, while adding 23 rushing yards on 10 carries...Also filled in for QB Lamar Jackson (concussion) in the fourth quarter of the AFC Divisional Playoff at Buf. (1/16/21), completing 7-of-13 passes for 60 yards, while adding 32 yards rushing on 3 attempts

- PERSONAL -

 Played against Ravens QB Lamar Jackson in high school...In a battle of unbeaten teams in 2014, the two star quarterbacks combined for 8 TDs...Huntley's Hallandale Chargers eventually secured the victory

2020: (BALTIMORE RAVENS – 2/0, 1/0)

- Saw action in two regular season games as a rookie in relief of QB Lamar Jackson...Completed 3-of-5 passes for 15 yards, while adding 23 rushing yards on 10 carries...Also filled in for QB Lamar Jackson (concussion) in the fourth guarter of the AFC Divisional Playoff
- Completed 7-of-13 passes for 60 yards, while adding 32 yards rushing on 3 attempts, in relief of QB Lamar Jackson (concussion) in the Divisional Playoff at Buf. (1/16/21)
- Saw his first NFL action in relief of starter Lamar Jackson in the 40-14 win vs. Jax. (12/20)...Completed 2-of-4 passes for 7 yards, while adding 18 rushing yards on 4 carries before kneeling in victory formation

— COLLEGE —

- A first-team All-Pac-12 honoree in 2019, Huntley played in 37 career games (33 starts) for Utah...Was 23-10 as a starter, ranking third all time in career wins by a Utah QB
- Completed 574-of-854 passes for 7,351 yards, 46 TDs and 20 INTs, adding 1,146 rushing yards and 16 TDs...Set the school record for career completion percentage (67.2), while his 20 career 200-yard passing games rank fourth all time in Utah history...Was a two-time honorable mention Pac-12 All-Academic honoree (2017-18)

- During his 2019 senior season, was a finalist for the Johnny Unitas Golden Arm Award and the Manning Award, in addition to being a semifinalist for the Walter Camp Player of the Year Award, the Davey O'Brien Award and the Lombardi Award...Was named Co-Pac-12 Offensive Player of the Year and earned first-team All-Conference honors...Started all 14 games, going 220-of-301 passing for 3,092 yards, 19 TDs and just 4 INTs...Added 290 rushing yards and 5 ground scores...Finished the season ranked second (Joe Burrow) in the FBS and first in the Pac-12 in completion percentage (73.1), fifth in the FBS and first in the Pac-12 in passing efficiency (177.6) and third in the FBS and first in the Pac-12 in yards per pass attempt (10.3)...Was a two-time Pac-12 Offensive Player of the Week honoree
- As a junior in 2018, started nine games (6-3 record) before missing the last five with an injury...Was 150-of-234 passing for 1,788 yards, 12 TDs and 6 INTs...At the time of his injury, was the team's second-leading rusher with 304 yards and 4 TDs...Named Pac-12 Player of the Week for his 341 yards passing (22-of-29) and 4 TDs, along with 33 rushing yards and 1 TD, against USC
- As a sophomore in 2017, started 10 games (and missed three due to injury), going 6-4 en route to completing 199-of-312 passes for 2,411 yards, 15 TDs and 10 INTs...Ranked second on the team in rushing TDs (6) and rushing yards (537)...Posted career highs in both passing yards (341) and passing TDs (4) vs. San Jose State...Tallied a career-high 93 rushing yards vs. UCLA, while also throwing 4 TDs
- Played in four games as a true freshman (2016), going 5-of-7 passing for 60 yards...Added 9 rushes for 15 yards and 1 TD
- Graduated with a degree in sociology

— HIGH SCHOOL —

- While at Hallandale (Hallandale Beach, FL) HS, was named the 2015 Florida Gatorade Football Player of the Year, also garnering two-time (2014-15) All-Broward County honors at QB...Went 34-10 as a starter in four years, passing for 9,053 yards and 106 TDs
- Was 237-of-387 passing for 3,636 yards, 42 TDs and just 10 INTs as a senior, leading Hallandale to a 10-3 record and 5A regional finals appearance for the first time in school history...Set a state record with 71 pass attempts against St. Thomas Aguinas, throwing for 468 yards in the game

2 TYLER HUNTLEY

			TYLER	HUNTL	EY'S NI	FL REGI	JLAR S	EASON	PAS:	SING/R	USHII	NG S1	ATIST	ICS					
								PASS	ING							RUS	SHING		
DATE	TEAM	GP	GS	ATT.	CMP.	PCT.	YDS	AVG.	TD	INT.	LG	SK	LST	RATE	NO.	YDS.	AVG.	LG	TD
2020	Ravens	2	0	5	3	60.0	15	3.0	0	0	8	0	0	64.6	10	23	2.3	19	0
TOTALS	1	2	0	5	3	60.0	15	3.0	0	0	8	0	0	64.6	10	23	2.3	19	0

			TYL	ER HUN	TLEY'S	NFL PO	ISTSE/	ASON P	ASSII	IG/RUS	HING	STAT	TISTIC	5					
								PASS	ING							RUS	SHING		
DATE	TEAM	GP	GS	ATT.	CMP.	PCT.	YDS	AVG.	TD	INT.	LG	SK	LST	RATE	NO.	YDS.	AVG.	LG	TD
2020	Ravens	1	0	13	6	46.2	60	4.6	0	0	29	1	8	59.8	3	32	10.7	19	0
TOTALS	3	1	0	13	6	46.2	60	4.6	0	0	29	1	8	59.8	3	32	10.7	19	0

2020 GAME-BY-GAME REGULAR-SEASON STATISTICS (RAVENS)

							PA	SSING							RUSHI	IG			
DATE	OPPONENT	P/S	ATT	CMP	YDS	PCT	Y/A	Y/C	TD	INT	LG	SK/YD	RATE	ATT	YDS	LG	TD	W/L	SCORE
09/13	Browns							I	PRACT	ICE SQ	UAD							W	38-6
09/20	at Texans							- 1	PRACT	ICE SQ	UAD							W	33-16
09/28	Chiefs							- 1	PRACT	ICE SQ	UAD							L	20-34
10/04	at Washington							I	PRACT	ICE SQ	UAD							W	31-17
10/11	Bengals							- 1	PRACT	ICE SQ	UAD							W	27-3
10/18	at Eagles							- 1	PRACT	ICE SQ	UAD							W	30-28
11/01	Steelers							- 1	PRACT	ICE SQ	UAD							L	24-28
11/08	at Colts							- 1	PRACT	ICE SQ	UAD							W	24-10
11/15	at Patriots							I	PRACT	ICE SQ	UAD							L	17-23
11/22	Titans							- 1	PRACT	ICE SQ	UAD							L	24-30+
12/02	at Steelers							DID N	OT PLA	Y (NO	N-INJL	JRY)						L	14-19
12/08	Cowboys								PRACT	ICE SQ	UAD							W	34-17
12/14	at Browns							I	PRACT	ICE SQ	UAD							W	47-42
12/20	Jaguars	Р	4	2	7	50.0	1.8	3.5	0	0	8	0/0	56.2	4	18	19	0	W	40-14
12/27	Giants							DID N	OT PLA	Y (NO	N-INJL	JRY)						W	27-13
01/03	at Bengals	Р	1	1	8	100.0	8.0	8.0	0	0	8	0/0	100.0	6	5	2	0	W	38-3
2020 TC	TALS	2-0	5	3	15	60.0	3.0	5.0	0	0	8	0/0	64.6	10	23	19	0	11-5	
+ - Overtin	ne																		

							P/	ASSING							RUSHIN	1G			
DATE	OPPONENT	P/S	ATT	CMP	YDS	PCT	Y/A	Y/C	TD	INT	LG	SK/YD	RATE	ATT	YDS	LG	TD	W/L	SCORE
01/10	at Titans							DID N	OT PL	AY (NO	N-INJL	JRY)						W	20-13
01/16	at Bills	Р	13	6	60	46.2	4.6	10.0	0	0	29	1/8	59.8	3	32	19	0	L	3-17
2020 TC	TALS	1-0	13	6	60	46.2	4.6	10.0	0	0	29	1/8	59.8	3	32	19	0	1-1	



 Lamar Jackson was selected by the Ravens in the first round (32nd overall) of the 2018 NFL Draft

— HONORS —

- Ranked the league's No. 1 player, as voted by his peers, on the NFL Network's Top 100 List (2020)
- Associated Press and PFWA NFL MVP (2019)
- PFWA Offensive Player of the Year (2019)
- Associated Press first-team All-Pro (2019)
- Pro Bowl and Pro Bowl Offensive MVP (2019)
- PFWA All-NFL Team (2019)
- FedEx Air Player of the Year (2019)
- Team MVP, as voted by local media (2019)
- NFL 101 Awards' AFC Offensive Player of the Year (2019)
- Maxwell FB Club's Bert Bell Pro Player of the Year (2019)
- AFC Offensive Player of the Month (November 2019)
- Seven-time AFC Offensive Player of the Week (Week 14, 2020; Week 1, 2020; Week 15, 2019; Week 12, 2019; Week 10, 2019; Week 9, 2019; Week 1, 2019)
- Three-time FedEx Air NFL Player of the Week (Week 12, 2019; Week 10, 2019; Week 1, 2019)
- FedEx Ground NFL Player of the Week (Week 6, 2019)
- NFL Offensive Rookie of the Month (December 2018)

— CAREER HIGHLIGHTS —

- Baltimore is 30-7 in the regular season with Jackson as its starter...Since his first NFL start (Week 11 of2018), his 30 wins rank No. 1 in in the NFL among QBs
- In 2020, became the fastest QB to produce 30 regular season wins in NFL history, doing so in just his 37th start
- Tied Dan Marino for the best record through a QB's first 30 starts (25-5) in NFL history in the 24-10 win at Ind. (11/8/20)
- Started in 15 games in 2020, completing 242-of-376 passes for 2,757 yards and 26 TDs, while adding a team-high 1,005 rushing yards to become the first QB in NFL history to record multiple 1,000-yard rushing seasons
- In 2020, Jackson led a Baltimore offense that produced the NFL's No. 1 rushing attack (191.9 ypg), which posted the third-most yards (3,071) ever in a 16-game NFL season...Baltimore also owned the seventh-best scoring offense (29.3 ppg) and fourth-best third-down offense (48.8%)

- Completed 17-of-24 passes for 179 yards, while adding a team-high 136 of Baltimore's postseason franchise-best 236 rushing yards in the 20-13 Wild Card Playoff win at Ten. (1/10/21)...His 136 rushing yards were the third most by a QB in NFL postseason history, and he joined QB Colin Kaepernick as the only QBs in NFL playoff history with multiple 100-yard rushing outputs
- The Ravens tallied a franchise-record 24 rushing TDs, including 7 by Jackson, in 2020
- In 2020, Jackson led Baltimore to five-straight victories to close out the regular season, guiding the team to its thirdconsecutive playoff berth
- Named the 2019 NFL MVP, earning all 50 first-place votes to make him only the second unanimous MVP in NFL history (Tom Brady, 2010)...Became the youngest QB to ever win MVP, at 22 years and 358 days old (on Dec. 31, 2019)
- In 2020, Jackson rushed for 1,005 yards, becoming the first QB in NFL history to produce multiple 1,000-rush yard seasons
- Is the first player in NFL history to reach 5,000 passing yards and 2,500 rushing yards in the first three years of a career
- Jackson is the fastest QB in league history (35 games) to reach 5,000 passing yards and 2,000 rushing yards
- Is the only QB in NFL history to produce at least 3,000 passing yards and 1,000 rushing yards in a season (2019)
- Jackson has eight-career performances with at least 100 rushing yards, marking the second most by a QB in NFL history (Michael Vick - 10)
- Jackson has 14-career games with 2-plus passing TDs & 50-plus rushing yards, joining Russell Wilson, Steve Young, Michael Vick, Randall Cunningham and Cam Newton as the only players with 10-plus such games since 1950...Jackson's 14 games of 2-plus passing TDs and 50-plus rushing yards are the most all time in a QB's first three seasons
- In 2019, Jackson (36/7) became the third QB in NFL history to produce at least 35 passing TDs & 7 rushing TDs in a season...Steve Young (35/7 in 1994) & Cam Newton (35/10 in 2015) also won MVP honors after accomplishing this feat
- In his 2019 NFL MVP campaign, led the Ravens to their firstever No. 1 playoff seed and second-consecutive AFC North Division title, while producing one of the greatest seasons ever by an NFL QB...Completed 265 of 401 passes for 3,127 yards and an NFL-high 36 TDs (also a franchise record)
- In 2019, tallied 1,206 rushing yards (sixth in the league), which are the most by a QB in NFL single-season history...Helped Baltimore set a new NFL single-season team record for rushing yards (3,296)

- Baltimore produced the NFL's No. 1 scoring offense (33.2 ppg) in 2019, also setting new single-season franchise records for total TDs (64), points (531), rushing yards (3,296) and total net yards (6,521)
- In 2019, the Ravens became the first team in NFL history to average at least 200 rushing (206.0) and 200 net passing (201.6) yards per game in a season
- Set a Ravens' single-season passing TDs record (36) and had his fifth 100-yard rushing game of the year, extending his NFL single-season record by a QB, at Cle. (12/22/19)
- In the Divisional Playoff vs. Ten. (1/11/20), became the first player in NFL history with at least 350 passing yards and 100 rushing yards in a game (includes regular season and playoffs)...His 365 passing yards and the Ravens' 530 yards of offense set new franchise playoff single-game records
- Set the NFL single-season rushing record for a QB and threw 5 TD passes in a game for the third time in 2019 in Week 15 vs. NYJ (12/12)...Became the sixth QB in NFL history to have at least three 5-TD passing games in a season
- Registered at least 60 rushing yards in nine-straight games (4-12) in 2019, ranking as the most consecutive 60+ rushing outputs by a QB in NFL single-season history.
- On 12/1/19 vs. SF, set the NFL single-season record for most 100-yard rushing games (4) by a QB (now has 5 such games)
- On 11/25/19 at LAR, became the youngest player in NFL history with multiple 5-passing TD games in a season...Became the first player ever to record 3,000-plus passing yards and 1,500-plus rushing yards in his first two seasons...Became the first player ever to throw 4 TDs and have at least 50 rushing yards in back-to-back games
- On 11/17/19 vs. Hou., Jackson surpassed Cam Newton (1,447 yards) for the most rushing yards by a QB through the first two seasons of a career in NFL history
- On 11/10/19 at Cin., became the second player (QB Ben Roethlisberger, 2007) in NFL history to produce a perfect passer rating (158.3) in multiple games in a single season...Also had a 158.3 rating on 9/8/19 at Mia.
- On 10/13/19 vs. Cin., became the first player ever with at least 200 passing yards and 150 rushing yards in a regular season game...His 152 rushing yards stand as the third most by a QB in NFL single-game regular season history.
- On 10/6/19 at Pit., tied Robert Griffin III as the fastest QB in NFL history to reach 1,000 career rushing yards (21 games)
- On 9/15/19 vs. Ari., became the only player in league history to throw for at least 250 yards and rush for at least 120 yards in a game, in the 23-17 win vs. Ari. (9/15)
- On 9/8/19 at Mia., registered career highs in passing yards (324) and TDs (5, since tied) to produce a perfect 158.3 QB rating (since tied)...Became the first QB in team history to post a perfect passer rating, also setting a franchise record in completion percentage (85.0%)...Led the charge in producing team records in total yards (643) and points (59)

- On 9/8/19 at Mia., became the seventh QB in NFL history to record at least 300 passing yards, 5 TDs and a perfect 158.3 passer rating...He is also the youngest NFL QB ever to register a perfect passer rating
- In 2018, helped lead the Ravens to the AFC North title, completing 99 of 170 passes for 1,201 yards and 6 TDs...Started the regular season's last seven games and led Baltimore to a 6-1 record
- As a rookie, produced 695 rushing yards and 5 TDs for the NFL's No. 2 rush attack (152.6 ypg)...His 695 rushing yards were the most among NFL QBs in 2018
- Became the youngest QB to start a playoff game in NFL history (21 years, 364 days), completing 14 of 29 attempts for a game-high 194 yards and 2 TDs in the WC playoff vs. LAC (1/6/19)
- Made his first-career start, replacing QB Joe Flacco (hip) in the 24-21 win vs. Cin. (11/18)...Completed 13 of 19 passes for 150 yards and 1 INT, adding 119 rushing yards on 26 carries...Marked the first time in NFL history that a team had a rookie QB and RB (Gus Edwards, 115) each surpass 100 rushing yards in a game...His 119 rushing yards were the second most by a rookie QB since the 1970 merger, with only Robert Griffin III having more (138 on 10/14/12)
- Completed his first-career TD pass to fellow rookie TE Hayden Hurst on a 26-yard completion at Car. (10/28)

- PERSONAL -

- Was awarded a key to the city of his hometown Pompano Beach, FL, in May 2017
- Played neighborhood football with Falcons WR Calvin Ridley while both were younger and competed in Pee Wee vs. Ravens' 2019 first-round pick WR Marquise Brown
- Created the popular Era 8 Apparel clothing line

2020: (BALTIMORE RAVENS – 15/15, 2/2)

- Started in 15 games, completing 242-of-376 passes for 2,757 yards and 26 TDs, while adding a team-high 1,005 rushing yards to become the first QB in NFL history to record multiple 1,000-yard rushing seasons...Led a Baltimore offense that produced the NFL's No. 1 rushing attack (191.9 ypg), which posted the third-most yards (3,071) ever in a 16-game NFL season...Baltimore also owned the seventh-best scoring offense (29.3 ppg) and fourth-best third-down offense (48.8%)...The Ravens tallied a franchise-record 24 rushing TDs, including 7 by Jackson
- Became the fastest QB in NFL history to reach 30 wins (37 starts) and led Baltimore to five-straight victories to close out the regular season, guiding the team to its third-consecutive playoff berth
- Completed 14-of-24 passes for 162 yards, while adding 34 yards rushing on 9 attempts, in the Divisional Playoff at Buf. (1/16/21)...Left the game with a concussion at the end of the third guarter and did not return

- Completed 17-of-24 passes for 179 yards, while adding a team-high 136 of Baltimore's postseason franchise-best 236 rushing yards in the 20-13 Wild Card Playoff win at Ten. (1/10/21)...His 136 rushing yards were the third most by a QB in NFL postseason history, and he joined QB Colin Kaepernick as the only QBs in NFL playoff history with multiple 100-yard rushing outputs
- Completed 10-of-18 passes for 113 yards and 3 TDs, while adding 97 yards on 11 carries as part of the Ravens' 404-yard rushing output in the 38-3 win at Cin. (1/3/21)...The 404 rushing yards are the fourth most in an NFL game since 1950 and the second most since the 1970 merger...With his 97 rushing yards, Jackson eclipsed the 1,000-yard-rushing milestone for the second-straight season, becoming first NFL quarterback with multiple such seasons...Also became the fastest QB to 30 wins in NFL history, doing so in just his 37th start...Baltimore registered its fifth-consecutive victory to earn the franchise's third-straight playoff berth
- Completed 17-of-26 passes for 183 yards and 2 TDs (111.5 rating), while adding 80 rushing yards on 13 attempts in the 27-13 win vs. NYG (12/27)...Led Baltimore to its NFL-high (tied with Arizona and Minnesota) seventh game this season with over 150 passing yards and 150 rushing yards
- Completed 17-of-22 passes for 243 yards, 3 TDs and 1 INT (133.1 rating), while adding 35 rushing yards and 1 TD in the 40-14 win vs. Jax. (12/20)...It marked his second-career performance totaling 3 passing TDs and 1 rushing TD (11/10/19 at Cin.)...With 35 rushing yards, Jackson eclipsed 800 on the season, joining Michael Vick (2004 & 2006) as the only QBs in NFL history to notch at least 800 rushing yards in multiple seasons (Jackson became the first to do so in backto-back seasons)
- Earned his seventh-career AFC Offensive Player of the Week honor after completing 11-of-17 passes for 163 yards and 1 TD, while adding a team-high 124 yards and 2 TDs on the ground in the 47-42 win at Cle. (12/14)...Orchestrated two go-ahead scoring drives in the fourth quarter and marched the Ravens down the field completing 4-of-5 passes (1 spike) for 38 yards to set up a game-winning 55-yard FG by K Justin Tucker with :02 remaining...Also teamed with RB Gus Edwards to become the first duo in Ravens history to register 2+ rushing touchdowns in the same game
- Completed 12-of-17 passes for 107 yards and 2 TDs vs. Dal. (12/8), also rushing for 94 yards and 1 TD on 13 carries (7.2 avg)...Became the first player in NFL history to reach 5,000 passing yards and 2,500 rushing yards in the first three seasons of a career...Baltimore's rushing attack produced a season-high 294 yards (the fourth most in single-game franchise history)
- Completed 24-of-34 passes for 249 yards, 2 TDs and 1 INT (98.8 rating), adding 55 yards on 11 carries at NE (11/15)...Topped 500 rushing yards on the season, joining QB Cam Newton as the only QB (since the 1970 merger) to eclipse 500-rushing yards in each of his first three NFL seasons

- Tied Dan Marino for the best record through a QB's first 30 starts (25-5) in NFL history in the 24-10 win at Ind. (11/8)...Completed 19-of-23 passes for 170 yards and led the Ravens' rushing attack with 58 yards and 1 TD...Staged a 10-of-10 second-half passing performance to help Baltimore score 17 unanswered and set an NFL record with its 31st-straight game scoring at least 20 points
- Completed 13-of-28 passes for 208 yards and 2 TDs, while adding 65 rushing yards, vs. Pit. (11/1)
- Completed 16-of-27 passes for 186 yards and 1 TD (92.5 passer rating) in the 30-28 win at Phi. (10/18)...Also added 9 carries for a team-high 108 yards and 1 TD (a 37-yard scamper)...Surpassed Vinnie Testaverde for the second-most TD passes in Rayens history (52)
- Completed 19-of-37 passes for 180 yards and 2 TDs in the 27-3 win vs. Cin. (10/11)
- Completed 14-of-21 passes for 193 yards and 2 TDs (107.8 rating) at Was. (10/14)...Added 53 rushing yards on 7 carries, including a career-long 50-yard TD run
- Completed 15-of-28 passes for 97 yards and 1 TD vs. KC (9/28)...Also led the team in rushing with 83 yards on 9 attempts (9.2 avg)...Baltimore rushed for 158 yards on 21 attempts, and Jackson surpassed Cam Newton (2,032) for the most rushing yards ever by a QB in his first three NFL seasons
- Completed 18-of-24 passes (75%) for 204 yards and 1 TD, producing a 113.9 passer rating in the 33-16 win at Hou. (9/20)...Added 54 rushing yards and became the fastest QB in NFL history to reach 2,000 rushing yards (33 games), surpassing Michael Vick (39 games)
- Earned AFC Offensive Player of the Week honors after completing 20-of-25 (80%) passes for 275 yards and 3 TDs and producing a 152.1 passer rating in the season-opening win vs. Cle. (9/13)...Became the first QB in NFL history to produce at least three games with 3-plus TD passes & a 150-plus passer rating (min. 10 attempts) during his first three seasons...Also added a team-high 45 rushing yards on 7 carries (6.4 avg.)

2019: (BALTIMORE RAVENS – 15/15, 1/1)

- Led the Ravens to their first-ever No. 1 playoff seed and second-straight AFC North Division title, while producing one of the greatest seasons ever by a QB and winning NFL MVP
- Completed 265 of 401 passes for 3,127 yards and an NFL-high 36 TDs (also a franchise record)...Added 1,206 rushing yards (sixth in the league), the most by a QB in NFL single-season history...Helped Baltimore set a new NFL single-season team record for rushing yards (3,296)
- Baltimore posted the NFL's No. 1 scoring offense (33.2 ppg), also setting new single-season franchise records for TDs (64), points (531), rushing yards (3,296) and total yards (6,521)
- The Ravens became the first team in NFL history to average at least 200 rushing (206.0) and 200 net passing (201.6) yards per game in a season

- Completed 31 of 59 attempts for 365 passing yards and 1 TD in the Divisional Playoff vs. Ten. (1/11/20)...Added 143 rushing yards, marking just the fifth 100-yard rushing game by a QB in NFL postseason history...His 143 yards on the day rank second behind Colin Kaepernick's 181 on 1/12/13 vs. GB...Became the first player in NFL history with at least 350 passing yards and 100 rushing yards in a game (includes regular season and playoffs)...His 365 passing yards set a new franchise playoff single-game record, besting Joe Flacco's 331 yards on 1/12/13 at Den....Led the Ravens to 530 yards of offense, setting a new franchise playoff singlegame record (previously 479 yards at Denver on 1/12/13)
- Completed 20 of 31 passes for 238 yards and 3 TDs and set a new Ravens' single-season passing TDs record (36) in the 31-15 win at Cle. (12/22)...Registered his fifth 100-yard rushing game (103 yards) of 2019, extending his NFL singleseason record by a QB
- Completed 15 of 23 passes for 212 yards, 5 TDs and 0 INTs (134.4 rating) in the 42-21 win vs. NYJ (12/12)...Added 86 rushing yards to his season total, marking the most by a QB in NFL single-season history (previous record of 1,039 was set by Michael Vick in 2006)...Jackson threw at least 5 TDs in three games in 2019, making him one of just six QBs in NFL history to post at least 5 TD passes in at least three games of a season...His 33 TD passes tied Vinny Testaverde (1996) for most in franchise single-season history
- Finished 16-of-25 passing for 145 yards and 3 TDs, helping the Ravens clinch their second-consecutive playoff berth in the 24-17 win at Buf. (12/8)...Added 40 yards on the ground to become just the second QB in NFL history (Michael Vick, 2006) to rush for at least 1,000 yards (1,017) in a season
- Completed 14 of 23 passes for 105 yards and 1 TD in the 20-17 win vs. SF (12/1), helping the Ravens set a new singleseason franchise record for total TDs...Added 101 rushing yards and 1 TD on 16 carries, setting the NFL single-season record for most 100-yard rushing games (4) by a QB...Became the sixth QB ever with at least 25 passing TDs and 7 rushing TDs in a season (first since Cam Newton in 2015)
- Completed 15 of 20 passes (75%) for 169 yards and a career-high-tying 5 TDs (139.4 rating) in the 45-6 win at LAR (11/25)...Became the youngest player in NFL history with multiple 5-passing TD games in a season...Added 95 rushing yards on 8 carries and became the first player in NFL history to record 3,000-plus passing yards and 1,500-plus rushing yards in his first two seasons...Also became the first player ever to throw 4 passing TDs and have at least 50 rushing yards in back-to-back gamesIn the 41-7 victory vs. Hou. (11/17), completed 17 of 24 passes for 222 yards, 4 TDs and 0 INTs (139.2 rating), becoming the only QB in Ravens single-season history with at least 4 TD passes in multiple games (5 in Week 1 at Mia.)...Added 79 rushing yards, setting an NFL record for most consecutive games (7) with at least 60-plus rushing yards by a QB

- Completed 15 of 17 passes for 223 yards, 3 TDs and 0 INTs for a perfect 158.3 rating in the 49-13 win at Cin. (11/10)...Added 65 rushing yards, including a dazzling 47-yard TD run, on 7 carries...Became the second player (QB Ben Roethlisberger, 2007) in NFL history to produce a perfect passer rating (158.3) in multiple games in a single season
- Rushed for 61 yards and a career-high-tying 2 TDs and completed 17 of 23 passes for 163 yards and 1 TD (107.7 QB rating) in the 37-20 victory vs. NE (11/3)...Set an NFL record for the most rushing yards by a quarterback (637) through his team's first eight games of a season
- Rushed for 116 yards, including a pivotal 8-yard TD on fourth-and-2, in the 30-16 win at Sea. (10/20)...Became the first QB in NFL history with 100-plus rushing yards and a rushing TD in consecutive games...Jackson posted his fourth-career 100-yard rushing game, his third in 2019, becoming the third QB (Michael Vick and Russell Wilson) with three games of 100-plus rushing yards in NFL single-season history
- Completed 21 of 33 passes for 236 yards and rushed for a career-high 152 yards, including 1 TD, on 19 carries in the 23-17 victory vs. Cin. (10/13)...Became the first player ever with at least 200 passing and 150 rushing yards in a regular season game...His 152 rushing yards stand as the third most by a QB in NFL single-game regular season history to reach 1,000 career rushing yards (21 games)
- Completed 19 of 28 passes for 161 yards and 1 TD, adding a team-high 70 rushing yards, in the 26-23 OT victory at Pit. (10/6)...Tied Robert Griffin III as the fastest QB in NFL history to reach 1,000 career rushing yards (21 games)
- Was 24-of-34 for 247 yards, 3 TDs and 2 INTs, also adding 66 rushing yards on 9 carries vs. Cle. (9/29)...His streak of not throwing an INT, which dated back to 11/25/18, ended at 248 attempts and is the longest in Ravens history
- Completed 22 of 43 passes for 267 yards, 0 TDs and 0 INTs, helping the Ravens post 452 yards of offense at KC (9/22)...Added 46 rushing yards, including a 9-yard TD
- Became the only player in league history to throw for at least 250 yards and rush for at least 120 yards in a game in the 23-17 win vs. Ari. (9/15)...Finished 24-of-37 for 272 yards, 2 TDs & 0 INTs (104.8 rating), adding 120 rushing yards
- Set career highs in passing yards (324) and TDs (5, since tied) to produce a perfect 158.3 rating in the 59-10, season-opening win at Mia. (9/8)...Became the first QB in team history to post a perfect QB rating, also setting a franchise record in completion percentage (85.0%)...The Ravens produced franchise records in total yards (643) and points (59)...Tied a franchise record for single-game TD passes (Joe Flacco, 10/12/14 at TB & Tony Banks, 9/10/00 vs. Jax.)...Became the seventh QB in NFL history to record at least 300 passing yards, 5 TDs and a perfect QB rating...He is also the youngest NFL QB ever to post a perfect passer rating

2018: (BALTIMORE RAVENS – 16/7, 1/1)

- Helped lead the Ravens to the AFC North Division title, completing 99 of 170 passes for 1,201 yards and 6 TDs...Started the regular season's last seven games, posting a 6-1 record...Produced a team-leading 147 rushing attempts for 695 yards and 5 TDs for the NFL's second-ranked rushing attack (152.6 ypg)...His 695 yards on the ground were the most among all NFL quarterbacks in 2018, while he also helped Baltimore produce the then-most total net yards (5,999) and then-second-most rushing yards (2,441) in franchise single-season history
- Was 14-of-29 for a game-high 194 yards and 2 TDs in the Wild Card playoff vs. LAC (1/6/19)...Added a team-leading 54 rushing yards on 9 carries...Became the youngest QB to start a playoff game in NFL history (21 years, 364 days)
- Earned NFL Offensive Rookie of the Month for December, rushing for 366 yards and 3 TDs, and completed 65-of-114 passes for 786 yards and 4 TDs
- Recorded 20 carries for 90 yards and 2 TDs in the 26-24 win vs. Cle. (12/30)...Completed 14-of-24 passes for 179 yards and 0 INTs...Became the third Ravens QB to rush for 2 TDs in a game (Joe Flacco, 2015 vs. Cle. & Stoney Case, 1999 vs. Cle.)...Baltimore posted 296 rushing yards, setting a season high and ranking third most in team history
- Connected on 12-of-22 passes for a then-career-high 204 yards and 1 TD, posting a 101.3 QB rating, in the 22-10 win at LAC (12/22)...Threw a 68-yard TD to TE Mark Andrews, marking Baltimore's longest offensive score of the season
- Completed 14-of-23 passes for 131 yards, 1 TD and 0 INTs vs. TB (12/16)...Produced 95 of the offense's 242 rushing yards, making the Ravens the first team since 1976 (Steelers) to register at least 190 rushing yards in five-consecutive games
- Completed 13-of-24 passes for 147 yards, 2 TDs and 0 INTs at KC (12/9)...Produced 67 of the offense's 194 rushing yards, making the Ravens the first team since 2003 (Denver) to register at least 190 rushing yards in four-straight games
- Recorded 75 rushing yards and a TD on 17 carries in the 26-16 win at Atl. (12/2)...Also completed 12-of-21 passes for 125 yards and 0 INTs...Baltimore produced 207 yards on the ground, marking the first time in Ravens history the team rushed for at least 200 yards in three-straight games
- Orchestrated a 13-play, 75-yard opening second-half scoring drive capped by his 5-yard rushing TD in the 34-17 win vs. Oak. (11/25)... Was 14-of-25 passing for 178 yards, 2 INTs and a TD – adding 71 rushing yards on 11 carries
- Made his first-career start, replacing Joe Flacco (hip) in the 24-21 win vs. Cin. (11/18)...Completed 13-of-19 passes for 150 yards and 1 INT, adding 119 rushing yards on 26 carries...Marked the first time in NFL history that a team had a *rookie* QB and RB (Gus Edwards, 115) each surpass 100 rushing yards in a game...His 119 rushing yards are the second most by a rookie QB since the 1970 merger, with only Robert Griffin III having more (138 on 10/14/12)

- Completed 4-of-5 passes for 46 yards and 1 TD at Car. (10/28)...Posted his first-career TD pass to fellow rookie TE Hayden Hurst on a 26-yard completion
- Scored his first-career TD on a 1-yard rush vs. NO (10/21)...Finished with 9 rushing yards on 3 attempts and completed 1 pass for 5 yards
- Saw action at QB and in multiple two-QB sets in his first NFL game in the 47-3 season-opening win vs. Buf. (9/9)

— COLLEGE —

- Playing in just 38 career games, Jackson broke or shares 42 school and seven ACC records, while becoming the only player in ACC history to be named both the Player and Offensive Player of the Year in consecutive seasons
- Appeared in 38 career games (33 starts) in three seasons, completing 619 of 1,086 pass attempts for 9,043 yards, 69 TDs and a 142.9 passer efficiency...Also rushed 655 times for 4,132 yards (6.3 avg.) and 50 TDs
- Was voted the ACC Player of the Year and ACC Offensive Player of the Year in consecutive seasons (2016-17), which was a first in the ACC's 65-year history
- Finished his career ranking sixth in the FBS for career rushing yards (4,132) by a quarterback
- Became the third player in FBS history to record 50 career rushing and 50 career passing TDs (Tim Tebow & Colin Kaepernick) and the only non-senior to reach that mark
- Is the only player in FBS history to rush for at least 1,500 yards and pass for at least 3,500 yards in a season (accomplished the feat in both 2016 & 2017)
- In 2016, became the youngest player ever (19 years, 337 days) to win the Heisman Trophy Award... Named a finalist for the award in 2017
- Combined for 51 TDs in 2016, tying him for third most by a Heisman winner (Tim Tebow)
- Owns Louisville record for total yards (13,175) and total yards per game (346.7 ypg - ACC record)
- Holds additional career school records in rushing yards (4,132), rushing TDs (50), 150-yard rushing games (13), 100-yard rushing games (23) and points responsible for (718)
- Set single-season ACC records for rushing yards (1,601 -2017) and rushing TDs (21 - 2016) by a QB
- Won multiple national awards, including the Maxwell Award (2016), Walter Camp Player of the Year (2016), Associated Press Player of the Year (2016), CBS Sports Player of the Year (2016), The Sporting News Player of the Year (2016), ACC Player of the Year (2016, 2017) and ACC Offensive Player of the Year (2016, 2017)
- Named to multiple First Team All-American teams, including Walter Camp (2016), AFCA (2016), FWAA (2016), Associated Press (2016), ESPN.com (2016), The Sporting News (2016) and All-ACC (2016-17)
- In 2017, named finalist for Walter Camp Player of the Year and the Manning Award... Earned semifinalist honors for the Maxwell Award and the Dayev O'Brien Award

 Selected to multiple second-team All-American honors lists in 2017, including Associated Press, Walter Camp All-American, FWAA and CBS

- HIGH SCHOOL -

- Prepped at Boynton Beach (FL) HS, where he was a 4-star prospect in the state of Florida, rated the nation's No. 8 dualthreat ΩB and the No. 31 overall player in Florida according to 247Sports.com
- Named Class 6A Florida first-team All-State, capping his standout career by winning Palm Beach County's top honor, Lou Groza High School Player of the Year
- Helped guide his team to a 9-2 record and an appearance in the Class 6A regional guarterfinals





— JACKSON'S COMMUNITY IMPACT —

- Participated in the Ravens' virtual celebration video for students from the Class of 2020
- Alongside teammates, participated in the St. John Baptist 5K Run, Walk and Roll/Walk for Bobbi Engram Foundation, hosted by tight ends coach Bobby Engram (2019)
- Alongside teammates, attended the inaugural Bradley and Nikki Bozeman Foundation Halloween Costume Party in support of the foundation's anti-bullying initiative (2019)
- Surprised local high school teams with a visit to the Ravens RISE High School Football Showdown game of the week (2019)
- Participated in the organization-wide day of service, Caw to Action a celebration of the NFL's Huddle for 100 initiative (2019)
- Held the second-annual "Fun Day with LJ" for youth in his hometown of Pompano Beach, FL (2019)
- Participated in Anthony Levine Sr.'s 10th Annual Home Run Derby & Softball Game with Ravens teammates (2019)
- Assisted with director of player engagement Jameel McClain's 53 Families Foundation Football & Fitness Clinic (2019)
- Participated in the Ravens' Hometown Huddle for a day of play at the UA House in downtown Baltimore to promote the Ravens' PLAY 60 message (2018)
- Spoke to teenagers at the Baltimore City Juvenile Correctional Facility about his life experiences (2018)
- Participated in the team's KaBoom! community playground build in the Douglass Homes neighborhood alongside teammates, Ravens staff and volunteers (2018)

			LAMAR	JACK!	SON'S N	IFL RE	GULAR !	SEASOI	V PAS	SSING/	RUSHI	NG S	TATIS	TICS					
								PASS	ING							RU	SHING		
DATE	TEAM	GP	GS	ATT.	CMP.	PCT.	YDS	AVG.	TD	INT.	LG	SK	LST	RATE	NO.	YDS.	AVG.	LG	TD
2018	Ravens	16	7	170	99	58.2	1,201	7.1	6	3	74	16	71	84.5	147	695	4.7	39	5
2019	Ravens	15	15	401	265	66.1	3,127	7.8	36	6	83t	23	106	113.3	176	1,206	6.9	47t	7
2020	Ravens	15	15	376	242	64.4	2,757	7.3	26	9	47	29	160	99.3	159	1,005	6.3	50t	7
TOTALS	}	46	37	947	606	64.0	7.085	7.5	68	18	83T	68	337	102.6	482	2.906	6.0	50T	19

			LAM	AR JAC	KSON'S	NFL P	OSTSE	ASON F	PASSI	NG/RU	SHIN	G STA	ATISTI	CS .					
		PASSING FAM GP GS ATT CMP PCT YDS AVG TD INT LG SK LST RATE															SHING		
DATE	TEAM	GP	GS	ATT.	CMP.	PCT.	YDS	AVG.	TD	INT.	LG	SK	LST	RATE	NO.	YDS.	AVG.	LG	TD
2018	Ravens	1	1	29	14	48.3	194	6.7	2	1	39	7	55	78.8	9	54	6.0	17	0
2019	Ravens	1	1	59	31	52.5	365	6.2	1	2	38	4	20	63.2	20	143	7.2	30	0
2020	Ravens	2	2	48	31	64.6	341	7.1	0	2	31	8	38	68.1	25	170	6.8	48t	1
TOTALS	3	4	4	136	76	55.9	900	6.6	3	5	39	19	113	68.3	54	367	6.8	48T	1

SINGLE-GAME HIGHS: QUARTERBACK

Pass Attempts 43 at Kansas City Chiefs, Sep 22, 2019 **Pass Completions** 24 at New England Patriots, Nov 15, 2020

...2 more at 24.

324 at Miami Dolphins, Sep 08, 2019 **Yards Passing TD Passes** 5 vs. New York Jets, Dec 12, 2019

...2 more at 5.

Long Passes 83t at Miami Dolphins, Sep 08, 2019 88.2 at Cincinnati Bengals, Nov 10, 2019 **Completion Percentage**

Passer Rating

Rush Attempts Rushing Yards Longest Runs Rushing TDs

158.3 at Cincinnati Bengals, Nov 10, 2019 ...1 more at 158.3.

26 vs. Cincinnati Bengals, Nov 18, 2018 152 vs. Cincinnati Bengals, Oct 13, 2019 50t at Washington, Oct 04, 2020 2 at Cleveland Browns, Dec 14, 2020

...2 more at 2.

Rushing Average 13.8 at Cleveland Browns, Dec 14, 2020

2020 GAME-BY-GAME REGULAR-SEASON STATISTICS (RAVENS)

							PA	SSING							RUSHIN	IG			
DATE	OPPONENT	P/S	ATT	CMP	YDS	PCT	Y/A	Y/C	TD	INT	LG	SK/YD	RATE	ATT	YDS	LG	TD	W/L	SCORE
09/13	Browns	S	25	20	275	80.0	11.0	13.8	3	0	47	2/14	152.1	7	45	16	0	W	38-6
09/20	at Texans	S	24	18	204	75.0	8.5	11.3	1	0	29	4/27	113.9	16	54	14	0	W	33-16
09/28	Chiefs	S	28	15	97	53.6	3.5	6.5	1	0	19	4/27	73.1	9	83	30	0	L	20-34
10/04	at Washington	S	21	14	193	66.7	9.2	13.8	2	1	33	1/2	107.8	7	53	50t	1	W	31-17
10/11	Bengals	S	37	19	180	51.4	4.9	9.5	2	1	30	1/9	71.9	2	3	7	0	W	27-3
10/18	at Eagles	S	27	16	186	59.3	6.9	11.6	1	0	32	3/13	92.5	9	108	37t	1	W	30-28
11/01	Steelers	S	28	13	208	46.4	7.4	16.0	2	2	39	4/16	65.8	16	65	14	0	L	24-28
11/08	at Colts	S	23	19	170	82.6	7.4	8.9	0	0	21	2/14	97.5	13	58	9t	1	W	24-10
11/15	at Patriots	S	34	24	249	70.6	7.3	10.4	2	1	31	2/7	98.8	11	55	11	0	L	17-23
11/22	Titans	S	29	17	186	58.6	6.4	10.9	1	1	31t	1/9	74.8	13	51	14	0	L	24-30+
12/02	at Steelers							R	ESER\	/E/CO	/ID-19							L	14-19
12/08	Cowboys	S	17	12	107	70.6	6.3	8.9	2	1	38t	0/0	101.8	13	94	37t	1	W	34-17
12/14	at Browns	S	17	11	163	64.7	9.6	14.8	1	0	44t	4/22	115.6	9	124	44	2	W	47-42
12/20	Jaguars	S	22	17	243	77.3	11.0	14.3	3	1	44	1/0	133.1	10	35	18	1	W	40-14
12/27	Giants	S	26	17	183	65.4	7.0	10.8	2	0	27	0/0	111.5	13	80	20	0	W	27-13
01/03	at Bengals	S	18	10	113	55.6	6.3	11.3	3	1	43t	0/0	91.0	11	97	20	0	W	38-3
2020 TO		15-15	376	242	2,757	64.4	7.3	11.4	26	9	47	29/160	99.3	159	1005	50T	7	11-5	
+ - Overtin	ne																		

							P	ASSING							RUSHII	NG			
DATE	OPPONENT	P/S	ATT	CMP	YDS	PCT	Y/A	Y/C	TD	INT	LG	SK/YD	RATE	ATT	YDS	LG	TD	W/L	SCORE
01/10	at Titans	S	24	17	179	70.8	7.5	10.5	0	1	28	5/14	74.8	16	136	48t	1	W	20-13
01/16	at Bills	S	24	14	162	58.3	6.8	11.6	0	1	31	3/24	61.5	9	34	15	0	L	3-17
2020 TC	TALS	2-2	48	31	341	64.6	7.1	11.0	0	2	31	8/38	68.1	25	170	48T	1	1-1	



- Signed a two-year contract with the Ravens on 6/10/21
- Released by the Broncos on 5/14/21
- Placed on Reserve/Non-Football Injury list on 5/7/21 (torn Achilles)
- Reinstated by the NFL after voluntarily opting out of the 2020 season (2/10/21) due to COVID-19 concerns
- Voluntarily opted out of the entire 2021 season due to COVID-19 concerns on 8/3/20
- Signed by the Denver Broncos as an unrestricted free agent on 3/13/19
- Originally selected by the Miami Dolphins in the first round (19th overall) of the 2014 NFL Draft

— HONORS —

PFWA All-Rookie Team (2014)

— CAREER HIGHLIGHTS —

- Entering 2021, has started all 65 games in which he's appeared in (56 at RT & seven at LT) during his seven-year career with the Miami Dolphins (2014-18) and Denver Broncos (2019), and he started the sole postseason contest he played in
- Has allowed only 14 sacks since the start of the 2015 campaign (49 starts at RT), according to STATSPASS LLC
- In 2019, started three games for Denver at RT while battling a knee injury throughout the season
- Saw action in 15 games (all starts) at RT for Miami in 2018 and secured an edge to an 0-line that produced the ninthmost rushing yards per play (4.69)
- Started all 16 games at RT in 2016 and helped clear running lanes for Dolphins Pro Bowl RB Jay Ajayi to finish with the NFL's fourth-most rushing yards (1,272) and tie for the seventh-most rushing yards per carry (4.9)
- Started all 16 games at tackle in 2014 (nine at RT & seven at LT), becoming a key cog on an offensive unit that produced the second-most rushing yards per play (4.69) and tied for the league's fourth-most first downs per game (22.6)

— PERSONAL —

- Married his longtime college girlfriend Rainey Gaffin in 2019...She was a member of the Tennessee Volunteers softball team from 2013 to 2016
- Is an avid photographer
- Favorite TV show is jeopardy
- First name is pronounced: JUH-wan

2020: (DENVER BRONCOS – 0/0)

 Voluntarily opted-out the entire 2020 season due to the COVID-19 pandemic

2019: (DENVER BRONCOS – 3/3)

- Started three games at RT while battling a knee injury all year...Was inactive in games 2-7, 9-12 and 14-16
- Started at RT in his Broncos debut before leaving with a knee injury at Oak. (9/9)

2018: (MIAMI DOLPHINS - 15/15)

- Started 15 games at RT, helping Miami finish with the NFL's ninth-most rushing yards per carry (4.69)
- Helped clear running lanes for a Dolphins' rushing attack that finished as one of just four NFL teams to average at least 4.0 yards per rush on more than half its attempts (50.1%)
- Was not penalized for any pre-snap infractions, according to STATSPASS LLC

2017: (MIAMI DOLPHINS – 8/8)

- Started all eight games at RT before being placed on Injured Reserve (groin)
- Allowed just two sacks in eight games played

2016: (MIAMI DOLPHINS – 16/16, 1/1)

- Started all 16 games at RT for the first time in his career, including his sole postseason appearance in the AFC Wild Card game at Pit. (1/8/17)
- Was a key cog to an O-line that helped clear running lanes for Pro Bowl RB Jay Ajayi, en route to producing the NFL's fourth-most rushing (1,272) and tying for No. 7 with 4.9 yards per carry

2015: (MIAMI DOLPHINS – 7/7)

- Appeared in seven games (seven starts) at RT before suffering a toe injury that sidelined for the final nine games of the season
- Allowed just 1.5 sacks in seven games of action

2014: (MIAMI DOLPHINS – 16/16)

- Became the eighth Dolphins rookie to start all 16 games (nine at RT & seven at LT)
- Helped secure the edge for an 0-line that produced the first 1,000-yard rusher/4,000-yard passer combo in franchise history after RB Lamar Miller rushed for 1,099 yards and QB Ryan Tannehill threw for 4,045 yards, the most passing yards by a Miami QB in 21 seasons

60 JA'WUAN JAMES

— COLLEGE —

- Started all 49 games at RT for Tennessee during his collegiate career (2010-13)...Set a school record for starts by an O-lineman (49)
- Earned honorable mention All-American honors and secondteam All-SEC recognition as a senior

 Chosen first-team All-SEC as a junior (2012) and second-team All-SEC as a sophomore (2011)

- HIGH SCHOOL -

 Prepped at North Gwinnett (Suwanne, GA) HS, where he was was named to the Atlanta Journal-Constitution's Top-50 list after leading his team to a 13-1 record as a senior...Was selected to play in the Under Armour All-America Game

				JA'WUAN JAMES' NFL REGULAR SEASON STATISTICS
DATE	TEAM	GP	GS	
2014	Dolphins	16	16	
2015	Dolphins	7	7	
2016	Dolphins	16	16	
2017	Dolphins	8	8	
2018	Dolphins	15	15	
2019	Broncos	3	3	
2020	Broncos	0	0	
NFL TO	ΓALS	65	65	

				JA'WUAN JAMES' NFL POSTSEASON STATISTICS
DATE	TEAM	GP	GS	
2016	Dolphins	1	1	
NFL TO	ΓALS	1	1	

THREE-HEADED MONSTER

The 2020 Ravens are the third team in NFL history (joining the 2019 Ravens & 2011 Panthers) to have three players (J.K. Dobbins, Gus Edwards and Lamar Jackson) each eclipse 700 rushing yards in a single season. They're are also the first team in NFL history to have a trio each notch at least 700 rushing yards and 6 rushing TDs.







TEAMS WITH THREE 700-YARD RUSHERS [NFL HISTORY]



Lamar Jackson...1,005 J.K. Dobbins.... 805 Gus Edwards 723



Lamar Jackson...1,206 Mark Ingram II...1,018 Gus Edwards711



DeAngelo Williams . .836 Jonathan Stewart . . .761 Cam Newton706

- Signed a two-year contract extension with the Ravens on 3/18/20
- Signed a contract extension with the Ravens on 7/9/15
- Re-signed with Baltimore on 2/1/11
- Re-signed with the Ravens on 5/20/10
- Originally drafted by the Ravens in the sixth round (203rd overall) of the 2006 NFL Draft

- HONORS -

- Pro Bowl (2015)
- Three-time Pro Bowl first alternate (2010, 2014, 2019)
- PFWA AII-AFC (2015)
- AFC Special Teams Player of the Week (Week 15, 2017; Week 12, 2017; Week 16, 2008)
- Ravens Roost Unsung Hero Award (2015)
- Ravens Roost Extra Effort Award (2008)

— CAREER HIGHLIGHTS —

- Owns franchise records with 1,097 punts for 49,719 yards and a 45.3 career gross average...His 39.7 career net average also ranks first in team history
- Owns the most regular season games played (239) in Ravens franchise history
- In 2020, punted 51 times for 2,268 yards for a 44.5 gross average and 42.5 net average...Also finished as the NFL's only punter to place at least 20 punts (22) inside in the 20yard line and have no more than 1 TB
- On fake punts/kicks, is 7-of-7 passing for 82 yards and a 115.5 career passer rating
- Since 2006, when he entered the league, Koch's 427 punts inside the 20 ranks second among active punters
- Led the league in 2017 with a franchise-record 40 punts inside the 20...Also added an NFL-best 16 inside the 10
- In 2015, earned his first-career Pro Bowl nod after posting the NFL's second-best net (42.9) and ninth-best gross (46.7) punting averages
- Led the NFL in net punting average (43.3) in 2014, a figure that ranks fourth in league history...Punted 60 times for 2,841 yards, finishing third in the NFL with a 47.4 gross average...Also placed 26 punts inside the 20
- Koch's 43.3 net punting average and 47.4 gross punting average in 2014 are both Ravens' single-season records
- Scored his first-career TD, scrambling for a 7-yard run on a fake FGA in the 55-20 victory vs. Oak. (11/11/12)
- Blasted a team-record 74-yard punt at Hou. (11/9/08)

— PERSONAL —

- He and his wife, Nikki, have four children: Ryan (23), Braxtyn (17), Kamdyn (15) and Gianna (7)
- Spends his down time working on projects around his house, with a knack for craftmanship
- Cites former Ravens special teams coordinator/associate head coach Jerry Rosburg as a father figure

2020: (BALTIMORE RAVENS – 15/0, 2/0)

- Punted 51 times for 2,268 yards for a 44.5 gross average and 42.5 net average...Finished as the NFL's only punter to place at least 20 punts (22) inside in the 20-yard line and have no more than 1 TB...Also moved into first place for the most regular season games played (239) in Ravens history
- Punted twice, totaling 101 yards for a 50.5 average (46.5 net avg) in the 20-13 Wild Card Playoff win at Ten. (1/10/21)
- Punted 3 times for 151 yards (50.3 avg), including a 58-yarder at NE (11/15)...Flipped the field, pinning the Patriots inside their own 20 each time
- Moved into first place for the most regular season games played in Ravens history in the 30-28 win at Phi. (10/18)
- Punted 3 times for 141 yards (47.0 avg), all of which pinned Washington inside its own 20-yard line, at Was. (10/4)...Added a 15-yard completion to WR Miles Boykin on a fake punt
- Punted 3 times for 125 yards (41.7 avg.), placing 2 boots inside the 20, in the season-opening win vs. Cle. (9/13)

2019: (BALTIMORE RAVENS – 16/0, 1/0)

- Punted 40 times for 1,855 yards for a 46.4 gross average (No. 5 in the AFC) and a 39.8 net average
- Placed 52.5% (21-of-40) of his punts inside the 20, the second-best rate in the NFL (Bryan Anger)
- Recorded 3 punts for 140 yards (46.7 avg.), placing all 3 inside the 20 vs. Pit. (12/29)
- Punted 7 times for 309 yards (44.1 avg.), placing 2 inside the 20 at Buf. (12/8)
- Placed all 3 of his punts inside the 20, totaling 131 yards (43.7 avg.) vs. Cle. (9/29)

2018: (BALTIMORE RAVENS – 16/0, 1/0)

- Punted 60 times for a career-high-tying 47.4 gross average (2014), which ranked fourth in the NFL and a 39.8 net average, including placing 27 punts inside the 20 in 2018
- Eclipsed the 1,000-career punt mark, booting the ball 3 times for 150 yards in the 22-10 win at LAC (12/22)...Appeared in his 207th-career game, tying Matt Stover for the third-most games played in Ravens' history

- Punted 3 times for 142 yards (47.3 avg.) and completed a 21yard pass to WR Chris Moore, earning a first down on a fake punt, in the 26-16 win at Atl. (12/2)...For his career, Koch is 5-of-5 passing for 69 yards and 4 first downs
- Punted 3 times for 153 yards (51.0 avg.), appearing in his 200th-career game at Car. (10/28)...Became one of four Ravens (Ray Lewis, Terrell Suggs and Matt Stover) to play in 200 games for the Ravens franchise
- Punted 4 times for 175 yards (43.8 avg.), placing 2 boots inside the 20, in the 21-0 win at Ten. (10/14)
- Placed a franchise-record 6 punts inside the 20 and recorded a 45.8 gross average at Cle. (10/7)
- Punted 5 times for 257 yards (51.4 average), placing 3 punts inside the 20, in the 47-3 win vs. Buf. (9/9)

2017: (BALTIMORE RAVENS - 16/0)

- Placed a league-leading and career-high 40 punts inside the 20, punting 84 times for a 44.8 gross average and a 40.3 net mark...Also added an NFL-best 16 punts inside the 10
- Earned a game ball after placing 4 of his 5 punts inside the 20, including 3 punts inside the 5-yard line, in the 27-10 win at Cle. (12/17)...Recorded his second AFC Special Teams Player of the Week award in 2017 for his performance
- Earned AFC Special Teams Player of the Week honors after placing 5 punts inside the 20 for the second-consecutive game and punting 6 times for 308 yards (51.3 avg.) in the 23-16 win vs. Hou. (11/27)...Also threw a 22-yard pass to WR Chris Moore to convert a first down on a fake punt, which led to a Baltimore TD
- Tied a then-career high, placing 5 of his 7 punts inside the 20 in the 23-0 win at GB (11/19)
- Punted 4 times for 180 yards (45.0 avg.) and completed a 16yard pass to convert on a fake punt at Ten. (11/5)
- Recorded a single-game record 55.0-yard gross average, finishing with 7 punts for 386 yards vs. Chi. (10/15)

2016: (BALTIMORE RAVENS – 16/0)

- Punted 80 times for 3,665 yards for a 45.8 gross average and a 39.9 net average, including placing 37 punts inside the 20, which tied (Bryan Anger) for third in the NFL
- Played in his 175th-consecutive game and placed all 3 of his punts inside the 20 at Pit. (12/25)
- Punted 6 times for 289 yards (48.2 avg.) and produced a 47.0 net avg., placing 3 kicks inside the 20 at NE (12/12)
- Posted 5 punts for 44.4 gross and 42.2 net averages, placing 4 boots inside the 20, in the 19-14 victory vs. Cin. (11/27)...Koch also helped run the clock down to 0:00 on the game's final play when he took a safety to secure the win
- Placed his 300th-career punt inside the 20, recording 4 punts for 184 yards (46.0 avg.), in the 28-7 win vs. Cle. (11/10)
- Punted 9 times for 380 yards (42.2 avg.) and posted a 41.7-yard net average, tying a career-high with 5 boots inside the 20, in the 21-14 victory vs. Pit. (11/6)

- Registered a season-high gross average (50.8) and net average (47.8), placing 3 kicks inside the 20 at NYJ (10/23)
- Posted a 45.6-yard net average and recorded 3 boots inside the 20 at NYG (10/16)
- Tallied 8 punts for 361 yards (47.6 gross avg.), placing 2 punts inside the 20, including a season-long punt of 68 yards that was downed at the 1-yard line vs. Was. (10/9)
- Totaled 7 punts for 342 yards, recording a season-high gross average of 48.9 and posted a touchdown-saving special teams tackle vs. Oak. (10/2)
- Recorded 2 kicks inside the 20, totaling 3 punts for 141 yards (47.0 avg.) in the 25-20, come-from-behind win vs. Cle. (9/18)

2015: (BALTIMORE RAVENS - 16/0)

- Earned his first-career Pro Bowl nod after posting the NFL's second-best net (42.9) and ninth-best gross (46.7) averages...Limited opponents to a franchise-record 5.0 punt return average (No. 2 in the NFL)
- Recorded 3 kicks inside the 20, including boots to the Bengals' 6- and 4-yard lines, at Cin. (1/3/16)
- Posted 5 punts for 53.4 gross and 46.4 net averages, crushing a 67-yard season-long punt to the Dolphins' 1-yard line at Mia. (12/6)
- Tallied 7 punts for 336 yards (48.0 avg.) and a 46.3 net average in the 16-13 victory vs. STL (11/22)
- Helped the Ravens win the field position battle with a 62-yard boot to the Chargers' 3-yard line and a 60-yarder that resulted in a -2-yard return in the 29-26 victory vs. SD (11/1)
- Booted a 62-yard punt, recording 53.0 gross and 51.7 net averages, at SF (10/18)...Added 2 punts inside the 20-yard line in his 150th-career game

2014: (BALTIMORE RAVENS- 16/0, 2/0)

- Led the NFL in net punting average (43.3), a figure that ranks as the fifth-best mark in league history...Punted 60 times for 2,841 yards, finishing third in the NFL with a 47.4 gross average...Also placed 26 punts inside the 20
- Played in both postseason contests, punting 5 times for 250 yards, averaging a postseason-career-high 50.0 yards per punt, including a long of 53
- Had 2 punts for 126 yards (63.0 avg.), including a 73-yarder (second longest of his career and in team history), placing both inside the 20 in the 34-27 win at NO (11/24)
- Punted 6 times for 255 yards (42.5 avg.), placing a careerhigh-tying 5 inside the 20 at Pit. (11/2)
- Played in his team-record 130th-straight game, passing OLB Jarret Johnson (129 from 2003-11) for the longest streak in Ravens history in the 26-6 win vs. Pit. (9/11)

2013: (BALTIMORE RAVENS – 16/0)

 Posted career highs in punts (90) and punting yards (4,138), while averaging 46.0 yards per punt (38.9 net)...Placed 27 punts inside the 20

- Punted 6 times for 328 yards to produce a then-Ravens' single-game record 54.7 average, including a season-high 69yard boot, vs. Min. (12/8)
- Punted 8 times for 355 yards (44.4 avg.), placing 3 inside the 20, in the 20-17 OT win vs. Cin. (11/10)...His fourth child (daughter, Gianna) was born at 2:04 a.m. that day
- Placed his 200th-career punt inside the 20 at Den. (9/5)

2012: (BALTIMORE RAVENS – 16/0, 4/0)

- Punted 83 times for 3,911 yards for a 47.1 gross average, including placing 28 inside the 20-yard line...Also tallied a 40.8 net average...Rushed twice for 17 yards and recorded a TD on a fake FG and fake punt
- Punted 22 times for 1,013 yards (46.0 avg.) placing 8 inside the 20 – with a long of 60 in four playoff games...Also recorded a ST tackle
- Booted 3 punts for 141 yards (47.0 avg.), with a long of 56, and posted a tackle in the 34-31 victory in Super Bowl XLVII vs. SF (2/3/13)...Also had a 61-yard free kick after taking a safety to run off the clock at the end of the game
- Punted 8 times for 386 yards (48.3 avg.), placing 6 inside the 20 (which ties an NFL postseason record), in the 38-35 double-OT win in the Divisional Playoff at Den. (1/12/13)
- Punted 7 times for 256 yards and carried the ball once (10 yards), picking up a first down on a fake punt, at Cin. (12/30)
- Scored his first-career TD, scrambling for a 7-yard run on a fake FGA in the 55-20 victory vs. Oak. (11/11)
- Played in his 100th-career game and punted 7 times for 322 yards (46.0 avg.), including 3 inside the 20 vs. Cle. (9/27)

2011: (BALTIMORE RAVENS – 16/0, 2/0)

- Punted 73 times for 3,393 yards, producing a 46.5 gross average...Recorded a long of 63 and placed 21 inside the 20yard-line
- Averaged 47.6 yards per punt (13 for 619 yards) in the postseason, with a long of 64 (second longest in Ravens postseason history), and placed 2 inside the 20
- Punted 9 times for a career-high 470 yards (52.2 avg.), placing 3 inside the 20, at Jax. (10/24)
- Punted 5 times for 236 yards (47.2 avg.) in the 35-7 victory vs.
 Pit. (9/11)...Also scored the first points of his career on a fake PAT, running for a 2-point conversion

2010: (BALTIMORE RAVENS – 16/0, 2/0)

- Was second in the NFL with a then-career-high and franchise-record-tying 39 punts inside the 20 (Kyle Richardson, 1999) while punting 81 times for 3,530 yards (43.6 avg.)...Ranked second in the AFC with a 39.2 net avg.
- Punted 5 times for 238 yards (47.6 avg.), including a thenpostseason career-long 59-yard boot, in the Divisional Playoff at Ind. (1/16/10)
- Blasted 7 punts for 318 yards (45.4 avg.) and placed a thencareer-high-tying 5 in the 20 in the OT win at Hou. (12/13)
- Punted 5 times (moving into first place for the most punts in franchise history) for 233 yards (46.6 avg.) at Car. (11/21)

- Did not punt, but completed a pass on a fake punt to CB Cary Williams (13 yards) to convert a fourth-and-10 in the 26-10 win vs. Mia. (11/7)
- Punted 5 times for 221 yards (44.2 avg.), placing 3 inside the 20 to become the Ravens' all-time leader with his 129th (Kyle Richardson - 128) in the 37-34 victory vs. Buf. (10/24)
- Booted 9 punts for 404 yards (44.9 avg.), placing a thencareer-high-tying 5 kicks inside the 20 at NE (10/17)

2009: (BALTIMORE RAVENS – 16/0, 2/0)

- Punted 73 times for 3,188 yards (43.7 avg.), placing 26 inside the 20...Posted a 37.9-yard net average
- Punted 7 times for 293 yards (41.9 avg.), placing 4 inside the 20. in the 16-0 win at Cle. (11/16)

2008: (BALTIMORE RAVENS – 16/0, 3/0)

- Finished ninth in the NFL with a 45.0 gross average and ranked fifth in the league with a 39.9 net average
- Led the AFC and was second in the NFL by placing a thencareer-high 34 punts inside the 20...Also led the NFL with 18 punts inside the 10...Blasted a career-high and team-record 74-yarder at Houston on 11/9
- Earned AFC Special Teams Player of the Week honors, punting 5 times (52.2 avg.), with a long of 61 and 2 inside the 20, at Dal. (12/20)...Carried the ball (first-career rush) for a 9yard first down on a fourth-and-6 fake FG
- Booted 4 punts for 200 yards (50.0-yard average), with a franchise-record and career-long 74-yarder at Hou. (11/9)

2007: (BALTIMORE RAVENS – 16/0)

- Punted 78 times for 3,397 yards (43.6 avg.) and placed 20 inside the 20...Added 1 special teams tackle
- Punted a career-high 10 times for 436 yards (43.6 avg.), with a long of 55 in game 8 at Pit. (11/5)

2006: (BALTIMORE RAVENS – 16/0, 1/0)

- Punted 86 times for 3,695 yards (43.0 avg.) and placed 30 inside the 20 (fourth most in the NFL)...Tied (Donnie Jones, Mia.) with the second-most punts downed inside the 10-yard line (12) and tied for the NFL's second-fewest TBs (3)
- Saw action in his first-career game when he kicked off 6 times and booted 6 punts for 282 yards (47.0 avg.), including a long of 56, at TB (9/10)

— COLLEGE —

- Walked on (earned a scholarship before the 2004 season) and played in 30 games at Nebraska, posting a 44.1 career gross average, a Big 12-record 84-yard career long and 56 kicks inside the 20...Redshirted as a freshman (2001)
- Ranked second nationally in gross (46.5 school record) and net (39.9) averages, earning first-team All-American (NationalChamps.net), first-team All-Big 12 (Kansas City Star) and honorable mention All-Big 12 honors (Associated Press and coaches)...Was a Ray Guy Award semifinalist
- · Earned a degree in business administration

- HIGH SCHOOL -

- Prepped at Seward (NE) HS, where he played LB, FB and TE, in addition to handling all kicking duties
- Also played soccer, basketball and baseball



— KOCH'S COMMUNITY IMPACT —

- Partnered with Subway to support the Fuel Up To Play 60 "Tackle Hunger" challenge (2020)
- Participated in Ravens' "Fuel Up To Play 60 Challenge" video call with local students (2020)
- Surprised local high school teams with a visit to the Ravens RISE High School Football Showdown game of the week (2019)
- Participated in the organization-wide day of service, Caw to Action a celebration of the NFL's Huddle for 100 initiative (2019)
- Participated in Anthony Levine Sr.'s 10th Annual Home Run Derby & Softball Game with Ravens teammates (2019)
- Honored 150 students/faculty in Baltimore to celebrate their involvement in the "Fuel Up To Play 60 Campaign" (2018)
- Joined teammates for Jameel McClain's "53 Families" Thanksgiving event to serve a meal to families in need (2017, 2019)
- Represented the Ravens as the team's Fuel Up to PLAY 60 ambassador, encouraging students to provide their bodies with adequate nutrients to support 60 minutes of physical activity...Attended the American Dairy Association North East's annual winter luncheon to relay the Fuel Up to PLAY 60 message (2016)
- Participated in the United Way of Central Maryland's Character Playbook launch at Maree Garnett Farring Elementary/ Middle School (2016)
- Teamed up with the Salvation Army to support several families during the holiday season (2015)
- Participated in the Ravens' annual Holiday Helpers event at Target to shop with Baltimore youth in need (2014-17)
- Promotes PLAY 60, the NFL's movement to get children active for at least 60 minutes a day...Participated in PLAY 60 Challenge kickoff assemblies at Runnymede Elementary School (2015) and Sandymount Elementary School (2011)...Led youth football drills in the PLAY 60 Zone at the White House's annual Easter Egg Roll (2010)
- Koch helped to launch "Punts for a Purpose" program with the Wounded Warrior Amputee Football Team (2013)
- Joined teammates to outfit homeless men in suit apparel at the Helping Up Mission for a joint event with Jos. A. Bank (2011), participated in the annual Thanksgiving Dinner Distribution at Helping Up Mission homeless shelter (2011), and distributed coats at the shelter's 13th annual coat distribution event (2016)
- Consistently supports current and former teammates' charitable endeavors, including Lardarius Webb's Charity Softball Game and Thanksgiving Distribution

				SAM KOCH	S NFL REG	ULAR SEAS	SON PUNTII	NG STATISTI	CS .				
DATE	TEAM	GP	NO.	YDS.	AVG.	OPP. RET.	YDS.	NET YDS.	AVG.	ТВ	IN20	LG	ВК
2006	Ravens	16	86	3,695	43.0	44	404	3,231	37.6	3	30	61	0
2007	Ravens	16	78	3,397	43.6	38	375	2,842	36.0	9	20	64	1
2008	Ravens	16	84	3,777	45.0	38	245	3,352	39.9	9	34	74	0
2009	Ravens	16	73	3,188	43.7	38	287	2,801	37.9	5	26	60	1
2010	Ravens	16	81	3,530	43.6	34	275	3,175	39.2	4	39	60	0
2011	Ravens	16	73	3,393	46.5	33	392	2,821	38.6	9	21	63	0
2012	Ravens	16	83	3,911	47.1	49	383	3,388	40.8	7	28	60	0
2013	Ravens	16	90	4,138	46.0	46	419	3,539	38.9	9	27	69	1
2014	Ravens	16	60	2,841	47.4	23	166	2,595	43.3	4	26	73	0
2015	Ravens	16	74	3,454	46.7	35	176	3,178	42.9	5	29	67	0
2016	Ravens	16	80	3,665	45.8	33	375	3,190	39.9	5	37	68	0
2017	Ravens	16	84	3,765	44.8	34	277	3,428	40.3	3	40	67	1
2018	Ravens	16	60	2,842	47.4	31	315	2,427	39.8	5	27	65	1
2019	Ravens	16	40	1,855	46.4	15	143	1,632	39.8	4	21	62	1
2020	Ravens	15	51	2,268	44.5	17	82	2,166	42.5	1	22	59	0
NFL TO	TALS	239	1,097	49,719	45.3	508	4,314	43,765	39.7	82	427	74	6

				SAM KI	OCH'S NFL	POSTSEASI	ON PUNTIN	G STATISTIL	CS						
DATE	TEAM	GP	NO.	YDS.	AVG.	OPP. RET.	YDS.	NET YDS.	AVG.	ТВ	IN20	LG	ВК		
2006	ITE TEAM GP NO. YDS. AVG. RET. YDS. YDS. AVG. TB IN20 LG BW 06 Ravens 1 5 190 38.0 3 33 137 27.4 1 1 47 0 08 Ravens 3 20 845 42.3 10 44 761 38.1 2 7 52 0														
2008	06 Ravens 1 5 190 38.0 3 33 137 27.4 1 1 47 0 08 Ravens 3 20 845 42.3 10 44 761 38.1 2 7 52 0														
2009	Ravens	2	9	374	41.6	5	57	317	35.2	0	3	59	0		
2010	Ravens	2	6	277	46.2	3	22	235	39.2	1	4	61	0		
2011	Ravens	2	13	619	47.6	9	11	568	43.7	2	2	64	0		
2012	Ravens	4	22	1,013	46.0	8	178	755	34.3	4	8	60	0		
2014	Ravens	2	5	250	50.0	3	45	205	34.2	0	0	53	1		
2018	Ravens	1	6	268	44.7	4	46	222	37.0	0	1	59	0		
2019	Ravens	1	1	44	44.0	0	0	44	44.0	0	0	44	0		
2020	Ravens	2	6	264	44.0	3	16	248	41.3	0	1	55	0		
NFL TO	ΓALS	20	93	4,144	44.6	48	452	3,492	37.1	10	27	64	1		

SINGLE-GAME HIGHS: PUNTER

Punts
Gross Punting Yards
Gross Punting Avg
Net Punting Yards
Net Punting Avg
Longest Punts
Inside the 20
Pass Attempts

10 at Pittsburgh Steelers, Nov 05, 2007 470 at Jacksonville Jaguars, Oct 24, 2011 59.0 at Miami Dolphins, Oct 19, 2008 413 at Jacksonville Jaguars, Oct 24, 2011 55.7 at Miami Dolphins, Oct 19, 2008 74 at Houston Texans, Nov 09, 2008 6 at Cleveland Browns, Oct 07, 2018 1 at Washington, Oct 04, 2020 ...6 more at 1. **Pass Completions**

Yards Passing Rush Attempts

Rushing Yards Longest Runs Rushing TDs Special Teams Tackles 1 at Washington, Oct 04, 2020

...6 more at 1.

22 vs. Houston Texans, Nov 27, 2017 1 at Pittsburgh Steelers, Dec 25, 2016

...6 more at 1.

10 at Cincinnati Bengals, Dec 30, 2012 10 at Cincinnati Bengals, Dec 30, 2012 1 vs. Oakland Raiders, Nov 11, 2012 1 vs. Arizona Cardinals, Sep 15, 2019 ...15 more at 1.

2020 GAME-BY-GAME REGULAR-SEASON STATISTICS (RAVENS)

DATE	OPPONENT		NO.	YDS.	AVG.	OPP. RET.	YDS.	NET Yds.	AVG	ТВ	IN20	LG	ВК	W/L	SCORE
09/13	Browns	P	NO.	125	41.7	KEI.	נעז. 1	124	41.3	0	2	49	DK	W	38-6
09/13	at Texans	P				1	10			0	1	53	0		33-16
		•	2	94	47.0	ı	10	84	42.0	U			U	W	
09/28	Chiefs	Р	3	147	49.0	1	7	140	46.7	0	1	50	0	L	20-34
10/04	at Washington	Р	3	141	47.0	1	-3	144	48.0	0	3	51	0	W	31-17
10/11	Bengals	Р	4	177	44.3	1	4	153	38.3	1	0	49	0	W	27-3
10/18	at Eagles	Р	7	325	46.4	3	20	305	43.6	0	3	59	0	W	30-28
11/01	Steelers	Р	3	119	39.7	1	5	114	38.0	0	2	44	0	L	24-28
11/08	at Colts	Р	6	268	44.7	4	21	247	41.2	0	1	50	0	W	24-10
11/15	at Patriots	Р	3	151	50.3	0	0	151	50.3	0	3	58	0	L	17-23
11/22	Titans	Р	3	126	42.0	0	0	126	42.0	0	1	46	0	L	24-30+
12/02	at Steelers	Р	7	321	45.9	2	6	315	45.0	0	3	58	0	L	14-19
12/08	Cowboys	Р	1	34	34.0	0	0	34	34.0	0	0	34	0	W	34-17
12/14	at Browns	Р	4	172	43.0	1	5	167	41.8	0	1	50	0	W	47-42
12/20	Jaguars	Р	0	0	0.0	0	0	0	0.0	0	0	0	0	W	40-14
12/27	Giants	Р	2	68	34.0	1	6	62	31.0	0	1	40	0	W	27-13
01/03	at Bengals						RESERVE/	COVID-19						W	38-3
2020 TC	TALS	15	51	2,268	44.5	17	82	2,166	42.5	1	22	59	0	11-5	

^{+ -} Overtime

									_	_					
DATE	OPPONENT		NO.	YDS.	AVG.	OPP. RET.	YDS.	NET Yds.	AVG	ТВ	IN20	LG	ВК	W/L	SCORE
01/10	at Titans	Р	2	101	50.5	2	8	93	46.5	0	0	53	0	W	20-13
01/16	at Bills	Р	4	163	40.8	1	8	155	38.8	0	1	55	0	L	3-17
2020 TO	TALS	2	6	264	44.0	3	16	248	41.3	0	1	55	0	1-1	

- Re-signed (one-year deal) with the Ravens on 4/9/21
- Re-signed (UFA) with Baltimore on 3/15/17
- Re-signed with the Ravens on 3/12/15
- Elevated to the Ravens' active roster on 11/17/12
- Signed to the Ravens' practice squad on 9/3/12
- Originally signed with the Packers as a RFA on 5/3/10

— CAREER HIGHLIGHTS —

- In 2020, saw action in 15 games primarily on special teams, where he produced 4 tackles and made 1 FR for a unit that allowed only 5.7 yards per punt return (fourth in the NFL) and 21.1 yards per kickoff return (10th)...Also added 3 solo tackles and 1 FR for a Baltimore defense ranked No. 2 in both points allowed (18.9) and third-down efficiency (34.0%)
- In 2019, recorded 6 special teams tackles (second on the team, tied)...Added 8 tackles from scrimmage, helping Baltimore's defense rank No. 3 in points (17.6) and No. 4 in yards (300.6) allowed per game
- For seven-consecutive seasons from 2012-18, Levine was a fixture on Baltimore's special teams unit which ranked in the NFL's Top 6 in the annual report by senior writer Rick Gosselin, seen around the league as a special teams measuring stick
- In 2018, posted 21 tackles (18 solo), 1 sack (-2 yards) and 1 INT from scrimmage for the league's No. 1 overall (292.9 ypg) and No. 2 scoring (17.9 ppg) defense
- In 2017, registered 9 special teams tackles, adding 20 tackles (18 solo) from scrimmage, 1 INT, 3 PD and a career-high 3 sacks (-21 yards) for a unit that led the league in both takeaways (34) and INTs (22)
- Tallied his first-career INT on the Texans' last offensive drive to clinch the 23-16 win vs. Hou. (11/2/17)
- Posted 6 special teams stops for one of the league's top punt return coverage units in 2015
- Started and led the team with a career-high 10 tackles (6 solo) vs. SD (11/30/14)
- Started his first-career game (at CB) and recorded his first-career tackle (finished with 4) and PD (had 2) for a defense that allowed just 45 total yards in the second half in the 21-7 victory vs. Ten. (11/9/14)
- Finished second on the team with a career-high 11 special teams tackles in 2013

— PERSONAL—

 Collects signed jerseys of NFL players and has them framed in his house...Among his collection are Peyton Manning, Steve Smith Sr., Ray Lewis, Ed Reed and Charles Woodson

- Started the Anthony Levine 4every1 Foundation, which is dedicated to helping at-risk youth and their families build better futures through mentorship, educational opportunities and life changing experiences...Also focuses on helping people with Lupus, which Levine Sr.'s younger sister, Alisio, was diagnosed with
- Favorite athlete is LeBron James...Most memorable moment as a sports fan is the Cavs' 2016 championship
- Dislikes fishing, but goes often because his son, Anthony Levine Jr. (9) enjoys it...Has another son, Alexander (5)
- Has earned the nickname "Co-Cap" from his teammates

2020: (BALTIMORE RAVENS – 15/1, 2/0)

- Saw action in 15 games primarily on special teams, where he produced 4 tackles and made 1 FR for a unit that allowed only 5.7 yards per punt return (fourth in the NFL) and 21.1 yards per kickoff return (10th)...Also added 3 solo tackles and 1 FR for a Baltimore defense ranked No. 2 in both points allowed (18.9) and third-down efficiency (34.0%)
- Made 1 special teams tackle in the 20-13 Wild Card Playoff win at Ten. (1/10/21)
- Registered 1 solo tackle on defense, while adding 3 tackles and 1 FR on special teams at Pit. (12/2)...His FR set up the offense inside the red zone and led to a TD that put Baltimore ahead 7-6
- Recovered a FF by ILB L.J. Fort on a fake punt in the seasonopening win vs. Cle (9/13)...K Justin Tucker connected on a 41-yard FGA on the ensuing possession, as Baltimore turned Cleveland's 3 turnovers into 17 points

2019: (BALTIMORE RAVENS – 16/0, 1/0)

- Recorded 6 special teams tackles (second on the team, tied) in 2019...Added 8 tackles from scrimmage, helping Baltimore's defense rank No. 3 in points (17.6) and No. 4 in yards (300.6) allowed per game
- Had 1 tackle in the 28-10 victory vs. Pit. (12/29)...Baltimore allowed a season-low 168 total yards
- Part of a unit that limited the Bengals to 250 yards in the 23-17 victory vs. Cin. (10/13)
- Part of a defense that allowed 269 yards in the OT victory at Pit. (10/6)
- Recorded 1 QBH for a defense that limited the Cardinals to 20 rushing yards and 2-of-11 (18%) on third down in the 23-17 victory vs. Ari. (9/15)
- Rushed for 60 yards to Miami's 10-yard line after a direct snap on a punt fake, resulting in a Ravens' first down that set up a 2-yard RB Mark Ingram TD in the 59-10, season-opening victory at Mia. (9/8)...Also registered 1 QBH for a defense that allowed just 200 yards of offense

2018: (BALTIMORE RAVENS - 16/1, 1/0)

- Recorded 7 special teams tackles (third on the team)...Added 21 tackles (18 solo), 1 sack (-2 yards) and 1 INT from scrimmage for the league's No. 1 overall (292.9 ypg) and No. 2 scoring (17.9 ppg) defense
- Recorded a sack (-2 yards) for a defense that posted franchise records in sacks (11) and passing yards allowed (51)

 also permitting the second-fewest total yards (106) in team history in the 21-0 shutout win at Ten. (10/14)
- Tied a career high with 3 PD, adding 3 tackles (2 solo) and 2 special teams stops, at Cle. (10/7)
- Registered a game-clinching INT in the fourth quarter and produced 5 tackles (4 solo) and a career-high 3 PD in the 26-14 win at Pit. (9/30)
- Recorded 4 solo tackles and 1 special teams tackle for a defense that registered 3 sacks and held the Broncos to 173 passing yards in the 27-14 win vs. Den. (9/23)
- Notched 1 special teams tackle and competed from scrimmage for a defense that held Buffalo to just 153 yards in the 47-3 season-opening win vs. Buf. (9/9)

2017: (BALTIMORE RAVENS - 16/0)

- Registered 9 special teams tackles, adding 20 tackles (18 solo) from scrimmage, 1 INT, 3 PD and a career-high 3 sacks (-21 yards) for a unit that led the league in both takeaways (34) and INTs (22)
- Posted his first-career FR, adding a season-high 4 tackles and 1 PD, for a defense that produced 4 takeaways in a 27-10 win at Cle. (12/17)
- Posted 2 tackles with 1 sack and 1 PD at Pit. (12/10)
- Registered his first-career INT on the Texans' last offensive drive to clinch the 23-16 win vs. Hou. (11/27)...Added 1 ST tackle and 1 tackle from scrimmage for a unit that produced 3 turnovers and permitted just 66 rushing yards in a 23-16 win vs. Hou. (11/27)
- Posted 2 tackles, including 1 sack (-8 yards), for a defense that posted a shutout and allowed a season-low 196 yards in a 40-0 win vs. Mia. (10/26)
- Registered his first-career sack, dropping QB E.J. Manuel for an 8-yard loss as part of a defense that produced 3 sacks and held the Raiders to 245 total yards in the 30-17 victory at Oak. (10/8)
- Recorded 2 tackles on ST and 1 from scrimmage for a defense that forced 5 turnovers (4 INTs and 1 FR) and posted the 11th shutout in franchise history in the 20-0, seasonopening victory at Cin. (9/10)

2016: (BALTIMORE RAVENS - 16/0)

 Recorded 4 ST tackles and 7 stops (4 solo) and 1 PD from scrimmage for a defense that that finished first in the league with 18 INTs (tied, SD and KC), allowed the NFL's fifthfewest rushing yards (89.4 ypg) and was the league's seventh-ranked unit (322.1 ypg)

- Baltimore was one of three teams (Den. & Sea.) to rank in the NFL's Top 10 in total defense in each of the previous three seasons (2014-16)
- Tallied a season-high 3 tackles from scrimmage for a defense that held the Giants to 38 rushing yards and didn't allow a rushing first down for just the fifth time in franchise history at NYG (10/16)
- Recorded 1 special teams tackle and 1 tackle from scrimmage for a unit that limited the Jaguars to 216 yards of total offense in the 19-17 win at Jax. (9/25)

2015: (BALTIMORE RAVENS - 16/0)

- Posted 6 special teams stops for one of the league's top punt return coverage units, which allowed just 5.0 yards per return (No. 2 in NFL)
- Helped block for S Will Hill III's game-winning TD return on DE Brent Urban's blocked FGA at Cle. (11/30)
- Played from scrimmage and on special teams vs. Cin. (9/27)...Rushed for 3 yards on a fake punt, successfully converting a first down

2014: (BALTIMORE RAVENS – 16/3, 2/0)

- Played both safety and CB, recording 23 tackles (16 solo) and 3 PD for a defense that allowed the NFL's sixth-fewest points per game (18.9)...Also netted 6 special teams stops
- Played in both postseason contests, recording 3 solo tackles for a defense that produced 7 sacks and allowed just 82 rushing yards in two playoff games
- Started and led the team with a career-high 10 tackles (6 solo) vs. SD (11/30)
- Started and posted 9 tackles, including a career-high 8 solo stops, adding 1 PD, at NO (11/24)
- Started his first-career game (at CB) and recorded his first-career tackles (4) and PD (2) vs. Ten. (11/9)

2013: (BALTIMORE RAVENS – 16/0)

- Played in all 16 games for the first time, finishing second on the team with a career-high 10 special teams tackles
- Led the team with a career-high 3 ST tackles in the 19-3 win vs. NYJ (11/24)

2012: (BALTIMORE RAVENS – 2/0, 0/0)

- Saw his first-career NFL action and had 1 special teams tackle...Placed on Injured Reserve (shoulder) on 11/26
- Saw action on special teams and posted his first-career ST tackle in the 16-13 OT victory at SD (11/25)
- Made his NFL debut in the 13-10 victory at Pit. (11/18)

2010-11: (GREEN BAY PACKERS – 0/0, 0/0)


 Spent the majority of the 2010 and 2011 seasons on the Packers' practice squad...Originally signed by Green Bay as a rookie free agent on 5/3/10

— COLLEGE—

- Competed in 40 games (24 starts) at Tennessee State, totaling 129 tackles (80 solo), 5 INTs, 7 PD and 1 FR
- Earned second-team All-Ohio Valley Conference honors after recording 48 tackles (32 solo), 3 TFL, 2 INTs and 1 PD as a senior in 2009
- Graduated with a degree in psychology

- HIGH SCHOOL -

- Prepped at RJ Reynolds (Winston-Salem, NC) HS, where he earned All-State (KR/PR) and All-Conference (WR) honors and was named to the North Carolina High School All-Star West Team (LB) as a senior
- Was also a member of Winston-Salem's championship track team, running the 100- and 200-meter dashes and 4x100- and 4x200-meter relays



BALTIMORE RAVENS DUR TEAM, DUR COMMANAUTY

— LEVINE SR.'S COMMUNITY IMPACT —

- Received citation from Maryland State Delegate C. Branch for his outstanding commitment to community service (2021)
- Attended ILB Patrick Queen's first-annual youth football camp in Livonia, LA (2021)
- Through the 4Every1 Foundation, Levine established the "Connectivity Divide Program," which provides children access to the internet for remote schooling for up to 9 months (2020)
- Hosted Holiday Toy Giveaway for Baltimore city youth (2020)
- Hosted hid Fourth Annual Thanksgiving Holiday Fest for students from Fort Washington Elementary/Middle School (2020)
- Participated in Ravens' "Register to Vote" Campaign PSA (2020)
- Held a bike giveaway for students in Baltimore at Dick's Sporting Goods during the holiday season (2019)
- Supported teammates T Ronnie Stanley and LB Patrick Onwuasor at their turkey giveaway at Frederick Elementary School in Baltimore City during Thanksgiving (2019)
- Joined teammate CB Brandon Carr in supporting breast cancer patients with custom fit wigs (2019)
- Alongside teammates, participated in the St. John Baptist 5K Run, Walk and Roll/Walk for Bobbi Engram Foundation, hosted by tight ends coach Bobby Engram (2019)
- Alongside teammates, attended the inaugural Bradley and Nikki Bozeman Foundation Halloween Costume Party in support of the foundation's anti-bullying initiative (2019)
- Participated in the organization-wide day of service, Caw to Action a celebration of the NFL's Huddle for 100 initiative (2019)
- Founded the 4Every1 Foundation to help youth and their families create a better future through mentorship, educational opportunities and life changing experiences
- Hosted his 10th annual Anthony Levine Sr. Home Run Derby & Softball Game (2019)
- Assisted with director of player engagement Jameel McClain's 53 Families Foundation Football & Fitness Clinic (2019)
- Attended the Young Money Financial Literacy Seminar with more than 800 high school students from Winston-Salem/Forsyth Country Schools (2019)

- Read to military children as part of the Military Child Education Coalition's Tell Me A Story event (2019)
- Played in former Raven Torrey Smith's Family Fund Charity Basketball Tournament with teammate Justin Tucker (2019)
- Hosted the Anthony Levine Sr. Football Camp in New Orleans, Louisiana (2018-19)
- Donated toys for the holiday season to students at the Webster Kendrick Boys & Girls Club (2018)
- Helped distribute shoes to students at Collington Square Elementary/Middle School with Samaritan's Feet (2018)
- Participated in the announcement of the HVAC donation from the Players' Social Justice Fund at Lakewood Elementary School in Baltimore, Maryland (2018)
- Spoke to teenagers at the Baltimore City Juvenile Correctional Facility about his life experiences (2018)
- Distributed 200 turkeys at Mt. Zion Baptist Church with former teammates Tony Jefferson and De'Lance Turner (2018)
- Teamed up with the Ravens and Verizon Wireless to "Pass it Forward" by visiting firemen at the White Marsh Volunteer Fire Station and surprising them with pizza (2018)
- Helped build HOPE kits with teammate Brandon Carr at the Under Armour Performance Center, which were sent to breast cancer patients at Johns Hopkins and MedStar Union Memorial Hospital (2018)
- Participated in the team's KaBoom! community playground build in the Douglass Homes neighborhood alongside teammates, Ravens staff and volunteers (2018)
- Adopted the Mervo High School football team as part of the launch for his "Beyond the Game" program (2017)
- Helped to stuff over 1,200 military care packages for USO service members and their families (2017)
- Distributed coats and cold-weather gear to residents at the annual Helping Up Mission coat distribution (2017, 2019)
- Joined teammates and Ravens staff members to renovate Mary Ann Winterling Elementary School in Baltimore (2017)
- Hosted a celebrity bowling fundraiser to benefit his 4Every1 Foundation (2017-19)
- Joined teammates to sign autographs and play games during the Ravens' A Purple Evening, the team's annual event dedicated to female fans (2017-19)
- Partnered with Jimmy's Famous Seafood for their 9th Annual Toys for Tots Gala (2017)
- Teamed up with the United Way of Central Maryland to host the Harvest of Plenty Thanksgiving Food Distribution (2016)
- Joined teammates in serving as celebrity shoppers at the Ravens' annual Holiday Helpers events at Target to shop for holiday gifts with Baltimore youth in need (2015, 2017, 2019)
- Annually involved in various events to promote PLAY 60, the NFL movement for an active generation...Events include a football clinic with over 100 athletes from Special Olympics Maryland, an assembly at Summit Park Elementary School (2017) a school visit to Robert Moton Elementary School (2016), the Hispanic Heritage Youth Football Clinic in downtown Baltimore (2015) and the Ravens TEAM Challenge Hometown Huddle at M&T Bank Stadium (2015)
- Helped distribute turkeys to families in need at the Webster Kendrick Boys & Girls Club during former player Lardarius Webb's fifth annual Turkey Drive (2014)
- Consistently supports current and former teammates' charitable initiatives including Patrick Onwuasor's Peanut's Impact
 Foundation Special Needs Camp (2019), Tony Jefferson's "Shop With A Jock" (2018), Matthew Judon's Lip Sync and Karaoke
 Party (2018), Terrance West's football camp for Baltimore youth, Steve Smith Sr.'s foundation fashion show, Lardarius Webb's
 annual Charity Softball Game (2015-17), Lawrence Guy's Family and Football Day and Jameel McClain's annual 53 Families
 Thanksgiving Dinner (2015-19)

			ANTI	10N	Y LE	VINE	SR.'	S NFL	. REL	GULAR	SEA!	SON I	DEFE	NSIV	E SI	TATI:	STIC	5								
							TAC	CKLES				II	NTERC	EPTI	ONS		FU	IMBL	ES			ST			MIS	C
DATE	TEAM	GP	GS	TK	S	Α	TFL	YDS	SK	YDS	QBH	NO	YDS	LG	TD	PD	FF	FR	YDS	TK	S	Α	FF	FR	S	Α
2012	Ravens	2	0	0	0	0	0	0	0.0	0.0	0	0	0	0	0	0	0	0	0	1	1	0	0	0	0	0
2013	Ravens	16	0	0	0	0	0	0	0.0	0.0	0	0	0	0	0	0	0	0	0	11	10	1	0	0	0	0
2014	Ravens	16	3	23	16	7	0	0	0.0	0.0	0	0	0	0	0	3	0	0	0	6	5	1	0	0	0	0
2015	Ravens	16	0	1	1	0	0	0	0.0	0.0	0	0	0	0	0	0	0	1	0	6	6	0	1	0	0	0
2016	Ravens	16	0	7	4	3	0	0	0.0	0.0	1	0	0	0	0	1	0	0	0	4	3	1	0	0	0	0
2017	Ravens	16	0	20	18	2	3	21	3.0	21.0	3	1	8	8	0	3	0	1	0	9	5	4	0	0	0	0
2018	Ravens	16	0	21	18	3	1	2	1.0	2.0	2	1	16	16	0	8	0	0	0	7	5	2	0	0	0	0
2019	Ravens	16	0	8	7	1	1	2	0.0	0.0	3	0	0	0	0	0	0	0	0	6	5	1	0	0	0	0
2020	Ravens	15	1	3	3	0	0	0	0.0	0.0	0	0	0	0	0	0	0	1	1	4	1	3	0	1	0	0
NFL TO	TALS	129	4	83	67	16	5	25	4.0	23.0	9	2	24	16	0	15	0	3	1	54	41	13	1	1	0	0

			AN	ITHO	NY	LEV	/INE !	SR.'S	NFL	POST:	SEASC	IN DI	FENS	IVE	STA	TIST	ICS									
							T/	CKLES	3			ı	NTERC	EPTI	ONS		FU	MBL	ES			ST			MIS	С
DATE	TEAM	GP	GS	TK	S	Α	TFL	YDS	SK	YDS	QBH	NO	YDS	LG	TD	PD	FF	FR	YDS	TK	S	Α	FF	FR	S	Α
2014	Ravens	2	0	3	3	0	0	0	0.0	0.0	0	0	0	0	0	0	0	0	0	1	0	1	0	0	0	0
2018	Ravens	1	0	0	0	0	0	0	0.0	0.0	0	0	0	0	0	0	0	0	0	1	0	1	0	0	0	0
2019	Ravens	1	0	0	0	0	0	0	0.0	0.0	0	0	0	0	0	0	0	0	0	2	1	1	0	0	0	0
2020	Ravens	2	0	0	0	0	0	0	0.0	0.0	0	0	0	0	0	0	0	0	0	1	1	0	0	0	0	0
NFL TO	TALS	6	0	3	3	0	0	0	0.0	0.0	0	0	0	0	0	0	0	0	0	5	2	3	0	0	0	0

SINGLE-GAME HIGHS: DEFENSIVE

Total Tackles 10 vs. San Diego Chargers, Nov 30, 2014 **Sacks** 1.0 at Tennessee Titans, Oct 14, 2018

...3 more at 1.0.

Passes Defensed 3 at Cleveland Browns, Oct 07, 2018

...1 more at 3.

Fumble Recoveries 1 vs. Cleveland Browns, Sep 13, 2020

...1 more at 1.

Tackles For Loss 1 at Pittsburgh Steelers, Oct 06, 2019

...4 more at 1.

Interceptions 1 at Pittsburgh Steelers, Sep 30, 2018

...1 more at 1.

Interception Return Yards 16 at Pittsburgh Steelers, Sep 30, 2018
Special Teams Tackles 3 at Detroit Lions, Dec 16, 2013

 \dots 1 more at 3.

Special Teams Forced Fumbles 1 at San Francisco 49ers, Oct 18, 2015 **Special Teams Fumble Recoveries** 1 at Pittsburgh Steelers, Dec 02, 2020

2020 GAME-BY-GAME REGULAR-SEASON STATISTICS (RAVENS)

						T	ACKLE	S			II	NTERC	EPTI	ONS		FU	MBL	ES			ST			MIS	C		
DATE	OPPONENT	P/S	TK	S	Α	SK	YDS	TFL	YDS	QBH	NO	YDS	LG	TD	PD	FF	FR	YDS	TK	S	Α	FF	FR	S	Α	W/L	SCORE
09/13	Browns	Р	0	0	0	0.0	0.0	0	0	0	0	0	0	0	0	0	1	1	0	0	0	0	0	0	0	W	38-6
09/20	at Texans	S	0	0	0	0.0	0.0	0	0	0	0	0	0	0	0	0	0	0	0	0	0	0	0	0	0	W	33-16
09/28	Chiefs	Р	0	0	0	0.0	0.0	0	0	0	0	0	0	0	0	0	0	0	0	0	0	0	0	0	0	L	20-34
10/04	at Washington	Р	0	0	0	0.0	0.0	0	0	0	0	0	0	0	0	0	0	0	0	0	0	0	0	0	0	W	31-17
10/11	Bengals	Р	0	0	0	0.0	0.0	0	0	0	0	0	0	0	0	0	0	0	0	0	0	0	0	0	0	W	27-3
10/18	at Eagles										(ON INA	CTIV	E LIS	T											W	30-28
11/01	Steelers	Р	0	0	0	0.0	0.0	0	0	0	0	0	0	0	0	0	0	0	0	0	0	0	0	0	0	L	24-28
11/08	at Colts	Р	0	0	0	0.0	0.0	0	0	0	0	0	0	0	0	0	0	0	2	1	1	0	0	0	0	W	24-10
11/15	at Patriots	Р	0	0	0	0.0	0.0	0	0	0	0	0	0	0	0	0	0	0	0	0	0	0	0	0	0	L	17-23
11/22	Titans	Р	1	1	0	0.0	0.0	0	0	0	0	0	0	0	0	0	0	0	0	0	0	0	0	0	0	L	24-30+
12/02	at Steelers	Р	0	0	0	0.0	0.0	0	0	0	0	0	0	0	0	0	0	0	1	0	1	0	1	0	0	L	14-19
12/08	Cowboys	Р	1	1	0	0.0	0.0	0	0	0	0	0	0	0	0	0	0	0	0	0	0	0	0	0	0	W	34-17
12/14	at Browns	Р	1	1	0	0.0	0.0	0	0	0	0	0	0	0	0	0	0	0	0	0	0	0	0	0	0	W	47-42
12/20	Jaguars	Р	0	0	0	0.0	0.0	0	0	0	0	0	0	0	0	0	0	0	0	0	0	0	0	0	0	W	40-14
12/27	Giants	Р	0	0	0	0.0	0.0	0	0	0	0	0	0	0	0	0	0	0	1	0	1	0	0	0	0	W	27-13
01/03	at Bengals	Р	0	0	0	0.0	0.0	0	0	0	0	0	0	0	0	0	0	0	0	0	0	0	0	0	0	W	38-3
2020 TO	TALS	15-1	3	3	0	0.0	0.0	0	0	0	0	0	0	0	0	0	1	1	4	1	3	0	1	0	0	11-5	

^{+ -} Overtime

						T.	ACKLE	S			II.	NTERC	EPT	IONS		FL	JMBL	.ES			ST			MIS	C		
DATE	OPPONENT	P/S	TK	S	Α	SK	YDS	TFL	YDS	QBH	NO	YDS	LG	TD	PD	FF	FR	YDS	TK	S	Α	FF	FR	S	Α	W/L	SCORE
01/10	at Titans	Р	0	0	0	0.0	0.0	0	0	0	0	0	0	0	0	0	0	0	1	1	0	0	0	0	0	W	20-13
01/16	at Bills	Р	0	0	0	0.0	0.0	0	0	0	0	0	0	0	0	0	0	0	0	0	0	0	0	0	0	L	3-17
2020 TO	TALS	2-0	0	0	0	0.0	0.0	0	0	0	0	0	0	0	0	0	0	0	1	1	0	0	0	0	0	1-1	

 Justin Madubuike was selected by the Ravens in the third round (71st overall) of the 2020 NFL Draft...Was the first of four Ravens' picks (WR Devin Duvernay, LB Malik Harrison and G Tyre Phillips) in the round

— CAREER HIGHLIGHTS —

- Totaled 19 tackles (11 solo), 1 sack, 2 TFL and 2 QBHs in 10 games (three starts) as a rookie in 2020, helping Baltimore's defense rank No. 2 in both points allowed (18.9) and third-down efficiency (34.0%)
- Notched his first-career sack in the 27-13 win vs. NYG (12/27/20)
- Made his NFL debut and tallied 1 QBH in the 27-3 win vs. Cin. (10/11/20)

- PERSONAL -

- In high school, participated in the PALS (Peer Assistance & Leadership) program that mentors children in the community
- His parents, Maureen and Festus Madubuike, are immigrants from Nigeria...Festus runs a home healthcare company called "Lucent Home Health"
- Last name Madubuike means: "My family is my strength."
- Modeled his game after Hall of Fame DE and fellow Texas native, John Randle, when he first started playing football
- Weighed 10 pounds at birth
- Last name is pronounced: mad-uh-BEE-kay

2020: (BALTIMORE RAVENS – 10/3, 2/0)

Totaled 19 tackles (11 solo), 1 sack, 2 TFL and 2 QBHs in 10 games (three starts) as a rookie, helping Baltimore's defense rank No. 2 in both points allowed (18.9) and third-down efficiency (34.0%)

- Made his postseason debut, registering 2 solo tackles and 1 PD in the 20-13 Wild Card Playoff win at Ten. (1/10/21)...Baltimore limited Tennessee to 4-of-12 (33%) on third down and held Derrick Henry to 40 rushing yards on 18 carries (2.2 ypc)
- Notched his first-career sack in the 27-13 win vs. NYG (12/27)...Also helped limit the Giants to 1-of-10 (10%) on third down, matching the Ravens' eighth-best defensive third-down percentage in single-game franchise history
- Totaled 3 tackles (2 solo) and 1 TFL in a standout performance for Baltimore's run defense in the 40-14 win vs. Jax. (12/20)...Helped limit Jacksonville's rushing attack to 62 yards on 22 carries (2.8 avg)
- Notched a career-high 5 tackles (3 solo) in the 24-10 win at Ind. (11/8)...Baltimore's defense pitched a second-half shutout to help secure the team's 10th-consecutive road victory
- Made his NFL debut and tallied 1 QBH in the 27-3 win vs. Cin. (10/11)

— COLLEGE —

- Totaled 105 tackles (43 solo), 11 sacks (-67 yards), 5 PD, 5 FFs and 1 INT in 38 games (22 starts) with the Aggies
- Earned second-team All-SEC honors as a junior in 2019 after leading the team in TFL (11.5), sacks (5.5) and QB hurries (7)
- Earned Associated Press second-team All-SEC (2019) honor and was a two-time Texas A&M Defensive MVP (2018, 2019)

- HIGH SCHOOL -

- Prepped at McKinney (TX) North HS, where he earned All-District and All-State honors as a senior
- Was rated as a five-star prospect by Scout.com
- As a junior, tallied 75 tackles, 35 TFL, 16.5 sacks and 4 FFs
- Also lettered in track and basketball

			JUS	TIN I	MAD	UBL	IIKE':	S NFL	REG	ULAR	SEAS	ON C	IEFEN	ISIVE	E STA	ATIS	TICS									
	020 Ravens 10 3 19 11 8 2 7 1.0 7.0 2 0 0 0 0 0 0 0 0 0 0 0 0 0 0 0														C											
DATE	TE TEAM GP GS TK S A TFL YDS SK YDS QBH NO YDS LG TD PD FF FR YDS TK S A FF FR S A																									
2020	Ravens	10	3	19	11	8	2	7	1.0	7.0	2	0	0	0	0	0	0	0	0	0	0	0	0	0	0	0
NFL TO	TALS	10	3	19	11	8	2	7	1.0	7.0	2	0	0	0	0	0	0	0	0	0	0	0	0	0	0	0
			JL	JSTII	N M	ADU	BUIK	E'S N	FL P	OSTSI	EASOI	V DEF	ENSI	IVE S	TAT	ISTIL	:5									
							TA	CKLES				ll.	NTERC	EPTI	ONS		FU	MBL	ES			ST			MIS	C
DATE	TEAM	GP	GS	TK	S	Α	TFL	YDS	SK	YDS	QBH	NO	YDS	LG	TD	PD	FF	FR	YDS	TK	S	Α	FF	FR	S	A
2020	Ravens	2	0	3	2	1	0	0	0.0	0.0	0	0	0	0	0	1	0	0	0	0	0	0	0	0	0	0
NFL TO	TALS	2	0	3	2	1	0	0	0.0	0.0	0	0	0	0	0	1	0	0	0	0	0	0	0	0	0	0

92 Justin Madubuike

SINGLE-GAME HIGHS: DEFENSIVE

Total Tackles 5 at Indianapolis Colts, Nov 08, 2020 Sacks 1.0 vs. New York Giants, Dec 27, 2020 **Tackles For Loss**


1 vs. New York Giants, Dec 27, 2020 ...1 more at 1.

2020 GAME-BY-GAME REGULAR-SEASON STATISTICS (RAVENS)

						TA	CKLE	S			IN	ITERC	EPTI	ONS		FU	MBL	ES			ST			MIS	C		
DATE	OPPONENT	P/S	TK	S	Α	SK	YDS	TFL	YDS	QBH	NO	YDS	LG	TD	PD	FF	FR	YDS	TK	S	Α	FF	FR	S	Α	W/L	SCORE
09/13	Browns										01	N INA	CTIV	E LIS	Γ											W	38-6
09/20	at Texans										01	N INA	CTIV	E LIS	Γ											W	33-16
09/28	Chiefs										01	N INA	CTIV	E LIS	Γ											L	20-34
10/04	at Washington										01	N INA	CTIV	E LIS	Γ											W	31-17
10/11	Bengals	Р	1	0	1	0.0	0.0	0	0	1	0	0	0	0	0	0	0	0	0	0	0	0	0	0	0	W	27-3
10/18	at Eagles	Р	2	1	1	0.0	0.0	0	0	0	0	0	0	0	0	0	0	0	0	0	0	0	0	0	0	W	30-28
11/01	Steelers	Р	0	0	0	0.0	0.0	0	0	0	0	0	0	0	0	0	0	0	0	0	0	0	0	0	0	L	24-28
11/08	at Colts	Р	5	3	2	0.0	0.0	0	0	0	0	0	0	0	0	0	0	0	0	0	0	0	0	0	0	W	24-10
11/15	at Patriots	S	3	2	1	0.0	0.0	0	0	0	0	0	0	0	0	0	0	0	0	0	0	0	0	0	0	L	17-23
11/22	Titans	S	0	0	0	0.0	0.0	0	0	0	0	0	0	0	0	0	0	0	0	0	0	0	0	0	0	L	24-30+
12/02	at Steelers										RE	SERVI	E/CO	VID-1	9											L	14-19
12/08	Cowboys										01	N INA	CTIV	E LIS	Γ											W	34-17
12/14	at Browns	Р	3	1	2	0.0	0.0	0	0	0	0	0	0	0	0	0	0	0	0	0	0	0	0	0	0	W	47-42
12/20	Jaguars	S	3	2	1	0.0	0.0	1	0	0	0	0	0	0	0	0	0	0	0	0	0	0	0	0	0	W	40-14
12/27	Giants	Р	1	1	0	1.0	7.0	1	7	1	0	0	0	0	0	0	0	0	0	0	0	0	0	0	0	W	27-13
01/03	at Bengals	Р	1	1	0	0.0	0.0	0	0	0	0	0	0	0	0	0	0	0	0	0	0	0	0	0	0	W	38-3
2020 TO	TALS	10-3	19	11	8	1.0	7.0	2	7	2	0	0	0	0	0	0	0	0	0	0	0	0	0	0	0	11-5	

^{+ -} Overtime

						T.	ACKLE	S			ll.	NTERC	EPTI	ONS		FU	IMBL	ES			ST			MIS	C		
DATE	OPPONENT	P/S	TK	S	Α	SK	YDS	TFL	YDS	QBH	NO	YDS	LG	TD	PD	FF	FR	YDS	TK	S	Α	FF	FR	S	Α	W/L	SCORE
01/10	at Titans	Р	2	2	0	0.0	0.0	0	0	0	0	0	0	0	1	0	0	0	0	0	0	0	0	0	0	W	20-13
01/16	at Bills	Р	1	0	1	0.0	0.0	0	0	0	0	0	0	0	0	0	0	0	0	0	0	0	0	0	0	L	3-17
2020 TC	TALS	2-0	3	2	1	0.0	0.0	0	0	0	0	0	0	0	1	0	0	0	0	0	0	0	0	0	0	1-1	



- Re-Signed a Reserve/Future contract with Baltimore on 1/29/21
- Signed to the Ravens' practice squad on 1/12/21
- Released by Houston on 1/7/21
- Activated from the Houston practice squad (standard elevation) on 11/7/20, 11/14/20, 11/21/20 and (COVID-19 replacement) on 1/2/21
- Signed to the Texans' practice squad on 9/7/20
- Released with the Texans on 9/5/20
- Signed a contract extension with Houston on 8/30/18
- Signed with the Texans as an undrafted rookie free agent on 5/8/15

— CAREER HIGHLIGHTS —

• Has seen action in 58 games (28 starts) in six seasons with the Texans (2015-20)...Also appeared in five playoff contests (two starts) with Houston over that span

- PERSONAL -

- Participated in numerous community service events while at Toledo
- Served as Toledo Student-Athlete Advisory Council (SAAC) president from 2013-14
- Served as Vice President for Athletes in Action at Toledo from 2013-14
- Served on the board for Fellowship of Christian Athletes from 2013-14
- Was a member of the Toledo Football Team Leadership Council, which organized volunteer community service activities and the Toledo Football Leadership Board that made all team decisions on discipline and practice adjustments
- Last name is pronounced: MANTS

2020: (BALTIMORE RAVENS / HOU. TEXANS – 4/0, 0/0)

- Signed to Baltimore's practice squad on 1/12/21, prior to the team's Divisional Playoff at Buf. (1/16/21)
- Appeared in four games for the Texans as a reserve offensive lineman, seeing most of his snaps on special teams
- Elevated to the Texans' active roster prior to Week 9 and saw his first action of the season at Jax. (11/8)
- Signed to the Texans' practice squad prior to Week 1

2019: (HOUSTON TEXANS – 9/1, 2/0)

- Played in nine regular season games (one start) and both postseason contests primarily on special teams and as a reserve offensive lineman...Houston's offense ranked No. 9 in rushing (125.6 ypg) and eighth in third-down conversion percentage (43.5%)
- Contributed on special teams in the Divisional Round at KC (1/12/20)
- Saw one snap on offense and three on special teams in the Wild Card win vs. Buf. (1/4/20)
- Saw 46 offensive snaps at center vs. Ten. (12/29)...Helped block for an offense that netted 301 yards
- Rotated in at RG (14 snaps) and contributed on special teams at TB (12/21)
- Saw 30 snaps on offense vs. Den. (12/8)...Helped block for an offense that netted 414 yards and averaged 6.1 yards per carry
- Made his first start of the season at RG and played in all 67 offensive snaps vs. Car. (9/29)...Helped block for an offense that averaged 6.2 yards per carry

2018: (HOUSTON TEXANS – 16/4, 1/0)

- Appeared in all 16 games (four starts) for the second time in his career, as Houston's rushing attack ranked No. 8 in the NFL (126.3 ypg)
- Saw one snap on special teams in the Wild Card Round vs. Ind. (1/5/19)
- Started at RG, seeing action in all 72 offensive snaps vs. Ind. (12/9)...Helped block for an offense that netted 226 yards through the air
- Appeared in 22 offensive snaps as a reserve offensive lineman, helping block for an offense that rushed for 187 yards and converted on 8-of-16 third downs (50%) vs. Cle. (12/2)
- Appeared as a reserve offensive lineman, seeing 59 offensive snaps, while filling in for an injured Zach Fulton at RG at Was. (11/18)
- Started at RG and helped the offense record 188 rushing yards vs. Mia. (10/25)...Also helped keep QB Deshaun Watson upright, surrendering zero sacks, as the Texans converted on 6-of-12 (50%) third downs
- Started at RG and helped the Texans rush for 141 yards at Jax. (10/21)
- Contributed on offense (five snaps) and special teams, helping the Texans post a season-high 466 yards of total offense at Ind. (9/30)
- Started at LG, seeing action in all 67 offensive snaps vs. NYG (9/23)...Helped the Texans net 368 yards through the air

VETERANS

62 GREG MANCZ

• Contributed as a reserve offensive lineman and appeared on special teams in the season opener at NE (9/9)

2017: (HOUSTON TEXANS – 10/7)

- Appeared in 10 games (five starts) at guard and two at center
- Started at center and helped produce a season-best 176 rushing yards vs. Pit. (12/25)
- Started at RG and helped pave the way for 384 total yards of offense at Ten. (12/3)...Houston also converted on 8-of-16 (50%) third downs
- Saw 16 snaps on the O-line and on special teams, helping tally 38 points and a season-high 509 yards of offense at Sea. (10/29)
- Started at RG, helping block for 125 rushing yards at NE (9/24)...QB Deshaun Watson also threw for 301 yards, completing 22-of-33 passes
- Started at RG and blocked for a Texans' ground attack that totaled 168-rushing yards at Cin. (9/14)
- Saw action at guard (48 snaps) in the season opener vs. Jax. (9/10)

2016: (HOUSTON TEXANS-16/16, 2/2)

- Started at center in all 16 regular season games and both postseason contests, as the only Texans lineman to start every game of the year...Houston finished with the NFL's eighth-best ground attack (116.2 ypg)
- Started at center, helping Houston produce a season-high 185 rushing yards at Ind. (12/11)
- Started at center, helping block for a unit that totaled a season-high 414 net yards and team-best 26 first downs vs. Ind. (10/16)
- Made his first-career start in the season opener and helped Houston gain 129 yards on the ground vs. Chi. (9/11)

2015: (HOUSTON TEXANS - 3/0, 0/0)

- Played in three regular season games, seeing one snap on offense and 11 on special teams, during his rookie campaign
- Made his NFL debut in the season opener vs. KC (9/13)

— COLLEGE —

- Played four seasons (2011-14) at the University of Toledo, starting in 48 of 49 games in which he appeared in
- Was named second-team All-America by the Football Writers
 Association of America (FWAA) and was the only player from
 the Mid-American Conference to make the FWAA All American team...Became the first Rocket to earn All American honors since Eric Page was named honorable
 mention by Sports Illustrated in 2011...Also became the first
 Toledo offensive lineman to make either first- or second team All-America on one of the five major All-America teams
 since Dan Bukovich made the Associated Press first-team in
 1938...Won the Vern Smith Leadership Award, given
 annually to the best player in the Mid-American Conference,
 becoming the first offensive lineman to win the award in its
 33-year history
- In 2014, was named a first-team All-MAC selection as the leader of an offensive line that powered Toledo's top-ranked scoring and rushing offense in the MAC
- Graduated from Toledo with a degree in finance

- HIGH SCHOOL -

- Prepped at Anderson (Cincinnati, OH) HS, where he was named first-team All-League, second-team All-Southwest District and honorable mention All-State as a senior...Was also named a team captain as a senior in 2009, helping lead the program to a 12-1 record
- Played in Ohio's state championship game in 2007 and 2008, with the '07 team claiming the state title
- Was rated a two-star recruit by *Scout.com* and a three-star recruit by *Rivals.com*

				GREG MANCZ'S NFL REGULAR SEASON STATISTICS
DATE	TEAM	GP	GS	
2015	Texans	3	0	
2016	Texans	16	16	
2017	Texans	10	7	
2018	Texans	16	4	
2019	Texans	9	1	
2020	Texans	4	0	
NFL TO	ΓALS	58	28	

				GREG MANCZ'S NFL POSTSEASON STATISTICS
DATE	TEAM	GP	GS	
2016	Texans	2	2	
2018	Texans	1	0	
2019	Texans	2	0	
2020	Ravens	0	0	
NFL TO	ΓALS	5	2	

62 GREG MANCZ

2020 GAME-BY-GAME REGULAR-SEASON STATISTICS (TEXANS)

DATE	OPPONENT	P/S		W/L	SCORE
09/10	at Chiefs		PRACTICE SQUAD	L	20-34
09/20	Ravens		PRACTICE SQUAD	L	16-33
09/27	at Steelers		PRACTICE SQUAD	L	21-28
10/04	Vikings		PRACTICE SQUAD	L	23-31
10/11	Jaguars		PRACTICE SQUAD	W	30-14
10/18	at Titans		PRACTICE SQUAD	L	36-42+
10/25	Packers		PRACTICE SQUAD	L	20-35
11/08	at Jaguars	Р		W	27-25
11/15	at Browns	Р		L	7-10
11/22	Patriots	Р		W	27-20
11/26	at Lions		PRACTICE SQUAD	W	41-25
12/06	Colts		PRACTICE SQUAD	L	20-26
12/13	at Bears		PRACTICE SQUAD	L	7-36
12/20	at Colts		PRACTICE SQUAD	L	20-27
12/27	Bengals		PRACTICE SQUAD	L	31-37
01/03	Titans	Р		L	38-41
2020 TC	TALS	4-0		4-12	

+ - Overtime

DATE	OPPONENT	P/S		W/L	SCORE
01/16	at Bills		PRACTICE SQUAD	L	3-17
2020 TO	TALS	0-0		0-1	



- Placed on Injured Reserve (knee) on 8/17/20
- Activated from Injured Reserve Designated for Return on 11/12/19 after being placed on IR on 9/2/19
- Selected by the Ravens in the fourth round (127th overall) of the 2019 NFL Draft...Was the third of three Ravens' picks (RB Justice Hill & G Ben Powers) in the round

— CAREER HIGHLIGHTS —

- Spent the entire 2020 season on Injured Reserve
- Made his NFL debut and recorded 1 special teams tackle in the 45-6 win at LAR (11/25/19)

- PERSONAL -

- Nickname is "Biggie"
- · Is a big dog lover
- Graduated with a degree in political science/real estate development from USC

2020: (BALTIMORE RAVENS – 0/0, 0/0)

• Spent the entire 2020 season on Injured Reserve

0

2019: (BALTIMORE RAVENS – 3/0, 0/0)

 Appeared in three games during his rookie season, seeing action mostly on special teams

- Made his NFL debut and recorded 1 special teams tackle in the 45-6 win at LAR (11/25)
- Activated from Injured Reserve Designated for Return on 11/12 after being placed on IR on 9/2

— COLLEGE —

- Registered 218 tackles, including 9.5 TFL, 6 INTs, 42 PD and 1 FF in 50 games (48 starts) at USC
- Was USC's first four-year starting cornerback since Daylon McCutcheon from 1995-98
- Awarded second-team All-Pac-12 (2018), USC's Defensive Perimeter Player of the Year (2018), honorable mention All-Pac-12 (2016-17 and first-team Freshman All-American by USA Today and Sporting News (2015)

— HIGH SCHOOL —

- Prepped at Long Beach (CA) Poly HS, where as a senior, he earned USA Today All-USA and Parade All-American firstteam honors
- Earned Prep Star All-American Dream Team, Max Preps All-American and Cal-Hi Sports All-State Defensive MVP honors as a senior contributor at safety, WR and return specialist

			IM	AN M	1AF	?SH.	ALL'S	NFL	REGI	JLAR .	SEASI	ON D	EFENS	SIVE	STA	TIST	ICS									
							T/	ACKLES	s			ī	NTERC	EPTI	ONS		FL	JMBL	ES			ST			MIS	C
DATE	TEAM	GP	GS	TK	S	A	TFL	YDS	SK	YDS	QBH	NO	YDS	LG	TD	PD	FF	FR	YDS	TK	S	Α	FF	FR	S	A
2019	Ravens	3	0	0	0	0	0	0	0.0	0.0	0	0	0	0	0	0	0	0	0	1	1	0	0	0	0	0
2020	Ravens	0	0	0	0	0	0	0	0.0	0.0	0	0	0	0	0	0	0	0	0	0	0	0	0	0	0	0
NFL TO	TALS	3	0	0	0	0	0	0	0.0	0.0	0	0	0	0	0	0	0	0	0	1	1	0	0	0	0	0
				MAN	M M	AR!	SHALI	L'S Ni	FL PC	ISTSE	'ASON	DEF	ENSIV	E 51	ATIS	STICS	5									
							T/	ACKLES	S			I	NTERC	EPTI	ONS		Fl	JMBL	ES			ST			MIS	C
DATE	TEAM	GP	GS	TK	S	Α	TFL	YDS	SK	YDS	QBH	NO	YDS	LG	TD	PD	FF	FR	YDS	TK	S	Α	FF	FR	S	Α
2019	Ravens	0	0	0	0	0	0	0	0.0	0.0	0	0	0	0	0	0	0	0	0	0	0	0	0	0	0	0

SINGLE-GAME HIGHS: DEFENSIVE

Special Teams Tackles

Ravens

2020

NFL TOTALS

1 at Los Angeles Rams, Nov 25, 2019

- Re-signed (one-year deal) with the Ravens on 3/16/21
- Re-signed (one-year deal) with the Ravens on 5/12/20
- Placed on Injured Reserve (arm) on 10/21/19
- Re-signed with the Baltimore Ravens as an unrestricted free agent (Was.) on 5/17/19
- Signed with the Washington Redskins on 3/26/18
- Released by the Bears on 2/26/18
- Placed on Injured Reserve (shoulder) on 12/20/17
- Signed with the Chicago Bears as an unrestricted free agent (Bal.) on 3/11/15
- Originally selected by the Baltimore Ravens in the fifth round (165th overall) of the 2011 NFL Draft

— CAREER HIGHLIGHTS —

- In 10 NFL seasons, owns 246 tackles (190 solo), 37 sacks, 6
 FFs, 2 FRs and 1 INT...Has played for Baltimore (2011-14, 2019-20), Chicago (2015-17) and Washington (2018)
- In 2020, recorded 34 tackles (26 solo), 3 sacks, 3 TFL, 15 QBHs and 1 PD in 15 games (13 starts)...His 13 starts in his 10th season were a career high, as he helped Baltimore's defense rank No. 2 in both points allowed (18.9) and third-down efficiency (34.0%)
- In 2019, recorded 19 tackles, 3 sacks and 1 PD in seven games, helping Baltimore's defense rank No. 3 in points (17.6) and No. 4 in yards (300.6) allowed per game, before being placed on Injured Reserve (10/21/19)
- During his first four seasons with the Ravens, registered 92 tackles, 17 sacks, 3 FFs and 1 FR in 60 games (six starts)
- Helped the Ravens make five playoff appearances during his six seasons in Baltimore, which included a victory in Super Bowl XLVII (2012)
- In the 2012 postseason, posted 4 tackles, 1 sack, 2 PD, 1 FF and 1 FR for a defense that forced 10 turnovers in four playoff games en route to a victory in Super Bowl XLVII
- In his first season as a Bear (2015), was named a captain by his teammates and notched 53 tackles (42 solo), 6 sacks, 1 INT, 1 FF and 3 PD
- Tallied a career-high 8 tackles (7 solo) and his first-career INT, returning a pick 13 yards to set up a field goal drive, in a 22-20 win vs. Oak. (10/4/15)
- Recorded three multi-sack games in 2014, vs. Atl. (10/19), vs. Jax. (12/14) and vs. Cle. (12/28), helping Baltimore to a 3-0 record in those contests and producing a personal-best season total of 7.5 sacks...That season, Baltimore tied (Phi.) to produce the NFL's second-most sacks (49)

— PERSONAL —

- Began playing organized football as a high school senior
- Also started two seasons on his high school basketball team at Pahokee (FL) HS
- Majored in general studies at Mississippi State

2020: (BALTIMORE RAVENS – 15/13, 2/1)

- Recorded 34 tackles (26 solo), 3 sacks, 3 TFL, 15 QBHs and 1 PD in 15 games (13 starts)...His 13 starts in his 10th season were a career high, as he helped Baltimore's defense rank No. 2 in both points allowed (18.9) and third-down efficiency (34.0%)
- Notched 1 sack in the Divisional Playoff at Buf. (1/16/21)...Also helped limit the Bills to 32 rushing yards on 16 carries (2.0 avg) and 4-of-13 (30.8%) on third down
- Registered a team-high (tied, Derek Wolfe) 6 tackles (5 solo) in the 20-13 Wild Card Playoff win at Ten. (1/10/21)...
 Baltimore limited Tennessee to 4-of-12 (33%) on third down and held Derrick Henry to 40 rushing yards on 18 carries (2.2 vpc)
- Registered 1 sack in the 27-13 win vs. NYG (12/27)...His sack was the second of three-consecutive takedowns of Giants QB Daniel Jones by the Ravens' defense...Also helped limit the Giants to 1-of-10 (10%) on third down, matching the Ravens' eighth-best defensive third-down percentage in single-game franchise history
- Tallied 2 solo tackles, 1 sack and 3 QBHs in the 30-28 win at Phi. (10/18)...It marked the first time in his career with backto-back performances of at least 1 sack and 3 QBHs...Also helped limit the Eagles to 3-of-12 (25%) on third down...Baltimore produced its highest single-game QBHs total (17) since 2006
- Produced 5 tackles (all solo), 1 sack, 1 PD and tied a career high with 4 QBH in the 27-3 win vs. Cin. (10/11)...The Ravens finished with 15 QBHs in the home victory
- Produced 4 tackles (1 solo) in the season-opening win vs. Cle. (9/13)...Baltimore's defense limited Cleveland to 0-for-3 on fourth down and 3-of-12 (25%) on third down

2019: (BALTIMORE RAVENS – 7/7, 0/0)

- Recorded 19 tackles, 3 sacks and 1 PD in seven games, helping Baltimore's defense rank No. 3 in points (17.6) and No. 4 in yards (300.6) allowed per game, before being placed on Injured Reserve (arm) on 10/21
- Recorded 1 TFL and 1 QBH before leaving the game with an arm injury in the 30-16 win at Sea. (10/20)
- Part of a defense that limited the Bengals to 250 yards in the 23-17 victory vs. Cin. (10/13)

90 PERNELL MCPHEE

- Totaled 6 tackles and 1 sack (-11 yards) for a defense that allowed 269 total yards in the 26-23 OT victory at Pit. (10/6)
- Recorded 1 tackle and 1 QBH at KC (9/22)
- Posted 3 tackles, including 2 TFL, a half-sack (-3.5 yards) and 1 QBH for a defense that limited the Cardinals to 20 rushing yards and 2-of-11 (18%) on third down in the 23-17 victory vs. Ari. (9/15)
- Registered 2 tackles (1 solo), 2 QBHs and 1 sack for a defense that allowed just 200 yards of offense in the 59-10, season-opening victory at Mia. (9/8)

2018: (WASHINGTON REDSKINS – 13/0)

- In his singular season in Washington, netted 11 tackles (8 solo) and 2 PD, in addition to a FR he returned 24 yards
- Recorded 3 tackles (2 solo), 1 QBH, 1 TFL, and 1 PD in the season finale vs Phi. (12/30)
- Tallied 1 solo tackle in the victory at Jax. (12/16)...The defense held the Jaguars' passing attack to 20 yards in the air, putting Washington in position for a game-winning FG
- Notched 1 tackle as part of a defensive attack that limited the Giants to 37 rushing yards in the win vs. NYG (12/9)
- Appeared in his 100th-career game, finishing with 1 solo tackle, 1 TFL and 1 FR – returned for 24 yards – at NO (10/8)
- Made his Washington debut with 1 tackle and 2 QBHs in a win at Ari. (9/9)

2017: (CHICAGO BEARS – 13/5)

- Tallied 21 tackles (20 solo), 4 sacks, 2 PD and 1 FF in his final season in Chicago...Battled knee and shoulder injuries before being placed on Injured Reserve with his shoulder injury on 12/20
- Started and posted 1 TFL, 1 QBH and 1 PD at Det. (12/16)
- Tallied 3 solo tackles for a defense that limited the Lions to 65 rushing yards vs. Det. (11/19)
- Started and notched 1 sack (-6 yards), 1 TFL and 3 QBHs in the win vs. Car. (10/22), marking the second time he registered back-to-back games with sacks in 2017
- Posted 2 solo tackles and a sack (-2 yards) in the 27-24 win at Bal. (10/15)
- Made his first start of the season, tallying 1 tackle and 2 QBHs vs. Min. (10/9)
- Sacked QB Aaron Rodgers for a loss of 9 yards, adding 2 solo tackles at GB (9/28)...Marked his second-consecutive game registering a sack
- Notched 3 solo tackles and 1 sack (-3 yards) vs. Pit. (9/24)
- Forced a RB Charles Sims fumble, adding 2 solo tackles and a QBH, at TB (9/17)

2016: (CHICAGO BEARS – 9/0)

- Tallied 16 tackles (13 solo), 4 sacks and 1 FF in nine games...Ranked third on the team in sacks
- Sacked QB Aaron Rodgers twice for a combined loss of 16 yards, producing 3 TFL overall, vs. GB (12/18)

- Sacked QB Jameis Winston for a loss of 15 yards, adding 2 solo tackles, at TB (11/13)...Marked his second-consecutive game netting a sack
- Forced a fumble, also tallying 1 sack (-3 yards) and 4 QBHs, in the win vs. Min. (10/31)
- Spent the first six games of the season on the team's Physically Unable to Perform list due to a knee injury

2015: (CHICAGO BEARS – 14/12)

- Notched 53 tackles (42 solo), 6 sacks, 1 INT, 1 FF and 3 PD...Missed two games with a knee injury
- Named a team captain by his teammates
- Delivered an impressive performance by contributing 5 solo tackles, 1 sack (-10 yards) and 1 FF on just 21 total snaps in the win at TB (12/27)
- Started at OLB and registered 4 tackles (3 solo) and 1 PD at Min. (12/20)
- Started and posted 6 tackles (4 solo) in the win at GB (11/26)
- Sacked QB Teddy Bridgewater for a 7-yard loss, notching 3 tackles overall, vs. Min. (11/1)...Marked his third-straight contest with a sack
- Posted 4 tackles (3 solo) and 1 sack, as well as 2 QB hits, vs. Det. (10/18)
- Notched 2 tackles and 1 sack in the 18-17 victory at KC (10/11)...Also blocked a K Cairo Santos 27-yard FGA
- Tallied a career-high 8 tackles (7 solo) and his first-career INT, returning a pick 13 yards to set up a FG drive, in a 22-20 win vs. Oak. (10/4)
- Sacked QB Russell Wilson twice, posting 7 tackles overall, and had 4 QBHs, at Sea. (9/27)
- Notched 6 tackles (5 solo) in his Bears debut in the season opener vs. GB (9/13)

2014: (BALTIMORE RAVENS – 16/0, 2/0)

- Saw action in all 16 games for the second-consecutive season, producing 27 tackles (17 solo) and a career-high 7.5 sacks with 4 PD and 1 FF
- Helped the Ravens' defense finish No. 2 in the league with 49 sacks and the sixth-fewest points allowed per game (18.9)...Recorded three multi-sack games, vs. Atl. (10/19), vs. Jax. (12/14) and vs. Cle. (12/28), helping Baltimore to a 3-0 record in those contests
- Made 2 solo tackles in the AFC Wild Card Round win at Pit. (1/3/15) and added 2 solo tackles and a half-sack in the Divisional Round at NE (1/10/15)
- Tallied 5 tackles (4 solo) and 2 sacks (combined loss of 9 yards), adding 3 TFL, 3 QBHs and 1 PD, in the season-ending win vs. Cle. (12/28)
- Notched 6 tackles (5 solo), 1 PD and 2 TFL at Hou. (12/21)
- Produced 1.5 sacks for a loss of 14 yards, making 3 total tackles and posting 4 QBHs, vs. Jax. (12/14)
- Recorded 2 sacks (-17 total yards) and 3 QBHs in the victory vs. Atl. (10/19)
- Notched 1 sack (-3 yards) at TB (10/12)

90 PERNELL MCPHEE

• Netted 3 tackles (2 solo) and 1 sack (-7 yards) at Ind. (10/5)

2013: (BALTIMORE RAVENS – 16/0)

- Produced 21 tackles (tying the second-highest total of his career), including 13 solo stops...Added 2 sacks (-13 yards), 1
 PD and 1 FF
- Recorded 4 tackles, adding 1 sack (-7 yards) for a defense that allowed just 3 points and held the Jets to 1-of-12 on third down in the 19-3 win vs. NYJ (11/24)
- Posted 1 sack (-6 yards) for a defense that allowed 22 rushing yards (fourth fewest by an opponent in franchise history) in the 26-23 victory at Mia. (10/6)
- Recorded 4 tackles, including 3 solo, for a defense that forced 3 turnovers at Buf. (9/29)

2012: (BALTIMORE RAVENS – 12/6, 4/0)

- Established a then-career high with six starts, despite missing four games with a thigh injury...Produced 21 tackles (18 solo) and 1.5 sacks (-12 yards)
- Recorded 4 tackles, 1 sack, 2 PD, 1 FF and 1 FR for a defense that forced 10 turnovers in four playoff games en route to a victory in Super Bowl XLVII
- Posted 3 tackles, in addition to 1 sack and 1 FF recovered by the Ravens, for a defense that forced 3 turnovers and allowed just 3.0 yards per rushing attempt in the 38-35 double-OT win in the Divisional game at Den. (1/12/13)
- Recorded a sack (-6 yards) vs. Den. (12/16)
- Started and contributed 3 solo tackles, including 2 TFL, for a defense that forced 4 turnovers in the victory at KC (10/7)
- Posted 3 solo tackles for a unit that held the Browns to 20% on third down (3 of 15) in the 23-16 victory vs. Cle. (9/27)
- Started his first-career NFL game, netting 1 tackle and a halfsack (shared with OLB Courtney Upshaw), in the 44-13 victory vs. Cin. (9/10)

2011: (BALTIMORE RAVENS – 16/0, 2/0)

• Finished second on the team with 6 sacks for the NFL's third-ranked defense (288.9 ypg)...Led all Ravens rookies with 23 tackles, while also netting 2 PD, 1 FF and 1 FR

- Posted 1 PD for a defense that forced 7 turnovers in two playoff games
- Produced a career-high 2 sacks, adding 3 tackles, in the 24-10 victory at Cle. (12/4)
- Netted 3 tackles and a sack on fourth down with 33 seconds remaining to seal the victory in the 31-24 win vs. Cin. (11/20)
- Recorded 3 tackles, including a half-sack, for a defense that held the Jaguars to 205 total yards and 2-of-16 on third down at Jax. (10/24)
- Produced 2 solo tackles and his first-career sack (1 of 5 for the Ravens' defense) in the 37-7 victory at STL (9/25)
- Appeared in his first-career NFL game, posting 1 tackle, 1 PD and 1 FR in the 35-7 season-opening win vs. Pit. (9/11)

— COLLEGE —

- Played at Mississippi State, where he started all 25 games in which he played for the Bulldogs
- Recorded 91 career tackles (46 solo), 22 TFL, 7 sacks, 2 FFs and 4 PD
- Earned All-SEC first-team honors from the league's coaches and served as a team captain as a senior in 2010
- Earned first-team All-SEC accolades as a junior in 2009
- Started his college career at Itawamba (MS) CC, where he appeared in 18 games and totaled 124 tackles (92 solo), 32.5 sacks and 4 FFs
- Earned NJCAA All-American first-team honors in his sophomore season

- HIGH SCHOOL -

- Attended Pahokee (FL) HS, where he began playing football as a senior and earned All-State honors in his only season
- Played both OT and DE, compiling 75 tackles and 19 sacks during his senior season while also forcing 12 fumbles
- Helped lead Pahokee to a 14-0 record and the Florida State Class 2B Championship



— MCPHEE'S COMMUNITY IMPACT —

- Joined fellow teammate Marlon Humphrey to provide Thanksgiving meals for families at the Baltimore City YMCA at Weinberg (2020)
- Participated as a celebrity bowler in Anthony Levine Sr.'s Celebrity Bowling Night to benefit his 4every1 Foundation (2019)
- Joined Ravens teammates during Jameel McClain's 53 Families Thanksgiving event to serve a warm meal to families in need (2019)
- Joined teammates in supporting former teammate Michael Pierce at his Turkey Distribution for residents of the Waverly neighborhood in Baltimore City during Thanksgiving (2019)
- Assisted in The Dugout Zone's Clothing Drive, signing autographs and taking pictures (2011)
- Supported the Ravens' and teammates' charitable efforts by participating in Anguan Boldin's eighth annual Q-Festival Weekend,
 Torrey Smith's Celebrity Waiter Night, Lardarius Webb's Charity Bowling Classic, celebrity softball game and Thanksgiving food
 distribution at Baltimore's Webster Kendrick Boys & Girls Club, Spring Football Festival and A Purple Evening

90 PERNELL MCPHEE

			PEF	RNELL	. MC	PHEI	E'S N	FL RE	GULA	R SEA	SON L	DEFE	NSIV	E ST.	ATIS	TIC:	5									
							TA	CKLES				II	NTERC	EPTI	ONS		FU	MBL	ES			ST			MIS	C
DATE	TEAM	GP	GS	TK	S	Α	TFL	YDS	SK	YDS	QBH	NO	YDS	LG	TD	PD	FF	FR	YDS	TK	S	Α	FF	FR	S	Α
2011	Ravens	16	0	23	16	7	4	0	6.0	31.0	8	0	0	0	0	2	1	1	0	0	0	0	0	0	0	0
2012	Ravens	12	6	21	18	3	4	0	1.5	12.0	8	0	0	0	0	0	0	0	0	0	0	0	0	0	0	0
2013	Ravens	16	0	21	13	8	5	18	2.0	13.0	6	0	0	0	0	1	1	0	0	0	0	0	0	0	0	0
2014	Ravens	16	0	27	17	10	11	47	7.5	50.0	26	0	0	0	0	4	1	0	0	0	0	0	0	0	0	0
2015	Bears	14	12	53	42	11	9	44	6.0	41.0	18	1	13	13	0	3	1	0	0	0	0	0	0	0	0	0
2016	Bears	9	0	16	13	3	5	32	4.0	34.0	9	0	0	0	0	0	1	0	0	0	0	0	0	0	0	0
2017	Bears	13	5	21	20	1	5	26	4.0	20.0	11	0	0	0	0	2	1	0	0	0	0	0	0	0	0	0
2018	Washington	13	0	11	8	3	3	10	0.0	0.0	8	0	0	0	0	2	0	1	24	0	0	0	0	0	0	0
2019	Ravens	7	7	19	17	2	7	28	3.0	18.0	6	0	0	0	0	1	0	0	0	0	0	0	0	0	0	0
2020	Ravens	15	13	34	26	8	3	22	3.0	22.0	15	0	0	0	0	1	0	0	0	0	0	0	0	0	0	0
NFL TO	ΓALS	131	43	246	190	56	56	227	37.0	241.0	115	1	13	13	0	16	6	2	24	0	0	0	0	0	0	0

			F	PERN	ELL	. MI	CPHE	E'S N	FL Pl	ISTSE	'ASON	DEF	ENSI	/E S	TATI	STIC	5									
							T/	ACKLES	S			ı	NTERC	EPTI	ONS		FU	IMBL	ES			ST			MIS	С
DATE														LG	TD	PD	FF	FR	YDS	TK	S	A	FF	FR	S	Α
2011	Ravens	2	0	0	0	0	0	0	0.0	0.0	0	0	0	0	0	1	0	0	0	0	0	0	0	0	0	0
2012	Ravens	4	0	4	2	2	0	0	1.0	9.0	0	0	0	0	0	2	1	1	0	0	0	0	0	0	0	0
2014	Ravens	2	0	4	0	4	0	0	0.5	2.0	3	0	0	0	0	0	0	0	0	0	0	0	0	0	0	0
2019	Ravens	0	0	0	0	0	0	0	0.0	0.0	0	0	0	0	0	0	0	0	0	0	0	0	0	0	0	0
2020	Ravens	2	1	7	6	1	1	6	1.0	6.0	1	0	0	0	0	0	0	0	0	0	0	0	0	0	0	0
NFL TO	TALS														0	3	1	1	0	0	0	0	0	0	0	0

SINGLE-GAME HIGHS: DEFENSIVE

Total Tackles 8 vs. Oakland Raiders, Oct 04, 2015 **Sacks** 2.0 vs. Green Bay Packers, Dec 18, 2016

...4 more at 2.0.

Passes Defensed 1 vs. Cincinnati Bengals, Oct 11, 2020

...15 more at 1.

Forced Fumbles 1 at Tampa Bay Buccaneers, Sep 17, 2017

...5 more at 1.

Fumble Recoveries 1 at New Orleans Saints, Oct 08, 2018

...1 more at 1.

Tackles For Loss 3 vs. Arizona Cardinals, Sep 15, 2019

...2 more at 3.

Interceptions 1 vs. Oakland Raiders, Oct 04, 2015

Interception Return Yards 13 vs. Oakland Raiders, Oct 04, 2015

2020 GAME-BY-GAME REGULAR-SEASON STATISTICS (RAVENS)

						T	ACKLES	S			11	NTERC	EPTI	ONS		FU	IMBL	ES			ST			MIS	C		
DATE	OPPONENT	P/S	TK	S	Α	SK	YDS	TFL	YDS	QBH	NO	YDS	LG	TD	PD	FF	FR	YDS	TK	S	Α	FF	FR	S	Α	W/L	SCORE
09/13	Browns	S	4	1	3	0.0	0.0	0	0	0	0	0	0	0	0	0	0	0	0	0	0	0	0	0	0	W	38-6
09/20	at Texans	S	1	0	1	0.0	0.0	0	0	0	0	0	0	0	0	0	0	0	0	0	0	0	0	0	0	W	33-16
09/28	Chiefs	S	2	2	0	0.0	0.0	0	0	1	0	0	0	0	0	0	0	0	0	0	0	0	0	0	0	L	20-34
10/04	at Washington	S	0	0	0	0.0	0.0	0	0	0	0	0	0	0	0	0	0	0	0	0	0	0	0	0	0	W	31-17
10/11	Bengals	S	5	5	0	1.0	7.0	1	7	4	0	0	0	0	1	0	0	0	0	0	0	0	0	0	0	W	27-3
10/18	at Eagles	S	2	2	0	1.0	7.0	1	7	3	0	0	0	0	0	0	0	0	0	0	0	0	0	0	0	W	30-28
11/01	Steelers	S	1	1	0	0.0	0.0	0	0	1	0	0	0	0	0	0	0	0	0	0	0	0	0	0	0	L	24-28
11/08	at Colts	Р	3	3	0	0.0	0.0	0	0	0	0	0	0	0	0	0	0	0	0	0	0	0	0	0	0	W	24-10
11/15	at Patriots	Р	3	3	0	0.0	0.0	0	0	0	0	0	0	0	0	0	0	0	0	0	0	0	0	0	0	L	17-23
11/22	Titans	S	4	3	1	0.0	0.0	0	0	2	0	0	0	0	0	0	0	0	0	0	0	0	0	0	0	L	24-30+
12/02	at Steelers										RE	SERVE	-/CO	VID-1	9											L	14-19
12/08	Cowboys	S	5	4	1	0.0	0.0	0	0	0	0	0	0	0	0	0	0	0	0	0	0	0	0	0	0	W	34-17
12/14	at Browns	S	1	0	1	0.0	0.0	0	0	2	0	0	0	0	0	0	0	0	0	0	0	0	0	0	0	W	47-42
12/20	Jaguars	S	2	1	1	0.0	0.0	0	0	0	0	0	0	0	0	0	0	0	0	0	0	0	0	0	0	W	40-14
12/27	Giants	S	1	1	0	1.0	8.0	1	8	1	0	0	0	0	0	0	0	0	0	0	0	0	0	0	0	W	27-13
01/03	at Bengals	S	0	0	0	0.0	0.0	0	0	1	0	0	0	0	0	0	0	0	0	0	0	0	0	0	0	W	38-3
2020 TO	TALS	15-13	34	26	8	3.0	22.0	3	22	15	0	0	0	0	1	0	0	0	0	0	0	0	0	0	0	11-5	

^{+ -} Overtime

						TACKLES					II.	NTERC	EPT	IONS		FU	MBL	ES			ST			MIS	C		
DATE	• • • • • • • • • • • • • • • • • • • •						YDS	QBH	NO	YDS	LG	TD	PD	FF	FR	YDS	TK	S	Α	FF	FR	S	A	W/L	SCORE		
01/10	at Titans	S	6	5	1	0.0	0.0	0	0	0	0	0	0	0	0	0	0	0	0	0	0	0	0	0	0	W	20-13
01/16	at Bills	Р	1	1	0	1.0	6.0	1	6	1	0	0	0	0	0	0	0	0	0	0	0	0	0	0	0	L	3-17
2020 TO	020 TOTALS		7	6	1	1.0	6.0	1	6	1	0	0	0	0	0	0	0	0	0	0	0	0	0	0	0	1-1	

- Placed on Injured Reserve (knee) on 12/16/20
- Trace McSorley was selected by the Ravens in the sixth round (197th overall) of the 2019 NFL Draft

— CAREER HIGHLIGHTS —

- In 2020, played in his second- and third-career game, completing 3-of-10 passes for 90 yards and 1 TD, before being placed on Injured Reserve (knee) on 12/16/20
- Completed his first-career pass by finishing 2-of-6 for 77 yards and 1 TD at Pit. (12/2/20)...His 70-yard TD strike to WR Marquise Brown was the longest TD pass by a Ravens' QB since Lamar Jackson's 83-yarder in Week 1 of 2019
- Rushed for 1 yard to gain a key first down in his first-career NFL game in the 28-10 victory vs. Pit. (12/29/19)

- PERSONAL -

- Full name is Richard Thomas McSorley III
- Graduated with an accounting degree...Is also working on a second degree in journalism
- Son of Rick and Andrea McSorley...Father played football at the University of Richmond, and an uncle, Jeff McSorley, played football at Marshall
- Sister, Micaela, is a 2020 Penn State graduate

2020: (BALTIMORE RAVENS – 2/0, 0/0)

- Played in his second- and third-career game, completing 3of-10 passes for 90 yards and 1 TD, before being placed on Injured Reserve (knee) on 12/16
- Filled in for an injured QB Lamar Jackson (cramps) for most of two drives, converting a key third-and-10 pass to WR to Willie Snead IV late in the fourth quarter in the 47-42 win at Cle. (12/14)...Left the game with a knee injury
- Played in his second-career NFL game, completing his first-career pass by finishing 2-of-6 for 77 yards and 1 TD at Pit. (12/2)...His 70-yard TD strike to WR Marquise Brown was the longest TD pass by a Ravens' QB since Lamar Jackson's 83-yarder in Week 1 of 2019

2019: (BALTIMORE RAVENS – 1/0, 0/0)

- Rushed for 1 yard to gain a key first down in his first-career NFL game in the 28-10 victory vs. Pit. (12/29)
- Was a gameday inactive in Weeks 1-16

— COLLEGE —

- Holds Penn State career records for wins (31), completions (720), passing yards (9,899), passing TDs (77), total offense (11,596), rushing yards by a QB (1,697), rushing TDs by a QB (30), TDs responsible for (107), consecutive games with a TD pass (34), 300-yard games (10) and 200-yard games (28)
- Is the only Penn State QB and 14th in Big Ten history to throw for more than 9,000 career yards; the only QB in Penn State history with 50-plus TD passes; the only Penn State QB to produce multiple 80-yard completions in a career; the only PSU QB with multiple 3,000-yard passing seasons in a career
- One of seven QBs in Big Ten history to have back-to-back 3,000-yard passing seasons
- Owns the Top 2 spots in Nitanny Lions history for passing TDs in a season, ranking No. 1 with 29 in 2016 and No. 2 with 28 in 2017
- Joined QB Michael Robinson (2005: 2,350 passing, 806 rushing) as the only Penn State players with 2,000 passing and 700 rushing yards in a season
- Became the first Penn State player and 11th in Big Ten history to eclipse the 10,000-yard mark in total offense
- Set the Penn State QBs career rushing record with 1,697 career rushing yards, breaking the record previously held by Robinson (1,637; 2002-05)
- Finished his career ranked 21st in rushing yards in program history (1,697)
- One of two Penn State QBs with more than 1,000 rushing yards, joining Michael Robinson
- Finished his career with 30 rushing TDs, tied for fifth all time at PSII
- Earned second-team All-Big Ten by the AP (2017-18) and was a finalist for the Campbell Trophy, which honors the country's best football scholar-athlete (2018)
- Was also a Johnny Unitas Golden Arm Award finalist (2017-18), a Maxwell Award semifinalist (2018), a Manning Award finalist (2017) and a Davey O'Brien Award semifinalist (2017)
- Was a four-time Academic All-Big Ten selection (2015-18)

- HIGH SCHOOL -

- Was a rare four-year starter at quarterback at Briar Woods (Ashburn, VA) HS, helping his team to four Virginia State Championship games, winning three of them (2010-12)
- Led the Falcons to a 55-5 record, totaling 12,000-plus yards of offense and 150 TDs in his career
- Served as team captain as a junior and senior
- As a defensive back, made nearly 100 tackles and 9 INTs during his HS career

7 TRACE MCSORLEY

 Named Virginia Class 5A first-team All-State, All-Northern Region and All-Potomac District at QB and DB • Also lettered in basketball and lacrosse



— MCSORLEY'S COMMUNITY IMPACT —

- Participated in the Ravens' Signature Project with M&T Bank to renovate the facility and visit with children at the Webster Kendrick Boys & Girls Club in Baltimore (2019)
- Participated in Anthony Levine Sr.'s 10th Annual Home Run Derby & Softball Game with Ravens teammates (2019)
- Participated in Ravens' Inaugural Caw to Action a celebration of the NFL's Huddle for 100 efforts through sorting food donations at Baltimore's Meals on Wheels (2019)
- Supported the NFL and Ravens' PLAY 60 initiative, the movement for a more active generation, by participating in the team's PLAY 60 Salute to Service Military Kids Clinic with over 170 kids on the grounds of Fort Meade Military Base (2019)
- Visited with patients unable to go home for the holidays at MedStar Union Memorial Hospital (2019)
- Joined teammates to sign autographs and play games during the Ravens' A Purple Evening, the team's annual event dedicated to female fans (2019)
- Supported teammates' charitable endeavors through the Hayden Hurst Family Foundation Family Fundraiser (2019)

		1	TRACE	MCSOR	LEY'S N	IFL REC	GULAR	SEASO	N PA	SSING/	RUSHI	NG S	TATIS	TICS					
								PASS	SING							RUS	SHING		
DATE	TEAM	GP	GS	ATT.	CMP.	PCT.	YDS	AVG.	TD	INT.	LG	SK	LST	RATE	NO.	YDS.	AVG.	LG	TD
2019	Ravens	1	0	0	0	0.0	0	0.0	0	0	0	0	0	0.0	1	1	1.0	1	0
2020	Ravens	2	0	10	3	30.0	90	9.0	1	0	70t	0	0	97.9	5	17	3.4	9	0
TOTALS	3	3	0	10	3	30.0	90	9.0	1	0	70T	0	0	97.9	6	18	3.0	9	0

			TRA	CE MCS	ORLEY'S	S NFL P	OSTSE	ASON F	PASSI	NG/RU	SHIN	G STA	TISTIC	:S					
	PASSING															RUS	SHING		
DATE	TEAM	GP	GS	ATT.	CMP.	PCT.	YDS	AVG.	TD	INT.	LG	SK	LST	RATE	NO.	YDS.	AVG.	LG	TD
2019	Ravens	0	0	0	0	0.0	0	0.0	0	0	0	0	0	0.0	0	0	0.0	0	0
2020	Ravens	0	0	0	0	0.0	0	0.0	0	0	0	0	0	0.0	0	0	0.0	0	0
TOTALS	}	0	0	0	0	0.0	0	0.0	0	0	0	0	0	0.0	0	0	0.0	0	0

SINGLE-GAME HIGHS: QUARTERBACK

Pass Attempts
Pass Completions
Yards Passing
TD Passes


6 at Pittsburgh Steelers, Dec 02, 2020 2 at Pittsburgh Steelers, Dec 02, 2020 77 at Pittsburgh Steelers, Dec 02, 2020 1 at Pittsburgh Steelers, Dec 02, 2020 Long Passes Rush Attempts Rushing Yards Longest Runs 70t at Pittsburgh Steelers, Dec 02, 2020 3 at Pittsburgh Steelers, Dec 02, 2020 16 at Pittsburgh Steelers, Dec 02, 2020 9 at Pittsburgh Steelers, Dec 02, 2020

2020 GAME-BY-GAME REGULAR-SEASON STATISTICS (RAVENS)

			PASSING							RUSHING									
DATE	OPPONENT	P/S	ATT	CMP	YDS	PCT	Y/A	Y/C	TD	INT	LG	SK/YD	RATE	ATT	YDS	LG	TD	W/L	SCORE
09/13	Browns			ON INACTIVE LIST W									W	38-6					
09/20	at Texans							C	N INA	CTIVE	LIST							W	33-16
09/28	Chiefs							C	ON INA	CTIVE	LIST							L	20-34
10/04	at Washington			ON INACTIVE LIST W 31									31-17						
10/11	Bengals			ON INACTIVE LIST W 27									27-3						
10/18	at Eagles			ON INACTIVE LIST W 30-28									30-28						
11/01	Steelers													24-28					
11/08	at Colts			ON INACTIVE LIST W 24-10										24-10					
11/15	at Patriots							C	N INA	CTIVE	LIST							L	17-23
11/22	Titans							R	ESERVE	COVI	D-19							L	24-30+
12/02	at Steelers	Р	6	2	77	33.3	12.8	38.5	1	0	70t	0/0	121.5	3	16	9	0	L	14-19
12/08	Cowboys			DID NOT PLAY (NON-INJURY) W 34								34-17							
12/14	at Browns	Р	4	1	13	25.0	3.3	13.0	0	0	13	0/0	40.6	2	1	4	0	W	47-42
12/20	Jaguars			INJURED RESERVE W 40-14										40-14					
12/27	Giants			INJURED RESERVE W 27-13											27-13				
01/03	at Bengals			INJURED RESERVE W 38-3									38-3						
2020 TOTALS		2-0	10	3	90	30.0	9.0	30.0	1	0	70T	0/0	97.9	5	17	9	0	11-5	
+ - Overtime																			

7 TRACE MCSORLEY

			FASSING									KOSHING								
DATE	OPPONENT	P/S	ATT	CMP	YDS	PCT	Y/A	Y/C	TD	INT	LG	SK/YD	RATE	ATT	YDS	LG	TD	W/L	SCORE	
01/10	at Titans			INJURED RESERVE W 20-13												20-13				
01/16	at Bills		INJURED RESERVE L 3-17																	
2020 TOTALS		0-0	0	0	0	0.0	0.0	0.0	0	0	0	0/0	0.0	0	0	0	0	1-1		



 Signed by the Ravens as a rookie free agent on 5/3/19...Was one of two (OLB Otaro Alaka) undrafted RFAs to make the Ravens' Week 1 53-man roster

— CAREER HIGHLIGHTS —

- Blocks for a rushing attack that has topped 100 rushing yards in 39-consecutive games, marking the second-longest streak of its kind in NFL history (Pittsburgh – 43 games, 1974-77)
- In 2020, saw action in all 14 games (eight starts), seeing time at RG and center...Helped block for the NFL's No. 1 rushing attack (191.9 ypg), which produced the third-most yards (3,071) ever in a 16-game NFL season...Baltimore owned the seventh-best scoring offense (29.3 ppg) and fourth-best third-down offense (48.8%)...The Ravens also tallied a franchise-record 24 rushing TDs
- Started at RG and helped block for a rushing attack that totaled 110 ground yards and 2 TDs in the 24-10 win at Ind. (11/8/20)...Baltimore scored 17 unanswered in the second half to capture the victory and set an NFL record with its 31st-straight game scoring at least 20 points
- In 2019, helped the Ravens set new single-season franchise records for total TDs (64), points (531), rushing yards (3,296) and total net yards (6,521)...The Ravens also became the first team in league history to average at least 200 rushing (206.0) and 200 net passing (201.6) yards per game in a season

- PERSONAL -

- Both of Mekari's parents fled war-torn countries in the Middle East in the 1970s and immigrated to Los Angeles – his mother left Iran and his father is from Lebanon
- While at Cal, played with his older brother, Tony, who was a defensive lineman and is a current law student at UC Davis
- Last name pronounced: muh-CARE-ee

2020: (BALTIMORE RAVENS – 14/8, 2/2)

- Saw action in all 14 games (eight starts), seeing time at RG and center...Helped block for the NFL's No. 1 rushing attack (191.9 ypg), which produced the third-most yards (3,071) ever in a 16-game NFL season...Baltimore owned the seventh-best scoring offense (29.3 ppg) and fourth-best third-down offense (48.8%)...The Ravens also tallied a franchise-record 24 rushing TDs
- Started at center and helped block for an offense that totaled a postseason franchise-record 236 rushing yards and a 6.7 yards-per-carry mark in the 20-13 Wild Card Playoff win at Ten. (1/10/21)...Also helped the Ravens convert on 7-of-13 (54%) third downs

- Started at center before leaving with a back injury in the 27-13 win vs. NYG (12/27)...Helped block for an offense that totaled 249 rushing yards
- Started at center and helped block for an offense that totaled 250 passing yards and 159 rushing yards in the 40-14 win vs. Jax. (12/20)...Also helped the offense convert on 8-of-12 third downs and notch 40 points for the second-straight week
- Started at center and helped the offense produce 231 rushing yards and a franchise-tying 5 rushing TDs in the 47-42 win at Cle. (12/14)
- Started at center and helped the offense produce a seasonhigh 294 rushing yards (the fourth most in single-game franchise history), including a 2020 NFL single-game high 5 rushes of 20+ yards, vs. Dal. (12/8)
- Started at center for the first time this season vs. Ten. (11/22)...Helped push the pile on RB J.K. Dobbins' 1-yard TD run, giving Baltimore its first lead of the game
- Started at RG and helped block for a rushing attack that totaled 110 ground yards and 2 TDs in the 24-10 win at Ind. (11/8)...Baltimore scored 17 unanswered in the second half to capture the victory and set an NFL record with its 31ststraight game scoring at least 20 points
- Filled in at RG following T Ronnie Stanley's season-ending ankle injury vs. Pit. (11/1)...Helped the offense produce 265 rushing yards against the league's second-ranked run defense entering the game (68.8 yards)...Baltimore's 265 rushing yards marked the most the Ravens have had in a game vs. Pittsburgh and the most the Steelers have allowed since 1993 (267 vs. Seattle)
- Started at RG, filling in for the injured G Tyre Phillips (shoulder), and helped the Ravens produce 161 rushing yards on 24 attempts (6.7 avg) in the 27-3 win vs. Cin. (10/11)

2019: (BALTIMORE RAVENS – 11/5, 1/1)

- Became the starting center in Week 13, filling in for an injured Matt Skura...Helped Baltimore set an NFL record for single-season rushing yards (3,296) and produce the league's No. 1 scoring offense (33.2 ppg)
- Helped the Ravens set new single-season franchise records for total TDs (64), points (531), rushing yards (3,296) and total net vards (6,521)
- The Ravens also became the first team in league history to average at least 200 rushing (206.0) and 200 net passing (201.6) yards per game in a season
- Helped QB Lamar Jackson become the first player in NFL history with at least 350 passing yards and 100 rushing yards in a game (includes regular season and postseason) in the Divisional Playoff vs. Ten. (1/11/20)

65 PATRICK MEKARI

- Blocked for QB Lamar Jackson, who set a new single-season franchise record in passing TDs (36), in the 31-15 win at Cle. (12/22)...Jackson also rushed (103 yards) for his NFL recordextending fifth 100-yard game of the season
- Helped the Ravens set a new single-season franchise record for rushing yards in the 42-21 win vs. NYJ (12/12)...Blocked for QB Lamar Jackson, who set the NFL single-season rushing record for a QB and threw 5 TD passes in a game for the third time this season
- In his first-career start, helped set a new single-season franchise record for total TDs in the 20-17 win vs. SF (12/1)
- Saw his first extensive action under center while filling in for an injured Matt Skura (knee), helping the Ravens produce 480 yards of offense (including a season-best 285 rushing) in the 45-6 win at LAR (11/25)
- In his NFL debut, saw 23 snaps at guard and helped Baltimore set single-game franchise records in yards (643) and points (59) in the 59-10, season-opening victory at Mia. (9/8)...Protected QB Lamar Jackson, allowing him to register career highs in yards (324) and TDs (5) while producing a perfect 158.3 passer rating...Helped block for RB Mark Ingram II, who tallied 107 rushing yards and 2 TDs

— COLLEGE —

- Played in 34 games with 24 starts at Cal-Berkely, mostly at LT...Also played RT and RG
- Earned Associated Press second-team All-Pac-12 as a senior
- Earned honorable mention All-Pac-12 honors as a junior, helping protect QB Ross Bowers, who recorded the sixthmost passing yards (3,039) in school history, and RB Patrick Laird, who registered the 19th 1,000-yard rushing season in school history

- As a sophomore, contributed to an O-line that helped establish several single-season school records, including pass completions (383) and fewest turnovers (15)
- In his freshman season, helped Cal rank among the nation's leaders in passing offense (third, 4,892 yards) and total offense (eighth, 6,879 yards)...Helped QB Jared Goff break two Pac-12 single-season records when he passed for 4,719 yards and 43 TDs
- Majored in legal studies at Cal-Berkeley

— HIGH SCHOOL —

- Prepped at Westlake (Westlake Village, CA) HS, where he won two league championships
- Earned Marmonte League Co-Offensive Lineman of the Year honors as a senior for a team that finished 8-3 overall and 3-0 in conference play to win the Marmonte League, while reaching the first round of the Southern Section playoffs and ranking No. 22 in the state
- Also named first-team All-Pac 5, All-Southern Section, All-County, All-Marmonte League, honorable mention All-Area and his school's lineman of the year as a senior, when he helped anchor an O-line that paved the way for 4,677 total yards (425.2 ypg) including 2,269 on the ground (206.3 ypg)
- Played for a squad as a junior that finished 8-3 overall, 4-0 in the conference play to win the Marmonte League East title and reached the first round of the Southern Section playoffs



— MEKARI'S COMMUNITY IMPACT —

- Participated in the Ravens' Signature Project with M&T Bank to renovate the facility and visit with children at the Webster Kendrick Boys & Girls Club in Baltimore (2019)
- Participated in Ravens' Inaugural Caw to Action a celebration of the NFL's Huddle for 100 efforts through helping volunteers learn CPR at the Pimlico Public Safety Training Facility (2019)
- Supported the NFL and Ravens' PLAY 60 initiative, the movement for a more active generation, by participating in the team's PLAY 60 Salute to Service Military Kids Clinic with over 170 kids on the grounds of Fort Meade Military Base (2019)

				PATRICK MEKARI'S NFL REGULAR SEASON STATISTICS
DATE	TEAM	GP	GS	
2019	Ravens	11	5	
2020	Ravens	14	8	
NFL TO	TALS	25	13	
				PATRICK MEKARI'S NFL POSTSEASON STATISTICS
DATE	TEAM	GP	GS	
2019	Ravens	1	1	
2020	Ravens	2	2	
NFL TO	TALS	3	3	

65 PATRICK MEKARI

2020 GAME-BY-GAME REGULAR-SEASON STATISTICS (RAVENS)

DATE	OPPONENT	P/S		W/L	SCORE
09/13	Browns	Р		W	38-6
09/20	at Texans	Р		W	33-16
09/28	Chiefs	Р		L	20-34
10/04	at Washington	Р		W	31-17
10/11	Bengals	S		W	27-3
10/18	at Eagles	Р		W	30-28
11/01	Steelers	Р		L	24-28
11/08	at Colts	S		W	24-10
11/15	at Patriots	S		L	17-23
11/22	Titans	S		L	24-30+
12/02	at Steelers		RESERVE/COVID-19	L	14-19
12/08	Cowboys	S		W	34-17
12/14	at Browns	S		W	47-42
12/20	Jaguars	S		W	40-14
12/27	Giants	S		W	27-13
01/03	at Bengals		ON INACTIVE LIST	W	38-3
2020 TO	TALS	14-8		11-5	

+ - Overtime

2020 GAME-BY-GAME POSTSEASON STATISTICS (RAVENS)

	OPPONENT	P/S	W/L	
	at Titans	S	W	
)	at Bills	S	L	
T0	TALS	2-2	1-1	



216

- Signed a Reserve/Future contract with Baltimore on 1/18/21
- Was activated from the practice squad (COVID replacement elevation) on 12/2/20 at Pit.
- Signed to Baltimore's practice squad on 9/6/20 after being waived at the end of training camp on 9/5/20
- Signed with Baltimore on 3/26/20
- Waived by the Saints on 8/21/19
- Signed with New Orleans as a rookie free agent on 5/10/19

— CAREER HIGHLIGHTS —

 Has logged one career game, filling in for LS Morgan Cox, seeing 9 special teams snaps at Pit. (12/2/20)

- PERSONAL -

- Spent the abbreviated XFL season with the Tampa Bay Vipers in 2019, seeing action in five games
- In 2011, was selected in the 30th round of the Major League Baseball Draft by the Boston Red Sox...Played first and third base in Boston's minor league system for four years (2011-14)

2020: (BALTIMORE RAVENS - 1/0, 0/0)

 Made his NFL debut while filling in for LS Morgan Cox, seeing 9 special teams snaps at Pit. (12/2)...P Sam Koch netted 321 yards on 7 punts (45.9 avg.), 3 of which landed inside the Steelers' 20-yard line

— COLLEGE —

- · Appeared in 23 games in four years at Georgia
- In 2018, appeared in all 14 games as the Bulldogs' long snapper and was one of three winners of the team's Special Teams Most Improved Player award
- Saw action in the Bulldogs' first three games as the punt snapper in 2017 and appeared in both College Football Playoff games
- Played in four contests in 2016
- Graduated with a bachelor's degree in mathematics and finance

— HIGH SCHOOL —

- Prepped at Brookwood (Snellville, GA) HS, where he was named Gwinnett County and State Defensive Back of the Year as a senior
- Was also a two-time first-team All-State selection and Gwinnett County honoree, also earning Metro Atlanta All-Star honors
- Also played baseball in high school

			NICK MOORE'S NFL REGULAR SEASON STATISTICS
DATE	TEAM	GP	
2020	Ravens	1	
NFL TO	TALS	1	
			NICK MOORE'S NFL POSTSEASON STATISTICS
DATE	TEAM	GP	
2020	Ravens	0	
NFL TO	TALS	0	

- Acquired by the Ravens on 3/18/21 in exchange for an undisclosed 2022 draft choice
- Placed on Injured Reserve (foot) on 8/20/20
- Placed on Injured Reserve (back) on 11/18/19
- Originally selected by the Jacksonville Jaguars in the third round (69th overall) of the 2019 NFL Draft

— CAREER HIGHLIGHTS —

 Has played in four games (one start), totaling 3 receptions for 15 yards (all with Jacksonville)

- PERSONAL -

- Is an avid snowboarder
- Father, Rene, played college football for Cal Poly...Uncle, Clancy, was a defensive back for the Pittsburgh Steelers and St. Louis Cardinals...Second cousin, Darren, pitched for 20 seasons in the MLB

2020: (JACKSONVILLE JAGUARS – 0/0, INJURED RESERVE)

• Spent the entire season on Injured Reserve after suffering a foot injury in practice

2019: (JACKSONVILLE JAGUARS – 4/1, INJURED RESERVE)

 Appeared in four games (one start) before suffering a seasonending back injury in Week 11...Totaled 3 receptions for 15 yards on the season

- Caught a 5-yard pass in his first career start at Ind. (11/17)
- Saw action at TE and made his first-career reception a 6yard grab – vs. NYJ (10/27)
- Made his NFL debut, seeing 25 snaps on offense at Cin. (10/20)

— COLLEGE —

- Appeared in 49 games (36 starts) in four seasons with San Jose State, tallying 98 receptions for 1,067 yards and 7 TDs...Became the fourth tight end in school history with 1,000-plus career receiving yards
- Competed in the 2019 Senior Bowl...Ranked third nationally among FBS tight ends and led the team with 56 receptions during his senior campaign in 2018...Also produced 709 receiving yards and 4 TDs that season
- Was a three-time academic All-Mountain West award winner and recipient of the 2017 Arthur Ashe Jr. Sports Scholar Award
- Earned his degree in business administration

- HIGH SCHOOL -

- Prepped at Paso Robles (CA) HS, where he played tight end, defensive end and linebacker
- Also played forward for the basketball team

			JOSH O	LIVER'S NE	L REGULAR	? SEASON R	USHING/I	RECEIVIN	G STATISTI	ICS .			
					REC	EIVING				RUS	SHING		
DATE	TEAM	GP	GS	NO.	YDS.	AVG.	LG	TD	NO.	YDS.	AVG.	LG	TD
2019	Jaguars	4	1	3	15	5.0	6	0	0	0	0.0	0	0
2020	Jaguars	0	0	0	0	0.0	0	0	0	0	0.0	0	0
NEI TO	TALC	4	1	3	15	5.0	6	n	n	0	0.0	n	n

SINGLE-GAME HIGHS: RECEIVING

Receptions 1 at Indianapolis Colts, Nov 17, 2019

...2 more at 1.

Receiving Yards 6 vs. New York Jets, Oct 27, 2019

Longest Receptions All-Purpose Yards 6 vs. New York Jets, Oct 27, 2019 6 vs. New York Jets, Oct 27, 2019

- Signed a three-year contract extension (through 2022) with the Ravens on 12/28/19
- Acquired by the Ravens from the LA Rams on 10/15/19 in exchange for ILB Kenny Young and a 2020 fifth-round draft choice
- Traded by Kansas City to the LA Rams on 3/14/18
- Selected by Kansas City in the first round (18th overall) of the 2015 NFL Draft

— HONORS —

- Three-time Pro Bowler (2016-17, 2019)
- Associated Press first-team All-Pro (2016, 2019 DB)
- Associated Press second-team All-Pro (2015, 2019 CB)
- Associated Press Defensive Rookie of the Year (2015)
- NFL All-Rookie Team (2015)
- Three-time AFC Offensive Player of the Week (Week 15, 2017; Week 3, 2016; Week 15, 2015)

— CAREER HIGHLIGHTS —

- Since entering the NFL in 2015, Peters owns the league's most takeaways (39), INTs (31), INT-return yards (814), INT-return TDs (6) and defensive TDs (7), while his 86 PD stand as the second most during that span
- His 3 postseason INTs are tied for the most in the NFL since he entered the league in 2015
- In 2020, started all 14 games in which he played, registering 52 tackles (46 solo), 1 sack, 1 TFL, 1 QBH, 4 FFs, 2 FRs and a team-high 4 INTs...Helped Baltimore's defense rank No. 2 in both points allowed (18.9) and third-down efficiency (34.0%), also posting an NFL-high 25 FFs
- In 2019, totaled 39 tackles, 3 INTs (2 of which were returned for TDs) and 10 PD, helping Baltimore's defense rank No. 3 in points (17.6) and No. 4 in total yards (300.6) allowed per game...Tallied 5 total INTs for the season, producing NFL bests in INT return yards (210) and INT-TDs (3)...The Ravens' 6 defensive TDs tied (TB) for No. 1 in the NFL
- In his Ravens debut at Seattle (10/20/19), recorded a 67-yard INT-TD, marking his 25th-career INT and fifth-career pick-6
- In 2018, started all 16 regular season games in his first year with the Rams, finishing with 3 INTs for 107 yards, 43 tackles and 8 PD...Also started all three postseason contests and totaled a playoff career-high 7 tackles and 1 PD in Super Bowl LIII against New England
- In his rookie season (2015), recorded career highs in tackles (53), INTs (8), INT return yards (280, including 2 TDs) and PD (26)...Added 9 tackles, 1 INT and 3 PD in two playoff games

 On his first-career play from scrimmage, intercepted Texans QB Brian Hoyer (9/13/15)

- PERSONAL -

- Established the Fam 1st Family Foundation in 2011 with Josh Johnson and Marshawn Lynch to strengthen underprivileged vouth in Oakland, CA
- The foundation educates students in architecture and design, coding, music and entrepreneurship
- Marcus' father, Michael, is the head football coach at McClymonds (Oakland, CA) HS, leading Marcus' alma mater to three state championships over Michael's 35-year tenure (28 as an assistant & seven as head coach)...Michael has won several awards, including the 2020 National Coalition of Minority Football Coaches High School Coach of the Year, which honors a coach who has excelled on the field and used his position to advance diversity in the high school ranks by demonstrating integrity, character and excellence...Michael also earned the Cal-Hi State Small Schools Coach of the Year (2018) award, a year after Oakland honored him with a key to the city (2017)

2020: (BALTIMORE RAVENS – 14/14, 2/2)

- Started all 14 games in which he played, registering 52 tackles (46 solo), 1 sack, 1 TFL, 1 QBH, 4 FFs, 2 FRs and a team-high 4 INTs...Helped Baltimore's defense rank No. 2 in both points allowed (18.9) and third-down efficiency (34.0%), also posting an NFL-high 25 FFs
- Posted 4 solo tackles and a pivotal fourth-quarter INT in the 20-13 Wild Card Playoff win at Ten. (1/10/21)...Also helped limit the Titans to 4-of-12 (33%) on third down and 158 net passing yards
- Registered 1 solo tackle an INT in the end zone in the 38-3 win at Cin. (1/3/21), helping limit the Bengals' passing attack to 48 yards, marking the fewest net passing yards allowed in Ravens single-game franchise history...The defense held starting QB Brandon Allen to a passer rating of 0.0, marking the third time in franchise history that feat has been accomplished (Nathan Peterman 9/9/18; Eli Manning 12/12/04)...Baltimore registered its fifth-consecutive victory to earn the franchise's third-straight playoff berth
- Registered 6 solo tackles and 2 PD at Pit. (12/2)...Also helped stop Pittsburgh short of the end zone on 3-of-4 goalto-go possessions

24 MARCUS PETERS

- Registered 5 tackles (4 solo), 1 INT and 1 FF in the 24-10 win at Ind. (11/8)...His FF was gathered by S Chuck Clark and returned 65 yards for a TD...Baltimore's defense pitched a second-half shutout to help secure the team's 10thconsecutive road victory...It marked Peters' fifth-career game with at least 1 INT and 1 FF, and he became the first NFL defender with two-such performances this season
- Produced 5 tackles (3 solo), 1 PD, 1 FF and 1 FR vs. Pit. (11/1)...Also helped limit the league's third-best third-down offense entering the game (51.1%) to 3-of-9 (33%)
- Recorded his first-career sack, 1 INT and 1 FF in the 27-3 win vs. Cin. (10/11)...Became the fourth Raven to produce at least 1 sack, 1 INT and 1 FF in a single game (Eric Weddle 2017, Corey lvy 2006 and Chad Williams 2005)...Baltimore had five different DBs record at least 1 sack, marking the first time in NFL history that this feat has been accomplished
- Recovered the CB Marlon Humphrey FF in the 31-17 win at Was. (10/4)...Also helped limit Washington to 4-of-13 (31%) on third down
- Recorded his 28th-career interception in the 33-16 win at Hou. (9/20), adding to his league-leading total since joining the NFL in 2015...Also helped limit the Texans' offense to 5of-14 (36%) on third down, en route to Baltimore's 14thconsecutive regular season victory
- Collected 3 solo tackles and 1 PD in the season-opening win vs. Cle. (9/13)...Helped limit Pro Bowl WRs Jarvis Landry and Odell Beckham Jr. to a combined 8 receptions for 83 yards

2019: (BALTIMORE RAVENS / LA RAMS – 16/15, 1/1)

- After joining the Ravens via trade (LAR) in Week 7, totaled 39 tackles, 3 INTs (2 of which were returned for TDs) and 10 PD, helping Baltimore's defense rank No. 3 in points (17.6) and No. 4 in total yards (300.6) allowed per game...Tallied 5 total INTs for the season, producing NFL bests in INT return yards (210) and INT-TDs (3)...The Ravens' 6 defensive TDs tied (TB) for No. 1 in the NFL
- Registered 4 tackles and 3 PD, including a game-clinching fourth-down stop near Baltimore's goal line with 1-minute remaining, helping the Ravens clinch their secondconsecutive playoff berth in the 24-17 victory at Buf. (12/8)
- Led the team with 8 tackles and recorded his third INT as a Raven (returned for 22 yards) for a defense that held the Rams to 221 total yards in the 45-6 win at LAR (11/25)
- Registered 3 tackles and 1 PD, helping limit the Texans to 232 total yards in the 41-7 victory vs. Hou. (11/17)
- Posted 6 tackles and his third INT-TD return of the season, intercepting Bengals QB Ryan Finley and sprinting to the end zone for an 89-yard score, in the 49-13 win at Cin. (11/10)
- Started his second contest as a Raven and had a team-high 8 tackles, adding 1 PD, in the 37-20 victory vs. NE (11/3)
- In his Ravens debut, recorded a 67-yard INT-TD, marking his 25th-career INT and fifth-career pick-six, in the 30-16 win at Sea. (10/20)

2018: (LOS ANGELES RAMS - 16/16, 3/3)

- Started all 16 regular season games and three postseason contests in his first season with the Rams and fourth as a pro...Returned an INT for a TD in his Rams debut and finished with 3 INTs for 107 yards on the season...Totaled 43 total tackles (33 solo), while adding 8 PD and 1 QBH
- In Super Bowl LIII, posted a playoff career-high 7 tackles (5 solo) and 1 PD against NE (2/3/19)
- Recorded 3 tackles (2 solo), helping limit the Saints to 290 total yards in the NFC Championship at NO (1/20/19)
- Started his fifth postseason contest, recording 1 TFL and 1 PD in the Divisional Playoff vs. Dal. (1/12/19)
- Snagged an INT and returned it 48 yards, while also tallying 3 solo tackles and 1 PD at Chi. (12/9)
- Intercepted Chiefs QB Patrick Mahomes in the fourth quarter to help preserve a 54-51 win vs. KC (11/19)
- Played all 52 defensive snaps and recorded 6 tackles (5 solo) for a defense that held the Packers to 2-for-9 (22%) on third down vs. GB (10/28)
- Posted 5 tackles (1 solo) and 1 PD, while helping limit Seahawks QB Russell Wilson to only 13 total completions at Sea. (10/7)
- Appeared in all 74 defensive snaps and totaled 6 solo tackles Min. (9/27)
- In his first game as a Ram, recorded 1 INT and returned it 50 yards for a TD...The fourth-quarter pick-6 helped seal a 33-13, Week 1 victory at Oak. (9/10)

2017: (KANSAS CITY CHIEFS – 14/14, 1/1)

- Peters started all 14 games played in his third season in the NFL...Finished the season with 46 tackles (42 solo), 5 INTs, 4 FFs, 2 FRs and 9 PD
- Recorded 1 PD, 1 FF and 1 FR vs. Mia. (12/24)
- Earned AFC Defensive Player of the Week Honors after tallying 2 INTs against Chargers QB Philip Rivers, returning the INTs 74 total yards...Added 1 FF, 3 solo tackles and 3 PD vs. LAC (12/16)
- Recorded 1 INT, 1 PD, 1 FF and 1 FR, returning it 45 yards in a victory Den. (10/30)
- Intercepted QB Ben Roethlisberger, returning the pick 16 yards vs. Pit. (10/15)...Added 2 PD and 3 solo tackles
- Recorded 1 INT and returned it 38 yards, while adding 3 solo tackles, including 1 TFL, for a defense that held Chargers QB Philip Rivers to 20-for-40 (50%) passing and intercepted him 3 times at LAC (9/24)

2016: (KANSAS CITY CHIEFS – 15/15, 1/1)

- Earned first-team All-Pro Honors and named to his secondconsecutive Pro Bowl after finishing his second season with 45 tackles (35 solo), 6 INTs, 20 PD, 3 FRs and 1 FF
- Grabbed 1 INT and returned it 16 yards, while also recording 3 tackles (2 solo) and 2 PD at SD (1/1/17)

24 MARCUS PETERS

- Registered 6 tackles (5 solo), 4 PD, 1 FF and 1 FR, returning the fumble 10 yards in a victory where Chiefs K Cairo Santos hit a FG to win the game as time expired at Car. (11/13)
- Tied a career high with 7 solo tackles and 1 FR Jax. (11/6)
- Recovered 1 fumble and returned it 21 yards vs. NO (10/23)
- Recorded fifth INT of the season, adding 2 tackles (1 solo) and 1 PD at Oak. (10/16)
- Posted 2 INTs for a second-straight week (becoming the first player to have two-consecutive weeks of at least 2 INTs since then-Seahawks CB Richard Sherman (12/15/13 -12/22/13), and added 2 PD vs. NYJ (9/25)
- Snared 2 INTs and returned them a combined 47 yards. including a 28-yard long return at Hou. (9/18)...Also posted 4 PD and 7 tackles (2 solo)

2015: (KANSAS CITY CHIEFS – 16/16, 2/2)

- Named AP Defensive Rookie of the Year, earning his first trip to the Pro Bowl and PFWA All-Rookie Team honors following his rookie campaign...Tallied a league-high 8 INTs (tied with S Reggie Nelson), 60 tackles (53 solo), 26 PD and 1 FF
- Recorded his eighth-career INT and returned it 46 yards vs. Cle. (12/27)...Added 2 PD and 1 solo tackle
- Snagged 2 INTs and returned them a combined 93 yards, including a 90-yard long TD return for his second pick-6 of the season at Bal. (12/20)...Finished with 4 PD and 3 tackles (2 solo)
- Recorded 6 solo tackles and 1 INT which he returned 58 vards at Oak. (12/6)...Added 2 PD and 1 FF

- Snared 1 INT and returned it 28 yards, adding 2 solo tackles and 2 PD in a 29-13 victory over QB Peyton Manning and the Broncos at Den. (11/15)
- Posted 6 solo tackles, 1 INT and 2 PD at Min. (10/18)
- Recorded 7 solo tackles, including 1 TFL vs. Chi. (10/11)
- Intercepted Broncos QB Peyton Manning at Arrowhead Stadium and returned it 55 yards for a TD for his first-career pick-6 vs. Den. (9/17)...Finished with 5 solo tackles and 4 PD
- On his first-career play from scrimmage, intercepted Texans QB Brian Hoyer vs. Hou. (9/13)...Also tallied 7 tackles (5 solo) and 3 PD

— COLLEGE —

- Played in 34 games (27 starts) in three years at Washington
- Recorded 129 tackles (95 solo), 9.5 TFL, 1 sack, 11 INTs returned for 72 yards, including 1 TD...Added 35 PD, 3 FRs, 1 FF and 1 QB pressure
- Named to NFL.com's Midseason All-American team in 2014
- Redshirted his freshman season in 2011

— HIGH SCHOOL —

- Attended McClymonds (Oakland, CA) HS...Named the MVP of the Oakland Athletic League as a senior in 2010...Led McClymonds to a 12-0 season as a senior, the first-ever perfect season in school history...Tallied 7 INTs as a senior and also scored 6 TDs via kick or punt return
- Named first-team All-State by Rivals.com and ESPN.com... Named No. 30 cornerback in the nation and No. 43 prospect (all positions) in California by *Rivals.com*



— PETERS' COMMUNITY IMPACT —

- Formed, established and currently serves as VP of the Fam 1stFamilyFoundation. The foundation targets impacting the lives of disenfranchised youth in Peters' hometown of Oakland, CA
- Core foundation programs include educating minority youth about the professions of architecture and design, coding and computer science, culinary training, music producing and beat making and entrepreneurial ventures... Unfinished Learning a capstone program of the foundation assists students with homework and ensures that they understand grade level content
- Joined fellow teammate Jimmy Smith to provide Thanksgiving meals and turkeys for families at Zion Baptist Church (2020)
- Hosted Thanksgiving Dinner in partnership with Hatahway-Sycamores Child and Family Services (2019)
- Joined former NFL player Marshawn Lynch to hosted Fam 1stFamilyFoundation and All-Pro SAAIF-Fam 1stFamilyFoundation Football Camp in San Salvador, El Salvador (2019)
- Hosted Fam 1stFamilyFoundation Day Party (2019)
- Hosted 4th Annual It Take A Village Carnival for students and families of McClymonds High School in Oakland, California (2016-19)
- Joined Fam 1stFamilyFoundation @ the Strike Bowling event (2019)
- Los Angeles Rams Community Impact Player of the Week (2018)
- Participated in the Rams' school visit and purchased backpacks filled with school supplies for 300 of Los Angeles Unified School District's Century Park Elementary school students (2018)
- Donated 300 coats to members of Gregg/Klice Community Center in Kansas City (2017)
- Purchased three sets of football uniforms for McClymonds High School
- Funded spring break trip for 30 McClymonds High School students to go to Africa



24 MARCUS PETERS

			М	ARCL	IS PE	TER:	S' NF	L REI	GULA	R SEA	SON	DEFE	NSIV	E STA	ATIS	TICS										
							TAC	KLES					NTER	CEPTIC	ONS		FU	MBL	ES			ST			MIS	С
DATE	TEAM	GP	GS	TK	S	Α	TFL	YDS	SK	YDS	QBH	NO	YDS	LG	TD	PD	FF	FR	YDS	TK	S	Α	FF	FR	S	Α
2015	Chiefs	16	16	60	53	7	2	4	0.0	0.0	0	8	280	90t	2	26	1	0	0	0	0	0	0	0	0	0
2016	Chiefs	15	15	45	35	10	0	0	0.0	0.0	0	6	63	28	0	20	1	3	31	0	0	0	0	0	0	0
2017	Chiefs	14	14	46	42	4	2	1	0.0	0.0	0	5	137	62	0	9	4	2	45	0	0	0	0	0	0	0
2018	Rams	16	16	43	33	10	0	0	0.0	0.0	1	3	107	50t	1	8	0	0	0	0	0	0	0	0	0	0
2019	Rams	6	6	14	9	5	1	8	0.0	0.0	0	2	32	32t	1	4	0	1	0	0	0	0	0	0	0	0
							Wer	nt from	L.A.	Rams 1	to Balt	imore														
2019	Ravens	10	9	39	31	8	0	0	0.0	0.0	0	3	178	89t	2	10	0	0	0	0	0	0	0	0	0	0
2019	TOTAL	16	15	53		13			0.0	0.0			210	89t		14										
2020	Ravens	14	14	52	46	6	1	2	1.0	10.0	1	4	17	12	0	9	4	2	-3	0	0	0	0	0	0	0
NFL TO	TALS	91	90	299	249	50	6	15	1.0	10.0	2	31	814	90T	6	86	10	8	73	0	0	0	0	0	0	0

				MA	RCU5	i PE	TERS'	NFL	POS'	TSEA!	SON D	EFEI	ISIVE	STA	TIST	ICS										
							TAC	CKLES				ı	NTERC	EPTI	ONS		FU	MBL	ES			ST			MIS	C
DATE	TEAM	GP	GS	TK	S	Α	TFL	YDS	SK	YDS	QBH	NO	YDS	LG	TD	PD	FF	FR	YDS	TK	S	Α	FF	FR	S	Α
2015	Chiefs	2	2	9	6	3	0	0	0.0	0.0	0	1	2	2	0	3	0	0	0	0	0	0	0	0	0	0
2016	Chiefs	1	1	6	4	2	0	0	0.0	0.0	0	0	0	0	0	1	0	0	0	0	0	0	0	0	0	0
2017	Chiefs	1	1	4	4	0	2	3	0.0	0.0	0	1	28	28	0	1	0	0	0	0	0	0	0	0	0	0
2018	Rams	3	3	11	8	3	1	1	0.0	0.0	0	0	0	0	0	2	0	0	0	0	0	0	0	0	0	0
2019	Ravens	1	1	2	2	0	1	1	0.0	0.0	0	0	0	0	0	1	0	0	0	0	0	0	0	0	0	0
2020	Ravens	2	2	9	7	2	0	0	0.0	0.0	0	1	13	13	0	1	0	0	0	0	0	0	0	0	0	0
NFL TO	TALS	10	10	41	31	10	4	5	0.0	0.0	0	3	43	28	0	9	0	0	0	0	0	0	0	0	0	0

SINGLE-GAME HIGHS: DEFENSIVE

Total Tackles 8 at Los Angeles Rams, Nov 25, 2019

...1 more at 8.

Sacks 1.0 vs. Cincinnati Bengals, Oct 11, 2020 Passes Defensed 4 at Carolina Panthers, Nov 13, 2016

...3 more at 4.

Forced Fumbles 1 at Cleveland Browns, Dec 14, 2020

...9 more at 1.

Fumble Recoveries 1 vs. Pittsburgh Steelers, Nov 01, 2020

...7 more at 1.

Tackles For Loss 1 at New England Patriots, Nov 15, 2020

...5 more at 1.

Interceptions 2 vs. Los Angeles Chargers, Dec 16, 2017

...3 more at 2.

Interception Return Yards 93 at Baltimore Ravens, Dec 20, 2015

2020 GAME-BY-GAME REGULAR-SEASON STATISTICS (RAVENS)

						T/	ACKLES	S			IN	ITERC	EPTI	ONS		FU	MBL	ES			ST			MIS	С		
DATE	OPPONENT	P/S	TK	S	Α	SK	YDS	TFL	YDS	QBH	NO	YDS	LG	TD	PD	FF	FR	YDS	TK	S	Α	FF	FR	S	Α	W/L	SCORE
09/13	Browns	S	3	3	0	0.0	0.0	0	0	0	0	0	0	0	1	0	0	0	0	0	0	0	0	0	0	W	38-6
09/20	at Texans	S	3	2	1	0.0	0.0	0	0	0	1	9	9	0	2	0	0	0	0	0	0	0	0	0	0	W	33-16
09/28	Chiefs	S	4	3	1	0.0	0.0	0	0	0	0	0	0	0	0	0	0	0	0	0	0	0	0	0	0	L	20-34
10/04	at Washington	S	2	2	0	0.0	0.0	0	0	0	0	0	0	0	0	0	1	-3	0	0	0	0	0	0	0	W	31-17
10/11	Bengals	S	4	4	0	1.0	10.0	0	0	1	1	12	12	0	1	1	0	0	0	0	0	0	0	0	0	W	27-3
10/18	at Eagles	S	3	3	0	0.0	0.0	0	0	0	0	0	0	0	0	0	0	0	0	0	0	0	0	0	0	W	30-28
11/01	Steelers	S	5	3	2	0.0	0.0	0	0	0	0	0	0	0	1	1	1	0	0	0	0	0	0	0	0	L	24-28
11/08	at Colts	S	5	4	1	0.0	0.0	0	0	0	1	-4	-4	0	1	1	0	0	0	0	0	0	0	0	0	W	24-10
11/15	at Patriots	S	3	3	0	0.0	0.0	1	2	0	0	0	0	0	0	0	0	0	0	0	0	0	0	0	0	L	17-23
11/22	Titans	S	3	3	0	0.0	0.0	0	0	0	0	0	0	0	0	0	0	0	0	0	0	0	0	0	0	L	24-30+
12/02	at Steelers	S	6	6	0	0.0	0.0	0	0	0	0	0	0	0	2	0	0	0	0	0	0	0	0	0	0	L	14-19
12/08	Cowboys	S	5	5	0	0.0	0.0	0	0	0	0	0	0	0	0	0	0	0	0	0	0	0	0	0	0	W	34-17
12/14	at Browns	S	5	4	1	0.0	0.0	0	0	0	0	0	0	0	0	1	0	0	0	0	0	0	0	0	0	W	47-42
12/20	Jaguars										01	N INA	CTIVE	ELIST	Γ											W	40-14
12/27	Giants										01	ANI V	CTIVE	ELIST	Γ											W	27-13
01/03	at Bengals	S	1	1	0	0.0	0.0	0	0	0	1	0	0	0	1	0	0	0	0	0	0	0	0	0	0	W	38-3
2020 TO	TALS	14-14	52	46	6	1.0	10.0	1	2	1	4	17	12	0	9	4	2	-3	0	0	0	0	0	0	0	11-5	

^{+ -} Overtime

						T	ACKLE	S			ll.	NTERC	EPT	ONS		FU	IMBL	ES			ST			MIS	C		
DATE	OPPONENT	P/S	TK	S	Α	SK	YDS	TFL	YDS	QBH	NO	YDS	LG	TD	PD	FF	FR	YDS	TK	S	Α	FF	FR	S	A	W/L	SCORE
01/10	at Titans	S	4	4	0	0.0	0.0	0	0	0	1	13	13	0	1	0	0	0	0	0	0	0	0	0	0	W	20-13
01/16	at Bills	S	5	3	2	0.0	0.0	0	0	0	0	0	0	0	0	0	0	0	0	0	0	0	0	0	0	L	3-17
2020 TO	TALS	2-2	9	7	2	0.0	0.0	0	0	0	1	13	13	0	1	0	0	0	0	0	0	0	0	0	0	1-1	

- Activated from Injured Reserve/Designated to Return on 11/30/20
- Placed on Injured Reserve (ankle) on 11/3/20
- Tyre Phillips was selected by the Ravens in the third round (106th overall) of the 2020 NFL Draft...Was the fourth player picked by Baltimore in the third round (DT Justin Madubuike, WR Devin Duvernay and LB Malik Harrison)

— CAREER HIGHLIGHTS —

- Saw action in 12 games (eight starts) between RG and RT during his rookie campaign in 2020...Helped block for the NFL's No. 1 rushing attack (191.9 ypg), which produced the third-most yards (3,071) ever in a 16-game NFL season...Baltimore owned the seventh-best scoring offense (29.3 ppg) and fourth-best third-down offense (48.8%)...The Ravens also tallied a franchise-record 24 rushing TDs
- Saw action at RT and helped block for an offense that totaled a franchise-record 404 rushing yards in the 38-3 win at Cin. (1/3/21)...The 404 rushing yards stand as the fourth most in an NFL game since 1950 and the second most since the 1970 merger
- Made his NFL debut and first-career start in the seasonopening win vs. Cle. (9/13)...Helped block for QB Lamar Jackson, who completed 20-of-25 (80%) passes for 275 yards and 3 TDs, producing a 152.1 passer rating

— PERSONAL —

- Is an accomplished musician who plays the piano and trumpet...Began playing piano at the age of 3
- Much of his musical talent was acquired playing the keyboard at church, where his father, James, is a pastor
- Would like to someday work as an occupational therapist for children with special needs
- Graduated with a degree in human development and family sciences from Mississippi State

2020: (BALTIMORE RAVENS – 12/8, 2/2)

Saw action in 12 games (eight starts) between RG and RT during his rookie campaign...Helped block for the NFL's No. 1 rushing attack (191.9 ypg), which produced the third-most yards (3,071) ever in a 16-game NFL season...Baltimore owned the seventh-best scoring offense (29.3 ppg) and fourth-best third-down offense (48.8%)...The Ravens also tallied a franchise-record 24 rushing TDs

- Started at RT in his postseason debut and helped block for an offense that totaled a postseason franchise-record 236 rushing yards and a 6.7 yards-per-carry mark in the 20-13 Wild Card Playoff win at Ten. (1/10/21)...Also helped the Ravens convert on 7-of-13 (54%) third downs
- Saw action at RT and helped block for an offense that totaled a franchise-record 404 rushing yards in the 38-3 win at Cin. (1/3/21)...The 404 rushing yards stand as the fourth most in an NFL game since 1950 and the second most since the 1970 merger...Baltimore registered its fifth-consecutive victory to earn the franchise's third-straight playoff berth...Blocks for a rushing attack that has topped 100-rushing yards in 39consecutive games, marking the second-longest streak of its kind in NFL history
- Saw action at RT and helped block for an offense that totaled 249 rushing yards in the 27-13 win vs. NYG (12/27)
- Saw action at RT and helped block for an offense that totaled 250 passing yards and 159 rushing yards in the 40-14 win vs. Jax. (12/20)...Also helped the offense convert on 8-of-12 third downs and notch 40 points for the second-straight week
- Started at RT and helped the offense produce 231 rushing yards and a franchise-tying 5 rushing TDs in the 47-42 win at Cle. (12/14)
- Started at RT and helped the offense produce a season-high 294 rushing yards (the fourth most in single-game franchise history), including a 2020 NFL single-game high 5 rushes of 20+ yards, vs. Dal. (12/8)
- Started at RG vs. Pit (11/1), before leaving the game in the first quarter with an ankle injury...Did not return
- Started at RG and helped the offense produce 182 rushing yards on 37 carries (4.9 avg) in the 30-28 win at Phi. (10/18)...Helped QB Lamar Jackson (108) record his seventhcareer 100-yard rushing game
- Helped pave the way for Baltimore's rushing attack to gain 230 yards in the 33-16 win at Hou. (9/20)...Also blocked for QB Lamar Jackson, who completed 18-of-24 passes (75%) for 204 yards and 1 TD
- Made his NFL debut and first-career start in the season-opening win vs. Cle. (9/13)...Helped block for QB Lamar Jackson, who completed 20-of-25 (80%) passes for 275 yards and 3 TDs, producing a 152.1 passer rating...Jackson also added a team-high 45 rushing yards on 7 carries (6.4 avg.)

— COLLEGE —

 Played in 26 career games (13 starts) at Mississippi State, where in 2019, he developed into one of the SEC's top offensive linemen

VETERANS

74 TYRE PHILLIPS

- In his first starting season (2019) at MSU, started all 13 games at LT, seeing action in a team-high 821 snaps (819 at LT and 2 at LG)
- In 2019, earned the highest offensive grade among MSU Olinemen and the second-highest offensive grade on the team from *Pro Football Focus College* (80.1)
- Prior to joining MSU, spent two seasons (2015-16) playing guard for a record-breaking East Mississippi Community College offense
- Was a member of the National Football Foundation Hampshire Honor Society (2020), participated in the Senior Bowl (2020) and was three-time Fall SEC Academic Honor Roll recipient (2017-19)

- HIGH SCHOOL -

- Prepped at Grenada (MS) HS, where he played basketball but didn't play a full season of football until his senior year
- For much of his high school career, played trumpet in the marching band during halftime of football games

				TYRE PHILLIPS' NFL REGULAR SEASON STATISTICS
DATE	TEAM	GP	GS	
2020	Ravens	12	8	
NFL TO	TALS	12	8	
				TYRE PHILLIPS' NFL POSTSEASON STATISTICS
DATE	TEAM	GP	GS	
2020	Ravens	2	2	
NFL TO	TALS	2	2	

2020 GAME-BY-GAME REGULAR-SEASON STATISTICS (RAVENS)

DATE	OPPONENT	P/S		W/L	SCORE
09/13	Browns	S		W	38-6
09/20	at Texans	S		W	33-16
09/28	Chiefs	S		L	20-34
10/04	at Washington	S		W	31-17
10/11	Bengals		ON INACTIVE LIST	W	27-3
10/18	at Eagles	S		W	30-28
11/01	Steelers	S		L	24-28
11/08	at Colts		INJURED RESERVE	W	24-10
11/15	at Patriots		INJURED RESERVE	L	17-23
11/22	Titans		INJURED RESERVE	L	24-30+
12/02	at Steelers	Р		L	14-19
12/08	Cowboys	S		W	34-17
12/14	at Browns	S		W	47-42
12/20	Jaguars	Р		W	40-14
12/27	Giants	Р		W	27-13
01/03	at Bengals	Р		W	38-3
2020 TO	TALS	12-8		11-5	

^{+ -} Overtime

ATE	OPPONENT	P/S	W/L	S
01/10	at Titans	S	W	2
01/16	at Bills	S	L	3
2020 TO	TALS	2-2	1-1	

 Ben Powers was selected by the Baltimore Ravens in the fourth round (123rd overall) of the 2019 NFL Draft...Was the second (RB Justice Hill and CB Iman Marshall) of three picks in the round

— CAREER HIGHLIGHTS —

- Blocks for a rushing attack that has topped 100 rushing yards in 39-consecutive games, marking the second-longest streak of its kind in NFL history (Pittsburgh – 43 games, 1974-77)
- Appeared in all 16 games (seven starts) in 2020, helping block for the NFL's No. 1 rushing attack (191.9 ypg), which produced the third-most yards (3,071) ever in a 16-game NFL season...Baltimore owned the seventh-best scoring offense (29.3 ppg) and fourth-best third-down offense (48.8%)...The Ravens also tallied a franchise-record 24 rushing TDs
- Saw action at right guard in his first-career NFL game in the 28-10 victory vs. Pit. (12/29/19)...Helped the Ravens set a new NFL single-season team record for rushing yards (3,296) by producing 223 against the Steelers

- PERSONAL -

- Powers' draft selection was announced by the late Mo Gaba, a then-13-year-old Ravens' superfan who survived cancer three times, became blind at the age of nine months and passed away in July 2020 following his fourth battle with the disease...The inspirational Gaba became the first person ever to read an NFL Draft pick using Braille (2019)...The draft card is on display at the Hall of Fame in Canton, OH, where Gaba's legacy will live on forever
- Majored in management at Oklahoma
- Is best friends with former Ravens T Orlando Brown Jr.

2020: (BALTIMORE RAVENS – 16/7, 2/2)

- Appeared in all 16 games (seven starts), helping block for the NFL's No. 1 rushing attack (191.9 ypg), which produced the third-most yards (3,071) ever in a 16-game NFL season... Baltimore owned the seventh-best scoring offense (29.3 ppg) and fourth-best third-down offense (48.8%)...The Ravens also tallied a franchise-record 24 rushing TDs
- Started at RG in his postseason debut and helped block for an offense that totaled a postseason franchise-record 236 rushing yards and a 6.7 yards-per-carry mark in the 20-13 Wild Card Playoff win at Ten. (1/10/21)...Also helped the Rayens convert on 7-of-13 (54%) third downs

- Started at RG and helped block for an offense that totaled a franchise-record 404 rushing yards in the 38-3 win at Cin. (1/3/21)...The 404 rushing yards stand as the fourth most in an NFL game since 1950 and the second most since the 1970 merger...Baltimore registered its fifth-consecutive victory to earn the franchise's third-straight playoff berth
- Started at RG and helped block for an offense that totaled 249 rushing yards in the 27-13 win vs. NYG (12/27)
- Started at RG and helped block for an offense that totaled 250 passing yards and 159 rushing yards in the 40-14 win vs. Jax. (12/20)...Also helped the offense convert on 8-of-12 third downs and notch 40 points for the second-straight week
- Started at RG and helped the offense produce 231 rushing yards and a franchise-tying 5 rushing TDs in the 47-42 win at Cle. (12/14)
- Started at RG and helped the offense produce a season-high 294 rushing yards (the fourth most in single-game franchise history), including a 2020 NFL single-game high 5 rushes of 20+ yards, vs. Dal. (12/8)
- Made his first-career start (RG), blocking for an offense that produced 129 rushing yards vs. Ten. (11/22)...Helped push the pile on RB J.K. Dobbins' 1-yard TD run, giving Baltimore its first lead of the game
- Saw time at RG, filling in for the injured G Tyre Phillips (shoulder) and helped the Ravens produce 161 rushing yards on 24 attempts (6.7 avg) in the 27-3 win vs. Cin. (10/11)

2019: (BALTIMORE RAVENS – 1/0, 0/0)

- Saw action at right guard in his first-career NFL game in the 28-10 victory vs. Pit. (12/29)...Helped the Ravens set a new NFL single-season team record for rushing yards (3,296) by producing 223 against the Steelers
- Was a gameday inactive in Weeks 1-16

— COLLEGE —

- A three-year starter at Oklahoma, Powers appeared in 38 career games (35 starts) for the Sooners
- A versatile guard who played primarily on the left side
- Member of an offensive line that earned the 2018 Joe Moore Award, given to the most outstanding 0-line in college football
- Blocked for two Heisman Trophy-winning quarterbacks in Kyler Murray (2018) and Baker Mayfield (2017)
- Appeared in the College Football Playoffs with Oklahoma in each of his last two seasons (2017-18)

72 BEN POWERS

Awarded first-team All-Big 12 (2018), AFCA first-team All-America (2018), FWAA first-team All-America (2018), Sporting News first-team All-America (2018), Walter Camp first-team All-America (2018), Outland Trophy Semifinalist (2018), second-team All-Big 12 (2016-17), first-team Academic All-Big 12 (2016-18)

- HIGH SCHOOL -

- Prepped at Kapaun Mt. Carmel (Wichita, KS) HS, where he lettered in football
- Did not receive any major collegiate offers coming out of high school, but reinvented himself in one year at Butler CC and became a highly-sought-after Division I prospect
- Was the state runner-up in wrestling (285 pounds) after only two years of competing



— POWERS' COMMUNITY IMPACT —

- Participated in the Ravens' Signature Project with M&T Bank to renovate the facility and visit with children at the Webster Kendrick Boys & Girls Club in Baltimore (2019)
- Participated in Ravens' Inaugural Caw to Action a celebration of the NFL's Huddle for 100 efforts through Sorting Food donations at Anne Arundel County Food Bank

				BEN POWERS' NFL REGULAR SEASON STATISTICS
				BER I DWELS HE REDUCAN SEASON STATISTICS
DATE	TEAM	GP	GS	
2019	Ravens	1	0	
2020	Ravens	16	7	
NFL TO	TALS	17	7	
				BEN POWERS' NFL POSTSEASON STATISTICS
DATE	TEAM	GP	GS	
2019	Ravens	0	0	
2020	Ravens	2	2	
NFL TO	TALS	2	2	

2020 GAME-BY-GAME REGULAR-SEASON STATISTICS (RAVENS)

DATE	OPPONENT	P/S	W/L	SCORE
09/13	Browns	Р	W	38-6
09/20	at Texans	Р	W	33-16
09/28	Chiefs	Р	L	20-34
10/04	at Washington	Р	W	31-17
10/11	Bengals	Р	W	27-3
10/18	at Eagles	Р	W	30-28
11/01	Steelers	Р	L	24-28
11/08	at Colts	Р	W	24-10
11/15	at Patriots	Р	L	17-23
11/22	Titans	S	L	24-30+
12/02	at Steelers	S	L	14-19
12/08	Cowboys	S	W	34-17
12/14	at Browns	S	W	47-42
12/20	Jaguars	S	W	40-14
12/27	Giants	S	W	27-13
01/03	at Bengals	S	W	38-3
2020 TC	TALS	16-7	11-5	

^{+ -} Overtime

	OPPONENT	P/S	W/L	
0	at Titans	S	W	
/16	at Bills	S	L	
020 TO	TALS	2-2	1-1	

 James Proche II was selected by the Ravens in the sixth round (201st overall) of the 2020 NFL Draft

— HONORS —

PFWA All-Rookie Team as a punt returner (2020)

— CAREER HIGHLIGHTS —

- Saw action in 14 games as a rookie in 2020, contributing mostly on special teams (as the primary punt returner for most of the year)...Returned 23 punts for 198 yards (8.6 avg), while adding 1 reception for 14 yards...Earned PFWA All-Rookie special teams honors
- Registered his first-career NFL catch, gaining 14 yards on a third-and-7 in the third guarter vs. Ten. (11/22/20)
- In his NFL debut, posted 2 PRs for 26 yards, including a 17-yarder, in the season-opening win vs. Cle. (9/13/20)

— PERSONAL —

- Mentored by Hall of Fame CB Deion Sanders...Spent two years at Prime Prep Academy (TX), co-founded by Sanders, before transferring to DeSoto (TX) HS for his senior year of high school
- Nickname is "Channel 3"
- Is an avid photographer
- · Originally grew up playing soccer
- · Graduated with a degree in sociology
- Last name is pronounced: pro-SHAY

2020: (BALTIMORE RAVENS – 14/0, 0/0)

 Saw action in 14 games as a rookie, contributing mostly on special teams (as the primary punt returner for most of the year)...Returned 23 punts for 198 yards (8.6 avg), while adding 1 reception for 14 yards...Earned PFWA All-Rookie special teams honors

- Registered his first-career NFL catch, gaining 14 yards on a third-and-7 in the third quarter vs. Ten. (11/22)
- In his NFL debut, posted 2 PRs for 26 yards, including a 17-yarder, in the season-opening win vs. Cle. (9/13)

— COLLEGE —

- Appeared in 50 games (41 starts) in his four-year career as a Mustang (2016-19)
- He set SMU career records for receptions (301), receiving yards (3,949), receiving TDs (39), all-purpose yards (4,996) and consecutive games with a receiving TD (12)
- In 2019, registered an FBS-leading 111 reception
- Also tallied a team-high 1,225 receiving yards (13th in FBS) and 15 TDs (fourth in FBS) in 2019
- As a junior in 2018, led the AAC and was in the Top 12 nationally in receptions per game (7.8, fifth), receiving TDs (12, eighth), receiving yards per game (99.9, 10th) and receiving yards (1,199, 12th)
- Tallied 31 KORs (615 yards) and 50 PRs (382 yards) in four seasons at Southern Methodist
- Averaged 13.1 yards per catch and 79.0 receiving yards per game during his SMU career
- Grabbed an 86-yard reception at UCF, tying for the sixthlongest pass play in school history
- Was named Dave Campbell's Texas Football Offensive Player of the Year (2019) and earned first-team All-AAC (2018-19) honors...Was also named a Biletnikoff Award semifinalist (2019), Earl Campbell Tyler Rose Award semifinalist (2019) and freshman All-American honorable mention by Campus Insiders (2016)

- HIGH SCHOOL -

- Finished his prep career at DeSoto (TX) HS, where he caught 18 passes for 335 yards and 1 TD in just seven games in 2014...Added 15 PRs for 227 yards and 1 TD
- A four-star ESPN recruit who ranked as the nation's No. 38 wideout and the No. 52 player in Texas by ESPN.com

		J	AMES PR	ROCHE II'S	NFL REGUL	AR SEASOI	N RUSHIN	G/RECEIV	ING STATI	STICS					
	RECEIVING RUSHING														
DATE	TEAM	GP	GS	NO.	YDS.	AVG.	LG	TD	NO.	YDS.	AVG.	LG	TD		
2020	Ravens	14	0	1	14	14.0	14	0	0	0	0.0	0	0		
NFL TO	TALS	14	0	1	14	14.0	14	0	0	0	0.0	0	0		

			JAMES	PROCHE II	'S NFL POS	TSEASON F	RUSHING/F	RECEIVIN	G STATISTI	CS .			
							RU:	SHING					
DATE	TEAM	GP	GS	NO.	YDS.	AVG.	LG	TD	NO.	YDS.	AVG.	LG	TD
2020	Ravens	0	0	0	0	0.0	0	0	0	0	0.0	0	0
NFL TO	TALS	0	0	0	0	0.0	0	0	0	0	0.0	0	0

11 JAMES PROCHE II

			JAMES PI	ROCHE II'S I	NFL REGUL	.AR SEAS	ON RETURI	I STATIST	ICS			
			KICKOF	F RETURNS				PUNT RETU	IRNS			
DATE	TEAM	RET.	YDS.	AVG.	LG	TD	NO.	FC	YDS.	AVG.	LG	TD
2020	Ravens	0	0	0.0	0	0	23	16	198	8.6	20	0
NFL TO	TALS	0	0	0.0	0	0	23	16	198	8.6	20	0

			JAMES I	PROCHE II'S	NFL POST	SEASON I	RETURN ST.	ATISTICS							
	KICKOFF RETURNS PUNT RETURNS														
DATE	TEAM	RET.	YDS.	AVG.	LG	TD	NO.	FC	YDS.	AVG.	LG	TD			
2020	Ravens	0	0	0.0	0	0	0	0	0	0.0	0	0			
NFL TO	TALS	0	0	0.0	0	0	0	0	0	0.0	0	0			

SINGLE-GAME HIGHS: RUSHING/RECEIVING

Receptions Receiving Yards Longest Receptions All-Purpose Yards 1 vs. Tennessee Titans, Nov 22, 2020 14 vs. Tennessee Titans, Nov 22, 2020 14 vs. Tennessee Titans, Nov 22, 2020 43 at Philadelphia Eagles, Oct 18, 2020

Punt Return Yards Longest Punt Return

Fair Catches

Punt Returns

3 at New England Patriots, Nov 15, 2020 ...1 more at 3. 43 at Philadelphia Eagles, Oct 18, 2020

43 at Philadelphia Eagles, Oct 18, 2020 20 vs. Jacksonville Jaguars, Dec 20, 2020 5 at Philadelphia Eagles, Oct 18, 2020

2020 GAME-BY-GAME REGULAR-SEASON STATISTICS (RAVENS)

				REC	EIVING				RUS	SHING				
DATE	OPPONENT	P/S	NO.	YDS.	AVG.	LG	TD	NO.	YDS.	AVG.	LG	TD	W/L	SCORE
09/13	Browns	Р	0	0	0.0	0	0	0	0	0.0	0	0	W	38-6
09/20	at Texans	Р	0	0	0.0	0	0	0	0	0.0	0	0	W	33-16
09/28	Chiefs	Р	0	0	0.0	0	0	0	0	0.0	0	0	L	20-34
10/04	at Washington	Р	0	0	0.0	0	0	0	0	0.0	0	0	W	31-17
10/11	Bengals	Р	0	0	0.0	0	0	0	0	0.0	0	0	W	27-3
10/18	at Eagles	Р	0	0	0.0	0	0	0	0	0.0	0	0	W	30-28
11/01	Steelers	Р	0	0	0.0	0	0	0	0	0.0	0	0	L	24-28
11/08	at Colts	Р	0	0	0.0	0	0	0	0	0.0	0	0	W	24-10
11/15	at Patriots	Р	0	0	0.0	0	0	0	0	0.0	0	0	L	17-23
11/22	Titans	Р	1	14	14.0	14	0	0	0	0.0	0	0	L	24-30+
12/02	at Steelers	Р	0	0	0.0	0	0	0	0	0.0	0	0	L	14-19
12/08	Cowboys	Р	0	0	0.0	0	0	0	0	0.0	0	0	W	34-17
12/14	at Browns	Р	0	0	0.0	0	0	0	0	0.0	0	0	W	47-42
12/20	Jaguars	Р	0	0	0.0	0	0	0	0	0.0	0	0	W	40-14
12/27	Giants					10	I INACTIVE	E LIST					W	27-13
01/03	at Bengals					10	I INACTIVE	E LIST					W	38-3
2020 TO	TALS	14-0	1	14	14.0	14	0	0	0	0.0	0	0	11-5	

^{+ -} Overtime

				REC	EIVING				RU	SHING						
DATE	OPPONENT	P/S	NO.	YDS.	AVG.	LG	TD	NO.	YDS.	AVG.	LG	TD	W/L	SCORE		
01/10	at Titans					01				W	20-13					
01/16	at Bills			ON INACTIVE LIST W 20- ON INACTIVE LIST L 3-1												
2020 TO	PIATO	0-0	0	n	0.0	n	Λ	n	٨	0.0	Λ	n	1.1			

11 JAMES PROCHE II

2020 GAME-BY-GAME REGULAR-SEASON STATISTICS (RAVENS)

				KICKOFF	RETURNS					PUNT RETI	JRNS				
DATE	OPPONENT	P/S	RET	YDS	AVG	LG	TD	NO	FC	YDS	AVG	LG	TD	W/L	SCORE
09/13	Browns	Р	0	0	0.0	0	0	2	0	26	13.0	17	0	W	38-6
09/20	at Texans	Р	0	0	0.0	0	0	1	2	8	8.0	8	0	W	33-16
09/28	Chiefs	Р	0	0	0.0	0	0	1	0	16	16.0	16	0	L	20-34
10/04	at Washington	Р	0	0	0.0	0	0	3	2	28	9.3	13	0	W	31-17
10/11	Bengals	Р	0	0	0.0	0	0	3	2	10	3.3	10	0	W	27-3
10/18	at Eagles	Р	0	0	0.0	0	0	5	0	43	8.6	11	0	W	30-28
11/01	Steelers	Р	0	0	0.0	0	0	1	3	15	15.0	15	0	L	24-28
11/08	at Colts	Р	0	0	0.0	0	0	2	0	13	6.5	9	0	W	24-10
11/15	at Patriots	Р	0	0	0.0	0	0	0	3	0	0.0	0	0	L	17-23
11/22	Titans	Р	0					1	1	7	7.0	7	0	L	24-30+
12/02	at Steelers	Р	0	0	0.0	0	0	2	2	9	4.5	9	0	L	14-19
12/08	Cowboys	Р	0	0	0.0	0	0	0	1	0	0.0	0	0	W	34-17
12/14	at Browns	Р	0	0	0.0	0	0	0	0	0	0.0	0	0	W	47-42
12/20	Jaguars	Р	0	0	0.0	0	0	2	0	23	11.5	20	0	W	40-14
12/27	Giants						ON INA	CTIVE LIST	Г					W	27-13
01/03 at Bengals							ON INA	CTIVE LIST	Г					W	38-3
2020 TC	TALS	14-0	0	0	0.0	0	0	23	16	198	8.6	20	0	11-5	

+ - Overtime

				KICKOFF	RETURNS					PUNT RETU	JRNS				
DATE	OPPONENT	P/S	RET	YDS	AVG	LG	TD	NO	FC	YDS	AVG	LG	TD	W/L	SCORE
01/10	at Titans						ON INA	CTIVE LIST	•					W	20-13
01/16	at Bills						ON INA	CTIVE LIST	•					L	3-17
2020 TC	2020 TOTALS 0-0		0	0	0.0	0	0	0	0	0	0.0	0	0	1-1	



 Patrick Queen was selected by the Ravens in the first round (28th overall) of the 2020 NFL Draft

— HONORS —

- PFWA All-Rookie Team (2020)
- AFC Defensive Player of the Week (Week 5, 2020)

— CAREER HIGHLIGHTS —

- Started all 16 games in which he played in as a rookie in 2020, posting a team-high 105 tackles (65 solo), 3 sacks, 9 TFL, 10 QBHs, 2 FFs, 2 FRs, 1 INT and 1 PD...Returned one of his FRs 53 yards for a TD...Helped Baltimore's defense rank No. 2 in both points allowed (18.9) and third-down efficiency (34.0%), also posting an NFL-high 25 FFs...Also earned PFWA All-Rookie honors
- In 2020, was the NFL's only defender with at least 70 tackles, 3 sacks, 2 FFs, 2 FRs, 1 INT and 1 defensive TD
- Became the first rookie since at least 2000 (when data became available) to record at least 100 tackles (105), 2 sacks (3), 1 FF (2) and 1 defensive TD (1)
- At 21 years, 1 month, became the second-youngest Raven ever to start a game (Jamal Lewis in 2000; 21 years, 18 days), in the season-opening win vs. Cle. (9/13/20)

- PERSONAL -

- Father, Dwayne, played CB at Nicholls State
- Following LSU's National Championship victory, the town of New Road, LA, held a parade for Queen and presented him with a key to the city (2020)...Queen was honored along with good friend and former high school teammate Stephen Guidry, who attended Mississippi State and was signed as an undrafted free agent by the Dallas Cowboys
- Player he most enjoys facing in the NFL is former LSU teammate and current Bengals QB Joe Burrow, who was selected No. 1 overall in the 2020 draft
- Was a standout high school baseball player (left fielder) and considered walking on to LSU's baseball team
- Pre-game ritual is to listen to Phil Collins' "In the Air Tonight" just prior to walking out on the field
- Grew up a fan of Ray Lewis and always dreamed about playing for the Ravens' defense
- New Ravens teammate QB Lamar Jackson labeled Queen as "Ray Lewis Jr." following the team's first-round selection via an Instagram live
- Spent many summers training with his father, who would have Patrick do sled pulls on a Mississippi River levee
- Majored in sport administration at LSU

2020: (BALTIMORE RAVENS – 16/16, 2/1)

- Started all 16 games in which he played in as a rookie, posting a team-high 105 tackles (65 solo), 3 sacks, 9 TFL, 10 QBHs, 2 FFs, 2 FRs, 1 INT and 1 PD...Returned one of his FRs 53 yards for a TD...Is the first rookie since at least 2000 (when data became available) to record at least 100 tackles (105), 2 sacks (3), 1 FF (2) and 1 defensive TD (1)...Helped Baltimore's defense rank No. 2 in both points allowed (18.9) and third-down efficiency (34.0%), also posting an NFL-high 25 FFs...Also earned PFWA All-Rookie honors
- Made his postseason debut in the 20-13 Wild Card Playoff win at Ten. (1/10/21)...Posted 2 solo tackles and 1 QBH, helping limit Tennessee to 4-of-12 (33%) on third down and hold Derrick Henry to 40 rushing yards on 18 carries (2.2 ypc)
- Registered 4 tackles (2 solo) and 1 TFL in the 38-3 win at Cin. (1/3/21), helping limit the Bengals' passing attack to 48 yards, marking the fewest net passing yards allowed in Ravens single-game franchise history...The defense held starting QB Brandon Allen to a passer rating of 0.0, marking the third time in franchise history that feat has been accomplished (Nathan Peterman 9/9/18; Eli Manning 12/12/04)...Baltimore registered its fifth-consecutive victory to earn the franchise's third-straight playoff berth
- Tallied 6 tackles (4 solo), 1 sack, a team-high 3 TFL and 2 QBHs in the 40-14 win vs. Jax. (12/20)...Recorded his sack on a fourth-and-5 shotgun play, forcing a turnover on downs...The offense capitalized with a TD on the ensuing possession...Also helped limit Jacksonville's rushing attack to 62 yards on 22 carries (2.8 avg)
- Produced 5 tackles (3 solo) and his first-career INT vs. Dal. (12/8)...On the first play following the INT, WR Miles Boykin secured a career-long 38-yard TD reception
- Tallied a team-high 9 tackles (5 solo), including 1 TFL, at NE (11/15)...Stopped QB Cam Newton 2 yards in the backfield on a third down late in the game, giving Baltimore the ball back and one last opportunity with 1:05 left
- Earned AFC Defensive Player of the Week Honors after a standout performance in which he tied for the team lead with 9 tackles (6 solo) and recorded 1 sack, 1 FF and 2 FRs, including a 52-yard FR-TD, in the 27-3 win vs. Cin. (10/11)...Became the second Ravens rookie to record a sack, FF and FR in a game, joining OLB Terrell Suggs, who accomplished the feat three times during his 2003 Defensive Rookie of the Year campaign...Also became the second NFL defender since 1987 to post 9-plus tackles, at least 2 FRs, 1 sack and 1 defensive TD in a game (ILB Demeco Ryans)

6 PATRICK QUEEN

- Totaled a career-high 12 tackles (9 solo) and 3 TFL in the 31-7 win at Was. (10/4)...His 3 TFL are the highest output by a Ravens' rookie since LB C.J. Mosley (3 at NO on 11/24/14)...Also helped limit Washington to 4-of-13 (31%) on third down
- Tallied a team-high 9 tackles (7 solo) in the 33-16 win at Hou. (9/20)...Also helped limit the Texans' offense to 5-for-14 (36%) on third down, en route to Baltimore's 14th-consecutive regular season victory
- At 21 years, 1 month, became the second-youngest Raven ever to start a game (Jamal Lewis in 2000; 21 years, 18 days), in the season-opening win vs. Cle. (9/13)...Tallied a team-high 8 tackles (4 solo), 1 sack and 1 FF in his NFL debut...The FF set up RB J.K. Dobbins' 2-yard TD, which was part of Baltimore's 17 points off turnovers

— COLLEGE —

- In 41 career games (16 starts), posted 131 tackles (59 solo), 17.5 TFL, 4 sacks, 3 PD, 1 INT and 1 FR
- In his final season (2019) at LSU, tallied a career-high 85 tackles, including 12 TFL and 3 sacks
- Helped lead LSU to a 42-25 victory in the 2020 CFP National Championship Game and an undefeated (15-0) season

- Seven of LSU's 15 wins came against teams ranked in the Top 10
- Helped LSU produce the country's sixth-best third-down defense (29.6%) and rank 31st in total defense (343.5 ypg allowed) in 2019
- A versatile linebacker who was mentored in 2018 by LSU All-American and Butkus Award winner Devin White, who currently plays for Tamp Bay
- Was named Defensive MVP of the 2020 CFP National Championship Game

— HIGH SCHOOL —

- Was a four-year starter for Livonia (LA) HS, playing both LB and RB
- Tabbed as a finalist for the 2016 Warrick Dunn Award, which is presented to the high school Player of the Year in the Baton Rouge area
- A 3A state champ and 2015 All-State selection, he totaled 1,487 rushing yards and 19 TDs...Also finished with 66 tackles, 7 TFL and 6 PD...Racked up 1,731 all-purpose yards his senior season after adding 255 receiving yards
- Was a four-year starter for the baseball team, batting .380 as the team's leadoff hitter and left fielder



NFL TOTALS

— QUEEN'S COMMUNITY IMPACT —

Hosted his inaugural youth football camp in Livonia, LA (2021)

3

Participated in the Ravens' virtual celebration video for students from the Class of 2020

			PA	ATRIC	K QI	JEEN	l'S NF	L REI	GUL	AR SE	'ASOI	I DE	FENS	IVE S	STAT	ISTI	CS									
							TACI	KLES					INTER	RCEP	TIONS	;	F	UMBL	.ES			ST			MIS	С
DATE	TE TEAM GP GS TK S A TFL YDS SK YD 20 Ravens 16 16 105 65 40 9 19 3.0 17.) YD:	S LO	; TD	PC	FF	FR	YDS	TK	S	Α	FF	FR	S	Α
2020	Ravens	16	16	105	65	40	9	19	3.0	17.0	10		1 (0 () 0	2	2 2	. 2	53	1	1	0	0	0	0	0
NFL TO	TALS	16	16	105	65	40	9	19	3.0	17.0	10	1	1 (0 () 0	2	2 2	2	53	1	1	0	0	0	0	0
				PATI	RICK	QUE	EN'S I		POST	TSEA!	SON C	EFE	NSIVI	E ST.	ATIS:	TICS										
							TACK	LES					NTERC	EPTI	ONS		FU	MBLE	S			<u>ST</u>			MIS	C
DATE	TEAM	GP	GS	TK	S	A T	FL YD	os s	SK Y	YDS	QBH	NO	YDS	LG	TD	PD	FF	FR	YDS	TK	S	Α	FF	FR	S	Α
2020	Ravens	2	1	4	3	1	0	0 0	.0	0.0	1	0	0	0	0	0	0	0	0	0	0	0	0	0	0	0

SINGLE-GAME HIGHS: DEFENSIVE

0.0

0.0

0

Total Tackles 12 at Washington, Oct 04, 2020

Sacks 1.0 vs. Jacksonville Jaguars, Dec 20, 2020

...2 more at 1.0.

Passes Defensed 1 vs. Dallas Cowboys, Dec 08, 2020

...1 more at 1.

Forced Fumbles 1 vs. Cincinnati Bengals, Oct 11, 2020

...1 more at 1.

Fumble Recoveries
Tackles For Loss

Tackles For Loss

Interceptions
Special Teams Tackles

2 vs. Cincinnati Bengals, Oct 11, 2020 3 vs. Jacksonville Jaguars, Dec 20, 2020

VETERANS

0

 \dots 1 more at 3.

1 vs. Dallas Cowboys, Dec 08, 2020 1 at Pittsburgh Steelers, Dec 02, 2020

6 PATRICK QUEEN

2020 GAME-BY-GAME REGULAR-SEASON STATISTICS (RAVENS)

						TA	CKLES	;			II.	ITERC	EPTI	ONS		FU	MBL	ES			ST			MIS	C		
DATE	OPPONENT	P/S	TK	S	Α	SK	YDS	TFL	YDS	QBH	NO	YDS	LG	TD	PD	FF	FR	YDS	TK	S	Α	FF	FR	S	Α	W/L	SCORE
09/13	Browns	S	8	4	4	1.0	7.0	1	7	1	0	0	0	0	0	1	0	0	0	0	0	0	0	0	0	W	38-6
09/20	at Texans	S	9	7	2	0.0	0.0	0	0	1	0	0	0	0	0	0	0	0	0	0	0	0	0	0	0	W	33-16
09/28	Chiefs	S	4	4	0	0.0	0.0	0	0	0	0	0	0	0	0	0	0	0	0	0	0	0	0	0	0	L	20-34
10/04	at Washington	S	12	9	3	0.0	0.0	3	3	0	0	0	0	0	0	0	0	0	0	0	0	0	0	0	0	W	31-17
10/11	Bengals	S	9	6	3	1.0	6.0	0	0	1	0	0	0	0	0	1	2	53	0	0	0	0	0	0	0	W	27-3
10/18	at Eagles	S	2	2	0	0.0	0.0	0	0	2	0	0	0	0	1	0	0	0	0	0	0	0	0	0	0	W	30-28
11/01	Steelers	S	4	3	1	0.0	0.0	0	0	0	0	0	0	0	0	0	0	0	0	0	0	0	0	0	0	L	24-28
11/08	at Colts	S	4	3	1	0.0	0.0	0	0	0	0	0	0	0	0	0	0	0	0	0	0	0	0	0	0	W	24-10
11/15	at Patriots	S	9	5	4	0.0	0.0	1	2	0	0	0	0	0	0	0	0	0	0	0	0	0	0	0	0	L	17-23
11/22	Titans	S	9	3	6	0.0	0.0	0	0	1	0	0	0	0	0	0	0	0	0	0	0	0	0	0	0	L	24-30+
12/02	at Steelers	S	8	5	3	0.0	0.0	0	0	0	0	0	0	0	0	0	0	0	1	1	0	0	0	0	0	L	14-19
12/08	Cowboys	S	5	3	2	0.0	0.0	0	0	0	1	0	0	0	1	0	0	0	0	0	0	0	0	0	0	W	34-17
12/14	at Browns	S	8	3	5	0.0	0.0	0	0	0	0	0	0	0	0	0	0	0	0	0	0	0	0	0	0	W	47-42
12/20	Jaguars	S	6	4	2	1.0	4.0	3	7	2	0	0	0	0	0	0	0	0	0	0	0	0	0	0	0	W	40-14
12/27	Giants	S	4	2	2	0.0	0.0	0	0	2	0	0	0	0	0	0	0	0	0	0	0	0	0	0	0	W	27-13
01/03	at Bengals	S	4	2	2	0.0	0.0	1	0	0	0	0	0	0	0	0	0	0	0	0	0	0	0	0	0	W	38-3
2020 TO	TALS	16-16	105	65	40	3.0	17.0	9	19	10	1	0	0	0	2	2	2	53	1	1	0	0	0	0	0	11-5	

+ - Overtime

						T.	ACKLE	ES			II.	NTERC	EPT	IONS		FU	JMBL	.ES			ST			MIS	C		
DATE	OPPONENT	P/S	TK	S	Α	SK	YDS	TFL	YDS	QBH	NO	YDS	LG	TD	PD	FF	FR	YDS	TK	S	Α	FF	FR	S	Α	W/L	SCORE
01/10	at Titans	Р	2	2	0	0.0	0.0	0	0	1	0	0	0	0	0	0	0	0	0	0	0	0	0	0	0	W	20-13
01/16	at Bills	S	2	1	1	0.0	0.0	0	0	0	0	0	0	0	0	0	0	0	0	0	0	0	0	0	0	L	3-17
2020 TO	TALS	2-1	4	3	1	0.0	0.0	0	0	1	0	0	0	0	0	0	0	0	0	0	0	0	0	0	0	1-1	



- Signed a two-year contract extension (through 2021) with the Ravens on 12/3/19
- Signed with the Ravens as a rookie free agent on 5/5/17

— HONORS —

• Two-time Pro Bowler (2019-20)

— CAREER HIGHLIGHTS —

- Blocks for a rushing attack that has topped 100 rushing yards in 39-consecutive games, marking the second-longest streak of its kind in NFL history (Pittsburgh – 43 games, 1974-77)
- Earning his second-straight Pro Bowl selection in 2020, appeared in 15 games (10 starts) at FB, helping block for the NFL's No. 1 rushing attack (191.9 ypg), which produced the third-most yards (3,071) ever in a 16-game NFL season... Baltimore owned the seventh-best scoring offense (29.3 ppg) and fourth-best third-down offense (48.8%)...The Ravens also tallied a franchise-record 24 rushing TDs
- Has the ability to play on both sides of the ball as a fullback and defensive linemam...Has appeared in 1,011 offensive snaps and 231 defensive snaps throughout his career)
- In 2019, established himself as a key contributor on offense and defense...Recorded 8 receptions for 47 yards and 1 TD and served as a dominant blocker, helping Baltimore post the NFL's No. 1 scoring offense (33.2 ppg)
- In 2019, the Ravens set new single-season franchise records for total TDs (64), points (531), rushing yards (3,296) and total net yards (6,521)...Also helped the Ravens set a new NFL single-season team record for rushing yards (3,296)
- Tallied 9 tackles, 1 sack, 1 PD and 1 FF, helping Baltimore's defense rank No. 3 in points (17.6) and No. 4 in yards (300.6) allowed per game in 2019
- Tallied his first-career sack in the victory at Cin. (11/10/19)
- Helped Baltimore set single-game franchise records in yards (643) and points (59) in the 59-10, season-opening victory at Mia. (9/8/19)
- Made his first-career start as a defensive lineman, posting 1 tackle for a defense that registered 10 TFL, 8 PD and 5 sacks at Cle. (10/7/18)
- Scored on a 3-yard TD pass from QB Joe Flacco, marking the first TD of Ricard's career and helping the Ravens produce a season high in points in the 44-20 victory vs. Det. (12/3/17)
- Made his first-career catch in a 40-0 win vs. Mia. (10/26/17)

- PERSONAL -

 Nicknamed "Project Pat" by his teammates because he plays both offense and defense...His nickname is also "Pancake Pat," as given by his teammates due to his dominant blocking

- During the 2018 season, started a social media food-review series, joining a different teammate each week for a meal at a Baltimore restaurant
- Was an economics major at Maine

2020: (BALTIMORE RAVENS – 15/10, 2/2)

- Earning his second-straight Pro Bowl selection, appeared in 15 games (10 starts) at FB, helping block for the NFL's No. 1 rushing attack (191.9 ypg), which produced the third-most yards (3,071) ever in a 16-game NFL season...Baltimore owned the seventh-best scoring offense (29.3 ppg) and fourth-best third-down offense (48.8%)...The Ravens also tallied a franchise-record 24 rushing TDs
- Started at FB and helped block for an offense that totaled a
 postseason franchise-record 236 rushing yards and a 6.7
 yards-per-carry mark in the 20-13 Wild Card Playoff win at
 Ten...Also posted 3 receptions for 26 yards and helped the
 Ravens convert on 7-of-13 (54%) third downs
- Started at FB and helped block for an offense that totaled a franchise-record 404 rushing yards in the 38-3 win at Cin. (1/3/21)...The 404 rushing yards stand as the fourth most in an NFL game since 1950 and the second most since the 1970 merger...Baltimore registered its fifth-consecutive victory to earn the franchise's third-straight playoff berth
- Started at FB and helped block for an offense that totaled 249 rushing yards in the 27-13 win vs. NYG (12/27)
- Started at FB and helped the offense produce 231 rushing yards and a franchise-tying 5 rushing TDs in the 47-42 win at Cle. (12/14)
- Started at FB and helped the offense produce a season-high 294 rushing yards (the fourth most in single-game franchise history), including a 2020 NFL single-game high 5 rushes of 20+ yards, vs. Dal. (12/8)
- Helped block for a rushing attack that totaled 265 rushing yards against the league's second-ranked run defense entering the game (68.8 yards) vs. Pit. (11/1)...Baltimore's 265 rushing yards were the most the Ravens have had in a game vs. Pittsburgh and the most the Steelers have allowed since 1993 (267 vs. Seattle)
- Caught a 1-yard TD, marking the fourth receiving TD of his career, in the 33-16 win at Hou. (9/20)...Also blocked for Baltimore's rushing attack, which gained 230 yards

2019: (BALTIMORE RAVENS – 16/7, 1/0)

• Established himself as a key contributor on offense and defense...Recorded 8 receptions for 47 yards and 1 TD and served as a dominant run-blocker, helping Baltimore produce the No. 1 scoring offense (33.2 ppg) and set new single-season franchise records for total TDs (64), points (531), rushing yards (3,296) and total net yards (6,521)

42 PATRICK RICARD

- Also helped the Ravens set a new NFL single-season team record for rushing yards (3,296)
- Tallied 9 tackles, 1 sack, 1 PD and 1 FF, helping Baltimore's defense rank No. 3 in points (17.6) and No. 4 in yards (300.6) allowed per game
- Blocked a Jets' FG attempt, notching the Ravens' second blocked kick of the season, in the 42-21 win vs. NYJ (12/12)...Helped Baltimore set a new single-season team record in rushing yards and assisted QB Lamar Jackson in recording the most rushing yards for a QB in NFL singleseason history (1,206 on the year)
- Caught 3 passes for 27 yards, including a career-long 10-yarder, and helped the defense limit the Texans to 232 total yards, in the 41-7 victory vs. Hou. (11/17)
- Tallied his first-career sack in the 49-13 win at Cin. (11/10)
- Totaled 4 tackles and sacked QB Ryan Finley (-10 yards), forcing a fumble recovered by OLB Tyus Bowser, who returned it for a 33-yard TD, in the 49-13 win at Cin. (11/10)...Also recorded a key block on RB Mark Ingram II's 1yard rushing TD, helping the Ravens produce 379 total yards
- Posted a career-long 8-yard reception and contributed on defense and special teams in the 37-20 victory vs. NE (11/3)...Was also a marquee blocker for Baltimore's run game, which racked up 210 rushing yards
- Recorded 1 tackle and 1 QBH for a "D" that held the Cardinals to 20 rushing yards in the 23-17 win vs. Ari. (9/15)...Also posted 3 yards on 1 reception
- Tallied his third-career TD on a 1-yard pass from QB Lamar Jackson in the 59-10, season-opening victory at Mia. (9/8)...His connection with Jackson helped Baltimore set single-game franchise records in yards (643) and points (59)...Also recorded 1 QBH while playing on the D-line

2018: (BALTIMORE RAVENS – 10/2, 0/0)

- Appeared in 10 games, seeing action on both offense and defense...Started two matchups, one on the defensive line and one at fullback
- Was a gameday inactive in the Wild Card vs. LAC (1/6/19)
- Was a gameday inactive in games 12-16
- Made his first-career start on offense as a FB, playing 9 offensive snaps vs. Pit. (11/4)

- Made his first-career start as a defensive lineman, posting 1 tackle for a defense that registered 10 TFL, 8 PD and 5 sacks at Cle. (10/7)
- Took snaps on both offense and defense in the 47-3 seasonopening win vs. Buf. (9/9)...Registered 1 tackle for a defense that registered 6 sacks, 2 INTs and limited the Bills to just 153 yards of offense

2017: (BALTIMORE RAVENS – 16/0)

- Played on both offense and defense, registering 5 tackles on the D-line and posting 4 receptions for 12 yards and 2 TDs as a FB in his rookie campaign
- Helped the Ravens produce the NFL's ninth-ranked scoring attack (24.7 ppg)
- Caught a 6-yard TD, marking his second-consecutive week with a receiving TD, for an offense that gained a season-high 413 total yards at Pit. (12/10)
- Scored on a 3-yard TD pass from QB Joe Flacco, marking the first TD of Ricard's career and helping the Ravens post a season high in points in the 44-20 victory vs. Det. (12/3)
- Caught his first-career pass in a 40-0 win vs. Mia. (10/26)
- Posted a then-career-high 3 tackles (2 solo) on defense, also seeing several snaps on offense (FB), vs. Chi. (10/15)
- Played 12 snaps at FB and registered his first-career tackle for a defense that forced 5 turnovers (4 INTs & 1 FR) and posted the 11th shutout in franchise history in the 20-0, season-opening win at Cin. (9/10)

— COLLEGE —

- Appeared in 44 games at Maine, posting 208 tackles, 47.5
 TFL, 18 sacks, 11 PD, 3 FFs, 1 FR and 2 blocked kicks
- As a senior in 2016, earned All-Colonial Athletic Association (CAA) first-team honors after racking up 50 tackles, 15.5 TFL and 5.5 sacks
- As a junior, generated 53 stops on the year, leading the CAA in TFL (16.5) and ranking sixth in the league in sacks (7)...Also earned second-team All-CAA honors

- HIGH SCHOOL -

 Prepped at David Prouty (Spencer, MA) HS, where he was a two-time Division II Defensive MVP and helped the team win two league titles, in addition to a 2009 Super Bowl Championship...Also played FB



— RICARD'S COMMUNITY IMPACT —

- Participated in the Ravens' Signature Project with M&T Bank to renovate the facility and visit with children at the Webster Kendrick Boys & Girls Club in Baltimore (2019)
- Joined teammates to sign autographs and play games during the Ravens' *A Purple Evening*, the team's annual event dedicated to female fans (2017-19)
- Participated in the Ravens' "Sip' N Paint" event for breast cancer survivors and those still undergoing treatment (2019)
- Supported teammates' charitable endeavors through the Bradley and Nikki Bozeman Halloween Costume Party (2019)
- Helped with Ravens alumni and teammates during director of player engagement Jameel McClain's 53 Families Thanksgiving event to serve a warm meal to families in need (2018-19)
- Joined the 2017 rookie class at the Helping Up Mission men's shelter in downtown Baltimore, visiting with and serving dinner to residents and community members

42 PATRICK RICARD

		I	PATRICK	RICARD'S	NFL REGUL	AR SEASON	RUSHING	S/RECEIVI	NG STATIS	TICS			
					RUS	SHING				REC	EIVING		
DATE	TEAM	GP	GS	NO.	YDS.	AVG.	LG	TD	NO.	YDS.	AVG.	LG	TD
2017	Ravens	16	0	0	0	0.0	0	0	4	12	3.0	6t	2
2018	Ravens	10	2	0	0	0.0	0	0	0	0	0.0	0	0
2019	Ravens	16	7	0	0	0.0	0	0	8	47	5.9	10	1
2020	Ravens	15	10	1	-1	-1.0	-1	0	9	45	5.0	11	1
NFL TO	TALS	57	19	1	-1	-1.0	0	0	21	104	5.0	11	4

			PATRIC	K RICARD'	'S NFL POS	TSEASON R	USHING/R	RECEIVINU	S STATISTI	CS			
					RUS	SHING				REC	EIVING		
DATE	TEAM	GP	GS	NO.	YDS.	AVG.	LG	TD	NO.	YDS.	AVG.	LG	TD
2018	Ravens	0	0	0	0	0.0	0	0	0	0	0.0	0	0
2019	Ravens	1	0	0	0	0.0	0	0	0	0	0.0	0	0
2020	Ravens	2	2	0	0	0.0	0	0	4	37	9.3	11	0
NFL TO	TALS	3	2	0	0	0.0	0	0	4	37	9.3	11	0

			PA	TRIC	K R	ICAI	RD'S	NFL F	REGU	LAR S	EASO.	N DE	FENS	IVE S	STAT	ISTI	CS									
							T/	CKLES	3			ı	NTERC	EPTI	ONS		FU	MBL	ES			ST			MIS	С
DATE	TEAM	GP	GS	TK	S	Α	TFL	YDS	SK	YDS	QBH	NO	YDS	LG	TD	PD	FF	FR	YDS	TK	S	Α	FF	FR	S	Α
2017	Ravens	16	0	5	3	2	2	7	0.0	0.0	0	0	0	0	0	0	0	0	0	0	0	0	0	0	0	0
2018	Ravens	10	2	4	2	2	1	3	0.0	0.0	1	0	0	0	0	0	0	0	0	0	0	0	0	0	1	0
2019	Ravens	16	7	9	8	1	1	1	1.0	10.0	2	0	0	0	0	1	1	0	0	0	0	0	0	0	0	0
2020	Ravens	15	10	0	0	0	0	0	0.0	0.0	0	0	0	0	0	0	0	0	0	0	0	0	0	0	1	0
NFL TO	TALS	57	19	18	13	5	4	11	1.0	10.0	3	0	0	0	0	1	1	0	0	0	0	0	0	0	2	0

SINGLE-GAME HIGHS: RUSHING/RECEIVING

Rush Attempts Receptions Receiving Yards

1 vs. Cleveland Browns, Sep 13, 2020 3 vs. Houston Texans, Nov 17, 2019 27 vs. Houston Texans, Nov 17, 2019

Longest Receptions Receiving TDs

Receiving Average

11 vs. Jacksonville Jaguars, Dec 20, 2020 1 at Houston Texans, Sep 20, 2020

...3 more at 1.

9.0 vs. Houston Texans, Nov 17, 2019

SINGLE-GAME HIGHS: DEFENSIVE

Total Tackles 4 at Cincinnati Bengals, Nov 10, 2019

...1 more at 4.

1.0 at Cincinnati Bengals, Nov 10, 2019 **Passes Defensed** 1 vs. Cincinnati Bengals, Oct 13, 2019

Forced Fumbles Tackles For Loss

1 at Cincinnati Bengals, Nov 10, 2019 1 vs. Cleveland Browns, Sep 29, 2019

...3 more at 1.

2020 GAME-BY-GAME REGULAR-SEASON STATISTICS (RAVENS)

				RU:	SHING				REC	EIVING				
DATE	OPPONENT	P/S	NO.	YDS.	AVG.	LG	TD	NO.	YDS.	AVG.	LG	TD	W/L	SCORE
09/13	Browns	S	1	-1	-1.0	-1	0	1	9	9.0	9	0	W	38-6
09/20	at Texans	Р	0	0	0.0	0	0	1	1	1.0	1t	1	W	33-16
09/28	Chiefs	S	0	0	0.0	0	0	0	0	0.0	0	0	L	20-34
10/04	at Washington	Р	0	0	0.0	0	0	0	0	0.0	0	0	W	31-17
10/11	Bengals	S	0	0	0.0	0	0	1	7	7.0	7	0	W	27-3
10/18	at Eagles	Р	0	0	0.0	0	0	0	0	0.0	0	0	W	30-28
11/01	Steelers	S	0	0	0.0	0	0	0	0	0.0	0	0	L	24-28
11/08	at Colts	Р	0	0	0.0	0	0	0	0	0.0	0	0	W	24-10
11/15	at Patriots	Р	0	0	0.0	0	0	1	2	2.0	2	0	L	17-23
11/22	Titans	S	0	0	0.0	0	0	1	5	5.0	5	0	L	24-30+
12/02	at Steelers					RE	SERVE/CO	VID-19					L	14-19
12/08	Cowboys	S	0	0	0.0	0	0	2	11	5.5	9	0	W	34-17
12/14	at Browns	S	0	0	0.0	0	0	0	0	0.0	0	0	W	47-42
12/20	Jaguars	S	0	0	0.0	0	0	2	10	5.0	11	0	W	40-14
12/27	Giants	S	0	0	0.0	0	0	0	0	0.0	0	0	W	27-13
01/03	at Bengals	S	0	0	0.0	0	0	0	0	0.0	0	0	W	38-3
2020 TC	TALS	15-10	1	-1	-1.0	-1	0	9	45	5.0	11	1	11-5	

+ - Overtime

Sacks

42 PATRICK RICARD

				KU:	DUING				KEU	EIVING				
DATE	OPPONENT	P/S	NO.	YDS.	AVG.	LG	TD	NO.	YDS.	AVG.	LG	TD	W/L	SCORE
01/10	at Titans	S	0	0	0.0	0	0	3	26	8.7	11	0	W	20-13
01/16	at Bills	S	0	0	0.0	0	0	1	11	11.0	11	0	L	3-17
2020 TO	OTALS	2-2	0	0	0.0	0	0	4	37	9.3	11	0	1-1	



- Re-signed (one-year deal) with the Ravens on 1/30/21
- Signed to Baltimore's 53-man roster from the practice squad on 9/28/20
- Activated from the practice squad (standard elevation) on 9/12/20 (vs. Cle.) and 9/19/20 (at Hou.)
- Signed to Baltimore's practice squad on 9/6/20 after the vested veteran's contract was terminated at the end of training camp on 9/5/20
- Re-signed by the Ravens to a one-year contract on 2/13/20
- Signed by the Ravens on 10/24/19
- Waived by New England on 10/23/19
- Signed by the Patriots on 10/2/19
- Waived by the Raiders on 8/30/19
- Signed by Oakland as an UFA (ATL) on 4/8/19
- Acquired by the Atlanta Falcons in a trade with New England on 8/31/18
- Originally selected by New England in the second round (64th overall) of the 2015 NFL Draft

— CAREER HIGHLIGHTS —

- In 2020, notched 3 special teams tackles in 16 games for a unit that allowed only 5.7 yards per punt return (fourth in the NFL) and 21.1 yards per kickoff return (10th)
- Scored his first-career TD after recovering a fumble in the end zone in the Week 17 28-10 victory vs. Pit. (12/29/19)...
 Was part of a Ravens' defense that scored 6 TDs in 2019, tying (TB) for No. 1 in the NFL
- In 2018, started a career-high 12 games at safety and posted a career-best 37 tackles and 3 PD in his lone season with the Atlanta Falcons
- Appeared in five postseason contests, totaling 5 tackles, including 4 tackles in Super Bowl LIII, for the Patriots

— PERSONAL —

- Richards and his wife, Mary, welcomed twin boys in December 2019
- Interested in working in the automotive industry someday
- Majored in public policy at Stanford

2020: (BALTIMORE RAVENS – 16/0, 2/0)

- Notched 3 special teams tackles in 16 games for a unit that allowed only 5.7 yards per punt return (fourth in the NFL) and 21.1 yards per kickoff return (10th)
- Made his sixth postseason appearance (first as a Raven), notching 1 special teams tackle in the 20-13 Wild Card Playoff win at Ten. (1/10/21)

2019: (BALTIMORE RAVENS / NE PATRIOTS - 2/0, 0/0)

- Scored the first TD of his pro career after recovering a fumble in the end zone following a Steelers' botched punt snap in the 28-10 victory vs. Pit. (12/29)...The Ravens' 6 defensive TDs in 2019 tied (TB) for No. 1 in the NFL
- Saw action on special teams in his Ravens debut in the 37-20 victory vs. NE (11/3)
- Was signed by the Baltimore Ravens on 10/24 and appeared in nine games
- Played on special teams in Weeks 5-7 for New England, notching 2 special teams tackles

2018: (ATLANTA FALCONS - 15/12)

- In his only season in Atlanta, Richards started a career-high 12 games at safety and finished with a career-best 37 tackles (26 solo) and 3 PD
- Had a career-high 2 PD against a high-powered Drew Breesled Saints offense at NO (11/22)
- Tied a career high with 7 tackles (5 solo) in his first start of the season at Pit. (10/7)

2017: (NEW ENGLAND PATRIOTS – 16/5, 3/0)

- Played in all 16 games with five starts, totaling 22 tackles (20 solo), 1 PD and 1 FF
- Finished with 22 tackles (17 solo) for the Super Bowl-bound New England Patriots
- Appeared in all three playoff games and made a postseason career-high 4 tackles in Super Bowl LII against the Eagles
- Forced a Chiefs RB Kareem Hunt fumble in the NFL season opener and added a season-high 4 tackles vs. KC (9/7)

2016: (NEW ENGLAND PATRIOTS – 11/0, 0/0)

- Saw action in 11 regular season games, mainly on special teams...Made 3 special teams tackles and had 1 FR
- Recorded 1 FR on a kickoff following a FF by Nate Ebner that led to a TD in the win vs. Hou. (9/22)

2015: (NEW ENGLAND PATRIOTS – 14/2, 2/0)

- Played in 14 regular season games with two starts and registered 17 tackles (14 solo), 2 PD, 1 FF and 2 ST tackles
- Played mostly on special teams and in nickel and dime situations on defense
- Appeared in both playoff contests as a reserve
- Started at safety in base defense and had a season-high 7 tackles (5 solo) at NYJ (12/27)
- Made his first NFL start at defensive back in nickel defense and posted 2 tackles, 1 PD and 1 special teams stop in the win vs. Ten. (12/20)

28 JORDAN RICHARDS

• Debuted on defense, playing safety and recording 2 tackles and 1 PD in the win vs. Jax. (9/27)

— COLLEGE —

- Played in 54 games with 44 starts over his career at Stanford and registered 247 tackles, 1 sack, 9 INTs with 1 returned for a TD, 24 PD and 5 FFs
- National Football Foundation Scholar-Athlete Award winner and claimed the Pop Warner National College Football Award...Was an All-Pac-12 first-team selection twice and an All-Pac-12 All-Academic first-team selection over his final three seasons
- A team captain his senior year, Richards started all 13 games in 2014 and ranked third in tackles with 79 (53 solo)...Shared the team lead with 3 INTs, had 8 PD, 3 FFs and 2.5 TFL
- As a junior, Richards played in 14 games and collected 69 tackles (40 solo), 4 TFL, 3 INTs and 3 PD

- Played in 14 games as a sophomore and tallied 68 tackles (46 solo), 7 TFL, 3 INTs and a team-high 15 PD...Produced a season-high 11 tackles against UCLA in the Pac-12 Championship Game
- Played in all 13 games with three starts as a freshman and finished with 31 tackles (14 solo) and 1 PD

— HIGH SCHOOL —

- Played on both sides of the ball at Folsom (CA) HS...Was rated the No. 75 WR by Scout.com and No. 60 by Rivals
- Named Delta River League All-Purpose MVP, Sacramento All-Metro first-team defense and NorCalPreps.com All-Northern California first-team offense
- As a senior, recorded 69 receptions for 1,068 yards with 11 TDs and 56 carries for 563 yards and 6 TDs, while adding 61 tackles and 2 INTs on defense
- Also lettered in basketball in high school



— RICHARDS' COMMUNITY IMPACT —

 After dozens of community appearances at schools and hospitals and volunteering with active members of the military, Richards was awarded with the New England Patriots Ron Burton Community Service Award (2017)

			JOH	RDAI	N RIL	CHAI	RD5' I	NFL R	EGU	LAR 5	EASO	N DE	FEN5	IVE	STA'	TIST.	IC5									
							TAC	KLES				II	NTERC	EPTI	ONS		FU	MBL	ES			ST			MIS	C
DATE	TEAM	GP	GS	TK	S	Α	TFL	YDS	SK	YDS	QBH	NO	YDS	LG	TD	PD	FF	FR	YDS	TK	S	Α	FF	FR	S	Α
2015	Patriots	14	2	18	14	4	0	0	0.0	0.0	0	0	0	0	0	2	1	0	0	2	2	0	0	0	0	0
2016	Patriots	11	0	0	0	0	0	0	0.0	0.0	0	0	0	0	0	0	0	0	0	3	1	2	0	1	0	0
2017	Patriots	16	5	22	20	2	0	0	0.0	0.0	0	0	0	0	0	1	1	0	0	5	4	1	0	0	0	0
2018	Falcons	15	12	37	26	11	0	0	0.0	0.0	0	0	0	0	0	3	0	0	0	2	1	1	0	0	0	0
2019	Raiders	0	0	0	0	0	0	0	0.0	0.0	0	0	0	0	0	0	0	0	0	0	0	0	0	0	0	0
							We	nt fro	n Oak	cland to	o New	Englai	nd.													
2019	Patriots	3	0	0	0	0	0	0	0.0	0.0	0	0	0	0	0	0	0	0	0	2	2	0	0	0	0	0
							Wei	nt fron	n New	Engla	nd to B	altimo	ore.													
2019	Ravens	9	0	0	0	0	0	0	0.0	0.0	0	0	0	0	0	0	0	1	0	5	4	1	0	0	0	0
2019	TOTAL	12							0.0	0.0																0
2020	Ravens	16	0	0	0	0	0	0	0.0	0.0	0	0	0	0	0	0	0	0	0	4	3	1	0	0	0	0
NFL TO	TALS	84	19	77	60	17	0	0	0.0	0.0	0	0	0	0	0	6	2	1	0	23	17	6	0	1	0	0

				JORD	AN	RIC	CHARI	DS' Ni	EL PC	ISTSE	'ASON	DEF	ENSIL	/E S1	TATI	STIC	S									
							T/	CKLES	;			I	NTERC	EPTI	ONS		Fl	JMBL	ES			ST			MIS	С
DATE	TEAM	GP	GS	TK	S	Α	TFL	YDS	SK	YDS	QBH	NO	YDS	LG	TD	PD	FF	FR	YDS	TK	S	Α	FF	FR	S	Α
2015	Patriots	2	0	0	0	0	0	0	0.0	0.0	0	0	0	0	0	0	0	0	0	0	0	0	0	0	0	0
2016	Patriots	0	0	0	0	0	0	0	0.0	0.0	0	0	0	0	0	0	0	0	0	0	0	0	0	0	0	0
2017	Patriots	3	0	5	3	2	0	0	0.0	0.0	0	0	0	0	0	0	0	0	0	1	0	1	0	0	0	0
2019	Ravens	0	0	0	0	0	0	0	0.0	0.0	0	0	0	0	0	0	0	0	0	0	0	0	0	0	0	0
2020	Ravens	2	0	0	0	0	0	0	0.0	0.0	0	0	0	0	0	0	0	0	0	1	1	0	0	0	0	0
NFL TO	TALS	7	0	5	3	2	0	0	0.0	0.0	0	0	0	0	0	0	0	0	0	2	1	1	0	0	0	0

SINGLE-GAME HIGHS: DEFENSIVE

Total Tackles 7 at Pittsburgh Steelers, Oct 07, 2018

...1 more at 7.

Passes Defensed2 at New Orleans Saints, Nov 22, 2018Forced Fumbles1 vs. Kansas City Chiefs, Sep 07, 2017

1 vs. Kansas City Chiefs, Sep 07, 2017 **Special Teams Fumble Recove** ...1 more at 1.

Fumble Recoveries 1 vs. Pittsburgh Steelers, Dec 29, 2019 Special Teams Tackles 2 at Buffalo Bills, Dec 08, 2019

...2 more at 2.

Special Teams Fumble Recoveries 1 vs. Houston Texans, Sep 22, 2016

- Signed a Reserve/Future contract with Baltimore on 1/18/21
- Was activated from the practice squad (COVID replacement elevation) on 12/2/20 at Pit.
- Signed to the Ravens' practice squad on 9/6/20
- Waived by Baltimore on 9/5/20
- Signed with the Ravens as a undrafted rookie free agent on 5/4/20

— CAREER HIGHLIGHTS —

 Has logged one game in his career, seeing 15 defensive snaps at Pit. (12/2/20)

- PERSONAL -

 Was one of the feautred players on the Netflix docu-series "Last Chance U," which was filmed at East Mississippi Community College in Scooba, MS

2020: (BALTIMORE RAVENS – 1/0, 0/0)

Made his NFL debut, seeing 15 defensive snaps at Pit. (12/2)

— COLLEGE —

- Appeared in 26 career games (13 starts) at DE for Mississippi State, totaling 67 tackles (32 solo), 15 TFL, 7.5 sacks, 3 PD and 1 FF
- As a senior, moved into a starting role at strong-side DE and earned AP All-SEC second-team honors...Led all Mississippi State D-linemen with 43 tackles (24 solo), 8 TFL and 5 sacks...Logged at least a half-TFL in eight different games and registered at least 1 sack in four separate contests

- In his junior season, played in all 13 games and totaled 24 tackles, with multiple tackles in nine different contests, while adding 2.5 sacks...Tallied at least a half-TFL in eight different games despite not being a starter, finishing fifth on the team in TFL (7)
- Redshirted the 2017 campaign, his first season at Mississippi State
- Played junior college football at East Mississippi Community College in 2016, when he finished with 45 tackles (25 solo), 8 sacks and 1 FF...Was widely considered the top pass rusher in the junior college ranks before transferring to MSU
- Began his collegiate career at Georgia in 2015, where he played four games, notching 4 tackles and 1 TFL
- Graduated from Mississippi State in December 2018 with a degree in interdisciplinary studies and pursued a second bachelor's degree in communications during his senior year

— HIGH SCHOOL —

- Prepped at Stephenson (Stone Mountain, GA) HS, where as a senior he accumulated 99 tackles, 19 TFL, 10 sacks, 5 FFs and 1 INT...As a junior, he finished with 108 tackles, 29 TFL and 15 sacks
- Tabbed a four-star recruit by 247sports.com, Scout.com and ESPN.com...Member of Atlanta Journal-Constitution 2014 Super 11 and Class 5A All-State team...Named to the Georgia Sports Writers Association 2014 All-State Class 5A first-team defense and 2013 All-State Class 5A second-team defense...2014 DeKalb (county) Defensive Player of the Year

			СП	ΛIIN	CE\	/ DI	VFDS	' NFL	DECI	III AD	SEAS	NN N	FFFN	SIVE	STA	TIST	ıre									
			GII.	AUIV	UL I	W		ACKLES		JEAN	JLAJ		NTERC			11101		JMBL	ES			ST			MIS	C
DATE	TEAM	GP	GS	TK	S	Α	TFL	YDS	SK	YDS	QBH	NO	YDS	LG	TD	PD	FF	FR	YDS	TK	S	Α	FF	FR	S	
2020	Ravens	1	0	0	0	0	0	0	0.0	0.0	0	0	0	0	0	0	0	0	0	0	0	0	0	0	0	
NFL TO	TALS	1	0	0	0	0	0	0	0.0	0.0	0	0	0	0	0	0	0	0	0	0	0	0	0	0	0	(
			l	CHAL	JNC	ΈΥ	RIVE	RS' NI	FL PC	ISTSE	ASON	DEF	ENSIV	E ST	TATI	STIC	5									
							T/	ACKLES	3			ı	NTERC	EPTI	ONS		Fl	JMBL	ES			ST			MIS	C
DATE	TEAM	GP	GS	TK	S	Α	TFL	YDS	SK	YDS	QBH	NO	YDS	LG	TD	PD	FF	FR	YDS	TK	S	Α	FF	FR	S	
2020	Ravens	0	0	0	0	0	0	0	0.0	0.0	0	0	0	0	0	0	0	0	0	0	0	0	0	0	0	
NFL TO	TALS	0	0	0	0	0	0	0	0.0	0.0	0	0	0	0	0	0	0	0	0	0	0	0	0	0	0	

- Signed by the Ravens (one-year deal) on 6/8/21
- Signed by the Panthers on 5/2/20
- Signed a two-year contract extension with the Chargers on 3/14/18
- Claimed off waivers by the Chargers on 9/3/17
- Waived by Denver on 9/2/17
- Originally selected by the Denver Broncos in the third round (95th overall) of the 2014 NFL Draft

— CAREER HIGHLIGHTS —

- Has appeared in 87 regular season games (69 starts) and five postseason contests (all starts) throughout his seven-year career with the Broncos (2014-16), Chargers (2017-19) and Panthers (2020)
- Saw action in 11 games (three starts two at LG and one at LT) with the Panthers in 2020...Blocked for an offense that averaged 349.5 yards and 21.9 points per game...Allowed time for QB Teddy Bridgewater to notch the highest completion percentage (69.1) in Panthers' single-season history
- From 2017-19, helped the Bolts' offense record the NFL's seventh-most total yards (372.2) and fourth-most passing yards (269.7) per game
- Started all 16 games at RG for the Chargers in 2019, helping produce the league's No. 6 passing offense (276.6 ypg)...Also blocked for a unit that helped QB Philip Rivers record two 3-TD performances and eight 300-yard games
- In 2018, helped Philip Rivers become the fourth QB in NFL history to throw for multiple TD passes in the first 12 games of a season...Rivers also posted a passer rating of at least 90 in each of the first 14 games, becoming the third QB to reach those marks in each of the first 14 games of a season
- Protected Rivers to post the most efficient game in NFL history (11/25/18 – vs. Arizona), setting all-time marks for single-game consecutive completions (25) and single-game completion percentage (96.6) with at least 20 pass attempts
- In 2017, helped establish the league's best passing offense (276.9 ypg) and No. 4-ranked total offense (376.6 ypg)...Blocked for RB Melvin Gordon III, who rushed for a career-high 1,105 yards and 8 TDs, while bolstering a unit that allowed the NFL's fewest sacks (18)
- In 2015, started all 13 regular season games and three postseason contests he appeared in at RT, including Denver's Super Bowl 50 victory...Part of an offense that ran for 5 TDs of 20-plus yards, tied for second most in the NFL

— PERSONAL —

- In the summer of 2018, married his wife, United States Women's Hockey forward Kendall Coyne Schofield, who won a gold medal (2018) with the team during the XXIII Olympic Winter Games in PyeongChang, South Korea
- Following her Olympic performance, Kendall became the first woman to participate in the Chicago Pro Hockey League, a semi-professional league that runs in the summer...In 2019, Kendall also became the first female to participate in the NHL All-Star Skills Fastest Skater challenge, replacing Colorado Avalanche forward Nathan MacKinnon
- Last name pronounced: SKO-field

2020: (CAROLINA PANTHERS – 11/3)

- Saw action in 11 games (three starts two at LG and one at LT) with the Panthers in 2020...Blocked for an offense that averaged 349.5 yards and 21.9 points per game...Allowed time for QB Teddy Bridgewater to notch the highest completion percentage (69.1) in Panthers' single-season history
- Appeared in 46 offensive snaps in the 20-0 shutout victory vs. Det. (11/22)...Blocked for an offense that totaled 374 yards, while only allowing 1 sack
- Started at LG in the season opener vs. LV (9/13)...The team scored 30 points and racked up 388 yards of total offense

2019: (LOS ANGELES CHARGERS – 16/16)

- Started all 16 games at RG for the Chargers in 2019, helping produce the league's No. 6 passing offense (276.6. ypg)...Also blocked for a unit that helped QB Philip Rivers record two 3-TD performances and eight 300-yard games
- Blocked for an offense that posted a season-high 525 total net yards, including 195 (also a season high) on the ground at Jax. (12/9)...Allowed RB Austin Ekeler to register over 100 yards rushing and 100 yards receiving, becoming the secondever Charger to do so (Lionel James in 1985)
- Played all 45 snaps on offense and four on special teams at Chi. (10/27), providing time for Philip Rivers to reach 400 combined TD passes (regular season and postseason), making him the sixth QB in history to reach those marks
- Blocked for Philip Rivers to throw for 329 yards, his fifth-such performance of the season, at Ten. (10/20)...Rivers passed Pittsburgh QB Ben Roethlisberger and New York Giants QB Eli Manning for No. 6 on the all-time passing yards list
- Played all 70 offensive snaps vs. Den. (10/6)...Blocked for QB Philip Rivers, allowing him to find Austin Ekeler for a franchise-record 15 receptions

61 MICHAEL SCHOFIELD

- Kept Philip Rivers upright to throw for 310 yards and 2 TDs, while registering a 131.9 passer rating, giving the Bolts a 29-0 record when Rivers eclipses a 130 passer rating, at Mia. (9/29)...Helped Rivers become the ninth QB in NFL history with 120 career regular season victories
- Provided time for Philip Rivers to record a 101.5 passer rating and throw for 318 yards, marking his 64th 300-yard performance of his career to break a tie with Hall of Fame QB Dan Marino for the fourth most in NFL history, vs. Hou. (9/22)

2018: (LOS ANGELES CHARGERS – 16/16, 2/2)

- Started all 16 regular season games and two postseason contests at RG in 2018, helping establish the league's 11thbest total offense (372.6 ypg) and sixth-ranked (tied) scoring offense (26.8)
- Part of a line that allowed QB Philip Rivers to eclipse 30 passing TDs on the year, giving him six campaigns with at least 30, marking the fifth most in NFL history...Helped Philip Rivers become the fourth QB in NFL history to throw for multiple TD passes in the first 12 games of a season...Rivers also posted a passer rating of at least 90 in each of the first 14 games, becoming the third QB to reach those marks in each of the first 14 games of a season
- Started at RG and played all 71 snaps on offense in the AFC Divisional game at NE (1/13/19)...Was part of an O-line that helped Philip Rivers throw for a postseason single-game career-high 331 yards
- Helped QB Philip Rivers throw for 313 yards, marking the 62nd 300-yard performance of his career, to tie Hall of Fame QB Brett Favre for the then-fifth-most in NFL history, at KC (12/13)
- Helped provide time for Philip Rivers, who recorded the most efficient game in NFL history, setting all-time marks for single-game consecutive completions (25) and single-game completion percentage with at least 20 pass attempts (96.6), vs. Ari. (11/25)...Was also part of a line that created space for the rushing attack to post 178 yards
- Provided time for Philip Rivers to throw for 401 yards and 2 TDs vs. Den. (11/18), allowing him to set the franchise record for the most-consecutive games with multiple TD passes (11)
- Started at RG and played 53 offensive snaps, marking his 50th game played and 40th start of his career, at Cle. (10/14)...Helped the Bolts register 449 yards of offense, including a season-high 246 on the ground, which also marked the most rushing yards by the Chargers since 2008...Blocked for Melvin Gordon III, who posted a singlegame career high 3 rushing TDs

2017: (LOS ANGELES CHARGERS – 15/5)

 Appeared in 15 games (five starts), helping establish the league's best passing offense (276.9 ypg) and No. 4-ranked total offense (376.6 ypg)...Blocked for RB Melvin Gordon III, who rushed for a career-high 1,105 yards and 8 TDs, while bolstering a unit that allowed the NFL's fewest sacks (18)

- Started at RT, seeing action on all 56 offensive snaps at NE (10/29)...Helped pave the way for RB Melvin Gordon III to rush for a season-high 132 yards on 14 carries (9.4 avg), while also notching a career-long 87-yard rushing TD
- Appeared on all 58 offensive snaps after opening the game at RT vs. Den (10/22)...Helped provide time for QB Philip Rivers to post 183 yards and 2 TDs, while completing 15of-26 passes (105.1 rating) for the quarterback's 100th career victory...Provided a key block on a game-long 21-yard rush by Melvin Gordon III in the fourth quarter

2016: (DENVER BRONCOS – 16/16)

- Started all 16 games at RG for the Broncos, also seeing action at LT and RT...Helped pave the way for an offense that posted 143 points in the fourth quarter, good for No. 3 in the NFL...Blocked for a rushing attack that eclipsed 100 yards in seven games, including a season-high 190 in Week 7
- Paved the way for a season-high 190 rushing yards vs. Hou. (10/24)
- Started at RG and provided lanes for the rushing attack to produce 148 yards vs. Car. (9/8)

2015: (DENVER BRONCOS – 13/13, 3/3)

- Started all 13 regular season games and three postseason contests he appeared in at RT for the Broncos, en route to a Super Bowl 50 Championship...Blocked for an offense that posted the eighth-most points (116) and eighth-most rushing yards (487) in the fourth quarter...Denver rushed for 5 TDs of 20-plus yards, tied for the second most in the NFL
- Opened his first Super Bowl at RT vs. Car. (2/7/16), helping with a block on a TD run by RB C.J. Anderson in the fourth quarter to seal the game
- Started at RT in the first Conference Championship of his career, vs. NE (1/24/16)...Helped the Broncos tally 244 yards of offense, en route to clinching their second Super Bowl appearance in three years
- Started at RT, helping the offense post season highs in total yards (503) and rushing yards (210) in the season finale, vs. SD (1/3/16)
- Protected QB Peyton Manning, who threw for 340 yards, as the offense totaled 500 yards in a 29-10 victory vs. GB (11/1)...For the first time all season, the Broncos' O-line did not allow a sack
- Started at RT in his NFL debut vs. Bal. (9/13)...Denver earned a 19-13 victory in a defensive battle

2014: (DENVER BRONCOS – 0/0)

 Spent the season on Denver's active roster, was a gameday inactive each week

— COLLEGE —

- Played four seasons (2010-13) at Michigan after redshirting in 2009...Appeared in all 52 games (36 starts) of his fouryear career, starting 26 at RG and 10 at LG
- Helped anchor an O-line that allowed just 17 sacks as a senior in 2013, leading to his second-team All-Big Ten honors

61 MICHAEL SCHOFIELD

- Started 13 contest at RT in 2012...Michigan's offense averaged 199.3 passing yards and 183.8 rushing yards per game, en route to an 8-5 record
- Appeared in 13 games (10 starts) in 2011...Blocked for a rushing attack that finished 13th in the nation and No. 2 in the Big Ten (221.9 ypg)...The offense featured two 1,000yard rushers, for the first time since 1975, in QB Denard Robinson and RB Fitzgerald Toussaint...Michigan finished as the Sugar Bowl Champion
- Made his collegiate debut in 2010 and saw action in all 13 games following his redshirt freshman season
- Redshirted as a true freshman in 2009...Earned Michigan's Athletic Academic Achievement Award
- Was enrolled in the School of Kinesiology, majoring in physical education at Michigan

- HIGH SCHOOL -

- Prepped at Carl Sandburg (Orland Park, IL) HS...Was threeyear starter at offensive tackle, while also seeing action at tight end and in the trenches on defense
- Started on both sides of the ball as a senior...Did not allow a sack on offense, as the entire O-line was not flagged for a holding penalty all season...Led the team with 83 tackles on defense, while also adding 5 sacks, 4 PD, 2 FFs and 1 FR
- Was named team co-captain and Most Valuable Player as a senior...Earned SuperPrep All-American honors and was named All-Area and All-Conference as a junior and senior
- Along with four letters in football, earned three letters in track & field

— SCHOFIELD'S COMMUNITY IMPACT —

• Schofield and his wife, Kendall, founded the Schofield Family Foundation...The goal of the foundation is to provide funding, support and awareness to improve the lives of community stakeholders, including military personnel, first responders, youth sports organizations and families in need...The foundation also looks to further the advancement of education and research (2019)

				MICHAEL SCHOFIELD'S NFL REGULAR SEASON STATISTICS
DATE	TEAM	GP	GS	
2014	Broncos	0	0	
2015	Broncos	13	13	
2016	Broncos	16	16	
2017	Chargers	15	5	
2018	Chargers	16	16	
2019	Chargers	16	16	
2020	Panthers	11	3	
NFL TOT	ALS	87	69	

				MICHAEL SCHOFIELD'S NFL POSTSEASON STATISTICS
DATE	TEAM	GP	GS	
2014	Broncos	0	0	
2015	Broncos	3	3	
2018	Chargers	2	2	
NFL TO	ΓALS	5	5	

2020 GAME-BY-GAME REGULAR-SEASON STATISTICS (PANTHERS)

DATE	OPPONENT	P/S		W/L	SCORE
09/13	Raiders	S		L	30-34
09/20	at Buccaneers	S		L	17-31
09/27	at Chargers	Р		W	21-16
10/04	Cardinals	Р		W	31-21
10/11	at Falcons		INACTIVE	W	23-16
10/18	Bears	Р		L	16-23
10/25	at Saints		RESERVE/COVID-19	L	24-27
10/29	Falcons		RESERVE/COVID-19	L	17-25
11/08	at Chiefs		GAME INACTIVE	L	31-33
11/15	Buccaneers		GAME INACTIVE	L	23-46
11/22	Lions	Р		W	20-0
11/29	at Vikings	Р		L	27-28
12/13	Broncos	Р		L	27-32
12/19	at Packers	Р		L	16-24
12/27	at Washington	Р		W	20-13
01/03	Saints	S		L	7-33
2020 TO	TALS	11-3		5-11	

- Placed on the Reserve/Voluntary Opt-Out (COVID-19) list on 7/28/20
- Re-signed with Baltimore to a one-year contract on 2/6/20
- Signed to the Ravens' 53-man roster on 1/8/20
- Released by the Bengals on 11/30/19
- Re-signed with Cincinnati to a one-year contract on 7/25/19
- Signed to the Bengals' 53-man roster on 11/29/18
- Released by the Cardinals on 11/26/18
- Signed with the Cardinals on 3/16/18
- Placed on Injured Reserve (knee) on 12/20/17
- Signed with the Bengals on 3/16/17
- Placed on Injured Reserve (triceps) on 11/11/16
- Signed with the Vikings on 3/17/16
- Placed on Injured Reserve (triceps) on 11/25/14
- Originally selected by the Cincinnati Bengals in the first round (sixth overall) of the 2009 NFL Draft

- HONORS -

• Pro Football Focus first-team All-Pro (2012)

— CAREER HIGHLIGHTS —

- Has appeared in 116 games (98 starts) throughout his 12-year career (10 with Cincinnati)
- Started five of the first six games of the 2019 season for the Bengals before joining the Ravens' offensive line prior to the playoffs
- Protected then-rookie QB Josh Rosen for eight games in Arizona, who registered 2,278 passing yards and 11 TD passes in 2018
- Played his first seven seasons (2009-15) with the Bengals...Appeared in 69 games (68 starts) at RT for Cincinnati from 2011-15 and made the playoffs five straight seasons...During that span, helped the Bengals log four Top 10 NFL rankings in fewest sacks allowed, two Top 10 finishes in rushing yards and two Top 10 finishes in scoring
- Started all 16 games at RT for the Bengals in 2012 and was named to *Pro Football Focus*' All-Pro Team after helping QB Andy Dalton produce 3,578 passing yards on the season

- PERSONAL -

 His younger brother, Christian Smith, formerly played wide receiver and cornerback at Hampton University...Cousin, Desmond Jennings, is a professional baseball outfielder who enjoyed a seven-year career (2010-16) with the Tampa Bay Rays

2020: (COVID-19 OPT-OUT)

2019: (BALTIMORE RAVENS / CIN. BENGALS – 6/5, 0/0)

- Played in six games (five starts) for the Bengals, before joining the Ravens prior to their Divisional Playoff game
- Inactive for the Divisional Playoff vs. Ten. (1/11/20)
- Was signed to the Ravens' 53-man roster on 1/8/20
- Saw his most extensive action in Week 1 against the Seahawks (75 snaps on offense and 5 on special teams), in which QB Andy Dalton threw for a career-high 418 yards (9/8)

2018: (CINCINNATI BENGALS / ARI. CARDINALS – 11/8, 0/0)

- Started eight games for Arizona, then saw action in three games with the Bengals after signing with them on 11/29
- Blocked for a Bengals' offense which produced 144 rushing vards on 32 carries and 1 TD at LAC (12/9)

2017: (CINCINNATI BENGALS – 13/8, 0/0)

- Protected QB Andy Dalton, helping him to a six-game stretch without an INT, which was the longest streak in the NFL in 2017 and the longest streak of Dalton's career
- Dalton posted a season-high passer rating of 146.0 at Cle. (10/1), while also tallying season-highs in completion percentage (83.3% on 25-of-30 passing) and TDs (4)
- Helped block for Dalton, who achieved a passer rating of 100.0 or higher in six games

2016: (MINNESOTA VIKINGS – 4/4, 0/0)

- Was part of a Vikings' offensive line, that helped propel the team to a 3-0 start
- Also started Week 4 win over NYG (10/3), but played only six snaps before suffering a season-ending right triceps injury

2015: (CINCINNATI BENGALS – 14/14, 1/1)

- Started 14 regular season games and the Wild Card Playoff vs. Pit. (1/9/17) at RT
- Helped protect QB Andy Dalton, allowing him to complete 314-of-528 passes for 3,494 yards and 16 TDs
- Blocked for an offense that produced 145 yards on the ground (5.4 per carry) at Bal. (1/3/16)
- Supported Dalton, who achieved a season-high passer rating of 146.8 at. Cle. (12/6), with only one sack allowed
- Garnered a second-straight sack-free performance vs. SD (9/20), en route to a 175-yard rushing output

2014: (CINCINNATI BENGALS - 9/9, 0/0)

- Started all nine games in which he appeared...Was placed on Injured Reserve following a triceps injury (11/25)
- Provided protection for an offense that finished the season ranked third in the NFL in both fewest sacks allowed (23) and least sack vardage allowed (123)

76 ANDRE SMITH

 Member of an offensive line that did not allow any sacks in the first three games of the season for the first time in franchise history

2013: (CINCINNATI BENGALS – 16/15, 1/1)

- Started 15 games at RT and was a key contributor in pass protection that allowed only one sack over four games (games 11-14), tying a team record for fewest sacks allowed in a four-game span
- Blocked for an offense that produced 439 total yards in the Wild Card Playoff vs. SD (1/5/14)
- Helped keep QB Andy Dalton sack-free for the thirdconsecutive game and supported a 155-yard rushing output...Dalton was named AFC Offensive Player of Week with a 120.5 passer rating vs. Ind. (12/8)
- Contributed in pass protection for an O-line that allowed only one sack for two yards, as Dalton threw a career-best 5 TD passes vs. NYJ (10/27)

2012: (CINCINNATI BENGALS – 16/16, 1/1)

- Started all 16 regular season games and the Wild Card Playoff at RT, helping RB BenJarvus Green-Ellis rank No. 1 in the NFL in third-and-one rushing conversions (93.3%, on 14 of 15 attempts)
- Part of the run-blocking effort for Green-Ellis, who gained at least 100 yards four times in a five-game stretch (Weeks 11-13 and 15), with a team average of 168.2 yards per game during that span
- Supported a season-best 221 rushing yards, averaging 6.5 vards per carry, vs. Oak. (11/25)

2011: (CINCINNATI BENGALS – 14/14, 1/1)

 In 14 starts at RT, contributed to an offensive line that finished the season tied for fourth in the NFL in fewest sacks allowed (25) Supported pass-protection efforts that held the Colts without a sack for the first time on the season, primarily facing standout DE Robert Mathis, vs. Ind. (10/16)

2010: (CINCINNATI BENGALS – 7/4, 0/0)

 Appeared in seven games (four starts), but suffered a foot fracture (fifth metatarsal) in practice forcing him to be placed on Injured Reserve (11/13)

2009: (CINCINNATI BENGALS – 6/1, 1/0)

- Saw action in six games (one start) in his rookie season
- Supported three individual 100-yard rushing efforts over the season's final six games, and aided a Bengals' playoff record of 169 rushing yards by RB Cedric Benson in the Wild Card Playoff vs. NYJ (1/9/10)
- Made his NFL debut vs. Cle. (11/29)...Added to the 53-man roster (9/14) after suffering a fractured left foot in his first week of practice in Week 1

— COLLEGE —

- Started all 38 games of his career at LT for the Alabama Crimson Tide (2006-08) and was named a consensus 2008 All-America selection
- Won the Outland Trophy as the nation's best offensive lineman (2008) and the SEC Jacobs Blocking Trophy as a sophomore (2007)
- Became only the seventh true freshman in Crimson Tide history to start his first game in the program

- HIGH SCHOOL -

- Prepped at Huffman (Birmingham, AL) HS, where he was the consensus No. 1-ranked offensive lineman in the nation as a senior
- Became the first offensive lineman to win the state of Alabama's "Mr. Football" award



— SMITH'S COMMUNITY IMPACT —

Smith partnered with Together Assisting People (TAP) to provide 80,000 pounds of fresh fruits and vegetables to Baltimore families impacted by COVID-19 (2020)

				ANDRE SMITH'S NFL REGULAR SEASON STATISTICS
DATE	TEAM	GP	GS	
2009	Bengals	6	1	
2010	Bengals	7	4	
2011	Bengals	14	14	
2012	Bengals	16	16	
2013	Bengals	16	15	
2014	Bengals	9	9	
2015	Bengals	14	14	
2016	Vikings	4	4	
2017	Bengals	13	8	
2018	Cardinals	8	8	
				Went from Arizona to Cincinnati.
2018	Bengals	3	0	
2018	TOTAL	11		
2019	Bengals	6	5	
2020	Ravens	0	0	
NFL TOT	TALS	116	98	

76 ANDRE SMITH

				ANDRE SMITH'S NFL POSTSEASON STATISTICS
DATE	TEAM	GP	GS	
2009	Bengals	1	0	
2011	Bengals	1	1	
2012	Bengals	1	1	
2013	Bengals	1	1	
2015	Bengals	1	1	
2019	Ravens	0	0	
NFL TO	ΓALS	5	4	



- Signed a renegotiated contract with Baltimore, extending him through the 2021 season, on 1/1/21
- Re-signed (one-year deal) with the Rayens on 3/24/20
- Placed on Injured Reserve (Achilles) on 12/5/17
- Placed on Injured Reserve (ankle) on 12/30/16
- Re-signed (four-year extension) with the Ravens on 4/21/15
- Placed on Injured Reserve (foot) on 11/8/14
- Originally selected by the Ravens in the first round (27th overall) of the 2011 NFL Draft

— CAREER HIGHLIGHTS —

- Entering 2021, has produced 351 tackles (304 solo), 14 INTs (2 returned for TDs), 2 FRs (one returned for a 47-yard TD) and 71 PD in his career
- In 2020, played in 11 games (five starts), registering 27 tackles (23 solo), 1 sack, 2 TFL, 1 QBH and 1 PD for the NFL's second-best scoring defense (18.9 ppg) and second-best third down defense (34.0%)
- In 2019, played nine games and recorded 30 tackles, 1 sack, 1 INT and 6 PD, helping Baltimore's defense rank No. 3 in points (17.6) and No. 4 in yards (300.6) allowed per game
- Registered a career-high 2 INTs, totaling a game-high 3 PDs, in the 26-24 win that clinched Baltimore's AFC North title vs. Cle. (12/30/18)...The last Raven to have 2 INTs in a game was CB Corey Graham (2013 vs. NYJ)
- Led the team with a career-high 10 solo tackles (11 total) at KC (12/9/18)
- In 2017, recorded 3 INTs, 28 tackles, 9 PD and 1 FR in 12 games prior to suffering a torn Achilles on 12/3 vs. Det. ...Also scored a FR-TD (47 yards) and INT-TD (50 yards)
- Returned an INT 50 yards for a TD and posted 3 PD in a 40-0 win vs. Mia. (10/26/17)
- Scored his second-career TD on a 47-yard fumble return at Oak. (10/8/17)
- In 2015, posted a career-high (tied, 2017) 3 INTs (one returned for a TD), his first-career sack, 10 PD and 54 tackles
- Returned a QB Peyton Manning INT 24 yards for his firstcareer TD at Den. (9/13/15)
- In 2013, started all 16 games for the first time in his career and set career highs in tackles (58), solo tackles (49), PD (16) and FFs (2), while posting 2 INTs
- Had 3 tackles and 2 PD in the 2012 playoffs, including a clutch PD in Super Bowl XLVII's final goal-line stand

– PERSONAL —

- Has four brothers who played college football: Ryan Smalls (Millikin), Terrance Smalls (Illinois), Paul Smalls (New Mexico) and Anthony Smalls (Idaho State)
- Played HS football with former Rayens CB Shareece Wright (currently a free agent), and the two remain best friends
- CB Nat Berhe (FA), RB Tyler Ervin (GB) and S Daniel Sorensen (KC) are all other NFL players Smith knows from Colton HS
- Would have liked to match up against former NFL wide receivers Michael Irvin and Randy Moss
- Graduated with a bachelor's degree in sociology in 2010

2020: (BALTIMORE RAVENS – 11/5, 2/1)

- Played in 11 games (five starts), registering 27 tackles (23 solo), 1 sack, 2 TFL, 1 QBH and 1 PD for the NFL's secondbest scoring defense (18.9 ppg) and second-best third down defense (34.0%)
- Made his ninth playoff appearance as a Raven in the 20-13 Wild Card Playoff win at Ten. (1/10/21)...Baltimore limited Tennessee to 4-of-12 (33%) on third down and 158 net passing yards
- Recorded a season-high 6 tackles (4 solo) in the 24-10 win at Ind. (11/8)...Baltimore's defense pitched a second-half shutout to help secure the team's 10th-straight road win
- Produced 1 solo and 1 sack in the 27-3 win vs. Cin. (10/11)...Baltimore had five different DBs record at least 1 sack, marking the first time in NFL history that this feat has been accomplished
- Collected 3 solo tackles in the 33-16 win at Hou. (9/20)...Also helped limit the Texans' offense to 5-of-14 (36%) on third down, en route to Baltimore's 14th-consecutive regular season victory

2019: (BALTIMORE RAVENS – 9/5, 1/0)

- In nine games, recorded 30 tackles, 1 sack, 1 INT and 6 PD, helping Baltimore's defense rank No. 3 in points (17.6) and No. 4 in yards (300.6) allowed per game
- Totaled 3 tackles, 1 INT (returned for 7 yards) and his secondcareer sack (-8 yards) for a defense that held the Rams to 221 total yards in the 45-6 win at LAR (11/25)
- Posted 5 tackles and 1 PD, helping limit the Texans to 232 total yards in the 41-7 victory vs. Hou. (11/17)
- Returned from a Week 1 knee injury to record 3 tackles and 1 PD in the 37-20 victory vs. NE (11/3)...The contest marked his 100th-career NFL game
- Was a gameday inactive (knee) in games 2-7
- Left the game in the first guarter with a knee injury in the 59-10, season-opening victory at Mia. (9/8)

2018: (BALTIMORE RAVENS – 12/10, 1/1)

- Recorded 45 tackles (34 solo), 9 PD and 2 INTs for the league's No. 1 overall (292.9 ypg) and No. 2 scoring (17.9 ppg) defense
- Recorded 7 solo tackles and a PD for a defense that limited the Chargers to 243 total yards in the Wild Card game vs. LAC (1/6/19)
- Registered a career-high 2 INTs, totaling a game-high 3 PDs, in the 26-24 win vs. Cle. (12/30)...The last Raven to have 2 INTs in a game was CB Corey Graham (2013 vs. NYJ)
- Recorded 3 tackles (2 solo) for a defense that limited the Chargers to a season-low 198 total yards in the 22-10 win at LAC (12/22)
- Led the team with a career-high 10 solo tackles at KC (12/9)
- Led the team with 6 solo tackles and spent time matched up one-on-one with Falcons WR Julio Jones, who was limited to a season-low 2 catches for 18 yards in Baltimore's 26-16 win at Atl. (12/2)...The Falcons produced just 97 passing yards and 131 overall, which were the fewest by an Atlanta offense since 1999 (105 at SF)
- Produced 3 solo tackles and a PD, helping the Ravens limit the Bengals to 255 total yards in the victory vs. Cin. (11/18)
- Recorded 2 crucial PD in the fourth quarter vs. Pit. (11/4), helping hold the Steelers to a FG late in the game

2017: (BALTIMORE RAVENS – 12/12)

- Posted 28 tackles (26 solo), 3 INTs (1 returned for a TD), 9 PD and 1 FR (returned 47 yards for a TD) for a unit that led the league in both takeaways (34) and INTs (22)
- Was having one of the best years by an NFL CB in 2017 before missing the final four games of the season after suffering a torn Achilles
- Registered 2 solo tackles before leaving the game with an Achilles tear vs. Det. (12/3)
- Recorded an INT on the Packers' opening drive in the end zone to prevent a score for a defense that forced 5 turnovers, registered 6 sacks and posted its third shutout of the season at GB (11/19)...It marked just the third time in franchise history the Ravens recorded 6 sacks and forced 5 turnovers
- Produced his second TD of the season (third of his career), returning an INT 50 yards for a score in a 40-0 win vs. Mia. (10/26)...Added 4 tackles and a team-high 3 PD in the shutout for a defense that allowed a season-low 196 yards
- Returned a fumble (forced by LB Patrick Onwuasor) 47 yards for a TD to put the Ravens ahead 14-0 in the first quarter of the 30-17 victory at Oak. (10/8)
- Registered a season-high 4 tackles, helping limit standout WR Antonio Brown to 4 catches for 34 yards vs. Pit. (10/1)...Tallied 1 PD, which led to a S Eric Weddle INT
- Produced 3 tackles and 1 INT for a defense that forced 5 turnovers and posted the 11th shutout in franchise history in the 20-0 season-opening victory at Cin. (9/10)

2016: (BALTIMORE RAVENS – 11/11)

- Totaled 32 tackles (29 solo) and 4 PD for a defense that finished first in the league with 18 INTs (tied, SD and KC), allowed the NFL's fifth-fewest rushing yards (89.4 ypg) and was the league's seventh-ranked unit (322.1 ypg)
- Started all 11 games in which he played, but finished the season on Injured Reserve (ankle)
- Posted 2 tackles and 1 PD before leaving the game in the first quarter with an ankle injury at NE (12/12)
- Recorded 6 stops (5 solo) and 1 PD for a defense that produced 3 INTs and allowed just 277 total yards in the 38-6 win vs. Mia. (12/4)
- Tallied 4 tackles and 1 PD, helping limit the Browns to 144 yards of offense, which marked the eighth fewest in Ravens history, in the 28-7 win vs. Cle. (11/10)
- Posted a season-high 5 tackles prior to leaving the game in the second quarter with a concussion at NYG (10/16)
- Contributed 3 tackles (all solo) for a unit that limited the Jaguars to 216 yards of total offense in the win at Jax. (9/25)
- Started and posted 1 PD, limiting standout WR Sammy Watkins to 4 catches for 41 yards, for a "D" that allowed just 160 yards, which tied for the 13th fewest in franchise history, in the 13-7 season-opening win vs. Buf. (9/11)

2015: (BALTIMORE RAVENS – 16/16)

- Registered a career-high 3 INTs (one returned for a TD), his first-career sack, 10 PD and 54 tackles (48 solo) for the NFL's eighth-ranked defense (337.4 ypg)
- Ravens "D" finished No. 2 overall (291.1 ypg) and No. 1 vs. the pass (183.3 ypg) over the season's final eight games
- Was one of seven NFL defenders (Lavonte David, Reshad Jones, Luke Kuechly, Tyrann Mathieu, Ron Parker & Adam Jones) with at least 50 tackles, 3 INTs, 10 PD and 1 sack
- Tallied 2 solo tackles and 2 PD for a defense that allowed just 198 net passing yards in the 20-17 victory vs. Pit. (12/27)...Returned a OB Ben Roethlisberger INT 101 yards for a score that was nullified by an offsides penalty
- Started and played every snap for a defense that allowed a season-low 8 first downs and permitted just 86 yards on 9of-19 passing (47.4%) at Mia. (12/6)
- Tallied a career-high-tying 3 PD and 3 tackles for a defense that allowed 168 net passing yards vs. Jax. (11/15)
- Totaled a then-career-high 9 tackles (8 solo) vs. Cle. (10/11)
- Scored his first-career TD on a 24-yard INT return, adding 8 solo stops, for a unit that did not allow a TD at Den. (9/13)

2014: (BALTIMORE RAVENS – 8/8, 0/0)

- Posted 28 tackles (22 solo), 6 PD and 1 INT in the first half of the season (was hurt early in the eighth game), before being placed on Injured Reserve (foot) on 11/8
- Registered 5 solo tackles and 1 INT (returned 31 yards) for a defense that held the Buccaneers to 17% (2-of-12) on third down in the 48-17 victory at TB (10/12)
- Collected 3 tackles and 2 PD in the 38-10 win vs. Car. (9/28)

• Tallied 3 tackles and 1 PD for a defense that did not allow a TD and forced 3 turnovers in the 26-6 win vs. Pit. (9/11)

2013: (BALTIMORE RAVENS – 16/16)

- Started all 16 games for the first time in his career and established career highs in tackles (58), solo tackles (49), PD (15) and FFs (2)...Also tallied 2 INTs
- Posted 2 tackles, 2 PD and 1 INT (in the end zone to prevent a TD) at Cin. (12/29)
- Had 7 tackles and 2 PD in the 18-16 victory at Det. (12/16)
- Produced 3 tackles and 1 INT (a leaping end zone grab to thwart a Packers' scoring opportunity) vs. GB (10/13)
- Posted a team- and career-high 3 PD, adding 3 solo stops, for a defense that didn't allow a TD in the victory vs. Cle. (9/15)
- Recorded 6 solo tackles, 1 PD and 1 FF at Den. (9/5)

2012: (BALTIMORE RAVENS - 11/2, 4/0)

- Recorded 31 tackles (27 solo), 3 PD and 3 special teams stops...Missed five games due to injury (sports hernia)
- Totaled 3 solo tackles and 2 PD for a defense that forced 10 turnovers in four playoff games en route to winning Super Bowl XLVII
- Recorded 1 tackle and 2 PD, including one late in the fourth quarter during the Ravens' final goal-line stand, in the 34-31 victory in Super Bowl XLVII vs. SF (2/3/13)...The defense held the 49ers to 22% (2-of-9) on third down
- Started and tied a then-career high with 7 tackles in the 25-15 victory at Cle. (11/4)
- Tied a then-career high with 7 tackles (all solo) and posted 1 PD in the 31-29 victory vs. Dal. (10/14)

2011: (BALTIMORE RAVENS – 12/3, 2/1)

 Produced 18 tackles (all solo), 8 PD and 2 INTs (48 return yards) for the NFL's third-ranked defense (288.9 ypg)...Missed four games due to an ankle injury

- Totaled 3 tackles, 1 PD and 1 INT for a team that forced 7 turnovers in two playoff games...Posted 1 special teams FR
- Started his first-career postseason game and had 1 tackle and 1 INT for a defense that picked off QB Tom Brady twice, not allowing him to throw a TD and holding him to a 57.5 passer rating in the AFC Championship at NE (1/22/12)
- Posted 2 tackles from scrimmage and 1 FR on special teams that led to the Ravens' first TD in the 20-13 victory in the Divisional Playoff vs. Hou. (1/15/12)
- Started his first-career NFL game and netted 1 solo tackle and 1 INT (32 return yards) in the 24-10 victory at Cle. (12/4)
- Netted 3 solo tackles, 1 PD and pulled in his first-career INT, which led to a Ravens' TD on the very next play, for a defense that forced 3 turnovers vs. Cin. (11/20)
- Saw action in his first-career game before leaving the contest on the opening kickoff with an ankle injury in the 35-7 victory vs. Pit. (9/11)

— COLLEGE —

- Played in 47 games (27 starts) at Colorado, totaling 183 tackles, 18 PD and 3 INTs...Allowed just 11 completions and one first down in man coverage as a junior and senior
- Earned first-team All-Big 12 honors (coaches, *Phil Steele* and *collegefootballnews.com*) and Honorable Mention All-Big 12 (*Associated Press*) as a senior in 2010 after posting 70 tackles (57 solo), adding 2.5 TFL, 5 PD and 1 FR

— HIGH SCHOOL —

- Prepped at Colton (CA) HS, where he earned first-team All-Southeastern Conference honors at WR and CB
- Also received first-team All-County recognition
- Posted 47 stops, 15 PD, 2 INTs, 2 FFs and 1 FR as a senior...Contributed 53 receptions for 1,123 yards and 14 TDs as a WR



— SMITH'S COMMUNITY IMPACT —

- Joined fellow teammate Marcus Peters to provide Thanksgiving meals and turkeys for families at the Zion Baptist Church (2020)
- Supported teammates' charitable endeavors through the Bradley and Nikki Bozeman Halloween Costume Party (2019)
- Hosted the Jimmy Smith Football Camp at Towson University (2014), Grand Terrace (CA) High School and Landsdowne (MD) High School (2015)
- Joined fellow teammates to visit patients undergoing treatment for breast cancer at Mercy Medical Center, as part of the Ravens' Breast Cancer Awareness initiative (2014)
- Interacted with children undergoing medical treatment at Johns Hopkins Hospital (2014)
- Participated in the Ravens' 10th annual Holiday Helpers event at Target to shop for gifts with Baltimore youth (2014)
- Alongside Giant Food, helped distribute 150 holiday food baskets to families in need at the Harry & Jeanette Weinberg Family Center YMCA (2014)
- Shopped and delivered gifts to deserving Salvation Army (2013-14) and United Way (2016) families in Baltimore City

			ل	IMM	Y SMI	TH'S	S NFL	. REG	ULAF	? SEA	SON L	DEFE	NSIVI	E STA	TIST	ICS										
							TAC	KLES					NTER	CEPTIC	NS		FU	MBL	ES			ST			MIS	C
DATE	TEAM	GP	GS	TK	S	Α	TFL	YDS	SK	YDS	QBH	NO	YDS	LG	TD	PD	FF	FR	YDS	TK	S	Α	FF	FR	S	Α
2011	Ravens	12	3	18	18	0	0	0	0.0	0.0	0	2	48	32	0	8	0	0	0	2	2	0	0	0	0	0
2012	Ravens	11	2	31	27	4	1	0	0.0	0.0	0	0	0	0	0	3	0	0	0	3	3	0	0	0	0	0
2013	Ravens	16	16	58	49	9	1	1	0.0	0.0	0	2	0	0	0	15	2	0	0	0	0	0	0	0	0	0
2014	Ravens	8	8	28	22	6	0	0	0.0	0.0	0	1	31	31	0	6	0	0	0	0	0	0	0	0	0	0
2015	Ravens	16	16	54	48	6	0	0	1.0	0.0	1	3	24	24t	1	10	0	0	0	0	0	0	0	0	0	0
2016	Ravens	11	11	32	29	3	0	0	0.0	0.0	0	0	0	0	0	4	0	0	0	0	0	0	0	0	0	0
2017	Ravens	12	12	28	26	2	1	1	0.0	0.0	0	3	58	50t	1	9	0	1	47	0	0	0	0	0	0	0
2018	Ravens	12	10	45	34	11	1	1	0.0	0.0	0	2	4	4	0	9	0	0	0	0	0	0	0	0	0	0
2019	Ravens	9	5	30	28	2	1	8	1.0	8.0	1	1	7	7	0	6	0	0	0	0	0	0	0	0	0	0
2020	Ravens	11	5	27	23	4	2	1	1.0	1.0	1	0	0	0	0	1	0	1	0	0	0	0	0	0	0	0
NFL TO	TALS	118	88	351	304	47	7	12	3.0	9.0	3	14	172	50T	2	71	2	2	47	5	5	0	0	0	0	0

				JIM	IMY	SM	IITH'S	NFL.	POS1	TSEAS	ON D	EFEN	ISIVE	STA	TIST	ICS										
							TA	CKLES				ı	NTERC	EPTI	ONS		FU	JMBL	ES			ST			MIS	С
DATE	TEAM	GP	GS	TK	S	Α	TFL	YDS	SK	YDS	QBH	NO	YDS	LG	TD	PD	FF	FR	YDS	TK	S	Α	FF	FR	S	Α
2011	Ravens	2	1	3	1	2	0	0	0.0	0.0	0	1	39	39	0	1	0	0	4	0	0	0	0	1	0	0
2012	Ravens	4	0	3	3	0	0	0	0.0	0.0	0	0	0	0	0	2	0	0	0	1	1	0	0	0	0	0
2018	Ravens	1	1	7	7	0	0	0	0.0	0.0	0	0	0	0	0	1	0	0	0	0	0	0	0	0	0	0
2019	Ravens	1	0	0	0	0	0	0	0.0	0.0	0	0	0	0	0	1	0	0	0	0	0	0	0	0	0	0
2020	Ravens	2	1	5	3	2	0	0	0.0	0.0	0	0	0	0	0	0	0	0	0	0	0	0	0	0	0	0
NFL TO	TALS	10	3	18	14	4	0	0	0.0	0.0	0	1	39	39	0	5	0	0	4	1	1	0	0	1	0	0

SINGLE-GAME HIGHS: DEFENSIVE

Total Tackles 11 at Kansas City Chiefs, Dec 09, 2018 Sacks 1.0 vs. Cincinnati Bengals, Oct 11, 2020

...2 more at 1.0.

Passes Defensed 3 vs. Cleveland Browns, Dec 30, 2018

...3 more at 3.

Forced Fumbles 1 vs. Minnesota Vikings, Dec 08, 2013

...1 more at 1.

Fumble Recoveries 1 at Philadelphia Eagles, Oct 18, 2020

...1 more at 1.

Tackles For Loss 1 at Indianapolis Colts, Nov 08, 2020

...6 more at 1.

Interceptions **Interception Return Yards Special Teams Tackles**

Longest Own Fumble Return

2 vs. Cleveland Browns, Dec 30, 2018 50 vs. Miami Dolphins, Oct 26, 2017 2 at Cincinnati Bengals, Dec 30, 2012 Longest Opponent's Fumble Return 47 at Oakland Raiders, Oct 08, 2017 4 at Philadelphia Eagles, Oct 18, 2020

2020 GAME-BY-GAME REGULAR-SEASON STATISTICS (RAVENS)

						TA	CKLE	S		INTERCEPTIONS FUMBLES											ST			MIS	C		
DATE	OPPONENT	P/S	TK	S	Α	SK	YDS	TFL	YDS	QBH	NO	YDS	LG	TD	PD	FF	FR	YDS	TK	S	Α	FF	FR	S	Α	W/L	SCORE
09/13	Browns	Р	1	1	0	0.0	0.0	0	0	0	0	0	0	0	0	0	0	0	0	0	0	0	0	0	0	W	38-6
09/20	at Texans	Р	3	3	0	0.0	0.0	0	0	0	0	0	0	0	0	0	0	0	0	0	0	0	0	0	0	W	33-16
09/28	Chiefs	S	5	3	2	0.0	0.0	0	0	0	0	0	0	0	0	0	0	0	0	0	0	0	0	0	0	L	20-34
10/04	at Washington	Р	3	3	0	0.0	0.0	0	0	0	0	0	0	0	0	0	0	0	0	0	0	0	0	0	0	W	31-17
10/11	Bengals	S	1	1	0	1.0	1.0	1	1	1	0	0	0	0	0	0	0	0	0	0	0	0	0	0	0	W	27-3
10/18	at Eagles	S	1	1	0	0.0	0.0	0	0	0	0	0	0	0	1	0	1	0	0	0	0	0	0	0	0	W	30-28
11/01	Steelers	Р	3	3	0	0.0	0.0	0	0	0	0	0	0	0	0	0	0	0	0	0	0	0	0	0	0	L	24-28
11/08	at Colts	S	6	4	2	0.0	0.0	1	0	0	0	0	0	0	0	0	0	0	0	0	0	0	0	0	0	W	24-10
11/15	at Patriots										0	N INA	CTIV	E LIS	T											L	17-23
11/22	Titans	Р	1	1	0	0.0	0.0	0	0	0	0	0	0	0	0	0	0	0	0	0	0	0	0	0	0	L	24-30+
12/02	at Steelers	S	2	2	0	0.0	0.0	0	0	0	0	0	0	0	0	0	0	0	0	0	0	0	0	0	0	L	14-19
12/08	Cowboys										0	N INA	CTIV	E LIS	T											W	34-17
12/14	at Browns	Р	1	1	0	0.0	0.0	0	0	0	0	0	0	0	0	0	0	0	0	0	0	0	0	0	0	W	47-42
12/20	Jaguars										0	N INA	CTIV	E LIS	T											W	40-14
12/27	Giants										0	N INA	CTIV	E LIS	T											W	27-13
01/03	at Bengals										0	N INA	CTIV	E LIS	T											W	38-3
2020 TOTALS 11-5 27 23 4 1.0 1.0 2 1 1 0												0	0	0	1	0	1	0	0	0	0	0	0	0	0	11-5	

^{+ -} Overtime

				TACKLES			ES		INTERCEPTIONS FUMBLES									ST					MIS				
DATE	OPPONENT	P/S	TK	S	Α	SK	YDS	TFL	YDS	QBH	NO	YDS	LG	TD	PD	FF	FR	YDS	TK	S	Α	FF	FR	S	Α	W/L	SCORE
01/10	at Titans	Р	0	0	0	0.0	0.0	0	0	0	0	0	0	0	0	0	0	0	0	0	0	0	0	0	0	W	20-13
01/16	at Bills	S	5	3	2	0.0	0.0	0	0	0	0	0	0	0	0	0	0	0	0	0	0	0	0	0	0	L	3-17
2020 TOTALS		2-1	5	3	2	0.0	0.0	0	0	0	0	0	0	0	0	0	0	0	0	0	0	0	0	0	0	1-1	



- Placed on Injured Reserve (ankle) on 11/3/20
- Signed a five-year contract extension (through 2026) with the Ravens on 10/30/20
- Was selected by the Ravens in the first round (sixth overall) of the 2016 NFL Draft

- HONORS -

- Associated Press first-team All-Pro (2019)
- Pro Bowl (2019)
- PFWA All-NFL and All-AFC (2019)

— CAREER HIGHLIGHTS —

- Blocks for a rushing attack that has topped 100 rushing yards in 39-consecutive games, marking the second-longest streak of its kind in NFL history (Pittsburgh – 43 games, 1974-77)
- In 2020, started in Baltimore's first six games, before being placed on Injured Reserve (ankle) on 11/3/20... Helped block for the NFL's No. 1 rushing attack (191.9 ypg), which produced the third-most yards (3,071) ever in a 16-game NFL season...Baltimore owned the seventh-best scoring offense (29.3 ppg) and fourth-best third-down offense (48.8%)...The Ravens also tallied a franchise-record 24 rushing TDs
- In 2019, helped Baltimore set an NFL record for single-season rushing yards (3,296) and produce the NFL's No. 1 scoring offense (33.2 ppg)
- In 2019, assisted the Ravens in becoming the first team ever to average at least 200 rushing (206.0) and 200 net passing (201.6) yards per game in a season
- Blocked for NFL MVP QB Lamar Jackson, who produced one
 of the greatest seasons ever by a QB in 2019...Jackson threw
 an NFL-high 36 TDs (also a franchise record) and posted
 1,206 rushing yards, the most by a QB in NFL single-season
 history
- In 2019, helped the Ravens set new single-season franchise records for total TDs (64), points (531), rushing yards (3,296) and total net yards (6,521)
- In 2018, helped Baltimore produce the NFL's No. 2 rushing attack - 2,441 yards (152.6 ypg)
- Baltimore also tallied a then-single-season team-record 5,999 total yards and permitted the NFL's sixth-fewest sacks (32, tied Panthers) in 2018
- In 2017, helped the Ravens produce the NFL's ninth-ranked scoring attack (24.7 ppg)...Over the last nine games of the season, Baltimore averaged the league's second-most points per contest (29.4)
- Started 12 games at LT as a rookie in 2016, helping QB Joe Flacco post a team-record 4,317 passing yards

— PERSONAL —

- Created The Ronnie Stanley Foundation in 2021 to support his community endeavors
- An avid soccer fan, Stanley visited Russia to attend the 2018 World Cup during the offseason
- Stanley is 50 percent Tongan, (his mother, Julie, was born in Tonga), and in 2015, Stanley earned the Polynesian Player of the Year Award, given annually by the Polynesian Football Hall of Fame to the most outstanding Polynesian college football player
- Is an advocate of pet adoption and supporting animal shelters...Went to the Baltimore BARCS Animal Shelter, where he adopted a pit bull (named Lola) in 2016 and then a pit mix (named Rico) in 2017
- Attended Bishop Gorman (Las Vegas, NV) HS with former Orioles and current free agent outfielder Joey Rickard

2020: (BALTIMORE RAVENS – 6/6, INJURED RESERVE)

- Started in Baltimore's first six games, before being placed on Injured Reserve (ankle) on 11/3/20...Helped block for the NFL's No. 1 rushing attack (191.9 ypg), which produced the third-most yards (3,071) ever in a 16-game NFL season...Baltimore owned the seventh-best scoring offense (29.3 ppg) and fourth-best third-down offense (48.8%)...The Ravens also tallied a franchise-record 24 rushing TDs
- Started at LT vs. Pit (11/1), before leaving the game in the first guarter with a season-ending ankle injury
- Started at LT and helped the offense produce 182 rushing yards on 37 carries (4.9 avg) in the 30-28 win at Phi. (10/18)...Helped QB Lamar Jackson (108) record his seventh-career 100-yard rushing game
- Started at LT and helped the Ravens produce 161 rushing yards on 24 attempts (6.7 avg) in the 27-3 win vs. Cin. (10/11)
- Helped Baltimore rush for 158 yards on 21 attempts, producing a 7.5 yards-per-carry average vs. KC (9/28)...The 7.5 yards per carry stands as the third-highest single-game clip in franchise history (8.37 vs. Cle. on 9/14/03 & 7.7 vs. Det. on 12/13/09)
- Helped pave the way for Baltimore's rushing attack to gain 230 yards in the 33-16 win at Hou. (9/20)...Also blocked for OB Lamar Jackson, who completed 18-of-24 passes (75%) for 204 yards and 1 TD
- Helped block for QB Lamar Jackson, who completed 20-of-25 (80%) passes for 275 yards and 3 TDs, producing a 152.1 passer rating in the season-opening win vs. Cle. (9/13)...Jackson also added a team-high 45 rushing yards on 7 carries (6.4 avg.)...Left the game in the third quarter (ankle) and did not return

79 RONNIE STANLEY

2019: (BALTIMORE RAVENS – 15/15, 1/1)

- Helped Baltimore set an NFL record for single-season rushing yards (3,296) and produce the NFL's No. 1 scoring offense (33.2 ppg)...Assisted the Ravens in becoming the first team ever to average at least 200 rushing (206.0) and 200 net passing (201.6) yards per game in a season
- Helped the Ravens set new single-season franchise records for total TDs (64), points (531), rushing yards (3,296) and total net yards (6,521)
- Blocked for NFL MVP QB Lamar Jackson, who had one of the greatest seasons ever by a QB...Jackson threw an NFL-high 36 TDs (also a franchise record) and posted 1,206 rushing yards, the most by a QB in NFL single-season history
- Helped QB Lamar Jackson become the first player in NFL history with at least 350 passing yards and 100 rushing yards in a game (includes regular season and postseason) in the Divisional Playoff vs. Ten. (1/11/20)
- Blocked for QB Lamar Jackson, who set a new single-season franchise record in passing TDs (36), in the 31-15 win at Cle. (12/22)...Jackson also rushed (103 yards) for his NFL recordextending fifth 100-yard game of the season
- Was a gameday inactive (concussion) in Week 15 vs. NYJ
- Helped the Ravens produce 480 yards of offense (including a season-best 285 rushing) in the 45-6 win at LAR (11/25)
- Protected QB Lamar Jackson, who completed 17 of 24 passes for 222 yards and 4 TDs in the 41-7 win vs. Hou. (11/17)...Helped the Ravens post 256 rushing yards, making Baltimore the first team with 2,000-plus rushing yards in its first 10 games since the 1978 New England Patriots
- Blocked for QB Lamar Jackson in the 49-13 win at Cin. (11/10), helping him post his second perfect QB rating (158.3) of the season on 15-of-17 passing for 223 yards and 3 TDs
- Helped the Ravens produce 210 rushing yards, including 115 from RB Mark Ingram II, in the 37-20 victory vs. NE (11/3)...Also blocked for QB Lamar Jackson, who rushed for 2 TDs and thew for another
- Helped QB Lamar Jackson become the first player ever to pass for at least 200 yards (236) and rush for 150 yards (152) in a regular season game in the 23-17 win vs. Cin. (10/13)
- Helped the Ravens rush for 173 yards vs. Cle. (9/29)...Baltimore's 823 rushing yards in 2019 are the most ever by a Ravens' offense through the first four games of a season
- Protected QB Lamar Jackson, helping him become the only player in league history to throw for at least 250 yards and rush for at least 120 yards in the 23-17 win vs. Ari. (9/15)
- Helped Baltimore set single-game team records in yards (643) and points (59) in the 59-10, season-opening victory at Mia. (9/8)...Protected QB Lamar Jackson, allowing him to register career highs in yards (324) and TDs (5), while producing a perfect 158.3 passer rating...Helped block for RB Mark Ingram II, who tallied 107 rushing yards and 2 TDs

2018: (BALTIMORE RAVENS – 15/15, 1/1)

- Earned Pro Bowl second-alternate honors, helping Baltimore produce the NFL's No. 2 rushing attack, which totaled 2,441 yards (152.6 ypg)...Baltimore also tallied a then-singleseason team-record 5,999 total yards and permitted the NFL's sixth-fewest sacks (32, tied Panthers)
- Helped the Ravens' rushing attack gain a season-high 296 yards in the 26-24 win vs. Cle. (12/30)...Marked the third-most rushing yards in franchise single-game history
- Protected QB Lamar Jackson, allowing him to complete 12 of 22 passes for a then-career-high 204 yards and 1 TD in the 22-10 win at LAC (12/22)
- Part of an O-line that helped pave the way for 242 rushing yards in the 20-12 win vs. TB (12/16)...Baltimore became the first team since 1976 (Steelers) to rush for at least 190 yards in five-consecutive games
- Started at LT for an offensive line that helped the Ravens produce 207 rushing yards in the 26-16 win at Atl. (12/2)...Marked the first time in franchise history Baltimore rushed for at least 200 yards in three-consecutive games
- Started at LT and helped Baltimore's offense rack up 416 yards, including 242 on the ground, in the 34-17 win vs. Oak. (11/25)...Marked the fourth time in franchise history the Ravens produced back-to-back 200-yard rushing games
- Started and helped the team produce the then-sixth-most rushing yards (267) in team history in the 24-21 win vs. Cin. (11/18)...Marked the first time in NFL history that a team had a *rookie* QB (Lamar Jackson, 119) and RB (Gus Edwards, 115) each surpass 100 rushing yards in a game
- Was a gameday inactive (ankle) vs. Pit. (11/4)
- Started at LT for an O-line that helped pave the way for 451 total yards (the most ever by a Ravens' team at Pittsburgh) in the 26-14 win at Pit. (9/30)
- Started for an O-line that helped protect QB Joe Flacco, allowing him to record 376 passing yards (the sixth-highest total of his career) and 2 TDs at Cin. (9/13)
- Started at LT and helped protect QB Joe Flacco, allowing him to complete 25 of 34 passes for 236 yards and 3 TDs in the 47-3 season-opening win vs. Buf. (9/9)

2017: (BALTIMORE RAVENS – 15/15)

- The Ravens permitted the league's seventh-fewest sacks (27, tied Vikings), helping the team produce the NFL's ninthranked scoring attack (24.7 ppg)...Over the last nine games of the season, Baltimore averaged the league's second-most points per contest (29.4)
- Protected QB Joe Flacco, allowing him to complete 26 of 42 passes for a season-high 288 yards and 1 TD in the 27-10 win at Cle. (12/17)
- Played for an O-line that protected QB Joe Flacco, allowing 0 sacks and helping the Ravens produce a season high in points in the 44-20 victory vs. Det. (12/3)
- Part of an O-line that helped pave the way for 139 rushing yards and 2 rushing TDs in the 23-16 win vs. Hou. (11/27)

79 RONNIE STANLEY

- Inactive (concussion) in the 23-0 win at GB (11/19)
- Part of an offensive line that did not permit a sack, while paving the way for a season-high 174 rushing yards in a 40-0 win vs. Mia. (10/26)
- Started at LT for an offense that did not allow a sack and generated 143 rushing yards in the 30-17 win at Oak. (10/8)
- Started at LT for an O-line that helped the Ravens register 136 rushing yards and QB Joe Flacco throw for 2 TDs in a 24-10 win vs. Cle. (9/17)
- Started (LT) for an O-line that helped the Ravens' rushing attack gain 157 yards, while also permitting just 1 sack, in the 20-0 season-opening victory vs. Cin. (9/10)

2016: (BALTIMORE RAVENS – 12/12)

- Started 12 games at LT as part of an O-line that helped protect QB Joe Flacco, allowing him to register a career-high 64.9 completion percentage and throw for a franchise-record 4,317 yards...Missed four games with a foot injury
- Part of an O-line that did not permit a sack, allowing QB Joe Flacco to connect on 36 passes on 47 attempts for 381 yards and 4 TDs in the 38-6 win vs. Mia. (12/4)...The Ravens had 496 yards of offense, then ranking sixth most in team history
- Started at LT and helped the Ravens generate 396 yards of offense in the 28-7 win vs. Cle. (11/10)

 Recorded his first-career start and protected QB Joe Flacco. who went 22-of-33 for 258 vards and 1 TD, in the 13-7 season-opening victory vs. Buf. (9/11)

— COLLEGE —

- Played in 41 games at Notre Dame, making 39-straight starts to conclude his career
- Allowed just 4 QB hurries, 4 QB hits and 3 sacks as a senior in 2015, earning several first-team All-American honors...Also a semifinalist for the Lombardi Award (nation's top player) and Outland Trophy (nation's top interior lineman)
- Registered 16 knockdown blocks and allowed just 1 sack, the fewest of the Irish O-Lineman in 2014, earning Notre Dame Offensive Lineman of the Year

- HIGH SCHOOL -

- Prepped at Bishop Gorman (Las Vegas, NV) HS, where he was a three-year starter who helped his team to a combined 43-3 record, three-straight state titles and final No. 5 national ranking in 2011
- Standout basketball player whose team finished with a No. 11 national ranking and won a state championship in 2011



– STANLEY'S COMMUNITY IMPACT –

- Partnered with Merrick Pet Care to raise money for the Baltimore Animal Rescue and Care Shelter (2020)
- Participated in Ravens' "Register to Vote" Campaign PSA (2020)
- Joined former teammate Mark Ingram to provide Thanksgiving meals and turkeys for families at Curtis Bay Elementary/Middle School (2020)
- Participated in the Rayens' Signature Project with M&T Bank to renovate the facility and visit with children at the Webster Kendrick Boys & Girls Club in Baltimore (2019)
- Participated in Anthony Levine Sr.'s 10th Annual Home Run Derby & Softball Game with Ravens teammates (2019)
- Hosted Turkey giveaway to distribute 200 turkeys with teammates at Frederick Elementary School (2019)
- Hosted dinner event with local Baltimore Foster Teens (2019)
- Visited Baltimore's Dunbar High School football team to deliver Zappos Shoes/gift cards to the team (2018)
- Participated in the Maryland SPCA Dog Show contest (2018)
- Attended the announcement of the Ravens' five-year partnership with Up2Us Sports, which will help continue the team's social responsibility efforts to improve the Baltimore community through youth sports (2018)
- Hosted a special advanced screening of Jumanji: Welcome to the Jungle for youth from Casey Cares, the Boys & Girls Club of Metropolitan Baltimore and the Beyond Type 1 foundation (2017)
- Attended the Ravens Flock Festival at M&T Bank Stadium following the day he was drafted...Joined fans in interactive games while the team announced its remaining draft selections (2016)
- Joined the 2016 rookie class at the Helping Up Mission in Baltimore City, visiting with and serving lunch to residents
- Took children from the Casey Cares Foundation, an organization that provides uplifting programs with a special touch to critically ill children, on a Halloween costume shopping trip to Party City (2016)
- Joined youth from Woodson Elementary and George Washington Elementary to participate in the annual United Way and Hometown Huddle Ravens' TEAM Challenge event at Under Armour's Banner Field in Baltimore City (2016)
- Dedicated supporter of the BARCS Animal Shelter in Baltimore, where he adopted his dogs, Lola and Rico...Advocate for Show Your Soft Side, a campaign developed to combat the alarming incidence of animal abuse in Baltimore
- Supports teammates' charitable endeavors, including Tony Jefferson's "Shop With A Jock" holiday shopping event (2017) and former player Lardarius Webb's annual Softball Game (2016-17)

79 RONNIE STANLEY

				RONNIE STANLEY'S NFL REGULAR SEASON STATISTICS
DATE	TEAM	GP	GS	
2016	Ravens	12	12	
2017	Ravens	15	15	
2018	Ravens	15	15	
2019	Ravens	14	14	
2020	Ravens	6	6	
NFL TO	TALS	62	62	

				RONNIE STANLEY'S NFL POSTSEASON STATISTICS
DATE	TEAM	GP	GS	
2018	Ravens	1	1	
2019	Ravens	1	1	
2020	Ravens	0	0	
NFL TO	TALS .	2	2	

2020 GAME-BY-GAME REGULAR-SEASON STATISTICS (RAVENS)

DATE	OPPONENT	P/S		W/L	SCORE
09/13	Browns	S		W	38-6
09/20	at Texans	S		W	33-16
09/28	Chiefs	S		L	20-34
10/04	at Washington		ON INACTIVE LIST	W	31-17
10/11	Bengals	S		W	27-3
10/18	at Eagles	S		W	30-28
11/01	Steelers	S		L	24-28
11/08	at Colts		INJURED RESERVE	W	24-10
11/15	at Patriots		INJURED RESERVE	L	17-23
11/22	Titans		INJURED RESERVE	L	24-30+
12/02	at Steelers		INJURED RESERVE	L	14-19
12/08	Cowboys		INJURED RESERVE	W	34-17
12/14	at Browns		INJURED RESERVE	W	47-42
12/20	Jaguars		INJURED RESERVE	W	40-14
12/27	Giants		INJURED RESERVE	W	27-13
01/03	at Bengals		INJURED RESERVE	W	38-3
2020 TO	TALS	6-6		11-5	
+ - Overtin	ne				

2020 GAME-BY-GAME POSTSEASON STATISTICS (RAVENS)

DATE	OPPONENT	P/S		W/L	SCORE
01/10	at Titans		INJURED RESERVE	W	20-13
01/16	at Bills		INJURED RESERVE	L	3-17
2020 TO	TALS	0-0		1-1	



- Re-signed by Baltimore on 3/23/21
- Claimed off waivers by the Texans and was placed on the Exempt/Commissioner's Permission List on 12/29/20
- Waived by Baltimore on 12/28/20
- Signed to Baltimore's 53-man roster from the practice squad on 11/17/20
- Activated from the practice squad (COVID replacement elevation) on 11/8/20 (at Ind.) and (standard elevation) on 11/15/20 at NE
- Signed to Baltimore's practice squad on 10/10/20
- Waived by the Ravens on 10/8/20
- Was selected by the Ravens in the seventh round (219th overall) of the 2020 NFL Draft

— CAREER HIGHLIGHTS —

Saw action on two games with the Ravens during his rookie campaign

— PERSONAL —

- Mentored by Will Allen, a DB who played in the NFL from 2007-15 for the Tampa Bay Buccaneers, Pittsburgh Steelers and Dallas Cowboys
- Childhood friends with NFL safety Malik Hooker, who is also a New Castle, PA native

2020: (BALTIMORE RAVENS / HOUSTON TEXANS – 2/0)

 Saw action in two games for the Ravens during his rookie campaign, before being claimed off waivers by the Texans on 12/29

— COLLEGE —

- Totaled 126 tackles (80 solo), 4 TFL, 1 sack, 6 INTs, 4 FFs, 1 FR and 13 PD in 39 career games at lowa
- Ranked second in the Big Ten and 16th nationally, sharing the team lead with 4 INTs in 2018
- Notched his first-career TD with a 24-yard INT return at Penn State in 2018
- Majored in sport & recreation at lowa

- HIGH SCHOOL -

- Prepped at New Castle (PA) HS, where he earned first-team All-State honors as a senior DB and led his team to the playoffs in three-consecutive seasons...Also saw action at QB and WR during his three seasons and led the team in passing and rushing as a senior in 2016
- Set the school and conference record with 10 INTs in a single season his senior year
- Established a school record with 17 career INTs...Accounted for 5 offensive TDs and 3 INTs in a regional semifinal game
- Three-time letterman in basketball and track & field



26 GENO STONE

				GENI) S1	TON	E'S N	IFL RE	GUL	AR SE	'ASON	DEF	ENSIV	E 51	ATIS	STICS	j									
	TACKLES INTERCEPTIONS FUMBLES ST MIS ATE TEAM GP GS TK S A TFL YDS SK YDS OBH NO YDS LG TD PD FF FR YDS TK S A FF FR S															С										
DATE	TEAM	GP	GS	TK	S	Α	TFL	YDS	SK	YDS	QBH	NO	YDS	LG	TD	PD	FF	FR	YDS	TK	S	Α	FF	FR	S	Α
2020	Ravens	2	0	0	0	0	0	0	0.0	0.0	0	0	0	0	0	0	0	0	0	0	0	0	0	0	0	0
								Went	from E	Baltimo	re to H	ousto	n.													
2020	Texans	0	0	0	0	0	0	0	0.0	0.0	0	0	0	0	0	0	0	0	0	0	0	0	0	0	0	0
2020	TOTAL	2	0	0	0	0	0	0	0.0	0.0	0	0	0	0	0	0	0	0	0	0	0	0	0	0	0	0
NFL TO	TALS	2	0	0	0	0	0	0	0.0	0.0	0	0	0	0	0	0	0	0	0	0	0	0	0	0	0	0

2020 GAME-BY-GAME REGULAR-SEASON STATISTICS (RAVENS/TEXANS)

						T	ACKLE			IN	TERC	EPTI	ONS		FU	MBL	ES			ST			MIS	SC			
DATE	OPPONENT	P/S	TK	S	Α	SK	YDS	TFL	YDS	QBH	NO	YDS	LG	TD	PD	FF	FR	YDS	TK	S	Α	FF	FR	S	Α	W/L	SCORE
09/13	Browns										0	N INA	CTIV	E LIS	T											W	38-6
09/20	at Texans										0	N INA	CTIV	E LIS	Τ											W	33-16
09/28	Chiefs										0	N INA	CTIV	E LIS	Τ											L	20-34
10/04	at Washington										0	N INA	CTIV	E LIS	T											W	31-17
10/11	Bengals										Р	RACT	ICE S	QUA	D											W	27-3
10/18	at Eagles										Р	RACT	ICE S	QUA	D											W	30-28
11/01	Steelers										Р	RACT	ICE S	QUA	D											L	24-28
11/08	at Colts	Р	0	0	0	0.0	0.0	0	0	0	0	0	0	0	0	0	0	0	0	0	0	0	0	0	0	W	24-10
11/15	at Patriots	Р	0	0	0	0.0	0.0	0	0	0	0	0	0	0	0	0	0	0	0	0	0	0	0	0	0	L	17-23
11/22	Titans										0	N INA	CTIV	E LIS	T											L	24-30+
12/08	Cowboys										RE	SERV	E/CO	VID-	19											W	34-17
12/14	at Browns										RE	SERV	E/CO	VID-	19											W	47-42
12/20	Jaguars										RE	SERV	E/CO	VID-	19											W	40-14
12/27	Giants										RE	SERV	E/CO	VID-	19											W	27-13
										٧	Vent fr	om R	avens	s to T	exar	IS.											
01/03 Titans ROSTER EXEMPTION L 38-41												38-41															
2020 TO	TALS	2-0	0	0	0	0.0	0.0	0	0	0	0	0	0	0	0	0	0	0	0	0	0	0	0	0	0	10-5	
+ - Overtin	+- Overtime																										



- Signed a Reserve/Future contract with Baltimore on 2/10/21
- Activated from the practice squad (COVID replacement elevation) on 12/2/20 at Pit.. (standard elevation) 12/8/20 vs. Dal., (COVID replacement elevation) 12/14/20 at Cle. and (standard elevation) 12/20/20 vs. Jax.
- Signed to Baltimore's practice squad on 11/24/20
- Waived by the Giants on 11/13/20
- Signed by the New York Giants on 3/30/20
- Signed by the Raiders on 12/11/20
- Released by New England on 10/29/19
- Signed by the New England Patriots on 10/15/19
- Released by the Giants on 9/24/19
- Claimed off waivers by the Giants on 9/1/19
- Released by the Jets on 8/31/19
- Signed by the Jets on 11/5/16
- Signed to Houston's practice squad on 9/4/16
- Released by Houston on 9/3/16
- Signed by Houston on 1/11/16
- Signed to Houston Texans' practice squad on 9/8/15
- Waived by Philadelphia on 9/5/15
- Originally signed as an undrafted rookie free agent by the Philadelphia Eagles on 5/2/15

— CAREER HIGHLIGHTS —

- Has appeared in 51 games (34 starts) in five seasons (2016-20) with the New York Jets, New England Patriots, New York Giants, Oakland Raiders and Baltimore Ravens, totaling 17 receptions for 194 yards (11.4 avg.) and 1 TD...Also has 7 ST tackles
- In 2020, appeared in six games (two starts) after signing to Baltimore's practice squad on 11/24/20 and later being elevated to the 53-man roster...Helped block for the NFL's No. 1 rushing attack (191.9 ypg), which produced the thirdmost yards (3,071) ever in a 16-game NFL season...Baltimore owned the seventh-best scoring offense (29.3 ppg) and fourth-best third-down offense (48.8%)...The Ravens also tallied a franchise-record 24 rushing TDs

- PERSONAL -

- Majored in finance/management at Texas-El Paso
- Participated in mission trips every summer with his church

2020: (BALTIMORE RAVENS / NY GIANTS – 7/2, 2/1)

- Appeared in six games (two starts) after signing to Baltimore's practice squad on 11/24 and later being elevated to the 53-man roster...Helped block for the NFL's No. 1 rushing attack (191.9 ypg), which produced the third-most vards (3,071) ever in a 16-game NFL season...Baltimore owned the seventh-best scoring offense (29.3 ppg) and fourth-best third-down offense (48.8%)...The Ravens also tallied a franchise-record 24 rushing TDs
- Started at TE in his postseason debut, helping block for an offense that totaled a postseason franchise-record 236 rushing yards and a 6.7 yards-per-carry mark in the 20-13 Wild Card Playoff win at Ten. (1/10/21)
- Saw 38 offensive snaps and helped block for a rushing attack that totaled a franchise-record 404 rushing yards in the 38-3 win at Cin. (1/3/21)...The 404 rushing yards stand as the fourth most in an NFL game since 1950 and the second most since the 1970 merger...Baltimore registered its fifthconsecutive victory to earn the franchise's third-straight playoff berth
- Started at TE in his Ravens debut, seeing 16 offensive snaps at Pit. (12/2)
- Appeared in one game in 2020 with the Giants Week 1 vs. Pit. (9/14)

2019: (GIANTS / PATRIOTS / RAIDERS – 8/3)

- Competed in eight games (three starts) for three teams NY Giants (3/0), New England (2/2), Oakland (3/1)
- Had 1 catch for 1 yard with New England in a Week 7 matchup at NY Jets (10/21)
- Recorded 1 ST tackle for the Giants in a Week 3 contest at TB (9/22)

2018: (NEW YORK JETS – 15/12)

- Appeared in a career-high 15 games (12 starts) and tied his career best with 8 catches for 72 yards (9.0 avg.)...Added a career-best 4 ST tackles
- Matched his career-best with 2 receptions for 15 yards vs. Den. (10/7)
- Caught 1 pass for a season-long 24 yards vs. Mia. (9/16)

2017: (NEW YORK JETS – 14/12)

- Played in 14 games (12 starts) in 2017 and produced 8 receptions for a career-high 121 yards (15.1 avg.) and 1 TD...Added 2 ST tackles
- Finished with 1 reception for 20 yards and scored the only TD of his career on a pass from QB Josh McCown vs. Atl. (10/29)
- Had 1 reception for 26 yards at Mia. (10/22)
- Caught 1 pass for a career-long 34 yards at Cle. (10/8)

85 ERIC TOMLINSON

• Had 2 receptions for 25 yards at Buf. (9/10)

2016: (NEW YORK JETS – 7/5)

 In his first NFL season, appeared in seven games (five starts), but did not record a reception

— COLLEGE —

- Appeared in 45 games over four years at Texas-El Paso, totaling 59 receptions for 547 yards (9.3 avg.) and 4 TDs
- As a senior in 2014, started 11 games and caught 19 passes for 134 yards (7.1 avg.) and 1 TD, while earning All-Conference USA honorable mention
- In 2013, started all 12 games and collected 30 receptions for 304 yards (10.1 avg.) and 1 TD, and was named All-Conference USA honorable mention

- In 2012, played in 10 games and finished with 4 receptions for 26 yards
- As a freshman in 2011, played in 12 games (five starts) and recorded 6 catches for 83 yards (13.8 avg.) and 2 TDs, and was a member of the Conference USA All-Freshman team

— HIGH SCHOOL —

- Prepped at Klein (TX) HS, where he played both TE and DE, and was a three-star recruit and a second-team All-District 13-5A selection at DE in both his junior and senior seasons
- Was a three-year starter with Klein's basketball team and a member of the National Honor Society

		E	RIC TOM	LINSON'S	NFL REGUL	AR SEASON	I RUSHING	:/RECEIVI	NG STATIS	TICS			
					REC	EIVING				RUS	SHING		
DATE	TEAM	GP	GS	NO.	YDS.	AVG.	LG	TD	NO.	YDS.	AVG.	LG	TD
2016	Jets	7	5	0	0	0.0	0	0	0	0	0.0	0	0
2017	Jets	14	12	8	121	15.1	34	1	0	0	0.0	0	0
2018	Jets	15	12	8	72	9.0	24	0	0	0	0.0	0	0
2019	Jets	0	0	0	0	0.0	0	0	0	0	0.0	0	0
					Went from	n N.Y. Jets to	N.Y. Giants	3 .					
2019	Giants	3	0	0	0	0.0	0	0	0	0	0.0	0	0
					Went from I	N.Y. Giants to	New Engla	nd.					
2019	Patriots	2	2	1	1	1.0	1	0	0	0	0.0	0	0
					Went from	New England	d to Oakland	i.					
2019	Raiders	3	1	0	0	0.0	0	0	0	0	0.0	0	0
2019	TOTAL					1.0					0.0		0
2020	Giants	1	0	0	0	0.0	0	0	0	0	0.0	0	0
					Went from	N.Y. Giants	to Baltimore	е.					
2020	Ravens	6	2	0	0	0.0	0	0	0	0	0.0	0	0
2020	TOTAL					0.0					0.0		
NFL TO	TALS	51	34	17	194	11.4	34	1	0	0	0.0	0	0

			ERIC TO	MLINSON'	'S NFL POS	TSEASON R	USHING/F	RECEIVIN	G STATISTI	CS					
	RECEIVING RUSHING														
DATE	TEAM	GP	GS	NO.	YDS.	AVG.	LG	TD	NO.	YDS.	AVG.	LG	TD		
2020	Ravens	2	1	0	0	0.0	0	0	0	0	0.0	0	0		
NFL TO	TALS	2	1	0	0	0.0	0	0	0	0	0.0	0	0		

SINGLE-GAME HIGHS: RECEIVING

Receptions 2 vs. Denver Broncos, Oct 07, 2018

...2 more at 2.

Receiving Yards 34 at Cleveland Browns, Oct 08, 2017 **Longest Receptions** 34 at Cleveland Browns, Oct 08, 2017 Receiving TDs All-Purpose Yards 1 vs. Atlanta Falcons, Oct 29, 2017 34 at Cleveland Browns, Oct 08, 2017

- Re-signed (renegotiated contract) with the Ravens on 3/17/21
- Activated from the practice squad (COVID replacement elevation) on 1/3/21 at Cin.
- Signed to the Ravens' active roster off the Chiefs' practice squad on 12/31/20
- Signed to the Chiefs' practice squad on 11/17/20
- Released by Baltimore 9/5/20
- Signed with Baltimore 8/25/20
- Released by the Giants on 8/31/19
- Claimed off waivers by the Giants on 8/14/19
- Waived by Oakland on 8/13/19
- Originally selected by the Oakland Raiders in the fifth round (173rd overall) of the 2018 NFL Draft

— CAREER HIGHLIGHTS —

- Has played in 17 games (16 with the Raiders and one with the Ravens), during his two-year career...Has totaled 72 punts for 3,122 yards, producing a 43.4 gross average and 38.3 net mark...Has also placed 17 punts inside the 20-yard line
- In 2020, filled in for P Sam Koch (COVID-19 list) in Week 17 at Cin. (1/3/21)...Punted twice for 100 yards, producing a 50.0 gross average and 37.0 net mark
- Rushed for 42 yards on a fake punt, marking the longest run by a punter in Raiders' franchise history, vs. LAC (11/11)

- PERSONAL -

- Is an Eagle Scout and was a member of the National Honor Society and Spanish Honor Society
- His brother, Tommy, is the punter for the Kanas City Chiefs

2020: (BALTIMORE RAVENS / KC CHIEFS – 1/0)

 Filled in for P Sam Koch (COVID-19 list) in Week 17 at Cin. (1/3/21)...Punted twice for 100 yards, producing a 50.0 gross average and 37.0 net mark

2019: (NOT ON AN NFL ROSTER) 2018: (OAKLAND RAIDERS – 16/16)

- Punted in all 16 games for this Raiders during his rookie campaign...Totaled 70 punts for 3,022 yards with a 43.2 gross average (38.3 net avg)...Also placed 17 boots inside the 20-yard line, with only 5 touchbacks on the season
- Rushed for 42 yards on a fake punt, marking the longest run by a punter in Raiders' franchise history, vs. LAC (11/11)

— COLLEGE —

 Played in 44 games over four seasons (2013, 2015-17) at Florida...Totaled a school record 240 punts for 11,090 yards (46.2 avg), placing 90 punts inside the opponents' 20-yard line, with just 22 touchbacks...Ranked fifth in SEC history in punting yards and tied for ninth in punts, and his 46.2 career average ranked first in SEC history when he declared for the NFL Draft in 2018...Also notched 11 punts of over 60 yards throughout his career

— HIGH SCHOOL —

- Prepped at William R. Boone (Orlando, FL) HS, where he played free safety, quarterback and punter
- Was named to the 2012 Florida Class 8A All-State team and played in the Central Florida All-Star Game...Was also named a U.S. Army All-American and won the 2013 Felix "Doc" Blanchard Award, given annually to the top player at the U.S. Army All-America game who best exemplifies the U.S. Army's high standard of excellence in community service, education and athletic distinction
- Also played baseball and was an an All-Metro performer

			JO	HNNY TOWI	NSEND'S NA	L REGULAI	R SEASON I	PUNTING ST	ATISTICS				
DATE	TEAM	GP	NO.	YDS.	AVG.	OPP. RET.	YDS.	NET YDS.	AVG.	ТВ	IN20	LG	ВК
2018	Raiders	16	70	3,022	43.2	28	241	2,681	38.3	5	17	64	0
2020	Chiefs	0	2	100	50.0	2	26	74	37.0	0	0	55	0
		'			Went fro	m Kansas Cit	ty to Baltimo	re.					
2020	Ravens	1	2	100	50.0	2	26	74	37.0	0	0	55	0
2020	TOTAL	1	4	200	50.0	4	52	148	37.0	0	0	55	0
NFL TO	TALS	17	74	3,222	43.5	32	293	2,829	38.2	5	17	64	0

				JOHNNY TOWNSEND'S NFL POSTSEASON STATISTICS
DATE	TEAM	GP	GS	
2020	Ravens	0	0	
NFL TO	ΓALS	0	0	

18 JOHNNY TOWNSEND

SINGLE-GAME HIGHS: PUNTER

Punts Gross Punting Yards Gross Punting Avg Net Punting Yards Net Punting Avg 8 at Arizona Cardinals, Nov 18, 2018 361 at Arizona Cardinals, Nov 18, 2018 54.0 vs. Los Angeles Chargers, Nov 11, 2018 283 at Arizona Cardinals, Nov 18, 2018 49.0 vs. Los Angeles Chargers, Nov 11, 2018 Longest Punts Inside the 20 Rush Attempts Rushing Yards Longest Runs

64 vs. Denver Broncos, Dec 24, 2018 3 vs. Denver Broncos, Dec 24, 2018 1 vs. Los Angeles Chargers, Nov 11, 2018 42 vs. Los Angeles Chargers, Nov 11, 2018 42 vs. Los Angeles Chargers, Nov 11, 2018

2020 GAME-BY-GAME REGULAR-SEASON STATISTICS (CHIEFS/RAVENS)

						OPP.		NET							
DATE	OPPONENT		NO.	YDS.	AVG.	RET.	YDS.	YDS.	AVG	TB	IN20	LG	BK	W/L	SCORE
09/10	Texans						NOT ON	ROSTER						W	34-20
09/20	at Chargers						NOT ON	ROSTER						W	23-20+
09/28	at Ravens						NOT ON	ROSTER						W	34-20
10/05	Patriots						NOT ON	ROSTER						W	26-10
10/11	Raiders						NOT ON	ROSTER						L	32-40
10/19	at Bills						NOT ON	ROSTER						W	26-17
10/25	at Broncos						NOT ON	ROSTER						W	43-16
11/01														W	35-9
11/08	Panthers		NOT ON ROSTER W												
11/22	at Raiders						PRACTIC	E SQUAD						W	35-31
11/29	at Buccaneers						PRACTIC	E SQUAD						W	27-24
12/06	Broncos						PRACTIC	E SQUAD						W	22-16
12/13	at Dolphins						PRACTIC	E SQUAD						W	33-27
12/20	at Saints						PRACTIC	E SQUAD						W	32-29
12/27	Falcons						PRACTIC	E SQUAD						W	17-14
			Went from Chiefs to Ravens .												
01/03	at Bengals	Р	2	100	50.0	2	26	74	37.0	0	0	55	0	W	38-3
2020 TO	TALS	1	2	100	50.0	2	26	74	37.0	0	0	55	0	15-1	
+ - Overtin	ne														

2020 GAME-BY-GAME POSTSEASON STATISTICS (RAVENS)

						OPP.		NET							
DATE	OPPONENT		NO.	YDS.	AVG.	RET.	YDS.	YDS.	AVG	TB	IN20	LG	BK	W/L	SCORE
01/10	at Titans						INAC	TIVE						W	20-13
01/16	at Bills						INAC	TIVE						L	3-17
2020 TO	TALS	0	0	0	0.0	0	0	0	0.0	0	0	0	0	1-1	



560

- Signed a four-year contract extension (through 2023 season) with the Ravens on 4/24/19
- Re-signed (four-year deal) with Baltimore on 7/15/16
- Signed with the Ravens as a rookie free agent on 5/29/12

— HONORS —

- Four-time Pro Bowler (2013, 2016, 2019-20)
- Associated Press first-team All-Pro (2013, 2016, 2018-19)
- Associated Press second-team All-Pro (2017, 2020)
- PFWA AII-NFL (2013, 2016, 2018-20)
- PFWA AII-AFC (2013, 2016-20)
- Pro Bowl first alternate (2017-18)
- Seven-time AFC Special Teams Player of the Month (October, 2019; November, 2018; September, 2018; November, 2017; September, 2016; November, 2014; November, 2013)
- Eleven-time AFC Special Teams Player of the Week (Week 6, 2019; Week 5, 2019; Week 16, 2018; Week 3, 2018; Week 12, 2016; Week 8, 2015; Week 4, 2015; Week 3, 2014; Week 15, 2013; Week 12, 2013; Week 10, 2013)
- GMC "Never Say Never" Moment winner (Week 15, 2013)
- USA Today All-Joe Team (2012)

— CAREER HIGHLIGHTS —

- Is the most accurate kicker in NFL history (90.7%), connecting on 291-of-321 FG attempts
- Owns 16-career game-winning FGs (15 regular season and 1 playoff), connecting on 10 of those in road games
- In 2020, connected on 26-of-29 (89.7) FGAs and 52-of-53 (98.1) PATs, en route to his fourth-overall and second-consecutive Pro Bowl nod...Finished with at least 130 points for his fifth-consecutive season, tying the NFL record of consecutive seasons with 130-plus points (Stephen Gostkowski, 2011-15 & David Akers, 2008-12)
- In Week 6 of 2019, became the fastest kicker in NFL history (118 games) to score 1,000 career points (10/13 vs. Cin.)
- Is the first kicker in NFL history to produce six seasons with 30-plus FGM (2012-13, 2015-18)
- Since 2012, ranks first in the NFL in FGs made (291) and points (1,223)
- In 2019, connected on 28-of-29 FGAs (96.6%) and a franchise-record 57-of-59 PATs, marking his fourthconsecutive year scoring exactly 141 points (a Ravens singleseason scoring record)
- In 2019, helped the Ravens produce the NFL's No. 1 scoring offense (33.2 ppg) and set a team record for points (531)

- In 2018, became the fastest pure kicker in league history to reach the 900-point (107 games) and 800-point milestone (95 games)...Only Gino Cappelletti (a WR/kicker combo from 1960-70) did it faster (106 & 93 games, respectively)
- Owns an NFL-record six-career games with multiple 50-plusyard FGs...Is 24-of-30 on 50-plus-yard kicks since the 2016 season
- In 2016, earned his second Pro Bowl invitation and was a unanimous first-team All-Pro selection after producing perhaps the greatest season ever by an NFL kicker...Scored a single-season franchise-record 141 points, connecting on 38of-39 FGs (lone miss was a block) and 27-of-27 PATs
- In 2016, Tucker's 38 FGs ranked first in the NFL, while he was 10-for-10 from 50-plus yards, tying (Blair Walsh, 2012) for the most such kicks in NFL single-season history...An NFL singleseason record 24 of Tucker's 38 FGs made came from 40 yards or beyond (he was 24-of-24 on such boots)
- Fastest kicker in NFL history to make 100 FGs (50 games) and to reach the 500-point milestone (60 games), overtaking Hall of Famer Jan Stenerud (61 games)
- Became just the ninth kicker in league history to make 3 FGs of 50-plus yards in a single game, connecting on kicks of 52, 57 & 54 yards, vs. Cin. (11/27/16)
- Since PATs were moved to the 15-yard line in 2015, Tucker is 240-of-244 (98.3%) and owns the NFL's top success rate (min. 100 attempts)
- Kicked a franchise-record 61-yard game-winning FG as part
 of a franchise-record 6 FGs (29, 24, 32, 49, 53 and 61) in the
 victory at Det. (12/16/13), becoming the only kicker in NFL
 history to kick FGs from the 20-, 30-, 40-, 50- and 60-yard
 ranges in a single game
- His 11-career AFC Special Teams Player of the Week awards are the most in franchise history
- His seven AFC Special Teams Player of the Month selections are the most ever by a ST player...His 7 POM awards are three more than Ravens legends S Ed Reed & K Matt Stover for the most in franchise history

- PERSONAL -

- He and wife, Amanda, have a son, Easton (6)
- Can sing opera in seven different languages: English, Spanish, French, German, Italian, Latin and Russian
- Appeared on the 2018 CBS show "Most Valuable Performer," winning the competition by singing "Ave Maria"
- Likes to do impressions of celebrities such as George W. Bush, Matthew McConaughey, Christopher Walken and former teammate Ray Lewis

 Pre-game ritual is to lay out his entire uniform (helmet to cleats) on the floor in front of his locker, just as childhood football hero Deion Sanders did

2020: (BALTIMORE RAVENS – 16/0, 2/0)

- Connected on 26-of-29 (89.7) FGAs and 52-of-53 (98.1) PATs, en route to his fourth-overall and second-consecutive Pro Bowl nod...Finished with at least 130 points for his fifthconsecutive season, tying the NFL record of consecutive seasons with 130-plus points (Stephen Gostkowski, 2011-15 & David Akers, 2008-12)
- Drilled 2-of-3 FGAs, including a 51-yarder in the fourth quarter of the 20-13 Wild Card Playoff win at Ten. (1/10/21)...The 51-yard make was the second-longest playoff boot of his career (52 yards; 1/3/15 at Pit.)
- Connected on a game-winning 55-yard FG with :02 remaining to give Baltimore a 45-42 lead in the victory at Cle. (12/14)...Now owns 16-career game-winning FGs (15 regular season and 1 playoff), with 10 of those coming on the road
- Connected on 3-of-3 FGAs, including a season-long 55-yarder, and all 3 PATs in the 30-28 win at Phi. (10/18)...Has hit the second most 50-plus yard FGs (40) since entering the NFL in 2012
- Connected on each of his 4 FGAs and 3 PATs (15 total points) in the 33-16 win at Hou. (9/20)...Also appeared in his 130thstraight game, surpassing LB Jarret Johnson for the secondmost consecutive-games played in Ravens history
- Connected on his only FGA (41 yards), also nailing all 5 PATs and producing 7 TBs on all his kickoffs, in the season-opening vs. Cle. (9/13)

2019: (BALTIMORE RAVENS – 16/0, 1/0)

- Connected on 28-of-29 FGAs (96.6%) and a franchise-record 57 of 59 PATs, marking his fourth-consecutive year scoring exactly 141 points (a Ravens single-season scoring record)...Tucker is the NFL's only kicker to surpass the 140point mark in each of the past four years (2016-19)
- Helped the Ravens produce the NFL's No. 1 scoring offense (33.2 ppg) and set a franchise record for points (531)
- Went 4-for-4 on FGAs, hitting from 45, 22, 42 and 47 yards in the 28-10 victory vs. Pit. (12/29)
- Clinched the Ravens' win with a 49-yard boot, marking his second game-winning FG of the season and his 15th-career game-winner, in the 20-17 victory vs. SF (12/1)
- Went 3-for-3 on FGAs, hitting from 25, 28 and 22 yards, and connected on all 3 PATs, in the 30-16 win at Sea. (10/20)
- Booted a 40-yard FG to become the fastest kicker in NFL history (118 games) to score 1,000 career points in the 23-17 victory vs. Cin. (10/13)...Tucker was 3-for-3 on FGAs, hitting from 40, 49 and 21 yards
- Kicked a 46-yard FG in OT to seal the Ravens' victory in the 26-23 win at Pit. (10/6)...The boot marked his 14th-career game-winning FG and his second such at Pittsburgh (52-yard OT kick in 2015)....In the win, Tucker was 4-for-4 on FGAs and 2-of-2 on PATs (14 total points)

• Connected on all 3 FGAs, hitting from 33, 28 and 51 yards in the 23-17 win vs. Ari. (9/15)

2018: (BALTIMORE RAVENS – 16/0, 1/0)

- Earned first-team All-Pro and Pro Bowl first-alternate honors after connecting on 35-of-39 FGAs (misses were from 53 and 65 yards, and he had 2 kicks blocked)...Scored a franchiserecord 141 points for the third-straight season, becoming the NFL's only kicker to surpass the 140 mark in each of the past three years
- Produced 10 points, connecting on 3 FGAs and 1 PAT, in the 22-10 win at LAC (12/22)...Became the first kicker in NFL history to produce six seasons with 30-plus FGM..Earned AFC Special Teams Player of the Week honors (his ninth-career award) for the performance
- Made all 4 FG attempts (41, 21, 45, 47 yards) and was 2-for-2 on PATs in the 26-16 win at Atl. (12/2)...Marked the 14th time in his career that Tucker made at least 4 FGs in a game
- Named AFC Special Teams Player of the Month for November after connecting on 8 of 8 FGAs, a perfect 6-for-6 on PATs, his sixth-career POM award
- Connected on both FGAs (47 and 28 yards) and was a perfect 3-for-3 on PATs in the 34-17 win vs. Oak. (11/25)...With his 10 points on the day, Tucker became the fastest pure kicker in league history to reach 900 career points, doing so in his 107th game...The only overall player to reach the milestone faster was WR/K Gino Cappalletti (106)
- Nailed all 3 FGAs, which included a season-long 56-yarder, in the 24-21 win vs. Cin. (11/18)...His 24-yard FG in the fourth quarter marked the 13th game-winning FG (including playoffs) of his career
- Named AFC Special Teams Player of the Month for September after connecting on 9 of 10 FGAs, a perfect 12for-12 on PATs, and 3-for-3 on 50-vard-plus FGM
- Connected on two 52-yard FGs, setting an NFL-record with six-career games with multiple 50-plus-yard FGs in the 27-14 win vs. Den. (9/23)...Earned his eighth-career AFC Special Teams Player of the Week for his performance

2017: (BALTIMORE RAVENS - 16/0)

- Earned Associated Press second-team All-Pro honors after connecting on 34 of 37 FGAs and tying his franchise record of 141 total points...Made his last 19 kicks, and his lone misses on the season were from 46 (blocked), 58 and 62 yards
- Connected on 3 FGAs, scoring his 800th-career point and becoming the fastest pure kicker in league history to reach the 800 milestone in the 23-16 victory vs. Ind. (12/23)
- Made all 3 of his FG attempts (38, 46, 51) and went a perfect 5-of-5 on PATs, helping the Ravens produce a season high in points in the 44-20 win vs. Det. (12/3)
- Named AFC Special Teams Player of the Month for November after converting on 8-of-8 FGAs and 6-of-6 on PATs in the month
- Scored 11 points, connecting on both PATs and all 3 FGAs (53, 31, 49) in a 23-16 win vs. Hou. (11/27)

• Scored his 700th-career point, connecting on 3 of 3 FGAs and 3 PATs in the 30-17 victory at Oak. (10/8)

2016: (BALTIMORE RAVENS – 16/0)

- Earned his second Pro Bowl invitation and was a unanimous first-team All-Pro selection after producing perhaps the greatest season ever by an NFL kicker...Scored a singleseason franchise-record 141 points, connecting on 38 of 39 FGs (lone miss was a block) and 27 of 27 PATs
- Tucker's 38 FGs ranked first in the NFL, while he was 10for-10 from 50-plus yards, tying (Blair Walsh, 2012) for the most such kicks in NFL single-season history...An NFL singleseason record 24 of Tucker's 38 FGs made came from 40 yards or beyond (he was 24-of-24 on such boots)
- Totaled 13 points hitting all 4 FGAs and 1 PAT at Pit. (12/25)
- Connected on his 10th FG of 50-plus yards in 2016, tying Blair Walsh (2012) for the most in NFL single-season history in the 27-26 win vs. Phi...Improved to 10-of-10 from 50-plus in 2016 and made a 47-yard FG and all 3 of his PATs
- Posted 11 points, connecting on 3 of 4 FGAs and 2 PATs at NE (12/12)...Tucker's streak of 35 consecutive FGs made was snapped when his first attempt was blocked...Streak ties (Adam Vinatieri, 2013-14) for the fifth longest of all time
- Connected on his 35th-straight FGA by converting a 55-yard boot and made all 5 PATs in the 38-6 win vs. Mia. (12/4)
- Earned AFC Special Teams Player of the Week after recording his fifth-career game with multiple 50-yard FGs made, becoming the first NFL kicker to make 3 FGs of 50-plus yards in the first half of a game, in the 19-14 victory vs. Cin. (11/27)...Finished 4-of-4 on FGAs (52, 57, 54, 36)
- Recorded his 12th game-winning FG on a 53-yarder with 1:02 left in the 19-17 win at Jax. (9/25)
- Kicked his 11th-career game-winner (49 yards) to spur Baltimore's second-largest comeback (20 points) in team history in the 25-20 win at Cle. (9/18)

2015: (BALTIMORE RAVENS – 16/0)

- Converted 33-of-40 FGAs and all 29 PATs (128 total points), becoming the fastest kicker in NFL history to score 500 points (60 games) in a career
- Made 50- and 37-yard FGs in the 20-17 victory vs. Pit. (12/27)
- Connected on 2 FGAs (38 and 31 yards) and 1 PAT to become the fastest kicker in NFL history to score 500 points (60 games) at Mia. (12/6)
- Converted his 10th-career game-winning FG from 47 yards in the 16-13 victory vs. STL (11/22)
- Named AFC Special Teams Player of the Week for the sixth time in his career after connecting on 5 FGs, including a 39yard game-winner, in the 29-26 victory vs. SD (11/1)
- Earned his fifth-career AFC Special Teams Player of the Week award after scoring the game's final 10 points, including the game-tying and game-winning FGs in the OT victory at Pit. (10/1)...His 52-yard game-winner is the longest FG by an opponent at Heinz Field and ties (Jeff Reed, 2010) for longest overall

 Became the fastest kicker in NFL history to make 100 FGs, doing so in his 50th career contest, after connecting from 22, 21, 37 and 21 yards at Oak. (9/20)

2014: (BALTIMORE RAVENS – 16/0, 2/0)

- Connected on 29-of-34 FGAs and all 42 PATs for 129 points...Also, by scoring his 401st point in the season finale, Tucker became the second-fastest kicker in NFL history to reach the 400-point milestone, doing so in his 48th NFL game (Hall of Famer Jan Stenerud, 47 games)
- Connected on all 4 FGAs (28, 45, 52 and 25) and was true on all 7 PATs, totaling 19 points in two postseason contests
- Earned AFC Special Teams Player of the Month (Nov.) after scoring 33 points, connecting on all 7 FGAs and 12 PATs
- Produced 15 points, connecting on all 4 FGAs and all 3 PATs (his 100th-consecutive PAT) vs. SD (11/30)
- Connected on all 6 PATs and 2 of 3 FGAs (46, 49 and his 64yard attempt was blocked) in the 48-17 win at TB (10/12)
- Earned AFC Special Teams Player of the Week honors after connecting on a 32-yard game-winner as time expired in the 23-21 victory at Cle. (9/21)...Finished with 11 points on 3 FGAs and 2 PATs
- Contributed 14 points, connecting on all 4 FGAs and both PATs in the 26-6 victory vs. Pit. (9/11)

2013: (BALTIMORE RAVENS – 16/0)

- Earned his first-career Pro Bowl nod after posting a thenfranchise-record 140 points, including a franchise-record 38 FGM (on 41 attempts) and the then-third-highest FG percentage in Ravens history (92.7)...Made an impressive 33consecutive FGs, the fifth-longest streak in NFL history
- Kicked a franchise-record 61-yard game-winning FG, as part
 of a franchise-record 6 FGM (29, 24, 32, 49, 53, 61), in the
 18-16 victory at Det. (12/16), becoming the only kicker in NFL
 history to kick FGs from 20-, 30-, 40-, 50- and 60-yard range
 in a single game
- Earned Special Teams Player of the Week and GMC "Never Say Never" Moment of the Week honors after kicking a franchise-record 61-yard game-winning FG, as part of a franchise-record 6 FGMs (29, 24, 32, 49, 53, 61) in the 18-16 victory at Det. (12/16)
- Made all 5 FGAs (16 points) in the 22-20 win vs. Pit. (11/28)
- Named AFC Special Teams Player of the Month (Nov.) after making all 14 FGAs and 7 PATs (49 points) in five games
- Named AFC Special Teams Player of the Week for the second time in three weeks, scoring 13 points by hitting all 4 FGAs and 1 PAT in the 19-3 win vs. NYJ (11/24)
- Earned AFC Special Teams Player of the Week honors after kicking his fifth-career game-winning FG (a 46-yarder in OT), as well as another FG in regulation (36 yards) and 2 PATs in the 20-17 win vs. Cin. (11/10)
- Totaled 14 points after connecting on 4 FGAs and both PATs in the 26-23 victory at Mia. (10/6)...His 44-yard FG with 1:42 remaining sealed the victory

2012: (BALTIMORE RAVENS – 16/0, 4/0)

- Named to USA Today's All-Joe Team, finishing with 132 points (rookie franchise record)...Connected on 90.9% of his FGAs (30 of 33), the then-second-best mark in franchise history and second best by a rookie kicker in NFL history
- Hit all 42 of his PATs, establishing a Ravens' single-season franchise record
- Became the Ravens' single-season leader of 50-yard FGs (4, broken with 6 in 2013 and then 10 in 2016)...Became the first rookie ever to make 2 50-plus-yard FGs in two games
- One of only two rookie free agents (Deonte Thompson) to make the Ravens' 53-man opening-day roster
- Posted 28 points (4 FGs and 16 PATs), helping the Ravens score 124 points in four playoff games en route to winning Super Bowl XLVII
- Nailed the game-winning 47-yard FG in double-OT and connected on all 5 PATs in the 38-35 victory in the Divisional Playoff at Den. (1/12/13)
- Connected on all 4 PATs and both FGAs, including a 38yarder with 5:38 remaining in the fourth quarter to extend the Ravens' lead to 34-29, in the 34-31 victory in Super Bowl XLVII vs. SF (2/3/13)
- Kicked a game-winning FG (38-yarder) with 1:07 remaining in the 16-13 OT victory at SD (11/25)...Was 3-of-3 on FGAs (including a game-tying 38-yarder as time expired in regulation to tie the game)
- Posted 13 points, while connecting on a then-franchiserecord 7 PATs and both FGAs, as part of a team-record 55point output vs. Oak. (11/11)
- Made both FGAs (51 and 54 yards) and 1 PAT at Hou. (10/21)
- Connected on all 3 FGAs (28, 26 and 39) in the 9-6 victory over the Chiefs at KC (10/7)...Also posted his first-career special teams tackle against the Chiefs
- Kicked his first game-winning FG (a 27-yarder as time expired) in the 31-30 victory vs. NE (9/23)

- Was true on all 3 FGAs, including a 56-yarder, and 2 PATs at Phi. (9/16)...The 56-yard FG tied a then-team record (Wade Richey)...Became the first rookie in NFL history to make 3 FGs of 48 yards or more in a single game
- Played in his first-career NFL game and connected on all 5 PATs and 3 FGAs vs. Cin. (9/10)

— COLLEGE —

- Kicked in a variety of roles at Texas, handling kickoff duties in 52 games and placekicking in 25 contests
- Posted 190-career points by hitting 40 of 48 FGAs (83.3%, third in UT history) and all 71 PATs...Also a rugby-style punter, registering 155 punts for 6,283 yards (40.5 avg.)
- Saw action in all 13 games as a senior in 2011, making 17 of 21 FGAs (81.0%), including a 52-yard long...Earned secondteam All-Big 12 honors by the *Associated Press* and one of UT's Frank Denius Most Valuable Special Teams Player Awards...Averaged 64.5 yards per kickoff with 12 TBs, adding 63 punts for 2,471 yards (39.2 avg.)...Connected on the gamewinning FG at in-state rival Texas A&M, earning Big 12 Special Teams Player of the Week honors
- Handled kickoff and punting duties as a sophomore in 2009 for the 13-1 Longhorns, who earned a spot in the BCS National Championship game...Kicked off 99 times for an average of 62.3 yards per kick, adding 14 TBs
- Majored in music at Texas

- HIGH SCHOOL -

- Prepped at Westlake (Austin, TX) HS, where he was a threeyear letterman, also playing CB, WR and safety
- Connected on 30 of 44 FGAs and 155 of 162 PATs, ranking as ESPN's No. 3 placekicker in the nation
- Earned third-team 5A All-State by the Texas Sports Writers Association and first-team All-District as a senior...Added 8 receptions for 185 yards and 2 TDs as a receiver
- Also lettered while playing for the soccer team





— TUCKER'S COMMUNITY IMPACT —

- Participated in a surprise virtual meeting and provided words of encouragement to the late Lindsey Cohen, a 23-yearold who succumbed to her battle with breast cancer in early 2021 (2020)
- Participated in Ravens' "Register to Vote" Campaign PSA (2020)
- Participated in "Mask on Maryland" Public Service Announcement (2020)
- Participated in the Ravens' Signature Project with M&T Bank to renovate the facility and visit with children at the Webster Kendrick Boys & Girls Club in Baltimore (2019)
- Partnered with Campbell's to donate 500 cans of soup for each FG Tucker made during the 2018 season to the Maryland Food Bank (2019)
- Participated in Anthony Levine Sr.'s 10th Annual Home Run Derby & Softball Game with Ravens teammates (2019)
- Played in former Raven Torrey Smith's Family Fund Charity Basketball Tournament (2019)
- Participated in Ravens' Inaugural Caw to Action a celebration of the NFL's Huddle for 100 efforts through organizing books on the Ravens' Bookmobile (2019)
- Helped distribute coats and cold-weather gear to residents at the annual Helping Up Mission coat distribution (2019)
- Participated in Ravens annual Holiday Helpers event at Target to shop for holiday gifts with Baltimore youth in need (2015, 2019)
- Hosted Ice Skating Event with kids from Baltimore's Living Classrooms (2019)
- Presented the Baltimore School for the Arts with a \$50,000 check for the school to continue its efforts in teaching the arts...Earned the money from his performance of Ave Maria on the CBS show "Most Valuable Performer" (2018)
- Joined teammates to sign autographs and play games during the Ravens' A Purple Evening, the team's annual event dedicated to female fans (2018)
- Participated in the Players Philanthropy Fund's Beltway Boards & Brews Cornhole Tournament at the Baltimore Museum of Industry (2017-18)
- Co-hosted Holiday Party for Mount Washington Pediatric Hospital fundraiser (2017)
- Teamed up with the Ravens and Verizon Wireless to launch a community-wide "Pass It Forward" campaign that included a full day of activities planned throughout the Baltimore area to surprise Ravens fans with random acts of kindness (2016)
- Joined Ravens alumni and teammates during Jameel McClain's 53 Families Thanksgiving event to serve a warm meal to families in need (2016)
- Performed "Ave Maria" at the Catholic Charities Christmas Festival that benefitted Gallagher Services, which supports adults with intellectual and developmental disabilities (2015-16)
- Supported former player Lardarius Webb at his Celebrity Softball Game (2016-17) and annual Thanksgiving food distribution at Webster Kendrick Boys & Girls Club (2015)...Also joined fellow Raven O.J. Brigance in the Brigance Brigade Zumbathon for ALS at the Downtown Merritt Athletic Club (2015)
- Attended TEAM CASA, the official charity team of the Maryland CASA Association, a fundraising event for the Baltimore Running Festival (2015)
- Volunteered with teammates and Ravens staff to support Habitat for Humanity of the Chesapeake in the building of 18 brand new rowhomes, three of which were funded by the Ravens Foundation, Inc (2013)...Presented keys for those three rowhomes to new homeowners in an unveiling ceremony (2014)
- Represented the Ravens at ribbon-cutting ceremonies for the City Springs Community Athletic Complex (2014) and Patterson Park's Youth Sports and Education Center (2013)
- Served as a host for the annual Goodwill Gridiron Halloween Party, a fundraiser with proceeds benefitting Goodwill Industries of the Chesapeake (2014-16)
- Joined Healthy Harbor Baltimore in bringing awareness to GamePlanEarth, a season-long environmental initiative established and led by the Ravens to help make Baltimore more sustainable (2014)
- Supports team holiday events such as the annual MedStar Union Memorial Hospital visit (2014) and the annual coat distribution to residents at the Helping Up Mission (2013-14, 2017-18)
- Served a Thanksqiving-themed meal and read stories to children at Paul's Place homeless shelter (2014)
- Joined former Ravens kicker Matt Stover for a holiday reading at Kennedy Krieger's annual Festival of Trees (2014)
- Participated in events that promote PLAY 60, the NFL movement for an active generation, including the Hispanic Heritage Football Clinic (2012), the Hometown Huddle Ravens' TEAM Challenge (2012-13) and Fuel Up to PLAY 60 Rewards Assembly (2014)

			JUSTIN	TUCKER'S N	IFL REGULAR	SEASON K	ICKING STA	TISTICS			
DATE	TEAM	GP	FGM	FGA	PCT.	LG	ХP	XPA	PCT.	BLK	PTS
2012	Ravens	16	30	33	90.9	56	42	42	100.0	0	132
2013	Ravens	16	38	41	92.7	61	26	26	100.0	0	140
2014	Ravens	16	29	34	85.3	55	42	42	100.0	1	129
2015	Ravens	16	33	40	82.5	52	29	29	100.0	0	128
2016	Ravens	16	38	39	97.4	57	27	27	100.0	1	141
2017	Ravens	16	34	37	91.9	57	39	39	100.0	1	141
2018	Ravens	16	35	39	89.7	56	36	37	97.3	2	141
2019	Ravens	16	28	29	96.6	51	57	59	96.6	0	141
2020	Ravens	16	26	29	89.7	55	52	53	98.1	0	130
NFL TO	TALS	144	291	321	90.7	61	350	354	98.9	5	1,223

			JUSTI	N TUCKER'S	NFL POSTSE	ASON KICK	ING STATIS	TICS			
DATE	TEAM	GP	FGM	FGA	PCT.	LG	ХР	XPA	PCT.	BLK	PTS
2012	Ravens	4	4	4	100.0	47	16	16	100.0	0	28
2014	Ravens	2	4	4	100.0	52	7	7	100.0	0	19
2018	Ravens	1	1	2	50.0	33	2	2	100.0	0	5
2019	Ravens	1	2	2	100.0	49	0	0	0.0	0	6
2020	Ravens	2	3	6	50.0	51	2	2	100.0	0	11
NFL TO	TALS	10	14	18	77.8	52	27	27	100.0	0	69

		JUSTI	IN TUCKER'	S NFL REGU	LAR SEASON	N FIELD-GOA	L ACCURAC	Y STATISTIC	S		
DATE	TEAM	1-19	PCT.	20-29	PCT.	30-39	PCT.	40-49	PCT.	50+	PCT.
2012	Ravens	0-0	0.0	8-8	100.0	8-8	100.0	10-13	76.9	4-4	100.0
2013	Ravens	0-0	0.0	10-10	100.0	12-13	92.3	10-11	90.9	6-7	85.7
2014	Ravens	0-0	0.0	10-10	100.0	11-11	100.0	4-4	100.0	4-9	44.4
2015	Ravens	0-0	0.0	10-10	100.0	9-9	100.0	10-11	90.9	4-10	40.0
2016	Ravens	0-0	0.0	4-4	100.0	10-11	90.9	14-14	100.0	10-10	100.0
2017	Ravens	0-0	0.0	7-7	100.0	11-11	100.0	11-12	91.7	5-7	71.4
2018	Ravens	0-0	0.0	12-12	100.0	9-9	100.0	9-11	81.8	5-7	71.4
2019	Ravens	0-0	0.0	8-8	100.0	9-9	100.0	10-11	90.9	1-1	100.0
2020	Ravens	0-0	0.0	8-8	100.0	6-7	85.7	9-9	100.0	3-5	60.0
NFL TO	TALS	0-0	0.0	77-77	100.0	85-88	96.6	87-96	90.6	42-60	70.0

		JUS	STIN TUCKEI	R'S NFL POS	TSEASON FIL	ELD-GOAL A	CCURACY 51	ATISTICS			
DATE	TEAM	1-19	PCT.	20-29	PCT.	30-39	PCT.	40-49	PCT.	50+	PCT.
2012	Ravens	1-1	100.0	1-1	100.0	1-1	100.0	1-1	100.0	0-0	0.0
2014	Ravens	0-0	0.0	2-2	100.0	0-0	0.0	1-1	100.0	1-1	100.0
2018	Ravens	0-0	0.0	0-0	0.0	1-1	100.0	0-0	0.0	0-1	0.0
2019	Ravens	0-0	0.0	1-1	100.0	0-0	0.0	1-1	100.0	0-0	0.0
2020	Ravens	0-0	0.0	0-0	0.0	2-2	100.0	0-2	0.0	1-2	50.0
NFL TO	TALS	1-1	100.0	4-4	100.0	4-4	100.0	3-5	60.0	2-4	50.0

SINGLE-GAME HIGHS: KICKER

Field Goals Made Field Goal Attempts Longest Field Goals Made PATs Made

6 at Detroit Lions, Dec 16, 2013 6 at Detroit Lions, Dec 16, 2013 61 at Detroit Lions, Dec 16, 2013 8 at Miami Dolphins, Sep 08, 2019 **PAT Attempts Points Kickoff Average**

8 at Miami Dolphins, Sep 08, 2019 18 at Detroit Lions, Dec 16, 2013 69.3 at Cincinnati Bengals, Oct 26, 2014 Extra Point Attempt Percentage 100.0 at Cincinnati Bengals, Jan 03, 2021


...14 more at 100.0.

2020 GAME-BY-GAME REGULAR-SEASON STATISTICS (RAVENS)

EXTRA POINTS FIELD GOALS FGA OPPONENT PCT BLK DATE **FGM** LG PTS W/L **SCORE** 09/13 Browns 100.0 41 5 100.0 W 38-6 5 0 8 Ρ 09/20 at Texans 4 4 100.0 47 3 3 100.0 0 15 W 33-16 Ρ 2 2 09/28 Chiefs 2 100.0 42 2 100.0 0 8 L 20-34 10/04 at Washington Ρ 1 100.0 46 4 100.0 0 7 W 31-17 1 Ρ 2 46 3 3 100.0 9 W 10/11 Bengals 3 66.7 0 27-3 10/18 at Eagles Р 3 3 100.0 55 3 3 100.0 0 12 W 30-28 11/01 Steelers Ρ 1 100.0 51 3 3 100.0 0 6 L 24-28 Ρ 100.0 48 W 24-10 11/08 at Colts 3 3 100.0 0 6 1 at Patriots Ρ 100.0 24 2 100.0 11/15 1 1 2 0 5 L 17-23 11/22 **Titans** Ρ 3 100.0 30 100.0 0 10 L 24-30+ 12/02 at Steelers Ρ 0 0.0 0 2 2 100.0 0 2 L 14-19 0 Ρ 2 35 4 4 10 W 12/08 Cowboys 3 66.7 100.0 0 34-17 12/14 at Browns Ρ 1 100.0 55 5 80.0 7 W 47-42 Р 5 8 50.0 W 12/20 Jaguars 1 2 46 5 100.0 0 40-14 12/27 Giants Ρ 2 2 100.0 28 3 3 100.0 0 9 W 27-13 01/03 at Bengals Р 100.0 34 5 5 100.0 0 8 W 38-3 29 89.7 **2020 TOTALS** 16 26 55 52 53 98.1 130 11-5

2020 GAME-BY-GAME POSTSEASON STATISTICS (RAVENS)

				FIELD GOA	LS			EXT	RA POINTS				
DATE	OPPONENT		FGM	FGA	PCT	LG	XP	XPA	PCT	BLK	PTS	W/L	SCORE
01/10	at Titans	Р	2	3	66.7	51	2	2	100.0	0	8	W	20-13
01/16	at Bills	Р	1	3	33.3	34	0	0	0.0	0	3	L	3-17
2020 TC	TALS	2	3	6	50.0	51	2	2	100.0	0	11	1-1	



+ - Overtime

- Signed a two-year deal with the Ravens as an unrestricted free agent (Pit.) on 5/4/21
- Signed a four-year contract with the Steelers on 7/27/17
- Signed a Reserve/Future contract with Pittsburgh on 1/5/15
- Signed to Pittsburgh's practice squad on 8/31/14
- Released by the Eagles on 8/23/14
- Originally signed with the Philadelphia Eagles as a rookie free agent on 5/5/14

- HONORS -

• Two-time Pro Bowler (2017-18)

— CAREER HIGHLIGHTS —

- Entering 2021, has played in 96 games (90 starts) at LT during his seven-year career (2014-20) and has started all seven postseason contests in which he has appeared in
- Has played in 96-consecutive regular season games, tied for the second-longest active streak among NFL offensive tackles...His 90-consecutive regular season starts mark the third-longest active streak amongst his position group
- Started all 16 games and one postseason contest in 2020...Was a key member of the Steelers' O-line that helped Pittsburgh tally 11-consecutive victories to start the season, en route to clinching the AFC North Division title...Helped block for an offensive line that allowed an NFL-low 14 sacks, while the Pittsburgh aerial attack completed an NFL-high 428 passes and 25 TDs (tied for the NFL's sixth most)
- In 2018, started all 16 games and helped block for Steelers QB Ben Roethlisberger, who threw for an NFL-high 5,129 yards (320.6 ypg) on 452 completions...The offensive line yielded 24 sacks, marking the fourth fewest in the league, as the Steelers' offense produced 403.3 yards per game, ranking No. 4 in the NFL...Pittsburgh's passing offense averaged 313.0 yards per game, finishing as the league's second-best aerial attack
- Started all 16 games and one postseason contest at LT in 2017, helping clear running lanes for Pittsburgh All-Pro RB Le'Veon Bell to finish with the NFL's third-most rushing yards (1,291) and third-most (tied) rushing TDs (9)
- In 2016, started all 16 games and three postseason contests, helping block for an O-line that allowed the second-fewest sacks in the league (21) and guided Pro Bowl RB Le'Veon Bell to the NFL's third-most yards from scrimmage (1,884 – 616 receiving) and fifth-most rushing yards (1,268)...Helped the Steelers reach the AFC Conference Championship for the first time since their Super Bowl XLV (2010 season) appearance

 Scored his only career TD on a 2-yard pass from K Chris Boswell at. Den. (11/25/18)...The fake FG-TD tied the score at 10-10 as time expired in the first half

— PERSONAL —

- Spent 2010-13 as an active member of the United States Army, serving three tours in Afghanistan, and was promoted to the ranking of Captain in April 2014
- Earned various honors and recognition for his service, including the Bronze Star Medal of Valor, the Ranger Tab, the Parachutist Badge, the Bronze Star Medal for overseas service, National Defense Service Medal, Afghanistan Campaign Medal with Campaign Star, Global War on Terrorism Service Ribbon, Army Service Ribbon, Overseas Service Ribbon, NATO Medal, Combat Infantryman's Badge and Expert Infantryman's Badge
- Was one of two finalists for the sixth annual Salute to Service Award presented by USAA (2016)...He and former Falcons head coach and current Cowboys defensive coordinator Dan Quinn were selected for their efforts to honor and support members of the military community
- The son of Ignacio and Matilda Villanueva...His father was a Lieutenant Commander in the Spanish Navy and also worked for NATO throughout Europe...His younger brother, Iñaki, is a professional rugby union player and plays on the Spanish national rugby union team
- He and his wife, Madelyn, have three children, Cruz, Eva and Alina...Their wedding ceremony was held at the Jesus the Divine Word Catholic Church in Huntingtown, MD
- Graduated with a bachelor's degree in systems engineering from the U.S. Military Academy at West Point, NY (2010), and earned an MBA from Carnegie Melon's Tepper School of Business (2019)

2020: (PITTSBURGH STEELERS – 16/16, 1/1)

- Started all 16 regular season games and one postseason contest at LT...Was a key cog on an offensive unit that helped Pittsburgh record 11-straight victories to begin the 2020 campaign, en route to clinching the AFC North Division title...Helped block for an offensive line that allowed an NFL-low 14 sacks, while the Pittsburgh aerial attack completed an NFL-high 428 passes and 25 TDs (tied for the NFL's sixth most)
- Started at LT in the Wild Card Playoff, helping protect QB Ben Roethlisberger, who finished with a postseason career-high 501 passing yards and 4 TDs, while not being sacked on any of his 68 dropbacks vs. Cle. (1/10/21)
- Was part of an offensive line that didn't allow a sack for the fifth-consecutive game, vs. Was. (12/7)

- Protected the blind side of QB Ben Roethlisberger, as he tallied 333 passing yards and a season-high 4 TDs through the air, while not being sacked, vs. Cin. (11/15)
- Blocked for an O-line that helped the rushing attack produce a season-high 169 yards, as RB James Conner led the way with 109 rushing yards of his own, adding a TD, vs. Hou. (9/27)...For the first time since 2007, Pittsburgh registered a 100-yard rusher in each of the team's first three games

2019: (PITTSBURGH STEELERS - 16/16)

- Started all 16 games at LT for an O-line that ranked tied for ninth in the league in fewest sacks allowed (32)...The O-line yielded 1 sack or less in seven different contests
- Helped the Steelers' offense produce a season-high 159 rushing yards on 38 carries (4.2 ypc) at Cin. (11/24)...Adding 179 yards through the air, it marked the second time in 2019 Pittsburgh's offense registered 150-plus yards on the ground and 150-plus yards through the air in the same game
- Blocked for RB James Conner, who produced a season-high 145 yards and 1 TD on 23 carries (6.3 ypc) vs. Mia. (10/28)...Pittsburgh's offense posted a season-high 394 total yards of offense, as it was the team's only outing in 2019 with at least 200 passing yards and 150 rushing yards
- Helped protect the blind side for QB Mason Rudolph, as the O-line didn't permit a sack, allowing him to produce a careerhigh 124.6 QB rating, while completing 24-of-28 passes for 229 yards and 2 TDs vs. Cin. (9/30)
- Blocked for a Steelers offense that produced a season-high 276 passing yards in the season-opener at NE (9/8)

2018: (PITTSBURGH STEELERS – 16/16)

- Started all 16 games at LT, helping Pittsburgh finish with the NFL's No. 2 passing offense (313.0 ypg)... QB Ben Roethlisberger threw for an NFL-high 5,129 yards (320.6 ypg) on 452 completions...The offensive line yielded 24 sacks, marking the fourth fewest in the league...Pittsburgh's offense produced 403.3 yards per game, ranking No. 4 in the NFL
- Helped RB Jaylen Samuels produce a career-high 142 yards on the ground on 19 carries (7.5 ypc) vs. NE (12/16)
- Helped the Steelers' offense produce a season-high 527 total yards and 452 passing yards at Den. (11/25)...Scored his only career TD on a two-yard pass from K Chris Boswell...The fake FG-TD tied the score at 10-10 as time expired in the first half
- Blocked the blind side of QB Ben Roethlisberger, who completed 22-of-25 passes for 328 yards and 5 TDs (158.3 rating) vs. Car. (11/8)...It marked Roethlisberger's fourthcareer outing with a perfect passer rating and the first time he's achieved that feat since 2007 (12/20 at STL)
- Blocked for a rushing attack that totaled a season-high 168 rushing yards vs. Cle. (10/28)

2017: (PITTSBURGH STEELERS – 16/16, 1/1)

- Started all 16 games at LT, helping Pittsburgh All-Pro RB Le'Veon Bell finish with the NFL's third-most rushing yards (1,291) and third-most (tied) rushing TDs (9)
- Helped guide Pittsburgh to a Divisional Playoff berth, in which Pro Bowl QB Ben Roethlisberger completed 37-of-58 passes for 469 yards, 5 TDs and 1 INT, tallying a 110.5 QB rating vs. Jax. (1/14/2018)
- Helped Bell rush for 117 yards on 24 carries (4.9 avg) and 1 TD vs. NE (12/17)
- Protected Roethlisberger's blind side, as Pittsburgh finished with two 100-yard receivers, in All-Pro WR Antonio Brown (8 catches, 101 yards, 1 TD) and Bell (5 catches, 106 yards, 1 TD), at Cin. (12/4)...It marked the first time since 2015 that Pittsburgh finished with multiple 100-yard receivers in the same game...Roethlisberger posted a QB rating of 88.5 behind an O-line that allowed only 1 sack
- Blocked for an offensive line that didn't allow a sack and helped create space for Bell to produce 134 yards on the ground vs. Cin. (10/22)
- Opened lanes for Bell, who produced a season-high 179 rushing yards (5.6 ypc) and 1 TD on 32 carries at KC (10/15)

2016: (PITTSBURGH STEELERS – 16/16, 3/3)

- Started all 16 games and three postseason contests, helping block for an O-line that allowed the second-fewest sacks in the league (21) and guided Pro Bowl RB Le'Veon Bell to the NFL's third-most yards from scrimmage (1,884 – 616 receiving) and fifth-most rushing yards (1,268)...Helped the Steelers reach the AFC Conference Championship for the first time since their Super Bowl XLV (2010 season) appearance
- Helped block for QB Ben Roethlisberger, who completed 31of-47 passes for 314 yards and 1 TD, without allowing a sack in the AFC Championship game at NE (1/22/2017)
- Started at LT in the Divisional Playoff round and created space for Bell to rush for a postseason-franchise record 170 yards on 30 carries (5.7 ypc) at KC (1/15/2017)
- In the Wild Card Playoff round, started at LT and was a key cog on an offensive line that helped Bell rush for 167 yards and 2 TDs on 29 carries (5.8 ypc) vs. Mia. (1/8/17)
- Helped provide running lanes for Bell to produce career highs in rushing attempts (38), rushing TDs (3) and set a franchise single-game rushing record (236 yards) at Buf. (12/11)

2015: (PITTSBURGH STEELERS – 16/10, 2/2)

- Appeared in all 16 games (10 starts) and both postseason contests at LT...Part of an O-line that helped generate the NFL's third-best total offense (395.4 ypg), third-best passing offense (287.7 ypg) and fourth-best scoring unit (26.4 ppg)...Helped block for an offense that netted over 450 yards in four-straight contests (Weeks 9-14), tying an NFL record
- Blocked for an O-line that helped Pro Bowl QB Ben Roethlisberger complete 24-of-39 passes for 364 yards and a season-high 4 TDs (126.4 rating), without allowing a sack vs. Ind. (12/6)

- Protected Roethlisberger's blind side, helping him tally a season-high 456 passing yards and a TD, while completing 36-of-55 passes at Sea. (11/29)
- Helped block for a rushing attack that totaled a season-high 195 yards and 2 TDs on the ground vs. Oak. (11/8)...Pittsburgh's 9 rushing first downs also marked a season high
- Helped protect Roethlisberger, en route to completing 21of-27 passes for 369 yards and 3 TDs (155.8 rating), without allowing a sack vs. SF (9/20)

2014: (STEELERS / EAGLES - 0/0)

• Spent the entire season on the Steelers' practice squad after being released by Philadelphia on 8/23

Originally signed with the Eagles as a rookie free agent

— COLLEGE —

- Played in 28 games (24 starts) at Army (2006-09), seeing action at WR, LT and DL...Was originally recruited to play TE, but as a WR and senior captain in 2009, led the team in receptions (34), receiving yards (522) and receiving TDs (5)
- Started all 12 games at LT in 2008
- Majored in systems engineering at Army

- HIGH SCHOOL -

 Prepped at SHAPE American (Casteau, Belgium) HS, where he began to play football and was recruited to play for the Army Black Nights at West Point



— VILLANUEVA'S COMMUNITY IMPACT —

- Visited Pittsburgh VA Medical Center on several occasions and took part in numerous events the Steelers hosted to recognize veterans
- Through the Steelers Social Justice Grant program, a program which is led by the players in an effort to engage with various factions, including law enforcement, charitable organizations, military and more to strengthen the community at large, Villanueva donated \$2,500 to Veterans Place of Washington Boulevard and \$2,500 to VA Pittsburgh Fisher House, with the Steelers matching the donations and each organization receiving \$5,000 (2021)
- With the help of the USO and the NFL, Villanueva spent three days in the Kaiserslautern, Germany, military community hosting autograph sessions and football camps for both youth and adults, tying the fundamentals of football to being a service member (2019)
- As part of the NFL's "My Cause My Cleats" initiative, supported the Special Operations Warrior Foundation, an organization that
 provides support for families of severely wounded and fallen soldiers, focusing mainly on providing educational aid to the
 surviving children of special operations personnel who lost their lives in the line of duty (2019)
- Donated the proceeds of his royalty check from NFL jersey sales to various charities in Pittsburgh, Baltimore, Cincinnati and Cleveland...In all, Villanueva sent checks to 20 different places (2018)
- Took part in USAA's Member Voices commercial series...USAA is the official military appreciation sponsor of the NFL (2016)

			ALE	JANDRO VILLANUEVA'S NFL REGULAR SEASON STATISTICS
DATE	TEAM	GP	GS	
2015	Steelers	16	10	
2016	Steelers	16	16	
2017	Steelers	16	16	
2018	Steelers	16	16	
2019	Steelers	16	16	
2020	Steelers	16	16	
NFL TO	TALS	96	90	

			A	ALEJANDRO VILLANUEVA'S NFL POSTSEASON STATISTICS
DATE	TEAM	GP	GS	
2015	Steelers	2	2	
2016	Steelers	3	3	
2017	Steelers	1	1	
2020	Steelers	1	1	
NFL TO	TALS	7	7	

			ALEJA	NDRL	J VI	ILL#	ANUE	VA'S I	NFL F	REGUL	.AR SI	EASO	N DEI	ENS	SIVE	STA	TIST	ICS								
							T/	CKLES	;			ı	NTERC	EPTI	ONS		FU	IMBL	ES			ST			MIS	C
DATE	TEAM	GP	GS	TK	S	Α	TFL	YDS	SK	YDS	QBH	NO	YDS	LG	TD	PD	FF	FR	YDS	TK	S	Α	FF	FR	S	Α
2015	Steelers	16	10	0	0	0	0	0	0.0	0.0	0	0	0	0	0	0	0	0	0	0	0	0	0	0	1	0
2016	Steelers	16	16	0	0	0	0	0	0.0	0.0	0	0	0	0	0	0	0	0	0	0	0	0	0	0	1	0
2017	Steelers	16	16	0	0	0	0	0	0.0	0.0	0	0	0	0	0	0	0	0	0	0	0	0	0	0	1	0
2018	Steelers	16	16	0	0	0	0	0	0.0	0.0	0	0	0	0	0	0	0	0	0	0	0	0	0	0	1	0
2019	Steelers	16	16	0	0	0	0	0	0.0	0.0	0	0	0	0	0	0	0	2	0	0	0	0	0	0	0	0
2020	Steelers	16	16	0	0	0	0	0	0.0	0.0	0	0	0	0	0	0	0	1	0	0	0	0	0	0	0	0
NFL TO	TALS	96	90	0	0	0	0	0	0.0	0.0	0	0	0	0	0	0	0	3	0	0	0	0	0	0	4	0

			ALE	JANE	IRO	VIL	LANI	JEVA'	S NF	L POS	TSEA	SON .	DEFEI	VSIV	E 51	ATIS	STICS	;								
							T/	CKLES	;			ı	NTERC	EPTI	ONS		FU	MBL	ES			ST			MIS	С
DATE	TEAM	GP	GS	TK	S	Α	TFL	YDS	SK	YDS	QBH	NO	YDS	LG	TD	PD	FF	FR	YDS	TK	S	Α	FF	FR	S	Α
2015	Steelers	2	2	0	0	0	0	0	0.0	0.0	0	0	0	0	0	0	0	0	0	0	0	0	0	0	0	0
2016	Steelers	3	3	0	0	0	0	0	0.0	0.0	0	0	0	0	0	0	0	0	0	0	0	0	0	0	0	0
2017	Steelers	1	1	0	0	0	0	0	0.0	0.0	0	0	0	0	0	0	0	0	0	0	0	0	0	0	0	0
2020	Steelers	1	1	0	0	0	0	0	0.0	0.0	0	0	0	0	0	0	0	0	0	0	0	0	0	0	1	0
NFL TO	ΓALS	7	7	0	0	0	0	0	0.0	0.0	0	0	0	0	0	0	0	0	0	0	0	0	0	0	1	0

2020 GAME-BY-GAME REGULAR-SEASON STATISTICS (STEELERS)

ATE OPPONENT	P/S	W/L	
9/14 at Giants	S	W	
9/20 Broncos	S	W	
9/27 Texans	S	W	
0/11 Eagles	S	W	
0/18 Browns	S	W	
0/25 at Titans	S	W	
1/01 at Ravens	S	W	
1/08 at Cowboys	S	W	
1/15 Bengals	S	W	
1/22 at Jaguars	S	W	
2/02 Ravens	S	W	
2/07 Washington	S	L	
2/13 at Bills	S	L	
2/21 at Bengals	S	L	
2/27 Colts	S	W	
1/03 at Browns	S	L	
020 TOTALS	16-16	12-4	Г

2020 GAME-BY-GAME POSTSEASON STATISTICS (STEELERS)

ATE	OPPONENT	P/S	W/L	
01/10	Browns	S	L	
2020 TC	TALS	1-1	0-1	_

2020 GAME-BY-GAME REGULAR-SEASON STATISTICS (STEELERS)

						T/	ACKLE	S			II	NTERC	EPTI	ONS		FU	MBL	ES			ST			MIS	C		
DATE	OPPONENT	P/S	TK	S	Α	SK	YDS	TFL	YDS	QBH	NO	YDS	LG	TD	PD	FF	FR	YDS	TK	S	Α	FF	FR	S	Α	W/L	SCORE
09/14	at Giants	S	0	0	0	0.0	0.0	0	0	0	0	0	0	0	0	0	0	0	0	0	0	0	0	0	0	W	26-16
09/20	Broncos	S	0	0	0	0.0	0.0	0	0	0	0	0	0	0	0	0	0	0	0	0	0	0	0	0	0	W	26-21
09/27	Texans	S	0	0	0	0.0	0.0	0	0	0	0	0	0	0	0	0	0	0	0	0	0	0	0	0	0	W	28-21
10/11	Eagles	S	0	0	0	0.0	0.0	0	0	0	0	0	0	0	0	0	0	0	0	0	0	0	0	0	0	W	38-29
10/18	Browns	S	0	0	0	0.0	0.0	0	0	0	0	0	0	0	0	0	0	0	0	0	0	0	0	0	0	W	38-7
10/25	at Titans	S	0	0	0	0.0	0.0	0	0	0	0	0	0	0	0	0	0	0	0	0	0	0	0	0	0	W	27-24
11/01	at Ravens	S	0	0	0	0.0	0.0	0	0	0	0	0	0	0	0	0	0	0	0	0	0	0	0	0	0	W	28-24
11/08	at Cowboys	S	0	0	0	0.0	0.0	0	0	0	0	0	0	0	0	0	0	0	0	0	0	0	0	0	0	W	24-19
11/15	Bengals	S	0	0	0	0.0	0.0	0	0	0	0	0	0	0	0	0	0	0	0	0	0	0	0	0	0	W	36-10
11/22	at Jaguars	S	0	0	0	0.0	0.0	0	0	0	0	0	0	0	0	0	0	0	0	0	0	0	0	0	0	W	27-3
12/02	Ravens	S	0	0	0	0.0	0.0	0	0	0	0	0	0	0	0	0	0	0	0	0	0	0	0	0	0	W	19-14
12/07	Washington	S	0	0	0	0.0	0.0	0	0	0	0	0	0	0	0	0	0	0	0	0	0	0	0	0	0	L	17-23
12/13	at Bills	S	0	0	0	0.0	0.0	0	0	0	0	0	0	0	0	0	0	0	0	0	0	0	0	0	0	L	15-26
12/21	at Bengals	S	0	0	0	0.0	0.0	0	0	0	0	0	0	0	0	0	1	0	0	0	0	0	0	0	0	L	17-27
12/27	Colts	S	0	0	0	0.0	0.0	0	0	0	0	0	0	0	0	0	0	0	0	0	0	0	0	0	0	W	28-24
01/03	at Browns	S	0	0	0	0.0	0.0	0	0	0	0	0	0	0	0	0	0	0	0	0	0	0	0	0	0	L	22-24
2020 TO	TALS	16-16	0	0	0	0.0	0.0	0	0	0	0	0	0	0	0	0	1	0	0	0	0	0	0	0	0	12-4	

2020 GAME-BY-GAME POSTSEASON STATISTICS (STEELERS)

						T.	ACKLE	ES			II	NTERC	EPT	IONS		Fl	JMBL	.ES		:	ST			MIS	C		
DATE	OPPONENT	P/S	TK	S	Α	SK	YDS	TFL	YDS	QBH	NO	YDS	LG	TD	PD	FF	FR	YDS	TK	S	Α	FF	FR	S	Α	W/L	SCORE
01/10	Browns	S	0	0	0	0.0	0.0	0	0	0	0	0	0	0	0	0	0	0	0	0	0	0	0	1	0	L	37-48
2020 TC	TALS	1-1	0	0	0	0.0	0.0	0	0	0	0	0	0	0	0	0	0	0	0	0	0	0	0	1	0	0-1	



 Was selected by the Ravens in the fifth round (170th overall) of the 2020 NFL Draft

— CAREER HIGHLIGHTS —

- Appeared in eight games as a rookie in 2020, notching 2 tackles...Helped Baltimore's defense rank No. 2 in both points allowed (18.9) and third-down efficiency (34.0%)
- Made his NFL debut and recorded his first-career tackle in the season-opening win vs. Cle. (9/13/20)

— PERSONAL —

- Is one of seven siblings
- Wants to be a football coach when his playing career ends, and model his coaching style after his HS coach, John King
- Majored in human sciences

2020: (BALTIMORE RAVENS – 8/0, 0/0)

- Saw action in eight games as a rookie in 2020, notching 2 tackles...Helped Baltimore's defense rank No. 2 in both points allowed (18.9) and third-down efficiency (34.0%)
- Made his NFL debut and recorded his first-career tackle in the season-opening win vs. Cle. (9/13/20)...Baltimore's defense limited Cleveland to 0-for-3 on fourth down and 3of-12 (25%) on third down

— COLLEGE —

- Finished his career with 138 tackles (82 solo), 15.5 TFL, 8.5 sacks (-50 yards), 2 PD, 1 FF and 1 FR
- Played in all 49 games (38 starts) for the Red Raiders over four seasons (2016-19)
- Led the Texas Tech defensive line in tackles with 39 in 2019 and 41 in 2018...Led all Red Raider interior D-linemen with a career-high 44 tackles in 2017
- Participated in the NFLPA Collegiate Bowl at historic Rose Bowl Stadium after his senior season
- Also played in the Reese's Senior Bowl, becoming the first Red Raider defensive lineman since Montae Reagor (1999) to do so
- Was named honorable mention All-Big 12 by coaches (2017-19) and earned team captain honors in 2018 and 2019

- HIGH SCHOOL -

- Attended Longview (TX) HS, where he won a state title and was an All-District and honorable mention All-State selection
- Three-star prospect by Scout.com, ESPN and 247Sports
- Selected to play in the 2015 FCA Heart of a Champion All-Star Game

			BRODEI	RICK	W	ASH	IINGT	ON'S	NFL	REGUI	LAR S	EASC	IN DEI	FEN!	SIVE	STA	TIST	ICS								
							T/	ACKLES	3			ı	NTERC	EPTI	ONS		FU	IMBL	ES			ST			MIS	C
DATE	TEAM	GP	GS	TK	S	Α	TFL	YDS	SK	YDS	QBH	NO	YDS	LG	TD	PD	FF	FR	YDS	TK	S	Α	FF	FR	S	
2020	Ravens	8	0	2	0	2	0	0	0.0	0.0	0	0	0	0	0	0	0	0	0	0	0	0	0	0	0	
NFL TO	TALS	8	0	2	0	2	0	0	0.0	0.0	0	0	0	0	0	0	0	0	0	0	0	0	0	0	0	
																										Ī
			BROL	JERIL	CK	WA	SHIN	GTON'	'S NF	L POS	STSEA	SON	DEFE	NSIV	'E S1	ATI:	STIC:	5								
																										Ļ
							T/	ACKLES	3			l	NTERC	EPTI	<u>ons</u>		FU	IMBL	ES			ST			MIS	C
DATE	TEAM	GP	GS	TK	S	Α	TFL	YDS	SK	YDS	QBH	NO	YDS	LG	TD	PD	FF	FR	YDS	TK	S	A	FF	FR	S	
2020	Dayone	Λ	n	Λ	0	0	Λ	Λ	0.0	0.0	n	0	Λ	n	Λ	Λ	Λ	Λ	Λ	Λ	Λ	Λ	Λ	n	0	

SINGLE-GAME HIGHS: DEFENSIVE

0.0

0.0

Total Tackles 1 at New England Patriots, Nov 15, 2020

...1 more at 1.

NFL TOTALS

96 BRODERICK WASHINGTON

2020 GAME-BY-GAME REGULAR-SEASON STATISTICS (RAVENS)

						T/	ACKLE	ES			II.	ITERC	EPTI	ONS		FU	MBL	ES			ST			MIS	С		
DATE	OPPONENT	P/S	TK	S	Α	SK	YDS	TFL	YDS	QBH	NO	YDS	LG	TD	PD	FF	FR	YDS	TK	S	Α	FF	FR	S	Α	W/L	SCORE
09/13	Browns	Р	1	0	1	0.0	0.0	0	0	0	0	0	0	0	0	0	0	0	0	0	0	0	0	0	0	W	38-6
09/20	at Texans	Р	0	0	0	0.0	0.0	0	0	0	0	0	0	0	0	0	0	0	0	0	0	0	0	0	0	W	33-16
09/28	Chiefs										(N INA	CTIV	E LIS	T											L	20-34
10/04	at Washington	Р	0	0	0	0.0	0.0	0	0	0	0	0	0	0	0	0	0	0	0	0	0	0	0	0	0	W	31-17
10/11	Bengals										(N INA	CTIV	E LIS	ST											W	27-3
10/18	at Eagles	Р	0	0	0	0.0	0.0	0	0	0	0	0	0	0	0	0	0	0	0	0	0	0	0	0	0	W	30-28
11/01	Steelers										(N INA	CTIV	E LIS	T											L	24-28
11/08	at Colts										(N INA	CTIV	E LIS	Τ											W	24-10
11/15	at Patriots	Р	1	0	1	0.0	0.0	0	0	0	0	0	0	0	0	0	0	0	0	0	0	0	0	0	0	L	17-23
11/22	Titans	Р	0	0	0	0.0	0.0	0	0	0	0	0	0	0	0	0	0	0	0	0	0	0	0	0	0	L	24-30+
12/02	at Steelers	Р	0	0	0	0.0	0.0	0	0	0	0	0	0	0	0	0	0	0	0	0	0	0	0	0	0	L	14-19
12/08	Cowboys										(N INA	CTIV	E LIS	ST											W	34-17
12/14	at Browns										(N INA	CTIV	E LIS	SΤ											W	47-42
12/20	Jaguars	Р	0	0	0	0.0	0.0	0	0	0	0	0	0	0	0	0	0	0	0	0	0	0	0	0	0	W	40-14
12/27	Giants										(N INA	CTIV	E LIS	T											W	27-13
01/03	at Bengals										(N INA	CTIV	E LIS	T											W	38-3
2020 TC	TALS	8-0	2	0	2	0.0	0.0	0	0	0	0	0	0	0	0	0	0	0	0	0	0	0	0	0	0	11-5	

^{+ -} Overtime

2020 GAME-BY-GAME POSTSEASON STATISTICS (RAVENS)

						T	ACKLE	ES			I	NTERC	EPT	ONS		Fl	JMBL	.ES			ST			MIS	C		
DATE	OPPONENT	P/S	TK	S	Α	SK	YDS	TFL	YDS	QBH	NO	YDS	LG	TD	PD	FF	FR	YDS	TK	S	Α	FF	FR	S	Α	W/L	SCORE
01/10	at Titans											ON INA	ACTIV	/E LIS	ST											W	20-13
01/16	at Bills											ON INA	ACTIV	/E LIS	ST											L	3-17
2020 TC	TALS		0	0	0	0.0	0.0	0	0	0	0	0	0	0	0	0	0	0	0	0	0	0	0	0	0	1-1	



- Signed one-year deal as an unrestricted free agent (KC) with Baltimore on 3/26/21
- Signed with Kansas City on 3/14/18
- Traded to the Los Angeles Rams from Buffalo on 8/11/17
- Placed on Injured Reserve (foot) on 9/30/16
- Originally selected by the Buffalo Bills in the first round (4th overall) of the 2014 NFL Draft

— CAREER HIGHLIGHTS —

- Has played in 86 career games (82 starts) for Buffalo (2014-16), the Los Angeles Rams (2017) and Kansas City Chiefs (2018-20), posting 321 career receptions for 4,665 yards (14.5 avg.) and 33 TDs...In seven postseason contests (six starts), has recorded 26 receptions for 500 yards (19.2 avg) and 1 TD
- Since 2014, ranks seventh in yards per reception (14.5) among NFL players with 300 or more catches
- While with Kansas City (2018-20), Watkins helped guide the Chiefs to three-consecutive AFC West titles, three-straight AFC Championship games and back-to-back Super Bowl appearances (2019-20) – winning the title in 2019
- Recorded a single-game career high in receiving yards (198) and receiving TDs (3) at Jax. (9/8/19)
- In 2017, led the Rams with 8 receiving TDs and was fourth in receiving yards (593)
- From 2014-17, ranked fourth in yards per reception (15.9) among players with 100 or more catches during that span
- His 125 catches and 2,029 yards from 2014-15 were the most ever by a Bills player in their first two NFL seasons
- In 2014, Watkins set a new Bills' rookie record in both receptions (65) and receiving yards (982), while adding 6 TDs

— PERSONAL —

- Is an avid bowler
- His older half-brother, Jaylen Watkins, played DB for the University of Florida and was drafted by the Eagles in 2014 (97 picks apart from Sammy)
- Watkins has three daughters, Samiah, Saliah and Azaria

2020: (KANSAS CITY CHIEFS – 10/9, 1/0)

- Appeared in 10 games (nine starts), tallying 37 receptions for 421 yards and 2 TDs for the NFL's No. 1 passing attack (303.4 ypg)...Added a 13-yard grab in Super Bowl LV
- Notched a season-long 37-yard grab, finishing with 2 receptions for 52 yards, at Mia. (12/13)...His other catch a 15-yarder late in the first half put the ball at the 6-yard line and led to a Chiefs' TD before halftime

- Recorded 62 yards on a team-leading 7 receptions at Bal. (9/28), as Kansas City converted on 10-of-13 (76.9%) third down attempts en route to the victory
- Posted 7 receptions for a season-high 82 yards and 1 TD in the season-opening win vs. Hou. (9/10)

2019: (KANSAS CITY CHIEFS – 14/13, 3/3)

- Appeared in 14 games (13 starts) for the Super Bowl LIV Champions, totaling 673 yards and 3 TDs on 52 receptions...Added a team-high 288 receiving yards and 1 TD on 14 receptions in three postseason contests
- Logged 5 receptions for 98 yards, including a 38-yard catch on what proved to be the game-winning drive, in the 31-20 win in Super Bowl LIV vs. SF (2/2/20)
- Totaled 7 receptions for 114 yards and 1 TD in the AFC Championship win vs. Ten. (1/19/20)...It marked his firstcareer postseason TD and second-career postseason performance with at least 100 receiving yards
- Recorded 2 receptions for 76 yards in the Divisional Round vs. Hou. (1/12/20)
- Eclipsed 4,000-career receiving yards in the 7-catch, 63-yard performance vs. Min. (11/3)
- Posted a career-high 198 receiving yards and 3 TDs, including a career-long 68-yard TD, on 9 receptions in the seasonopening win at Jax. (9/8)

2018: (KANSAS CITY CHIEFS – 10/9, 2/2)

- Played in 10 games (nine starts), posting 40 receptions for 519 yards and 3 TDs...Added 10 receptions for 176 yards in two postseason contests
- Produced a team-high 114 yards on 4 receptions in the AFC Championship game vs. NE (1/20/19)...It marked his firstcareer 100-yard performance in postseason play
- Tallied 62 yards on 6 receptions in the AFC Divisional matchup vs. Ind. (1/12/19)
- Posted season highs with 8 receptions for 107 yards and 2 TDs vs. Den. (10/28), marking his first multi-TD performance with the Chiefs
- Recorded 55 yards and 1 TD on 5 receptions, while adding 20 yards on the ground vs. SF (9/23)
- Tallied 6 receptions for 100 yards, including a game-long 40yarder on a Chiefs TD drive, in the win at Pit. (9/16)...Added a game-long 31-yard rush

2017: (LOS ANGELES RAMS – 15/14, 1/1)

• Saw action in 15 games (14 starts) in his only season with the Rams...Posted 593 yards and led the Rams with 8 receiving TDs on 39 receptions...Added a 23-yard catch in one postseason contest

14 SAMMY WATKINS

- Recorded 30 yards and 1 TD on 3 receptions in the win at Ten. (12/24)...His 3-yard TD grab put the Rams up 20-13 in the third guarter
- Tallied 3 receptions for 21 yards and 1 TD, marking his thirdstraight game with a receiving TD, vs. Phi. 12/10
- Recorded 3 receptions for 38 yards and 1 TD at Ari. (12/3)
- Notched 82 yards and 1 TD on 4 receptions in the win vs. NO (11/26)
- Hauled in a 67-yard TD reception in the win at NYG (11/5)
- Notched 6 receptions for 106 yards and 2 TDs in the win at SF (9/21)...Both his TD receptions came in the second half, stalling San Francisco's hopes of a comeback...It marked his first 100-yard performance and first multi-TD performance as a Ram

2016: (BUFFALO BILLS – 8/8)

- Started all eight games in which he appeared, totaling 28 receptions for 430 yards and 2 TDs...Spent Weeks 3-11 on Injured Reserve (foot)
- Recorded a season-high 7 receptions for 154 yards and 1 TD vs. Mia. (12/24)...Made a 38-yard TD grab to give Buffalo its first points of the game
- Tallied 4 receptions for 54 yards and 1 TD vs. Pit. (12/11)
- Caught all 3 of his targets for a team-high 80 yards vs. Jax. (11/27)

2015: (BUFFALO BILLS – 13/13)

- Started all 13 games in which he appeared, producing a career-high 1,047 yards and 9 TDs on 60 receptions (17.5 avg.)...Among 1,000-yard receivers, his 17.5 yards per reception ranked No. 2 in the NFL, trailing only WR Allen Robinson
- Saw a career-high 15 targets, making 11 catches for 136 yards, in the season finale vs. NYJ (1/3/16)...It marked his fifth 100-yard outing of the season
- Totaled 111 yards and 2 TDs on 5 receptions at Was. (12/20)...It was his fourth-straight game with a TD, equaling the longest streak of his career
- Tallied 5 receptions for 81 yards and 1 TD at Phi. (12/13)...His 47-yard TD grab tied the game at 7-7 in the first quarter
- Posted a team-high 109 yards and a TD on 3 receptions vs. Hou. (12/6)
- Recorded 158 yards and 2 TDs on 6 receptions at KC (11/29)...It marked his first-career outing with 150-plus receiving yards and multiple TDs
- Caught all 8 of his targets for a season-high 168 yards, including a season-long 63-yard grab, vs. Mia. (11/8)...
 Converted a first down on 7 of his receptions

2014: (BUFFALO BILLS – 16/16)

- Started in all 16 regular season games, setting a new Bills rookie record in both receptions (65) and receiving yards (982), while adding 6 TD grabs
- Registered 75 yards, including a 42-yard TD grab, on 3 receptions at Oak. (12/21)...It marked the sixth receiving TD of his rookie campaign
- Tallied 7 receptions for 127 yards at Den. (12/7), marking the fourth 100-yard outing of his rookie campaign
- Notched a season-high 157 yards and 1 TD on 3 receptions at NYJ (10/26)...Made an 84-yard catch and a 61-yard TD grab in the victory
- Posted a season-high 9 receptions for 122 yards and 2 TDs, marking his first-career multi-TD performance, vs. Min. (10/19)...Caught the game-winning 2-yard TD reception with one second remaining
- Recorded his first-career 100-yard performance, posting 117 yards and 1 TD on 8 receptions vs. Mia. (9/14)

— COLLEGE —

- Played three seasons at Clemson (2011-13), appearing in 36 games (29 starts)...Totaled 240 receptions for 3,391 yards and 27 TDs, adding 339 yards on 52 carries and 1 TD...Also had 6 PRs for 23 yards, and 60 KORs for 1,376 yards and 1 TD
- Finished his collegiate career ranking first in school history in receptions (240), first in receptions per game (6.7), first in receiving yards (3,391), first in receiving yards per game (94.2), first in 100-yard receiving games (15), tied for first in receiving TDs (27), second in all-purpose yards (5,129), and fifth in KOR yards (1,376)...He ranked second in ACC history for career receptions and third in conference history for receiving yards
- Majored in communications studies at Clemson

- HIGH SCHOOL -

- Prepped at South Fort Myers (FL) HS, where he was the alltime leading receiver in the history of Lee County with 133 catches for 2,997 yards and 36 TDs during his prep career
- Led his team to the state semifinals with 54 catches for 1,268 yards and 12 TDs as a senior
- Was named Player of the Year by *Naples Daily News* as a senior and first-team All-State as a junior and senior
- Regarded as a five-star recruit by Rivals.com and was rated the third-best wide receiver prospect in the nation
- Also lettered in track & field, where he won the state title in the 200m and finished second in the 100m as a senior

14 SAMMY WATKINS



— WATKINS' COMMUNITY IMPACT —

- Hosts an annual Strikes For Kids event, allowing students to enjoy rounds of arcade games, autographs, bowling, photos and pizza
- Joined Braden Hofen a 13-year-old who beat cancer three times before his 10th birthday and is championing hope for other children facing similar circumstances on the cover of the annual Braden's Hope Calendar...The calendar's proceeds benefit cancer research and paired several Chiefs players with a child who is currently battling or has beaten the disease (2018)
- Played in LeSean McCoy's celebrity charity softball game, which benefited the ALS Association of Upstate New York (2015)
- Alongside Bills teammates, distributed more than 600 Thanksgiving meals to families of Western New York (2015)
- Returned to his hometown as the guest of honor for the James Brunson Youth Development Foundation's Lifetime Achievement
 and Recognition Awards...The foundation supports education and youth sports among at-risk and low-income youth in Lee
 County, FL (2015)
- Teamed up with former training partner Marcus Lattimore and Select Health of South Carolina to educate youth on the importance of being active and seeing a doctor regularly (2015)



		5	SAMMY V	VATKINS'	NFL REGUL	AR SEASON	RUSHING	/RECEIVI	NG STATIS	TICS			
					REC	EIVING				RU	SHING		
DATE	TEAM	GP	GS	NO.	YDS.	AVG.	LG	TD	NO.	YDS.	AVG.	LG	TD
2014	Bills	16	16	65	982	15.1	84	6	2	8	4.0	5	0
2015	Bills	13	13	60	1,047	17.5	63	9	1	1	1.0	1	0
2016	Bills	8	8	28	430	15.4	62	2	0	0	0.0	0	0
2017	Rams	15	14	39	593	15.2	67t	8	0	0	0.0	0	0
2018	Chiefs	10	9	40	519	13.0	50	3	5	52	10.4	31	0
2019	Chiefs	14	13	53	681	12.8	68t	3	2	12	6.0	11	0
2020	Chiefs	10	9	37	421	11.4	37	2	1	3	3.0	3	0
NFL TO	TALS	86	82	322	4,673	14.5	84	33	11	76	6.9	31	0

			SAMM	/ WATKIN	S' NFL POS	TSEASON R	RUSHING/R	ECEIVING	STATISTI	CS			
					REC	EIVING				RU	SHING		
DATE	TEAM	GP	GS	NO.	YDS.	AVG.	LG	TD	NO.	YDS.	AVG.	LG	TD
2017	Rams	1	1	1	23	23.0	23	0	0	0	0.0	0	0
2018	Chiefs	2	2	10	176	17.6	54	0	1	-2	-2.0	-2	0
2019	Chiefs	3	3	14	288	20.6	60t	1	1	14	14.0	14	0
2020	Chiefs	1	0	1	13	13.0	13	0	0	0	0.0	0	0
NFL TO	TALS	7	6	26	500	19.2	60T	1	2	12	6.0	14	0

14 SAMMY WATKINS

SINGLE-GAME HIGHS: RUSHING/RECEIVING

2 at Tennessee Titans, Nov 10, 2019 **Rush Attempts**

...1 more at 2.

31 at Pittsburgh Steelers, Sep 16, 2018 **Rushing Yards** 31 at Pittsburgh Steelers, Sep 16, 2018 **Longest Runs** Receptions 11 vs. New York Jets, Jan 03, 2016 198 at Jacksonville Jaguars, Sep 08, 2019 **Receiving Yards Longest Receptions**

84 at New York Jets, Oct 26, 2014

Receiving TDs All-Purpose Yards Miscellaneous Tackles

Most TDs

Receiving Average

3 at Jacksonville Jaguars, Sep 08, 2019 198 at Jacksonville Jaguars, Sep 08, 2019 1 at Miami Dolphins, Dec 13, 2020 ...6 more at 1.

3 at Jacksonville Jaguars, Sep 08, 2019 52.3 at New York Jets, Oct 26, 2014

2020 GAME-BY-GAME REGULAR-SEASON STATISTICS (CHIEFS)

				REC	EIVING				RUS	SHING				
DATE	OPPONENT	P/S	NO.	YDS.	AVG.	LG	TD	NO.	YDS.	AVG.	LG	TD	W/L	SCORE
09/10	Texans	S	7	82	11.7	19	1	1	3	3.0	3	0	W	34-20
09/20	at Chargers	S	1	11	11.0	11	0	0	0	0.0	0	0	W	23-20+
09/28	at Ravens	S	7	62	8.9	15	0	0	0	0.0	0	0	W	34-20
10/05	Patriots	S	4	43	10.8	21	0	0	0	0.0	0	0	W	26-10
10/11	Raiders	Р	2	24	12.0	16	1	0	0	0.0	0	0	L	32-40
10/19	at Bills					10	INACTIVE	ELIST					W	26-17
10/25	at Broncos					10	I INACTIVE	ELIST					W	43-16
11/01	Jets					10	I INACTIVE	ELIST					W	35-9
11/08	Panthers					10	I INACTIVE	ELIST					W	33-31
11/22	at Raiders					10	I INACTIVE	ELIST					W	35-31
11/29	at Buccaneers	S	4	38	9.5	14	0	0	0	0.0	0	0	W	27-24
12/06	Broncos	S	4	35	8.8	17	0	0	0	0.0	0	0	W	22-16
12/13	at Dolphins	S	2	52	26.0	37	0	0	0	0.0	0	0	W	33-27
12/20	at Saints	S	4	60	15.0	23	0	0	0	0.0	0	0	W	32-29
12/27	Falcons	S	2	14	7.0	9	0	0	0	0.0	0	0	W	17-14
01/03	Chargers					10	I INACTIVE	ELIST					L	21-38
2020 TO	TALS	10-9	37	421	11.4	37	2	1	3	3.0	3	0	14-2	

^{+ -} Overtime

2020 GAME-BY-GAME POSTSEASON STATISTICS (CHIEFS)

				REC	EIVING				RU:	SHING				
DATE	OPPONENT	P/S	NO.	YDS.	AVG.	LG	TD	NO.	YDS.	AVG.	LG	TD	W/L	SCORE
01/17	Browns						INACTIV	Έ					W	22-17
01/24	Bills						INACTIV	Έ					W	38-24
02/07	at Buccaneers	Р	1	13	13.0	13	0	0	0	0.0	0	0	L	9-31
2020 TO	OTALS	1-0	1	13	13.0	13	0	0	0	0.0	0	0	2-1	



- Signed to Baltimore's 53-man roster from the practice squad on 11/7/20
- Activated from the practice squad (standard elevation) on 10/18/20 (at Phi.) and 11/1/20 (vs. Pit.)
- Placed on Practice Squad Injured Reserve on 9/15/20
- Signed to the Ravens' practice squad on 9/6/20
- Waived by Baltimore on 9/5/20
- Signed with the Ravens as a undrafted rookie free agent on 5/6/20

— CAREER HIGHLIGHTS —

- Played in eight games as a rookie in 2020, primarily on special teams, producing 4 special teams tackles for a unit that allowed only 5.7 yards per punt return (fourth in the NFL) and 21.1 yards per kickoff return (10th)
- Made his NFL debut and produced 1 ST tackle in the 30-28 win at Phi. (10/18/20)

— PERSONAL —

- After Welch arrived for fall camp as a freshman at lowa, he was discussed as a potential tight end option
- Was one of only 52 students in his high school graduating class

2020: (BALTIMORE RAVENS – 10/0, 2/0)

- Played in eight games as a rookie in 2020, primarily on special teams, producing 4 special teams tackles for a unit that allowed only 5.7 yards per punt return (fourth in the NFL) and 21.1 yards per kickoff return (10th)
- Made his postseason debut, seeing action on special teams in the 20-13 Wild Card Playoff win at Ten. (1/10/21)
- Made his NFL debut and produced 1 ST tackle in the 30-28 win at Phi. (10/18)

— COLLEGE —

- Appeared in 46 games (16 starts) at lowa, recording 145 tackles (74 solo), 4.5 sacks, 10.5 TFL, 2 INTs, 6 PD, 2 FFs and 2 FRs...Two-time (2018-19) Academic All-Big Ten honoree, and as a senior, was named honorable mention All-Big Ten by coaches and media
- In 2019, served as a defensive team captain and started at MLB in all 10 appearances...Led the team with 87 tackles (44 solo), adding 9 TFL, 3 sacks, 3 PD, 1 FF and 1 FR...Had a career-high 12 tackles (10 solo), adding 1 sack, 1.5 TFL and 1 FF against Illinois...Recorded 11 tackles (6 solo), 1 sack, 1.5 TFL and 1 PD against No. 7 Minnesota
- Played in 12 games (six starts) in 2018, posting 49 tackles (26 solo), 1.5 sacks, 1.5 TFL, 1 INT, 2 PD, 1 FF and 1 FR...Helped the lowa defense to a home win against Illinois, holding them to 216 yards while recording 5 tackles (2 solo), 1 INT and a half-sack...Had a team-high 8 tackles (4 solo) and 1 FR for a defense that held Northern lowa to just 6 rushing yards
- Appeared in 11 games in 2017, recording 6 tackles (2 solo), 1 INT and 1 PD...Part of a defense that held Boston College to just 21 rushing yards and 102 total yards in the 27-20 victory in the Pinstripe Bowl...Posted a season-high 3 tackles (2 solo) and hauled in his first-career INT (returned 33 yards) at Nebraska
- Saw action in all 13 games as a true freshman, posting 3 tackles (2 solo)...Tallied 2 solo tackles for a defense that held the opposition to 90 rushing yards in a victory over No. 15 Nebraska
- Graduated with a degree in enterprise leadership

- HIGH SCHOOL -

- Prepped at Iola-Scandinavia (Iola, WI) HS, where he played both LB and RB, helping his team reach the state playoffs in three straight years...Rushed 85 times for 1,000 yards and 10 TDs and recorded 75 tackles on defense as a senior, earning All-State and All-Region honors
- Named first-team All-Conference as both a LB and RB in his junior and senior years
- Also played on the basketball team, serving as a team captain and earning team MVP honors

			KRI	ISTI.	N I	WE	LCH'S	NFL	REGL	JLAR .	SEASI	ON DI	EFEN	SIVE	STA	TIST	ICS									
							T/	ACKLES	;			I	NTERC	EPTI	ONS		FU	MBLI	ES			ST			MIS	С
DATE	TEAM	GP	GS	TK	S	Α	TFL	YDS	SK	YDS	QBH	NO	YDS	LG	TD	PD	FF	FR	YDS	TK	S	Α	FF	FR	S	Α
2020	Ravens	10	0	0	0	0	0	0	0.0	0.0	0	0	0	0	0	0	0	0	0	5	3	2	0	0	0	0
NFL TO	TALS	10	0	0	0	0	0	0	0.0	0.0	0	0	0	0	0	0	0	0	0	5	3	2	0	0	0	0

57 KRISTIAN WELCH

				KRIS	TIA	N V	VELCI	H'S NI	FL PO	ISTSE	ASON	DEF	ENSIL	/E \$1	TATIS	STIC	S									
							T/	ACKLES	3			I	NTERC	EPTI	ONS		FU	MBLI	ES			ST			MIS	С
DATE	TEAM	GF	GS	TK	S	Α	TFL	YDS	SK	YDS	QBH	NO	YDS	LG	TD	PD	FF	FR	YDS	TK	S	Α	FF	FR	S	Α
2020	Ravens	2	2 0	0	0	0	0	0	0.0	0.0	0	0	0	0	0	0	0	0	0	1	0	1	0	0	0	0
NFL TO	TALS	2	2 0	0	0	0	0	0	0.0	0.0	0	0	0	0	0	0	0	0	0	1	0	1	0	0	0	0

SINGLE-GAME HIGHS: DEFENSIVE

Special Teams Tackles

1 at Cincinnati Bengals, Jan 03, 2021 ...4 more at 1.

2020 GAME-BY-GAME REGULAR-SEASON STATISTICS (RAVENS)

						T	ACKLE	S			IN.	TERCE	EPTI	ONS		FU	MBL	ES			ST			MIS	C		
DATE	OPPONENT	P/S	TK	S	A	SK	YDS	TFL	YDS	QBH	NO	YDS	LG	TD	PD	FF	FR	YDS	TK	S	Α	FF	FR	S	Α	W/L	SCORE
09/13	Browns										Р	RACTI	CE S	QUAI)											W	38-6
09/20	at Texans									PRAC	TICE S	SQUAD)/IN	JUREI) RE	SER\	/E									W	33-16
09/28	Chiefs									PRAC	TICE S	SQUAD)/IN	JUREI) RE	SER\	/E									L	20-34
10/04	at Washington									PRAC	TICE S	SQUAD)/IN	JUREI) RE	SER\	/E									W	31-17
10/11	Bengals										P	RACTI	CE S	QUAI)											W	27-3
10/18	at Eagles	Р	0	0	0	0.0	0.0	0	0	0	0	0	0	0	0	0	0	0	1	1	0	0	0	0	0	W	30-28
11/01	Steelers	Р	0	0	0	0.0	0.0	0	0	0	0	0	0	0	0	0	0	0	0	0	0	0	0	0	0	L	24-28
11/08	at Colts	Р	0	0	0	0.0	0.0	0	0	0	0	0	0	0	0	0	0	0	1	1	0	0	0	0	0	W	24-10
11/15	at Patriots	Р	0	0	0	0.0	0.0	0	0	0	0	0	0	0	0	0	0	0	0	0	0	0	0	0	0	L	17-23
11/22	Titans	Р	0	0	0	0.0	0.0	0	0	0	0	0	0	0	0	0	0	0	0	0	0	0	0	0	0	L	24-30+
12/02	at Steelers	Р	0	0	0	0.0	0.0	0	0	0	0	0	0	0	0	0	0	0	0	0	0	0	0	0	0	L	14-19
12/08	Cowboys	Р	0	0	0	0.0	0.0	0	0	0	0	0	0	0	0	0	0	0	1	0	1	0	0	0	0	W	34-17
12/14	at Browns	Р	0	0	0	0.0	0.0	0	0	0	0	0	0	0	0	0	0	0	0	0	0	0	0	0	0	W	47-42
12/20	Jaguars										01	N INA	CTIV	E LIS	Τ											W	40-14
12/27	Giants	Р	0	0	0	0.0	0.0	0	0	0	0	0	0	0	0	0	0	0	1	0	1	0	0	0	0	W	27-13
01/03	at Bengals	Р	0	0	0	0.0	0.0	0	0	0	0	0	0	0	0	0	0	0	1	1	0	0	0	0	0	W	38-3
2020 TO	TALS	10-0	0	0	0	0.0	0.0	0	0	0	0	0	0	0	0	0	0	0	5	3	2	0	0	0	0	11-5	
+ - Overtin	ne																										

2020 GAME-BY-GAME POSTSEASON STATISTICS (RAVENS)

						Т	ACKLE	ES			I	NTERC	EPT	IONS		FU	JMBL	.ES			ST			MIS	C		
DATE	OPPONENT	P/S	TK	S	Α	SK	YDS	TFL	YDS	QBH	NO	YDS	LG	TD	PD	FF	FR	YDS	TK	S	Α	FF	FR	S	Α	W/L	SCORE
01/10	at Titans	Р	0	0	0	0.0	0.0	0	0	0	0	0	0	0	0	0	0	0	0	0	0	0	0	0	0	W	20-13
01/16	at Bills	Р	0	0	0	0.0	0.0	0	0	0	0	0	0	0	0	0	0	0	1	0	1	0	0	0	0	L	3-17
2020 TO	TALS	2-0	0	0	0	0.0	0.0	0	0	0	0	0	0	0	0	0	0	0	1	0	1	0	0	0	0	1-1	



- Signed a Reserve/Future contract with the Ravens on 1/18/21
- Placed on Dallas' Practice Squad Injured Reserve (knee) on 12/26/20
- Activated from the practice squad on 12/13/20 at Cin. and 12/20/20 at SF
- Signed to the Cowboys' practice squad on 9/6/20
- Waived by Dallas on 9/5/20
- Placed on Injured Reserve (hamstring) on 8/31/19
- Originally signed with the Cowboys as a rookie free agent on 5/10/19

— CAREER HIGHLIGHTS —

• Has appeared in two games, totaling 1 solo tackle

— PERSONAL —

- Enjoys photography as a hobby
- Other than playing in the NFL, his dream job is to work for Google
- While at Kentucky, he snapped former Cowboys' teammate QB Dak Prescott's collegiate streak of 289 passes without an interception
- Majored in media arts and studies at Kentucky

2020: (DALLAS COWBOYS – 2/0, INJURED RESERVE)

 Saw action in two games for the Cowboys, making 1 solo tackle, before being placed on Practice Squad Injured Reserve (knee)

2019: (DALLAS COWBOYS - 0/0, INJURED RESERVE)

• Spent the entire season on Injured Reserve (hamstring)

— COLLEGE —

- Never missed a game in his four-year career at Kentucky, totaling 51 games (34 starts)...Registered 134 tackles, 2 sacks. 15 PD. 3 INTs and 1 FR
- As a senior in 2018, played in all 13 games, recording 21 tackles, 1 sack and 2 PD
- Saw action in all 13 games (eight starts) as a junior, totaling 34 tackles and 2 PD
- As a sophomore in 2016, played in every game and tallied 1 INT and 2 PD
- Named to the SEC All-Freshman team by coaches in 2015, starting all 12 games and leading the defense with 8 PD and 2 INTs, while adding 36 tackles and 1 sack

- HIGH SCHOOL -

- Prepped at Oakleaf (Orange Park, FL) HS, where he was a three-year starter in the defensive backfield
- Helped his team to a district championship as a senior, recording 34 tackles, 1 INT, 12 PD and 2 blocked FGAs as a cornerback and safety
- Was a two-year member of the track team

			CI	HRIS	W	EST	'RY'S	NFL F	REGU	LAR S	EASO	N DE	FENS	VE S	STAT	ISTI	CS									
							T/	ACKLES	3			I	NTERC	EPTI	ONS		FU	JMBL	ES			ST			MIS	С
DATE	TEAM	GP	GS	TK	S	Α	TFL	YDS	SK	YDS	QBH	NO	YDS	LG	TD	PD	FF	FR	YDS	TK	S	Α	FF	FR	S	Α
2019	Cowboys	0	0	0	0	0	0	0	0.0	0.0	0	0	0	0	0	0	0	0	0	0	0	0	0	0	0	0
2020	Cowboys	2	0	1	1	0	0	0	0.0	0.0	0	0	0	0	0	0	0	0	0	0	0	0	0	0	0	0
NFL TO	TALS	2	0	1	1	0	0	0	0.0	0.0	0	0	0	0	0	0	0	0	0	0	0	0	0	0	0	0

SINGLE-GAME HIGHS: DEFENSIVE

Total Tackles 1 at Cincinnati Bengals, Dec 13, 2020

- Re-signed (five-year deal) as an unrestricted free agent with the Ravens on 3/13/17
- Selected by the Ravens in the third round (94th overall) of the 2013 NFL Draft

– HONORS —

Pro Bowl (2018)

— CAREER HIGHLIGHTS —

- Since 2014, when Williams became a full-time starter, Baltimore's rush defense ranks No. 1 in the NFL (96.8 vpg)
- In 2020, started all 13 games in which he played, registering 33 tackles (19 solo), 2 TFL, 1 QBH and 2 PD...Helped Baltimore's defense rank No. 2 in both points allowed (18.9) and third-down efficiency (34.0%)
- In 2019, tallied 34 tackles, 1 sack and 1 FR, helping Baltimore's "D" rank No. 3 in points (17.6) and No. 4 in yards (300.6) allowed per game... Was once again a standout for the Ravens' No. 5 rushing defense (93.4 vpg)
- In 2018, earned his first-career Pro Bowl nod, recording 34 tackles, 1 PD and 1 sack for the league's No. 1 overall (292.9) ypg) and No. 2 scoring (17.9 ppg) defense
- Scored his first-career TD on a fumble recovery in a 27-10 win at Cle. (12/17/17)
- In 2016, anchored the league's No. 5 rush defense (89.4 ypg), recording 51 tackles (34 solo), 1 sack and 1 PD...Williams' 51 total tackles ranked third most among NFL nose tackles
- Produced a career-high 8 tackles (5 solo), including 2 TFL and 1 sack at NYJ (10/23/16)...Also blocked a FG
- In 2015, Williams set career highs in tackles (53), solo stops (35), sacks (2) and PD (2), adding 1 FF
- In 2015, Williams, Jurrell Casey, Kawann Short & Ndamukong Suh were the NFL's only DTs with at least 30 solo tackles, 2 sacks & 2 PD on the season
- Recorded his first-career sack (-5 yards) at Pit. (10/20/13)
- Posted a FR, which later led to a Ravens' TD, in his NFL debut at Buf. (9/29/13)

— PERSONAL —

- Brandon and wife, Alyssa, have two sons, Ryder (9) and Nash (5), and a girl, Rami (2)
- Is a talented singer who enjoys listening to and singing all types of music
- Appeared on the 2018 CBS TV show "Most Valuable Performer" and sang the Bruno Mars song "What I Like"...Teammate K Justin Tucker was also on the show, with Tucker winning the competition

- Considered one of the team's best dancers, particularly known for his "Carlton Dance"
- While in college, worked a part-time job cleaning/hauling porta-potties...Did that for three summers and didn't quit until just eight months before becoming a Raven

2020: (BALTIMORE RAVENS – 13/13, 2/2)

- Started all 13 games in which he played, registering 33 tackles (19 solo), 2 TFL, 1 QBH and 2 PD...Helped Baltimore's defense rank No. 2 in both points allowed (18.9) and thirddown efficiency (34.0%)
- Recorded 2 tackles (1 solo) in the 20-13 Wild Card Playoff win at Ten. (1/10/21)...Baltimore limited Tennessee to 4of-12 (33%) on third down and held Derrick Henry to 40 rushing yards on 18 carries (2.2 ypc)
- Totaled 5 tackles (4 solo) and 1 TFL in a standout performance for Baltimore's run defense in the 40-14 win vs. Jax. (12/20)...Helped limit Jacksonville's rushing attack to 62 yards on 22 carries (2.8 avg)
- Helped limit Washington's rushing attack to only 69 yards on the ground in the 31-17 win at Was. (10/4)
- Recorded a season-high 7 solo tackles and 1 TFL vs. KC (9/28)

2019: (BALTIMORE RAVENS – 14/14, 1/1)

- Recorded 34 tackles, 1 sack and 1 FR in 2019, helping Baltimore's defense rank No. 3 in points (17.6) and No. 4 in yards (300.6) allowed per game... Was again a standout defender for the Ravens' No. 5 rushing defense (93.4 ypg)
- Tallied 6 solo tackles, including 1 TFL, in the Divisional Playoff vs. Ten. (1/11/20)
- Totaled a team-leading 7 tackles and helped the Ravens clinch their second-consecutive playoff berth in the 24-17 victory at Buf. (12/8)
- Recovered a Jimmy Garoppolo fumble forced by S Chuck Clark and tallied 2 tackles in the 20-17 win vs. SF (12/1)
- Recorded 1 sack (-6 yards) as one of the Ravens' season-high 7 sacks, and helped limit the Texans to 232 total yards in the 41-7 victory vs. Hou. (11/17)
- Had a season-high 7 tackles in the 49-13 win at Cin. (11/10)
- Registered a season-high 4 tackles and 2 QBHs in the 30-16 win at Sea. (10/20)
- Part of a defense that limited the Bengals to 250 yards in the 23-17 victory vs. Cin. (10/13)
- Part of a defense that allowed just 269 total yards in the 26-23 OT victory at Pit. (10/6)
- Registered 1 tackle, including 1 TFL, at KC (9/22)

98 Brandon Williams

- Posted 1 tackle and 1 QBH for a defense that limited the Cardinals to 20 rushing yards and 2-of-11 (18%) on third down in the 23-17 victory vs. Ari. (9/15)
- Had 2 tackles for a defense that allowed just 200 yards of offense in the 59-10, season-opening win at Mia. (9/8)

2018: (BALTIMORE RAVENS – 16/16, 1/1)

- Earned his first-career Pro Bowl nod, recording 34 tackles, 1 PD and 1 sack for the league's No. 1 overall (292.9 ypg) and No. 2 scoring (17.9 ppg) defense...The Ravens allowed the NFL's fourth-fewest rushing yards per game (82.9)
- Registered 2 tackles (1 solo) for a defense that limited the Chargers to just 243 total yards in the Wild Card game vs. LAC (1/6/19)
- Recorded 1 tackle for a defense that limited the Chargers to a season-low 198 total yards, including just 51 rushing, in the 22-10 win at LAC (12/22)
- Posted 4 total tackles, including a stifling TFL (-3 yards) on third-and-1, for a defense that held the Buccaneers to a season-low 241 total yards in the 20-12 win vs. TB (12/16)
- Started for a defense that held the Falcons to just 131 total yards, including 34 rushing, in the 26-16 win at Atl. (12/2)...The 131 yards marked the fewest by a Falcons team since 1999 (105 yards at SF)
- Started at NT as part of a defensive line that helped hold the Bengals to 255 total yards including 48 rushing in the 24-21 win vs. Cin. (11/18)
- Started for a defense that posted franchise records in sacks (11) and passing yards allowed (51) — also permitting the second-fewest total yards (106) in team history — in the 21-0 shutout win at Ten. (10/14)
- Posted 6 tackles and his first sack since 2016 for a defense that registered 10 TFL, 8 PD and 5 sacks at Cle. (10/7)
- Started at DT for a defense that limited Buffalo to just 153 total yards, including 33 yards and 0 first downs in the first half in the season-opening 47-3 win vs. Buf. (9/9)

2017: (BALTIMORE RAVENS – 12/12)

- Posted 30 tackles, 2 PD and 1 FR (which he returned for a TD) for a unit that led the league in both takeaways (34) and INTs (22) and finished ranked 12th overall (325.1 ypg)
- Scored his first-career TD on a 1-yard return following a stripsack by OLB Za'Darius Smith...The defense produced 4 takeaways in a 27-10 victory at Cle. (12/17)
- Totaled 4 tackles for a defense that produced 3 turnovers and allowed just 66 rushing yards in the win vs. Hou. (11/27)
- Produced 4 tackles (including a game-high 3 for loss), helping anchor a defense that posted a shutout and allowed a season-low 196 yards in a 40-0 win vs. Mia. (10/26)
- In his first game returning from a foot injury, produced 5 tackles (all solo) and 1 PD at Min. (10/22)
- Inactive (foot) in games 3-6

Registered 3 stops for a unit that forced 5 turnovers (4 INTs and 1 FR) for the second consecutive game in a 24-10 win vs.
 Cle. (9/17)...Left the game in the third quarter with a foot injury and did not return

2016: (BALTIMORE RAVENS – 16/16)

- Recorded 51 tackles (34 solo), 1 sack and 1 PD for a defense that allowed the NFL's fifth-fewest rushing yards (89.4 ypg) and was the league's seventh-ranked unit (322.1 ypg)...
- Williams' 51 total tackles ranked third most among NFL nose tackles in 2016
- Posted a career-high-tying 6 solo tackles in the 27-26 victory vs. Phi. (12/18)
- Registered 4 tackles (3 solo), including 1 TFL at NE (12/12)
- Played in his 50th-career game and recorded 4 tackles in the 19-14 victory vs. Cin. (11/27)
- Matched his career high of 8 tackles at Dal. (11/20)
- Posted 2 tackles and 1 PD, which led to a DT Timmy Jernigan INT, in the 21-14 win vs. Pit. (11/6)...Part of a defensive unit that allowed just 277 total yards, including 36 rushing
- Tied a career high with 8 tackles, posting 5 solo stops and 1 sack at NYJ (10/23)...Also blocked a FG with 3:09 remaining to keep the Ravens within one scoring possession
- Posted 3 solo tackles as part of a defense that held the Giants to 38 rushing yards at NYG (10/16)
- Recorded 4 tackles (3 solo) for a unit that limited the Jaguars to 216 yards of total offense in the 19-17 win at Jax. (9/25)

2015: (BALTIMORE RAVENS – 16/16)

- Established career highs in tackles (53), solo stops (35), sacks
 (2) and PD (2), adding 1 FF, for the NFL's eighth-ranked defense (337.4 ypg)
- Ravens finished No. 2 overall (291.1 ypg) and No. 1 vs. the pass (183.3 ypg) over the season's final eight games
- Williams, Jurrell Casey, Kawann Short & Ndamukong Suh were the NFL's only DTs with at least 30 solo tackles, 2 sacks & 2 PD on the season
- Recorded 2 stops for a unit that snapped the Steelers' streak of six-straight 30-point performances in the 20-17 victory vs. Pit. (12/27)
- Notched 2 tackles for a defense that allowed a season-low 8 first downs at Mia. (12/6)
- Forced a fourth-quarter fumble and led D-linemen with 7 tackles (3 solo) for a unit that allowed a season-low 213 total net yards in the 16-13 win vs. STL (11/22)
- Logged 3 solo stops and 1 sack (-10 yards) for a defense that held the Jaguars to 258 total yards vs. Jax. (11/15)
- Registered 1 sack and 3 tackles (all solo) vs. Cle. (10/11)
- Recorded a career-high 8 tackles vs. Cin. (9/27)
- Tallied 7 tackles (6 solo) for a defense that did not allow a TD and held the Broncos to 69 rushing yards at Den. (9/13)

98 Brandon Williams

2014: (BALTIMORE RAVENS – 16/14, 2/2)

- Posted 47 tackles (25 solo), a half-sack, a career-high 2 FFs and 1 FR for a defense that allowed the NFL's sixth-fewest points per game (18.9) in 2014
- Started both postseason games, totaling 7 tackles (5 solo) and 1 sack for a defense that produced 7 sacks and allowed just 82 rushing yards
- Posted 5 tackles and a half-sack for a defense that held the Buccaneers to 87 rushing yards at TB (10/12)
- Started his first-career game and posted 2 tackles for a defense that held the Bengals to 29% (4-of-14) vs. Cin. (9/7)

2013: (BALTIMORE RAVENS – 7/0)

- Produced 6 tackles, 1 sack and 1 FR in his rookie year
- Recorded his first-career sack (-5 yards) at Pit. (10/20)
- Recorded his first-career tackle (a TFL) for a defense that allowed 22 rushing yards (fourth fewest by an opponent in franchise history) at Mia. (10/6)
- Recorded his first-career FR in his NFL debut at Buf. (9/29)...Missed the first three contests due to injury (toe)...Started his first-career game and posted 2 tackles for a defense that held the Bengals to 29% (4-of-14) vs. Cin. (9/7)

— COLLEGE —

- Played in 42 games (30 starts) at Missouri Southern State, recording 191 tackles (87 solo), school records with 52.5 TFL (-238 yards) and 27 sacks (-166 yards), 14 PD and 6 FFs
- Earned MIAA Defensive Player of the Year and All-America honors after posting a career-high 68 tackles (31 solo), adding team highs with 5 FFs, 16.5 TFL and 8.5 sacks
- Received All-American, All-MIAA and All-Region first-team accolades as a junior in 2011 and was a consensus All-American selection as a sophomore in 2010...Sat out the 2009 season with a medical redshirt
- Majored in industrial engineering

- HIGH SCHOOL -

- Attended Harmony Prep (Cincinnati, OH) in 2007 after first prepping at Rockwood Summit (Fenton, MO) HS, where he earned All-State and All-Suburban South Conference firstteam honors as a team captain in 2006
- Also tabbed the league's Defensive Player of the Year after posting 99 tackles (54 solo), 7 sacks, 2 FRs and 1 INT at DT
- Also received first-team All-League honors in basketball and threw the discus on the track and field team



98 Brandon Williams



— WILLIAMS' COMMUNITY IMPACT —

- Is an official spokesman and ambassador for the Maryland Food Bank, using his personal story of food insecurity to help bring awareness to the food bank and its long- and short-term programs
- Annually assists the Ravens in their food collection efforts through community events and monetary/food donations
- Participated in Ravens' Inaugural Caw to Action a celebration of the NFL's Huddle for 100 efforts through assembling care
 packages for deployed soldiers (2019)
- Joined Nick and Kristina Boyle's Flag Football game with teammates and students from St. Vincent's Villa (2019)
- Battled overseas military members in video game competitions in the Ravens' first Pros vs. GI Joes tournament (2018)
- Participated in the announcement of the HVAC donation from the Players' Social Justice Fund at Lakewood Elementary School (2018)
- Attended the Maryland Food Bank's "Summer Club" Kickoff (2018)
- Attended the announcement of the Ravens five-year partnership with Up2Us Sports, which will help continue the team's social
 responsibility efforts to improve the Baltimore community through youth sports (2018)
- Participated in a police ride along with law enforcement officials in West Baltimore to meet with local youth and discuss topics surrounding social justice (2017)
- Partnered with the Ravens and Southwest Airlines to trade places with airline employees in order to greet fans departing on flights from Baltimore/Washington International Thurgood Marshall airport (2017)
- Participated in the Players Philanthropy Fund's Beltway Boards & Brews Cornhole Tournament at the Baltimore Museum of Industry (2017)
- Joined the Ravens at Abbottston Elementary School for the unveiling of the first-ever Ravens Bookmobile and delivered books to students in support of the team's efforts to help improve literacy and education in Baltimore in partnership with The Maryland Book Bank and Baltimore Reading Partners (2016)
- Adopted the Westport Boys & Girls Club in 2016 and continues to support youth in this organization by hosting numerous events, including Thanksgiving dinners, holiday parties and school supply distributions
- Joined Baltimore County Animal Services in the launch of their public service outreach campaign called Not Always a Tough Guy, encouraging people to open their hearts to homeless cats and dogs and to take advantage of low-cost vaccinations and services offered by the county (2016)
- Joined PHIT America and the Sports & Fitness Industry Association on Capitol Hill to help fight the issue of physical inactivity and to help Get America Moving (2016)
- Served as a host for the Goodwill Gridiron Halloween Party, a fundraiser with proceeds benefitting Goodwill Industries of the Chesapeake (2014-15)
- Supported the NFL and the Ravens' PLAY 60 initiatives by participating in kickoff assemblies at Lyons Mill Elementary, Essex Elementary and Baltimore Highlands Elementary (2014-15)
- Participated in the White House Easter Egg Roll as part of First Lady Michelle Obama's Let's Move initiative (2015-16)
- Advocate for Show Your Soft Side, a campaign to combat the alarming incidence of animal abuse in Baltimore (2015)
- Represented the Ravens at the annual Champions of Courage breakfast, hosted by M&T Bank (2015)
- Joined teammates in support of the NFL Salute to Service and PLAY 60 campaign efforts for the second annual youth football clinic held at Ft. Meade for 200 children whose parents serve or have served in the U.S. Military (2014)
- Volunteered with teammates and Ravens staff to support Habitat for Humanity of the Chesapeake in the building of 18 brand new rowhomes, three of which were funded by the Ravens Foundation, Inc (2013)...Presented keys for those three rowhomes to new homeowners in an unveiling ceremony (2014)
- Participated as a judge for the talent show at Magnolia Middle School, put on as part of a presentation for the winner of the Touchdown for Teachers program (2014)
- Joined teammates in visiting patients at MedStar Union Memorial Medical Center to uplift their spirits (2014)
- Visited Federal Hill Preparatory School, winner of the NFL Super School title in the Baltimore area (2013)
- Supports the community efforts of his teammates by attending former player Lardarius Webb's annual charity softball game (2014-16) and director of player engagement Jameel McClain's free football camp (2016)
- Participated in team events, the United Way's annual Hometown Huddle Ravens' TEAM Challenge event (2014) and served as a celebrity shopper at Holiday Helpers, the team's annual youth holiday shopping event at Target (2013-14)

98 BRANDON WILLIAMS

			BRA	NDON	I WIL	LIAM	15' NI	FL RE	GUL	AR SE.	ASON	DEF	ENSI	VE S	TAT	ISTIL	CS									
							TACK	(LES				II	NTERC	EPTI	ONS		FU	MBL	ES			ST			MIS	С
DATE	TEAM	GP	GS	TK	S	Α	TFL	YDS	SK	YDS	QBH	NO	YDS	LG	TD	PD	FF	FR	YDS	TK	S	Α	FF	FR	S	Α
2013	Ravens	7	0	6	3	3	2	7	1.0	5.0	1	0	0	0	0	0	0	1	0	0	0	0	0	0	0	0
2014	Ravens	16	14	47	25	22	2	9	0.5	4.5	2	0	0	0	0	0	2	1	0	0	0	0	0	0	0	0
2015	Ravens	16	16	53	35	18	9	29	2.0	19.0	4	0	0	0	0	2	1	0	0	0	0	0	0	0	0	0
2016	Ravens	16	16	51	34	17	4	8	1.0	3.0	2	0	0	0	0	1	0	0	0	0	0	0	0	0	0	0
2017	Ravens	12	12	30	18	12	5	13	0.0	0.0	2	0	0	0	0	2	0	1	1	0	0	0	0	0	0	0
2018	Ravens	16	16	34	21	13	3	12	1.0	8.0	1	0	0	0	0	1	0	0	0	0	0	0	0	0	0	0
2019	Ravens	14	14	34	13	21	2	8	1.0	6.0	5	0	0	0	0	0	0	1	0	0	0	0	0	0	0	0
2020	Ravens	13	13	33	19	14	2	2	0.0	0.0	1	0	0	0	0	2	0	0	0	0	0	0	0	0	0	0
NFL TO	TALS	110	101	288	168	120	29	88	6.5	45.5	18	0	0	0	0	8	3	4	1	0	0	0	0	0	0	0

			BI	RANI	DON	WI	LLIAN	15' N	FL Pl	OSTSE	ASON	I DEF	ENSI	VE S	TATI	STIC	:5									
							TA	CKLES				ı	NTERC	EPTI	ONS		FU	MBL	ES			ST			MIS	C
DATE	TEAM	GP	GS	TK	S	Α	TFL	YDS	SK	YDS	QBH	NO	YDS	LG	TD	PD	FF	FR	YDS	TK	S	Α	FF	FR	S	Α
2014	Ravens	2	2	7	5	2	2	12	1.0	9.0	2	0	0	0	0	0	0	0	0	0	0	0	0	0	0	0
2018	Ravens	1	1	2	1	1	0	0	0.0	0.0	0	0	0	0	0	0	0	0	0	0	0	0	0	0	0	0
2019	Ravens	1	1	6	5	1	1	4	0.0	0.0	0	0	0	0	0	0	0	0	0	0	0	0	0	0	0	0
2020	Ravens	2	2	6	3	3	0	0	0.0	0.0	0	0	0	0	0	0	0	0	0	0	0	0	0	0	0	0
NFL TO	TALS	6	6	21	14	7	3	16	1.0	9.0	2	0	0	0	0	0	0	0	0	0	0	0	0	0	0	0

SINGLE-GAME HIGHS: DEFENSIVE

Total Tackles 8 at Dallas Cowboys, Nov 20, 2016

...2 more at 8.

Sacks 1.0 vs. Houston Texans, Nov 17, 2019

...5 more at 1.0.

Passes Defensed 1 at Cleveland Browns, Dec 14, 2020

...7 more at 1.

Forced Fumbles 1 vs. St. Louis Rams, Nov 22, 2015

...2 more at 1.

Fumble Recoveries 1 vs. San Francisco 49ers, Dec 01, 2019

...3 more at 1.

Tackles For Loss 3 vs. Miami Dolphins, Oct 26, 2017

2020 GAME-BY-GAME REGULAR-SEASON STATISTICS (RAVENS)

						TA	CKLES	S	INTERCEPTIONS FUMBLES										ST					MIS	C		
DATE	OPPONENT	P/S	TK	S	Α	SK	YDS	TFL	YDS	QBH	NO	YDS	LG	TD	PD	FF	FR	YDS	TK	S	Α	FF	FR	S	A	W/L	SCORE
09/13	Browns	S	3	1	2	0.0	0.0	0	0	0	0	0	0	0	0	0	0	0	0	0	0	0	0	0	0	W	38-6
09/20	at Texans	S	3	2	1	0.0	0.0	0	0	1	0	0	0	0	0	0	0	0	0	0	0	0	0	0	0	W	33-16
09/28	Chiefs	S	7	7	0	0.0	0.0	1	1	0	0	0	0	0	0	0	0	0	0	0	0	0	0	0	0	L	20-34
10/04	at Washington	S	0	0	0	0.0	0.0	0	0	0	0	0	0	0	0	0	0	0	0	0	0	0	0	0	0	W	31-17
10/11	Bengals	S	2	1	1	0.0	0.0	0	0	0	0	0	0	0	0	0	0	0	0	0	0	0	0	0	0	W	27-3
10/18	at Eagles										RES	SERVE	/C0\	/ID-1	9											W	30-28
11/01	Steelers	S	3	1	2	0.0	0.0	0	0	0	0	0	0	0	0	0	0	0	0	0	0	0	0	0	0	L	24-28
11/08	at Colts	S	2	1	1	0.0	0.0	0	0	0	0	0	0	0	0	0	0	0	0	0	0	0	0	0	0	W	24-10
11/15	at Patriots	S	0	0	0	0.0	0.0	0	0	0	0	0	0	0	0	0	0	0	0	0	0	0	0	0	0	L	17-23
11/22	Titans										10	N INAC	TIVE	LIS	Γ											L	24-30+
12/02	at Steelers										10	N INAC	TIVE	LIS	Γ											L	14-19
12/08	Cowboys	S	2	0	2	0.0	0.0	0	0	0	0	0	0	0	1	0	0	0	0	0	0	0	0	0	0	W	34-17
12/14	at Browns	S	3	1	2	0.0	0.0	0	0	0	0	0	0	0	1	0	0	0	0	0	0	0	0	0	0	W	47-42
12/20	Jaguars	S	5	4	1	0.0	0.0	1	1	0	0	0	0	0	0	0	0	0	0	0	0	0	0	0	0	W	40-14
12/27	Giants	S	1	0	1	0.0	0.0	0	0	0	0	0	0	0	0	0	0	0	0	0	0	0	0	0	0	W	27-13
01/03	at Bengals	S	2	1	1	0.0	0.0	0	0	0	0	0	0	0	0	0	0	0	0	0	0	0	0	0	0	W	38-3
2020 TO	TALS	13-13	33	19	14	0.0	0.0	2	2	1	0	0	0	0	2	0	0	0	0	0	0	0	0	0	0	11-5	

^{+ -} Overtime

2020 GAME-BY-GAME POSTSEASON STATISTICS (RAVENS)

						T/	ACKLE	ES			II	NTERC	EPTI	ONS		FU	MBL	ES			ST			MIS	C		
DATE	OPPONENT	P/S	TK	S	Α	SK	YDS	TFL	YDS	QBH	NO	YDS	LG	TD	PD	FF	FR	YDS	TK	S	Α	FF	FR	S	A	W/L	SCORE
01/10	at Titans	S	2	1	1	0.0	0.0	0	0	0	0	0	0	0	0	0	0	0	0	0	0	0	0	0	0	W	20-13
01/16	at Bills	S	4	2	2	0.0	0.0	0	0	0	0	0	0	0	0	0	0	0	0	0	0	0	0	0	0	L	3-17
2020 TC	TALS	2-2	6	3	3	0.0	0.0	0	0	0	0	0	0	0	0	0	0	0	0	0	0	0	0	0	0	1-1	

- Signed a Reserve/Future contract with Baltimore on 1/18/21
- Was activated from the practice squad (COVID replacement elevation) on 12/2/20 at Pit.
- Signed to Baltimore's practice squad on 9/6/20
- Waived by the Ravens on 9/5/20
- Signed with Baltimore as a rookie free agent on 8/29/20

— CAREER HIGHLIGHTS —

 Spent all but one game in his rookie year on the Ravens' practice squad

— PERSONAL —

• In pursuit of his NFL dreams, held his own recorded workouts that he was able to send to NFL teams

2020: (BALTIMORE RAVENS – 0/0, 0/0)

• Spent all but one game (12/2 at Pit., but did not play) on the Ravens' practice squad

— COLLEGE —

- As a BYU grad transfer in 2019, tallied 264 rushing yards and 3 TDs on 49 carries...Added 7 receptions for 47 yards
- Appeared in eight games as a junior for South Carolina in 2018...Registered 328 rushing yards on 20 attempts and tied for the team high with 4 TDs...Added 9 catches for 152 yards
- In his sophomore campaign for the Gamecocks, ranked second on the team with 95 carries and 471 rushing yards, adding 12 receptions for 32 yards...Registered 1 rushing TD and 1 receiving TD on the season

- Transferred to the University of South Carolina in 2016 and took a redshirt season per NCAA transfer rules...Impressed the coaches with his work ethic and ability despite not being eligible to play, sharing the coaches' Offensive Scout Team Award with Sadarius Hutcherson
- In 2015, played his freshman season at the University of North Carolina
- Appeared in six games for the Tar Heels, tallying 57 rushing yards on 19 attempts
- Enrolled in BYU communications master's program and played one season for the Cougars
- Graduated with a bachelor's degree from the University of South Carolina after transferring from North Carolina

— HIGH SCHOOL —

- Prepped at Crestwood (Sumter, SC) HS, where he ran for 1,058 yards and 14 TDs on 194 carries as a senior
- Named All-Region and selected to play in the 2014 Touchstone Energy Cooperatives Bowl, a South Carolina All-Star game
- Topped 1,000 yards during his sophomore and junior seasons, hitting 1,608 yards and 16 TDs as a junior and 1,008 yards and 17 TDs as a sophomore
- Was a member of the ESPN300 as the No. 135 player in the country
- Considered the top player in South Carolina by ESPN as well as the No. 11 running back nationally

	I	Y'SON W	/ILLIAMS'	NFL REGUL	AR SEASON	I RUSHINI	G/RECEIVI	ING STATIS	STICS			
·				RU!	SHING			· · · · · · · · · · · · · · · · · · ·	REC	EIVING		
TEAM	GP	GS	NO.	YDS.	AVG.	LG	TD	NO.	YDS.	AVG.	LG	TD
Ravens	0	0	0	0	0.0	0	0	0	0	0.0	0	C
TALS	0	0	0	0	0.0	0	0	0	0	0.0	0	0
		TY'SON	WILLIAM	S' NFL POS	TSEASON R	USHING/R	RECEIVING	S STATIST	CS			
	Ravens	TEAM GP Ravens 0	TEAM GP GS Ravens 0 0 TALS 0 0	TEAM GP GS NO. Ravens 0 0 0 TALS 0 0 0	TEAM GP GS NO. YDS. Ravens 0 0 0 0 TALS 0 0 0 0	RUSHING TEAM GP GS NO. YDS. AVG. Ravens 0 0 0 0 0.0 TALS 0 0 0 0 0.0	RUSHING TEAM GP GS NO. YDS. AVG. LG Ravens 0 0 0 0.0 0 TALS 0 0 0 0.0 0	RUSHING TEAM GP GS NO. YDS. AVG. LG TD Ravens 0 0 0 0.0 0 0 0 TALS 0 0 0 0.0 0 0 0	RUSHING TEAM GP GS NO. YDS. AVG. LG TD NO. Ravens 0 0 0 0.0 0 0 0 0 TALS 0 0 0 0.0 0 0 0 0	TEAM GP GS NO. YDS. AVG. LG TD NO. YDS. Ravens 0 0 0 0.0 0 0 0 0	RUSHING RECEIVING TEAM GP GS NO. YDS. AVG. LG TD NO. YDS. AVG. Ravens 0	RUSHING RECEIVING TEAM GP GS NO. YDS. AVG. LG TD NO. YDS. AVG. LG Ravens 0 <td< td=""></td<>

			IY JUN	VVILLIAM	3 NFL FU3	I JEAJUN N	ו/טאווחכטי	TELEIVIN	JIAIIJII	LJ			
					RU	SHING				REC	EIVING		
DATE	TEAM	GP	GS	NO.	YDS.	AVG.	LG	TD	NO.	YDS.	AVG.	LG	TD
2020	Ravens	0	0	0	0	0.0	0	0	0	0	0.0	0	0
NFL TO	TALS	0	0	0	0	0.0	0	0	0	0	0.0	0	0

- Re-signed (three-year deal) with the Ravens on 3/16/21
- Signed a one-year deal with the Ravens as an unrestricted free agent (Den.) on 3/31/20
- Placed on Injured Reserve (elbow) on 12/2/19
- Placed on Injured Reserve (neck) on 12/5/17
- Re-signed with the Broncos on 1/15/16
- Placed on Injured Reserve (illness) on 1/14/14
- Originally selected by the Denver Broncos in the second round (36th overall) of the 2012 NFL Draft

- HONORS -

• AFC Defensive Player of the Week (Week 8, 2015)

— CAREER HIGHLIGHTS —

- Since entering the NFL in 2012, has started in 116 of 122 regular season contests and six of seven postseason contests in which he's appeared in...Owns 350 tackles (225 solo), 34 sacks, 17 PD, 1 INT, 1 FF and 3 FRs in his career
- Matched his career high with 51 tackles in 2020, also recording 1 sack, 6 TFL, 4 QBHs, 1 FR and 2 PD in 14 games (eight starts)...Helped Baltimore's defense rank No. 2 in both points allowed (18.9) and third-down efficiency (34.0%)
- In 2019, posted a career-best 7 sacks, to go along with 34 tackles (22 solo), 1 PD and 1 FF
- Started all 16 games in 2018 and collected 43 tackles (22 solo), 1.5 sacks, 3 TFL, 6 PD and 1 FR
- Produced a career-best 51 tackles (33 solo) in 2016, adding 5.5 sacks. 4 TFL and 4 PD
- Helped Denver finish as the highest-ranked pass defense (185.8 avg.) and fourth-best total defense (316.1 vpg) in 2016
- Contributed to a Denver defense that finished ranked as the league's best (283.1 avg.) in 2015, en route to capturing the Super Bowl 50 title for Denver's third Lombardi Trophy in franchise history
- Named AFC Defensive Player of the Week after posting 7 tackles (3 solo) and 1 TFL vs. GB (11/1/15)
- Opened all 16 contests in 2012 to join Barney Chavous (1973) as the only Broncos defensive linemen to do so

- PERSONAL -

- Named the recipient of the 2015 Lou Holtz/Ohio Valley Hall of Fame Banquet's Lifetime Achievement Award
- Almost declared for the 2011 draft after his junior year because he only had seven dollars to his name, but changed his mind after speaking with his former head coach at Cincinnati, Butch Jones

 As a teenager, was unable to find a permanent home for several years until moving in with the family of his friend, Logan Hoppel

2020: (BALTIMORE RAVENS – 14/8, 2/1)

- Matched his career high with 51 tackles, also recording 1 sack, 6 TFL, 4 QBHs, 1 FR and 2 PD in 14 games (eight starts)...Helped Baltimore's defense rank No. 2 in both points allowed (18.9) and third-down efficiency (34.0%)
- Registered a team-high (tied, Pernell McPhee) 6 tackles (4 solo), 1 sack and 2 QBHs in the 20-13 Wild Card Playoff win at Ten. (1/10/21)...Baltimore limited Tennessee to 4-of-12 (33%) on third down and held Derrick Henry to 40 rushing yards on 18 carries (2.2 ypc)
- Registered 2 solo tackles, hist first sack as a Raven and a FR in the 40-14 win vs. Jax. (12/20)...Notched his sack one play after DE Yannick Ngakoue took down Jaguars QB Gardner Minshew, and recovered a fumble on a Ngakoue strip-sack later in the game...Also helped limit Jacksonville's rushing attack to 62 yards on 22 carries (2.8 avg)
- Recorded a team-high 9 tackles (2 solo), including 1 TFL, vs. Dal. (12/8)...It marked his third-straight game with a TFL
- Notched 4 tackles (1 solo) and 1 TFL, while helping limit the Steelers to 68 rushing yards at Pit. (12/2)...Also helped stop Pittsburgh short of the end zone on 3-of-4 goal-to-go possessions
- Registered a season-high 7 tackles (4 solo) and 1 QBH at NE (11/15)
- Finished with 3 tackles (all solo), including 2 TFL, in the 27-3 win vs. Cin. (10/11)...Helped limit the Bengals to 3-of-16 (18.8%) on third down
- In his Ravens debut, totaled 3 tackles and 2 QBHs in the season-opening win vs. Cle. (9/13)...Baltimore's defense limited Cleveland to 0-for-3 on fourth down and 3-of-12 (25%) on third down

2019: (DENVER BRONCOS – 12/12)

- In only 12 games, totaled a career-high 7 sacks (-41 yards), which ranked second on the team behind OLB Von Miller (8)...Added 34 tackles (22 solo), 8 TFL, 1 FF and 1 PD, before suffering a season-ending elbow injury in Week 13 against the Chargers
- Tied his season-high mark of 2 sacks and 2 TFL for his third two-sack performance of the 2019 campaign...Added 5 tackles (2 solo) vs. LAC (12/1), before leaving with an injury in the fourth guarter...Was placed on IR the next day (12/2)
- Registered 5 tackles (3 solo), 1 sack, 1 TFL and 1 PD vs. Cle. (11/3), marking his fourth-straight game of at least 1 TFL and second-consecutive game with a sack

95 DEREK WOLFE

- Forced a QB Jacoby Brissett fumble in the fourth quarter of a one-score game at Ind. (10/27)...Added 2 sacks and 1 TFL
- Registered his first multi-sack performance of the season, collecting 1 sack of QB Marcus Mariota and 1 sack of QB Ryan Tannehill in a shutout victory vs. Ten. (10/13)...Also helped limit RB Derrick Henry to a season-low 28 yards on 15 attempts (1.9 avg.)

2018: (DENVER BRONCOS – 16/16)

- Started all 16 games and collected 43 tackles (22 solo), 1.5 sacks, 3 TFL, 6 PD and 1 FR...Added his first-career INT
- Recovered a QB Baker Mayfield fumble to halt a Browns' 16play drive that lasted over 9 minutes vs. Cle. (12/15)
- Collected a season-high 6 tackles (4 solo) at SF (12/9)
- Sacked QB Deshaun Watson...Added 4 tackles (all solo) and 1 TFL vs. Hou. (11/4)
- Recorded 3 tackles (2 solo) and 1 PD that led to a LB Todd Davis INT return for a TD at Ari. (10/18)
- Recorded his first-career INT...Added 3 tackles (2 solo), a half sack and 2 PD at NYJ (10/7)
- Registered 5 tackles (2 solo) and 2 PD at Bal. (9/23)

2017: (DENVER BRONCOS – 11/11)

- Started all 11 games played, recording 31 tackles (16 solo), 2 sacks and 6 TFL before being placed on Injured Reserve (neck) on 12/5
- Posted a career-high 3 TFL, a season-high 5 tackles (all solo) and added 1 sack vs. Cin. (11/19)
- Collected 3 tackles (2 solo), 1 sack and posted his thirdconsecutive game with 1 TFL vs. Oak. (10/1)

2016: (DENVER BRONCOS – 14/14)

- Started all 14 games played and finished with a career-best 51 tackles (33 solo), 5.5 sacks, 4 TFL and 4 PD...Helped Denver finish as the highest-ranked pass defense (185.8 avg.) and fourth-best total defense (316.1 ypg)
- Tied for the team lead with 6 tackles (all solo) at Jax. (12/4)
- Posted a season-high 8 tackles (5 solo), 1 sack and 1 TFL vs. KC (11/27)
- Notched a career-best 2.5 sacks and 5 QBHs...Added 6 tackles (4 solo) and 2 TFL at TB (10/2) as Denver won its fourth-straight game to open the season
- Registered 4 tackles (3 solo), 1.5 sacks, 1 TFL and 1 PD vs. Ind. (9/18)

2015: (DENVER BRONCOS – 12/12, 3/3)

- Posted 49 tackles (33 solo), 5.5 sacks, 1 PD and tied a career high with 9 TFL as an integral member of a Denver unit that finished as the NFL's No. 1 overall defense (283.1 ypg), No. 1 overall pass defense (199.6 ypg) and No. 3 overall rush defense (83.6 ypg)
- Collected 15 tackles (9 solo), 2.5 sacks, 2 TFL and 1 PD in the Broncos' three postseason contests, concluding with Denver winning Super Bowl 50

- Notched 5 tackles (2 solo) and a half-sack in Denver's Super Bowl 50 victory vs. Car. (2/7/16)...Finished with at least a half-sack in seven-straight contests going back to Week 14 of the regular season and in nine of his last 10 games overall
- Posted a team-high 6 tackles (all solo), 1 sack, 1 TFL and 1 PD in the AFC Championship vs. NE (1/24/16)
- Tallied 1 sack of QB Ben Roethlisberger, 4 tackles (1 solo) and 1 TFL in the Divisional game vs. Pit. (1/17/16)
- Led the team with a career-best 9 tackles (7 solo) and 2 TFL...Added 1 sack of QB Tom Brady vs. NE (11/29)...Helped hold the Patriots' offense to 2-of-13 (15%) on third down
- Became the first Broncos' DL to receive AFC Defensive Player
 of the Week honors since DE Elvis Dumervil (2007, Week 14)
 after leading the team with 7 tackles (3 solo) and adding 1
 TFL vs. GB (11/1)...Helped limit Green Bay's passing game to
 just 50 net yards, as Denver improved to 7-0 on the season
 for just the second time in team history

2014: (DENVER BRONCOS – 16/16, 1/1)

- Totaled 35 tackles (20 solo), 1.5 sacks and 1 PD...Contributed to a defensive line that allowed just 79.8 rushing yards per game, marking the lowest single-season figure in team history and ranking second in the NFL, trailing only Detroit (69.3 ypg)
- Blocked his first-career FGA at SD (12/14)
- Tied a season high with 5 tackles (4 solo) at NE (11/2)
- Recorded a season-high 5 tackles (1 solo) and 1 PD in a 31-17 victory at NYJ (10/12)

2013: (DENVER BRONCOS – 11/11)

- Started the first 11 games of the season and registered 16 tackles (11 solo), 4 sacks and his first-career FR...Was placed on Injured Reserve (illness) on 1/14/14
- Tallied his third-consecutive 1-sack and 1-TFL performance at SD (11/10)
- Recovered his first-career fumble and sacked QB Robert Griffin III vs. Was. (10/27)
- Made a season-high 4 tackles (3 solo), including 2 TFL, in a Week 1 victory vs. Bal. (9/5)

2012: (DENVER BRONCOS – 16/16, 1/1)

- Opened all 16 regular season games, as well as Denver's postseason contest, to join Barney Chavous (1973) as the only defensive linemen in Broncos history to start every game as a rookie
- Finished third on the team with 6 sacks and added 40 tackles (24 solo), 9 TFL and 2 PD...Contributed to a defensive line that allowed just 290.8 yards per game, which ranked second in the NFL, trailing only Pittsburgh (275.8 ypg)
- Recorded 3 tackles (2 solo) in the Divisional Playoff game vs. Bal. (1/12/13)
- Sacked QB Brady Quinn in the second quarter to mark his third-consecutive game with a sack vs. KC (12/30)...Added 1 TFL and 1 PD in the 38-3 victory as Denver finished the regular season with 11-consecutive wins

95 DEREK WOLFE

• Became just the sixth Broncos rookie to register a sack in the team's season opener when he dropped QB Ben Roethlisberger for a 9-yard loss vs. Pit. (9/9)

— COLLEGE —

- Appeared in 45 games (38 starts) at the University of Cincinnati, totaling 161 tackles (89 solo), 19.5 sacks, 3 FFs, 3 FRs and 2 PD...Finished his Bearcats' career ranking fourth on the school's all-time sacks list
- Named Big East Conference co-Defensive Player of the Year and earned second-team All-American honors as a senior
- Recorded 70 tackles (37 solo), 9.5 sacks and 2 FFs as a senior...Ranked No. 1 among FBS DTs and No. 5 in the nation with 21.5 TFL – which ranks No. 4 in school history
- As a junior in 2010, totaled 48 tackles (29 solo), 4 sacks and 1 PD to earn second-team All-Conference honors from The NFL Draft Report
- Contributed as a 13-game starter in his sophomore campaign, racking up 41 tackles (21 solo), 5 sacks, 1 FF and 1 FR

- As a true freshman, earned time in seven games as a DT
- Recorded first-career sack on the final play of the game against Syracuse in the home finale, setting off UC's Big East Championship celebration
- In April 2011, recognized as the All-American Strength and Conditioning Athlete of the Year by the National Strength and Conditioning Association (NSCA)
- Majored in criminal justice at Cincinnati and was named to the Big East Academic Honor Roll as a senior

— HIGH SCHOOL —

- Prepped at Beaver Local (Lisbon, OH) HS, earning three letters as a DE, OLB, TE and OT
- Finished his prep career with 205 total tackles
- As a senior (2007), collected 78 tackles and 7 sacks to earn Division III All-Ohio, All-Ohio Valley Athletic Conference, All-Eastern District & All-Ohio Valley Class 4A first-team honors
- Competed on the school's powerlifting team and qualified for the state finals as a junior and senior



— WOLFE'S COMMUNITY IMPACT —

- Wolfe and his wife, Abigail, made a \$10,000 donation to help the YMCA of Metro Denver provide relief efforts to community members and families in need during the COVID-19 pandemic (2020)
- Donated \$1 million to high school alma mater Beaver Local School District (2020)

			D	EREK	(WO	LFE'S	NFL	REGI	ULAR	SEASO	N DEI	ENS	IVE S	TAI	IST	CS										
							TAC	KLES				II	NTERC	EPTI	ONS		FU	IMBL	ES			ST			MIS	С
DATE	TEAM	GP	GS	TK	S	Α	TFL	YDS	SK	YDS	QBH	NO	YDS	LG	TD	PD	FF	FR	YDS	TK	S	Α	FF	FR	S	Α
2012	Broncos	16	16	40	26	14	9	0	6.0	41.0	8	0	0	0	0	2	0	0	0	0	0	0	0	0	0	0
2013	Broncos	11	11	16	11	5	7	36	4.0	34.0	8	0	0	0	0	0	0	1	1	0	0	0	0	0	0	0
2014	Broncos	16	16	35	24	11	0	0	1.5	1.0	5	0	0	0	0	1	0	0	0	0	0	0	0	0	0	0
2015	Broncos	12	12	49	35	14	9	39	5.5	38.5	13	0	0	0	0	1	0	0	0	0	0	0	0	0	0	0
2016	Broncos	14	14	51	38	13	4	21	5.5	32.0	19	0	0	0	0	4	0	0	0	0	0	0	0	0	0	0
2017	Broncos	11	11	31	18	13	6	30	2.0	13.0	6	0	0	0	0	0	0	0	0	0	0	0	0	0	0	0
2018	Broncos	16	16	43	31	12	3	11	1.5	13.5	6	1	2	2	0	6	0	1	0	0	0	0	0	0	0	0
2019	Broncos	12	12	34	23	11	8	47	7.0	41.0	12	0	0	0	0	1	1	0	0	0	0	0	0	0	0	0
2020	Ravens	14	8	51	19	32	6	9	1.0	5.0	4	0	0	0	0	2	0	1	0	0	0	0	0	0	0	0
NFL TO	TALS	122	116	350	225	125	52	193	34.0	219.0	81	1	2	2	0	17	1	3	1	0	0	0	0	0	0	0

				DER	PEK	W0	LFE'S	NFL	POS'	TSEAS	ON D	EFEN	ISIVE	STA	TIST	ICS										
							TA	CKLES	;			ı	NTERC	EPTI	ONS		FU	JMBL	ES			ST			MIS	C
DATE	TEAM	GP	GS	TK	S	Α	TFL	YDS	SK	YDS	QBH	NO	YDS	LG	TD	PD	FF	FR	YDS	TK	S	Α	FF	FR	S	Α
2012	Broncos	1	1	3	2	1	0	0	0.0	0.0	0	0	0	0	0	0	0	0	0	0	0	0	0	0	0	0
2013	Broncos	0	0	0	0	0	0	0	0.0	0.0	0	0	0	0	0	0	0	0	0	0	0	0	0	0	0	0
2014	Broncos	1	1	3	2	1	0	0	0.0	0.0	2	0	0	0	0	0	0	0	0	0	0	0	0	0	0	0
2015	Broncos	3	3	15	10	5	2	10	2.5	15.0	5	0	0	0	0	1	0	0	0	0	0	0	0	0	0	0
2020	Ravens	2	1	7	5	2	1	7	1.0	7.0	2	0	0	0	0	0	0	0	0	0	0	0	0	0	0	0
NFL TO	TALS	7	6	28	19	9	3	17	3.5	22.0	9	0	0	0	0	1	0	0	0	0	0	0	0	0	0	0

SINGLE-GAME HIGHS: DEFENSIVE

Total Tackles 9 vs. Dallas Cowboys, Dec 08, 2020

...1 more at 9.

2.5 at Tampa Bay Buccaneers, Oct 02, 2016 Sacks

Passes Defensed 2 at New York Jets, Oct 07, 2018

...1 more at 2.

Forced Fumbles 1 at Indianapolis Colts, Oct 27, 2019 **Fumble Recoveries**

1 vs. Jacksonville Jaguars, Dec 20, 2020 ...2 more at 1.

Tackles For Loss 3 vs. Cincinnati Bengals, Nov 19, 2017 **Interceptions** 1 at New York Jets, Oct 07, 2018 **Interception Return Yards** 2 at New York Jets, Oct 07, 2018

95 DEREK WOLFE


2020 GAME-BY-GAME REGULAR-SEASON STATISTICS (RAVENS)

						TA	CKLES	S			11	NTERC	EPTI	ONS		FU	MBL	ES			ST			MIS	C		
DATE	OPPONENT	P/S	TK	S	Α	SK	YDS	TFL	YDS	QBH	NO	YDS	LG	TD	PD	FF	FR	YDS	TK	S	Α	FF	FR	S	Α	W/L	SCORE
09/13	Browns	S	3	1	2	0.0	0.0	0	0	2	0	0	0	0	0	0	0	0	0	0	0	0	0	0	0	W	38-6
09/20	at Texans	Р	3	1	2	0.0	0.0	0	0	0	0	0	0	0	0	0	0	0	0	0	0	0	0	0	0	W	33-16
09/28	Chiefs	Р	6	1	5	0.0	0.0	0	0	0	0	0	0	0	0	0	0	0	0	0	0	0	0	0	0	L	20-34
10/04	at Washington										01	N INAC	TIVE	LIST	Γ											W	31-17
10/11	Bengals	Р	3	3	0	0.0	0.0	2	1	0	0	0	0	0	0	0	0	0	0	0	0	0	0	0	0	W	27-3
10/18	at Eagles										10	N INAC	TIVE	LIST	Γ											W	30-28
11/01	Steelers	Р	0	0	0	0.0	0.0	0	0	0	0	0	0	0	0	0	0	0	0	0	0	0	0	0	0	L	24-28
11/08	at Colts	Р	3	3	0	0.0	0.0	0	0	0	0	0	0	0	0	0	0	0	0	0	0	0	0	0	0	W	24-10
11/15	at Patriots	S	7	3	4	0.0	0.0	0	0	1	0	0	0	0	0	0	0	0	0	0	0	0	0	0	0	L	17-23
11/22	Titans	S	6	2	4	0.0	0.0	1	2	0	0	0	0	0	0	0	0	0	0	0	0	0	0	0	0	L	24-30+
12/02	at Steelers	S	4	1	3	0.0	0.0	1	0	0	0	0	0	0	0	0	0	0	0	0	0	0	0	0	0	L	14-19
12/08	Cowboys	S	9	2	7	0.0	0.0	1	1	0	0	0	0	0	0	0	0	0	0	0	0	0	0	0	0	W	34-17
12/14	at Browns	S	1	0	1	0.0	0.0	0	0	0	0	0	0	0	0	0	0	0	0	0	0	0	0	0	0	W	47-42
12/20	Jaguars	S	2	2	0	1.0	5.0	1	5	1	0	0	0	0	0	0	1	0	0	0	0	0	0	0	0	W	40-14
12/27	Giants	S	2	0	2	0.0	0.0	0	0	0	0	0	0	0	1	0	0	0	0	0	0	0	0	0	0	W	27-13
01/03	at Bengals	Р	2	0	2	0.0	0.0	0	0	0	0	0	0	0	1	0	0	0	0	0	0	0	0	0	0	W	38-3
2020 TO	TALS	14-8	51	19	32	1.0	5.0	6	9	4	0	0	0	0	2	0	1	0	0	0	0	0	0	0	0	11-5	

^{+ -} Overtime

2020 GAME-BY-GAME POSTSEASON STATISTICS (RAVENS)

						T.	ACKLE	S			II	NTERC	EPT	IONS		FU	JMBL	ES			ST			MIS	C		
DATE	OPPONENT	P/S	TK	S	Α	SK	YDS	TFL	YDS	QBH	NO	YDS	LG	TD	PD	FF	FR	YDS	TK	S	Α	FF	FR	S	Α	W/L	SCORE
01/10	at Titans	S	6	4	2	1.0	7.0	1	7	2	0	0	0	0	0	0	0	0	0	0	0	0	0	0	0	W	20-13
01/16	at Bills	Р	1	1	0	0.0	0.0	0	0	0	0	0	0	0	0	0	0	0	0	0	0	0	0	0	0	L	3-17
2020 TC	TALS	2-1	7	5	2	1.0	7.0	1	7	2	0	0	0	0	0	0	0	0	0	0	0	0	0	0	0	1-1	



VETERANS

- Placed on Injured Reserve (knee) on 9/28/20
- Placed on Injured Reserve (neck) on 8/31/19
- Re-signed (four-year contract, three-year extension) with Baltimore on 2/22/19
- Placed on Injured Reserve on 9/1/17 after suffering a knee injury during 2017 June OTAs
- Selected by the Ravens in the fourth round (104th overall) of the 2016 NFL Draft...Young was the first of five players selected in the fourth round

— CAREER HIGHLIGHTS —

- In 2018, tallied 36 tackles (34 solo), 5 PD, 2 sacks, 2 FR-TDs and 1 INT for the league's No. 1 overall (292.9 ypg) and No. 2 scoring (17.9 ppg) defense...His 62-yard-long FR-TD at LAC stands as a franchise record
- Was one of four NFL players to score multiple defensive TDs (both FRs) in 2018
- Posted his second scoop-and-score of the 2018 season, returning a FR a franchise-record 62 yards to seal the Ravens' victory at LAC (12/22/18)
- Scored the first TD of his career when he ran 12 yards after recovering a FF in the 26-16 win at Atl. (12/2/18)
- Became the second Ravens DB (Bennie Thompson, 3 on 11/10/96 at Jax.) ever to record at least 2 sacks in a game in the 47-3 season-opening win vs. Buf. (9/9/18)
- In the first start of Young's career, intercepted QB Eli Manning at NYG (10/16/16)
- Recorded his first-career INT and posted 3 special teams tackles at Jax. (9/25/16)
- Scored Baltimore's first 2 points on a defensive 2-point conversion, when he scooped up a blocked PAT and returned it for a score in a 25-20 win at Cle. (9/18/17)

- PERSONAL -

Majored in adult and organizational development

2020: (BALTIMORE RAVENS – 2/0, INJURED RESERVE)

- Started in Baltimore's first two games, notching 2 solo tackles before being placed on Injured Reserve (knee) on 9/28
- Left the game with a knee injury in the first quarter and did not return at Hou. (9/20)
- Registered 2 solo tackles and helped limit Pro Bowl WRs
 Jarvis Landry and Odell Beckham Jr. to a combined 8
 receptions for 83 yards in the season-opening win vs. Cle.
 (9/13)...Baltimore's defense limited Cleveland to 0-for-3 on
 fourth down and 3-of-12 (25%) on third down

2019: (BALTIMORE RAVENS - 0/0)

• Spent the entire 2019 season on Injured Reserve after suffering a neck injury in the preseason

2018: (BALTIMORE RAVENS – 15/6, 0/0)

- Tallied 36 tackles (34 solo), 5 PD, 2 sacks, 2 FR-TDs and 1 INT for the league's No. 1 overall (292.9 ypg) and No. 2 scoring (17.9 ppg) defense...His 62-yard-long FR-TD at LAC stands as a franchise record...Was one of four NFL players to score multiple defensive TDs in 2018
- Was a gameday inactive (groin) in the Wild Card game vs. LAC (1/6/19)
- Scored his second TD of the season, returning a gamesealing FR 62 yards in the 22-10 win at LAC (12/22)...His 2 FR-TDs in 2018 tie (Adalius Thomas, 2005) for the most in Ravens single-season history
- Scored the first TD of his career when he ran 12 yards for paydirt after recovering a FF by ILB Patrick Onwuasor in the 26-16 win at Atl. (12/2)
- Recorded 4 solo tackles vs. Pit. (11/4) before leaving the game in the fourth quarter with an ankle injury
- Recorded his third-career INT, adding 4 solo tackles, for a "D" that registered 10 TFL, 8 PD and 5 sacks at Cle. (10/7)
- After spending the 2017 season on IR (knee), had a dominant first game by posting 3 tackles, a career-high 2 sacks (-7 yards) and 1 PD in the 47-3 win vs. Buf. (9/9)

2017: (BALTIMORE RAVENS – 0/0, INJURED RESERVE)

 Missed the season due to a knee injury sustained in June OTAs and was placed on Injured Reserve on 9/1

2016: (BALTIMORE RAVENS – 16/11)

- Started 11 games as a rookie, tallying 50 tackles (41 solo), 2 INTs (returned 22 yards), 8 PD and 1 FR for a defense that finished first in the league with 18 INTs (tied, SD and KC), allowed the NFL's fifth-fewest rushing yards (89.4 ypg) and was the league's seventh-ranked unit (322.1 ypg)
- Helped Baltimore become one of three teams (Den. & Sea.) to rank in the NFL's Top 10 in total defense in three-straight seasons (2014-16)
- Posted a career-high-tying 2 PD and notched 4 solo tackles in the 19-14 victory vs. Cin. (11/27)
- Tallied 4 stops and 2 PD for a defense that limited the Browns to 144 yards of total offense, marking the eighth fewest in Ravens history, in the 28-7 win vs. Cle. (11/10)
- Started and posted a career-high 6 tackles at NYJ (10/23)
- Notched his first-career start and returned a QB Eli Manning INT 16 yards to put the Ravens in scoring position at NYG (10/16)

25 TAVON YOUNG

- Posted his first-career FR after DE Lawrence Guy forced a fumble in the fourth guarter vs. Oak. (10/2)
- Recorded his first-career INT, which he secured off a tipped pass from DT Timmy Jernigan, in the 19-17 win at Jax. (9/25)...Also was a standout performer on special teams, posting 3 tackles
- Notched 2 solo stops in a come-from-behind win at Cle. (9/18)...The 20-point turnaround marked the Ravens' second-largest comeback victory in team history...Young scored the team's first 2 points on a defensive 2-point conversion, when he scooped up a blocked PAT (Lawrence Guy) and returned it for the score

— COLLEGE —

- Played in 48 career games (32 starts), posting 127 tackles (99 solo), 2.5 sacks (-20 yards), 8 TFL (-34 yards), 21 PD, 7 INTs (157 return yards), 2 FFs and 3 FRs...Scored on 2 TD returns (an INT and FR)
- Produced 41 tackles (29 solo), a career-high 5 TFL (-13 yards), 1 sack and finished second on the team with 7 PD as a senior in 2015, earning a trip to the 2016 Senior Bowl

- In 2014, led the team in INTs (4) and the AAC in INT return yards (153), returning 1 for a TD...Amassed 23 tackles (22 solo), 1 FR-TD, 1 INT-TD and ranked third in the conference with 9 PD, earning honorable mention All-AAC honors
- Racked up 51 tackles (39 solo), 1 TFL (-4 yards), 1 INT, 1 FF, 1 FR and a team-leading 5 PD in 2013
- Became one of just four true freshman to start in 2012, registering 12 tackles (9 solo), 2 INTs, 2 TFL (-17 yards), 2 PD, 1 FF, 1 FR and 1.5 sacks

- HIGH SCHOOL -

- Prepped at Potomac (Oxon Hill, MD) HS, where as a senior, he was named first-team All-League, All-Metro and a Chickfil-A Challenge All-Star
- Earned first-team All-State, All-League and All-County honors as a junior in 2010 after posting 31 tackles, 12 PD, 7 INTs and 1 FR...Also had 35 receptions for 9 TDs and 3 return TDs for the Wolverines
- Also lettered in track and basketball



— YOUNG'S COMMUNITY IMPACT —

- Participated in Anthony Levine Sr.'s 10th Annual Home Run Derby & Softball Game with teammates (2019)
- Participated in the Ravens' Signature Project with M&T Bank to renovate the facility and visit with children at the Webster Kendrick Boys & Girls Club in Baltimore (2019)
- Participated in former teammate Cyrus Jones' Youth Football Clinic/Camp (2019)
- Helped distribute coats and cold-weather gear to residents at the annual Helping Up Mission coat distribution (2018)
- Partnered with teammates and Ravens staff members to renovate Mary Ann Winterling Elementary School in downtown Baltimore (2017)
- Joined the 2016 rookie class at the Helping Up Mission in Baltimore City, visiting with and serving lunch to residents
- Participated in the Ravens' PLAY 60 Festival, kicking off the team's year-round efforts to encourage children to be active for at least 60 minutes per day, and joined 300 children from various Baltimore City after-school programs at Patterson Park Utz Twardowicz Field (2016)
- Joined youth from Woodson Elementary and George Washington Elementary to participate with the United Way for the annual Hometown Huddle Ravens' TEAM Challenge event at Under Armour's Banner Field in Baltimore City (2016)
- Attended the Purple Dinner Party at M&T Bank Stadium, where he engaged with members of Purple, the official Baltimore Ravens club created just for women (2016)
- Supports teammates' charitable endeavors, including Matthew Judon's Lip Sync and Karaoke Party (2018), former player Lardarius Webb's Turkey Distribution (2016) and Celebrity Softball game (2017)

			1	AVO	N Y	JUNE	i'S Ni	L RE	GUL/	AR SEA	ASON	DEFL	ENSIV	E ST	ATIS	STIC	5									
							TAC	CKLES				I	NTERC	EPTI	ONS		FU	MBL	ES			ST			MIS	С
DATE	TEAM	GP	GS	TK	S	Α	TFL	YDS	SK	YDS	QBH	NO	YDS	LG	TD	PD	FF	FR	YDS	TK	S	Α	FF	FR	S	Α
2016	Ravens	16	11	50	41	9	2	4	0.0	0.0	1	2	22	16	0	8	0	1	0	3	3	0	0	0	0	0
2017	Ravens	0	0	0	0	0	0	0	0.0	0.0	0	0	0	0	0	0	0	0	0	0	0	0	0	0	0	0
2018	Ravens	15	6	36	34	2	5	12	2.0	7.0	2	1	0	0	0	5	0	2	74	1	1	0	0	1	0	0
2019	Ravens	0	0	0	0	0	0	0	0.0	0.0	0	0	0	0	0	0	0	0	0	0	0	0	0	0	0	0
2020	Ravens	2	0	2	2	0	0	0	0.0	0.0	0	0	0	0	0	0	0	0	0	0	0	0	0	0	0	0
NFL TO	TALS	33	17	88	77	11	7	16	2.0	7.0	3	3	22	16	0	13	0	3	74	4	4	0	0	1	0	0

25 TAVON YOUNG

				TAL	/ON	YO	IUNG'	S NFL	. POS	TSEA	SON C	IEFEI	NSIVE	STA	TIST	ICS										
							T	ACKLES	3			I	NTERC	EPTI	ONS		FU	IMBL	ES			ST			MIS	С
DATE	TEAM	GP	GS	TK	S	Α	TFL	YDS	SK	YDS	QBH	NO	YDS	LG	TD	PD	FF	FR	YDS	TK	S	Α	FF	FR	S	Α
2018	Ravens	0	0	0	0	0	0	0	0.0	0.0	0	0	0	0	0	0	0	0	0	0	0	0	0	0	0	0
2019	Ravens	0	0	0	0	0	0	0	0.0	0.0	0	0	0	0	0	0	0	0	0	0	0	0	0	0	0	0
2020	Ravens	0	0	0	0	0	0	0	0.0	0.0	0	0	0	0	0	0	0	0	0	0	0	0	0	0	0	0
NFL TO	TALS	0	0	0	0	0	0	0	0.0	0.0	0	0	0	0	0	0	0	0	0	0	0	0	0	0	0	0

SINGLE-GAME HIGHS: DEFENSIVE

Total Tackles 6 at New York Jets, Oct 23, 2016 2.0 vs. Buffalo Bills, Sep 09, 2018 Sacks **Passes Defensed**

2 vs. Cincinnati Bengals, Nov 27, 2016

...1 more at 2.

Fumble Recoveries 1 at Los Angeles Chargers, Dec 22, 2018

...2 more at 1.

Tackles For Loss 2 vs. Buffalo Bills, Sep 09, 2018

1 at Cleveland Browns, Oct 07, 2018 Interceptions

...2 more at 1.

Interception Return Yards 16 at New York Giants, Oct 16, 2016 **Special Teams Tackles** 3 at Jacksonville Jaguars, Sep 25, 2016

Special Teams Fumble Recoveries 1 at Cincinnati Bengals, Sep 13, 2018

2020 GAME-BY-GAME REGULAR-SEASON STATISTICS (RAVENS)

						T	ACKLE	S			11	NTERCE	PTI	ONS		FU	MBL	ES			ST			MIS	C		
DATE	OPPONENT	P/S	TK	S	Α	SK	YDS	TFL	YDS	QBH	NO	YDS	LG	TD	PD	FF	FR	YDS	TK	S	Α	FF	FR	S	A	W/L	SCORE
09/13	Browns	Р	2	2	0	0.0	0.0	0	0	0	0	0	0	0	0	0	0	0	0	0	0	0	0	0	0	W	38-6
09/20	at Texans	Р	0	0	0	0.0	0.0	0	0	0	0	0	0	0	0	0	0	0	0	0	0	0	0	0	0	W	33-16
09/28	Chiefs										I	NJUREI	RE	SERV	/E											L	20-34
10/04	at Washington										I	NJUREI	RE	SERV	/E											W	31-17
10/11	Bengals										II.	NJUREI	RE	SERV	/E											W	27-3
10/18	at Eagles										I	NJUREI	RE	SERV	/E											W	30-28
11/01	Steelers										I	NJUREI	RE	SERV	/E											L	24-28
11/08	at Colts										I	NJUREI	RE	SERV	/E											W	24-10
11/15	at Patriots										I	NJUREI	RE	SERV	/E											L	17-23
11/22	Titans										I	NJUREI	RE	SERV	/E											L	24-30+
12/02	at Steelers										I	NJUREI	RE	SERV	/E											L	14-19
12/08	Cowboys										II.	NJUREI	RE	SERV	/E											W	34-17
12/14	at Browns										I	NJUREI	RE	SERV	/E											W	47-42
12/20	Jaguars										I	NJUREI	RE	SERV	/E											W	40-14
12/27	Giants										II.	NJUREI	RE	SERV	/E											W	27-13
01/03	at Bengals										I	NJUREI	RE	SERV	/E											W	38-3
2020 TO	TALS	2-0	2	2	0	0.0	0.0	0	0	0	0	0	0	0	0	0	0	0	0	0	0	0	0	0	0	11-5	
+ - Overtim	ne																										

2020 GAME-BY-GAME POSTSEASON STATISTICS (RAVENS)

						T.	ACKLE	ES			I	NTERO	EPT	IONS	;	Fl	JMBL	.ES			ST			MIS	SC		
DATE	OPPONENT	P/S	TK	S	Α	SK	YDS	TFL	YDS	QBH	NO	YDS	LG	TD	PD	FF	FR	YDS	TK	S	Α	FF	FR	S	Α	W/L	SCORE
01/10	at Titans											INJUR	ED RE	SER'	VE											W	20-13
01/16	at Bills											INJUR	ED RE	SER'	VE											L	3-17
2020 TO	TAIC		0	Λ	Λ	0 0	0.0	0	0	Λ	Λ		0	Λ	Λ	0	Λ	Λ	0	Λ	Λ	0	Λ	Λ	Λ	1_1	

- Signed a three-year contract with the Ravens on 3/15/21
- Released by the Giants on 3/10/21
- Acquired by the Giants, along with a fifth-round draft pick, from Cleveland, on 3/13/19 in exchange for DE Olivier Vernon and a fourth-round draft choice
- Signed with Cleveland as an unrestricted free agent (Cin.) on 3/9/17
- Originally selected by the Cincinnati Bengals in the first round (27th overall) of the 2012 NFL Draft

— CAREER HIGHLIGHTS —

 Has played in 135 games (134 starts) for Cincinnati (2012-17), Cleveland (2017-18) and the Giants (2019-20)...Also started all four playoff games in which he appeared with the Bengals...Played on a Bengals teams that reached the playoffs in four-consecutive seasons (2012-15) and won 2 AFC North titles

- PERSONAL -

- In 2018, finished as runner up on the CBS TV show "NFL's Most Valuable Performer," doing tricks with his rescue dog, Amber...Ravens kicker Justin Tucker won the competition with a rousing rendition of Luciano Pavarotti's "Ave Maria"
- Brothers Eric and Matt played football at Wisconsin Lutheran College
- He and his wife Sarah, have one daughter, Kaleia Rose

2020: (NEW YORK GIANTS – 16/16)

- Started all 16 games at right guard in 2020, helping the Giants average 110.5 rushing yards per game and produce 13 rushing TDs
- Blocked for a rushing attack that totaled a season-high 190 rushing yards at Sea. (12/6)
- Helped the Giants tally a season-high 386 net yards, while not surrendering a sack, at Cin. (11/29)

2019: (NEW YORK GIANTS - 15/15)

- Started 15 games at right guard in his first season with New York...Was a member of an O-line that helped QB Daniel Jones set a franchise rookie record with 24 touchdown passes and RB Saquon Barkley rush for more than 1,000 yards for the second-consecutive season
- Started at RG for the Giants' season-high 552-yard output, which tied for the fifth-most yards in franchise history, at Was. (12/22)...It also marked the second time in franchise history the Giants tallied at least 300 passing yards and 200 rushing yards in a single game

2018: (CLEVELAND BROWNS – 16/16)

- Started all 16 games for the fourth-consecutive season, blocking on all of Cleveland's offensive snaps...Was named a Pro Bowl alternate...The Browns' O-line did not allow a sack in five of the team's final seven games, permitting an NFL-low 3 sacks during that seven-game stretch (Week 10-17)
- Played in his 100th career game at Hou. (12/2)...Saw action on every offensive snap for an O-line that did not surrender a sack for the third-straight contest for the first time since 1988
- Helped Cleveland rush for a season-high 211 yards and 1 TD on 29 carries (7.3 avg), while also not permitting a sack in the victory vs. Atl. (11/11)...In 2018, Cleveland was one of five teams (Colts twice, Panthers, Patriots, Saints) to rush for over 200 yards and not allow a sack in a game
- Started at RG and played every offensive snap, helping the run game total 208 yards and 3 TDs, at Oak. (9/30)...The 3 rushing TDs marked the most in a game by the Browns since 2014 (twice)
- Helped Cleveland rush for 177 yards in the season opener vs. Pit. (9/9)

2017: (CLEVELAND BROWNS – 16/16)

- Started all 16 games and played on every offensive snap in his first season with Cleveland
- Helped block for a rushing attack that totaled a season-high 201 rushing yards and 2 TDs at Det. (11/12)
- In his Browns debut, started at RG and played every offensive snap vs. Pit. (9/10)

2016: (CINCINNATI BENGALS – 16/16)

- · Started all 16 games at right guard
- Helped block for a rushing attack that totaled 213 rushing yards at Cle. (12/11)
- Helped the Bengals rush for 152 yards and a season-high 3 TDs vs. Was. (10/30)
- Was part of an offense that gained 559 yards, including a season-high 271 on the ground, vs. Cle. (10/23)

2015: (CINCINNATI BENGALS – 16/16, 1/1)

- Started all 16 games and the AFC Wild Card game at right guard...Was a member of an offense that tallied 100-plus rushing yards in 10 games and held opponents without a sack in five games
- Helped block for an offense that registered 321 passing yards and rushed for 4 TDs vs. KC (10/4)...The O-line also did not permit a sack...It marked the second time in franchise history (vs. Dal. — 12/8/1985) Cincinnati totaled at least 300 passing yards and rushed for 4 TDs

70 KEVIN ZEITLER

2014: (CINCINNATI BENGALS – 12/12, 1/1)

- Started 12 regular season games and the AFC Wild Card game at right guard...Contributed to an O-line unit that did not allow a sack until Week 4 of the season and finished third in the NFL with 23 sacks allowed
- Helped the rushing attack gain a season-high 244 yards, marking the most rushing yards in a game by the Bengals since 2004, at Cle. (12/14)

2013: (CINCINNATI BENGALS – 12/11, 1/1)

- Played in 12 regular season games (11 starts) and started the AFC Wild Card game...Helped the Bengals finish tied for sixth in scoring (26.9 ppg) and 10th in the NFL with 368.2 yards per game
- Helped QB Andy Dalton throw for a career-high 5 TDs vs. NYJ (10/27)

2012: (CINCINNATI BENGALS – 16/16, 1/1)

- Started every game at right guard in his rookie campaign...Helped Bengals RB BenJarvus Green-Ellis eclipse 100 rushing yards four times over a five-game span from Week 11-15
- Blocked for a rushing attack that tallied a season-high 221 rushing yards vs. Oak. (11/25)
- Was named to the 2012 PFWA All-Rookie Team

— COLLEGE —

- Played in 43 career games at Wisconsin (36 starts)
- Earned first-team All-America honors as a senior in 2011
- Helped the Badgers to consecutive Big Ten titles and Rose Bowl berths in his junior and senior seasons (2010-11)
- Based on team film study, did not allow a sack in his collegiate career
- Majored in kinesiology

— HIGH SCHOOL —

- Attended Wisconsin Lutheran (Milwaukee, WI) HS, where he started for a team that twice finished 13-1
- Was named Little Ten Conference Linemen of the Year as a senior
- Ranked as the third-best player in Wisconsin and No. 39
 offensive lineman in the nation by Rivals.com...Also ranked
 the fourth-best player in the state and 22nd-best offensive
 lineman in the nation by Scout.com
- Also was a two-year member of the wrestling team and oneyear participant in track & field
- Member of the National Honor Society



— ZEITLER'S COMMUNITY IMPACT —

- Honored first responders on the anniversary of 9/11 by joining firefighters from Engine 3 Ladder 12 Battalion 7 for a dinner at their New York City firehouse (2019)
- Served a nutritious Thanksgiving dinner with Food Bank for New York City at the Community Kitchen in Harlem and made a donation to allow young families from the Supper Klub to receive a Thanksgiving take-home meal kit with a turkey (2019)
- Attended the 2019 Giants Draft Party, thanking season-ticket holders for their support and celebrating the new rookie draft class (2019)
- Joined his fellow offensive linemen to make a donation to host a holiday pizza party for youth from local YCS group homes at the Quest Diagnostics Training Center (2019)
- Packed over 1,000 care packages with front office staff, coaches and teammates that were donated to My Sisters' Place, a safe haven for victims of domestic violence and human trafficking (2019)

				KEVIN ZEITLER'S NFL REGULAR SEASON STATISTICS
				RETHELET ONE RESERVE STATISTICS
DATE	TEAM	GP	GS	
2012	Bengals	16	16	
2013	Bengals	12	11	
2014	Bengals	12	12	
2015	Bengals	16	16	
2016	Bengals	16	16	
2017	Browns	16	16	
2018	Browns	16	16	
2019	Giants	15	15	
2020	Giants	16	16	
NFL TO	TALS	135	134	

70 KEVIN ZEITLER

				KEVIN ZEITLER'S NFL POSTSEASON STATISTICS
DATE	TEAM	GP	GS	
2012	Bengals	1	1	
2013	Bengals	1	1	
2014	Bengals	1	1	
2015	Bengals	1	1	
NFL TOT	ΓALS	4	4	

2020 GAME-BY-GAME REGULAR-SEASON STATISTICS (GIANTS)

ATE OPPONENT	P/S	W/L	S
9/14 Steelers	S	L	
9/20 at Bears	S	L	
19/27 49ers	S	L	
0/04 at Rams	S	L	
0/11 at Cowboys	S	L	
0/18 Washington	S	W	
0/22 at Eagles	S	L	
1/02 Buccaneers	S	L	
1/08 at Washingto	on S	W	
1/15 Eagles	S	W	
1/29 at Bengals	S	W	
2/06 at Seahawks	S	W	
2/13 Cardinals	S	L	
2/20 Browns	S	L	
2/27 at Ravens	S	L	
1/03 Cowboys	S	W	
020 TOTALS	16-16	6-10	



TRANSACTIONS: Jake Breeland was waived by Baltimore and reverted to Reserve/NFI on 8/5/20...Placed on the Non-Football Injury (NFI) list on 7/27/20...Signed with the Ravens as a undrafted rookie free agent on 5/6/20.

PRO: 2020: (with Baltimore – 0/0, 0/0) Spent the entire season on the Reserve/NFI (knee) list.

COLLEGE: Finished fourth all time among Oregon TEs with 1,225 career receiving yards and became just the eighth TE in school history to surpass 1,000 career receiving yards in their career...Finished with career totals of 74 receptions for 1,225 yards and 13 TDs...Secured a reception in 30 career games, including 24 grabs over 20 yards...As a senior in 2019, led Pac-12 TEs with 6 receiving TDs, despite playing just six games...Was also one of only six FBS TEs to have 2 receiving TDs in two different games...Appeared in 12 games (10 starts) as a junior and notched 24 catches for 377 yards and 2 TDs...Ranked third on the team and fourth among Pac-12 TEs in receiving yards...Ranked second on the team with 8 receptions of 20-plus yards...As a sophomore, recorded 18 catches for 320 yards and a team-high 5 TDs (4 of which exceeded 20 yards), which tied for the Pac-12 lead for TDs among TEs...Led the team with 7 catches of 20-plus yards and averaged 17.8 yards per catch, good for fourth in the Pac-12 among players with at least 15 receptions...As a redshirt freshman in 2016, saw action in 11 games...His first collegiate reception went for a career-long 63 yards against Washington State...Graduated with a degree in mathematics.

HIGH SCHOOL/PERSONAL: Prepped at Trabuco Hills (Mission Viejo, CA) HS, where after initially playing ΩB for the Mustangs, he moved to WR and set school records for career TD receptions (22), receiving yards in a single game (208), season (1,028) and career (1,940), and most receptions in one game (14)...His late father, Garrett, played LB at USC and was selected in the 10th round of the 1986 NFL Draft by the Los Angeles Rams...Roomed with Chargers 2020 first-round pick ΩB Justin Herbert in college.



TRANSACTIONS: Devin Gray signed with Baltimore on 6/3/21...Signed to the Falcons' practice squad on 11/23/20...Waived by the Falcons on 9/5/20...Signed to the Falcons' practice squad on 10/23/19...Waived by the Falcons on 8/31/19...Signed by the Falcons to a Reserve/Future contract on 12/31/18...Signed to the Falcons' practice squad on 9/2/18...Originally signed by the Falcons as a rookie free agent following the 2018 Draft.

PRO: 2020: (with Atlanta – 0/0) Spent part of the 2020 season on the Falcons' practice squad. **2019: (with Atlanta – 0/0)** Spent part of the 2019 season on the Falcons' practice squad. **2018: (with Atlanta – 0/0)** Spent the entire 2018 season on the Falcons' practice squad.

COLLEGE: Played in 24 career games for the Bearcats and finished with 86 receptions for 1,304 yards (15.2 avg.) and 8 TDs...As a senior in 2017, played in all 12 games and recorded 28 catches for 444 yards and 3 TDs...In 2016, named UC's Newcomer of the Year after leading the team with 58 receptions for 860 yards and 5 TDs...Became the first UC wideout in 129 years to tally 100-plus receiving yards in his Bearcats' debut with his 111-yard performance against Tennessee-Martin...Prior to Cincinnati, had a two-year stint at Sierra College and totaled 111 receptions for 1,757 yards and 17 TDs...Majored in criminal justice at the University of Cincinnati.

HIGH SCHOOL/PERSONAL: Prepped at Reed (NV) HS, where as a senior he caught 93 passes for 1,329 yards and 17 TDs, en route to being named the region's Offensive Player of the Year... Had 53 receptions for 904 yards and 10 TDs as a junior.

TRANSACTIONS: Jaylon Moore signed a Reserve/Future contract with Baltimore on 1/18/21...Signed to the Ravens' practice squad on 9/6/20...Waived by Baltimore on 9/5/20...Originally signed with the Ravens as a undrafted rookie free agent on 5/5/20.

PRO: 2020: (with Baltimore – 0/0) Spent his entire rookie campaign on Baltimore's practice squad.

COLLEGE: Appeared in 39 games (25 starts) over four seasons for Tennessee-Martin, totaling 92 receptions for 1,492 yards and 18 TDs...As a senior in 2019, played in nine games (seven starts) and tallied 16 receptions for 292 yards and 5 TDs...Missed five games due to injury...Best performance came against Austin Peay, with 5 catches for 87 yards and a career-high 3 TDs...Started in all 11 games for the Skyhawks as a junior, posting career highs for receptions (52), receiving yards (799) and TDs (8)...Set single-game career highs for receptions (8) and receiving yards (180), adding 2 TDs against Tennessee State...Saw action in 10 games (seven starts) in 2017 and recorded 18 receptions for 297 yards and 4 TDs...Appeared in nine games as a redshirt freshman (2016), catching 6 passes for 104 yards and 1 TD...Majored in business and global affairs.

HIGH SCHOOL/PERSONAL: Prepped at Mitchell (Memphis, TN) HS, where he earned Class 2A All-State honors and garnered first-team All-District 16A accolades...Accumulated 53 receptions for 1,147 yards and 15 TDs, while adding another rushing score...Added 15 tackles and 3 INTs on defense...Highlighted by the *Memphis Commercial Appeal* as a "Best of the Preps" honoree in 2014...Helped the West team to a 28-16 win in the eighth annual Toyota East-West Tennessee All-Star Game...In addition to his collegitate football career, Moore was also a member of the UT Martin track and field program as a sprinter.



TRANSACTIONS: Binjimen Victor signed a Reserve/Future contract with Baltimore on 1/18/21...Signed to the Giants' practice squad on 9/6/20...Waived by the Giants on 9/5/20...Originally signed with the Giants as a rookie free agent on 4/28/20.

PRO: 2020: (with NY Giants – 0/0) Spent the entire 2020 season on the Giants' practice squad.

COLLEGE: Played in 47 career games for the Buckeyes and finished with 83 receptions for 1,340 yards (16.1 avg.) and 18 TDs...As a senior in 2019, played in all 14 games and finished with career highs in catches (35) and receiving yards (573), adding 6 TDs...Had a season-high 5 receptions vs. Cincinnati and Rutgers and scored 2 TDs vs. the Scarlet Knights...Set career highs for receiving yards (79) and longest reception (60 yards) vs. Michigan State...In 2018, played in all 14 games and recorded 21 catches for 354 yards and 4 TDs...In 2017, scored a career-best 7 TDs, while playing all 14 games and catching 23 passes for 349 yards...Appeared in five games in 2016, finishing with 4 receptions for 64 yards and 1 TD.

HIGH SCHOOL/PERSONAL: Prepped at Coconut Creek (FL) HS, where as a senior he caught 42 passes for 846 yards and 15 TDs and was named second-team Class 5A All-State and first-team All-Broward County...Was also a U.S. Army All-American bowl participant and consensus four-star prospect (ESPN.com, Rivals.com, Scout.com, 247Sports.com)...Had 44 receptions for 811 yards and 12 TDs as a junior.

TRANSACTIONS: Nigel Warrior signed a Reserve/Future contract with Baltimore on 1/18/21...Signed to the Ravens' practice squad on 9/6/20...Waived by Baltimore on 9/5/20...Signed with the Ravens as a undrafted rookie free agent on 5/5/20.

PRO: 2020: (with Baltimore – 0/0, 0/0) Spent the entire season on Baltimore's practice squad.

COLLEGE: Played in 49 games (38 starts) at safety for the Vols, collecting 239 tackles (144 solo), 7.5 TFL, 18 PD, 5 INTs, 1 sack and 3 FFs...As a senior (2019), started all 13 games at safety, en route to earning *AP* All-SEC first-team honors, All-SEC second-team honors (voted by the coaches) and *PFF College* All-SEC second-team honors...Tied for the SEC lead in INTs (4) and ranked third on the team with 70 tackles (39 solo), adding 2 TFL and 9 PD...Intercepted Alabama QB Tua Tagovailoa and returned it 59 yards to set up a Tennessee TD...Added a team-high 6 tackles (4 solo)...In 2018, was voted a team captain and started all 12 games at safety, ranking second on the Vols with 64 tackles (41 solo), adding 1 TFL and 1 PD...Started all 12 games as a sophomore and finished second on the team and 13th in the SEC in tackles (83)...His 3 FFs tied for fourth in the SEC...Additionally, notched 3 TFLs, 3 PD, 1 sack, 1 INT, 1 FR and blocked a PAT...Returned his first-career INT 70 yards for a TD against Missouri...As a freshman, played in all 12 games (one start) at safety...Had 22 tackles (19 solo) and 1 TFL, earning SEC All-Freshman honors...Majored in sociology at Tennessee.

HIGH SCHOOL/PERSONAL: Prepped at Peachtree Ridge (Suwanee, GA) HS...As a senior in 2016, recorded 30 tackles and 3 INTs, earning U.S. Army All-American and Class 5A first-team All-State honor...Father, Dale Carter, was a two-time All-American DB at Tennessee from 1990-91...He became a four-time Pro Bowler with the Kansas City Chiefs and ended his 14-year NFL career with the Baltimore Ravens (2004-05)...Cousin, Georgia DB J.R. Reed, signed with the Jacksonville Jaguars as an undrafted free agent in 2020.



TRANSACTIONS: Eli Wolf signed a Reserve/Future contract with Baltimore on 1/18/21...Was restored to Baltimore's practice squad on 12/10/20 after a stint on PSIR...Placed on Practice Squad Injured Reserve on 11/3/20...Signed to the Ravens' practice squad on 9/6/20...Waived by Baltimore on 9/5/20...Signed with the Ravens as a undrafted rookie free agent on 5/5/20.

PRO: 2020: (with Baltimore – 0/0, 0/0) Spent the entire season on Baltimore's practice squad.

COLLEGE: Appeared in all 14 games (two starts) as a 2019 graduate transfer for the Bulldogs, finishing with 13 receptions for 194 yards and 1 TD... Awarded co-recipient of the Offensive Newcomer of the Year...In his junior campaign at Tennessee, played in 12 games (seven starts), totaling 5 receptions for 30 yards and 1 TD... Played in nine games and made his first-career start as a sophomore for the Vols, finishing with 3 catches for 48 yards... As a redshirt freshman in 2016, appeared in six games and made his first-career reception against Tennessee Tech... Earned his bachelor's degree in marketing from Tennessee and pursued his master's degree in sport management from Georgia.

HIGH SCHOOL/PERSONAL: Prepped at Minster (OH) HS, where he set the school record for career receptions (124), receiving yards (2,234) and receiving TDs (27) over three varsity seasons (2012-14)...Holds every receiving record for a career, season and game at his high school...Helped Minster win the 2014 Ohio State Division VI Championship...Caught 9 passes, including 3 TDs, for 145 yards in the state title game...Lived with Bills QB Jake Fromm for a period of time while at the University of Georgia...His older brother, Ethan, was also a TE for the Volunteers.

BALTIMORE RAVENS -2021 DRAFT PICKS



NO.	NAME	POS.	HT	WT	AGE	COLLEGE	HOW ACQ.
12	Rashod Bateman	WR	6-1	193	21	Minnesota	D1a '21
99	Odafe Oweh	OLB	6-5	251	22	Penn State	D1b '21
66	Ben Cleveland	G	6-6	357	22	Georgia	D3a '21
21	Brandon Stephens	CB	6-1	213	23	Southern Methodist	D3b '21
16	Tylan Wallace	WR	5-11	193	22	Oklahoma State	D4 '21
29	Shaun Wade	DB	6-1	191	22	Ohio State	D5a '21
59	Daelin Hayes	OLB	6-4	253	23	Notre Dame	D5b '21
38	Ben Mason	TE	6-3	256	22	Michigan	D5c '21



 Rashod Bateman was selected by the Ravens in the first round (27th overall) of the 2021 NFL Draft...Was the first of two Ravens' draft picks (OLB Odafe Oweh, 31st overall) in the round...Declared for the draft following his junior season at Minnesota

— COLLEGE HONORS —

- Third-team All-Big Ten (2020)
- First-team All-Big Ten (2019)
- Third-team All-American by the *Associated Pres*s (2019)
- Biletnikoff Award Finalist (2019)
- Big Ten Richter-Howard Receiver of the Year (2019)
- Minnesota's team MVP (2019)
- Minnesota's Outstanding Offensive Freshman (2018)
- Big Ten Freshman of the Week (2018)

— COLLEGE HIGHLIGHTS —

- Recorded 147 receptions for 2,395 yards (both are the sixthhighest career totals in Minnesota history) and 19 TDs (fifth most in school history)
- Averaged 77.3 receiving yards per game and a 16.3 yardsper-catch clip during his 31-game career
- Posted 10 100-yard receiving games, which stand as the fourth most in Minnesota history
- Caught at least one pass in all 31 games in which he played, marking the fifth-longest streak in school history
- In 2019, when he finished as a Biletnikoff Award (nation's top WR) finalist, registered 60 catches for 1,219 yards (second most in a Minnesota season and a Gophers' sophomore record)
- Also tallied a career-high 11 receiving TDs in 2019, tying for the third most by a Gopher in a single season and marking a sophomore record

- PERSONAL -

- Following the 2020 murder of George Floyd, changed his jersey number from 13 to 0, which he explained represented "zero tolerance for racism"
- Is committed to using his NFL platform to advocate for social justice reform and to help end racism
- Looks up to and tries to emulate his game after NFL wideouts Odell Beckham Jr. and D.K. Metcalf
- Majored in youth studies while attending Minnesota

— NOTE THE QUOTE —

"Rashod brings a style that's really going to complement the guys that are here right now. I think to categorize him as an X or a Z or an inside receiver or an outside receiver is a bit shortsighted. He's going to be able to play inside and outside for us. He's been productive every single year he's played. He's been reliable, available, healthy and pretty vibrant when you really look at the production he's had. He does a lot of things well, and that's hard to find. We're really excited about getting him, and I think we'll be able to use him in a lot of different ways."

- Offensive Coordinator Greg Roman

2020: (MINNESOTA -5/5)

- Recorded 36 receptions for 472 yards and 2 TDs, averaging 94.4 receiving yards per game...Registered at least 100 receiving yards in three of the five games in which he played, earning third-team All-Big Ten honors
- Originally opted out of the 2020 season due to COVID-19 concerns, but then re-joined the team for five games feeling a responsibility to his teammates...After an in-season COVID-19 outbreak within the team, decided to opt out again with two games remaining
- Posted 8 receptions for 111 yards and 1 TD vs. lowa
- Tallied a career-high 10 receptions for 139 yards and 1 TD at Illinois
- Caught 9 passes for 101 yards vs. Michigan

2019: (MINNESOTA – 13/13)

- Tallied 60 catches for 1,219 yards (second most in a Minnesota season and a sophomore record), also nabbing 11 receiving TDs (third most by a Gopher in a season and marking a sophomore record)
- Named the Big Ten's Richter-Howard Receiver of the Year and was a finalist for the Biletnikoff Award (nation's top WR)...Was also tabbed first-team All-Big Ten and earned third-team All-American honors by the Associated Press
- Registered 6 catches for 147 yards and 1 TD against Wisconsin
- Eclipsed 1,000 receiving yards on the season at Northwestern with 7 catches for 78 yards and a career-high 3 TDs
- Recorded 7 catches for a career-high 203 yards and 1 TD vs. Penn State...Also became the second Gopher ever to post 200 receiving yards in a single game, joining Ryan Thelwell (228 yards on 9/14/96)

12 RASHOD BATEMAN

- Crossed 1,000 career receiving yards at Purdue in his 17th-career game, becoming the second-fastest Gopher ever to reach the 1,000-yard mark (Ryan Thelwell, 15 games)...Recorded 6 catches for 177 yards and 2 TDs (47 & 45 yards) in the game
- Made 7 catches for 105 yards and 1 TD at Fresno State

2018: (MINNESOTA – 13/13)

- Set school freshman records in receptions (51) and receiving yards (704), also catching 6 TDs (one shy of tying the school's freshman record)...Made at least 1 reception in all 13 contests and posted two 100-yard receiving games
- Registered 7 catches for 175 yards and 2 TDs (61 & 86 yards) at Illinois...The 175 receiving yards were the second most ever by a Gophers' freshman
- Tallied 4 receptions for 108 yards vs. Indiana, including a 67yard game-winning TD from QB Tanner Morgan with 1:34 left in the fourth quarter

- Caught seven passes including 2 TDs for 65 yards against lowa
- Registered 7 catches for 68 yards and the first TD of his career (17 yards from QB Zack Annexstad) at Maryland
- Made his collegiate debut against New Mexico State and caught 5 passes for 52 yards

— HIGH SCHOOL —

- Prepped at Tift County (Tifton, GA) HS, where he finished his career with 139 catches for 2,364 receiving yards and 26 TDs
- As a senior, set school single-season receiving records with 83 catches for 1,539 yards and 21 TDs, earning first-team All-State honors
- Also lettered in basketball and received multiple Division I college scholarship offers

			RAS	HOD BATE	MAN'S COL	LEGE RECE	IVING/RUS	SHING STA	ATISTICS				
					REC	EIVING		•		RU	SHING		
DATE	TEAM	GP	GS	NO.	YDS	AVG	LG	TD	NO.	YDS.	AVG.	LG	TD
2018	Minnesota	13	13	51	704	13.8	86t	6	0	0	0	0	0
2019	Minnesota	13	13	60	1,219	20.3	66t	11	0	0	0	0	0
2020	Minnesota	5	5	36	472	13.1	39	2	0	0	0	0	0
COLLEG	E TOTALS	31	31	147	2.395	16.3	86T	19	0	0	0	0	0



 Odafe Oweh was selected by the Ravens in the first round (31st overall) of the 2021 NFL Draft...Was the second of two Ravens' picks (WR Rashod Bateman, 27th) in the round...Declared for the draft following his redshirt sophomore season at Penn State

— COLLEGE HONORS —

- First-team All-Big Ten by league coaches (2020)
- Second-team All-Big Ten by *The Associated Press* (2020)
- Second-team All-Big Ten by *Pro Football Focus* (2020)
- Third-team All-Big Ten by Phil Steele (2020)
- Big Ten Freshman of the Week following the Michigan State game (10/26/19)

— COLLEGE HIGHLIGHTS —

- In 24 career games (eight starts), posted 63 tackles (37 solo), 13.5 TFL, 7 sacks, 2 PD and 2 FFs
- In his final season (2020) at Penn State, tallied a career-high 38 tackles (20 solo), including 6.5 TFL and 1 PD
- Collected a career-high 5 sacks, adding 21 tackles, 2 FFs and 1 PD, as a redshirt freshman in 2019

— PERSONAL —

- Ran a 4.36-second 40-yard dash at Penn State's Pro Day
- Comes from a family of Nigerian descent and hopes to one day travel to the country to help with various construction projects...Oweh grew up in New Jersey, but both of his parents are from Nigeria...Father, Henry, was born in Nigeria, while his mother, Tania, moved there when she was 7...Odafe is a name with roots in the Urhobo tribe, Henry's ethnic group, which primarily resides in Southwest Nigeria...The name means "a wealthy individual"
- Was a skilled high school basketball player and didn't start playing organized football until his junior year of high school
- Enjoys drawing as a hobby
- Majored in communication arts and sciences at Penn State
- Name is pronounced: uh-DAH-fay, OH-way

— NOTE THE QUOTE —

"You look at his athletic ability, and just for that very fact, we feel like he's a great fit in our defense. He's an aggressive player. He runs to the ball very fast. He's in the backfield constantly. He's knocking people back into the backfield. He's beating tackles into the backfield. He runs things down from behind. I think he's a perfect fit for our defense."

- Head Coach John Harbaugh

2020: (PENN STATE – 7/7)

- Along with teammate Shaka Toney, became the first Penn State defensive end tandem to receive first-team All-Big Ten honors since Courtney Brown and Brad Scioli (1998)
- Posted a career-high 38 tackles (20 solo), adding 6.5 TFL and 1 PD in all seven starts at defensive end
- Tallied a team-high-tying 9 tackles (including a season-high 6 solo), adding 1.5 TFL and 1 QBH at Nebraska
- Recorded a career-high 10 tackles (5 solo) and a career-hightying 2 TFL vs. Maryland...Became the first Penn State Dlineman with 10-plus tackles in a game since Yetur Gross-Matos (2018)
- Named the coaching staff's Defensive Player of the Week after collecting 2 solo tackles vs. Indiana

2019: (PENN STATE – 13/1)

- Finished the season with 21 tackles (13 solo), a career-high 5 sacks, 2 FFs and 1 PD in 13 games with the Nittany Lions
- Matched a then-career high with 3 tackles (2 solo) at Ohio State
- Recorded 3 tackles and a season-high 2 sacks, adding a career-best 2 FFs (both strip-sacks) at Michigan State...Was named Big Ten Freshman of the Week for his efforts

2018: (PENN STATE – 4/0)

- Appeared in four games as one of 16 true freshmen to make their collegiate debut with the Nittany Lions
- Finished his first season with 4 tackles (all solo), adding 2 sacks
- Played in his first-career game and recorded 3 tackles, 2 sacks and 1 QBH against Kent State

- HIGH SCHOOL -

- Prepped at Blair Academy (Blairstown, NJ), where he twice lettered in football and played basketball
- Named first-team All-Mid-Atlantic Prep League after recording 60 tackles, 13 sacks and 10 TFL as a senior
- Earned second-team All-MAPL honors as a junior after posting 42 tackles, 7 sacks and 5 TFL
- A four-star prospect, Oweh was rated the No. 94 overall prospect, No. 10 defensive end and No. 2 player in NJ by ESPN.com

99 ODAFE OWEH

				0	DAFE	OWEH	'S COLL	EGE DE	FENS	IVE STA	ATISTIC	S							
							TACK	LES					INTERC	EPTIO	NS		Fl	JMBLE:	S
DATE	TEAM	GP	GS	TK	S	Α	TFL	YDS	SK	YDS	QBH	NO	YDS	LG	TD	PD	FF	FR	YDS
2018	Penn State	4	0	4	4	0	2	11	2	11	1	0	0	0	0	0	0	0	0
2019	Penn State	13	1	21	13	8	5	40	5	40	1	0	0	0	0	1	2	0	0
2020	Penn State	7	7	38	20	18	6.5	13	0	0	1	0	0	0	0	1	0	0	0
COLLEG	E TOTALS	24	8	63	37	26	13.5	64	7	51	3	0	0	0	0	2	2	0	0



 Ben Cleveland was selected by the Ravens in the third round (94th overall) of the 2021 NFL Draft... Was the first of two Ravens' picks (CB Brandon Stephens, 104th) in the round

— COLLEGE HONORS —

- Second-team All-America by The Athletic (2020)
- Third-team All-America by the *Associated Press* (2020)
- First-team All-SEC by the Associated Press (2020)
- Three-time SEC Offensive Lineman of the Week (2019-20)

— COLLEGE HIGHLIGHTS —

- Played in 45 career games (25 starts) at Georgia, where in 2020 he developed into one of the SEC's top offensive linemen
- In his first full season as a starter (2020) for the Bulldogs, started all nine regular season games at RG, seeing action on 82% of UGA's offensive snaps
- Was thrice selected as SEC Offensive Lineman of the Week (2019-20)

— PERSONAL —

- He and his fiancée, Kaitlyn Terrell, plan to get married in
- Brother, Ryan, played baseball at Georgia Southern
- Enjoys hunting, bowfishing, landscaping and collects pocketknives
- Aspires to one day learn how to play quitar, in hopes of performing "Simple Man" by Lynyrd Skynrd
- Maiored in social justice at Georgia

— NOTE THE QUOTE —

"Ben Cleveland is a big, physical, road-grading offensive lineman and power-gap-scheme type of guy that really fits us and really fits our identity. We've had a lot of success with guys like him in the past."

- EVP & GM Eric DeCosta

2020: (GEORGIA – 9/9)

- Named second-team All-America by The Athletic, third-team All-America by the AP and first-team All-SEC by the AP
- Earned SEC Offensive Lineman of the Week for the third time in his career after Georgia's win at South Carolina...The Bulldogs racked up a season-best 332 rushing yards in the contest
- Played 82% of UGA's offensive snaps during the regular season...Saw action on 100% of offensive snaps vs. Alabama, Florida and Mississippi State

 Selected as one of three team captains for the game against Missouri

2019: (GEORGIA - 13/7)

- Saw action in 13 games (seven starts) at RG and earned SEC Offensive Lineman of the Week honors vs. Missouri...Also contributed on punt and field goal units...Chosen as preseason third-team All-SEC selection by league media
- Blocked on an O-line that helped clear lanes for RB D'Andre Swift, who amassed 1,218 rushing yards (fifth in SEC) and 7 TDs on the ground

2018: (GEORGIA – 8/4)

- Appeared in eight games (four starts) at RG and participated on punt and field goal units
- Rotated in at RG and was part of an offensive unit that helped produce two 100-yard rushers at Kentucky in RBs D'Andre Swift (156) and Elijah Holyfield (115)
- Helped open running lanes for the Bulldogs to finish tied for seventh in the nation both in rushing first downs (169) and yards per carry (5.9 avg.)
- Selected as one of three captains for the Missouri game

2017: (GEORGIA – 15/5)

- Played in all 15 games (five starts) at RG, also participating on punt and field goal units
- Contributed to an O-line that produced the nation's ninthranked rushing attack (258.4 ypg), finished seventh in yards per carry (5.8 avg.) and tied for fifth in total rushing TDs (42)
- Helped Georgia become one of three FBS programs (Georgia Tech, Navy) to produce two 1,000- yard rushers (Nick Chubb -1,345 & Sony Michel -1,227)
- Helped open running lanes for the Bulldogs to rack up a season-high 432 rushing yards on 54 carries at Vanderbilt

2016: (GEORGIA - 0/0)

- Redshirted as a true freshman and was a member of the scout team
- Recipient of the Michael A. Kahn Family Football Scholarship

- HIGH SCHOOL -

- Prepped at Stephens County (Toccoa, GA) HS, where he earned All-District and All-State honors as a senior and helped lead his team to the playoffs in all four years of his high school career
- Was rated as a four-star prospect and the No. 13 guard in the nation by ESPN.com
- Earned U.S. Army All-American (2016) and MaxPreps secondteam All-American honors in 2015...Also lettered in baseball

 Brandon Stephens was selected by the Ravens in the third round (104th overall) of the 2021 NFL Draft...Was the second of two Ravens' draft picks (G Ben Cleveland, 94th overall) in the round

— COLLEGE HONORS —

- NFLPA Collegiate Bowl Invite (2020)
- National Football Foundation Honor Society (2020)
- American Athletic Conference All-Academic Team (2019)

— COLLEGE HIGHLIGHTS —

- Originally began his collegiate career as a running back at UCLA, where he played three seasons (2016-18), posting 277 rushing yards and 1 TD on 65 carries (4.3 avg.)
- Transferred to SMU in 2019 and switched his position to CB...Over two seasons (2019-20), he recorded 22 PD, including an American Athletic Conference-high 10 in 2020
- Totaled 92 tackles (74 solo) at SMU, adding 3.5 TFL, 1 INT and 1 FR

- PERSONAL -

- Enjoys cooking and playing the saxophone in his spare time
- Is interested in real estate and once interned for a Dallasarea real estate agency called The Blackman Group
- His sister, Chelsea, is a molecular geneticist
- His cousin, Alexis Hornbuckle, won an NCAA women's basketball title (Tennessee) and a WNBA title (Detroit Shock)
- Was an SMU teammate and friend of current Ravens WR James Proche II in 2019
- Graduated with a degree in liberal science from SMU

— NOTE THE QUOTE —

"[Stephens] is a very versatile player. He's a former running back at UCLA, then transferred to SMU. He's played some corner. He's played some safety. [He has] a lot of upside and potential. He's a big guy. He runs very well. He's very physical. He should contribute right away on special teams, and he's the kind of player that we look for."

- EVP & GM Eric DeCosta

2020: (SOUTHERN METHODIST – 10/10)

- Recorded 43 tackles (36 solo), including 1 TFL, and led the American Athletic Conference with 10 PD...Also posted 1 INT. 1 FR and 1 QB hit
- Tallied a career-high 8 tackles (all solo) at Tulsa
- Totaled a season-high 3 PD (matching a career best) in the 30-27 victory vs. Memphis

 Registered his first-career INT and added 5 tackles (4 solo) in the 65-35 win at North Texas

2019: (SOUTHERN METHODIST – 13/13)

- Registered a career-high 49 tackles (38 solo), including 2.5 TFLs, and led the Mustangs with 12 PD, which ranked second in the American Athletic Conference
- Tallied a career-high 9 tackles (7 solo) at Navy, also registering 1 PD
- Recorded 2 PD and 1 tackle at Memphis
- Posted a career-high 3 PD and 4 tackles in the 37-30 victory at Arkansas State

2018: (UCLA - 2/0)

• Played on special teams against Cincinnati and Oklahoma

2017: (UCLA - 12/0)

- Saw action as a reserve RB and on special teams, totaling 182 rushing yards and 1 TD on 46 carries...Also caught 8 passes for 69 yards
- Tallied a career-best 83 rushing yards on 20 carries in UCLA's sixth win, which was bowl-game-clinching victory over Cal...Also scored his first-career TD (1-yard run) in the game
- Registered three games with at least 25 rushing yards

2016: (UCLA - 7/0)

- Saw action as a reserve RB and on special teams, posting 19 carries for 95 yards (5.0 avg.)...Also made 4 catches for 39 vards
- Ran for a season-high 71 yards vs. UNLV
- Registered 2 carries for 18 yards vs. Oregon State

- HIGH SCHOOL -

- Prepped at Plano (TX) HS, where he rushed for 1,389 yards and 15 TDs as a senior to earn All-State honors... Registered seven 100-yard and three 200-yard rushing games that season, adding 11 receptions for 151 yards
- Tallied 1,268 rushing yards and 21 TDs as a junior, after posting 991 rushing yards as a sophomore
- Was a member of the Athletic Director's Academic Honor Roll

21 BRANDON STEPHENS

				BRA	NDON	STEP	HENS'	COLLEC	GE DEF	ENSIVE	STATI	STICS							
							TAC	KLES					INTERC	EPTIO	NS		FU	JMBLES	;
DATE	TEAM	GP	GS	TK	S	Α	TFL	YDS	SK	YDS	QBH	NO	YDS	LG	TD	PD	FF	FR	YDS
2019	SMU	13	13	49	38	11	2.5	4	0	0	0	0	0	0	0	12	0	0	0
2020	SMU	10	10	43	36	7	1	6	0	0	1	1	0	0	0	10	0	1	0
COLLEG	E TOTALS	23	23	92	74	18	3.5	10	0	0	1	1	0	0	0	22	0	1	0

			BRA	NDON STE	PHENS' CO	LLEGE RUS	HING/REC	EIVING S	TATISTICS				
					RU:	SHING		'		REC	EIVING		
DATE	TEAM	GP	GS	NO.	YDS	AVG	LG	TD	NO.	YDS.	AVG.	LG	TD
2016	UCLA	7	0	19	95	5.0	22	0	4	39	9.8	30	0
2017	UCLA	12	0	46	182	4.0	37	1	8	69	8.6	22	0
2018	UCLA	2	0	0	0	0.0	0	0	0	0	0.0	0	0
NFL TO	TALS	21	0	65	277	4.3	37	1	12	108	9.0	30	0



 Tylan Wallace was selected by the Ravens in the fourth round (131st overall) of the 2021 NFL Draft

— COLLEGE HONORS —

- First-team All-Big 12 (2020, 2018)
- First-team All-America (2018)
- Second-team All-Big 12 (2019)
- Second-team All-America (2020, 2018)
- Team Captain (2020)
- Honorable mention Big 12 Offensive Player of the Year (2020)
- Second-team Academic All-Big 12 (2020, 2018)
- Biletnikoff Award Finalist (2018)
- Biletnikoff Award Semifinalist (2020)
- Bob Fenimore Award as the Oklahoma State Team MVP (2018)

— COLLEGE HIGHLIGHTS —

- In 44 career games (30 starts), recorded 205 receptions for 3,434 yards (16.8 avg.) and 26 TDs
- Finished his career ranked second among active FBS players in receiving yards (3,434), third in receiving TDs (26), fifth in receptions (205) and ninth in yards per catch (16.8 avg.)
- Is the 14th OSU player to earn All-America honors in multiple seasons (2020, 2018)
- Posted 14-career 100-yard receiving game, the fifth-most in **OSU** history
- In OSU's career records, ranks fifth in receiving yards, fifth in receptions, sixth in receiving touchdowns, sixth in yards per catch and seventh in receptions per game...Also ranks ninth all-time in Big 12 receiving yards
- In 2019, his 112.9 receiving yards per game ranked first among all receivers from the Power Five conferences and were fourth in the FBS
- Was one of the NCAA's most dominant receivers as a sophomore in 2018, posting 86 catches for 1,491 yards (17.3) and 12 TDs...His receiving yards were second most in all of college football, while his 12 TDs ranked eighth...Led the Big 12 in receiving yards and was second in receptions

— PERSONAL —

- Has a twin brother, Tracin, who also played football at Oklahoma State before injuries forced him to retire
- As infants, he and his brother developed cryptophasia, which is a phenomenon of a language developed by twins that only the two children can understand

- Has been actively involved with volunteering for the My Brother's Keeper program
- Graduated with degrees in business administration and sports management from Oklahoma State
- First name is pronounced: TIE-luhn

— NOTE THE QUOTE —

"Tylan Wallace, just too good of a player for us not to take him. He's a very talented receiver who we saw at the Senior Bowl and quite a bit this past fall."

- EVP & GM Eric DeCosta

2020: (OKLAHOMA STATE – 10/9)

- Played in 10 games and earned first-team All-Big 12 and second-team All-America honors after recording 59 catches for 922 yards (15.6 avg.) and 6 TDs...Tallied three 100-yard performances on the season
- His 922 receiving yards led the Big 12 and ranked 16th nationally
- Recorded 7 receptions for 129 yards and 1 TD against Texas
- Posted season highs in receptions (11) and receiving yards (187), adding 2 TDs vs. Texas... Was named the Big 12 Offensive Player of the Week for his efforts
- Registered 148 receiving yards on 9 catches, adding a season-high-tying 2 TDs at Kansas

2019: (OKLAHOMA STATE – 8/8)

- Earned second-team All-Big 12 honors after hauling in 53 receptions for 903 yards (17.0 avg.) and 8 TDs...Recorded four 100-yard receiving performances
- His 112.9 receiving yards per game ranked first among all receivers from the Power Five conferences and were fourth in
- Posted 8 catches for 131 yards and 1 TD at Iowa State
- Had a season-high 11 receptions for 85 yards and 1 TD at Texas Tech
- Tallied 5 receptions for a season-high 180 yards and a career-high 3 TDs against McNeese State

2018: (OKLAHOMA STATE – 13/13)

- A finalist for the Biletnikoff Award, he was also named firstteam All-Big 12 and an All-American
- Posted 86 catches for 1,491 yards (17.3 avg.) and 12 TDs...Eclipsed the 100-yard receiving mark on seven occasions (fifth most in school history) and twice had over 200 yards
- Ranked second nationally in receiving yards (1,491) and was third in receiving yards per game (114.7)

16 TYLAN WALLACE

- His 63 receptions of 10-plus yards led the nation
- Registered 10 catches for 220 yards and 2 TDs at No. 6 Oklahoma, becoming the first player in school history to post multiple 200-plus yard performances against ranked opponents in the same season
- Posted 8 receptions for 122 yards and 1 TD at Baylor
- Secured 10 receptions for a career-high 222 yards and 2 TDs in the win against No.6 Texas

2017: (OKLAHOMA STATE – 13/0)

- Appeared in all 13 games, recording 7 receptions for 118 yards (16.9 avg.)
- Also saw action at punt returner and as part of the kickoff return unit on special teams
- Recorded a season-high 3 receptions for 49 yards at lowa State

- HIGH SCHOOL -

- Prepped at South Hills (TX) HS, where he was a standout athlete in football, baseball and track
- Wallace finished his prep career by ranking among the Top 15 players in Texas high school football history in career receptions (182), receiving yards (3,760) and receiving TDs (48)
- His twin brother, Tracin, served as their team's quarterback
- Earned an invite to the Under Armour All-America game following his senior season after tallying 56 receptions for 933 yards and 12 TDs...Also posted 16 rushes for 165 yards and 3 TDs
- Named first-team All-State and district Offensive MVP as a junior after posting 59 receptions for 1,493 yards and 20 TDs...Also had 14 rushes for 172 yards and 2 TDs
- Was an academic All-State honoree and part of the honor roll

			TY	LAN WALL	ACE'S COLL	EGE RUSHII	NG/RECEI	VING STA	TISTICS				
					RECE	IVING				RU:	SHING		
DATE	TEAM	GP	GS	NO.	YDS	AVG	LG	TD	NO.	YDS.	AVG.	LG	TD
2017	Oklahoma State	13	0	7	118	16.9	39	0	0	0	0.0	0	0
2018	Oklahoma State	13	13	86	1,491	17.3	56	12	1	6	6.0	6t	1
2019	Oklahoma State	8	8	53	903	17.0	90	8	1	0	0.0	0	0
2020	Oklahoma State	10	9	59	922	15.6	55	6	1	7	7.0	7	0
COLLEG	E TOTALS	44	30	147	3,434	16.8	90	26	3	13	4.3	7	1



 Shaun Wade was selected by the Ravens in the fifth round (160th overall) of the 2021 NFL Draft... Was the first of three Ravens' picks (LB Daelin Hayes, 171st and TE Ben Mason, 184th) in the round

— COLLEGE HONORS —

- Consensus All-American by the Associated Press. The Sporting News, AFCA, ESPN (2020)
- Tatum-Woodson Big Ten Defensive back of the Year (2020)
- First-team All-Big Ten by media and coaches (2020)
- Third-team All-Big Ten by media and coaches (2019)

— COLLEGE HIGHLIGHTS —

- Totaled 91 tackles, 25 PD, 6 INTs, 5 TFL, 2 FFs and 2 sacks in 35 career games (19 starts)
- Became Ohio State's first-ever Tatum-Woodson Big Ten Defensive Back of the Year award winner in 2020.
- Helped OSU's defensive unit generate the nation's No. 6ranked rushing defense (97.6 ypg – min. 8 games) in 2020
- In 2019, was a key member of an Ohio State secondary that produced the nation's No. 1 pass defense (130.7 ypg)...The Buckeyes also allowed the fewest total yards (234.4 ypg) and fourth-fewest points (13.7 ppg) in the FBS

- PERSONAL -

- Started a campaign in his hometown of Jacksonville, FL. called "Cleats On Ground," which aims to mentor youth in the community by visiting schools, juvenile facilities and other local organizations
- Used his vertical jump performance from his NFL Pro Day to help raise money for "Warrick Dunn Charities," which donates funds to victims of domestic abuse
- Lives by the acronym "B.L.I.C." (Balling Like I'm Coby) in honor of his late childhood friend Coby Wright
- In the summer of 2019, was one of three OSU players who received two-day externship at the WWE Headquarters in Orlando, FL, where he learned the ins-and-outs of the professional wresting business
- Played on a national championship Pop Warner football team and competed on elite EYBL basketball programs when he was vounger
- One of his favorite books is Tim Tebow's "Shaken: Discovering Your True Identity in the Midst of Life's Storms"
- Grandfather, Curtis Green, played nine NFL seasons as a DT for the Detroit Lions (1981-89)
- Graduated with a degree in sports industry from Ohio State

- NOTE THE QUOTE -

"Shaun Wade is a nickel corner and a slot corner, and two years ago, really excelled as one of the best corners in football. We're excited to get him. He's played a lot of good football in a very good conference."

- EVP & GM Eric DeCosta

2020: (OHIO STATE – 8/8)

- Named consensus All-American and first-team All-Big Ten after playing in all eight games...Finished third on the team with 35 tackles (24 solo), while also leading OSU with 6 PD. including 2 INTs (one returned for a TD)
- Recorded 5 tackles, including 1 TFL, and 1 PD in the 2021 CFP National Championship game against Alabama
- Tallied a season-high 9 tackles (7 solo) in the Sugar Bowl vs. Clemson, helping the Buckeyes claim a berth to the 2021 CFP National Championship game
- Registered his first-career INT-TD, a 36-yard return, at No. 9 Indiana to help secure a 42-35 victory

2019: (OHIO STATE – 13/13)

- Started all 13 games, collecting 25 tackles (16 solo), 4 TFL, 9 PD, 2 sacks, 1 FF and 1 INT...Was selected third-team All-Big Ten by media and coaches
- Recorded 1 tackle and a season-high-tying 2 PD at Northwestern
- Tallied a season-high 5 tackles (3 solo) vs. Michigan State

2018: (OHIO STATE - 14/2)

- Appeared in 14 games, producing 31 tackles (27 solo), a career-high 3 INTs, 10 PD, 1 FF and blocked 1 FGA
- Recorded his second-career INT at Michigan State, returning it for 12 yards
- · Posted 2 tackles, 1 PD and forced his first-career fumble in a 30-14 win vs. Minnesota

2017: (OHIO STATE – 0/0)

• Redshirted as a true freshman

— HIGH SCHOOL —

- Prepped at Trinity Christian Academy (Jacksonville, FL), where he helped his team win four-consecutive state championships
- Finished his 2016 senior season with 63 tackles, 9 PD and 7 INTs, including 2 returned for TDs
- Named the 2017 Gatorade Player of the Year and the 2017 Lockheed Martin Defensive Back of the Year, also garnering the American Family Insurance All-USA Defensive Player of the Year (2016) by USA Today Sports... Also earned U.S. Army All-American honors (2016)

29 SHAUN WADE

• Was rated as a five-star prospect and had national rankings by ESPN.com (No. 6), 247Sports.com (No. 17) and Rivals.com (Ńo. 24)

					S	HAUN	WADE	'S COL	LEGE !	STATIS	TICS								
							TAC	KLES					INTERC	EPTIO	NS		FU	MBLES	;
DATE	TEAM	GP	GS	TK	S	A	TFL	YDS	SK	YDS	QBH	NO	YDS	LG	TD	PD	FF	FR	YDS
2017	Ohio State	0	0	0	0	0	0	0	0	0	0	0	0	0	0	0	0	0	0
2018	Ohio State	14	0	31	27	4	0	0	0	0	0	3	12	0	0	10	1	0	0
2019	Ohio State	13	13	25	16	9	4	18	2	14	0	1	0	0	0	9	1	0	0
2021	Ohio State	8	7	35	24	11	1	2	0	0	0	2	36	0	1	6	0	0	0
COLLEG	E TOTALS	35	19	91	67	24	5	20	2	14	0	6	48	0	1	25	2	0	0



- KEY TRANSACTIONS -

 Daelin Hayes was selected by the Ravens in the fifth round (171st overall) of the 2021 NFL Draft...Was the second of three Ravens' picks (DB Shaun Wade, 160th and TE Ben Mason, 184th) in the round

— COLLEGE HONORS —

- Team Captain (2020)
- Freddie Solomon Community Spirit Award Winner (2020), honoring a collegiate football player who has impacted the lives of others through giving and community service
- Jason Witten Collegiate Man of the Year Finalist (2020), recognizing exemplary leadership both on and off the field
- All-ACC Honorable Mention (2020)
- Mayo Clinic Comeback Player of the Year Semifinalist (2020), honoring those who overcame injury and illness to excel on the field
- Wuerffel Trophy Watch List (2020), honoring college football's most impactful leaders in community service
- Reese's Senior Bowl Top 250 (2020)
- ACC Top Six for Service Award Winner (2019-20), recognizing those who have shown a commitment to community service

— COLLEGE HIGHLIGHTS —

- Totaled 95 tackles (54 solo), 20.5 TFL, 9 sacks, 5 FRs, 3 FFs, 4 PD and 1 INT in 53 career games (24 starts) over five seasons at Notre Dame
- Was named ACC Defensive Lineman of the Week and Pro Football Focus Defensive MVP of the Week after totaling 2 sacks and 2 FFs in the 31-13 win at Georgia Tech (2020)...Both were single-game career-high marks...Hayes' 2 FFs tied for the most in a single game among all FBS players in 2020
- In 2018, appeared in 12 games (one start), totaling a career-high 31 tackles (15 solo), 5 TFL, 2 sacks, 1 FF, 1 FR and 1 PD

- PERSONAL -

- Earned a degree in film, television and theatre from Notre Dame
- Cites his mother, Lakeshia Neal, who had him at 19 years old, as his inspiration
- The Baltimore Ravens were his favorite childhood NFL team, because enjoyed watching Ray Lewis, Ed Reed and Terrell Suggs play
- Involved in the Robinson Community Learning Center in South Bend, IN, teaching a twice-weekly class at the center and working with fourth- and fifth-graders on how to resolve conflicts in a healthy manner

 Other volunteer efforts while at Notre Dame include: Food Bank of Northern Indiana (weekly in 2018); South Bend Center for the Homeless (weekly 2018-19); Boys & Girls Club of St. Joseph County (weekly in 2018); facilitator at Notre Dame Summer Bridge Program (2019), helping new freshman student-athletes begin college; Kindness to Prevent Blindness, helping underprivileged youth get eye exams and glasses; ambassador for Irish Strong mental health initiative for student-athletes; a representative for Fighting Irish Fight for Life program, which sees teams adopt children fighting a rare disease; volunteer to read weekly at Studebaker Elementary School (first-graders); and mentor at the South Bend Juvenile Detention Center

— NOTE THE QUOTE —

"Daelin Hayes is a guy that really fits our scheme and fits our defense. He's a great person, has a great motor and was productive. He can be used in a lot of different ways, and he gives Coach [Don] Martindale another player who can do multiple things very well."

- EVP & GM Eric DeCosta

2020: (NOTRE DAME – 12/11)

- As a senior and team captain, produced 17 tackles (12 solo), 6 TFL, 3 sacks, 1 INT, 2 FFs, 1 FR and 1 PD...The Irish completed a 10-0 regular season, securing a berth in the ACC Championship game for the first time in Notre Dame history
- Helped the Irish rank in the FBS Top 15 in third-down defense (second), rushing defense (seventh), total defense (13th) and scoring defense (13th)
- Started in the CFP Semifinal at the Rose Bowl and in the ACC Championship game
- Posted his first-career INT (returned 13 yards) in the 41-25 regular season finale win over Syracuse
- Notched 2 tackles and 1 PD in the 31-17 win at No. 19 North Carolina
- Started and posted 1 sack and 2 TFL in the 47-40, double-OT win vs. No. 1 Clemson...Hayes' sack came on Clemson's final possession of the second OT, forcing a third-and-24...The Tigers were unable to convert on third and fourth down, sealing the victory for Notre Dame
- Named ACC Defensive Lineman of the Week and Pro Football Focus Defensive MVP of the Week after he totaled 2 sacks and 2 FFs in the 31-13 win at Georgia Tech...Both were single-game career highs

2019: (NOTRE DAME – 4/0)

 Played in the first four games of the season before suffering a season-ending shoulder injury against Virginia...Finished with 6 tackles (5 solo), 3 TFL, 1 sack and 1 FR

59 DAELIN HAYES

- Notched 4 tackles (3 solo), including 2 TFL, vs. New Mexico
- Recorded a sack and FR in the season-opener at Louisville

2018: (NOTRE DAME – 12/1)

- Appeared in 12 games (one start), totaling a career-high 31 tackles (15 solo), 5 TFL, 2 sacks, 1 FR and 1 PD
- Recorded 4 tackles (2 solo) and 1 sack vs. Syracuse
- Recovered a fumble in the home finale against Florida State
- Tied his single-game career high with 7 tackles (all solo), while also producing a half-sack at Northwestern
- Set a career high with 7 tackles (4 solo), including 2 TFL, in the win at Wake Forest

2017: (NOTRE DAME – 13/12)

- Played in all 13 games (12 starts), totaling 30 tackles (17 solo), 6.5 TFL, 3 sacks, 2 FRs and 1 PD...Helped Notre Dame's defense improve by at least 20 spots in FBS rankings in third-down conversion percentage, INTs, rushing defense, scoring defense, defensive passing efficiency, sacks, TFL and takeaways
- The Fighting Irish were the last team in the FBS to surrender more than 20 points in a game, not doing so until their ninth contest

- Collected a TFL in five-consecutive games, including back-toback games with a sack (North Carolina and USC)
- Notched a FR against both Georgia and Michigan State

2016: (NOTRE DAME – 12/0)

- Played in all 12 games, recording 11 tackles (5 solo), 1 FF and 1 PD
- Tallied a season-high 3 tackles (1 solo) and 1 FF at North Carolina State

— HIGH SCHOOL —

- Prepped at Skyline (Ann Arbor, MI) HS, where his senior season was cut short due to a shoulder injury...Before moving back to Michigan and attending Skyline as a senior, he played his junior season at St. Bonaventure (Ventura, CA) HS...Began his high school career at St. Mary's Prep (Orchard Lake, MI) HS
- Was the state of Michigan's only five-star recruit in 2016
- Played in the 2015 U.S. Army All-American Bowl in San Antonio, TX, and Nike's 2015 "The Opening" in Beaverton, OR
- Named as Michigan's No. 4-ranked player by 247Sports, No. 8-ranked player by Scout.com, No. 5-ranked player by ESPN.com and No. 1-ranked player by Rivals.com

				L	JAELII	N HAY	'ES' CO	LLEGE	DEFEN	SIVE S	TATIST	ICS							
							TAC	KLES					INTER	CEPTION	S		FU	IMBLES	;
DATE	TEAM	GP	GS	TK	S	Α	TFL	YDS	SK	YDS	QBH	NO	YDS	LG	TD	PD	FF	FR	YDS
2016	Notre Dame	12	0	11	5	6	0	0	0	0	0	0	0	0	0	1	1	0	0
2017	Notre Dame	13	12	30	17	13	6.5	27	3	18	4	0	0	0	0	1	0	2	0
2018	Notre Dame	12	1	31	15	16	5	21	2	15	6	0	0	0	0	1	1	1	0
2019	Notre Dame	4	0	6	5	1	3	11	1	7	0	0	0	0	0	0	0	1	0
2020	Notre Dame	12	11	17	12	5	6	32	3	19	3	1	13	13.0	0	1	2	1	0
COLLEG	E TOTALS	53	24	95	54	41	20.5	95	9	59	13	1	13	13.0	0	4	4	5	0



 Ben Mason was selected by the Ravens in the fifth round (184th overall) of the 2021 NFL Draft... Was the last of three Ravens' picks (DB Shaun Wade, 160th and OLB Daelin Hayes, 171st) selected in the round

— COLLEGE HONORS —

- Three-time Academic All-Big Ten selection (2018-20)
- 2021 NFF Hampshire Honor Society member
- Two-time Michigan Toughest Play of the Year award winner (2017 & 2019)

— COLLEGE HIGHLIGHTS —

- Carried the ball 37 times for 87 yards and 9 TDs...Also caught 3 passes for 32 yards and 1 TD during his Michigan career
- Played in 45 games (four starts one at DT, one at H-back and two at FB) over four seasons
- Became the first Wolverine to score 3 TDs in the first half of a game since Denard Robinson (vs. SDSU, 2011) against Nebraska (2018)
- Recorded 14 career tackles (7 solo) for the Michigan defense
- Two-time recipient of the team's "Toughest Player of the Year" award (2017, 2019) as voted by his teammates
- Participated in the 2021 Reese's Senior Bowl

— PERSONAL —

- Nicknamed "Bench" in high school after his bench press prowess
- His brother, Dan, is a junior running back at Ithaca College
- Son of Robert and Denise Mason
- Graduated with a degree in business administration from Michigan
- Maintained a 3.78 GPA at Newtown High School

— NOTE THE QUOTE —

"Ben Mason just really epitomizes what Ravens football is about. He's a tough, physical guy, who is versatile and plays multiple positions. We had a chance to really watch him quite a bit over the years. We know what he's about. He's our kind of football player, and we're excited about him."

- EVP & GM Eric DeCosta

2020: (MICHIGAN – 6/1)

- Appeared in all six games as an H-back/tight end and played on special teams
- Elected as one of seven team captains
- Caught 2 passes for 17 yards and 1 TD on the season

- Started at fullback and caught a 9-yard pass against Michigan State
- Shared Offensive Player of the Week honors with three running back teammates for the group's 256-yard rushing performance at Minnesota...Caught an 8-yard TD pass playing H-Back, his first-career receiving score, and blocked for several TDs

2019: (MICHIGAN – 13/1)

- Earned Michigan's Toughest Player of the Year award (for the second time), as voted by his teammates
- Appeared in all 13 games (one start at DT)
- Tallied 7 tackles (2 solo) and 1 carry for 3 yards...Began the season on defense before returning to offense midway through the campaign
- Played fullback and recorded 1 tackle on special teams in the Vrbo Citrus Bowl against Alabama

2018: (MICHIGAN – 13/1)

- Appeared in all 13 games at FB and on special teams...Recorded 33 rushing attempts for 80 yards and 7 TDs...Also caught 1 pass for 15 yards and tallied 5 tackles (3 solo) on defense
- Earned Special Teams Player of the Week honors for his performance against Penn State
- Registered 5 carries for 12 yards and 1 TD, adding 1 catch (first career) for 15 yards vs. Maryland
- Posted a career-high 3 TDs on a career-best 6 carries for 18 yards against Nebraska

2017: (MICHIGAN – 13/1)

- Earned Michigan's Toughest Player of the Year award, as voted by his teammates
- Named Co-Special Teams Player of the Game in the victory over Minnesota
- Contributed on special teams in all 13 games and played nine at FB, scoring 2 TDs with 4 rushing yards...Posted 2 solo tackles on special teams
- Registered a 1-yard TD on his first-career carry at Wisconsin


— HIGH SCHOOL —

- Prepped at Newtown (CT) HS, where he played on both sides of the ball...Led the Nighthawks to a 10-1 record and a Class LL playoff appearance his senior year
- Ran the ball 80 times for 719 yards and 11 TDs, while tallying 15 catches for 188 yards and 3 TDs as a senior...Also recorded 63 tackles, 32 INTs (one returned for a TD) and 2 FFs

38 BEN MASON

- Rated a four-star prospect, the No. 3 player in Connecticut and the No. 29 OLB prospect nationally by *ESPN.com*
- Was a 2016 Walter Camp All-Connecticut selection, 2016 Connecticut Gatorade Player of the Year and 2016 Defensive Player of the Year in Connecticut, as named by *USA Today*

				BEN MASO	N'S COLLE	GE RUSHIN	G/RECEIV	ING STAT	ISTICS				
					RUS	SHING		1		REC	EIVING		
DATE	TEAM	GP	GS	NO.	YDS	AVG	LG	TD	NO.	YDS.	AVG.	LG	TD
2017	Michigan	13	1	3	4	1.3	2	2	0	0	0.0	0	0
2018	Michigan	13	1	33	80	2.4	6	7	1	15	15.0	15	0
2019	Michigan	13	1	1	3	3.0	3	0	0	0	0.0	0	0
2020	Michigan	6	1	0	0	0.0	0	0	2	17	8.5	9	1
COLLEG	E TOTALS	45	4	37	87	2.4	6	9	3	32	10.7	15	1





BALTIMORE RAVENS 2021-ROOKIE FREE AGENTS

NO.	NAME	POS.	HT	WT	AGE	COLLEGE
68	Ealy, Adrian	T	6-6	321	22	Oklahoma
91	Kelly, Xavier	DT	6-6	306	23	Arkansas
18	McCrary, Nate	RB	6-0	213	22	Saginaw Valley
83	Poljan, Tony	TE	6-7	251	24	Virginia
69	Sarell, Foster	T	6-6	322	23	Stanford
64	Swann, Jovan	DT	6-2	291	23	Indiana
15	Verity, Jake	K	6-2	197	23	East Carolina
53	Wade, Barrington	ILB	6-1	232	23	lowa
47	Washington, Ar'Darius	S	5-8	176	21	Texas Christian



— COLLEGE —

- Played in 28 games (23 starts) at Oklahoma, taking most of his reps at RT during his four-year (2017-20) career...Member of four Big 12 championship teams and three College Football Playoff squads over four seasons
- During his two years as a starter (2019-20), OU ranked second nationally in pass efficiency rating (179.8), fourth in total offense (518.8 ypg), fifth in points per game (42.5) and eighth in yards per rush (5.4)
- Helped established one of the most dominant run games in college football during his tenure, as the Sooners' 5.9 yards-per-carry average from 2018-20 ranked No. 2 in the nation
- As a senior in 2020, started each of OU's 11 games (10 at LT and one at RT) and was named a second-team All-Big 12 selection by the league's coaches and media...Blocked for an offense that led the Big 12 in points per game (43.0) and yards per game (494.7)
- Played in 12 games (all starts at right tackle) as a junior in 2019, earning second-team All-Big 12 honors by the league's coaches...Blocked for an offense that averaged the third-most yards per game in the country (537.8) and posted an FBS-high 8.0 yards per play
- In 2018, after redshirting in 2017, appeared in five games in a backup role at tackle...Helped block for an offense that ranked No. 1 nationally in points per game (48.4)...OU's offensive line won the Joe Moore Award, recognizing the toughest, most physical offensive line in the country
- Graduated with a degree in planned intercultural communications

- HIGH SCHOOL/PERSONAL -

- Prepped at East Ascension (Gonzales, LA) HS, where he earned All-Metro and Class 5A All-State honors as a senior
- Named a 3A All-State honoree and All-Metro pick as a junior at University Laboratory (Baton Rouge, LA) HS...The high school sits
 on LSU's campus
- Ranked as a four-star recruit by ESPN.com, Rivals.com and Scout.com and a three-star prospect by 247Sports.com
- Chose Oklahoma over Arizona, LSU, Michigan and others



— TRANSACTIONS —

• Waived (injured) by Baltimore and reverted to Injured Reserve on 6/1/21...Originally signed as a rookie free agent with the Ravens on 5/1/21

— COLLEGE —

- Played in nine games at Arkansas in 2020, when he notched 8 tackles (3 solo), 1 TFL, 1 sack and 2 QBHs...Made his first-career start at Texas A&M and recorded 1 tackle
- Prior to Arkansas, spent four seasons at Clemson (2016-19), where he totaled 26 tackles, 2.5 TFL, 2.5 sacks, 1 FF and 1 FR over 256 career snaps with the Tigers...Was a member of two National Championship-winning teams and four ACC Championship teams
- In his final year at Clemson (2019), notched 9 tackles, a half-sack, 2 PD and 1 FR in 10 games...Made a tackle vs. No. 22 Virginia in the ACC Championship Game...Was an ACC Honor Roll selection
- Transitioned from DE to DT prior to the start of the 2018 season...Totaled 9 tackles, 1 TFL, 1 sack and 1 FF in 10 games
- After redshirting in 2016, played in eight games, tallying 8 tackles, 1 TFL and 1 sack in 2017
- Graduated from Clemson with a degree in sports communication

ROOKIE FREE AGENTS

- HIGH SCHOOL/PERSONAL -

- Prepped at East (Wichita, KS) HS, where he tallied 72 tackles (39 solo), 12 TFLs and 8.5 sacks as a senior in just nine games
- Was also a standout basketball player at East HS, where he was a three-year starter...Started at center on the East High School 6A State Championship team in 2015
- Named a four-star overall football prospect, the No. 19 DE and No. 154 overall prospect in the nation by *ESPN.com.*...Rated No. 1 prospect in Kansas by *ESPN.com.*...Played in the U.S. Army All-American game in 2016
- Is an incredibly talented artist and illustrates with either a pencil and paper or on his tablet...Has designed logos and tattoos for his teammates
- While at Clemson, completed micro-internships at Adobe (2019) and WH Trucking (2018)



— COLLEGE —

- Played 33 career games (11 starts) at SVSU, recording 377 carries for 1,889 yards (5.0 avg.) and 28 TDs...Also posted 12 receptions for 150 yards and 1 TD, adding 9 KORs for 123 yards
- In 2020, SVSU's season was cancelled due to the COVID-19 pandemic
- During his junior campaign in 2019, started all 11 games, totaling 167 rushes for a career-high 1,060 yards (6.3 avg.) and 10 TDs...Also recorded 2 receptions for 46 yards...Earned first-team All- Great Lakes Intercollegiate Athletic honors after ranking second in the conference with 96.4 rushing yards per game
- As a sophomore in 2018, appeared in 11 games, rushing 137 times for 520 yards and a team-high 11 TDs...Ranked third in the conference in rushing TDs (11) and ninth on the program's all-time single-season rushing TD list
- During his true freshman campaign (2017), appeared in 11 games, recording 73 rushes for 309 yards and a team-high 7 TDs...Also recorded 4 receptions for 31 yards and had 9 KORs for 123 yards
- McCrary is the first SVSU football student-athlete to sign with an NFL team since the Ravens signed LB Michael Alexander in 2019
- Majored in health sciences with the intention of becoming a chiropractor

— HIGH SCHOOL/PERSONAL —

- Prepped at Reeths-Puffer (Muskegon, MI) HS, where he lettered in football and track
- Was a three-year starter with the Rockets and finished with 17 TDs as a running back, while adding 3 KOR-TDs
- Earned All-State honors in track & field four times (200, 400 relay, twice in the 800 relay) and graduated as the school's record-holder in four events (200, 400 relay, 800 relay, 1600 relay)
- Volunteered in 2020 with Samaritan's Purse in Rockport, TX, to rebuild homes for those impacted by Hurricane Harvey and in Midland, MI, to help clean up homes for renovations after the area was devastated by a historic flood



— COLLEGE —

- Finished his only season at Virginia ranking No. 8 all time in career receiving TDs (6) by TE and tied for No. 2 on UVA's single-season TDs list by a TE...His 38 receptions rank seventh most in the program's single-season history by a TE, while his 411 receiving yards also tied for seventh most by a TE
- Appeared in all 10 games (eight starts) at UVA in 2020, recording 38 receptions for 411 yards and 6 TDs...Finished seventh in the nation among tight ends with 38 receptions and 6 TDs...Accepted an invitation to the 2021 Reese's Senior Bowl
- Prior to Virginia, played at Central Michigan, where he earned second-team All-Mid-American Conference honors as a junior in 2019...Started 12 games and caught 33 passes for 496 yards and 4 TDs, averaging 15.0 yards per reception...Reeled in a season-long 53-yard reception at Bowling Green
- Played in all 12 games (five starts), splitting the 2018 season between quarterback and tight end as a sophomore with the Chippewas...Rushed for 123 yards on 64 carries and 1 TD...Grabbed 7 passes for 125 yards and 2 TDs, averaging 17.9 yards per catch...Completed 76-of-147 passes for 625 yards and 2 TDs
- As a redshirt freshman, appeared in all 12 games at QB, where he completed 13-of-21 passes for 78 yards and rushed for 125 yards on 27 carries
- · Redshirted the 2016 season
- Earned a degree in finance at Central Michigan

- HIGH SCHOOL/PERSONAL -

- Prepped at Lansing Catholic (MI) HS, where he completed 390-of-670 attempts for 6,090 yards and 58 TDs during his career...Also rushed for 3,118 yards and 58 TDs on 500 carries...Helped lead the team to two district championships, two regional titles, a state championship game appearance and a state semifinal berth
- Was named the 2016 Michigan High School Gatorade Player of the Year
- Was also a standout basketball player who scored more than 1,000 career points...Was a four-time All-League selection in basketball...Named to the Mr. Basketball Watch List prior to his senior season
- Earned varsity letters in football, basketball and track & field
- Was named the No. 17 overall football prospect in Michigan by the *Detroit Free Press*
- Son of Amy and Rick Poljan... Has three brothers, Buddy, David and Bo, and three sisters, Hillary, Rebecka and Mary
- Last name is pronounced: POLE-jan



— COLLEGE —

- Played in 34 games (17 starts), seeing most of his action at RT over four seasons (2017-20) at Stanford...Blocked for a Cardinal squad that reached the Sun Bowl in 2018 and Alamo Bowl in 2017
- Started all six games in which he appeared at RT as a senior in 2020...Helped block for an offense that averaged the third-most yards per game (420.5) in the Pac-12
- As a junior in 2019, started 11 games at RT and was named All-Pac-12 honorable mention...Part of an O-line that helped the Cardinal average 262.4 passing yards per game, ranking fourth in the Pac-12
- Appeared in only three games as a sophomore in 2018 after suffering an injury in the second game of the season...Stanford averaged the second-most passing yards in the Pac-12 (273.1) and defeated Pittsburgh in the Sun Bowl

ROOKIE FREE AGENTS

- As a freshman (2017), saw action in all 14 games...Helped the Cardinal finish 9-5 and reach the Alamo Bowl
- Graduated from Stanford with a degree political science

— HIGH SCHOOL/PERSONAL —

- Prepped at Graham-Kapowsin (Graham, WA) HS, where he served as a two-time team captain
- Was also a four-time winner of the school's High GPA Achievement Award
- Was the nation's top-ranked offensive tackle by Scout.com, No. 2 by PrepStar, No. 3 by Rivals.com and No. 4 by 247Sports.com and ESPN.com
- Also competed in track and basketball and credits basketball for his quick feet on the football field
- When he was younger, wrote in a time capsule letter that Stanford was his dream school
- Has Korean roots



— COLLEGE —

- Played in 47 games (22 starts) over three years at Stanford (2017-19) and one year (2020) at Indiana...Recorded 89 tackles (51 solo), 11.5 sacks, 1 INT, 2 FFs, 1 FR and 4 PD during his collegiate career
- Appeared in all eight games (one start) as a grad student at Indiana in 2020... Finished with 4 tackles (2 solo), 3 QBHs and 1 PD
- Played in 12 games (nine starts) as a senior at Stanford in 2019...Notched 32 tackles (21 solo), a career-high 5.5 sacks, 8 TFL, 1 FF, 1 PD and 1 FG block...Recorded 2 sacks, a career-high 3 TFL and 1 FG block, earning the Frank Rehm Award vs. California, which recognizes the most outstanding players in the "Big Game"
- Saw action in 13 games (10 starts) as a junior in 2018, recording 28 tackles (16 solo), 4.5 sacks, 7 TFL, 1 FR and 2 PD, en route to earning All-Pac-12 honorable mention...Delivered 7 stops (5 solo) and 1 sack at No. 20 Oregon...Recorded a pair of sacks and 2.5 TFL vs. San Diego State
- Played in all 14 games (two starts) as a sophomore, tallying 25 tackles (12 solo), 1.5 sacks, 3.5 TFL, 1 INT and 1 FF...Netted 6 tackles (5 solo) in the Pac-12 Championship Game vs. USC...Made his first-career INT in his collegiate debut vs. Rice...Earned Pac-12 All-Academic second team honors
- Did not see action as a freshman in 2016
- Graduated with a human biology degree from Stanford University in 2020...Is currently pursuing a graduate degree at Indiana University's Kelley School of Business

— HIGH SCHOOL/PERSONAL —

- Prepped at Center Grove (Greenwood, IN) HS, where he finished with 64.5 tackles, 16.5 TFL, 6.5 sacks, 1 FF and 1 TD
- Led his high school program to four conference titles and the 2015 state title...Was a two-time first-team All-State and All-Conference selection, and Indiana's Defensive Player of the Year in 2015...Ranked the No. 5 prospect in Indiana by *ESPN.com* and the No. 34 defensive tackle nationally by *Scout.com*
- Enjoys cooking in his free time



— COLLEGE —

- Finished as East Carolina University's all-time leader in points scored (352), connecting on 74-of-98 (75.5%) FGAs and 130-of-133 (97.7%) PATs
- Connected on 14-of-21 (66.6%) FGAs and 30-of-31 PATs in 2020...Was named to the Lou Groza Award watch list, recognizing the nation's top kicker
- In 2019, connected on a 24-of-29 (82.8%) FGAs, marking the most field goals (24) in ECU single-season history...Recorded a team-high 105 points, drilling 19-of-20 FGAs inside 40 yards and all 33 of his PATs, en route to being named a Lou Groza Award semifinalist...Also earned All-American Athletic Conference honors with a first-team selection by *Phil Steele* and second-team selection by league coaches
- In 2018, converted on 19-of-21 (90.5%) FGAs, marking the fourth-highest success rate among all FBS kickers, and 27-of-28 PATs...Was a perfect 13-of-13 on FGAs inside 40 yards...Notched a team-high 84 points and earned first-team All-AAC recognition
- Was the Pirates' leading scorer (83 points) during his sophomore campaign in 2017...Connected on 16-of-25 (64.0%) FGAs and a near-perfect 35-of-36 PATs...Registered three double-digit scoring performances and hit a career-high two 50-plus-yard field goal tries on the year
- Saw action in two games as a true freshman in 2016...Made 1-of-2 FGAs and all 5 PATs on the year
- Earned his bachelor's degree in construction management with a minor in business from East Carolina...Was selected to the ECU honor roll in the fall semester from 2016-19, and earned a Dean's List designation during the spring from 2017-20

— HIGH SCHOOL/PERSONAL —

- Prepped at Bremen (GA) HS, where he served as the team's top placekicker, punter and kickoff specialist
- Was officially credited with a 63-yard FG, which then-ranked as the third longest FG in Georgia High School Association (GHSA) history and the 11th-longest nationally (according to *USA Today* High School Sports)
- Earned national distinction from numerous kicking and punting camps, including "Event Elite" status by ChrisSailorKicking.com, which also listed him as one of the top kicker/punter combo prospects in the country...Captured the "Last Man (PK) Standing" and "Punting Champion" honors during the 2014 com Southern Invitational Showcase...Captured the FG title at the 2014 Georgia Fall Camp and was a top punting finalist at the 2015 and 2016 Vegas XXVI and XXVII events, respectively
- Also lettered in soccer at Bremen



— COLLEGE —

- Played in 33 career games (four starts) for the Hawkeyes, collecting 23 tackles (11 solo), 1 sack, 1.5 TFL and 2 INTs
- Saw action in all eight games (three starts) at OLB in 2020...Recorded a career-high 12 tackles (8 solo), including 2 INTs and 1 sack...Started at OLB in 28-7 win over No. 25 Wisconsin, with the defensive unit only giving up 56 net rushing yards and 225 total yards of offense...Saw action in 49-7 victory over Michigan State, when the defense allowed only 59 rushing yards and 286 total yards of offense...Notched his first-career INT at Purdue, producing a 16-yard return
- In 2019, appeared in all 13 games (one start), tallying 8 tackles (2 solo), including 0.5 TFL...Helped hold No. 7 Minnesota to 63 net rushing yards in a 23-19 win...Appeared in 30-0 shutout victory over Rutgers, when the defensive unit surrendered only 125 total yards of offense

ROOKIE FREE AGENTS

- Appeared in 12 games during the 2018 campaign and collected three tackles (one solo)
- Did not see any game action during the 2017 campaign
- Redshirted as a true freshman in 2016
- Graduated with a degree in business from lowa

- HIGH SCHOOL/PERSONAL -

- Prepped at Niles North (Skokie, IL) HS, where as a senior in 2015, he received honorable mention All-America recognition, first-team All-State honors and earned the team's MVP and Sportsmanship Awards...Also named *Chicago Tribune* first-team All-State his senior campaign and made three-consecutive first-team All-Conference selections
- Played both RB and LB, helping team advance to the third round of state playoffs as a senior
- Served as team captain for three seasons
- Also competed in track & field



— COLLEGE —

- Over his three-year (2018-20) career TCU, played in 26 games (15 starts), registering 86 tackles (62 solo), 12 PD, 5 INTs and 1.5 TFL
- Started all 10 games at safety in 2020, finishing seventh on the team with 37 tackles (25 solo) and third with 5 PD...Recorded at least 4 tackles in six games, including a season-best 7 stops in a 34-18 win over Texas Tech...Earned honorable mention All-Big 12 honors
- In 2019, appeared in 12 games (five starts) and was ranked by *Pro Football Focus* as the nation's second-highest graded safety, behind only teammate Trevon Moehrig... *PFF* recorded him allowing just 5 catches out of 265 snaps in coverage, while forcing 7 PD...Led TCU and ranked second nationally among freshmen with 5 INTs...His 5 INTs also tied for third in the Big 12 and seventh nationally among all players
- Named Big 12 Defensive Freshman of the Year (2019), FWAA Freshman All-American (2019) and Freshmen All-American by The Athletic (2019)
- Played in four games during his redshirt season in 2018, while he transitioned to safety
- Majored in criminal justice at TCU

— HIGH SCHOOL/PERSONAL —

- Prepped at Evangel Christian Academy (Shreveport, LA), where he was a star defensive back for the Eagles...As a sophomore, received his school's Defensive Player of the Year award
- Was three-star recruit as a senior and the No. 5 safety in Louisiana and No. 45 prospect in the nation...Contributed on both offense and defense, helping the team to an 8-2 record

ALPHABETICAL ROSTER

0.	NAME	POS	HT	WT	AGE	EXP	COLLEGE	HOMETOWN	HOW ACQ
	Adeoye, Aaron	OLB	6-6	250	27	2	Southeast Missouri State	Marion, IL Houston. TX	FA '19
	Alaka, Otaro Andrews, Mark	ILB TE	6-3 6-5	239 256	25 25	3 4	Texas A&M Oklahoma	Scottsdale, AZ	FA '19 D3b '18
	Averett, Anthony	CB	5-11	184	26	4	Alabama	Woodbury, NJ	D4a '18
	Bateman, Rashod	WR	6-1	193	21	R	Minnesota	Tifton, GÁ	D1a '21
	Board, Chris	ILB	6-2	237	25	4	North Dakota State	Orlando, FL	FA '18
	Bowser, Tyus Boykin, Miles	OLB WR	6-3 6-4	242 220	26 24	5 3	Houston Notre Dame	Tyler, TX New Lenox, IL	D2 '17 D3b '19
	Boyle, Nick	TE	6-4	270	28	7	Delaware	Sussex, NJ	D5a '15
	Bozeman, Bradley	C/G	6-5	325	26	4	Alabama	Roanoke, AL	D6c '18
	Bredeson, Ben	G	6-5	315	23	2	Michigan	Hartland, WI	D4 '20
	Breeland, Jake	TE	6-6 5-9	252	24	1 3	Oregon	Rancho Santa Margarita, CA Hollywood. FL	FA '20 D1 '19
	Brown, Marquise Cain, Deon	WR WR	5-9 6-2	180 202	24 24	3	Oklahoma Clemson	Tampa, FL	FA '21
	Campbell, Calais	DE	6-8	300	34	14	Miami (Fla)	Denver, CO	TR (Jax.) '20
	Clark, Chuck	S	6-0	205	26	5	Virginia Tech	Suffolk, VA	D6 '17
	Cleveland, Ben	G	6-6	357	22	R	Georgia	Toccoa, GA	D3a '21
	Colon, Trystan Crawford, Aaron	C/G DT	6-3 6-1	313 315	23 23	2 2	Missouri North Carolina	Webb City, MO Ashburn, VA	FA '20 FA '20
	Dobbins, J.K.	RB	5-10	212	22	2	Ohio State	La Grange, TX	D2 '20
	Dorsey, Khalil	СВ	5-9	181	23	2	Northern Arizona	Ontario, CA	FA '20
	Duvernay, Devin	WR	5-11	200	23	2	Texas	Sachse, TX	D3b '20
	Ealy, Adrian	T	6-6	321	21	R	Oklahoma	Gonzales, LA	FA '21
	Edwards, Gus Elliott, DeShon	RB S	6-1 6-1	238 210	26 24	4 4	Rutgers Texas	Liberia Dallas, TX	FA '18 D6a '18
	Ellis, Justin	DT	6-2	350	30	8	Louisiana Tech	Neville, LA	FA '19
	Ferguson, Jaylon	OLB	6-5	270	25	3	Louisiana Tech	St. Francisville, LA	D3a '19
	Fort, L.J.	ILB	6-0	232	31	7	Northern Iowa	Waynesville, MO	FA '19
	Gray, Devin Harris, Davontae	WR CB	5-11 5-11	183 200	26 26	1 4	Cincinnati Illinois State	Reno, NV Wichita, KS	FA '21 FA '20
	Harris, Davontae Harrison, Malik	ILB	5-11 6-3	200 247	26 23	2	Ohio State	Columbus, OH	D3c '20
	Hayes, Daelin	OLB	6-4	253	23	R	Notre Dame	Belleville, MI	D5b '21
	Hill, Justice	RB	5-10	200	23	3	Oklahoma State	Tulsa, OK	D4a '19
	Humphrey, Marlon	CB	6-0	197	25	5	Alabama	Hoover, AL	D1 '17
	Huntley, Tyler Jackson, Lamar	QB QB	6-1 6-2	196 212	23 24	2 4	Utah Louisville	Hallandale Beach, FL Pompano Beach, FL	FA '20 D1b '18
	James, Ja'Wuan	QБ Т	6-6	312	29	6	Tennessee	Atlanta, GA	FA '21
	Koch, Sam	P	6-1	222	38	16	Nebraska	Seward, NE	D6a '06
	Levine Sr., Anthony	DB/LB	5-11	207	34	10	Tennessee State	Abbeville, LA	FA '12
	Madubuike, Justin	DT	6-3	300	23	2	Texas A&M	McKinney, TX	D3a '20
	Mancz, Greg Marshall, Iman	C CB	6-4 6-1	302 210	29 24	7 3	Toledo Southern California	Cincinnati, OH Long Beach, CA	FA '20 D4c '19
	Mason, Ben	TE	6-3	256	22	R	Michigan	Newtown, CT	D5c '21
	McCrary, Nate	RB	6-0	213	22	R	Saginaw Valley State	Muskegon, MI	FA '21
	McPhee, Pernell	OLB	6-3	269	32	11	Mississippi State	Pahokee, FL	(UFA Was. '19)
	McSorley, Trace	QB	6-0	202	25	3	Penn State	Ashburn, VA	D6 '19
	Mekari, Patrick Moore, Jaylon	G/C WR	6-4 5-11	308 191	23 24	3 1	Cal-Berkeley Tennessee-Martin	Westlake Village, CA Memphis, TN	FA '19 FA '20
	Moore, Nick	LS	6-2	248	28	2	Georgia	Snellville, GA	FA '20
	Oliver, Josh	TE	6-5	249	24	3	San Jose State	Paso Robles, CA	TR (Jax.) '21
	Oweh, Odafe	OLB	6-5	251	22	R	Penn State	Hackensack, NJ	D1b '21
	Peters, Marcus	CB	6-0	197	28	7	Washington	Oakland, CA	TR (LAR) '19
	Phillips, Tyre Polian. Tonv	G/T TE	6-5 6-7	330 251	24 24	2 R	Mississippi State Virginia	Grenada, MS Lansing, MI	D3d '20 FA '21
	Powers, Ben	G	6-4	310	24	3	Oklahoma	Wichita, KS	D4b '19
	Proche II, James	WR	5-11	201	24	2	Southern Methodist	Dallas, TX	D6 '20
	Queen, Patrick	ILB	6-0	232	21	2	Louisiana State	Ventress, LA	D1 '20
	Ricard, Patrick	FB/DL	6-3	303	27	5 7	Maine	Spencer, MA	FA '17
	Richards, Jordan Rivers, Chauncey	S OLB	5-11 6-2	215 262	28 24	2	Stanford Mississippi State	Folsom, CA Atlanta, GA	FA '19 FA '20
	Sarell, Foster	T	6-6	322	22	R	Stanford	Tacoma, WA	FA '21
	Schofield, Michael	G	6-6	301	30	8	Michigan	Orland Park, IL	FA '21
	Smith, Andre	T	6-4	330	34	13	Alabama	Birmingham, AL	FA '19
	Smith, Jimmy Stanley, Ronnie	CB T	6-2 6-6	210 315	32 27	11 6	Colorado Notre Dame	Colton, CA Las Vegas, NV	D1 '11 D1 '16
	Stanley, Konnie Stephens, Brandon	CB	6-1	213	23	b R	Southern Methodist	Las vegas, NV Plano, TX	D3b '21
	Stone, Geno	S	5-11	207	22	2	lowa	New Castle, PA	D7 '20
	Swann, Jovan	DT	6-2	291	23	R	Indiana	Greenwood, IN	FA '21
	Tomlinson, Eric	TE	6-6	263	29	5	UTEP	Oklahoma City, OK	FA '20
	Townsend, Johnny Tucker, Justin	P K	6-1 6-1	205 183	26 31	3 10	Florida Texas	Orlando, FL Austin, TX	FA '20 FA '12
	Verity, Jake	K K	6-1 6-2	183 197	23	R	Lexas East Carolina	Austin, TX Bremen, GA	FA 12 FA 21
	Victor, Binjimen	WR	6-4	199	24	1	Ohio State	Pompano Beach, FL	FA '21
	Villanueva, Alejandro	Т	6-9	320	32	7	Army	Meridian, MS	FA '21
	Wade, Barrington	ILB	6-1	232	23	R	lowa	Skokie, IL	FA '21
	Wade, Shaun Wallace, Tylan	CB WR	6-1 5-11	191 193	22 22	R R	Ohio State Oklahoma State	Jacksonville, FL Fort Worth, TX	D5a '21 D4 '21
	Warrior, Nigel	WR S	5-11 6-1	193	22	к 1	Tennessee	College Park, GA	D4 21 FA '20
	Washington, Ar'Darius	S	5-8	176	21	Ŕ	Texas Christian	Shreveport, LA	FA '21
	Washington, Broderick	DT	6-2	305	24	2	Texas Tech	Longview, TX	D5 '20
	Watkins, Sammy	WR	6-1	211	28	8	Clemson	Fort Myers, FL	UFA (KC) '21
	Welch, Kristian	LB	6-3	240	23	2	lowa	Iola, WI	FA '20
	Westry, Chris Williams, Brandon	CB DT	6-4 6-1	197 336	24 32	2 9	Kentucky Missouri Southern St.	Orange Park, FL Kirkwood, MO	FA '21 D3 '13
	Williams, Brandon Williams, Ty'Son	RB	6-0	220	32 24	2	BYU	Sumter, SC	БЗ 13 FA '20
	Wolf, Eli	TE	6-4	238	24	1	Georgia	Minster, OH	FA '20
	Wolfe, Derek	DE	6-5	285	31	10	Cincinnati	East Liverpool, OH	UFA (Den.) '20
	Young, Tavon	СВ	5-9	185	27	6	Temple	Oxon Hill, MD	D4a '16
	Zeitler, Kevin	G	6-4	315	31	9	Wisconsin	Waukesha, WI	FA '21

ed Reserve (1) Kelly, Xavier FA '21 DT 6-6 306 23 R Arkansas Wichita, KA

NUMERICAL ROSTER

0.	NAME	POS	HT	WT	AGE	EXP	COLLEGE	HOMETOWN	HOW ACQ
	Huntley, Tyler	QB	6-1	196	23	2	Utah	Hallandale Beach, FL	FA '20
	Fort, L.J.	ILB	6-0	232	31	7	Northern Iowa	Waynesville, MO	FA '19
	Koch, Sam	P	6-1	222	38	16	Nebraska	Seward, NE	D6a '06
	Brown, Marquise Queen, Patrick	WR ILB	5-9 6-0	180 232	24 21	3 2	Oklahoma Louisiana State	Hollywood, FL Ventress, LA	D1 '19 D1 '20
	McSorley, Trace	QB	6-0	202	25	3	Penn State	Ashburn, VA	D6 '19
	Jackson, Lamar	QB QB	6-2	212	24	4	Louisville	Pompano Beach, FL	D1b '18
	Tucker, Justin	ųв К	6-1	183	31	10	Texas	Austin, TX	FA '12
	Moore, Jaylon	WR	5-11	191	24	1	Tennessee-Martin	Memphis, TN	FA '20
	Proche II, James	WR	5-11	201	24	2	Southern Methodist	Dallas, TX	D6 '20
	Bateman, Rashod	WR	6-1	193	21	R	Minnesota	Tifton, GA	D1a '21
	Duvernay, Devin	WR	5-11	200	23	2	Texas	Sachse, TX	D3b '20
	Watkins, Sammy	WR	6-1	211	28	8	Clemson	Fort Myers, FL	UFA (KC) '21
	Verity, Jake	K	6-2	197	23	R	East Carolina	Bremen, GA	FA '21
	Gray, Devin	WR	5-11	183	26	1	Cincinnati	Reno, NV	FA '21
	Wallace, Tylan	WR	5-11	193	22	R	Oklahoma State	Fort Worth, TX	D4 '21
	Cain, Deon	WR	6-2	202	24	3	Clemson	Tampa, FL	FA '21
	Townsend, Johnny	P	6-1	205	26	3	Florida	Orlando, FL	FA '20
	McCrary, Nate	RB	6-0	213	22	R	Saginaw Valley State	Muskegon, MI	FA '21
	Stephens, Brandon	CB	6-1	213	23	R	Southern Methodist	Plano, TX	D3b '21
	Smith, Jimmy	СВ	6-2	210	32	11	Colorado	Colton, CA	D1 '11
	Averett, Anthony	CB	5-11	184	26	4	Alabama	Woodbury, NJ	D4a '18
	Peters, Marcus	CB	6-0	197	28	7	Washington	Oakland, CA	TR (LAR) '19
	Young, Tavon	CB	5-9	185	27	6	Temple	Oxon Hill, MD	D4a '16
	Stone, Geno	S	5-11	207	22	2	lowa	New Castle, PA	D7 '20
	Dobbins, J.K.	RB	5-10	212	22	2	Ohio State	La Grange, TX	D2 '20
	Richards, Jordan	S	5-11	215	28	7	Stanford	Folsom, CA	FA '19
	Wade, Shaun	CB	6-1	191	22	R	Ohio State	Jacksonville, FL	D5a '21
	Westry, Chris	CB	6-4	197	24	2	Kentucky	Orange Park, FL	FA '21
	Dorsey, Khalil	CB	5-9	181	23	2	Northern Arizona	Ontario, CA	FA '20
	Elliott, DeShon	S	6-1	210	24	4	Texas	Dallas, TX	D6a '18
	Harris, Davontae	CB	5-11	200	26	4	Illinois State	Wichita, KS	FA '20
	Williams, Ty'Son	RB	6-0	220	24	2	BYU	Sumter, SC	FA '20
	Edwards, Gus	RB	6-1	238	26	4	Rutgers	Liberia	FA '18
	Clark, Chuck	S	6-0	205	26	5	Virginia Tech	Suffolk, VA	D6 '17
	Marshall, Iman	CB	6-1	210	24	3	Southern California	Long Beach, CA	D4c '19
	Mason, Ben	TE	6-3	256	22	R	Michigan	Newtown, CT	D5c '21
	Warrior, Nigel	S	6-1	197	23	1	Tennessee	College Park, GA	FA '20
	Harrison, Malik	ILB	6-3	247	23	2	Ohio State	Columbus, OH	D3c '20
	Levine Sr., Anthony	DB/LB	5-11	207	34	10	Tennessee State	Abbeville, LA	FA '12
	Ricard, Patrick	FB/DL	6-3	303	27	5	Maine	Spencer, MA	FA '17
	Hill, Justice	RB	5-10	200	23	3	Oklahoma State	Tulsa, OK	D4a '19
	Humphrey, Marlon	CB	6-0	197	25	5	Alabama	Hoover, AL	D1 '17
	Ferguson, Jaylon	OLB	6-5	270	25	3	Louisiana Tech	St. Francisville, LA	D3a '19
	Moore, Nick	LS	6-2	248	28	2	Georgia	Snellville, GA	FA '20
	Washington, Ar'Darius	S	5-8	176	21	R	Texas Christian	Shreveport, LA	FA '21
	Board, Chris	ILB	6-2	237	25	4	North Dakota State	Orlando, FL	FA '18
	Alaka, Otaro	ILB	6-3	239	25	3	Texas A&M	Houston, TX	FA '19
	Adeoye, Aaron	OLB	6-6 6-1	250 232	27	2 R	Southeast Missouri State	Marion, IL	FA '19
	Wade, Barrington	ILB	6-1		23	К 5	lowa	Skokie, IL	FA '21
	Bowser, Tyus	OLB OLB	6-3 6-2	242	26		Houston Mississippi State	Tyler, TX	D2 '17
	Rivers, Chauncey Welch, Kristian	OLB LB	6-2 6-3	262 240	24 23	2 2	Mississippi State Iowa	Atlanta, GA Iola, WI	FA '20 FA '20
	Welch, Kristian Haves. Daelin	OTB TR	6-3 6-4	240 253	23	R	Notre Dame	101a, WI Belleville, MI	PA '20 D5b '21
	Hayes, Daelin James, Ja'Wuan	T	6-4 6-6	253 312	23 29	к 6	Notre Dame Tennessee	Atlanta, GA	FA '21
	James, Ja wuan Schofield, Michael	G	6-6	301	29 30	8	Michigan	Atlanta, GA Orland Park. IL	FA 21 FA '21
	Mancz, Greg	C	6-4	301	30 29	8 7	Micnigan Toledo	Cincinnati, OH	FA 21 FA '20
	Colon, Trystan	C/G	6-3	313	23	2	Missouri	Webb City, MO	FA '20
	Swann, Jovan	DT	6-2	291	23	Z R	Indiana	Greenwood, IN	FA 20 FA '21
	Mekari, Patrick	G/C	6-4	308	23	3	Cal-Berkeley	Westlake Village, CA	FA '19
	Cleveland, Ben	G	6-6	357	22	R	Georgia	Toccoa, GA	D3a '21
	Bredeson. Ben	G	6-5	315	23	2	Michigan	Hartland, WI	D4 '20
	Ealy, Adrian	Ť	6-6	321	21	R	Oklahoma	Gonzales, LA	FA '21
	Sarell, Foster	Ť	6-6	322	22	R	Stanford	Tacoma, WA	FA '21
	Zeitler, Kevin	Ġ	6-4	315	31	9	Wisconsin	Waukesha, WI	FA '21
	Ellis, Justin	DT	6-2	350	30	8	Louisiana Tech	Neville, LA	FA '19
	Powers, Ben	G	6-4	310	24	3	Oklahoma	Wichita, KS	D4b '19
	Phillips, Tyre	G/T	6-5	330	24	2	Mississippi State	Grenada, MS	D3d '20
	Smith, Andre	T .	6-4	330	34	13	Alabama	Birmingham, AL	FA '19
	Bozeman, Bradley	C/G	6-5	325	26	4	Alabama	Roanoke, AL	D6c '18
	Villanueva, Alejandro	T	6-9	320	32	7	Army	Meridian, MS	FA '21
	Stanley, Ronnie	Ť	6-6	315	27	6	Notre Dame	Las Vegas, NV	D1 '16
	Boykin, Miles	WR	6-4	220	24	3	Notre Dame	New Lenox, IL	D3b '19
	Victor, Binjimen	WR	6-4	199	24	1	Ohio State	Pompano Beach, FL	FA '21
	Poljan, Tony	TE	6-7	251	24	R	Virginia	Lansing, MI	FA '21
	Oliver, Josh	TE	6-5	249	24	3	San Jose State	Paso Robles, CA	TR (Jax.) '21
	Tomlinson, Eric	TE	6-6	263	29	5	UTEP	Oklahoma City, OK	FA '20
	Boyle, Nick	TE	6-4	270	28	7	Delaware	Sussex, NJ	D5a '15
	Wolf, Eli	TE	6-4	238	24	1	Georgia	Minster, OH	FA '20
	Breeland, Jake	TE	6-6	252	24	1	Oregon	Rancho Santa Margarita, CA	FA '20
	Andrews, Mark	TE	6-5	256	25	4	Oklahoma	Scottsdale, AZ	D3b '18
	McPhee, Pernell	OLB	6-3	269	32	11	Mississippi State	Pahokee, FL	(UFA Was. '19)
	Madubuike, Justin	DT	6-3	300	23	2	Texas A&M	McKinney, TX	D3a '20
	Campbell, Calais	DE	6-8	300	34	14	Miami (Fla)	Denver, CO	TR (Jax.) '20
	Wolfe, Derek	DE	6-5	285	31	10	Cincinnati	East Liverpool, OH	UFA (Den.) '20
				305	24	2	Texas Tech	Longview, TX	D5 '20
	Washington Broderick	nt							
	Washington, Broderick Crawford Aaron	DT DT	6-2 6-1						
	Washington, Broderick Crawford, Aaron Williams, Brandon	DT DT DT	6-1 6-1	315 336	23 32	2	North Carolina Missouri Southern St.	Ashburn, VA Kirkwood, MO	FA '20 D3 '13

ed Reserve (1) Kelly, Xavier FA '21 DT 6-6 306 23 R Arkansas Wichita, KA



2020 STATISTICS

WON 11, LOST 5						HEAD CO	ACH: J	OHN HAF	BAUGH
09/13 W 09/20 W	38-6 33-16			Cleveland at Housto					
09/28 L	20-34			Kansas Ci					
10/04 W	31-17			at Washin					
10/11 W	27-3			Cincinnati					
10/18 W	30-28			at Philade					5,500
11/01 L 11/08 W	24-28			Pittsburgh					4,345
11/00	24-10			at Indiana				13	2,200
11/15 L 11/22 L	17-23	(OT)		at New En					
12/02 L	24-30 14-19	(01)		Tennesse at Pittsbu					
12/02 U	34-17			Dallas	igii				
12/14 W	47-42			at Clevela	nd			1	1,974
12/20 W	40-14			Jacksonvi					1,274
12/27 W	27-13			N.Y. Giant					
01/03 W	38-3			at Cincinn				10),499
FEAM STATISTICS						В	AL		OPP.
IRST DOWNS							27		347
Rushing						1	66		96
Passing						1	42		213
Penalty							19		38
Third Down-Made/Att						101/2			65/191
Third Down Efficiency						48.			34.0%
Fourth Down-Made/Att						12,			16/35
Fourth Down Efficiency						63.			45.7%
TOTAL NET YARDS						5,8			5,276
Avg. Per Game						36	3.1 193		329.8 1,017
Total Plays Avg. Per Play							5.9		5.2
NET YARDS RUSHING						3,0			1,740
Avg. Per Game							1.9		108.8
Total Rushes							555		382
Ava. Per Rush							5.5		4.6
NET YARDS PASSING						2,7			3,536
Avg. Per Game							1.2		221.0
Sacked/Yards Lost						32/1	80		39/272
Gross Yards						2,9	19		3,808
Attempts/Completions						406/2	57	5	96/380
Pct. of Completion						63.	3%		63.8%
Had Intercepted							11		10
PUNTS/AVERAGE						53/4		6	1/46.5
Net Punting Average							2.3		40.6
PUNT RETURN/AVG.						27/			19/5.7
KICKOFF RETURN/AVG.						23/2		3	0/21.1
INTERCEPTION RETURN/AVG.						10/			11/5.3
PENALTIES/YARDS						104/9			77/646
FUMBLES/BALL LOST Touchdowns						2	5/7 55		33/12 37
Rushing							24		12
Passing							27		22
Returns							4		3
EXTRA POINTS/ATTEMPTS						52	53		25/30
LATRA FURNIS/ATTENETIS									4/6
							2/2		
TWO POINT CONVERSION/ATT. FIELD GOALS/ATTEMPTS						26	29		16/24
TWO POINT CONVERSION/ATT. FIELD GOALS/ATTEMPTS							29		16/24 28:38
TWO POINT CONVERSION/ATT. FIELD GOALS/ATTEMPTS AVG. TIME OF POSSESSION * SCORE BY PERIODS		Q1	Q2		13	26, 31 Q4	29	ОТ	16/24 28:38 PTS
TWO POINT CONVERSION/ATT. FIELD GOALS/ATTEMPTS AVG. TIME OF POSSESSION * SCORE BY PERIODS FEAM		18	147	ç	9	26, 31 Q4 104	29	0	16/24 28:38 PTS 468
TWO POINT CONVERSION/ATT. FIELD GOALS/ATTEMPTS AVG. TIME OF POSSESSION * SCORE BY PERIODS TEAM OPPONENTS	1	18 49	147 86	2	99 19	26, 31 Q4 104 113	29 22	0 6	16/24 28:38 PTS 468 303
TWO POINT CONVERSION/ATT. FIELD GOALS/ATTEMPTS AVG. TIME OF POSSESSION *SCORE BY PERIODS FEAM DPPONENTS SCORING	TD	18 49 RU	147 86 PA	RT K	99 19 (-PAT	26, 31 Q4 104 113	29 22 2PT	0 6	16/24 28:38 PTS 468 303 PTS
INO POINT CONVERSION/ATT. FIELD GOALS/ATTEMPTS AVG. TIME OF POSSESSION SCORE BY PERIODS FEAM DPPONENTS SCORING J. Tucker	1 TD 0	18 49 RU 0	147 86 PA 0	RT K	9 19 C-PAT 52/53	26, 31 Q4 104 113 FG 26/29	29 22 2PT 0	0 6 S 0	16/24 28:38 PTS 468 303 PTS 130
TWO POINT CONVERSION/ATT. FIELD GOALS/ATTEMPTS AVG. TIME OF POSSESSION SCORE BY PERIODS TEAM DPPONENTS SCORING J. Tucker J. Dobbins	1 TD 0 9	18 49 RU 0 9	147 86 PA 0	RT K	99 49 (-PAT 52/53 0/0	26, 31 Q4 104 113 FG 26/29 0/0	29 22 2PT 0 2	0 6 S 0	16/24 28:38 PTS 468 303 PTS 130 58
IWO POINT CONVERSION/ATT. FIELD GOALS/ATTEMPTS AVG. TIME OF POSSESSION SCORE BY PERIODS FEAM DPPONENTS SCORING J. Tucker J. Dobbins M. Brown	1 TD 0 9 8	18 49 RU 0 9	147 86 PA 0 0 8	RT K	99 49 C-PAT 52/53 0/0 0/0	26, 31 Q4 104 113 FG 26/29 0/0 0/0	29 22 2PT 0 2 0	0 6 S 0 0	16/24 28:38 PTS 468 303 PTS 130 58 48
INO POINT CONVERSION/ATT. IELD GOALS/ATTEMPTS AVG. TIME OF POSSESSION SCORE BY PERIODS TEAM DPPONENTS SCORING 1. Tucker 1. Dobbins M. Brown M. Andrews	1 TD 0 9 8 7	18 49 RU 0 9 0	147 86 PA 0 0 8 7	RT K 0 5	99 49 S-PAT 52/53 0/0 0/0 0/0	26, 31 Q4 104 113 FG 26/29 0/0 0/0 0/0	29 22 2PT 0 2 0 0	0 6 8 0 0 0	16/24 28:38 PTS 468 303 PTS 130 58 48 42
INO POINT CONVERSION/ATT. FIELD GOALS/ATTEMPTS AVG. TIME OF POSSESSION SCORE BY PERIODS TEAM DPPONENTS SCORING J. Tucker J. Dobbins M. Brown M. Andrews Jackson	10 0 9 8 7 7	18 49 RU 0 9 0 0 7	147 86 PA 0 0 8 7	RT K 0 0 0 0 0 0	69 49 52/53 0/0 0/0 0/0 0/0	26, 31 Q4 104 113 FG 26/29 0/0 0/0 0/0 0/0	29 222 2PT 0 2 0 0 0	0 6 8 0 0 0 0	16/24 28:38 PTS 468 303 PTS 130 58 48 42 42
IWO POINT CONVERSION/ATT. IELD GOALS/ATTEMPTS IVG. TIME OF POSSESSION SCORE BY PERIODS IEAM DPPONENTS CORING 1. Tucker 1. Dobbins 4. Brown 4. Andrews 5. Jackson 5. Edwards	1 TD 0 9 8 7 7 6	18 49 RU 0 9 0 0 7 6	147 86 PA 0 0 8 7 0	RT K	99 49 52/53 0/0 0/0 0/0 0/0 0/0	26, 31 Q4 104 113 FG 26/29 0/0 0/0 0/0 0/0 0/0	29 222 2PT 0 2 0 0 0 0	0 6 8 0 0 0 0	16/24 28:38 PTS 468 303 PTS 130 58 48 42 42
INO POINT CONVERSION/ATT. FIELD GOALS/ATTEMPTS AVG. TIME OF POSSESSION FIELD FOR THE OF POSSESSION FIELD FOR THE OF POSSESSION FIELD FOR THE OF	1 TD 0 9 8 7 7 6 4	18 49 RU 0 9 0 0 7 6	147 86 PA 0 0 8 7 0 0 4	RT K	GPAT 52/53 0/0 0/0 0/0 0/0 0/0 0/0	26, 31 Q4 104 113 FG 26/29 0/0 0/0 0/0 0/0 0/0 0/0	29 222 2PT 0 2 0 0 0 0	0 6 8 0 0 0 0	16/24 28:38 PTS 468 303 PTS 130 58 48 42 42 36 24
IWO POINT CONVERSION/ATT. FIELD GOALS/ATTEMPTS AVG. TIME OF POSSESSION SCORE BY PERIODS FEAM DPPONENTS SCORING J. Tucker J. Dobbins M. Brown M. Andrews Jackson S. Edwards M. Boykin M. Snead IV	10 0 9 8 7 7 6 4 3	18 49 0 9 0 7 6 0	147 86 PA 0 0 8 7 0 0 4 3	RT K	GPAT 52/53 0/0 0/0 0/0 0/0 0/0 0/0 0/0	26, 31 Q4 104 113 FG 26/29 0/0 0/0 0/0 0/0 0/0 0/0 0/0	29 222 2PT 0 2 0 0 0 0 0	0 6 8 0 0 0 0 0	16/24 28:38 PTS 468 303 PTS 130 58 48 42 42 36 24 18
INO POINT CONVERSION/ATT. FIELD GOALS/ATTEMPTS VG. TIME OF POSSESSION SCORE BY PERIODS FEAM DPPONENTS SCORING J. Tucker J. Dobbins M. Brown M. Andrews J. Andrews J. Edwards M. Boykin M. Spokin M.	10 0 9 8 7 7 6 4 3 2	RU 0 9 0 0 7 6 0 0 0 0 0	147 86 PA 0 0 8 7 0 0 4 3 2	RT K 0 0 0 0 0 0 0 0 0 0 0 0 0 0 0 0 0 0	GP 49 52/53 0/0 0/0 0/0 0/0 0/0 0/0 0/0 0/0	26, 31 Q4 104 113 FG 26/29 0/0 0/0 0/0 0/0 0/0 0/0 0/0 0/	29 222 2PT 0 2 0 0 0 0 0	0 6 8 0 0 0 0 0 0	16/24 28:38 PTS 468 303 PTS 130 58 48 42 42 36 24 18
INO POINT CONVERSION/ATT. FIELD GOALS/ATTEMPTS AVG. TIME OF POSSESSION SCORE BY PERIODS FEAM DPPONENTS SCORING J. Tucker J. Dobbins M. Brown M. Andrews J. Jackson S. Edwards M. Boykin M. Snead IV M. Boyle J. Bryant	TD 0 9 8 7 7 6 4 3 2 2 2	RU 0 9 0 0 7 6 0 0 0 0 0 0 0 0	147 86 PA 0 0 8 7 0 0 4 3 2 2	RT K 0 0 0 0 0 0 0 0 0 0 0 0 0 0 0 0 0 0 0	GP 49 49 52/53 0/0 0/0 0/0 0/0 0/0 0/0 0/0 0/0 0/0 0/	26, 31 Q4 104 113 FG 26/29 0/0 0/0 0/0 0/0 0/0 0/0 0/0	29 222 0 0 0 0 0 0 0	0 6 8 0 0 0 0 0 0	16/24 28:38 PTS 468 303 PTS 130 58 48 42 42 36 24 18 12 12
IFWO POINT CONVERSION/ATT. FIELD GOALS/ATTEMPTS AVG. TIME OF POSSESSION SCORE BY PERIODS TEAM DOPPONENTS SCORING J. Tucker J. Dobbins M. Brown M. Andrews L. Jackson G. Edwards M. Boykin M. Snead IV N. Boyle D. Bryant M. Ingram II	10 0 9 8 7 7 6 4 3 2	RU 0 9 0 0 7 6 0 0 0 0 0	147 86 PA 0 0 8 7 0 0 4 3 2	RT K 0 0 0 0 0 0 0 0 0 0 0 0 0 0 0 0 0 0	GPAT 52/53 0/0 0/0 0/0 0/0 0/0 0/0 0/0 0/0 0/0 0/	26, 31 Q4 104 113 FG 26/29 0/0 0/0 0/0 0/0 0/0 0/0 0/0 0/0 0/0	29 222 2PT 0 2 0 0 0 0 0	0 6 8 0 0 0 0 0 0	16/24 28:38 PTS 468 303 PTS 130 58 48 42 42 36 24 18 12 12
INO POINT CONVERSION/ATT. FIELD GOALS/ATTEMPTS VIG. TIME OF POSSESSION SCORE BY PERIODS FEAM DOPPONENTS SCORING J. Tucker J. Dobbins M. Brown M. Andrews Jackson J. Edwards M. Boykin M. Snead IV M. Boyle J. Bryant M. Ingram II J. Clark	TD 0 9 8 7 7 6 4 3 2 2 2 2	RU 0 9 0 7 6 0 0 0 2	147 86 PA 0 0 8 7 0 0 4 3 2 2 0	RT K 0 5 0 0 0 0 0 0 0 0 0 0 0 0 0 0 0 0 0 0	GPAT 52/53 0/0 0/0 0/0 0/0 0/0 0/0 0/0 0/0 0/0 0/	26, 31 Q4 104 113 FG 26/29 0/0 0/0 0/0 0/0 0/0 0/0 0/0 0/0 0/0 0/	29 222 0 0 0 0 0 0 0 0	0 6 0 0 0 0 0 0 0	16/24 28:38 PTS 468 303 PTS 130 58 48 42 42 36 24 18 12 12 6
FIND POINT CONVERSION/ATT. FIELD GOALS/ATTEMPTS AVG. TIME OF POSSESSION FINE OF POSSESSIO	7D 0 9 8 7 7 6 4 3 2 2 2 1	RU 0 9 0 0 7 6 0 0 0 0 2 0 0 0	147 86 PA 0 0 8 7 0 0 4 3 2 2 0 0	RT K 0 0 0 0 0 0 0 0 0 0 0 0 0 1	GPAT 52/53 0/0 0/0 0/0 0/0 0/0 0/0 0/0 0/0 0/0 0/	26, 31 Q4 104 113 FG 26/29 0/0 0/0 0/0 0/0 0/0 0/0 0/0 0/0 0/0	29 222 0 0 0 0 0 0 0 0 0	0 6 8 0 0 0 0 0 0 0 0	16/24 28:38 PTS 468 303 PTS 130 588 42 42 42 36 24 18 12 12 12 6 6
INO POINT CONVERSION/ATT. FIELD GOALS/ATTEMPTS AVG. TIME OF POSSESSION SCORE BY PERIODS FEAM DOPPONENTS SCORING J. Tucker J. Dobbins M. Brown M. Andrews Jackson J. Edwards M. Boykin M. Snead IV M. Soyle J. Bryant M. Ingram II J. Clurk J. Clurernay J. Fort	TD 0 9 8 7 7 6 4 3 2 2 2 1 1 1	RU 0 9 0 0 7 6 0 0 0 0 2 0 0 0 0 0 0 0 0 0 0 0 0 0 0	147 86 PA 0 0 8 7 0 0 4 3 2 2 0 0	RT K 0 0 0 0 0 0 0 0 0 0 0 0 0 1 1	GP 49 52/53 0/0 0/0 0/0 0/0 0/0 0/0 0/0 0/0 0/0 0/	26, 31 Q4 104 113 FG 26/29 0/0 0/0 0/0 0/0 0/0 0/0 0/0 0/0 0/0 0/	29 222 0 0 0 0 0 0 0 0 0 0	0 6 0 0 0 0 0 0 0 0	16/24 28:38 PTS 468 303 PTS 130 588 42 42 366 24 112 122 122 66 66
TWO POINT CONVERSION/ATT. FIELD GOALS/ATTEMPTS AVG. TIME OF POSSESSION * SCORE BY PERIODS TEAM DOPPONENTS SCORING J. Tucker J. Dobbins M. Brown M. Andrews L. Jackson G. Edwards M. Boykin W. Snead IV N. Boyle D. Bryant M. Ingram II C. Clark D. Duvernay L. Pouen	TD 0 9 8 7 7 6 4 3 2 2 2 2 1 1	RU 0 9 0 0 0 0 0 0 0 0 0 0 0 0 0 0 0 0 0	147 86 PA 0 0 8 7 0 0 4 3 2 2 0 0 0	RT K 0 0 0 0 0 0 0 0 0 0 0 0 0 1 1 1	GP 49 52/53 0/0 0/0 0/0 0/0 0/0 0/0 0/0 0/0 0/0 0/	26, 311 Q4 104 113 FG 26/29 0/0 0/0 0/0 0/0 0/0 0/0 0/0 0/0 0/0 0/	29 222 0 0 0 0 0 0 0 0 0 0	0 6 0 0 0 0 0 0 0 0 0	16/24 28:38 PTS 468 303 PTS 130 58 48 42 42 36 24 11 12 12 12 66 66 66
IFWO POINT CONVERSION/ATT. FIELD GOALS/ATTEMPTS AVG. TIME OF POSSESSION SCORE BY PERIODS TEAM DOPPONENTS SCORING J. Tucker J. Dobbins M. Brown M. Andrews L. Jackson J. Edwards M. Boykin M. Snead IV M. Snead IV M. Boyle D. Bryant M. Ingram II C. Clark D. Duvernay L. Fort P. Queen P. Ricard M. Humphrey	TD 0 9 8 7 7 6 4 3 2 2 2 1 1 1 1 1 0 0	RU 0 9 0 0 7 6 0 0 0 0 0 0 0 0 0 0 0 0 0 0 0 0	147 86 PA 0 0 8 7 0 0 4 3 2 2 0 0 0 0 0	RT K 0 9 0 0 0 0 0 0 0 0 1 1 1 1 0 0	GPAT 52/53 0/0 0/0 0/0 0/0 0/0 0/0 0/0 0/0 0/0 0/	26, 311 Q4 104 1104 1107 26/29 0/0 0/0 0/0 0/0 0/0 0/0 0/0 0/0 0/0 0/	29 22 2 2 2 2 2 2 2 2 2 2 2 2 2 2 2 2 2	0 6 8 0 0 0 0 0 0 0 0 0 0 0 0 0 0 0 0 0	16/24 28:38 PTS 468 303 PTS 130 58 48 42 42 366 24 112 112 66 66 66 66 66
TWO POINT CONVERSION/ATT. FIELD GOALS/ATTEMPTS AVG. TIME OF POSSESSION * SCORE BY PERIODS TEAM DOPPONENTS SCORING J. Tucker J. Dobbins M. Brown M. Andrews L. Jackson G. Edwards M. Boykin W. Snead IV N. Boyle D. Bryant M. Ingram II C. Clark D. Duvernay L. Fort P. Queen P. Ricard M. Humphrey M. Humphrey M. Judon	1 TD 0 9 8 7 7 7 6 4 3 2 2 2 1 1 1 1 1 0 0 0	RU 0 9 0 0 7 6 0 0 0 0 0 0 0 0 0 0 0 0 0 0 0 0	147 86 PA 0 0 8 7 0 4 3 2 2 0 0 0 0 1 0 0 0	RT K 0 0 0 0 0 0 0 0 0 0 1 1 1 1 0 0 0 0	69 49 52/53 0/0 0/0 0/0 0/0 0/0 0/0 0/0 0/0 0/0 0/	26, 311 Q4 104 113 FC 26/29 0/0 0/0 0/0 0/0 0/0 0/0 0/0 0/0 0/0 0/	297 222 227 0 0 0 0 0 0 0 0 0 0 0 0 0 0 0 0 0 0 0	0 6 0 0 0 0 0 0 0 0 0 0 0 0 0 0 0 0 0 0	16/24 28:38 PTS 4688 3003 PTS 1300 588 488 422 422 326 244 121 122 66 66 66 66 66 66 62 22
EATRA PUNITS, ATTEMPTS TWO POINT CONVERSION/ATT. FIELD GOALS/ATTEMPTS AVG. TIME OF POSSESSION *SCORE BY PERIODS TEAM OPPONENTS SCORING J. Tucker J. Dobbins M. Brown M. Andrews L. Jackson G. Edwards M. Boykin W. Snead IV N. Boyle D. Bryant M. Ingram II C. Clark D. Duvernay L. Fort P. Queen P. Ricard M. Humphrey M. Judon TEAM	TD 0 9 8 7 7 6 4 3 2 2 2 1 1 1 1 1 0 0	RU 0 9 0 0 7 6 0 0 0 0 0 0 0 0 0 0 0 0 0 0 0 0	147 86 PA 0 0 8 7 0 0 4 3 2 2 0 0 0 0 0	RT K 0 0 0 0 0 0 0 0 0 0 1 1 1 1 0 0 0 4	GPAT 52/53 0/0 0/0 0/0 0/0 0/0 0/0 0/0 0/0 0/0 0/	26, 311 Q4 104 1104 1107 26/29 0/0 0/0 0/0 0/0 0/0 0/0 0/0 0/0 0/0 0/	29 22 2 2 2 2 2 2 2 2 2 2 2 2 2 2 2 2 2	0 6 8 0 0 0 0 0 0 0 0 0 0 0 0 0 0 0 0 0	16/24 28:38 PTS 468 303 PTS 130 58 48 42 42 36 24 41 12 12 12 12 6 6 6 6

* RUSHING	NO.	YDS		AVG	LONG	TD
L. Jackson	159	1,005		6.3	50t	7
J. Dobbins	134	805		6.0	72t	9
G. Edwards	144	723		5.0	36	6
M. Ingram II	72	299		4.2	30t	2
D. Duvernay R. Griffin III	4 12	70 69		17.5 5.8	42 39	0
J. Hill	12	60		5.0	19	0
T. Huntley	10	23		2.3	19	0
T. McSorley	5	17		3.4	9	0
M. Brown	1	1		1.0	1	0
M. Skura	1	0		0.0	0	0
P. Ricard	1_	-1		-1.0	-1 -20:	0
TEAM Opponents	555 382	3,071 1,740		5.5 4.6	72t 74	24 12
* RECEIVING	TAR	NO.	YDS	AVG	LONG	TD
M. Andrews	88	58	701	12.1	39	7
M. Brown	100	58	769	13.3	70t	8
W. Snead IV	48	33	432	13.1	34	3
D. Duvernay	26	20	201	10.1	39	0
M. Boykin J. Dobbins	33 24	19 18	266 120	14.0 6.7	43t 19	4 0
N. Boyle	17	14	113	8.1	21	2
G. Edwards	13	9	129	14.3	34	0
P. Ricard	12	9	45	5.0	11	1
D. Bryant	11	6	47	7.8	16	2
M. Ingram II	8	6	50	8.3	18	0
J. Hill	5	5	20	4.0	8 14	0
J. Proche II L. Willson	3	1 1	14 12	14.0 12.0	14 12	0
E. Tomlinson	1	0	0	0.0	0	0
TEAM	392	257	2,919	11.4	70t	27
OPPONENTS	571	380	3,808	10.0	50	22
* INTERCEPTIONS M. Peters	NO. 4	YDS 17		4.3	LONG 12	TD 0
T. Bowser	3	53		4.3 17.7	25	0
M. Humphrey	1	8		8.0	8	0
C. Clark	1	0		0.0	0	0
P. Queen	1_	0		0.0	00	0
TEAM OPPONENTS	10 11	78 58		7.8	25	0 2
* OFFENSIVE FUMBLES	11	FUM		5.3 ST	33t REC	TD
L. Jackson						
		10		4	4	- 0
R. Griffin III		10 1		4 1	4 0	0
						0 0 0
R. Griffin III G. Edwards P. Ricard		1 1 1		1 1 1	0 0 0	0 0 0
R. Griffin III G. Edwards P. Ricard J. Smith		1 1 1 0		1 1 1 0	0 0 0 1	0 0 0 0
R. Griffin III G. Edwards P. Ricard J. Smith C. Clark		1 1 1 0 1		1 1 1 0 0	0 0 0 1 1	0 0 0 0
R. Griffin III G. Edwards P. Ricard J. Smith C. Clark M. Peters		1 1 1 0 1 1		1 1 1 0 0	0 0 0 1 1	0 0 0 0 0
R. Griffin III G. Edwards P. Ricard J. Smith C. Clark M. Peters M. Skura		1 1 1 0 1 1 4		1 1 1 0 0 0	0 0 0 1 1 0	0 0 0 0 0
R. Griffin III G. Edwards P. Ricard J. Smith C. Clark M. Peters		1 1 1 0 1 1		1 1 1 0 0	0 0 0 1 1	0 0 0 0 0
R. Griffin III G. Edwards P. Ricard J. Smith C. Clark M. Peters M. Skura T. Phillips N. Boyle M. Ingram II		1 1 1 0 1 1 4 0 0		1 1 1 0 0 0 0 0 0 0	0 0 0 1 1 0 0 1 1 2	0 0 0 0 0 0 0 0
R. Griffin III G. Edwards P. Ricard J. Smith C. Clark M. Peters M. Skura T. Phillips N. Boyle M. Ingram II T. Huntley		1 1 0 1 1 1 4 0 0		1 1 1 0 0 0 0 0 0 0	0 0 0 1 1 0 0 1 1 2 1	0 0 0 0 0 0 0 0 0
R. Griffin III G. Edwards P. Ricard J. Smith C. Clark M. Peters M. Skura T. Phillips N. Boyle M. Ingram II T. Hunder		1 1 1 0 1 1 1 4 0 0 0 0		1 1 1 0 0 0 0 0 0 0 0 0 0	0 0 1 1 1 0 0 1 1 1 2 1	0 0 0 0 0 0 0 0 0
R. Griffin III G. Edwards P. Ricard J. Smith C. Clark M. Peters M. Skura T. Phillips N. Boyle M. Ingram II T. Huntley P. Mekari B. Bozeman		1 1 0 1 1 1 4 0 0 0 0		1 1 1 0 0 0 0 0 0 0 0 0 0 0 0 0	0 0 1 1 1 0 0 1 1 2 1 0	0 0 0 0 0 0 0 0 0 0 0
R. Griffin III G. Edwards P. Ricard J. Smith C. Clark M. Peters M. Skura T. Phillips N. Boyle M. Ingram II T. Hunder		1 1 1 0 1 1 1 4 0 0 0 0		1 1 1 0 0 0 0 0 0 0 0 0 0	0 0 1 1 1 0 0 1 1 1 2 1	0 0 0 0 0 0 0 0 0
R. Griffin III G. Edwards P. Ricard J. Smith C. Clark M. Peters M. Skura T. Phillips N. Boyle M. Ingram II T. Huntley P. Mekari B. Bozeman W. Snead IV M. Andrews J. Dobbins		1 1 1 0 1 1 4 0 0 0 0 0 1 1 0 1 2 2 2 2 2 2 2 2 2 2 2		1 1 0 0 0 0 0 0 0 0 0 0 0 0 0 0 0 0 0 0	0 0 1 1 1 0 0 1 1 2 1 0 0 1 1 2 1 0 0	0 0 0 0 0 0 0 0 0 0 0 0
R. Griffin III G. Edwards P. Ricard J. Smith C. Clark M. Peters M. Skura T. Phillips N. Boyle M. Ingram II T. Huntley P. Mekari B. Bozeman W. Snead IV M. Andrews J. Dobbins TEAM		1 1 1 0 1 1 1 4 4 0 0 0 0 0 1 0 0 1 1 2 2 2 2 2 2 2 2 2 2		1 1 0 0 0 0 0 0 0 0 0 0 0 0 0 0 0 0 0 0	0 0 1 1 1 0 0 1 1 1 2 1 0 0 1 1 0 0 0 1 1 1 0 0 0 1 1 0 0 0 1 0 0 1 0	0 0 0 0 0 0 0 0 0 0 0 0 0 0 0 0 0 0 0
R. Griffin III G. Edwards P. Ricard J. Smith C. Clark M. Peters M. Skura T. Phillips N. Boyle M. Ingram II T. Huntley P. Mekari B. Bozeman W. Snead IV M. Andrews J. Dobbins TEAM OPPONENTS	NO ME	1 1 1 0 1 1 4 0 0 0 0 0 0 1 1 2 2 2 25 33	NET.	1 1 1 0 0 0 0 0 0 0 0 0 0 0 0 0 0 0 0 0	0 0 1 1 1 0 0 0 1 1 1 2 2 1 0 0 0 1 1 0 0 0 1 1 0 0 0 1 1 0 0 0 1 0	0 0 0 0 0 0 0 0 0 0 0 0 0 0 0 0 0 0 0
R. Griffin III G. Edwards P. Ricard J. Smith C. Clark M. Peters M. Skura T. Phillips N. Boyle M. Ingram II T. Huntley P. Mekari B. Bozeman W. Snead IV M. Andrews J. Dobbins TEAM OPPOMENTS	NO. YE	1 1 1 1 1 1 1 1 1 1 1 1 1 1 1 1 1 1 1	NET 42.5	1 1 1 0 0 0 0 0 0 0 0 0 0 0 0 0 0 0 0 0	0 0 0 1 1 1 0 0 1 1 2 1 0 0 1 1 0 0 2 1 1 0 0 0 1 1 1 0 0 0 1 1 0 0 0 1 0	0 0 0 0 0 0 0 0 0 0 0 0 0 0 0 0 0 0 0
R. Griffin III G. Edwards P. Ricard J. Smith C. Clark M. Peters M. Skura T. Phillips N. Boyle M. Ingram II T. Huntley P. Mekari B. Bozeman W. Snead IV M. Andrews J. Dobbins TEAM OPPONENTS	NO. YI 51 2,26 2 1(1 1 1 1 1 1 1 1 1 1 1 1 1 1 1 1 1 1 1	NET 42.5 37.0	1 1 1 0 0 0 0 0 0 0 0 0 0 0 0 0 0 0 0 0	0 0 1 1 1 0 0 0 1 1 1 2 2 1 0 0 0 1 1 0 0 0 1 1 0 0 0 1 1 0 0 0 1 0	0 0 0 0 0 0 0 0 0 0 0 0 0 0 0 0 0 0 0
R. Griffin III G. Edwards P. Ricard J. Smith C. Clark M. Peters M. Skura T. Phillips N. Boyle M. Ingram II T. Huntley P. Mekari B. Bozeman W. Snead IV M. Andrews J. Dobbins TEAM OPPOMENTS **PUNTING S. Koch J. Townsend TEAM	51 2,26 2 10 53 2,3 6	1 1 1 1 1 1 1 1 1 1 1 1 1 1 1 1 1 1 1	42.5 37.0 42.3	1 1 1 0 0 0 0 0 0 0 0 0 0 0 0 0 0 0 0 0	0 0 0 1 1 1 1 0 0 0 1 1 1 0 0 0 1 1 1 0 0 0 1 1 1 1 0 0 0 1	0 0 0 0 0 0 0 0 0 0 0 0 0 0 0 0 0 0 0
R. Griffin III G. Edwards P. Ricard J. Smith C. Clark M. Peters M. Skura T. Phillips N. Boyle M. Ingram II T. Huntley P. Mekari B. Bozeman W. Snead IV M. Andrews J. Dobbins TEAM OPPONENTS * PUNTING S. Koch J. Townsend TEAM OPPONENTS	51 2,26 2 10 53 2,36 61 2,83	1 1 1 1 1 1 1 1 1 1 1 1 1 1 1 1 1 1 1	42.5 37.0 42.3 40.6	1	0 0 0 1 1 1 1 0 0 0 1 1 1 0 0 0 1 1 1 0 0 0 1 1 1 0 0 0 1 1 1 1 0 1	0 0 0 0 0 0 0 0 0 0 0 0 0 0 0 0 0 0 0
R. Griffin III G. Edwards P. Ricard J. Smith C. Clark M. Peters M. Skura T. Phillips N. Boyle M. Ingram II T. Huntley P. Mekari B. Bozeman W. Snead IV M. Andrews J. Dobbins TEAM OPPONENTS * PUNTING S. Koch J. Townsend TEAM OPPONENTS * PUNT RETURNS	51 2,26 2 10 53 2,36 61 2,83	1 1 1 1 1 1 1 1 1 1 1 1 1 1 1 1 1 1 1	42.5 37.0 42.3 40.6 YDS	1 1 1 0 0 0 0 0 0 0 0 0 0 0 0 0 0 0 0 0	0 0 0 1 1 1 1 0 0 0 1 1 1 1 2 2 1 1 0 0 0 2 2 1 1 4 1 1 1 1 1 1 1 1 1 1 1 1 1 1 1	0 0 0 0 0 0 0 0 0 0 0 0 0 0 0 0 0 0 0
R. Griffin III G. Edwards P. Ricard J. Smith C. Clark M. Peters M. Skura T. Phillips N. Boyle M. Ingram II T. Huntley P. Mekari B. Bozeman W. Snead IV M. Andrews J. Dobbins TEAM OPPONENTS PUNTING S. Koch J. Townsend TEAM OPPONENTS PUNT RETURNS J. Proche II	51 2,26 2 10 53 2,36 61 2,83	1 1 1 1 1 1 1 1 1 1 1 1 1 1 1 1 1 1 1	42.5 37.0 42.3 40.6	1	0 0 0 1 1 1 1 0 0 0 1 1 1 0 0 0 1 1 1 0 0 0 1 1 1 0 0 0 1 1 1 1 0 1	0 0 0 0 0 0 0 0 0 0 0 0 0 0 0 0 0 0 0
R. Griffin III G. Edwards P. Ricard J. Smith C. Clark M. Peters M. Skura T. Phillips N. Boyle M. Ingram II T. Huntley P. Mekari B. Bozeman W. Snead IV M. Andrews J. Dobbins TEAM OPPONENTS PUNTING S. Koch J. Townsend TEAM OPPONENTS PUNT RETURNS J. Proche II D. Duvernay TEAM	51 2,26 2 10 53 2,36 61 2,83 RET 23 4	1 1 1 1 1 1 1 1 1 1 1 1 1 1 1 1 1 1 1	42.5 37.0 42.3 40.6 YDS 198 46 244	1 1 1 0 0 0 0 0 0 0 0 0 0 0 0 0 0 0 0 0	0 0 0 1 1 1 1 0 0 0 1 1 1 1 2 2 1 1 0 0 0 2 2 1 1 4 1 1 1 1 1 1 1 1 1 1 1 1 1 1 1	0 0 0 0 0 0 0 0 0 0 0 0 0 0 0 0 0 0 0
R. Griffin III G. Edwards P. Ricard J. Smith C. Clark M. Peters M. Skura T. Phillips N. Boyle M. Ingram II T. Huntley P. Mekari B. Bozeman W. Snead IV M. Andrews J. Dobbins TEAM OPPONENTS PUNTING S. Koch J. Townsend TEAM OPPONENTS PUNT RETURNS J. Proche II D. Duvernay TEAM OPPONENTS	51 2,26 2 10 53 2,36 61 2,83 RET 23 4 27	1 1 1 1 1 1 1 1 1 1 1 1 1 1 1 1 1 1 1	42.5 37.0 42.3 40.6 YDS 198 46	1 1 1 0 0 0 0 0 0 0 0 0 0 0 0 0 0 0 0 0	0 0 0 1 1 1 1 0 0 0 1 1 1 1 1 1 1 1 1 1	0 0 0 0 0 0 0 0 0 0 0 0 0 0 0 0 0 0 0
R. Griffin III G. Edwards P. Ricard J. Smith C. Clark M. Peters M. Skura T. Phillips N. Boyle M. Ingram II T. Huntley P. Mekari B. Bozeman W. Snead IV M. Andrews J. Dobbins TEAM OPPONENTS PUNTING S. Koch J. Townsend TEAM OPPONENTS PUNT RETURNS J. Proche II D. Duvernay TEAM OPPONENTS * PUNT RETURNS J. Proche II D. Duvernay TEAM OPPONENTS * KICKOFF RETURNS * KICKOFF RETURNS * KICKOFF RETURNS	51 2,26 2 10 53 2,33 61 2,83 RET 23 4 27 19	1 1 1 1 1 1 1 1 1 1 1 1 1 1 1 1 1 1 1	42.5 37.0 42.3 40.6 YDS 198 46 244	1 1 1 0 0 0 0 0 0 0 0 0 0 0 0 0 0 0 0 0	0 0 0 0 1 1 1 1 0 0 0 1 1 1 1 2 2 1 1 1 0 0 0 2 2 14 11 1 1	0 0 0 0 0 0 0 0 0 0 0 0 0 0 0 0 0 0 0
R. Griffin III G. Edwards P. Ricard J. Smith C. Clark M. Peters M. Skura T. Phillips N. Boyle M. Ingram II T. Huntley P. Mekari B. Bozeman W. Snead IV M. Andrews J. Dobbins TEAM OPPONENTS PUNTING S. Koch J. Townsend TEAM OPPONENTS PUNT RETURNS J. Proche II D. Duvernay TEAM OPPONENTS KICKOFF RETURNS D. Duvernay TEAM OPPONENTS KICKOFF RETURNS D. Duvernay	51 2,26 2 10 53 2,36 61 2,83 RET 23 4 27 19 NO.	1 1 1 1 1 1 1 1 1 1 1 1 1 1 1 1 1 1 1	42.5 37.0 42.3 40.6 YDS 198 46 244	1 1 1 0 0 0 0 0 0 0 0 0 0 0 0 0 0 0 0 0	0 0 0 0 1 1 1 1 1 0 0 0 1 1 1 1 2 2 1 1 0 0 0 2 1 1 1 1	0 0 0 0 0 0 0 0 0 0 0 0 0 0 0 0 0 0 0
R. Griffin III G. Edwards P. Ricard J. Smith C. Clark M. Peters M. Skura T. Phillips N. Boyle M. Ingram II T. Huntley P. Mekari B. Bozeman W. Snead IV M. Andrews J. Dobbins TEAM OPPONENTS PUNTING S. Koch J. Townsend TEAM OPPONENTS PUNT RETURNS J. Proche II D. Duvernay TEAM OPPONENTS * PUNT RETURNS J. Proche II D. Duvernay TEAM OPPONENTS * KICKOFF RETURNS * KICKOFF RETURNS * KICKOFF RETURNS	51 2,26 2 10 53 2,33 61 2,83 RET 23 4 27 19	1 1 1 1 1 1 1 1 1 1 1 1 1 1 1 1 1 1 1	42.5 37.0 42.3 40.6 YDS 198 46 244	1 1 1 0 0 0 0 0 0 0 0 0 0 0 0 0 0 0 0 0	0 0 0 0 1 1 1 1 0 0 0 1 1 1 1 2 2 1 1 1 0 0 0 2 2 14 11 1 1	0 0 0 0 0 0 0 0 0 0 0 0 0 0 0 0 0 0 0
R. Griffin III G. Edwards P. Ricard J. Smith C. Clark M. Peters M. Skura T. Phillips N. Boyle M. Ingram II T. Huntley P. Mekari B. Bozeman W. Snead IV M. Andrews J. Dobbins TEAM OPPONENTS PUNTING S. Koch J. Townsend TEAM OPPONENTS PUNT RETURNS J. Proche II D. Duvernay TEAM OPPONENTS KICKOFF RETURNS D. Duvernay TEAM OPPONENTS KICKOFF RETURNS D. Duvernay M. Brown W. Snead IV TEAM M. Brown M. Snead IV TEAM M. Snead IV TEAM M. Snead IV	51 2,26 2 10 53 2,36 61 2,83 4 27 19 NO. 21 1 1 23	1 1 1 1 1 1 1 1 1 1 1 1 1 1 1 1 1 1 1	42.5 37.0 42.3 40.6 YDS 198 46 244	1 1 1 0 0 0 0 0 0 0 0 0 0 0 0 0 0 0 0 0	0 0 0 1 1 1 1 0 0 0 1 1 1 1 2 2 1 1 0 0 0 2 2 1 4 1 1 1 1 1 1 1 1 1 1 1 1 1 1 1 1	0 0 0 0 0 0 0 0 0 0 0 0 0 0 0 0 0 0 0
R. Griffin III G. Edwards P. Ricard J. Smith C. Clark M. Peters M. Skura T. Phillips N. Boyle M. Ingram II T. Huntley P. Mekari B. Bozeman W. Snead IV M. Andrews J. Dobbins TEAM OPPONENTS PUNTING S. Koch J. Townsend TEAM OPPONENTS PUNT RETURNS J. Proche II D. Duvernay TEAM OPPONENTS KICKOFF RETURNS D. Duvernay M. Brown W. Snead IV TEAM OPPONENTS KICKOFF RETURNS D. Duvernay M. Brown W. Snead IV TEAM OPPONENTS	51 2,26 2 10 53 2,36 61 2,83 RET 23 4 27 19 NO. 21 1 1 1 23 3	1 1 1 1 1 1 1 1 1 1 1 1 1 1 1 1 1 1 1	42.5 37.0 42.3 40.6 YDS 198 46 244	1 1 1 0 0 0 0 0 0 0 0 0 0 0 0 0 0 0 0 0	0 0 0 1 1 1 1 1 1 1 1 1 1 1 1 1 1 1 1 1	0 0 0 0 0 0 0 0 0 0 0 0 0 0 0 0 0 0 0
R. Griffin III G. Edwards P. Ricard J. Smith C. Clark M. Peters M. Skura T. Phillips N. Boyle M. Ingram II T. Huntley P. Mekari B. Bozeman W. Snead IV M. Andrews J. Dobbins TEAM OPPONENTS PUNTING S. Koch J. Townsend TEAM OPPONENTS PUNT RETURNS J. Proche II D. Duvernay TEAM OPPONENTS * PUNT RETURNS J. Proche II D. Duvernay TEAM OPPONENTS * KICKOFF RETURNS D. Duvernay TEAM OPPONENTS * KICKOFF RETURNS D. Duvernay M. Brown W. Snead IV TEAM OPPONENTS * FIELD GOALS	51 2,26 2 10 53 2,38 861 2,83 RET 23 4 27 19 NO. 21 1 1 23 3 0	1 1 1 1 1 1 1 1 1 1 1 1 1 1 1 1 1 1 1	42.5 37.0 42.3 40.6 YDS 198 46 244	1 1 1 0 0 0 0 0 0 0 0 0 0 0 0 0 0 0 0 0	0 0 0 1 1 1 1 0 0 0 1 1 1 1 2 2 1 1 1 0 0 0 2 2 1 4 1 1 1 1 1 1 1 1 1 1 1 1 1 1 1 1	0 0 0 0 0 0 0 0 0 0 0 0 0 0 0 0 0 0 0
R. Griffin III G. Edwards P. Ricard J. Smith C. Clark M. Peters M. Skura T. Phillips N. Boyle M. Ingram II T. Huntley P. Mekari B. Bozeman W. Snead IV M. Andrews J. Dobbins TEAM OPPONENTS PUNTING S. Koch J. Townsend TEAM OPPONENTS PUNT RETURNS J. Ptoche II D. Duvernay TEAM OPPONENTS * PUNT RETURNS J. Ptoche II D. Duvernay TEAM OPPONENTS * KICKOFF RETURNS D. Duvernay M. Brown W. Snead IV TEAM OPPONENTS * KICKOFF RETURNS D. Duvernay M. Brown W. Snead IV TEAM OPPONENTS * FIELD GOALS J. Tucker	51 2,26 2 10 53 2,36 61 2,83 RET 23 4 27 19 NO. 21 1 1 23 30 0 1-19 0/0	1 1 1 1 1 1 1 1 1 1 1 1 1 1 1 1 1 1 1	42.5 37.0 42.3 40.6 YDS 198 46 244	1 1 1 0 0 0 0 0 0 0 0 0 0 0 0 0 0 0 0 0	0 0 0 0 1 1 1 1 0 0 0 1 1 1 1 2 2 1 1 1 1	0 0 0 0 0 0 0 0 0 0 0 0 0 0 0 0 0 0 0
R. Griffin III G. Edwards P. Ricard J. Smith C. Clark M. Peters M. Skura T. Phillips N. Boyle M. Ingram II T. Huntley P. Mekari B. Bozeman W. Snead IV M. Andrews J. Dobbins TEAM OPPONENTS PUNTING S. Koch J. Townsend TEAM OPPONENTS PUNTING S. Koch J. Townsend TEAM OPPONENTS PUNTING S. Koch J. Townsend TEAM OPPONENTS PUNT RETURNS J. Proche II D. Duvernay TEAM OPPONENTS KICKOFF RETURNS D. Duvernay TEAM OPPONENTS KICKOFF RETURNS D. Duvernay W. Snead IV TEAM OPPONENTS FIELD GOALS	51 2,26 2 10 53 2,38 861 2,83 RET 23 4 27 19 NO. 21 1 1 23 3 0	1 1 1 1 1 1 1 1 1 1 1 1 1 1 1 1 1 1 1	42.5 37.0 42.3 40.6 YDS 198 46 244	1 1 1 0 0 0 0 0 0 0 0 0 0 0 0 0 0 0 0 0	0 0 0 1 1 1 1 0 0 0 1 1 1 1 2 2 1 1 1 0 0 0 2 2 1 4 1 1 1 1 1 1 1 1 1 1 1 1 1 1 1 1	0 0 0 0 0 0 0 0 0 0 0 0 0 0 0 0 0 0 0

J. Tucker: (416) (326, 396, 47G, 20G) (266, 42G) (46G) (46G, 61WR, 39G) (46G, 55G, 46G) (51G) (48G) (24G) (30G, 27G, 29G) () (36WL, 35G, 22G) (55G) (46G, 57WL) (20G, 28G) (34G) (20G) (40G, 40G, 22G) (25G, 27G) (23G, 43G) (20G) (40G, 40G, 22G) (25G, 27G) (31G, 40WR, 53WL, 52WR) (39WL) (31G, 42G) (38G)

2-Pt Conv: J. Dobbins 1, J. Dobbins 1, TM 2-2, OPP 4-6

SACKS: M. Judon 6.0, C. Campbell 4.0, P. Queen 3.0, P. McPhee 3.0, J. Ward 3.0, Y. Ngakoue 3.0, M. Humphrey 2.5, D. Elliott 2.5, C. Board 2.5, T. Bowser 2.0, J. Ferguson 2.0, C. Clark 1.5, J. Smith 1.0, M. Peters 1.0, J. Madubuike 1.0, D. Wolfe 1.0, TM 39.0, OPP 32.0

,, ,												
* PASSING	ATT	CMP	YDS	CMP%	YDS/ATT	TD	TD%	INT	INT%	LONG	SACK/LOST	RATING
L. Jackson	376	242	2,757	64.4	7.3	26	6.9	9	2.4	47	29/160	99.3
R. Griffin III	14	8	42	57.1	3.0	0	0.0	2	14.3	9	3/20	22.6
T. McSorley	10	3	90	30.0	9.0	1	10.0	0	0.0	70t	0/0	97.9
T. Huntley	5	3	15	60.0	3.0	0	0.0	0	0.0	8	0/0	64.6
S. Koch	1	1	15	100.0	15.0	0	0.0	0	0.0	15	0/0	118.8
TEAM	406	257	2,919	63.3	7.2	27	6.7	11	2.7	70t	32/180	95.7
OPPONENTS	596	380	3,808	63.8	6.4	22	3.7	10	1.7	50	39/272	87.2

2020 DEFENSIVE STATISTICS

2020 REGULAR SEASON BALTIMORE RAVENS DEFENSIVE STATS (THROUGH WEEK 17)												
PLAYER	TOTAL	TKL.	ASST	TFL	SACKS/YDS.	QBH	FR	FF	INT./YDS.	PD		
Queen, Patrick	105	65	40	9	3.0/17.0	10	2	2	1/0	2		
Clark, Chuck	96	57	39	3	1.5/11.0	4	3	2	1/0	4		
Humphrey, Marlon	82	70	12	4	2.5/14.5	4	0	8	1/8	11		
Elliott, DeShon	80	51	29	3	2.5/14.0	5	0	2	0/0	4		
Peters, Marcus	52	46	6	1	1.0/10.0	1	2	4	4/17	9		
Wolfe, Derek	51	19	32	6	1.0/5.0	4	1	0	0/0	2		
Judon, Matthew	50	32	18	9	6.0/44.0	21	0	0	0/0	2		
Fort, L.J.	46	28	18	2	0.0/0.0	1	2	1	0/0	2		
Harrison, Malik	36	21	15	1	0.0/0.0	0	0	0	0/0	1		
Bowser, Tyus	34	17	17	4	2.0/23.0	14	0	0	3/53	5		
McPhee, Pernell	34	26	8	3	3.0/22.0	15	0	0	0/0	1		
Williams, Brandon	33	19	14	2	0.0/0.0	1	0	0	0/0	2		
Ferguson, Jaylon	30	21	9	7	2.0/25.0	5	1	0	0/0	1		
Campbell, Calais	28	18	10	5	4.0/27.5	10	0	0	0/0	6		
Averett, Anthony	27	22	5	0	0.0/0.0	0	0	0	0/0	7		
Smith, Jimmy	27	23	4	2	1.0/1.0	1	1	0	0/0	1		
Board, Chris	24	15	9	2	2.5/11.0	5	0	1	0/0	1		
Madubuike, Justin	19	11	8	2	1.0/7.0	2	0	0	0/0	0		
Ellis, Justin	17	6	11	0	0.0/0.0	0	0	0	0/0	1		
Ward, Jihad	16	7	9	4	3.0/23.0	8	0	0	0/0	2		
Williams, Tramon	13	10	3	0	0.0/0.0	2	0	0	0/0	1		
Ngakoue, Yannick	11	11	0	2	3.0/17.0	3	0	2	0/0	1		
Harris, Davontae	8	7	1	0	0.0/0.0	0	0	0	0/0	1		
Bonds, Terrell	5	5	0	0	0.0/0.0	0	0	0	0/0	0		
Gilchrist, Marcus	3	3	0	0	0.0/0.0	0	0	0	0/0	0		
Levine Sr., Anthony	3	3	0	0	0.0/0.0	0	1	0	0/0	0		
Washington, Broderick	2	0	2	0	0.0/0.0	0	0	0	0/0	0		
Young, Tavon	2	2	0	0	0.0/0.0	0	0	0	0/0	0		
Crawford, Aaron	1	0	1	0	0.0/0.0	0	0	0	0/0	0		
Dorsey, Khalil	1	1	0	0	0.0/0.0	0	0	0	0/0	0		
TOTALS	936	616	320	71	39.0/272.0	116	13	22	10/78	67		

 $ASST=Assist, TFL=Tackle\ for\ a\ Loss, Int.=Interception,\ FR=Fumble\ Recovery,\ FF=Forced\ Fumble,\ PD=Pass\ Defense$

2020 RAVENS SPECIAL TEAMS											
PLAYER	TTL.	SOLO	ASST.								
Hill, Justice	9	6	3								
Harrison, Malik	8	5	3								
Board, Chris	7	5	2								
Fort, L.J.	7	4	3								
Welch, Kristian	5	3	2								
Levine Sr., Anthony	4	1	3								
Richards, Jordan	4	3	1								
Boykin, Miles	2	2	0								
Cox, Morgan	2	1	1								
Desir, Pierre	2	2	0								
Harris, Davontae	2	2	0								
Moore, Chris	2	2	0								
Alaka, Otaro	1	0	1								
Bonds, Terrell	1	1	0								
Dorsey, Khalil	1	1	0								
Queen, Patrick	1	1	0								
Tucker, Justin	1	1	0								
Williams, Tramon	1	0	1								
TOTALS	60	40	20								

DEFENSIVE STATS BY RANK												
SACKS		INTERCEPTION	S	TACKLES FOR LO	SS	PASSES DEFENS	ED	QBH				
PLAYER	NO.	PLAYER	NO.	PLAYER	NO.	PLAYER	NO.	PLAYER	NO.			
Judon, Matthew	6.0	Peters, Marcus	4	Judon, Matthew	9	Humphrey, Marlon	11	Judon, Matthew	21			
Campbell, Calais	4.0	Bowser, Tyus	3	Queen, Patrick	9	Peters, Marcus	9	McPhee, Pernell	15			
McPhee, Pernell	3.0	Clark, Chuck	1	Ferguson, Jaylon	7	Averett, Anthony	7	Bowser, Tyus	14			
Ngakoue, Yannick	3.0	Humphrey, Marlon	1	Wolfe, Derek	6	Campbell, Calais	6	Campbell, Calais	10			
Queen, Patrick	3.0	Queen, Patrick	1	Campbell, Calais	5	Bowser, Tyus	5	Queen, Patrick	10			
Ward, Jihad	3.0			Bowser, Tyus	4	Clark, Chuck	4	Ward, Jihad	8			
Board, Chris	2.5			Humphrey, Marlon	4	Elliott, DeShon	4	Board, Chris	5			
Elliott, DeShon	2.5			Ward, Jihad	4	Fort, L.J.	2	Elliott, DeShon	5			
Humphrey, Marlon	2.5			Clark, Chuck	3	Judon, Matthew	2	Ferguson, Jaylon	5			
Bowser, Tyus	2.0			Elliott, DeShon	3	Queen, Patrick	2	Clark, Chuck	4			
Ferguson, Jaylon	2.0			McPhee, Pernell	3	Ward, Jihad	2	Humphrey, Marlon	4			
Clark, Chuck	1.5			Board, Chris	2	Williams, Brandon	2	Wolfe, Derek	4			
Madubuike, Justin	1.0			Fort, L.J.	2	Wolfe, Derek	2	Ngakoue, Yannick	3			
Peters, Marcus	1.0			Madubuike, Justin	2	Board, Chris	1	Madubuike, Justin	2			
Smith, Jimmy	1.0			Ngakoue, Yannick	2	Ellis, Justin	1	Williams, Tramon	2			
Wolfe, Derek	1.0			Smith, Jimmy	2	Ferguson, Jaylon	1	Fort, L.J.	1			
				Williams, Brandon	2	Harris, Davontae	1	Peters, Marcus	1			
				Harrison, Malik	1	Harrison, Malik	1	Smith, Jimmy	1			
				Peters, Marcus	1	McPhee, Pernell	1	Williams, Brandon	1			
						Ngakoue, Yannick	1					
						Smith, Jimmy	1					
						Williams, Tramon	1					

FORCED FUMBL	ES	FUMBLE RECOVER	RIES
PLAYER	NO.	PLAYER	NO.
Humphrey, Marlon	8	Clark, Chuck	3
Peters, Marcus	4	Fort, L.J.	2
Clark, Chuck	2	Peters, Marcus	2
Elliott, DeShon	2	Queen, Patrick	2
Ngakoue, Yannick	2	Ferguson, Jaylon	1
Queen, Patrick	2	Levine Sr., Anthony	1
Board, Chris	1	Smith, Jimmy	1
Fort, L.J.	1	Wolfe, Derek	1

2020 POSTSEASON STATISTICS

WON 1, LOST 1					HEA	D COAC	H: JOH	IN HAF	RBAUGH
01/10 W			l Card Pl						
01/10 W		-13	a I sional P l	t Tenn				1	4,029
01/16 L	3-1			t Buffa					6,772
TEAM STATISTICS							BAL		OPP.
FIRST DOWNS							41		29
Rushing							24		2
Passing							15		23
Penalty							2		4
Third Down-Made/Att							4/30		8/25
Third Down Efficiency						4	16.7%		32.0%
Fourth Down-Made/Att							0/2		1/1
Fourth Down Efficiency							0.0%		100.0%
TOTAL NET YARDS							741		429
Avg. Per Game						;	370.5		214.5
Total Plays							137		104
Avg. Per Play							5.4		4.1
NET YARDS RUSHING							386		83
Avg. Per Game						1	193.0		41.5
Total Rushes							67		38
Avg. Per Rush							5.8		2.2
NET YARDS PASSING							355		346
Avg. Per Game						1	177.5		173.0
Sacked/Yards Lost							9/46		3/25
Gross Yards						,	401		371
Attempts/Completions						-	1/37		63/41
Pct. of Completion						6	0.7%		65.1%
Had Intercepted							2 / 44.0		9/ 41.7
PUNTS/AVERAGE						0,	44. 0 41.3		39.4
Net Punting Average							0/0		39.4
PUNT RETURN/AVG. KICKOFF RETURN/AVG.						1	/20.0		3/24.0
NICKOFF RETURN/AVG. INTERCEPTION RETURN/AV(_						/20.0 /13.0		3/24.0 2/50.5
INTERCEPTION RETURN/AVO PENALTIES/YARDS	G.						/ 13.U B/119		4/21
PENALTIES/YAKUS FUMBLES/BALL LOST						13	5/119		1/0
							5/U 2		-,-
TOUCHDOWNS							2		3 0
Rushing							0		2
Passing Returns							0		1
EXTRA POINTS/ATTEMPTS							2/2		3/3
EXTRA POINTS/ATTEMPTS TWO POINT CONVERSION/A	тт						0/0		3/3 0/0
FIELD GOALS/ATTEMPTS	11.						3/6		3/5
AVG. TIME OF POSSESSION						9	3/0 34:36		25:24
		01			00			O.T.	
* SCORE BY PERIODS TEAM		Q1	Q2 13		Q3	Q4 3		OT	PTS 23
OPPONENTS		13	0		, 14	3		0	30
			-						
	TD	RU	PA	RT	K-PAT	FG	2PT	\$	PTS
J. Tucker	0	0	0	0	2/2	3/6	0	0	11
J. Dobbins	1	1	0	0	0/0	0/0	0	0	6
L. Jackson	2	1 2	0	0	0/0 2/2	0/0 3/6	0	0	23
				- 11	717	4/h	- 11	- 11	
TEAM OPPONENTS	3	0	2	1	3/3	3/5	Õ	Ô	3(

* RUSHING	N	10.	YDS		AVG	LONG		TD
L. Jackson		25	170		6.8	48t		1
J. Dobbins		19	85		4.5	13		1
G. Edwards		18	80		4.4	12		0
T. Huntley		3	32		10.7	19		0
M. Brown		2	19		9.5	15		0
TEAM		67	386 83		5.8	48t 12		2
OPPONENTS		38	83		2.2	12		U
* RECEIVING	TAR		NO.	YDS	AVG	LON		TD
M. Brown	16		11	196	17.8	3		0
M. Andrews	17		8 7	69	8.6	1		0
W. Snead IV J. Dobbins	7 6		4	34 45	4.9	3	9	0
	5		4		11.3	-	•	0
P. Ricard M. Boykin	5 5		3	37 20	9.3 6.7	1 1		0
D. Bryant	2		0	0	0.7	-	0	0
J. Hill	1		0	0	0.0		0	0
TEAM	59		37	401	10.8	3		0
OPPONENTS	61		41	371	9.0	3		2
* INTERCEPTIONS	N	10.	YDS		AVG	LONG		TD
M. Peters		1	13		13.0	13		0
TEAM		1	13		13.0	13		0
OPPONENTS		2	101		50.5	101t		1
* OFFENSIVE FUMBLES			FUM	ا	LST	REC		TD
P. Mekari			2		0	0		0
L. Jackson			1		0	3		0
T. Huntley			1		0	1		0
G. Edwards			1		0	0		0
M. Skura TEAM			<u>0</u> 5		0	1 5		0
OPPONENTS			5 1		0	0		0
* PUNTING	NO.	YDS	AVG	NET	ТВ	IN	LG	В
S. Koch	6	264	44.0	41.3	0	1	55	0
TEAM	6	264	44.0	41.3	0	1	55	0
OPPONENTS	9	375	41.7	39.4	1	6	53	0
* PUNT RETURNS	RET		FC	YDS	AVG	LON	IG	TD
D. Duvernay	0		4	0	0.0		0	0
TEAM	0		4	0	0.0		0	0
OPPONENTS	3		0	16	5.3		8	0
* KICKOFF RETURNS	N	Ю.	YDS		AVG	LONG		TD
D. Duvernay		1	20		20.0	20		0
TEAM		1	20		20.0	20		0
OPPONENTS		3	72		24.0	26		0
* FIELD GOALS		19	20-29		30-39	40-49		50+
J. Tucker		0/0	0/0		2/2	0/2		1/2
TEAM)/0)/0	0/0 2/2		2/2 0/0	0/2 1/3		1/2
OPPONENTS					11/11	1/3		0/0
I Tueker: (220 F2WD F10			-		0,0	1,0		٠,٠

J. Tucker: (33G, 52WR, 51G) (41LU, 46RU, 34G

2-Pt Conv: TM 0-0, OPP 0-0

SACKS: P. McPhee 1.0, D. Wolfe 1.0, M. Judon 1.0, **TM** 3.0, **OPP** 9.0

* PASSING	TTA	CMP	YDS	CMP%	YDS/ATT	TD	TD%	INT	INT%	LONG	SACK/LOST	RATING
L. Jackson	48	31	341	64.6	7.1	0	0.0	2	4.2	31	8/38	68.1
T. Huntley	13	6	60	46.2	4.6	0	0.0	0	0.0	29	1/8	59.8
TEAM	61	37	401	60.7	6.6	0	0.0	2	3.3	31	9/46	66.4
OPPONENTS	63	41	371	65 1	5.9	2	32	1	16	35	3/25	84 8

2020 POSTSEASON DEFENSIVE STATISTICS

		202	O POSTSEASON	BALTIMORE	RAVENS DEFENSIVE S	TATS				
PLAYER	TOTAL	TKL.	ASST	TFL	SACKS/YDS.	QBH	FR	FF	INT./YDS.	PD
Peters, Marcus	9	7	2	0	0.0/0.0	0	0	0	1/13	1
Elliott, DeShon	8	6	2	0	0.0/0.0	0	0	0	0/0	1
Clark, Chuck	7	4	3	1	0.0/0.0	0	0	0	0/0	0
Humphrey, Marlon	7	5	2	0	0.0/0.0	0	0	0	0/0	1
McPhee, Pernell	7	6	1	1	1.0/6.0	1	0	0	0/0	0
Wolfe, Derek	7	5	2	1	1.0/7.0	2	0	0	0/0	0
Fort, L.J.	6	5	1	2	0.0/0.0	1	0	0	0/0	0
Judon, Matthew	6	5	1	1	1.0/12.0	2	0	1	0/0	0
Williams, Brandon	6	3	3	0	0.0/0.0	0	0	0	0/0	0
Smith, Jimmy	5	3	2	0	0.0/0.0	0	0	0	0/0	0
Campbell, Calais	4	1	3	0	0.0/0.0	1	0	0	0/0	1
Queen, Patrick	4	3	1	0	0.0/0.0	1	0	0	0/0	0
Bowser, Tyus	3	2	1	1	0.0/0.0	0	0	0	0/0	1
Madubuike, Justin	3	2	1	0	0.0/0.0	0	0	0	0/0	1
Ward, Jihad	3	3	0	1	0.0/0.0	0	0	0	0/0	0
Williams, Tramon	3	2	1	0	0.0/0.0	0	0	0	0/0	0
Harrison, Malik	2	0	2	0	0.0/0.0	0	0	0	0/0	0
Averett, Anthony	1	1	0	0	0.0/0.0	0	0	0	0/0	0
Board, Chris	1	1	0	0	0.0/0.0	0	0	0	0/0	0
Ellis, Justin	1	1	0	0	0.0/0.0	0	0	0	0/0	0
TOTALS	93	65	28	8	3.0/25.0	8	0	1	1/13	6

ASST=Assist, TFL=Tackle for a Loss, Int.=Interception, FR=Fumble Recovery, FF=Forced Fumble, PD=Pass Defense

2020 RAV	ENS SPEC	AL TEAMS	
PLAYER	TTL.	SOLO	ASST.
Harrison, Malik	2	0	2
Averett, Anthony	1	1	0
Bowser, Tyus	1	1	0
Duvernay, Devin	1	0	1
Elliott, DeShon	1	1	0
Levine Sr., Anthony	1	1	0
Richards, Jordan	1	1	0
Welch, Kristian	1	0	1
TOTALS	9	5	4

			DE	FENSIVE STATS BY	RANK				
SACKS		INTERCEPTIONS		TACKLES FOR L	.oss	PASSES DEFENS	ED	QBH	
PLAYER	NO.	PLAYER	NO.	PLAYER	NO.	PLAYER	NO.	PLAYER	NO.
Judon, Matthew	1.0	Peters, Marcus	1	Fort, L.J.	2	Bowser, Tyus	1	Judon, Matthew	2
McPhee, Pernell	1.0			Bowser, Tyus	1	Campbell, Calais	1	Wolfe, Derek	2
Wolfe, Derek	1.0			Clark, Chuck	1	Elliott, DeShon	1	Campbell, Calais	1
				Judon, Matthew	1	Humphrey, Marlon	1	Fort, L.J.	1
				McPhee, Pernell	1	Madubuike, Justin	1	McPhee, Pernell	1
				Ward, Jihad	1	Peters, Marcus	1	Queen, Patrick	1
				Wolfe, Derek	1				

FORCED FUMBL	ES	FUMBLE REC	OVERIES		
PLAYER	NO.	PLAYER	NO.		
Judon, Matthew	1				

2020 RAVENS HONOR ROLL

T ORLANDO BROWN JR.

Pro Bowl

DE CALAIS CAMPBELL

- Pro Bowl
- AFC Def. Player of the Week (Week 6 at Phi.)

LS Morgan Cox

- Pro Bowl (starter)
- First-team All-Pro (AP)

CB MARLON HUMPHREY

• Pro Bowl

QB Lamar Jackson

- AFC Offensive Player of the Week (Week 1 vs. Cle.)
- AFC Offensive Player of the Week (Week 14 at Cle.)
- Team MVP (local Baltimore media)

OLB MATTHEW **J**UDON

• Pro Bowl

RS JAMES PROCHE II

• All-Rookie Team (PFWA)

LB Patrick Queen

- All-Rookie Team (PFWA)
- AFC Defensive Player of the Week (Week 5 vs. Cin.)

*7 Pro Bowlers, 4 Player of the Week Awards, 1 first-team All-Pro, 1 second-team All-Pro, 1 All-NFL (PFWA), 2 All-Rookies (PFWA), 1 Team MVP (local Baltimore Media)

FB PATRICK RICARD

Pro Bowl (starter)

K Justin Tucker

- Pro Bowl (starter)
- Second-team All-Pro (AP)
- All-NFL (PFWA)



Two-time 2020 AFC Offensive Player of the Week Lamar Jackson escapes the pocket and looks to throw in a victory vs. NYG (12/27/20).



2021 BALTIMORE RAVENS

2020 PLAYER PARTICIPATION CHART

	01.5	o Hou	W 0	0 W40	OIN	o Buu	DIT	o INID	O NE	TEN	o DIT	241	0.015	14.7/	MAC	0 0 N				
PLAYERS	9/13	@ HOU 9/20	KC 9/28	@ WAS 10/4	CIN 10/11	@ PHI 10/18	PIT 11/1	@ IND 11/8	@ NE 11/15	TEN 11/22	@ PIT 12/2	DAL 12/8	@ CLE 12/14	JAX 12/20	NYG 12/27	@ CIN 1/3	GP	GS	DNP	IN
Jerell Adams	PS	PS	PS	PS	NOR	NOR	NOR	NOR	NOR	NOR	NOR	NOR	NOR	NOR	NOR	NOR	0	0	0	0
Aaron Adeoye	PS	PS	PS	PS	PS	PS	PS	PS	PS	PS	Р	PS	PS	PS	PS	PS	1	0	0	0
Otaro Alaka	P	P	P	P	P	IR	IR	IR	IR	IR	IR	IR	IR	IR	IR	IR	5	0	0	0
Mark Andrews Anthony Averett	P P	P P	P P	TE RCB	P P	P P	P IR	P IR	TE IR	P IR	R/C19 IR	R/C19 P	P N	P LCB	P RCB	P RCB	14	4	0	0
Chris Board	P	P	P	P	P	P	MLB	P	P	P	P	P	WLB	P	P	P	16	2	0	0
Tommy Bohanon	NOR	NOR	NOR	NOR	NOR	NOR	NOR	NOR	NOR	NOR	NOR	NOR	PS	NOR	NOR	NOR	0	0	0	0
Terrell Bonds	PS	PS	P	PS	PS	PS	P	СВ	P	IR	R/C19	R/C19	R/C19	IRD	IRD	NOR	4	1	0	0
Tyus Bowser Miles Boykin	P WR	P WR	P P	P WR	P P	P WR	P WR	P WR	P WR	P	P WR	SAM WR	P WR	P WR	P WR	SAM WR	16 16	13	0	0
Nick Boyle	TE	TE	TE	TE	TE	TE	TE	TE	TE	IR.	IR.	IR.	IR.	IR.	IR.	IR.	9	9	0	0
Bradley Bozeman	LG	LG	LG	LG	LG	LG	LG	LG	LG	LG	LG	LG	LG	LG	LG	LG	16	16	0	0
Ben Bredeson	N	N	N	P	P	N	N	Р	Р	N	P	P	P	P	P	P	10	0	0	6
Jake Breeland	R/NFIN	R/NFIN	R/NFIN	R/NFIN	R/NFIN	R/NFIN	R/NFIN	R/NFIN	R/NFIN	R/NFIN	R/NFIN	R/NFIN	R/NFIN	R/NFIN	R/NFIN	R/NFIN P	0	0	0	0
Nate Brooks Marquise Brown	NOR P	NOR WR	NOR WR	NOR WR	NOR WR	NOR WR	NOR WR	NOR WR	PS WR	PS WR	PS WR	PS WR	PS WR	PS WR	PS P	WR	16	14	0	0
Orlando Brown Jr.	RT	RT	RT	LT	RT	RT	RT	LT	LT	LT	LT	LT	LT	LT	LT	LT	16	16	0	0
Dez Bryant	NOR	NOR	NOR	NOR	NOR	NOR	PS	Р	PS	P	P	Х	R/C19	Р	P	P	6	0	1	0
Calais Campbell	DT	DT	DT	DT	DT	DT	DT	DT	N	N	R/C19	DT	DT	N	DT	DT	12	12	0	3
Chuck Clark	SS PS	SS PS	SS PS	SS PS	SS N	SS N	SS N	SS X	SS X	SS X	SS C	SS N	SS N	SS N	SS N	SS C	16 2	16 2	3	7
Trystan Colon Morgan Cox	P	P	P	P	P	P	P	P	P	P	R/C19	P	P	P	P	P	15	0	0	0
Aaron Crawford	PS	PS	PS	PS	PS	PS	PS	PS	PS	PS	P	PS	PS	PS	PS	PS	1	0	0	0
James Crawford	NOR	NOR	NOR	NOR	NOR	NOR	NOR	NOR	NOR	NOR	NOR	NOR	NOR	NOR	PS	PS	0	0	0	0
Sean Culkin	NOR	NOR	PS	PS	PS	PS	PS	PS	PS	PS	P	PSIR	PSIR	PSIR	PSIR	PSIR	1	0	0	0
Pierre Desir J.K. Dobbins	NOR P	NOR P	NOR P	NOR P	NOR P	NOR P	NOR P	NOR P	NOR P	NOR P	PS R/C19	P P	PS P	P P	P RB	PS P	3 15	0	0	0
Khalil Dorsey	PS	PS	P	P	P	P	P	P	IR .	IR	IR	IR IR	IR	IR	IR.	IR IR	6	0	0	0
Devin Duvernay	P	P	Р	P	P	P	P	P	P	P	WR	WR	P	P	P	WR	16	3	0	0
Gus Edwards	Р	Р	Р	Р	Р	Р	RB	RB	Р	RB	RB	Р	Р	RB	Р	RB	16	6	0	0
Parker Ehinger	NOR	NOR	NOR	NOR	NOR	NOR	NOR	NOR	NOR	NOR	NOR	PS	PS	PS	PS	PS	0	0	0	0
DeShon Elliott Justin Ellis	FS P	FS P	FS P	FS P	FS N	FS NT	FS N	FS P	FS P	FS NT	FS NT	FS P	FS P	FS P	FS P	FS N	16 13	16 3	0	3
Jaylon Ferguson	P	P	P	P	P	P	P	P	P	P	SAM	P	N	P	N	P	14	1	0	2
D.J. Fluker	P	P	P	RT	P	Р	Р	RT	RT	RT	RT	P	P	RT	RT	RT	16	8	0	0
L.J. Fort	Р	WLB	WLB	WLB	WLB	WLB	WLB	N	N	Р	WLB	Р	P	Р	P	WLB	14	8	0	2
Marcus Gilchrist	NOR P	NOR P	NOR	PS P	P P	P X	NOR	NOR	NOR	NOR	NOR	NOR	NOR	NOR	NOR	NOR	5	0	0	0
Robert Griffin III Xavier Grimble	NOR	PS	PSIR	PSIR	PSIR	PSIR	X PSIR	PS PS	PS PS	NOR	QB NOR	IR NOR	IR NOR	IR NOR	IR NOR	IR NOR	0	0	6	0
Nate Hairston	NOR	NOR	NOR	NOR	NOR	PS	PS	PS	PS	PS	PS	PS	NOR	NOR	NOR	NOR	0	0	0	0
Davontae Harris	NOR	NOR	NOR	NOR	NOR	NOR	NOR	NOR	NOR	#	Р	RCB	P	P	IR	IR	4	1	0	0
Malik Harrison	WLB	WLB	P	Р	P	Р	P	WLB	WLB	WLB	P	Р	P	WLB	WLB	P	16	7	0	0
Justice Hill Will Holden	N PS	N PS	N PS	P PS	N PS	P PS	P PS	P PS	P PS	P P	P R/C19	P R/C19	P NOR	P NOR	P NOR	P	12	0	0	0
Braxton Hoyett	NOR	NOR	NOR	NOR	NOR	NOR	NOR	NOR	NOR	NOR	NOR	PS	PS	PS	PS	NOR PS	0	0	0	0
Marlon Humphrey	LCB	LCB	DB	DB	DB	DB	LCB	R/C19	RCB	RCB	RCB	DB	RCB	RCB	LCB	DB	15	15	0	0
Tyler Huntley	PS	PS	PS	PS	PS	PS	PS	PS	PS	PS	Χ	PS	PS	P	Х	P	2	0	2	0
Mark Ingram II	RB	RB	RB	RB	RB	RB	N	N	RB	P	R/C19	RB	RB	N	N	P	11	9	0	4
Lamar Jackson Matthew Judon	QB SAM	QB SAM	QB SAM	QB SAM	QB SAM	QB SAM	QB SAM	QB SAM	QB SAM	QB SAM	R/C19 R/C19	QB R/C19	QB SAM	QB SAM	QB SAM	QB	15 14	15 13	0	0
Jayron Kearse	NOR	NOR	NOR	NOR	NOR	NOR	NOR	NOR	NOR	NOR	NOR	NOR	NOR	NOR	NOR	PS	0	0	0	0
Sam Koch	Р	Р	P	Р	Р	Р	Р	Р	Р	P	Р	Р	P	Р	Р	R/C19	15	0	0	0
Anthony Levine Sr.	Р	DB	P	P	P	N	P	P	P	P	Р	P	P	P	P	P	15	1	0	1
Justin Madubuike Iman Marshall	N ID	IR	IR	N IR	P IR	P IR	P IR	P IR	DT R/C19	DT R/C19	R/C19	IR	P IR	DT	P IR	P IR	10	3	0	5
Pernell McPhee	IR RUSH	RUSH	RUSH	RUSH	RUSH	RUSH	RUSH	P	P P	RUSH	IR R/C19	RUSH	RUSH	IR RUSH	RUSH	RUSH	15	13	0	0
Trace McSorley	N	N	N	N	N	N	N	N	N	R/C19	P	X	P	IR	IR	IR	2	0	1	9
Patrick Mekari	Р	P	P	Р	RG	P	Р	RG	RG	С	R/C19	С	С	С	С	N	14	8	0	1
Chris Moore	N DC	N PS	N PS	N	N PS	N	P	IR PS	IR PS	IR DC	IR DC	IRD PS	IRD	IRD	P PS	P PS	3	0	0	6
Jaylon Moore Nick Moore	PS PS	PS	PS	PS PS	PS	PS PS	PS PS	PS	PS PS	PS PS	PS P	PS	PS PS	PS PS	PS	PS PS	1	0	0	0
Yannick Ngakoue	NOR	NOR	NOR	NOR	NOR	NOR	P	RUSH	RUSH	P	RUSH	P	P	P	P	N	9	3	0	1
Josh Nurse	NOR	NOR	NOR	NOR	NOR	NOR	NOR	NOR	NOR	NOR	NOR	NOR	NOR	PS	NOR	NOR	0	0	0	0
Marcus Peters	RCB	RCB	LCB	LCB	LCB	LCB	RCB	RCB	LCB	LCB	LCB	LCB	LCB	N	N	LCB	14	14	0	2
Tyre Phillips Ben Powers	RG P	RG P	RG P	RG P	N P	RG P	RG P	IR P	IR P	IR RG	P RG	RT RG	RT RG	P RG	P RG	P RG	12 16	7	0	0
R.J. Prince	NOR	NOR	NOR	NOR	NOR	NOR	NOR	NOR	PS	PS	X	PS	PS	PS	PS	PS	0	0	1	0
James Proche II	Р	P	P	P	Р	Р	P	Р	Р	P	P	Р	P	P	N	N	14	0	0	2
Patrick Queen	MLB	MLB	MLB	MLB	MLB	MLB	MLB	MLB	MLB	MLB	MLB	MLB	MLB	MLB	MLB	MLB	16	16	0	0
Patrick Ricard Jordan Richards	FB P	P P	FB P	P P	FB P	P P	FB P	P P	P P	FB P	R/C19 P	FB P	FB P	FB P	FB P	FB P	15 16	10	0	0
Chauncey Rivers	PS	PS	PS	PS	PS	PS	PS	PS	PS	PS	P	PS	PS	PS	PS	PS	1	0	0	0
Jake Rodgers	NOR	NOR	NOR	NOR	NOR	NOR	NOR	NOR	NOR	NOR	N	Active	NOR	NOR	NOR	NOR	0	0	0	1
Matt Skura	С	С	С	С	C	C	С	С	С	TE	R/C19	P	TE	P	С	P	15	12	0	0
Jimmy Smith	P	P	RCB	P	RCB	RCB	P	RCB	N	P	LCB D/C10	N D/C10	P	N	N	N	11	5	0	5
Willie Snead IV Ronnie Stanley	WR LT	WR LT	WR LT	P N	WR LT	WR LT	P LT	WR IR	P IR	WR IR	R/C19 IR	R/C19 IR	P IR	WR IR	P IR	IR	13	8	0	1
Geno Stone	N	N	N	N	PS	PS	PS	P	P	N	NOR	R/C19	R/C19	R/C19	R/C19	NOR	2	0	0	5
Eric Tomlinson	NOR	NOR	NOR	NOR	NOR	NOR	NOR	NOR	NOR	NOR	TE	Р	Р	P	TE	P	6	2	0	0
Johnny Townsend	NOR	NOR	NOR	NOR	NOR	NOR	NOR	NOR	NOR	NOR	NOR	NOR	NOR	NOR	NOR	P	1	0	0	0
Justin Tucker	P P	P P	P P	P P	P P	P P	P	P N	P N	P N	P R/C19	P P	P P	P N	P P	P P	16	0	0	5
Jihad Ward Nigel Warrior	PS PS	PS PS	PS	PS PS	PS PS	PS PS	N PS	PS PS	PS PS	PS PS	PS PS	PS PS	PS PS	PS PS	PS	PS	10	0	0	0
Broderick Washington	P	P	N	P	N N	P	N N	N N	P	P	P	N N	N N	P	N	N	8	0	0	8
Kristian Welch	PS	PSIR	PSIR	PSIR	PS	Р	Р	Р	Р	P	Р	Р	P	N	P	P	10	0	0	1
Antoine Wesley	IR IR	IR IR	IR	IR	IR	IR	IR	IR	IR	IR IR	IR IR	IR	IR	IR IR	IR IR	IR	0	0	0	0
DeAndrew White Brandon Williams	IR NT	IR NT	IR NT	IR NT	IR NT	IR R/C19	IR NT	IR NT	IR NT	IR N	IR N	IR NT	IR NT	IR NT	IR NT	IR NT	13	13	0	2
Tramon Williams	NOR	NOR	NOR	NOR	NOR	NOR	NOR	NOR	NI P	P	P	NI N	N I	P	P	NI P	6	0	0	2
Ty'Son Williams	PS	PS	PS	PS	PS	PS	PS	PS	PS	PS	X	PS	PS	PS	PS	PS	0	0	2	0
		NOR	NOR	NOR	NOR	NOR	NOR	NOR	NOR	Р	Р	Р	N	NOR	NOR	NOR	3	0	0	1
Luke Willson	NOR				-		-									-		-		
Luke Willson Derek Wolfe	DE	P	P	N	P	N	P	P	DE	DE	DE	DE	DE	DE	DE	P	14	8	0	2
Luke Willson					P PS IR	N PS IR	P PS IR	P PSIR IR	DE PSIR IR	PSIR IR	PSIR IR	PSIR IR	PS IR	PS IR	PS IR	P PS IR	14 0 2	8 0 0	0 0	0 0

LEGEND:

Bold=Starters, P=Player was a substitution, N=On Inactive List, X=Did Not Play (Non-injury), R/C19=Reserve/COVID-19, IR=Injured Reserve, PS=Practice Squad, NOR=Not on Roster, PSIR=Practice Squad/Injured Reserve, R/NFIN=Reserve/NFIN, IRD=Injured Reserve - Designated For Return, #=Roster Exemption

2020 POSTSEASON PLAYER PARTICIPATION

DIAVERO	@ TEN	@ BUF				
PLAYERS	1/10	1/16	GP	GS	DNP	IN
Aaron Adeoye	PS	PS PS	0	0	0	0
Otaro Alaka	IR	IR	0	0	0	0
Mark Andrews	TE	P	2	1	0	0
Anthony Averett	P	DB	2	1	0	0
Chris Board	P	P	2	0	0	0
Terrell Bonds	PS	PS	0	0	0	0
Tyus Bowser	P	P	2	0	0	0
Miles Boykin	WR	WR	2	2	0	0
Nick Boyle	IR	IR	0	0	0	0
Bradley Bozeman	LG	LG	2	2	0	0
Ben Bredeson	IR	IR	0	0	0	0
Jake Breeland	R/NFIN	R/NFIN	0	0	0	0
Marquise Brown	Р	WR	2	1	0	0
Orlando Brown Jr.	LT	LT	2	2	0	0
Dez Bryant	P	Р	2	0	0	0
Calais Campbell	DT	DT	2	2	0	0
Chuck Clark	SS	SS	2	2	0	0
Trystan Colon	X	Χ	0	0	2	0
Morgan Cox	P	P	2	0	0	0
Aaron Crawford	PS	PS	0	0	0	0
Sean Culkin	PS	PS	0	0	0	0
Pierre Desir	PS	N	0	0	0	1
J.K. Dobbins	RB	P	2	1	0	0
Khalil Dorsey	IR	IR	0	0	0	0
Devin Duvernay	P	P	2	0	0	0
Gus Edwards	P	RB	2	1	0	0
Parker Ehinger	PS	PSIR	0	0	0	0
DeShon Elliott	FS	FS	2	2	0	0
Justin Ellis	P	N	1	0	0	1
Jaylon Ferguson	N	N	0	0	0	2
D.J. Fluker	Р	Р	2	0	0	0
L.J. Fort	WLB	P	2	1	0	0
Robert Griffin III	IR	IR	0	0	0	0
Davontae Harris	IR	IRD	0	0	0	0
Malik Harrison	MLB	Р	2	1	0	0
Justice Hill	P	P	2	0	0	0
Braxton Hoyett	PS	PS	0	0	0	0
Marlon Humphrey	RCB	DB	2	2	0	0
Tyler Huntley	X	P	1	0	1	0
Mark Ingram II	N	N	0	0	0	2
Lamar Jackson	QB	QB	2	2	0	0
Matthew Judon	SAM	SAM	2	2	0	0
Jayron Kearse	PS	PS	0	0	0	0
Sam Koch	P	P	2	0	0	0
Anthony Levine Sr.	P	P	2	0	0	0
Justin Madubuike	P	P	2	0	0	0
Greg Mancz	NOR	PS	0	0	0	0
Iman Marshall	IR .	IR .	0	0	0	0
Pernell McPhee	RUSH	P	2	1	0	0
Trace McSorley	IR IR	IR	0	0	0	0
Patrick Mekari	C	C	2	2	0	0
Jordan Mills	NOR	PS	0	0	0	0
Chris Moore	N N	P	1	0	0	1
Jaylon Moore	PS	PS	0	0	0	0
Nick Moore	PS	PS	0	0	0	0
Yannick Ngakoue	P P	RUSH	2	1	0	0
Marcus Peters	LCB	СВ	2	2	0	0
Tyre Phillips	RT	RG	2	2	0	0
Ben Powers	RG	RG	2	2	0	0
R.J. Prince	N N	PS	0	0	0	1
James Proche II	N N	N P S	0	0	0	2
Patrick Queen	P	MLB	2	1	0	0
Patrick Ricard	FB	FB	2	2	0	0
Jordan Richards	P	гв Р	2	0	0	0
Chauncey Rivers	PS PS	PS PS	0	0	0	0
Matt Skura	PS P	<u>Р</u> 5	2	0	0	0
Jimmy Smith	P	CB	2 2	1	0	0
Willie Snead IV	P	PR	2 2	1	0	0
		PK IR		0	0	0
Ronnie Stanley Eric Tomlinson	IR TE	P P	0 2	1	0	0
Johnny Townsend	N P	N D	0	0	0	2 0
Justin Tucker		P	2	0	0	
Jihad Ward	P	P	2	0	0	0
Nigel Warrior	PS N	PS	0	0	0	0
Broderick Washington	N	N .	0	0	0	2
Kristian Welch	P (2)	P	2	0	0	0
Antoine Wesley	IR	IR	0	0	0	0
DeAndrew White	IR	IR	0	0	0	0
Brandon Williams	NT	NT	2	2	0	0
Tramon Williams	X	P	1	0	1	0
Ty'Son Williams	PS	PS	0	0	0	0
Derek Wolfe	DE	Р	2	1	0	0
Eli Wolf	PS	PS	0	0	0	0
Tavon Young	IR	IR	0	0	0	0
LEGEND:						

Bold=Starters, P=Player was a substitution, X=Did Not Play (Non-injury), N=On Inactive List, PS=Practice Squad, IR=Injured Reserve, IRD=Injured Reserve - Designated For Return, PSIR=Practice Squad/Injured Reserve, R/NFIN=Reserve/NFIN, NOR=Not on Roster

2020 GAME-BY-GAME STARTERS

					202	20 REGULAR SEA	SON					
						OFFENSE						
DATE	OPPONENT	WR	LT	LG	С	RG	RT	TE	QB	FB	RB	WR
9/13	Cleveland	Willie Snead IV/ Miles Boykin	Ronnie Stanley	Bradley Bozeman	Matt Skura	Tyre Phillips	Orlando Brown Jr.	Nick Boyle	Lamar Jackson	Patrick Ricard	Mark Ingram II	-
9/20	at Houston	Miles Boykin/ Willie Snead IV	Ronnie Stanley	Bradley Bozeman	Matt Skura	Tyre Phillips	Orlando Brown Jr.	Nick Boyle	Lamar Jackson	-	Mark Ingram II	Marquise Brown
9/28	Kansas City	Willie Snead IV	Ronnie Stanley	Bradley Bozeman	Matt Skura	Tyre Phillips	Orlando Brown Jr.	Nick Boyle	Lamar Jackson	Patrick Ricard	Mark Ingram II	Marquise Brown
10/4	at Washington	Miles Boykin	Orlando Brown Jr.	Bradley Bozeman	Matt Skura	Tyre Phillips	D.J. Fluker	Mark Andrews/ Nick Boyle	Lamar Jackson	-	Mark Ingram II	Marquise Brown
10/11	Cincinnati	Willie Snead IV	Ronnie Stanley	Bradley Bozeman	Matt Skura	Patrick Mekari	Orlando Brown Jr.	Nick Boyle	Lamar Jackson	Patrick Ricard	Mark Ingram II	Marquise Brown
10/18	at Philadelphia	Willie Snead IV/ Miles Boykin	Ronnie Stanley	Bradley Bozeman	Matt Skura	Tyre Phillips	Orlando Brown Jr.	Nick Boyle	Lamar Jackson	-	Mark Ingram II	Marquise Brown
11/1	Pittsburgh	Miles Boykin	Ronnie Stanley	Bradley Bozeman	Matt Skura	Tyre Phillips	Orlando Brown Jr.	Nick Boyle	Lamar Jackson	Patrick Ricard	Gus Edwards	Marquise Brown
11/8	at Indianapolis	Willie Snead IV/ Miles Boykin	Orlando Brown Jr.	Bradley Bozeman	Matt Skura	Patrick Mekari	D.J. Fluker	Nick Boyle	Lamar Jackson	-	Gus Edwards	Marquise Brown
11/15	at New England	Miles Boykin	Orlando Brown Jr.	Bradley Bozeman	Matt Skura	Patrick Mekari	D.J. Fluker	Nick Boyle/ Mark Andrews	Lamar Jackson	-	Mark Ingram II	Marquise Brown
11/22	Tennessee	Willie Snead IV	Orlando Brown Jr.	Bradley Bozeman	Patrick Mekari	Ben Powers	D.J. Fluker	Matt Skura	Lamar Jackson	Patrick Ricard	Gus Edwards	Marquise Brown
12/2	at Pittsburgh	Miles Boykin/ Devin Duvernay	Orlando Brown Jr.	Bradley Bozeman	Trystan Colon	Ben Powers	D.J. Fluker	Eric Tomlinson	Robert Griffin III	-	Gus Edwards	Marquise Brown
12/8	Dallas	Miles Boykin/ Devin Duvernay	Orlando Brown Jr.	Bradley Bozeman	Patrick Mekari	Ben Powers	Tyre Phillips	-	Lamar Jackson	Patrick Ricard	Mark Ingram II	Marquise Brown
12/14	at Cleveland	Marquise Brown	Orlando Brown Jr.	Bradley Bozeman	Patrick Mekari	Ben Powers	Tyre Phillips	Matt Skura	Lamar Jackson	Patrick Ricard	Mark Ingram II	Miles Boykin
12/20	Jacksonville	Willie Snead IV/ Marquise Brown	Orlando Brown Jr.	Bradley Bozeman	Patrick Mekari	Ben Powers	D.J. Fluker	-	Lamar Jackson	Patrick Ricard	Gus Edwards	Miles Boykin
12/27	N.Y. Giants	Miles Boykin	Orlando Brown Jr.	Bradley Bozeman	Patrick Mekari	Ben Powers	D.J. Fluker	Matt Skura/ Eric Tomlinson	Lamar Jackson	Patrick Ricard	J.K. Dobbins	-
1/3	at Cincinnati	Miles Boykin/ Marquise Brown	Orlando Brown Jr.	Bradley Bozeman	<u>Trystan Colon</u>	Ben Powers	D.J. Fluker	-	Lamar Jackson	Patrick Ricard	Gus Edwards	<u>Devin Duvernay</u>

						2020 REGUI	LAR SEASON						
						DEF	ENSE						
DATE	OPPONENT	DT	NT	DE	RUSH	MLB	WLB	SAM	LCB	SS	FS	RCB	DB
9/13	Cleveland	Calais Campbell	Brandon Williams	Derek Wolfe	Pernell McPhee	Patrick Queen	Malik Harrison	Matthew Judon	Marlon Humphrey	Chuck Clark	DeShon Elliott	Marcus Peters	
9/20	at Houston	Calais Campbell	Brandon Williams		Pernell McPhee	Patrick Queen	L.J. Fort	Matthew Judon	Marlon Humphrey	Chuck Clark	DeShon Elliott	Marcus Peters	Anthony Levine Sr.
9/28	Kansas City	Calais Campbell	Brandon Williams	-	Pernell McPhee	Patrick Queen	L.J. Fort	Matthew Judon	Marcus Peters	Chuck Clark	DeShon Elliott	Jimmy Smith	Marlon Humphrey
10/4	at Washington	Calais Campbell	Brandon Williams		Pernell McPhee	Patrick Queen	L.J. Fort	Matthew Judon	Marcus Peters	Chuck Clark	DeShon Elliott	Anthony Averett	Marlon Humphrey
10/11	Cincinnati	Calais Campbell	Brandon Williams	-	Pernell McPhee	Patrick Queen	L.J. Fort	Matthew Judon	Marcus Peters	Chuck Clark	DeShon Elliott	Jimmy Smith	Marlon Humphrey
10/18	at Philadelphia	Calais Campbell	Justin Ellis	-	Pernell McPhee	Patrick Queen	L.J. Fort	Matthew Judon	Marcus Peters	Chuck Clark	DeShon Elliott	Jimmy Smith	Marlon Humphrey
11/1	Pittsburgh	Calais Campbell	Brandon Williams	-	Pernell McPhee	Patrick Queen/	L.J. Fort	Matthew Judon	Marcus Peters	Chuck Clark	DeShon Elliott	Marlon Humphrey	
						Chris Board							
11/8	at Indianapolis	Calais Campbell	Brandon Williams		Yannick Ngakoue	Patrick Queen	Malik Harrison	Matthew Judon	Marcus Peters	Chuck Clark	DeShon Elliott	Jimmy Smith	Terrell Bonds
11/15	at New England	Justin Madubuike	Brandon Williams	Derek Wolfe	Yannick Ngakoue	Patrick Queen	Malik Harrison	Matthew Judon	Marcus Peters	Chuck Clark	DeShon Elliott	Marlon Humphrey	
11/22	Tennessee	Justin Madubuike	Justin Ellis	Derek Wolfe	Pernell McPhee	Patrick Queen	Malik Harrison	Matthew Judon	Marcus Peters	Chuck Clark	DeShon Elliott	Marlon Humphrey	
12/2	at Pittsburgh	-	Justin Ellis	Derek Wolfe	Yannick Ngakoue	Patrick Queen	L.J. Fort	Jaylon Ferguson	Marcus Peters	Chuck Clark	DeShon Elliott	Jimmy Smith	Marlon Humphrey
12/8	Dallas	Calais Campbell	Brandon Williams	Derek Wolfe	Pernell McPhee	Patrick Queen		Tyus Bowser	Marcus Peters	Chuck Clark	DeShon Elliott	Davontae Harris	Marlon Humphrey
12/14	at Cleveland	Calais Campbell	Brandon Williams	Derek Wolfe	Pernell McPhee	Patrick Queen	Chris Board	Matthew Judon	Marcus Peters	Chuck Clark	DeShon Elliott	Marlon Humphrey	
12/20	Jacksonville	Justin Madubuike	Brandon Williams	Derek Wolfe	Pernell McPhee	Patrick Queen	Malik Harrison	Matthew Judon	Anthony Averett	Chuck Clark	DeShon Elliott	Marlon Humphrey	
12/27	N.Y. Giants	Calais Campbell	Brandon Williams	Derek Wolfe	Pernell McPhee	Patrick Queen	Malik Harrison	Matthew Judon	Marlon Humphrey	Chuck Clark	DeShon Elliott	Anthony Averett	
1/3	at Cincinnati	Calais Campbell	Brandon Williams	-	Pernell McPhee	Patrick Queen	L.J. Fort	Tyus Bowser	Marcus Peters	Chuck Clark	DeShon Elliott	Anthony Averett	Marlon Humphrey

Rookies underlined.

					2020 PC	OSTSEASON									
	OFFENSE														
DATE	E OPPONENT WR LT LG C RG RT TE QB FB RB														
1/10	at Tennessee	Miles Boykin	Orlando Brown Jr.	Bradley Bozeman	Patrick Mekari	Ben Powers	Tyre Phillips	Mark Andrews/ Eric Tomlinson	Lamar Jackson	Patrick Ricard	J.K. Dobbins				
1/16	at Buffalo	Willie Snead IV/ Marquise Brown/ Miles Boykin	Orlando Brown Jr.	Bradley Bozeman	Patrick Mekari	Ben Powers	Tyre Phillips		Lamar Jackson	Patrick Ricard	Gus Edwards				

						2020 POST	TSEASON						
	DEFENSE												
DATE	OPPONENT	DT	NT	DE	RUSH	MLB	WLB	SAM	LCB	FS	SS	RCB	DB
1/10	at Tennessee	Calais Campbell	Brandon Williams	Derek Wolfe	Pernell McPhee	Malik Harrison	L.J. Fort	Matthew Judon	Marcus Peters	DeShon Elliott	Chuck Clark	Marlon Humphrey	-
1/16	at Buffalo	Calais Campbell	Brandon Williams	-	Yannick Ngakoue	Patrick Queen	-	Matthew Judon	Marcus Peters	DeShon Elliott	Chuck Clark	Anthony Averett	Marlon Humphrey/
													Jimmy Smith

Rookies underlined.



HOW THE 2020 RAVENS WERE BUILT

YEAR	DRAFTEES (33)	FREE AGENTS (24)	TRADES (3)
2006	P Sam Koch (6a)		· · · · · · · · · · · · · · · · · · ·
2011	CB Jimmy Smith (1)		
2012		DB/LB Anthony Levine Sr. (FA '12)	
2013	DT Brandon Williams (3)		
2015	TE Nick Boyle (5a) *		
2016	T Ronnie Stanley (1) * CB Tavon Young (4a) * WR/RS Chris Moore (4b) OLB Matthew Judon (5)		
2017	CB Marlon Humphrey (1) OLB Tyus Bowser (2) S Chuck Clark (6)		
2018	QB Lamar Jackson (1b) T Orlando Brown Jr. (3a) TE Mark Andrews (3b) CB Anthony Averett (4a) S DeShon Elliott (6a) G/C Bradley Bozeman (6c)	QB Robert Griffin III (FA '18) * WR/RS Willie Snead IV (RSFA NO '18)	
2019	WR Marquise Brown (1) OLB Jaylon Ferguson (3a) WR Miles Boykin (3b) RB Justice Hill (4a) G Ben Powers (4b) CB Iman Marshall (4c) * QB Trace McSorley (6) *	DT Justin Ellis (FA '19) RB Mark Ingram II (UFA NO '19) OLB Pernell McPhee (UFA Was. '19) S Jordan Richards (FA '19) DE Jihad Ward (FA '19)	CB Marcus Peters (TR LAR '19)
2020	ILB Patrick Queen (1) RB J.K. Dobbins (2) DT Justin Madubuike (3a) WR Devin Duvernay (3b) ILB Malik Harrison (3c) G/T Tyre Phillips (3d) G Ben Bredeson (4) * DT Broderick Washington (5) WR James Proche II (6)	WR Dez Bryant (FA '20) TE Sean Culkin (FA '20) ^ DB Pierre Desir (FA '20) \$\textstyle G Parker Ehinger (FA '20) \$\textstyle G/T D.J. Fluker (FA '20) \$\textstyle G/T D.J. Fluker (FA '20) \$\textstyle DT Braxton Hoyett (FA '20) ^ S Jayron Kearse (FA '20) ^ C Greg Mancz (FA '20) ^ T Jordan Mills (FA '20) ^ LS Nick Moore (FA '20) ^ G/T R.J. Prince (FA '20) ^ TE Eric Tomlinson (FA '20) WR DeAndrew White (FA '20) * CB Tramon Williams (FA '20) DE Derek Wolfe (UFA Den. '20)	DE Calais Campbell (TR Jax. '20) DE Yannick Ngakoue (TR Min. '20)

Key: *Injured Reserve, ^Practice Squad, RSFA = Restricted Free Agent, TR = Trade, UFA = Unrestricted Free Agent, δ = Reserve/NFI, Σ = Practice Squad/Injured Reserve, Φ = Injured Reserve - Designated For Return

2020 GAME-BY-GAME OFFENSE

			000	aa BEalli	40.05	A O O N D	AVENO	0.1.UE D	V 0414	- 0555	105			- 10-			
	09/13	09/20	09/28	20 REGU 10/04	10/11	ASON R 10/18	11/01	11/08	Y-GAMI 11/15	E OFFEN 11/22	12/02	12/08	12/14	12/20	12/27	01/03	
	CLE	@ HOU	KC	@ WAS	CIN	@ PHI	PIT	@ IND	@ NE	TEN	@ PIT	DAL	@ CLE	JAX	NYG	@ CIN	Totals
FIRST DOWNS																	
Total Rushing	23 7	23 11	16 8	18 7	17 6	17 7	25 13	19 9	19 7	21 9	10 8	19 16	25 13	26 11	25 15	24 19	327 166
Passing	16	11	5	10	10	10	11	9	11	9	1	2	9	13	10	5	142
Penalty THIRD DOWNS	0	1	3	1	1	0	1	1	1	3	1	1	3	2	0	0	19
Attempts	11	14	9	11	15	16	15	13	13	15	13	11	11	12	11	17	207
Converted Percentage	6 54.5%	5 35.7%	3 33.3%	5 45.5%	7 46.7%	6 37.5%	8 53.3%	5 38.5%	6 46.2%	9 60.0%	3 23.1%	5 45.5%	6 54.5%	8 66.7%	8 72.7%	11 64.7%	101 48.8%
FOURTH DOWNS	04.070	00.770	00.070	40.070	40.770	07.0%	00.0%	00.070	70.270	00.070	20.170	40.070	04.070	00.770	72.770	04.770	
Attempts	0 0	2	1 0	2	1 0	0 0	2 1	1 1	3 1	0 0	1 1	1 1	1 1	2 1	0	2 1	19 12
Converted Percentage	0	100.0%	0.0%	100.0%	0.0%	0	50.0%	100.0%	33.3%	0	100.0%	100.0%	100.0%	50.0%	0	50.0%	63.2%
TOT. OFFENSE		407									242				400		
Net Yards Plays	381 58	407 65	228 53	350 56	332 62	355 67	457 79	266 63	357 64	306 63	219 49	401 54	385 57	409 64	432 66	525 73	5,810 993
Avg./Play	6.6	6.3	4.3	6.3	5.4	5.3	5.8	4.2	5.6	4.9	4.5	7.4	6.8	6.4	6.5	7.2	5.9
RUSHING	111	220	150	1 //	161	100	265	110	115	120	120	20.4	221	150	240	40.4	2 071
Net Yards Rush. Att.	111 30	230 37	158 21	144 32	161 24	182 37	265 47	110 38	115 28	129 33	129 28	294 37	231 32	159 37	249 40	404 54	3,071 555
Avg./Att.	3.7	6.2	7.5	4.5	6.7	4.9	5.6	2.9	4.1	3.9	4.6	7.9	7.2	4.3	6.2	7.5	5.5
PASSING Net Yards	270	177	70	206	171	173	192	156	242	177	90	107	154	250	183	121	2,739
Attempts	26	24	28	23	37	27	28	23	34	29	18	17	21	26	26	19	406
Completions Completion Pct	21 80.8%	18 75.0%	15 53.6%	15 65.2%	19 51.4%	16 59.3%	13 46.4%	19 82.6%	24 70.6%	17 58.6%	9 50.0%	12 70.6%	12 57.1%	19 73.1%	17 65.4%	11 57.9%	257 63.3%
Avg. Gain Per Pass Play	9.6	6.3	2.2	8.6	4.5	5.8	6.0	6.2	6.7	5.9	4.3	6.3	6.2	9.3	7.0	6.4	6.3
Intercepted	0 284	0 204	0 97	2 208	1 180	0 186	2 208	0 170	1 249	1 186	1 110	1 107	0 176	1 250	0 183	1 121	11 2,919
Gross Yards Sacked	2.0	4.0	4.0	1.0	1.0	3.0	4.0	2.0	2.0	1.0	3.0	0.0	4.0	1.0	0.0	0.0	32.0
Yards Lost	14	27	27	2	9	13	16	14	7	9	20	0	22	0	0	0	180
PENALTIES Number	7	3	6	5	4	12	9	5	8	6	7	4	8	4	10	6	104
Yards	66	21	45	30	25	132	110	55	64	81	86	23	69	40	65	49	961
FUMBLES Number	2	0	3	0	0	2	4	3	3	0	1	1	1	4	1	0	25
Lost	1	Ö	1	Ö	0	Õ	2	1	0	Ö	i	Ó	Ó	0	i	Ö	7
PUNTING	105	0.4	1.47	1.41	177	005	110	060	151	106	001	0.4	170			100	0.040
Yards Punts	125 3	94 2	147 3	141 3	177 4	325 7	119 3	268 6	151 3	126 3	321 7	34 1	172 4	0 0	68 2	100 2	2,368 53
Net Avg.	41.3	42.0	46.7	48.0	38.3	43.6	38.0	41.2	50.3	42.0	45.0	34.0	41.8	0.0	31.0	37.0	42.3
Gross Avg. Touchbacks	41.7 0	47.0 0	49.0 0	47.0 0	44.3 1	46.4 0	39.7 0	44.7 0	50.3 0	42.0 0	45.9 0	34.0 0	43.0 0	0.0 0	34.0 0	50.0 0	44.7 1
Punts Blocked	0	0	0	0	0	0	0	0	0	0	0	0	0	0	0	0	0
Punt Returns Punt Return Yards	2 26	1 8	1 16	3 28	3 10	5 43	1 15	2 13	0 0	1 7	2 9	0 0	0 0	2 23	2 36	2 10	27 244
Punt Return Avg.	13.0	8.0	16.0	9.3	3.3	8.6	15.0	6.5	Ŏ	7.0	4.5	Ŏ	Ŏ	11.5	18.0	5.0	9.0
SCORING	38	33	20	31	27	30	24	24	17	24	14	34	47	40	27	38	468
Points Q1	10	3	3	7	10	14	7	7	0	24 3	7	7	7	9	14	10	118
02	14 7	17 3	7 3	14 7	7 3	3 7	10 0	0 7	10 7	11 7	0 0	10 7	14 13	17 7	6 0	7 21	147 99
Q3 Q4	7	3 10	3 7	3	3 7	6	7	10	0	3	7	10	13	7	7	0	104
OT	0	0	0 0	0	0	0	0	0	0	0	0 1	0	0 5	0 2	0	0	0
TD Rushing TD Passing	2 3	1 1	0 1	2 2	0 2	1	1 2	0	0 2	1	1	2 2	5 1	3	2	2 3	24 27
TD KO Returns	0	0	1	0	0	0	0	0	0	0	0	0	0	0	0	0	1
TD Punt Returns TD Sp. Teams	0 0	0 0	0 0	0 0	0 0	0 0	0 0	0 0	0 0	0 0	0 0	0 0	0 0	0 0	0 0	0 0	0
TD Def. Returns	Õ	1	0	0	1	1	0	1	0	0	Ö	Ō	0	0	Ö	0	4
Total TDs PAT Attempts	5 5	3 3	2 2	4 4	3 3	3 3	3 3	3 3	2 2	2 2	2	4 4	6 6	5 5	3 3	5 5	55 55
PAT Made	5	3	2	4	3	3	3	3	2	2	2	4	5	5	3	5	54
FG Attempts FG Made	1 1	4 4	2	1 1	3 2	3 3	1 1	1 1	1 1	3 3	0 0	3 2	1 1	2 1	2	1 1	29 26
Safety	Ö	0	0	Ö	0	0	Ö	Ö	0	0	Ö	0	1	1	0	Ö	2
2-Pt Attempts 2-Pt Made	0 0	0 0	0 0	0 0	0 0	0 0	0 0	0 0	0 0	1 1	0 0	0 0	1 1	0 0	0 0	0 0	2 2
Time of Possession	29:58	34:51	26:04	29:22	25:21	36:30	35:22	33:26	32:34	31:06	26:21	27:34	28:03	31:48	35:09	40:31	504:00
KICKOFFS	2	2	2	0	1	1	1	1	1	2	2	1	2	1	2	0	00
Kickoff Returns Kickoff Return Yards	2 64	3 55	2 119	0 0	1 30	1 37	1 20	1 23	1 24	2 54	2 44	1 28	3 71	1 5	2 39	0 0	23 613
Kickoff Return Avg.	32.0	18.3	59.5	Ŏ	30.0	37.0	20.0	23.0	24.0	27.0	22.0	28.0	23.7	5.0	19.5	Ŏ	26.7

2020 POSTSEASON GAME-BY-GAME OFFENSE

	2020 POSTSEASO	ON RAVENS GAME-BY-GAME OFFENSE	
	01/10	01/16	
	@ TEN	@ BŬF	Totals
FIRST DOWNS Total	22	19	41
Rushing	13	11	24
Passing Penalty	8 1	7 1	15 2
THIRD DOWNS			-
Attempts	13 7	17 7	30
Converted Percentage	53.8%	41.2%	14 46.7%
FOURTH DOWNS			
Attempts	0 0	2 0	2 0
Converted Percentage	0	0.0%	0.0%
TOT. OFFENSE			
Net Yards Plays	401 64	340 73	741 137
Avg./Play	6.3	4.7	5.4
RUSHING			
Net Yards Rush. Att.	236 35	150 32	386 67
Avg./Att.	6.7	32 4.7	5.8
PASSING	165	100	255
Net Yards Attempts	165 24	190 37	355 61
Completions	17	20	37
Completion Pct Avg. Gain Per Pass Play	70.8% 5.7	54.1% 4.6	60.7% 5.1
Intercepted	1	1	2
Gross Yards	179 5.0	222 4.0	401 9.0
Sacked Yards Lost	3.0 14	32	46
PENALTIES	_		
Number Yards	5 60	8 59	13 119
FUMBLES	00		117
Number	0	5	5 0
Lost	0	0	0
PUNTING Yards	101	163	264
Punts	2 46.5	4 38.8	6 41.3
Net Avg. Gross Avg.	40.5 50.5	40.8	41.3
Touchbacks	0	0	0
Punts Blocked Punt Returns	0 0	0 0	0
Punt Return Yards	0	0	Ō
Punt Return Avg.	0	0	0
SCORING Points	20	3	23
01	0	0	0
Q1 Q2 Q3 Q4 OT	10 7	3 0	13 7
$\tilde{Q}4$	3	0	3
OT TD Rushing	0 2	0 0	0 2
TD Passing	0	Ō	Õ
TD KO Returns TD Punt Returns	0 0	0 0	0
TD Sp. Teams	0	Ō	ŏ
TD Def. Returns	0 2	0 0	0 2
Total TDs PAT Attempts	2	0	2 2
PAT Made	2	0	2
FG Attempts FG Made	3 2	3 1	6 3
Safety 2-Pt Attempts	0	0	0
2-Pt Áttempts 2-Pt Made	0 0	0 0	0
Time of Possession	33:38	35:33	69:11
KICKOFFS			
Kickoff Returns Kickoff Return Yards	1 20	0 0	1 20
Kickoff Return Avg.	20.0	Ö	20.0

2020 GAME-BY-GAME DEFENSE

			20	20 DEC	III AD C	EACON	DAVENG	CAME.	DV-CAM	E DEFEN:	oe.						
	09/13	09/20	09/28	10/04	10/11	10/18	11/01	11/08	11/15	11/22	12/02	12/08	12/14	12/20	12/27	01/03	
	CLE	@ HOU	KC	@ WAS	CIN	@ PHI	PIT	@ IND	@ NE	TEN	@ PIT	DAL	@ CLE	JAX	NYG	@ CIN	Totals
FIRST DOWNS Total	20	18	29	24	12	19	19	20	25	26	22	29	33	17	24	10	347
Rushing	6	2	5	6	3	6	3	7	11	8	5	8	10	5	4	7	96
Passing Penalty	10 4	15 1	22 2	17 1	9 0	10 3	11 5	11 2	10 4	16 2	16 1	20 1	18 5	11 1	16 4	1 2	213 38
THIRD DOWNS									•								
Attempts	12 3	9 3	13 10	13 4	16 3	12 3	9 3	12 2	11 5	12 5	14 6	15 6	12 5	12 5	10 1	9 1	191 65
Converted Percentage	25.0%	33.3%	76.9%	30.8%	18.8%	25.0%	33.3%	16.7%	45.5%	41.7%	42.9%	40.0%	41.7%	41.7%	10.0%	11.1%	34.0%
FOURTH DOWNS		1							1	1		,					25
Attempts Converted	3 0	1 0	2 0	3 2	3 2	3 1	0 0	4 2	1 1	1 1	2 0	4 3	2 2	3 1	3 1	0 0	35 16
Percentage	0.0%	0.0%	0.0%	66.7%	66.7%	33.3%	0	50.0%	100.0%	100.0%	0.0%	75.0%	100.0%	33.3%	33.3%	0	45.7%
TOT. OFFENSE Net Yards	306	304	517	343	205	364	221	339	308	423	334	388	493	267	269	195	5,276
Plays	68	57	73	70	65	64	50	65	58	68	71	77	76	56	59	40	1,017
Avg./Play	4.5	5.3	7.1	4.9	3.2	5.7	4.4	5.2	5.3	6.2	4.7	5.0	6.5	4.8	4.6	4.9	5.2
RUSHING Net Yards	138	51	132	69	70	194	48	112	173	173	68	111	138	62	54	147	1,740
Rush. Att.	27 5.1	17 3.0	31 4.3	22 3.1	28 2.5	18 10.8	16 3.0	21 5.3	39 4.4	34 5.1	20 3.4	28 4.0	28 4.9	22 2.8	12 4.5	19 7.7	382 4.6
Avg./Att. PASSING	J. I	3.0	4.3		2.3	10.0	3.0	J.3	4.4	J. I	J.4	4.0	4.7	۷.0	4.3	1.1	7.0
Net Yards	168	253	385	274	135	170	173	227	135	250	266	277	355	205	215	48	3,536
Attempts Completions	39 21	36 25	42 31	45 32	30 19	40 21	32 21	44 25	18 14	32 23	51 36	48 31	48 29	29 22	41 24	21 6	596 380
Completion Pct	53.8%	69.4%	73.8%	71.1%	63.3%	52.5%	65.6%	56.8%	77.8%	71.9%	70.6%	64.6%	60.4%	75.9%	58.5%	28.6%	63.8%
Avg. Gain Per Pass Play Intercepted	4.1 1	6.3 1	9.2 0	5.7 0	3.6 1	3.7 0	5.1 0	5.2 1	7.1 0	7.4 1	5.2 1	5.7 1	7.4 1	6.0 0	4.6 0	2.3 2	5.6 10
Gross Yards	189	275	385	314	183	213	182	227	142	266	266	285	355	226	252	48	3,808
Sacked Yards Lost	2.0 21	4.0 22	0.0 0	3.0 40	7.0 48	6.0 43	2.0 9	0.0 0	1.0 7	2.0 16	0.0 0	1.0 8	0.0 0	5.0 21	6.0 37	0.0 0	39.0 272
PENALTIES																	
Number Yards	8 80	4 22	6 38	2 20	5 40	3 20	3 30	4 30	3 18	4 44	5 40	7 58	8 75	7 67	5 35	3 29	77 646
FUMBLES											-10						040
Number Lost	3 2	1 1	1 1	1 1	3 2	4 1	3 1	2 1	0	3 0	3 1	0 0	7 0	2 1	0 0	0	33 12
PUNTING																	
Yards Punts	137 3	140 3	58 1	229 5	351 7	295 6	253 6	204 4	173 4	93 2	177 4	47 1	91 2	110 3	141 3	339 7	2,838 61
Net Avg.	37.0	44.0	42.0	40.2	43.0	42.0	39.7	37.8	43.3	43.0	42.0	47.0	35.5	29.0	35.0	44.1	40.6
Gross Ávg. Touchbacks	45.7 0	46.7 0	58.0 0	45.8 0	50.1 2	49.2 0	42.2 0	51.0 2	43.3 0	46.5 0	44.3 0	47.0 0	45.5 1	36.7 0	47.0 0	48.4 1	46.5 6
Punts Blocked	0	0	0	0	0	0	0	0	0	Ö	0	0	Ó	Ö	0	0	0
Punt Returns Punt Return Yards	1 1	1 10	1 7	1 -3	1 4	3 20	1 5	4 21	0 0	0 0	2 6	0 0	1 5	0 0	1 6	2 26	19 108
Punt Return Avg.	1.0	10.0	7.0	-3.0	4.0	6.7	5.0	5.3	ŏ	ŏ	3.0	Ö	5.0	Ö	6.0	13.0	5.7
SCORING	6	16	34	17	3	28	28	10	23	30	19	17	42	14	13	3	303
Points Q1	6	0	6	0	0	0	7	7	0	7	6	3	7	0	0	0	49
02	0	10 0	21 0	10 0	0 0	0 6	0 14	3 0	13 10	3 3	6 0	7 0	7 6	0 7	3 3	3 0	86 49
Q3 Q4	0	6	7	7	3	22	7	0	0	3 11	7	7	22	7	3 7	0	113
OT	0	0 0	0	0 2	0	0 1	0	0 1	0	6 1	0	0 0	0 4	0	0 0	0	6 12
TD Rushing TD Passing	1	1	4	0	0	2	1 2	0	1 2	2	υ 1	2	2	2	0 1	0	22
TD KO Returns	0	0	0	0	0	0	0	0	0	0	0	0	0	0	0	0	0
TD Punt Returns TD Sp. Teams	0 0	0 0	0 0	0	0 0	0 0	0 0	0 0	0 0	0 0	0 0	0 0	0 0	0 0	0 0	0 0	0
TD Def. Returns	0	0	0	0	0	0	1	0	0	0	1	0	0	0	0	0	2
Total TDs PAT Attempts	1 1	1 1	5 5	2	0 0	4 4	4 4	1 1	3 3	3 2	2 2	2	6 6	2 2	1 1	0 0	37 36
PAT Made	0	1	4	2	0	2	4	1	2	2	1	2	5	2	1	0	29
FG Attempts FG Made	1 0	3 3	1 0	2 1	1 1	1 0	0 0	1 1	1 1	3 3	2 2	4 1	1 0	0 0	2 2	1 1	24 16
Safety	Ö	0	Ō	0	0	Ō	Ō	Ö	Ö	0	0	Ö	Ŏ	Ō	0	0	0
2-Pt Attempts 2-Pt Made	0 0	0 0	0 0	0 0	0 0	4 2	0 0	0 0	0 0	1 1	0 0	0 0	1 1	0 0	0 0	0 0	6 4
Time of Possession	30:02	25:09	33:56	30:38	34:39	23:30	24:38	26:34	27:26	33:33	33:39	32:26	31:57	28:12	24:51	19:29	460:39
KICKOFFS Kickoff Poturns	0	1	1	2	0	2	2	4	0	3	3	4	1	1	4	2	30
Kickoff Returns Kickoff Return Yards	0	17	19	30	0	43	2 48	103	0	3 47	52	4 126	1 16	19	4 80	34	634
Kickoff Return Avg.	0	17.0	19.0	15.0	0	21.5	24.0	25.8	0	15.7	17.3	31.5	16.0	19.0	20.0	17.0	21.1

2020 POSTSEASON GAME-BY-GAME DEFENSE

	2020 POSTSEASON	RAVENS GAME-BY-GAME DEFENSE	
	01/10	01/16	
	@ TEN	@ BUF	Totals
FIRST DOWNS Total	12	17	29
Rushing	1	1	2
Passing Penalty	9 2	14 2	23 4
THIRD DOWNS			·
Attempts	12 4	13 4	25 8
Converted Percentage	33.3%	30.8%	32.0%
FOURTH DOWNS		•	_
Attempts Converted	1 1	0 0	1
Percentage	100.0%	0	100.0%
TOT. OFFENSE Net Yards	209	220	429
Plays	49	55	104
Avg./Play	4.3	4.0	4.1
RUSHING Net Yards	51	32	83
Rush. Att.	22 2.3	16	38
Avg./Att. PASSING	2.3	2.0	2.2
Net Yards	158	188	346
Attempts	26 18	37 23	63 41
Completions Completion Pct	69.2%	62.2%	65.1%
Avg. Gain Per Pass Play	5.9	4.8	5.2
Intercepted Gross Yards	1 165	0 206	1 371
Sacked	1.0	2.0	3.0
Yards Lost PENALTIES	7	18	25
Number	2	2	4
Yards	10	11	21
FUMBLES Number	0	1	1
Lost	0	0	0
PUNTING Yards	228	147	375
Punts	5	4	9
Net Avg. Gross Avg.	45.6 45.6	31.8 36.8	39.4 41.7
Touchbacks	0	1	1
Punts Blocked Punt Returns	0 2	0 1	0 3
Punt Return Yards	8	8	16
Punt Return Avg.	4.0	8.0	5.3
SCORING Points	13	17	30
01	10	3 0	13
U2 03	0 0	14	0 14
Q1 Q2 Q3 Q4 OT	3	0	3
OT TD Rushing	U 0	0 0	0
TD Passing	1	1	2
TD KO Returns TD Punt Returns	0	0 0	0
TD Sp. Teams	0	Ō	Ŏ
TD Def. Returns Total TDs	U 1	1 2	1 3
PAT Attempts	į	2 2	3
PAT Made FG Attempts	1 2	2 3	3 5
FG Made	2	1	3
Safety 2-Pt Attempts	0 0	0 0	0
2-Pt Made	0	0	Ŏ
Time of Possession	26:22	24:27	50:49
KICKOFFS Kickoff Returns	2	1	3
Kickoff Return Yards	46	26	72
Kickoff Return Avg.	23.0	26.0	24.0



GAME 1: BROWNS 6, RAVENS 38

Cleveland (0-1) • Baltimore (1-0)

Sunday, September 13, 2020 • 1:00 PM EDT • M&T Bank Stadium • Baltimore Partly Cloudy Temp: 76° F, Humidity: 72%, Wind: SSE 5 mph • Attendance: 0 • Time: 3:01



Cleveland Browns	6	0	0	0	_	6
Raltimore Ravens	10	14	7	7	_	38

			SCORING DRIVES		
TEAM	QTR	TIME	SCORING PLAY	CLE	BAL
Ravens	1	07:41	M.Andrews 5 yd. pass from L.Jackson (J.Tucker kick) (8-49, 4:38)	0	7
Ravens	1	04:38	J.Tucker 41 yd. Field Goal (4-3, 1:30)	0	10
Browns	1	01:41	D.Njoku 1 yd. pass from B.Mayfield (kick failed, hlu) (6-75, 2:57)	6	10
Ravens	2	02:53	J.Dobbins 3 yd. run (J.Tucker kick) (10-99, 5:48)	6	17
Ravens	2	00:06	M.Andrews 9 yd. pass from L.Jackson (J.Tucker kick) (7-69, 0:35)	6	24
Ravens	3	07:48	W.Snead 19 yd. pass from L.Jackson (J.Tucker kick) (6-50, 3:23)	6	31
Ravens	4	13:00	J.Dobbins 2 yd. run (J.Tucker kick) (4-20, 2:00)	6	38

CLEV	ELAND	BROWNS (HEAD COACH	: KEVIN STEFANS	KI)	
OFFE	VSE		DEFENSE		
WR	13	O. Beckham Jr.	DE	95	M. Garrett
WR	80	J. Landry	DE	54	O. Vernon
G	75	J. Bitonio	DT	65	L. Ogunjobi
G	77	W. Teller	DT	98	S. Richardson
С	64	J. Tretter	LB	93	B. Goodson
G C TE	88	H. Bryant	LB	50	J. Phillips
TE	81	A. Hooper	LB	44	S. Takitaki
T	78	J. Conklin	CB	39	T. Mitchell
T	71	J. Wills Jr.	CB	21	D. Ward
QB	6	B. Mayfield	FS	23	A. Sendejo
RB	24	N. Chubb	SS	42	K. Joseph
		RAVENS (HEAD COACH:			
OFFE			DEFENSE		
WR	83	W. Snead IV	DT	93	C. Campbell
WR	80	M. Boykin	NT	98	B. Williams
LT	79	R. Stanley	DE	95	D. Wolfe
LG	77	B. Bozeman	RUSH	90	P. McPhee
С	68	M. Skura	MLB	6	P. Queen
RG	74	T. Phillips	WLB	40	M. Harrison
RT	78	O. Brown Jr.	SAM	99	M. Judon
TE	86	N. Boyle	LCB	44	M. Humphrey
QB	8	L. Jackson	SS	36	C. Clark
FB	42	P. Ricard	FS	32	D. Elliott
RB	21	M. Ingram II	RCB	24	M. Peters

OFFICIALS: Referee: Ronald Torbert (62), Umpire: Mark Pellis (131), Down Judge: Patrick Holt (106), Line Judge: Jim Mello (48), Field Judge: James Coleman (95), Side Judge: Jonah Monroe (120), Back Judge: Greg

	CLEVELAND BROWNS											
PASSING	ATT	CP	YDS	SK/YD	TD	LG IN	T RTG					
Baker Mayfield	39	21	189	2/21	1	28	1 65.0					
TOTAL	39	21	189	2/21	1	28	1 65.0					
RUSHING	-	ATT	YDS		AVG	LG	TD					
Kareem Hunt		13	72		5.5	22	0					
Nick Chubb		10	60		6.0	29	0					
D'Ernest Johnson		1	5		5.0	5	0					
Baker Mayfield		2	3		1.5	4	0					
Jamie Gillan		1	-2		-2.0	-2	0					
TOTAL		27	138		5.1	29	0					
RECEIVING	1	NO	YDS		AVG	LG	TD					
Jarvis Landry		5	61		12.2	20	0					
Kareem Hunt		4	9		2.3	8	0					
David Njoku		3	50		16.7	28	1					
Odell Beckham Jr.		3	22		7.3	16	0					
Austin Hooper		2	15		7.5	9	0					
KhaDarel Hodge		1	12		12.0	12	0					
Rashard Higgins		1	9		9.0	9	0					
Nick Chubb		1	6		6.0	6	0					
Harrison Bryant		1	5		5.0	5	0					
TOTAL		21	189		9.0	28	1					
TOP DEFENSE	T01		SOLO	AST	SCK							
B.J. Goodson		9	5	4	0.0		-					
Sione Takitaki	7		5	2	0.0	0.0	-					
Karl Joseph		5	3	2	0.0	0.0	0					
FIELD GOALS		FGM	I/FGA	F	PERCENT		RESULTS					
Austin Seibert			0-1		0.0		41WR					
TOTAL			0-1		0.0							

	BALTI	MORI	E RAVE	NS				
PASSING	ATT	CP	YDS	SK/YD	TD	LG	INT	RTG
Lamar Jackson	25	20	275	2/14	3	47	0	152.1
Robert Griffin III	1	1	9	0/0	0	9	0	104.2
TOTAL	26	21	284	2/14	3	47	0	150.6
RUSHING		ATT	YDS	;	AVG		LG	TD
Lamar Jackson		7	45	5	6.4		16	0
Mark Ingram II		10	29)	2.9		8	0
J.K. Dobbins		7	22	2	3.1		12	2
Gus Edwards		4	17	,	4.3		13	0
Patrick Ricard		1	-1		-1.0		-1	0
Robert Griffin III		1	-1		-1.0		-1	0
TOTAL		30	111		3.7		16	2
RECEIVING		NO	YDS		AVG		LG	TD
Marquise Brown		5	101		20.2		47	0
Mark Andrews		5	58		11.6		21	2
Willie Snead IV		4	64		16.0		20	1
Miles Boykin		3	37		12.3		25	0
Nick Boyle		2	3		1.5		4	0
Devin Duvernay		1	12		12.0		12	0
Patrick Ricard		1	9		9.0		9	0
TOTAL		21	284		13.5		47	3
TOP DEFENSE	TO	T	SOLO	AST	S	CK	YDS	INT
Patrick Queen		8	4	4	1	.0	7.0	0
Chuck Clark		6	4	2	(0.0	0.0	0
Jihad Ward		6	1	5	(0.0	0.0	0
FIELD GOALS		FGN	//FGA		PERCEN	T		RESULTS
Justin Tucker			1-1		100	.0		41G
TOTAL			1-1		100.	.0		

- Under John Harbaugh, the Ravens are 10-3 on Kickoff Weekend.
- On Kickoff Weekend during the Harbaugh Era (since 2008), the Ravens have outscored opponents 377-180.
- Baltimore became the first team in NFL history to win three-straight season openers by 30-or-more points (+32 today, +49 in 2019 at Miami and +44 in 2018 vs. Buffalo).
- In his past two season openers, **QB Lamar Jackson** is 37-of-45 (82.2%) passing for 599 yards, 8 TDs, 0 INTs and a perfect 158.3 rating. (Last year at Miami, he had 324 yards and 5 TDs passing.)
- First-round draft pick LB Patrick Queen (21 years, 1 month) became the secondyoungest Raven ever to start a game. Only RB Jamal Lewis (21 years, 18 days) was younger, doing so in 2000.
- Second-round draft pick **RB J.K. Dobbins** became the first Ravens rookie to tally 2 rushing TDs in his NFL debut.

TEAM STATISTICS	BROWNS	RAVENS
First Downs	20	23
3rd-Down Eff. (Made/Att/Pct)	3/12/25%	6/11/55%
4th-Down Eff. (Made/Att/Pct)	0/3/0%	0/0/0%
Total Net Yards	306	381
Total Plays	68	58
Yards Per Play	4.5	6.6
Rushes/Net Yards	27/138	30/111
Net Passing	168	270
Pass Attempts/Completions	39/21	26/21
Had Intercepted	1	0
Sacked/Yards Lost	2/21	2/14
Punts/Average	3/45.7	3/41.7
Penalties/Yards	8/80	7/66
Fumbles/Lost	3/2	2/1
Possession Time	30:02	29:58



GAME 2: RAVENS 33, TEXANS 16

Baltimore (2-0) • Houston (0-2)

Sunday, September 20, 2020 • 4:25 PM EDT • NRG Stadium • Houston





Baltimore Ravens	3	17	3	10	_	33
Houston Texans	0	10	0	6		16

			SCORING DRIVES		
TEAM	QTR	TIME	SCORING PLAY	BAL	HOU
Ravens	1	01:14	J.Tucker 32 yd. Field Goal (12-73, 6:57)	3	0
Ravens	2	12:55	P.Ricard 1 yd. pass from L.Jackson (J.Tucker kick) (4-34, 2:05)	10	0
Texans	2	09:45	D.Fells 10 yd. pass from D.Watson (K.Fairbairn kick) (7-75, 3:10)	10	7
Ravens	2	05:31	J.Tucker 39 yd. Field Goal (9-58, 4:14)	13	7
Ravens	2	05:26	L.Fort 22 yd. fumble return (J.Tucker kick)	20	7
Texans	2	00:00	K.Fairbairn 44 yd. Field Goal (7-63, 1:06)	20	10
Ravens	3	06:24	J.Tucker 47 yd. Field Goal (14-60, 8:36)	23	10
Texans	4	14:47	K.Fairbairn 35 yd. Field Goal (14-58, 6:37)	23	13
Ravens	4	11:58	M.Ingram 30 yd. run (J.Tucker kick) (6-75, 2:49)	30	13
Texans	4	08:13	K.Fairbairn 45 yd. Field Goal (10-49, 3:45)	30	16
Ravens	4	03:44	J. Tucker 20 yd. Field Goal (13-71, 4:29)	33	16

HOUS	TON TE	EXANS (HEAD COACH:	BILL O'BRIEN)			
OFFEN	ISE		DEFEŃSE			
QB	4	D. Watson	DE	99	J. Watt	
RB	31	D. Johnson	DT	92	B. Dunn	
TE	88	J. Akins	LB	59	W. Mercilus	
WR	15	W. Fuller V	DE	96	P. Hall	
TE	87	D. Fells	LB	41	Z. Cunningham	
LT	78	L. Tunsil	LB	55	B. McKinney	
LG	74	M. Scharping N. Martin	CB	21	B. Roby	
С	66	N. Martin	CB	26	V. Hargreaves III	
RG	73	Z. Fulton	S	20	J. Reid	
RT	71	T. Howard	S S	23	E. Murray	
WR	13	B. Cooks	S	33	A. Mooré Jr.	
BALTI	MORE	RAVENS (HEAD COAC	H: JOHN HARBAU	JGH)		
OFFEN	ISE		DEFENSE			
WR	80	M. Boykin	DT	93	C. Campbell	
WR	83	W. Snead IV	NT	98	B. Williams	
LT	79	R. Stanley	RUSH	90	P. McPhee	
LG	77	B. Bozeman	MLB	6	P. Queen	
С	68	M. Skura	WLB	3	L. Fort	
RG						
	74	I. Phillips	SAM	99	M. Judon	
RT	74 78	T. Phillips O. Brown Jr.	SAM LCB	99 44	M. Judon M. Humphrev	
					M. Judon M. Humphrey C. Clark	
RT TE	78	O. Brown Jr.	LCB	44	M. Judon M. Humphrey C. Clark D. Elliott	
RT	78 86	O. Brown Jr. N. Boyle L. Jackson	LCB SS	44 36	M. Humphrey C. Clark	
RT TE QB	78 86 8	O. Brown Jr. N. Boyle	LCB SS FS	44 36 32	M. Humphrey C. Clark D. Elliott	

OFFICIALS: Referee: Tony Corrente (99), Umpire: Tab Slaughter (110), Down Judge: Jerry Bergman (91), Down Judge: David Oliver (24), Field Judge: Mearl Robinson (31), Side Judge: Anthony Flemming (90), Back Judge: Todd Prukop (30), Replay Official: Tyler Cerimeli, Replay Assistant: Marvin LeBlanc

	BALTII	10RE	RAVE	NS				
PASSING	ATT	CP	YDS	SK/YD	TD	LG	INT	RTG
Lamar Jackson	24	18	204	4/27	1	29	0	113.9
TOTAL	24	18	204	4/27	1	29	0	113.9
RUSHING	1	ATT	YDS		AVG		LG	TD
Gus Edwards		10	73		7.3		22	0
Mark Ingram II		9	55		6.1		30t	1
Lamar Jackson		16	54		3.4		14	0
J.K. Dobbins		2	48		24.0		44	0
TOTAL		37	230		6.2		44	1
RECEIVING		NO	YDS		AVG		LG	TD
Marquise Brown		5	42		8.4		25	0
Miles Boykin		4	38		9.5		14	0
Willie Snead IV		2	29		14.5		22	0
Mark Ingram II		2	22				18	
Mark Andrews		1	29		29.0		29	0
Devin Duvernay		1	19		19.0		19	0
J.K. Dobbins		1	13		13.0		13	0
Nick Boyle		1	11		11.0		11	0
Patrick Ricard		1	1		1.0		1t	1
TOTAL		18	204		11.3		29	1
TOP DEFENSE	TO		SOLO	AST	SC		YDS	INT
Patrick Queen			7	2	-	.0	0.0	0
Marlon Humphrey			6	1	-	.5	0.5	0
Chuck Clark	(5	4	2	0	.5	4.0	0
FIELD GOALS		FGM/F0	GA .	PERCE	NT		F	ESULTS
Justin Tucker		4	-4	100	0.0	32	2G, 39G, 4	17G, 20G
TOTAL		4	-4	100	0.0		·	

	HOUST	ON TEXA	NS			
PASSING	ATT	CP YDS	SK/YD	TD	LG IN	IT RTO
Deshaun Watson	36	25 275	4/22	1	38	1 89.
TOTAL	36	25 275	4/22	1	38	1 89.
RUSHING	AT	T YI	os	AVG	LG	Т
David Johnson	1	1 ;	34	3.1	9	
Deshaun Watson		5	17	3.4	8	
Will Fuller V		1	0	0.0	0	
TOTAL	1	7 :	51	3.0	9	
RECEIVING	NO	YD	S	AVG	LG	T
Jordan Akins	7	' 5	5	7.9	12	
Brandin Cooks	5	i 9	5	19.0	38	
Randall Cobb	5	5 5	9	11.8	23	
Darren Fells	2	2 2	3	11.5	13	
David Johnson	2	2 1	6	8.0	9	
Kenny Stills	2	2 1	6	8.0	13	
Keke Coutee	2	2 1	1	5.5	6	
TOTAL	25	5 27	5	11.0	38	
TOP DEFENSE	ТОТ	SOLO	AST	SCK	YDS	i IN
Zach Cunningham	15	11	4	1.0	8.0	ı
Benardrick McKinney	10	3	7	0.0	0.0	1
Justin Reid	10	8	2	0.0	0.0)
FIELD GOALS	F	GM/FGA	PER	CENT		RESULT
Ka'imi Fairbairn		3-3		100.0	440	G, 35G, 45
TOTAL		3-3		100.0		

- The Ravens won their 14-straight regular season game. Not since Carolina (18straight during the 2014-15 seasons) has an NFL team won as many regular season games in a row. Baltimore also captured its seventh-straight road victory dating back to 2019.
- Baltimore closed out the win in Houston with 17-straight rushes and held the ball for 9:41 in the fourth quarter.
- With 203 rushing yards (including 186 in the second half), the Ravens surpassed the 200-ground mark for the 26th time under **John Harbaugh**. Baltimore is 24-2 when tallying at least 200 under "Harbs."
- OB Lamar Jackson reached 2,000 rushing yards for his career, doing so in just 33 games. He became the fastest quarterback ever to reach the 2,000 mark, surpassing Michael Vick's record of 39 games.
- LB L.J. Fort's FR-TD (set up by CB Marlon Humphrey's FF), marked Baltimore's NFL-best 10th defensive TD since the 2018 season.

TEAM STATISTICS	RAVENS	TEXANS
First Downs	23	18
3rd-Down Eff. (Made/Att/Pct)	5/14/36%	3/9/33%
4th-Down Eff. (Made/Att/Pct)	2/2/100%	0/1/0%
Total Net Yards	407	304
Total Plays	65	57
Yards Per Play	6.3	5.3
Rushes/Net Yards	37/230	17/51
Net Passing	177	253
Pass Attempts/Completions	24/18	36/25
Had Intercepted	0	1
Sacked/Yards Lost	4/27	4/22
Punts/Average	2/47.0	3/46.7
Penalties/Yards	3/21	4/22
Fumbles/Lost	0/0	1/1
Possession Time	34:51	25:09



GAME 3: CHIEFS 34, RAVENS 20

Kansas City (3-0) • Baltimore (2-1)





Kansas City Chiefs 6 21 0 7 — 34 Baltimore Ravens 3 7 3 7 — 20

			SCORING DRIVES		
TEAM	QTR	TIME	SCORING PLAY	KC	BAL
Ravens	1	09:20	J.Tucker 26 yd. Field Goal (11-67, 5:40)	0	3
Chiefs	1	06:43	P.Mahomes 3 yd. run (kick failed, wl) (6-75, 2:37)	6	3
Chiefs	2	12:52	A.Sherman 5 yd. pass from P.Mahomes (H.Butker kick) (13-68, 6:20)	13	3
Ravens	2	12:40	D.Duvernay 93 yd. kickoff return (J.Tucker kick) (0-0, 0:12)	13	10
Chiefs	2	06:40	T.Hill 20 yd. pass from P.Mahomes (H.Butker kick) (6-73, 3:26)	20	10
Chiefs	2	01:48	M.Hardman 49 yd. pass from P.Mahomes (H.Butker kick) (7-84, 2:51)	27	10
Ravens	3	06:13	J.Tucker 42 yd. Field Goal (12-55, 6:43)	27	13
Ravens	4	14:55	N.Boyle 5 yd. pass from L.Jackson (J.Tucker kick) (6-49, 3:02)	27	20
Chiefs	4	08:14	E.Fisher 2 yd. pass from P.Mahomes (H.Butker kick) (13-75, 6:41)	34	20

VANC	AC CIT	TY CHIEFS (HEAD COACH:	ANDV DEID)		
OFFE	NSE	T CHIEFS (HEAD CUACH:	DEFENSE		
WR	10	T. Hill	LDE	92	T. Kpassagnon
WR	14	S. Watkins	LDT	91	D. Nnadi
LT	72	E. Fisher	RDT	95	C. Jones
LG	70	K. Osemele	RDE	55	F. Clark
С	62	A. Reiter	LB	53	A. Hitchens
RG	75	M. Remmers	LB	54	D. Wilson
RT	71	M. Schwartz	LB	56	B. Niemann
TE	87	T. Kelce	LCB	38	L. Sneed
QB	15	P. Mahomes	RCB	27	R. Fenton
RB	25	C. Edwards-Helaire	FS	22	J. Thornhill
TE	48	N. Keizer	SS	32	T. Mathieu
BALT	IMORE	RAVENS (HEAD COACH: J			
OFFEI	NSE		DEFENSE		
WR	83	W. Snead IV	DT	93	C. Campbell B. Williams
LT	79	R. Stanley	NT	98	
LG	77	B. Bozeman	RUSH	90	P. McPhee
С	68	M. Skura	MLB	6	P. Queen
RG	74	T. Phillips	WLB	3	L. Fort
RT	78	O. Brown Jr.	SAM	99	M. Judon
TE	86	N. Boyle	LCB	24	M. Peters
QB	8	L. Jackson	SS	36	C. Clark
FB	42	P. Ricard	FS	32	D. Elliott
RB	21	M. Ingram II	RCB	22	J. Smith
WR	5	M. Brown	DB	44	M. Humphrey

OFFICIALS: Referee: John Hussey (35), Back Judge: Greg Steed (12), Umpire: Roy Ellison (81), Field Judge: Steve Zimmer (33), Line Judge: Mark Steinkerchner (84), Replay Official: Kevin Stine, Side Judge: Allen Baynes (56), Down Judge: Brian Bolinger (40)

	KANSA	S CI	TY CHI	EFS				
PASSING	ATT	CP	YDS	SK/YD	TD	LG	INT	RTG
Patrick Mahomes	42	31	385	0/0	4	49t	0	133.5
TOTAL	42	31	385	0/0	4	49T	0	133.5
RUSHING		ATT	YD	-	AVG		LG	TD
Clyde Edwards-Helaire		20	6-		3.2		16	0
Patrick Mahomes		4	2	-	6.5		12	1
Tyreek Hill		2	2	-	12.5		22	0
Darwin Thompson		2	1	1	5.5		10	0
Darrel Williams		2		6	3.0		6	0
Anthony Sherman		1		0	0.0		0	0
TOTAL		31	13:	2	4.3		22	1
RECEIVING		NO	YDS		AVG		LG	TD
Sammy Watkins		7	62 87		8.9		15	0
Travis Kelce		6		14.5			29	0
Tyreek Hill		5	77		15.4		33	1
Clyde Edwards-Helaire		5	70		14.0		24	0
Mecole Hardman		4	81		20.3		49t	1
Darrel Williams		2	1		0.5		5	0
Anthony Sherman		1	5		5.0		5t	1
Eric Fisher		1	2		2.0		2t	1
TOTAL		31	385		12.4		49T	4
TOD DEFENDE	-	-	001.0			01/	VDO	
TOP DEFENSE	T0	-	SOLO	AST	-	CK	YDS	INT
Juan Thornhill		6	5	1		0.0	0.0	0
Anthony Hitchens		5	0	5		0.0	0.0	0
Chris Jones		5	3	2		2.0	9.0	0
FIELD GOALS		FGN	//FGA		PERCEI	ΝT		RESULTS
Harrison Butker			0-1			1.0		42WL
TOTAL			0-1			.0		
			• 1					

	BALTII	MORE	RAVEI	VS			
PASSING	ATT	CP	YDS	SK/YD	TD	LG I	NT RT
Lamar Jackson	28	15	97	4/27	1	19	0 73.
TOTAL	28	15	97	4/27	1	19	0 73.
RUSHING	ı	ATT	YDS		AVG	LG	Т
Lamar Jackson		9	83		9.2	30	
Gus Edwards		4	39		9.8	24	
Mark Ingram II		7	30		4.3	11	
J.K. Dobbins		1	6		6.0	6	
TOTAL		21	158		7.5	30	
RECEIVING		NO	YDS		AVG	LG	Т
J.K. Dobbins		4	38		9.5	19	
Mark Andrews		3	22		7.3	13	
Marquise Brown		2	13		6.5	7	
Devin Duvernay		2	7		3.5	7	
Willie Snead IV		2	4		2.0	4	
Miles Boykin		1	8		8.0	8	
Nick Boyle		1	5		5.0	5t	
TOTAL		15	97		6.5	19	
TOP DEFENSE	то:	г	SOLO	AST	SCK	YD	S IN
Chuck Clark	10	-	6	4	0.0	0.	
Brandon Williams		7	7	0	0.0	0.	
Derek Wolfe		6	1	5	0.0	0.	
FIELD GOALS		FGM	/FGA	Р	ERCENT		RESULT
Justin Tucker			2-2		100.0		26G, 42
TOTAL			2-2		100.0		

- Kansas City snapped Baltimore's 14-game winning streak in regular season play.
 Prior to facing the Chiefs, the Ravens had not lost in the regular season since Week 4 of 2019
- The Ravens finished with a 7.5 yards-per-carry average, which is the third-highest single-game clip in franchise history (8.37 vs. Cle. on 9/14/03 & 7.7 vs. Det. on 12/12/00)
- With 83 rushing yards, QB Lamar Jackson passed Cam Newton for the most rushing yards ever by a QB in his first three NFL seasons: Lamar Jackson – 2,083; Cam Newton – 2,032; Russell Wilson – 1,877; Robert Griffin – 1,480.
- Rookie WR Devin Duvernay produced a 93-yard KOR-TD in the second quarter. It
 marked the NFL's first KOR-TD of 2020 and was the Ravens' sixth KOR-TD since
 2011. Only the Vikings (7) have more KOR-TDs since '11.
- Duvernay became the fifth rookie in Ravens history to return a kickoff for a TD: Patrick Johnson (1998), Yamon Figurs (2007), Lardarius Webb (2009) and David Reed (2010).

TEAM STATISTICS	CHIEFS	RAVENS
First Downs	29	16
3rd-Down Eff. (Made/Att/Pct)	10/13/77%	3/9/33%
4th-Down Eff. (Made/Att/Pct)	0/2/0%	0/1/0%
Total Net Yards	517	228
Total Plays	73	53
Yards Per Play	7.1	4.3
Rushes/Net Yards	31/132	21/158
Net Passing	385	70
Pass Attempts/Completions	42/31	28/15
Had Intercepted	0	0
Sacked/Yards Lost	0/0	4/27
Punts/Average	1/58.0	3/49.0
Penalties/Yards	6/38	6/45
Fumbles/Lost	1/1	3/1
Possession Time	33:56	26:04



GAME 4: RAVENS 31, WASHINGTON 17

Baltimore (3-1) • Washington (1-3)

Sunday, October 4, 2020 • 1:00 PM EDT • FedExField • Washington Sunny Temp: 65° F, Humidity: 45%, Wind: NE 5 mph • Attendance: 0 • Time: 2:50



Baltimore Ravens	7	14	7	3	_	31
Washington	0	10	0	7		17

			SCORING DRIVES		
TEAM	QTR	TIME	SCORING PLAY	BAL	WAS
Ravens	1	02:09	M.Ingram 1 yd. run (J.Tucker kick) (2-34, 0:42)	7	0
Ravens	2	09:56	L.Jackson 50 yd. run (J.Tucker kick) (3-56, 1:30)	14	0
Washington	2	04:41	A.Gibson 2 yd. run (D.Hopkins kick) (10-75, 5:15)	14	7
Ravens	2	01:49	M.Andrews 25 yd. pass from L.Jackson (J.Tucker kick) (8-75, 2:52)	21	7
Washington	2	00:00	D.Hopkins 43 yd. Field Goal (3-12, 0:31)	21	10
Ravens	3	08:42	M.Andrews 22 yd. pass from L.Jackson (J.Tucker kick) (10-75, 6:18)	28	10
Ravens	4	05:16	J.Tucker 46 yd. Field Goal (10-64, 6:19)	31	10
Washington	4	02:05	D.Haskins 1 yd. run (D.Hopkins kick) (4-42, 1:24)	31	17

WASH	<u>IINGTO</u>	N (HEAD COACH: RON RI	VERA)			
OFFE	VSE		DEFENS	E		
WR	80	D. Inman	DL	91	R. Kerrigan	
WR	17	T. McLaurin	DL	94	D. Payne	
WR	83	I. Wright	DL	93	J. Allén	
G	67	W. Martin	DL	90	M. Sweat	
G	71	W. Schweitzer	LB	53	J. Bostic	
G C	73	C. Roullier	LB	54	K. Pierre-Louis	
TE	82	L. Thomas	CB	23	R. Darby	
T	74	G. Christian Sr.	CB	29	K. Fuller	
T	76	M. Moses	S	30	T. Apke	
QB	7	D. Haskins Jr.	S	26	L. Collins	
RB	41	J. McKissic	S S	31	K. Curl	
BALT	MORE	RAVENS (HEAD COACH: .	JOHN HARBAUG	SH)		
OFFE	LOF					
	NSE		DEFENS	8		
WR	80	M. Bovkin	DEFENSI DT	93	C. Campbell	
		M. Boykin O. Brown Jr.			C. Campbell B. Williams	7
WR LT	80 78	O. Brown Jr.	DT NT	93 98	B. Williams	
WR	80	M. Boykin O. Brown Jr. B. Bozeman M. Skura	DT	93 98 90	B. Williams P. McPhee	
WR LT LG	80 78 77	O. Brown Jr. B. Bozeman M. Skura	DT NT RUSH	93 98	B. Williams	
WR LT LG C RG	80 78 77 68 74	O. Brown Jr. B. Bozeman M. Skura T. Phillips	DT NT RUSH MLB WLB	93 98 90 6 3	B. Williams P. McPhee P. Queen L. Fort	
WR LT LG C RG RT	80 78 77 68 74 70	O. Brown Jr. B. Bozeman M. Skura T. Phillips D. Fluker	DT NT RUSH MLB WLB SAM	93 98 90 6 3	B. Williams P. McPhee P. Queen L. Fort M. Judon	
WR LT LG C RG	80 78 77 68 74 70 89	O. Brown Jr. B. Bozeman M. Skura T. Phillips D. Fluker M. Andrews	DT NT RUSH MLB WLB	93 98 90 6 3	B. Williams P. McPhee P. Queen L. Fort	
WR LT LG C RG RT TE TE	80 78 77 68 74 70 89 86	O. Brówn Jr. B. Bozeman M. Skura T. Phillips D. Fluker M. Andrews N. Boyle	DT NT RUSH MLB WLB SAM LCB SS	93 98 90 6 3 99 24 36	B. Williams P. McPhee P. Queen L. Fort M. Judon M. Peters C. Clark	
WR LT LG C RG RT TE	80 78 77 68 74 70 89	O. Brówn Jr. B. Bozeman M. Skura T. Phillips D. Fluker M. Andrews N. Boyle L. Jackson	DT NT RUSH MLB WLB SAM LCB	93 98 90 6 3 99 24	B. Williams P. McPhee P. Queen L. Fort M. Judon M. Peters	
WR LT LG C RG RT TE TE QB	80 78 77 68 74 70 89 86 8	O. Brówn Jr. B. Bozeman M. Skura T. Phillips D. Fluker M. Andrews N. Boyle	DT NT RUSH MLB WLB SAM LCB SS FS	93 98 90 6 3 99 24 36 32	B. Williams P. McPhee P. Queen L. Fort M. Judon M. Peters C. Clark D. Elliott	

OFFICIALS: Referee: Adrian Hill (29), Umpire: Paul King (121), Down Judge: Ed Camp (134), Side Judge: Keith Washington (7), Back Judge: Greg Steed (12), Line Judge: Kevin Codey (16), Field Judge: Dominique Pender (114), Replay Official: Mike Wimmer, Replay Assistant: Desiree Abrams

	BALTII	MORE	RAVE	NS			
PASSING	ATT	CP	YDS	SK/YD	TD	LG IN	T RTG
Lamar Jackson	21	14	193	1/2	2	33	1 107.8
Sam Koch	1	1	15	0/0	0	15	0 118.8
Robert Griffin III	1	0	0	0/0	0	0	1 0.0
TOTAL	23	15	208	1/2	2	33	2 86.9
RUSHING		ATT	YDS		AVG	LG	TD
Lamar Jackson		7	53		7.6	50t	1
Gus Edwards		9	38		4.2	13	0
Mark Ingram II		8	34		4.3	8	1
J.K. Dobbins		5	16		3.2	14	0
Robert Griffin III		3	3		1.0	5	0
TOTAL		32	144		4.5	50T	2
RECEIVING		NO	YDS		AVG	LG	TD
Marquise Brown		4	86		21.5	33	0
Mark Andrews		3	57		19.0	25t	2
Miles Boykin		2	28		14.0	15	0
Willie Snead IV		2	20		10.0	10	0
Nick Boyle		1	9		9.0	9	0
Devin Duvernay		1	4		4.0	4	0
Mark Ingram II		1	3		3.0	3	0
J.K. Dobbins		1	1		1.0	1	0
TOTAL		15	208		13.9	33	2
TOP DEFENSE	то	Т	SOLO	AST	SCK	YD	S INT
Patrick Oueen	1	2	9	3	0.0	0.	0
Marlon Humphrey		9	8	1	0.0	0.	0 0
Chuck Clark		6	3	3	0.0	0.	0 0
FIELD GOALS		ECM	/FGA		PERCENT		RESULTS
Justin Tucker		FUIV	1-1		100.0		46G
TOTAL			1-1		100.0		406
TOTAL			1-1		100.0		

	WA	SHIN	IGTON				
PASSING	ATT	CP	YDS	SK/YD	TD	LG I	NT RTG
Dwayne Haskins Jr.	45	32	314	3/40	0	40	0 90.4
TOTAL	45	32	314	3/40	0	40	0 90.4
RUSHING		ATT	YDS		AVG	LG	TD
Antonio Gibson		13	46		3.5	10	1
Isaiah Wright		1	9		9.0	9	0
J.D. McKissic		2	6		3.0	5	0
Peyton Barber		3	5		1.7	3	0
Dwayne Haskins Jr.		3	3		1.0	2	1
TOTAL		22	69		3.1	10	2
RECEIVING	1	00	YDS		AVG	LG	TD
Terry McLaurin		10	118		11.8	39	0
J.D. McKissic		7	40		5.7	12	0
Antonio Gibson		4	82		20.5	40	0
Dontrelle Inman		4	29		7.3	13	0
Isaiah Wright		4	20		5.0	11	0
Cam Sims		2	17		8.5	9	0
Logan Thomas		1	8		8.0	8	0
TOTAL		32	314		9.8	40	0
TOP DEFENSE	тот		SOLO	AST	SCK	YD	S INT
Jon Bostic	14	1	6	8	0.0	0.	0 0
Landon Collins	8	}	4	4	0.0	0.	0 0
Kevin Pierre-Louis	6	i	4	2	0.0	0.	0 0
FIELD GOALS		FGM	/FGA	Р	ERCENT		RESULTS
Dustin Hopkins			1-2		50.0		54LU, 43G
TOTAL			1-2		50.0		

- The Ravens won their eighth-straight away game, marking the NFL's longest active streak. Baltimore has scored 33.6 ppg and allowed 15.4 ppg in these victories. QB Lamar Jackson has thrown 18 TDs and just 5 INTs in these eight road wins, producing a 112.7 passer rating.
- The Ravens successfully converted a fourth-and-9 fake punt in the second quarter when P Sam Koch connected with WR Miles Boykin for a 15-yard gain. (This led to a TD catch by TE Mark Andrews later on the drive.) Koch, who is now 7-of-7 passing for 82 yards and a 115.5 career passer rating.
- QB Lamar Jackson became the fastest QB in league history (35 games) to reach 5,000 passing yards and 2,000 rushing yards. Additionally, Jackson's 50-yard TD run was the longest rushing score by a QB in the last five seasons. (Marcus Mariota – 87 yards in 2015 – was the last with a longer one.)
- With CB Marlon Humphrey's FF and subsequent FR by CB Marcus Peters, the Ravens forced a turnover in their 17th-consecutive game, marking the secondlongest stretch in team history.

TEAM STATISTICS	RAVENS	WASHINGTON
First Downs	18	24
3rd-Down Eff. (Made/Att/Pct)	5/11/45%	4/13/31%
4th-Down Eff. (Made/Att/Pct)	2/2/100%	2/3/67%
Total Net Yards	350	343
Total Plays	56	70
Yards Per Play	6.3	4.9
Rushes/Net Yards	32/144	22/69
Net Passing	206	274
Pass Attempts/Completions	23/15	45/32
Had Intercepted	2	0
Sacked/Yards Lost	1/2	3/40
Punts/Average	3/47.0	5/45.8
Penalties/Yards	5/30	2/20
Fumbles/Lost	0/0	1/1
Possession Time	29:22	30:38



GAME 5: BENGALS 3, RAVENS 27

Cincinnati (1-3-1) • Baltimore (4-1)

Sunday, October 11, 2020 • 1:00 PM EDT • M&T Bank Stadium • Baltimore Cloudy Temp: 69° F, Humidity: 92%, Wind: ESE 3 mph • Attendance: 0 • Time: 2:57



Cincinnati Bengals	0	0	0	3	_	3
Baltimore Ravens	10	7	3	7	_	27

			SCORING DRIVES		
TEAM	QTR	TIME	SCORING PLAY	CIN	BAL
Ravens	1	10:40	J.Tucker 46 yd. Field Goal (6-52, 2:07)	0	3
Ravens	1	00:40	M.Andrews 5 yd. pass from L.Jackson (J.Tucker kick) (15-62, 7:19)	0	10
Ravens	2	14:56	M.Brown 2 yd. pass from L.Jackson (J.Tucker kick) (2-31, 0:24)	0	17
Ravens	3	02:36	J.Tucker 39 yd. Field Goal (7-44, 3:32)	0	20
Ravens	4	08:21	P.Queen 53 yd. fumble return (J.Tucker kick)	0	27
Bengals	4	00:32	R.Bullock 38 yd. Field Goal (14-55, 7:49)	3	27

CINCI	ITANN	BENGALS (HEAD COA	CH: ZAC TAYLOR)	1	
OFFEN	ISE		DEFENSE		
WR	83	T. Boyd	DE	94	S. Hubbard
WR	18	A. Gréen	DE	58	C. Lawson
WR	85	T. Higgins	DT	99	C. Covington
G	60	M. Jordan	DT	98	D. Reader
G G C	62	A. Redmond	LB	56	J. Bynes
	66	T. Hopkins	LB	59	A. Davis-Gaither
OT	68	B. Hart	LB	57	G. Pratt
OT	73	J. Williams	CB	22	W. Jackson III
TE	89	D. Sample	CB	38	
QB	9	J. Burrow	S S	30	J. Bates III
HB	28	J. Mixon	S	24	V. Bell
		RAVENS (HEAD COAC		GH)	
OFFEN			DEFENSE		
WR	83	W. Snead IV	DT	93	C. Campbell B. Williams
LT	79	R. Stanley	NT	98	
LG	77	B. Bozeman	RUSH	90	P. McPhee
C	68	M. Skura	MLB	6	P. Queen
RG	65	P. Mekari	WLB	3	L. Fort
RT	78	O. Brown Jr.	SAM	99	M. Judon
TE	86	N. Boyle	LCB	24	M. Peters
QB	8	L. Jackson	SS	36	C. Clark
FB	42	P. Ricard	FS	32	D. Elliott
RB	21	M. Ingram II	RCB	22	J. Smith
WR	5	M. Brown	DB	44	M. Humphrey

OFFICIALS: Referee: Jerome Boger (23), Umpire: Barry Anderson (20), Down Judge: Tripp Sutter (37), Line Judge: Rusty Baynes (59), Field Judge: Tra Blake (33), Side Judge: Scott Edwards (3), Back Judge: Brad Freeman (88), Replay Official: Ross Smith, Replay Assistant: Jamaur Law

	CINCIN	NATI	BENGA	LS				
PASSING	ATT	СР	YDS	SK/YD	TD	LG	INT	RTG
Joe Burrow	30	19	183	7/48	0	26	1	66.4
TOTAL	30	19	183	7/48	0	26	1	66.4
RUSHING		ATT	YDS		AVG	L	G	TE
Joe Mixon		24	59		2.5		7	(
Joe Burrow		3	10		3.3		6	(
Mike Thomas		1	1		1.0		1	C
TOTAL		28	70		2.5		7	0
RECEIVING		NO	YDS		AVG	L	G	TD
Joe Mixon		6	35		5.8	1		0
Tee Higgins		4	62		15.5	2	-	0
Tyler Boyd		4	42		10.5		4	C
Drew Sample		2	22		11.0		4	(
Auden Tate		1	12		12.0	1	•	C
Mike Thomas		1	6		6.0		6	C
Giovani Bernard		1	4		4.0		4	C
TOTAL		19	183		9.6	2	6	0
TOP DEFENSE	TO	Т	SOLO	AST	SCK	,	YDS	INT
Josh Bynes		8	2	6	0.0		0.0	C
Jessie Bates III		7	6	1	0.0		0.0	C
Germaine Pratt		6	5	1	0.0		0.0	C
FIELD GOALS		FGM	/FGA	Р	ERCENT		R	ESULTS
Randy Bullock			1-1		100.0			38G
TOTAL			1-1		100.0			

	BALTII	MORE	RAVEI	VS				
PASSING	ATT	CP	YDS	SK/YD	TD	LG	INT	RTG
Lamar Jackson	37	19	180	1/9	2	30	1	71.9
TOTAL	37	19	180	1/9	2	30	1	71.9
RUSHING		ATT	YDS		AVG	LO	à	TD
Mark Ingram II		11	57		5.2	20)	0
Devin Duvernay		1	42		42.0	42	2	0
J.K. Dobbins		1	34		34.0	34	4	0
Gus Edwards		7	25		3.6		5	0
Lamar Jackson		2	3		1.5		7	0
Marquise Brown		1	1		1.0	•	-	0
Robert Griffin III		1	-1		-1.0	-1	1	0
TOTAL		24	161		6.7	42	2	0
RECEIVING		NO	YDS		AVG	LG	;	TD
Marquise Brown		6	77		12.8	30)	1
Mark Andrews		6	56		9.3	14	ļ.	1
J.K. Dobbins		3	21		7.0	ç)	0
Devin Duvernay		2	17		8.5	ç)	0
Patrick Ricard		1	7		7.0	7	7	0
Nick Boyle		1	2		2.0	2	<u> </u>	0
TOTAL		19	180		9.5	30)	2
TOP DEFENSE	TO	Г	SOLO	AST	SCK	Υ	DS	INT
Chuck Clark		9	5	4	1.0		7.0	0
Patrick Queen		9	6	3	1.0		6.0	0
Jaylon Ferguson		б	3	3	0.0		0.0	0
FIELD GOALS		FGM/F	GA	PERCI	ENT			ESULTS
Justin Tucker			2-3	(56.7	46	G, 61	WR, 39G
TOTAL			2-3	6	6.7			

GAME HIGHLIGHTS

- The Ravens improved to 4-1 for the sixth time in franchise history (2000, 2006, 2010, 2011, 2012 & 2020), including for the fourth time under head coach John Harbaugh.
- LB Patrick Queen's 52-yard FR-TD is the fifth-longest FR in Ravens history. It
 also marks the Ravens' second defensive TD of the season (FR-TD by LB L.J. Fort
 at Hou. in Week 2) and their NFL-high 11th since 2018, when Don Martindale
 became Baltimore's defensive coordinator.
- Baltimore's 7 overall sacks today tie for the fourth most in a game in team history and are the most in a game since producing 7 on 11/17/19 vs. Hou.
- The Ravens' 15 QB hits today tie for their third most dating back to 2006, when the stat began being track. (The record is 22 at Cle. in 2006.)
- P Sam Koch moved into a first-place tie with OLB Terrell Suggs for the most regular season games (229) played in Ravens history. Prior to today, Koch was tied with Ray Lewis (228) for second.

TEAM STATISTICS	BENGALS	RAVENS
First Downs	12	17
3rd-Down Eff. (Made/Att/Pct)	3/16/19%	7/15/47%
4th-Down Eff. (Made/Att/Pct)	2/3/67%	0/1/0%
Total Net Yards	205	332
Total Plays	65	62
Yards Per Play	3.2	5.4
Rushes/Net Yards	28/70	24/161
Net Passing	135	171
Pass Attempts/Completions	30/19	37/19
Had Intercepted	1	1
Sacked/Yards Lost	7/48	1/9
Punts/Average	7/50.1	4/44.3
Penalties/Yards	5/40	4/25
Fumbles/Lost	3/2	0/0
Possession Time	34:39	25:21

GAME SUMMARIES



GAME 6: RAVENS 30, EAGLES 28

Baltimore (5-1) • Philadelphia (1-4-1)





			SCORING DRIVES		
TEAM	QTR	TIME	SCORING PLAY	BAL	PHI
Ravens	1	08:02	N.Boyle 7 yd. pass from L.Jackson (J.Tucker kick) (9-47, 5:13)	7	0
Ravens	1	00:31	G.Edwards 7 yd. run (J.Tucker kick) (5-28, 2:23)	14	0
Ravens	2	12:12	J.Tucker 46 yd. Field Goal (5-35, 2:00)	17	0
Ravens	3	04:25	L.Jackson 37 yd. run (J.Tucker kick) (5-63, 2:52)	24	0
Eagles	4	13:32	J.Croom 3 yd. pass from C.Wentz (C.Wentz-G.Ward pass) (12-81, 3:04)	24	8
Ravens	4	10:01	J.Tucker 55 yd. Field Goal (7-38, 3:31)	27	8
Ravens	4	07:12	J.Tucker 46 yd. Field Goal (4-2, 2:07)	30	8
Eagles	4	03:48	T.Fulgham 18 yd. pass from C.Wentz (C.Wentz-J.Arcega-Whiteside pass) (11-75, 3:24)	30	16
Eagles	4	01:55	C.Wentz 1 yd. run (run failed) (4-71, 1:16)	30	22

DI III A	DEL DI	UA EAGLES (UEAD O	O A OUL DOUG DED	FROON	
PHILA	DELPH	IIA EAGLES (HEAD C	DACH: DOUG PED	ERSON	<u> </u>
OFFE			DEFENSE		
WR	82	J. Hightower	DE	96	D. Barnett
WR	84	G. Ward	DE	55	
WR	13	T. Fulgham	DT	91	F. Cox
LG	67	N. Herbig	DT	97	M. Jackson
C	62	J. Kelce	OLB	49	A. Singleton
T	63	J. Driscoll	MLB	47	N. Gerry
T	68	J. Mailata	CB	31	N. Robéy-Coleman
RG	66	J. Brown	CB	24	D. Slay
TE	86	Z. Ertz	CB	28	W. Parks
RB	26	M. Sanders	S	23	R. McLeod
QB	11	C. Wentz	S S	21	J. Mills
BALT	MORE	RAVENS (HEAD COA	CH: JOHN HARBA	(UGH)	
OFFER	ISE		DEFENSE		
WR	83	W. Snead IV	DT	93	C. Campbell
WR	80	M. Boykin	NT	71	J. Ellis
LT	79	R. Stanley	RUSH	90	P. McPhee
LG	77	B. Bozeman	MLB	6	P. Queen
С	68	M. Skura	WLB	3	L. Fort
RG	74	T. Phillips	SAM	99	M. Judon
RT	78	O. Brown Jr.	LCB	24	M. Peters
TE	86	N. Boyle	SS	36	C. Clark
QB	8	L. Jackson	FS	32	D. Elliott
RB	21	M. Ingram II	RCB	22	J. Smith
WR	5	M. Brown	DB	44	M. Humphrey

OFFICIALS: Referee: Shawn Smith (14), Umpire: Bryan Neale (92), Down Judge: Michael Dolce (123), Field Judge: Dyrol Prioleau (109), Side Judge: Jimmy Buchanan (86), Back Judge: Dino Paganelli (105), Replay Official: Kevin Brown, Line Judge: Mark Steinkerchner (84)

	BALTII	MORE	RAVE	NS				
PASSING	ATT	CP	YDS	SK/YD	TD	LG	INT	RTG
Lamar Jackson	27	16	186	3/13	1	32	0	92.5
TOTAL	27	16	186	3/13	1	32	0	92.5
RUSHING		ATT	YDS		AVG	L	G	TD
Lamar Jackson		9	108		12.0	37	't	1
J.K. Dobbins		9	28		3.1	1	6	0
Gus Edwards		14	26		1.9		t t	1
Mark Ingram II		5	20		4.0		9	0
TOTAL		37	182		4.9	37	T	2
RECEIVING		NO	YDS		AVG	L	3	TD
Marquise Brown		4	57		14.3	20)	0
Nick Boyle		3	33		11.0	17	7	1
Devin Duvernay		3	31		10.3	17	7	0
Mark Andrews		2	21		10.5	11	1	0
J.K. Dobbins		2	1		0.5	2	2	0
Willie Snead IV		1	32		32.0	32	2	0
Miles Boykin		1	11		11.0	11	1	0
TOTAL		16	186		11.6	32	2	1
TOP DEFENSE	T01		SOL0	AST	SCK		'DS	INT
Marlon Humphrey	1	3	8	0	1.0		6.0	0
L.J. Fort		5	5	1	0.0		0.0	0
Calais Campbell	!	5	4	1	3.0	2	3.0	0
FIELD GOALS		FGM/F	GA	PER	CENT		- 1	RESULTS
Justin Tucker			3-3		100.0		46G,	55G, 46G
TOTAL			3-3		100.0		·	

	PHILAD	ELPH	IA EAG	LES_				
PASSING	ATT	СР	YDS	SK/YD	TD	LG	INT	RTG
Carson Wentz	40	21	213	6/43	2	50	0	84.7
TOTAL	40	21	213	6/43	2	50	0	84.7
RUSHING		ATT	YDS		AVG		LG	TD
Miles Sanders		9	118		13.1		74	0
Carson Wentz		5	49		9.8		40	1
Jalen Hurts		2	23		11.5		20	0
Boston Scott		2	4		2.0		5	0
TOTAL		18	194		10.8		74	1
RECEIVING		NO	YDS		AVG	- 1	LG	TD
Travis Fulgham		6	75		12.5		19	1
Zach Ertz		4	33		8.3		11	0
Richard Rodgers		3	31		10.3		16	0
Greg Ward		2	19		9.5		13	0
Boston Scott		2	5		2.5		4	0
John Hightower		1	50		50.0		50	0
Jalen Hurts		1	3		3.0		3	0
Jason Croom		1	3		3.0		3t	1
Miles Sanders		1	-6		-6.0		-6	0
TOTAL		21	213		10.1		50	2
TOP DEFENSE	TO	T	SOLO	AST	SCK		YDS	INT
Alex Singleton		9	4	5	0.0		0.0	0
Nathan Gerry		8	6	2	0.0		0.0	0
Brandon Graham		6	5	1	2.0		2.0	0
FIELD GOALS		FGM	I/FGA	F	PERCENT			RESULTS
Jake Elliott			0-1		0.0			52WR
TOTAL			0-1		0.0			

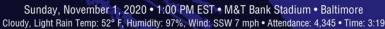
- P Sam Koch, who was a Ravens' sixth-round draft pick in 2006, set the record for the most regular season games (230) played in Ravens history.
- DE Calais Campbell's 3 sacks (his 17th-career multi-sack performance) tie him for the second-most games with three-plus sacks since 2014. Campbell also tied a career high with 4 TFL.
- QB Lamar Jackson (108 rushing yards) collected his seventh-career 100-yard rushing game. The Ravens have rushed for 100 or more yards in 29-consecutive games.
- For the third time in team history, Baltimore has started a season 5-1, matching the 2000 and 2012 seasons.
- The Ravens have forced a turnover in 19-consecutive games, marking the NFL's longest active streak. The 19-straight games stand as the second-longest stretch in franchise history (28 from 1999-2001).

TEAM STATISTICS	RAVENS	
	10.172.113	EAGLES
First Downs	17	19
3rd-Down Eff. (Made/Att/Pct)	6/16/38%	3/12/25%
4th-Down Eff. (Made/Att/Pct)	0/0/0%	1/3/33%
Total Net Yards	355	364
Total Plays	67	64
Yards Per Play	5.3	5.7
Rushes/Net Yards	37/182	18/194
Net Passing	173	170
Pass Attempts/Completions	27/16	40/21
Had Intercepted	0	0
Sacked/Yards Lost	3/13	6/43
Punts/Average	7/46.4	6/49.2
Penalties/Yards	12/132	3/20
Fumbles/Lost	2/0	4/1
Possession Time	36:30	23:30



GAME 7: STEELERS 28, RAVENS 24

Pittsburgh (7-0) • Baltimore (5-2)





Pittsburgh Steelers	7	0	14	7	_	28
Raltimore Ravens	7	10	0	7		24

			SCORING DRIVES		
TEAM	QTR	TIME	SCORING PLAY	PIT	BAL
Steelers	1	14:06	R.Spillane 33 yd. interception return (C.Boswell kick)	7	0
Ravens	1	08:44	M.Boykin 6 yd. pass from L.Jackson (J.Tucker kick) (9-75, 5:22)	7	7
Ravens	2	07:24	G.Edwards 1 yd. run (J.Tucker kick) (9-80, 5:18)	7	14
Ravens	2	00:00	J.Tucker 51 yd. Field Goal (15-59, 3:44)	7	17
Steelers	3	13:21	E.Ebron 18 yd. pass from B.Roethlisberger (C.Boswell kick) (2-21, 0:43)	13	17
Steelers	3	05:38	J.Conner 1 yd. run (C.Boswell kick) (10-77, 6:10)	21	17
Ravens	4	11:56	M.Brown 3 yd. pass from L.Jackson (J.Tucker kick) (8-53, 3:58)	21	24
Steelers	4	07:29	C.Claypool 8 yd. pass from B.Roethlisberger (C.Boswell kick) (8-80, 4:27)	28	24

PHIS	BURGH	STEELERS (HEAD COACH:	MIKE TOMLIN)		
OFFEN	ISE		DEFENS		
WR	18	D. Johnson	DE	94	T. Alualu
WR	19	J. Smith-Schuster	DE	91	S. Tuitt
LT	78	A. Villanueva	DT	97	C. Heyward
LG	71	M. Feiler	LB	48	B. Dupree R. Spillane
С	53 66	M. Pouncey	LB	41	R. Spíllane
RG		D. DeCastró	LB	90	T. Watt
RT	76	C. Okorafor	LB	98	V. Williams
TE	85	E. Ebron	CB	23	J. Haden
TE	89	V. McDonald	CB	22	S. Nelson
QB	7	B. Roethlisberger	S S	34	T. Edmunds
ŔB	0	J. Conner	S	39	M. Fitzpatrick
		RAVENS (HEAD COACH: JO			
OFFEN			DEFENSI		
WR					
****	80	M. Boykin	DT	93	C. Campbell
LT	79	M. Boykin R. Stanley	NT	98	C. Campbell B. Williams
LT LG	79 77	B. Bozeman	NT RUSH	98 90	P. McPhee
LT LG C	79 77 68	B. Bozeman M. Skura	NT RUSH MLB	98 90 6	P. McPhee P. Queen
LT LG C RG	79 77 68 74	B. Bozeman M. Skura T. Phillips	NT RUSH MLB MLB	98 90 6 49	P. McPhee P. Queen C. Board
LT LG C RG RT	79 77 68 74 78	B. Bozeman M. Skura T. Phillips O. Brown Jr.	NT RUSH MLB MLB WLB	98 90 6 49 3	P. McPhee P. Queen C. Board L. Fort
LT LG C RG RT TE	79 77 68 74 78 86	B. Bozeman M. Skura T. Phillips O. Brown Jr. N. Boyle	NT RUSH MLB MLB WLB SAM	98 90 6 49 3	P. McPhee P. Queen C. Board L. Fort M. Judon
LT LG C RG RT TE QB	79 77 68 74 78 86 8	B. Bozeman M. Skura T. Phillips O. Brown Jr. N. Boyle L. Jackson	NT RUSH MLB MLB WLB SAM LCB	98 90 6 49 3 99 24	P. McPhee P. Queen C. Board L. Fort M. Judon M. Peters
LT LG C RG RT TE QB FB	79 77 68 74 78 86 8	B. Bozeman M. Skura T. Phillips O. Brown Jr. N. Boyle L. Jackson P. Ricard	NT RUSH MLB MLB WLB SAM LCB SS	98 90 6 49 3 99 24 36	P. McPhee P. Queen C. Board L. Fort M. Judon M. Peters C. Clark
LT LG C RG RT TE QB FB RB	79 77 68 74 78 86 8 42 35	B. Bozeman M. Skura T. Phillips O. Brown Jr. N. Boyle L. Jackson P. Ricard G. Edwards	NT RUSH MLB MLB WLB SAM LCB SS FS	98 90 6 49 3 99 24 36 32	P. McPhee P. Queen C. Board L. Fort M. Judon M. Peters C. Clark D. Elliott
LT LG C RG RT TE QB FB	79 77 68 74 78 86 8	B. Bozeman M. Skura T. Phillips O. Brown Jr. N. Boyle L. Jackson P. Ricard	NT RUSH MLB MLB WLB SAM LCB SS	98 90 6 49 3 99 24 36	P. McPhee P. Queen C. Board L. Fort M. Judon M. Peters C. Clark

OFFICIALS: Line Judge: Daniel Gallagher, Replay Official: Mike Wimmer, Down Judge: Danny Short (113), Side Judge: Boris Cheek (41), Field Judge: Rick Patterson (15), Umpire: Bruce Stritesky (102), Referee: Brad Allen (122), Back Judge: Jimmy Russell (82)

P	ITTSBL	IRGH	STEEL	.ERS				
PASSING	ATT	СР	YDS	SK/YD	TD	LG	INT	RTG
Ben Roethlisberger	32	21	182	2/9	2	24	0	101.3
TOTAL	32	21	182	2/9	2	24	0	101.3
RUSHING		ATT	YDS	3	AVG	L	G	TD
James Conner		15	47	7	3.1	1	8	1
Anthony McFarland		1	1	1	1.0		1	0
TOTAL		16	48	3	3.0	1	8	1
RECEIVING	1	NO	YDS		AVG	L	G	TD
JuJu Smith-Schuster		7	67		9.6	2	4	0
Chase Claypool		5	42		8.4	1	0	1
Eric Ebron		4	48		12.0	18	3t	1
James Conner		3	13		4.3	1	3	0
Diontae Johnson		1	6		6.0		6	0
Ray-Ray McCloud		1	6		6.0		6	0
TOTAL		21	182		8.7	2	4	2
TOP DEFENSE	TO	-	SOLO	AST	SCI	-	YDS	INT
Robert Spillane	11	•	10	1	0.	-	0.0	1
Stephon Tuitt		9	8	1	2.		5.0	0
Joe Haden	7	7	6	1	0.	0	0.0	0
FIELD GOALS		FGM	I/FGA		PERCENT			RESULTS
	N	o Field						

	BALTII	MORE	RAVEI	VS				
PASSING	ATT	CP	YDS	SK/YD	TD	LG	INT	RTG
Lamar Jackson	28	13	208	4/16	2	39	2	65.8
TOTAL	28	13	208	4/16	2	39	2	65.8
RUSHING		ATT	YDS		AVG	LG		TD
J.K. Dobbins		15	113		7.5	28		0
Gus Edwards		16	87		5.4	25	;	1
Lamar Jackson		16	65		4.1	14	ļ	0
TOTAL		47	265		5.6	28		1
RECEIVING		NO	YDS		AVG	LG		TD
Willie Snead IV		5	106		21.2	34		0
Mark Andrews		3	32		10.7	18		0
Miles Boykin		2	20		10.0	14		1
Devin Duvernay		1	39		39.0	39		0
J.K. Dobbins		1	8		8.0	8		0
Marquise Brown		1	3		3.0	31		1
TOTAL		13	208		16.0	39		2
TOP DEFENSE	TO	Г	SOLO	AST	SCK	Υ	DS	INT
DeShon Elliott		7	4	3	0.5		1.0	0
Marcus Peters		5	3	2	0.0	(0.0	0
Marlon Humphrey		4	2	2	0.0	(0.0	0
FIELD GOALS		FGM	/FGA	-	PERCENT		R	RESULTS
Justin Tucker			1-1		100.0			51G
TOTAL			1-1		100.0			

- The Ravens have forced a turnover in 20-consecutive games, marking the NFL's longest active streak. Baltimore's current 20-game streak of forcing a turnover is the second longest in franchise history (28 from 1999-2001).
- The Ravens have now scored at least 20 points in 30-consecutive games, tying Denver (2011-14) for the longest such streak in NFL history. Baltimore's 20-point streak dates back to Week 11 of 2018, when QB Lamar Jackson started his first NFL game.
- The Ravens have now rushed for at least 100 yards in 30-consecutive games, tying the Carolina Panthers (2014-16) for the third-longest streak in NFL history.
- Baltimore racked up 265 rushing yards, tying its ninth-best output in franchise
 history. It marked the Ravens' first-ever loss when rushing for at least 207 yards in
 a game, and the team is now 35-1 in such games.
- For the first time in Ravens history, three different Ravens tallied 50-plus rushing
 yards in the first half of a game (Dobbins 69; Edwards 56; Jackson 54).
 Baltimore racked up 179 rushing yards on 28 carries in the first half.

TEAM STATISTICS	STEELERS	RAVENS
First Downs	19	25
3rd-Down Eff. (Made/Att/Pct)	3/9/33%	8/15/53%
4th-Down Eff. (Made/Att/Pct)	0/0/0%	1/2/50%
Total Net Yards	221	457
Total Plays	50	79
Yards Per Play	4.4	5.8
Rushes/Net Yards	16/48	47/265
Net Passing	173	192
Pass Attempts/Completions	32/21	28/13
Had Intercepted	0	2
Sacked/Yards Lost	2/9	4/16
Punts/Average	6/42.2	3/39.7
Penalties/Yards	3/30	9/110
Fumbles/Lost	3/1	4/2
Possession Time	24:38	35:22



GAME 8: RAVENS 24, COLTS 10

Baltimore (6-2) • Indianapolis (5-3)

Sunday, November 8, 2020 • 1:00 PM EST • Lucas Oil Stadium • Indianapolis Sunny Temp: 76° F, Humidity: 50%, Wind: South 4 mph • Attendance: 12,200 • Time: 3:03



Baltimore Ravens	7	0	7	10	_	24
Indiananolis Colts	7	3	0	0		10

			SCORING DRIVES		
TEAM	QTR	TIME	SCORING PLAY	BAL	IND
Colts	1	05:33	J.Taylor 1 yd. run (R.Blankenship kick) (8-65, 4:41)	0	7
Ravens	1	01:11	C.Clark 65 yd. fumble return (J.Tucker kick)	7	7
Colts	2	00:45	R.Blankenship 43 yd. Field Goal (11-68, 4:38)	7	10
Ravens	3	05:43	G.Edwards 1 yd. run (J.Tucker kick) (10-54, 5:15)	14	10
Ravens	4	11:08	L.Jackson 9 yd. run (J.Tucker kick) (14-75, 8:23)	21	10
Ravens	4	02:08	J.Tucker 48 yd. Field Goal (4-6, 2:12)	24	10

INDIANAPOLIS COLTS (HEAD COACH: FRANK REICH)						
OFFEN	ISE	· ·	DEFENSE			
LT	74	A. Castonzo	DE	50	J. Houston	
LG	56	Q. Nelson	DT	99	D. Buckner	
C	78	R. Kelly	NT	90	G. Stewart	
RG	64	M. Glowinski	DE	96	D. Autry	
RT	72	B. Smith	WLB	53	D. Leonard	
TE	84	J. Doyle	MLB	54	A. Walker	
WR	11	M. Pittman Jr.	FS	32	J. Blackmon	
WR	83	M. Johnson	SS	37	K. Willis	
WR	14	Z. Pascal	CB	23	K. Moore II	
QB	17	P. Rivers	CB	27	X. Rhodes	
RB	28	J. Taylor	CB	26	R. Ya-Sin	
RB 28 J. Taylor CB 26 R. Ya-Sin BALTIMORE RAVENS (HEAD COACH: JOHN HARBAUGH)						
BALTII	MORE R	AVENS (HEAD COACH: J	OHN HARBAUGH	l)		
OFFEN	ISE		DEFENSE			
WR	83	W. Snead IV	DEFENSE DT	93	C. Campbell	
WR WR	83 80	W. Snead IV M. Boykin	DEFENSE DT NT	93 98	B. Williams	
WR WR LT	83 80 78	W. Snead IV M. Boykin O. Brown Jr.	DEFENSE DT NT RUSH	93 98 91	B. Williams Y. Ngakoue	
WR WR LT LG	83 80 78 77	W. Snead IV M. Boykin O. Brown Jr. B. Bozeman	DEFENSE DT NT RUSH MLB	93 98 91 6	B. Williams Y. Ngakoue P. Queen	
WR WR LT LG C	83 80 78 77 68	W. Snead IV M. Boykin O. Brown Jr. B. Bozeman M. Skura	DEFENSE DT NT RUSH MLB WLB	93 98 91 6 40	B. Williams Y. Ngakoue P. Queen M. Harrison	
WR WR LT LG C RG	83 80 78 77 68 65	W. Snead IV M. Boykin O. Brown Jr. B. Bozeman M. Skura P. Mekari	DEFENSE DT NT RUSH MLB WLB SAM	93 98 91 6 40	B. Williams Y. Ngakoue P. Queen M. Harrison M. Judon	
WR WR LT LG C RG RT	83 80 78 77 68 65 70	W. Snead IV M. Boykin O. Brown Jr. B. Bozeman M. Skura P. Mekari D. Fluker	DEFENSE DT NT RUSH MLB WLB SAM LCB	93 98 91 6 40 99 24	B. Williams Y. Ngakoue P. Queen M. Harrison M. Judon M. Peters	
WR WR LT LG C RG RT TE	83 80 78 77 68 65 70 86	W. Snead IV M. Boykin O. Brown Jr. B. Bozeman M. Skura P. Mekari D. Fluker N. Boyle	DEFENSE DT NT RUSH MLB WLB SAM LCB SS	93 98 91 6 40 99 24 36	B. Williams Y. Ngakoue P. Queen M. Harrison M. Judon M. Peters C. Clark	
WR WR LT LG C RG RT TE QB	83 80 78 77 68 65 70 86 8	W. Snead IV M. Boykin O. Brown Jr. B. Bozeman M. Skura P. Mekari D. Fluker N. Boyle L. Jackson	DEFENSE DT NT RUSH MLB WLB SAM LCB SS FS	93 98 91 6 40 99 24 36 32	B. Williams Y. Ngakoue P. Queen M. Harrison M. Judon M. Peters C. Clark D. Elliott	
WR WR LT LG C RG RT TE	83 80 78 77 68 65 70 86	W. Snead IV M. Boykin O. Brown Jr. B. Bozeman M. Skura P. Mekari D. Fluker N. Boyle	DEFENSE DT NT RUSH MLB WLB SAM LCB SS	93 98 91 6 40 99 24 36	B. Williams Y. Ngakoue P. Queen M. Harrison M. Judon M. Peters C. Clark	

OFFICIALS: Referee: Adrian Hill (29), Umpire: Paul King (121), Down Judge: Ed Camp (134), Line Judge: Kevin Codey (16), Field Judge: Dominique Pender (114), Side Judge: Keith Washington (7), Back Judge: Greg Steed (12), Replay Official: Saleem Choudhry, Replay Assistant: Chad Adams

	BALTII	MORE	RAVE	NS			
PASSING	ATT	CP	YDS	SK/YD	TD	LG IN	T RTG
Lamar Jackson	23	19	170	2/14	0	21	0 97.5
TOTAL	23	19	170	2/14	0	21	0 97.5
RUSHING		ATT	YDS		AVG	LG	TD
Lamar Jackson		13	58		4.5	9t	1
J.K. Dobbins		12	30		2.5	8	0
Gus Edwards		11	23		2.1	5	1
Matt Skura		1	0		0.0	0	0
Devin Duvernay		1	-1		-1.0	-1	0
TOTAL		38	110		2.9	9T	2
RECEIVING		NO	YDS		AVG	LG	TD
Nick Boyle		4	46		11.5	21	0
Willie Snead IV		4	37		9.3	14	0
Marquise Brown		3	38		12.7	20	0
Mark Andrews		3	22		7.3	13	0
Gus Edwards		2	11		5.5	7	0
J.K. Dobbins		_	5		2.5	6	0
Miles Boykin TOTAL		1 19	11 170		11.0 8.9	11 21	0
TUTAL		19	170		8.9	21	U
TOP DEFENSE	TO'	T	SOLO	AST	SCK	YDS	INT
Matthew Judon		7	5	2	0.0	0.0	0
Jimmy Smith		6	4	2	0.0	0.0	0
Malik Harrison		6	3	3	0.0	0.0	0
FIELD GOALS		FGM	I/FGA	-	PERCENT		RESULTS
Justin Tucker			1-1		100.0		48G
TOTAL			1-1		100.0		

INDIANAPOLIS COLTS								
PASSING	ATT	CP	YDS	SK/YD	TD	LG	INT	RTO
Philip Rivers	43	25	227	0/0	0	21	1	62.8
Jacoby Brissett	1	0	0	0/0	0	0	0	39.
TOTAL	44	25	227	0/0	0	21	1	61.
RUSHING		ATT	YDS		AVG	L	G	T
Jordan Wilkins		11	39		3.5	1	1	
DeMichael Harris		2	28		14.0	1	6	
Jonathan Taylor		6	27		4.5	1	1	
Nyheim Hines		2	18		9.0	1	4	
TOTAL		21	112		5.3	1	6	
RECEIVING		NO	YDS		AVG	L	G	T
Zach Pascal		5	55		11.0	20	0	
Michael Pittman Jr.		4	56		14.0	18	8	
DeMichael Harris		4	27		6.8	13	3	
Mo Alie-Cox		3	43		14.3	2	1	
Nyheim Hines		2	20		10.0	17	7	
Marcus Johnson		2	14		7.0	10	0	
Jonathan Taylor		2	7		3.5		5	
Jordan Wilkins		2	-1		-0.5		1	
Trey Burton		1	6		6.0	(6	
TOTAL		25	227		9.1	2	1	
TOP DEFENSE	T0	Т	SOLO	AST	SCK	١	/DS	IN [*]
Darius Leonard	1	5	13	2	0.0		0.0	
Bobby Okereke		9	7	2	0.0		0.0	
Khari Willis		9	8	1	0.0		0.0	
FIELD GOALS		FGM	I/FGA		PERCENT			RESULT
Rodrigo Blankenship			1-1		100.0			43
TOTAL			1-1		100.0			

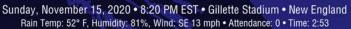
- With his third INT this season, CB Marcus Peters' 38 takeaways are the most through an NFL player's first 85 career games. Peters also forced a fumble that led to a S Chuck Clark FR-TD
- The Ravens have scored at least 20 points in 31-straight games, setting a record for the longest streak in NFL history. The 20-point streak dates back to Week 11 of 2018, when QB Lamar Jackson started his first NFL game.
- The Ravens have rushed for at least 100 yards in 31-consecutive games, the thirdlongest streak in NFL history.
- Dating back to Week 5 of 2019, Baltimore has won 10-straight road victories, the NFL's longest active streak.
- The Ravens have forced a turnover in 21-consecutive games, marking the NFL's longest active streak.
- With the win, Jackson tied Hall of Famer Dan Marino for the most victories (25) by a QB in his first 30 regular season starts.

TEAM STATISTICS	RAVENS	COLTS
First Downs	19	20
3rd-Down Eff. (Made/Att/Pct)	5/13/38%	2/12/17%
4th-Down Eff. (Made/Att/Pct)	1/1/100%	2/4/50%
Total Net Yards	266	339
Total Plays	63	65
Yards Per Play	4.2	5.2
Rushes/Net Yards	38/110	21/112
Net Passing	156	227
Pass Attempts/Completions	23/19	44/25
Had Intercepted	0	1
Sacked/Yards Lost	2/14	0/0
Punts/Average	6/44.7	4/51.0
Penalties/Yards	5/55	4/30
Fumbles/Lost	3/1	2/1
Possession Time	33:26	26:34



GAME 9: RAVENS 17, PATRIOTS 23

Baltimore (6-3) • New England (4-5)





	SCORING DRIVES							
TEAM	QTR	TIME	SCORING PLAY	BAL	NE			
Ravens	2	14:54	W.Snead 6 yd. pass from L.Jackson (J.Tucker kick) (13-94, 8:04)	7	0			
Patriots	2	11:46	R.Burkhead 7 yd. pass from C.Newton (N.Folk kick) (7-75, 3:08)	7	7			
Ravens	2	05:32	J.Tucker 24 yd. Field Goal (11-69, 6:14)	10	7			
Patriots	2	01:02	R.Burkhead 24 yd. pass from J.Meyers (kick failed, wl) (10-75, 4:30)	10	13			
Patriots	3	13:17	C.Newton 4 yd. run (N.Folk kick) (4-75, 1:43)	10	20			
Patriots	3	06:24	N.Folk 20 yd. Field Goal (7-35, 3:16)	10	23			
Ravens	3	00:08	W.Snead 18 yd. pass from L.Jackson (J.Tucker kick) (11-75, 6:16)	17	23			

NEW	ENGL	AND PATRIOTS (HEAD COACH: BILL BELICHIC	K)		
OFFE			DEFENS	SE .	
WR	10	D. Byrd	DE	93	L. Guy
WR	16	J. Meyers	DE	99	B. Cowart
LT	76	I. Wynn	NT	98	C. Davis
LG	62	J. Thuney	OLB	50	C. Winovich
C	60	D. Andrews	OLB	55	J. Simon
RG	69	S. Mason	LB	59	T. Hall
RT	71	M. Onwenu	RCB	27	J. Jackson
TE	85	R. Izzo	LCB	30	J. McCourty
QB	1	C. Newton	S	35	K. Dugger
RB	37	D. Harris	S	21	A. Phillips
FB	47	J. Johnson	S	32	A. Phillips D. McCourty
		RE RAVENS (HEAD COACH: JOHN HARBAUGH)			
OFFE			DEFENS		
WR	80	M. Boykin	DT	92	J. Madubuike
LT	78	O. Brown Jr.	NT	98	B. Williams
LG	77	B. Bozeman	DE	95	D. Wolfe
C	68	M. Skura	RUSH	91	Y. Ngakoue
RG	65	P. Mekari	MLB	6	P. Queen
RT	70	D. Fluker	WLB	40	M. Harrison
TE	86	N. Boyle	SAM	99	M. Judon
TE	89	M. Andrews	LCB	24	M. Peters
QB	8	L. Jackson	SS	36	C. Clark
RB	21	M. Ingram II	FS	32	D. Elliott
WR	5	M. Brown	RCB	44	M. Humphrey

OFFICIALS: Referee: Shawn Hochuli (83), Umpire: Ramon George (128), Down Judge: Sarah Thomas (53), Line Judge: Carl Johnson (101), Field Judge: Tom Hill (97), Side Judge: Chad Hill (125), Replay Official: Brian Matoren. Back Judge: Rich Martinez (39)

	BALTIN	10Ri	E RAVEI	NS			
PASSING	ATT	CP	YDS	SK/YD	TD	LG IN	T RTG
Lamar Jackson	34	24	249	2/7	2	31	1 98.8
TOTAL	34	24	249	2/7	2	31	1 98.8
RUSHING	1	ATT	YDS		AVG	LG	TD
Lamar Jackson		11	55		5.0	11	0
Gus Edwards		7	42		6.0	11	0
J.K. Dobbins		5	13		2.6	4	0
Mark Ingram II		5	5		1.0	5	0
TOTAL		28	115		4.1	11	0
RECEIVING	ı	00	YDS		AVG	LG	TD
Mark Andrews		7	61		8.7	13	0
Willie Snead IV		5	64		12.8	21	2
Devin Duvernay		3	45	15.0		19	0
Mark Ingram II		2	24	12.0		17	0
Marquise Brown		2	14		7.0	8	0
Gus Edwards		1	31		31.0	31	0
Nick Boyle		1	4		4.0	4	0
Justice Hill		1	3			3	0
Patrick Ricard		1	2			2	0
J.K. Dobbins		1	1		1.0	1	0
TOTAL		24	249		10.4	31	2
TOP DEFENSE	T01		SOLO	AST	SCK	YDS	INT
Patrick Queen	ģ)	5	4	0.0	0.0	0
Chuck Clark	7	7	5	2	0.0	0.0	0
Derek Wolfe	7	7	3	4	0.0	0.0	0
FIELD GOALS		FGN	I/FGA	F	PERCENT		RESULTS
Justin Tucker			1-1		100.0		24G
TOTAL			1-1				

	NEW EN	GLAN	ID PATI	RIOTS			
PASSING	ATT	CP	YDS	SK/YD	TD	LG IN	IT RTG
Cam Newton	17	13	118	1/7	1	26	0 114.3
Jakobi Meyers	1	1	24	0/0	1	24t	0 158.3
TOTAL	18	14	142	1/7	2	26	0 136.6
RUSHING		ATT	YDS	6	AVG	LG	TD
Damien Harris		22	121		5.5	25	0
Rex Burkhead		6	31		5.2	9	0
Cam Newton		11	21		1.9	8	1
TOTAL		39	173	3	4.4	25	1
RECEIVING		NO	YDS		AVG	LG	TD
Jakobi Meyers		5	59		11.8	26	0
Rex Burkhead		4	35		8.8	24t	2
Jakob Johnson		2	20		10.0	12	0
James White		2	8		4.0	4	0
Ryan Izzo		1	20		20.0	20	0
TOTAL		14	142		10.1	26	2
TOP DEFENSE	T0	-	SOLO	AST	SC		
Kyle Dugger		2	7	5	0.		-
Terez Hall		0	8	2	0.		
Chase Winovich		7	6	1	0.	.0 0.	0 0
FIELD GOALS		FGN	1/FGA		PERCENT	-	RESULTS
Nick Folk			1-1	100.0			20G
TOTAL			1-1		100.0	0	

- WR Willie Snead IV caught two touchdown passes from QB Lamar Jackson, good for Snead's fourth-career multi-TD game and second as a Raven.
- Jackson joined Cam Newton as the only QBs to rush for at least 500 yards in each
 of their first three professional seasons.
- With 115 rushing yards, the Ravens have rushed for at least 100 yards in 32consecutive games, the third-longest streak in NFL history.
- Baltimore snapped its streak (31-straight games) of scoring at least 20 points. The 31-straight games set a record for the longest streak in NFL history.
- The Ravens also snapped two other streaks: the team's 10-straight road victories streak ended, while the Ravens did not force a turnover for the first time in 21consecutive games.

TEAM STATISTICS	RAVENS	PATRIOTS
First Downs	19	25
3rd-Down Eff. (Made/Att/Pct)	6/13/46%	5/11/45%
4th-Down Eff. (Made/Att/Pct)	1/3/33%	1/1/100%
Total Net Yards	357	308
Total Plays	64	58
Yards Per Play	5.6	5.3
Rushes/Net Yards	28/115	39/173
Net Passing	242	135
Pass Attempts/Completions	34/24	18/14
Had Intercepted	1	0
Sacked/Yards Lost	2/7	1/7
Punts/Average	3/50.3	4/43.3
Penalties/Yards	8/64	3/18
Fumbles/Lost	3/0	0/0
Possession Time	32:34	27:26



GAME 10: TITANS 30, RAVENS 24 (OT)

Tennessee (7-3) • Baltimore (6-4)





 Tennessee Titans
 7
 3
 3
 11
 6 —
 30

 Baltimore Ravens
 3
 11
 7
 3
 0 —
 24

	SCORING DRIVES							
TEAM	QTR	TIME	SCORING PLAY	TEN	BAL			
Titans	1	08:37	J.Smith 1 yd. pass from R.Tannehill (S.Gostkowski kick) (9-79, 5:16) (6-73, 2:37) (6-73, 2:37)	7	0			
Ravens	1	01:50	J.Tucker 30 yd. Field Goal (13-63, 6:47)	7	3			
Ravens	2	11:05	J.Tucker 27 yd. Field Goal (7-13, 3:03)	7	6			
Ravens	2	05:17	J.Dobbins 2 yd. run (L.Jackson-J.Dobbins pass) (9-60, 4:08)	7	14			
Titans	2	00:48	S.Gostkowski 40 yd. Field Goal (14-53, 4:29)	10	14			
Ravens	3	09:34	M.Andrews 31 yd. pass from L.Jackson (J.Tucker kick) (7-74, 3:52)	10	21			
Titans	3	05:33	S.Gostkowski 40 yd. Field Goal (8-53, 4:01)	13	21			
Titans	4	11:12	S.Gostkowski 22 yd. Field Goal (12-81, 5:34)	16	21			
Titans	4	02:18	A.Brown 14 yd. pass from R.Tannehill (R.Tannehill run) (10-90, 5:25)	24	21			
Ravens	4	00:15	J.Tucker 29 yd. Field Goal (9-65, 2:03)	24	24			
Titans	OT	05:21	D.Henry 29 yd. run	30	24			

TENNE	SSEE 1	TITANS (HEAD COACH	: MIKE VRABEL)		
OFFEN			DEFENSE		
WR	11	A. Brown	DE	94	J. Crawford
LT	70	T. Sambrailo	NT	90	D. Jones
LG	62	A. Brewer	DT	98	J. Simmons
С	60	B. Jones	OLB	50	D. Roberson
RG	64	N. Davis	OLB	58	H. Landry III
RT	71	D. Kelly	ILB	54	R. Evans
TE	81	J. Smith	ILB	55	J. Brown
TE	87 17	G. Swaim	CB	39	B. Borders
QB	17	R. Tannehill	CB	21	M. Butler
RB	22	D. Henry	SS	37	A. Hooker
FB	41	D. Henry K. Blasingame RAVENS (HEAD COAC)	FS	31	K. Byard
BALTI	MORE I	RAVENS (HEAD COACH	1: JOHN HARBAUGI	1)	
OFFEN	ISE		DEFENSE		
WR	83	W. Snead IV	DT	92	J. Madubuike
LT	78	O. Brown Jr.	NT	71	J. Ellis
LG	77	B. Bozeman	DE	95	D. Wolfe
C	65	P. Mekari	RUSH	90	P. McPhee
RG	72	B. Powers	MLB	6	P. Queen
RT	70	D. Fluker	WLB	40	M. Harrison
TE	68	M. Skura	SAM	99	M. Judon
QB	8	L. Jackson	LCB	24	M. Peters
FB	42	P. Ricard	SS	36	C. Clark
RB	35	G. Edwards	FS	32	D. Elliott
WR	5	M. Brown	RCB	44	M. Humphrey

OFFICIALS: Referee: Alex Kemp (55), Umpire: Carl Paganelli (124), Down Judge: Dana McKenzie (8), Line Judge: Greg Bradley (98), Field Judge: Terry Brown (43), Side Judge: Jabir Walker (26), Back Judge: Matt Edwards (96), Replay Official: James Nicholson, Replay Assistant: James Law

TENNESSEE TITANS								
PASSING	ATT	CP	YDS	SK/YD	TD	LG	INT	RTG
Ryan Tannehill	31	22	259	2/16	2	50	1	104.1
Logan Woodside	1	1	7	0/0	0	7	0	95.8
TOTAL	32	23	266	2/16	2	50	1	104.4
RUSHING		ATT	YDS		AVG		LG	TD
Derrick Henry		28	133		4.8		29t	1
Ryan Tannehill		4	35		8.8		21	0
Cameron Batson		1	4		4.0		4	0
D'Onta Foreman		1	1		1.0		1	0
TOTAL		34	173		5.1		29T	1
RECEIVING		NO	YDS		AVG		LG	TD
Corey Davis		5	113	22.6			50	0
A.J. Brown		4	62		15.5		25	1
Anthony Firkser		4	33	8.3			12	0
Jonnu Smith		4	20	5.0			8	1
Cameron Batson		2	21		10.5		14	0
Geoff Swaim		1	9		9.0		9	0
Nick Westbrook-Ikhine		1	7		7.0		7	0
Jeremy McNichols		1	2		2.0		2	0
Derrick Henry		1	-1		-1.0		-1	0
TOTAL		23	266		11.6		50	2
TOP DEFENSE	TO	Т	SOLO	AST	SC	K	YDS	INT
Rashaan Evans		9	5	4	0.	0	0.0	0
Harold Landry III		7	4	3	1.	0	9.0	0
Kevin Byard		7	5	2	0.	0	0.0	0
FIELD GOALS		FGM/	FGA	PEI	RCENT		F	RESULTS
Stephen Gostkowski			3-3	100.0			40G,	40G, 22G
TOTAL			3-3		100.0			

	BALTIN	10RE	RAVE	NS				
PASSING	ATT	СР	YDS	SK/YD	TD	LG I	NT	RTG
Lamar Jackson	29	17	186	1/9	1	31t	1	74.8
TOTAL	29	17	186	1/9	1	31T	1	74.8
RUSHING		ATT	YDS		AVG	LG		TC
J.K. Dobbins		15	70		4.7	11		1
Lamar Jackson		13	51		3.9	14		0
Gus Edwards		3	6		2.0	3		0
Mark Ingram II		2	2		1.0	2		0
TOTAL		33	129		3.9	14		1
RECEIVING	- 1	NO.	YDS		AVG	LG		TD
Mark Andrews		5	96		19.2	31t		1
Dez Bryant		4	28		7.0	16		0
Willie Snead IV		3	23		7.7	9		0
J.K. Dobbins		2	15		7.5	9		0
James Proche II		1	14		14.0	14		(
Devin Duvernay		1	5		5.0	5		0
Patrick Ricard		1	5		5.0	5		(
TOTAL		17	186		10.9	31T		1
TOP DEFENSE	T01		SOLO	AST	SC		-	INT
Patrick Queen		9	3	6	0.		.0	0
Marlon Humphrey		3	8	0	0.		.0	0
Malik Harrison		7	3	4	0.	0 0	.0	C
FIELD GOALS		FGM/I		PE	RCENT		RESU	
Justin Tucker			3-3		100.0		0G, 27G,	29G
TOTAL			3-3		100.0			

•	Baltimore last played an UT game on 10/6/19 at Pittsburgh, winning 26-23. Prior to
	today, the Ravens' last OT loss occurred on 12/9/18, when Baltimore dropped a
	27-24 decision at Kansas City.

- Since QB Lamar Jackson became the Ravens' starter in Week 11 of 2018, Baltimore has rushed for at least 100 yards in 33-straight games, marking the third-longest streak in NFL history.
- OLB Tyus Bowser recorded the second INT of his career, returning the theft 25 yards. His play led to a 30-yard K Justin Tucker, giving Baltimore its first points of the game. Bowser's first-career INT occurred in his second-ever NFL game on 9/17/17 vs. Cleveland.
- TE Mark Andrews recorded a season-high 93 receiving yards including a 31-yard TD on 5 catches. It marked the fifth time in his career that he's notched at least 90 receiving yards in a game. Andrews has now totaled 19-career receiving TDs, tying WR Torrey Smith for the most by a player who was drafted by the Ravens in his first three NFL seasons.

TEAM STATISTICS	TITANS	RAVENS
First Downs	26	21
3rd-Down Eff. (Made/Att/Pct)	5/12/42%	9/15/60%
4th-Down Eff. (Made/Att/Pct)	1/1/100%	0/0/0%
Total Net Yards	423	306
Total Plays	68	63
Yards Per Play	6.2	4.9
Rushes/Net Yards	34/173	33/129
Net Passing	250	177
Pass Attempts/Completions	32/23	29/17
Had Intercepted	1	1
Sacked/Yards Lost	2/16	1/9
Punts/Average	2/46.5	3/42.0
Penalties/Yards	4/44	6/81
Fumbles/Lost	3/0	0/0
Possession Time	33:33	31:06



GAME 11: RAVENS 14, STEELERS 19

Baltimore (6-5) • Pittsburgh (11-0)

Wednesday, December 2, 2020 • 3:40 PM EST • Heinz Field • Pittsburgh Mostly Cloudy Temp: 36° F, Humidity: 68%, Wind: From SW 14 mph • Attendance: 0 • Time: 3:05



Baltimore Ravens	7	0	0	7	_	14
Pittshurgh Steelers	6	6	0	7		19

	SCORING DRIVES										
TEAM	QTR	TIME	SCORING PLAY	BAL	PIT						
Steelers	1	06:57	J.Haden 14 yd. interception return (kick failed, wr)	0	6						
Ravens	1	02:07	G.Edwards 1 yd. run (J.Tucker kick) (4-16, 2:24)	7	6						
Steelers	2	11:50	C.Boswell 25 yd. Field Goal (12-73, 5:17)	7	9						
Steelers	2	04:27	C.Boswell 27 yd. Field Goal (13-65, 5:14)	7	12						
Steelers	4	13:20	J.Smith-Schuster 1 yd. pass from B.Roethlisberger (C.Boswell kick) (12-61, 4:52)	7	19						
Ravens	4	02:58	M.Brown 70 yd. pass from T.McSorley (J.Tucker kick) (2-84, 0:32)	14	19						

PITTS	PITTSBURGH STEELERS (HEAD COACH: MIKE TOMLIN)								
OFFE	NSE		DEFENŚI						
WR	18	D. Johnson	DE	94	T. Alualu				
WR	19	J. Smith-Schuster	DT	97	C. Heyward				
WR	14	R. McCloud	LB	48	B. Dupree				
LT	78	A. Villanueva	LB	41	R. Spillane				
LG	71	M. Feiler	LB	90	T. Watt				
С	60	J. Hassenauer	LB	98	V. Williams				
RG	66	D. DeCastro	CB	23	J. Haden				
RT	76	C. Okorafor	CB	48	M. Hilton				
TE	89	V. McDonald	CB	22					
QB	7	B. Roethlisberger	S	34	T. Edmunds				
RB	24	B. Snell Jr. RAVENS (HEAD COACH: JO	S	39	M. Fitzpatrick				
DAIT	IMODE	DAVENS (HEAD COACH) IC		١					
DALI	HMOKE	RAVENS (HEAD COACH, SC	IIIN HARDAUGH						
OFFE	NSE		DEFENSI						
WR	NSE 80	M. Boykin	DEFENSI NT	71	J. Ellis				
WR WR	80 13	M. Boykin D. Duvernay	DEFENSI NT DE	71 95	D. Wolfe				
WR WR LT	80 13 78	M. Boykin D. Duvernay O. Brown Jr.	NT DE RUSH	71 95 91	D. Wolfe Y. Ngakoue				
WR WR LT LG	80 13 78 77	M. Boykin D. Duvernay O. Brown Jr. B. Bozeman	NT DE RUSH MLB	71 95 91	D. Wolfe Y. Ngakoue P. Queen				
WR WR LT LG C	80 13 78 77 63	M. Boykin D. Duvernay O. Brown Jr. B. Bozeman T. Colon	NT DE RUSH MLB WLB	71 95 91 6 3	D. Wolfe Y. Ngakoue P. Queen L. Fort				
WR WR LT LG C RG	80 13 78 77 63 72	M. Boykin D. Duvernay O. Brown Jr. B. Bozeman T. Colon B. Powers	NT DE RUSH MLB WLB SAM	71 95 91 6 3 45	D. Wolfe Y. Ngakoue P. Queen L. Fort J. Ferguson				
WR WR LT LG C RG RT	80 13 78 77 63 72 70	M. Boykin D. Duvernay O. Brown Jr. B. Bozeman T. Colon B. Powers D. Fluker	NT DE RUSH MLB WLB SAM LCB	71 95 91 6 3 45 24	D. Wolfe Y. Ngakoue P. Queen L. Fort J. Ferguson M. Peters				
WR WR LT LG C RG RT TE	80 13 78 77 63 72 70 85	M. Boykin D. Duvernay O. Brown Jr. B. Bozeman T. Colon B. Powers D. Fluker E. Tomlinson	DEFENSI NT DE RUSH MLB WLB SAM LCB SS	71 95 91 6 3 45 24 36	D. Wolfe Y. Ngakoue P. Queen L. Fort J. Ferguson M. Peters C. Clark				
WR WR LT LG C RG RT TE QB	80 13 78 77 63 72 70 85	M. Boykin D. Duvernay O. Brown Jr. B. Bozeman T. Colon B. Powers D. Fluker E. Tomlinson R. Griffin III	DEFENSI NT DE RUSH MLB WLB SAM LCB SS FS	71 95 91 6 3 45 24 36 32	D. Wolfe Y. Ngakoue P. Queen L. Fort J. Ferguson M. Peters C. Clark D. Elliott				
WR WR LT LG C RG RT TE	80 13 78 77 63 72 70 85	M. Boykin D. Duvernay O. Brown Jr. B. Bozeman T. Colon B. Powers D. Fluker E. Tomlinson	DEFENSI NT DE RUSH MLB WLB SAM LCB SS	71 95 91 6 3 45 24 36	D. Wolfe Y. Ngakoue P. Queen L. Fort J. Ferguson M. Peters C. Clark				

OFFICIALS: Referee: Ronald Torbert (62), Umpire: Mark Pellis (131), Down Judge: Patrick Holt (106), Line Judge: Jim Mello (48), Field Judge: James Coleman (95), Side Judge: Jonah Monroe (120), Back Judge: Greg Yette (38), Replay Official: Saleem Choudhry, Replay Assistant: Gerald Frye

BALTIMORE RAVENS												
PASSING	ATT	CP	YDS	SK/YD	TD	LG	INT	RTG				
Robert Griffin III	12	7	33	3/20	0	8	1	28.5				
Trace McSorley	6	2	77	0/0	1	70t	0	121.5				
TOTAL	18	9	110	3/20	1	70T	1	64.6				
RUSHING	ı	ATT	YE	-	AVG		LG	TD				
Robert Griffin III		7		58	9.7		39	0				
Justice Hill		9		35	3.9		19	0				
Trace McSorley		3	1	16	5.3		9	0				
Gus Edwards		9		10	1.1		6	1				
TOTAL		28	12	29	4.6		39	1				
RECEIVING	1	NO	YDS	3	AVG		LG	TD				
Marquise Brown		4	85	5	21.3		70t	1				
Devin Duvernay		3	20)	6.7		8	0				
Justice Hill		2	;	5	2.5		6	0				
TOTAL		9	110)	12.2		70T	1				
TOP DEFENSE	TO	Τ	SOLO	AST	S	CK	YDS	INT				
Chuck Clark	1:	-	5	8		0.0	0.0	0				
Patrick Queen		8	5	3	(0.0	0.0	0				
DeShon Elliott		7	5	2	(0.0	0.0	0				
FIELD GOALS	N	FGN o Field	I/FGA Goals		PERCEN	IT		RESULTS				

	PITTSB	JRGH	STEEL	ERS			
PASSING	ATT	CP	YDS	SK/YD	TD	LG IN	r RTG
Ben Roethlisberger	51	36	266	0/0	1	27	81.0
TOTAL	51	36	266	0/0	1	27	1 81.0
RUSHING		ATT	YDS		AVG	LG	TD
Benny Snell Jr.		16	60		3.8	13	
Anthony McFarland		3	9		3.0	3	0
Ben Roethlisberger		1	-1		-1.0	-1	0
TOTAL		20	68		3.4	13	0
RECEIVING		NO	YDS		AVG	LG	TD
Diontae Johnson		8	46		5.8	11	0
JuJu Smith-Schuster		8	37		4.6	11	1
Eric Ebron		7	54		7.7	27	0
Chase Claypool		6	52		8.7	22	0
Benny Snell Jr.		3	33		11.0	13	0
James Washington		2	19		9.5	16	0
Anthony McFarland		1	17		17.0	17	0
Ray-Ray McCloud		1	8		8.0	8	0
TOTAL		36	266		7.4	27	1
TOP DEFENSE	TO	T	SOLO	AST	SCK	YDS	INT
Robert Spillane		6	6	0	0.0	0.0	0
T.J. Watt		6	4	2	2.0	12.0	0
Bud Dupree		5	5	0	0.0	0.0	0
FIELD GOALS		FGM	I/FGA		PERCENT		RESULTS
Chris Boswell			2-2		100.0		25G, 27G
TOTAL			2-2		100.0		

- In the game, 17 Ravens were on the Reserve/COVID-19 list, including nine starters (and seven Pro Bowlers): TE Mark Andrews, DT Calais Campbell, LS Morgan Cox, RB Mark Ingram II, QB Lamar Jackson, OLB Matthew Judon, C Patrick Mekari, FB Patrick Ricard and WR Willie Snead IV. Standout rookie RB J.K. Dobbins also missed the contest (COVID-19 list).
- The game was the 50th regular season meeting between the Steelers and Ravens, with Pittsburgh now owning a 27-23 advantage.
- Baltimore rushed for at least 100 yards in its 34th-straight game, marking the third-longest streak in NFL history.
- CB Marlon Humphrey produced a career-high 2 FFs, giving him 6 in 2020.
- OLB Tyus Bowser recorded his career-high second INT of the season. It's also
 the first time in his career recording a takeaway in back-to-back games.

TEAM STATISTICS	RAVENS	STEELERS
First Downs	10	22
3rd-Down Eff. (Made/Att/Pct)	3/13/23%	6/14/43%
4th-Down Eff. (Made/Att/Pct)	1/1/100%	0/2/0%
Total Net Yards	219	334
Total Plays	49	71
Yards Per Play	4.5	4.7
Rushes/Net Yards	28/129	20/68
Net Passing	90	266
Pass Attempts/Completions	18/9	51/36
Had Intercepted	1	1
Sacked/Yards Lost	3/20	0/0
Punts/Average	7/45.9	4/44.3
Penalties/Yards	7/86	5/40
Fumbles/Lost	1/1	3/1
Possession Time	26:21	33:39



GAME 12: COWBOYS 17, RAVENS 34

Dallas (3-9) • Baltimore (7-5)

Tuesday, December 8, 2020 • 8:05 PM EST • M&T Bank Stadium • Baltimore Clear Temp: 38° F, Humidity: 54%, Wind: WNW 9 mph • Attendance: 0 • Time: 2:58



	SCORING DRIVES										
TEAM	QTR	TIME	SCORING PLAY	DAL	BAL						
Cowboys	1	04:21	G.Zuerlein 31 yd. Field Goal (6-21, 2:42)	3	0						
Ravens	1	00:25	L.Jackson 37 yd. run (J.Tucker kick) (7-75, 3:56)	3	7						
Cowboys	2	14:19	M.Gallup 13 yd. pass from A.Dalton (G.Zuerlein kick) (3-28, 1:06)	10	7						
Ravens	2	80:80	M.Boykin 38 yd. pass from L.Jackson (J.Tucker kick) (1-38, 0:07)	10	14						
Ravens	2	00:46	J.Tucker 35 yd. Field Goal (6-53, 1:16)	10	17						
Ravens	3	04:40	M.Brown 20 yd. pass from L.Jackson (J.Tucker kick) (9-57, 4:27)	10	24						
Ravens	4	08:15	J.Tucker 22 yd. Field Goal (11-54, 5:59)	10	27						
Cowboys	4	03:59	A.Cooper 2 yd. pass from A.Dalton (G.Zuerlein kick) (12-75, 4:16)	17	27						
Ravens	4	02:08	J.Dobbins 5 yd. run (J.Tucker kick) (6-44, 1:51)	17	34						

DALLA	DALLAS COWBOYS (HEAD COACH: MIKE MCCARTHY)								
OFFEN	SE		DEFENSE						
WR	19	A. Cooper	DE	90	D. Lawrence				
LT	69	B. Knight	DT	96	N. Gallimore				
LG	52	C. Williams	DT	99	A. Woods				
С	73	J. Looney	DE	58	A. Smith				
RG	66	C. McGovern	MLB	55	L. Vander Esch				
RT	78	T. Steele	WLB	54	J. Smith				
TE	86	D. Schultz	CB	24	C. Awuzie				
WR	88	C. Lamb	CB	26	J. Lewis				
WR	13	M. Gallup	CB	28	R. Robinson				
QB	14	A. Dalton	S S	23	D. Thompson X. Woods				
RB	21	E. Elliott	S	25	X. Woods				
		AVENS (HEAD COACH							
OFFEN			DEFENSE						
WR	80	M. Boykin	DT	93	C. Campbell				
WR	13	D. Duvernay	NT	98	B. Williams				
LT	78	O. Brown Jr.	DE	95	D. Wolfe				
LG	77	B. Bozeman	RUSH	90	P. McPhee				
С	65	P. Mekari	MLB	6	P. Queen				
RG	72	B. Powers	SAM	54	T. Bowser				
RT	74	T. Phillips	LCB	24	M. Peters				
QB	8	L. Jackson	SS	36	C. Clark				
FB	42	P. Ricard	FS	32	D. Elliott				
RB	21	M. Ingram II	RCB	33	D. Harris				
WR	5	M. Brown	DB	44	M. Humphrey				

OFFICIALS: Referee: Brad Allen (122), Back Judge: Greg Meyer (78), Umpire: Dan Ferrell (64), Field Judge: Nathan Jones (42), Down Judge: Jerod Phillips (6), Side Judge: Keith Washington (7), Line Judge: Walt Coleman IV (65), Replay Official: Roddy Ames

DALLAS COWBOYS											
PASSING	ATT	СР	YDS	SK/YD	TD	LG	INT	RTG			
Andy Dalton	48	48 31		1/8	2	28	1	85.9			
TOTAL	48	31	285	1/8	2	28	1	85.9			
RUSHING		ATT	YDS		AVG	L	G	TD			
Ezekiel Elliott		18	77		4.3	1	4	C			
Tony Pollard		8	22		2.8	1	2	C			
Amari Cooper		1	10		10.0	1	0	C			
Andy Dalton		1	2		2.0		2	0			
TOTAL		28	111		4.0	1	4	0			
RECEIVING	I	NO.	YDS		AVG	L	3	TD			
Michael Gallup		7	86	12.3		2	3	1			
CeeDee Lamb		6	46	7.7		14	4	C			
Amari Cooper		5	43	8.6		13	3	1			
Dalton Schultz		4	44	11.0		19	19				
Ezekiel Elliott		4	18	18 4.5		12		C			
Noah Brown		3	40	40 13.3		19	9	C			
Tony Pollard		1	6		6.0		5	0			
Blake Bell		1	2		2.0	:	2	C			
TOTAL		31	285		9.2	28	3	2			
TOP DEFENSE	T01		SOL0	AST	SCK	١	'DS	INT			
Jaylon Smith	13	}	9	4	0.0		0.0	0			
Leighton Vander Esch	8	}	4	4	0.0		0.0	C			
Darian Thompson	7	7	5	2	0.0		0.0	1			
FIELD GOALS	FG	M/FGA	PE	RCENT			R	ESULTS			
Greg Zuerlein		1-4		25.0	31	G, 40WF	R, 53W	L, 52WF			
TOTAL		1-4		25.0							

BALTIMORE RAVENS											
PASSING	ATT	CP	YDS	SK/YD	TD	LG	INT	RTG			
Lamar Jackson	17	12	107	0/0	2	38t	1	101.8			
TOTAL	17	12	107	0/0	2	38T	1	101.8			
RUSHING		ATT	YDS	3	AVG		LG	TI			
Gus Edwards		7	101	1	14.4		36	-			
Lamar Jackson		13	94	1	7.2		37t				
J.K. Dobbins		11	71	1	6.5		30				
Mark Ingram II		6	28	3	4.7		7	1			
TOTAL		37	294	1	7.9		37T	:			
RECEIVING		NO	YDS		AVG		LG	TI			
Marquise Brown		5	39		7.8		20t				
Patrick Ricard		2	11		5.5		9				
Miles Boykin		1	38		38.0		38t				
Luke Willson		1	12		12.0		12				
Justice Hill		1	4		4.0		4				
Devin Duvernay		1	2		2.0		2				
Mark Ingram II		1	1		1.0		1				
TOTAL		12	107		8.9		38T	:			
		_									
TOP DEFENSE	TO	-	SOLO	AST		CK	YDS	IN.			
Derek Wolfe		9	2	7		0.0	0.0	-			
DeShon Elliott		7	7	0		0.0	0.0				
Anthony Averett		6	5	1		0.0	0.0	1			
FIELD GOALS		FGM/		PER	CENT			RESULT			
Justin Tucker			2-3		66.7		36WL,	35G, 22			
TOTAL			2-3		66.7						

GAME HIGHLIGHTS

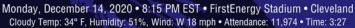
- This was the first time the Ravens have played on a Tuesday in franchise history, and it marks just the third Tuesday game since the 1970 AFL-NFL merger.
- With a season-high 294 rushing yards (the fourth most in franchise history), the
 Ravens have now rushed for at least 200 yards in an NFL-high 17 games since QB
 Lamar Jackson became Baltimore's starter in Week 11 of 2018. This is more
 than double the number of games any other team has accomplished during that
 span. (Tennessee is second with eight.)
- QB Lamar Jackson finished with 107 passing yards and 94 rushing yards, becoming the first player in NFL history to reach 5,000 passing yards and 2,500 rushing yards in the first three years of a career.
- Rookie ILB Patrick Queen recorded his first-career INT. In doing so, Queen became the NFL's only defender to post at least 50 tackles, 1 TFL, 1 sack, 1 FF, 1 FR, 1 INT and 1 D-TD in 2020.

TEAM STATISTICS	COWBOYS	RAVENS
First Downs	29	19
3rd-Down Eff. (Made/Att/Pct)	6/15/40%	5/11/45%
4th-Down Eff. (Made/Att/Pct)	3/4/75%	1/1/100%
Total Net Yards	388	401
Total Plays	77	54
Yards Per Play	5.0	7.4
Rushes/Net Yards	28/111	37/294
Net Passing	277	107
Pass Attempts/Completions	48/31	17/12
Had Intercepted	1	1
Sacked/Yards Lost	1/8	0/0
Punts/Average	1/47.0	1/34.0
Penalties/Yards	7/58	4/23
Fumbles/Lost	0/0	1/0
Possession Time	32:26	27:34



GAME 13: RAVENS 47, BROWNS 42

Baltimore (8-5) • Cleveland (9-4)





Baltimore Ravens 7 14 13 13 47 Cleveland Browns7 7 6 22 42

			SCORING DRIVES		
TEAM	QTR	TIME	SCORING PLAY	BAL	CLE
Browns	1	09:06	N.Chubb 7 yd. run (C.Parkey kick) (11-81, 5:54)	0	7
Ravens	1	03:04	L.Jackson 5 yd. run (J.Tucker kick) (9-73, 6:02)	7	7
Ravens	2	07:49	G.Edwards 11 yd. run (J.Tucker kick) (8-80, 4:41)	14	7
Browns	2	04:16	N.Chubb 14 yd. run (C.Parkey kick) (7-75, 3:33)	14	14
Ravens	2	00:30	L.Jackson 17 yd. run (J.Tucker kick) (4-56, 0:31)	21	14
Ravens	3	12:47	G.Edwards 19 yd. run (J.Tucker kick) (4-75, 2:13)	28	14
Browns	3	09:06	K.Hunt 5 yd. run (kick failed, wr) (11-75, 3:41)	28	20
Ravens	3	04:21	J.Dobbins 1 yd. run (kick blocked) (1-1, 0:03)	34	20
Browns	4	13:36	R.Higgins 21 yd. pass from B.Mayfield (B.Mayfield-D.Peoples-Jones pass) (12-75, 5:45)	34	28
Browns	4	06:33	B.Mayfield 5 yd. run (C.Parkey kick) (12-70, 6:13)	34	34
Ravens	4	01:51	M.Brown 44 yd. pass from L.Jackson (J.Dobbins run) (9-79, 4:42)	42	35
Browns	4	01:04	K.Hunt 22 yd. pass from B.Mayfield (C.Parkey kick) (4-75, 0:47)	42	42
Ravens	4	00:02	J.Tucker 55 yd. Field Goal (6-38, 1:02)	45	42
Ravens	4	00:00	J.Landry OB in end zone, forced by M.Humphrey, for a Safety	47	42

CLEVE	LAND E	ROWNS (HEAD COAC	H: KEVIN STEFANS	SKI)	
OFFEN	SE	, , , , , , , , , , , , , , , , , , , ,	DEFENSE	<i>,</i>	
WR	82	R. Higgins	DE	95	M. Garrett
WR	80	J. Landry	DE	54	O. Vernon
LT	71	J. Wills Jr.	DT	65	L. Ogunjobi
LG	75	J. Bitonio	DT	98	S. Richardson
C	64	J. Tretter	WILL	51	M. Wilson
RG	77	W. Teller	MIKE	93	B. Goodson
RT	78	J. Conklin	SAM	44	S. Takitaki
TE	88	H. Bryant	CB	28	K. Johnson
TE	85	D. Njóku	CB	39	T. Mitchell
QB	6	B. Mayfield N. Chubb	FS	23	A. Sendejo
RB	24	N. Chubb	SS	42	K. Joseph
		AVENS (HEAD COACH			
OFFEN	ISE		DEFENSE		
WR	5	M. Brown	DT	93	C. Campbell
LT	78	O. Brown Jr.	NT	98	B. Williams
LG	77	B. Bozeman	DE	95	D. Wolfe
С	65	P. Mekari	RUSH	90	P. McPhee
RG	72	B. Powers	MLB	6	P. Queen
RT	74	T. Phillips	WLB	49	C. Board
TE	68	M. Skura	SAM	99	M. Judon
QB	8	L. Jackson	LCB	24	M. Peters
FB	42	P. Ricard	SS	36	C. Clark
RB	21	M. Ingram II	FS	32	D. Elliott
WR	80	M. Boykin	RCB	44	M. Humphrey

OFFICIALS: Referee: Bill Vinovich (52), Umpire: Terry Killens Jr. (77), Down Judge: Mike Carr (63), Line Judge: Jeff Seeman (45), Field Judge: David Meslow (118), Side Judge: Don Willard (58), Back Judge: Perry Paganelli (46), Replay Official: Mark Butterworth, Replay Assistant: John Kiger

	BALTII	MOR	E RAV	'ENS				
PASSING	ATT	CP	YDS	SK/YD	TD	LG	INT	RTG
Lamar Jackson	17	11	163	4/22	1	44t	0	115.6
Trace McSorley	4	1	13	0/0	0	13	0	40.6
TOTAL	21	12	176	4/22	1	44T	0	100.5
RUSHING		ATT	Υ	DS	AVG		LG	TD
Lamar Jackson		9	1	24	13.8		44	2
J.K. Dobbins		13		53	4.1		13	1
Gus Edwards		7		49	7.0		19t	2
Justice Hill		1		4	4.0		4	0
Trace McSorley		2		1	0.5		4	0
TOTAL		32	2	31	7.2		44	5
RECEIVING		NO	YD	S	AVG		LG	TD
Mark Andrews		5	7	78	15.6		39	0
Willie Snead IV		3	29		9.7		13	
Marquise Brown		2	5	50	25.0		44t	1
Miles Boykin		1	1	5	15.0		15	0
Gus Edwards		1		4	4.0		4	0
TOTAL		12	17	6	14.7	4	4T	1
TOP DEFENSE	T0	-	SOLO	AST	-	CK	YDS	INT
Chuck Clark	•	0	5	5		0.0	0.0	0
Patrick Queen		8	3	5		0.0	0.0	0
DeShon Elliott		7	5	2		0.0	0.0	0
FIELD GOALS		FGI	M/FGA		PERCEI	NT		RESULTS
Justin Tucker				1-1 100.0				55G
TOTAL			1-1		100	0.0		

	CLEVE	LAND	I BROW	/NS				
PASSING	ATT	СР	YDS	SK/YD	TD	LG	INT	RTO
Baker Mayfield	47	28	343	0/0	2	37	1	87.
Jarvis Landry	1	1	12	0/0	0	12	0	116.
TOTAL	48	29	355	0/0	2	37	1	88.
RUSHING		ATT	YDS		AVG		LG	T
Nick Chubb		17	82		4.8		14t	
Kareem Hunt		6	33		5.5		10	
Baker Mayfield		5	23		4.6		7	
TOTAL		28	138		4.9		14T	
RECEIVING		NO	YDS		AVG		LG	T
Kareem Hunt		6	77		12.8		26	
Rashard Higgins		6	68		11.3		21t	
Jarvis Landry		6	52		8.7		12	
Donovan Peoples-Jones		3	74		24.7		37	
David Njoku		3	45		15.0		20	
Harrison Bryant		3	18		6.0		9	
Nick Chubb		2	21		10.5		12	
TOTAL		29	355		12.2		37	
TOP DEFENSE	TO	Т	SOLO	AST	SC	K	YDS	IN
Karl Joseph		7	5	2	0.	0	0.0	
Sheldon Richardson		6	3	3	1.	0	8.0	
Sione Takitaki		5	3	2	1.	0	1.0	
FIELD GOALS		FGN	1/FGA		PERCENT	Г		RESULT
Cody Parkey			0-1		0.0)		39W
TOTAL		0-1			0.0			

QB Lamar Jackson and RB Gus Edwards are the only duo to have 2+ rushing

- TDs each in the same game in Ravens' franchise history. Edwards recorded his first-career multi-touchdown performance on the ground. Edwards and Jackson are tied for a team-high 6 rushing TDs in 2020.
- The Ravens are 26-3 when tallying at least 200 rushing yards under Coach Harbaugh (2008-20).
- K Justin Tucker now owns 16-career game-winning FGs (15 regular season and 1
- CB Marlon Humphrey leads the NFL with 8 FFs in 2020. The 8 FFs are the Ravens' single-season record for forced fumbles (OLB Terrell Suggs had 7 in 2011).
- OLB Tyus Bowser recorded his team-high (tied, Marcus Peters) third interception and the fourth of his career. It marked Bowser's third INT in the Ravens' past four games.

TEAM STATISTICS	RAVENS	BROWNS
First Downs	25	33
3rd-Down Eff. (Made/Att/Pct)	6/11/55%	5/12/42%
4th-Down Eff. (Made/Att/Pct)	1/1/100%	2/2/100%
Total Net Yards	385	493
Total Plays	57	76
Yards Per Play	6.8	6.5
Rushes/Net Yards	32/231	28/138
Net Passing	154	355
Pass Attempts/Completions	21/12	48/29
Had Intercepted	0	1
Sacked/Yards Lost	4/22	0/0
Punts/Average	4/43.0	2/45.5
Penalties/Yards	8/69	8/75
Fumbles/Lost	1/0	7/0
Possession Time	28:03	31:57



GAME 14: JAGUARS 14, RAVENS 40

Jacksonville (1-13) • Baltimore (9-5)

Sunday, December 20, 2020 • 1:00 PM EST • M&T Bank Stadium • Baltimore Partly Cloudy Temp: 39° F, Humidity: 78%, Wind: SSW 3 mph • Attendance: 0 • Time: 2:57



 Jacksonville Jaguars
 0
 0
 7
 7
 —
 14

 Baltimore Ravens
 9
 17
 7
 7
 —
 40

			SCORING DRIVES		
TEAM	QTR	TIME	SCORING PLAY	JAX	BAL
Ravens	1	10:57	G.Minshew II sacked in end zone by M.Judon for a Safety	0	2
Ravens	1	06:35	M.Boykin 4 yd. pass from L.Jackson (J.Tucker kick) (7-68, 4:22)	0	9
Ravens	2	14:14	J.Dobbins 2 yd. run (J.Tucker kick) (6-49, 2:36)	0	16
Ravens	2	07:44	J.Tucker 46 yd. Field Goal (6-41, 2:59)	0	19
Ravens	2	01:20	D.Bryant 11 yd. pass from L.Jackson (J.Tucker kick) (8-57, 1:56)	0	26
Jaguars	3	09:09	J.Robinson 17 yd. pass from G.Minshew II (A.Rosas kick) (10-75, 5:51)	7	26
Ravens	3	04:35	L.Jackson 5 yd. run (J.Tucker kick) (10-75, 4:34)	7	33
Ravens	4	09:46	M.Andrews 3 yd. pass from L.Jackson (J.Tucker kick) (10-86, 5:50)	7	40
Jaguars	4	01:44	C.Conley 13 yd. pass from G.Minshew II (A.Rosas kick) (6-66, 2:12)	14	40

ONW	LLE JACHARO			
	LLE JAGUARS	DEFENCE		
	C. Conley			A. Gotsis
				D. Smoot
				D. Costin
	T. Shatley			D. Ekuale
				M. Jack
75	J. Taylor	MLB	47	J. Schobert
88	T. Eifert	SLB	27	C. Claybrooks
80	J. O'Shaughnessy	FS	29	J. Jones
85	E. Saubert	FS	25	J. Wilson
15	G. Minshew II	LCB	37	T. Herndon
				G. Mabin
MORE	RAVENS (HEAD COACH: J	IOHN HARBAUGH)	
ISE	,	DEFENSE		
83	W. Snead IV	DT	92	J. Madubuike
5	M. Brown	NT	98	B. Williams
78	O. Brown Jr.	DF	95	D. Wolfe
77	B. Bozeman	RUSH	90	P. McPhee
65	P. Mekari	MIB	6	P. Queen
72	B. Powers	WIB	40	M. Harrison
				M. Judon
				A. Averett
				C. Clark
				D. Elliott
				M. Humphrey
-00	50,	1100		···· · · · · · · · · · · · · · · · · ·
	18 74 68 69 60 75 88 80 85 15 30 MORE	18 C. Conley 74 C. Robinson 68 A. Norwell 69 T. Shatley 60 A. Cann 75 J. Taylor 88 T. Effert 85 E. Saubert 10 J. O'Shaughnessy 85 E. Saubert 10 J. Robinson 85 W. Snead IV 86 M. Brown 78 O. Brown Jr 78 O. Brown Jr 77 B. Bozeman 65 P. Mekari 70 D. Fluker 8 L. Jackson 42 P. Ricard 35 G. Edwards	SE	SE

OFFICIALS: Referee: Ronald Torbert (62), Umpire: Richard Hall (49), Down Judge: Patrick Turner (13), Line Judge: Tim Podraza (47), Field Judge: James Coleman (95), Side Judge: Clay Reynard (18), Back Judge: Gregory Wilson (119), Replay Official: Andrew Lambert

	JACKSON	IVILL	E JAG	UARS			
PASSING	ATT	СР	YDS	SK/YD	TD	LG IN	T RTG
Gardner Minshew II	29	22	226	5/21	2	28	0 120.8
TOTAL	29	22	226	5/21	2	28	0 120.8
RUSHING		ATT	YDS	6	AVG	LG	TD
James Robinson		16	35	5	2.2	11	0
Dare Ogunbowale		2	17	7	8.5	17	0
Gardner Minshew II		2	ç)	4.5	10	0
Laviska Shenault Jr.		2	1	l	0.5	1	0
TOTAL		22	62	2	2.8	17	0
RECEIVING		NO	YDS		AVG	LG	TD
Laviska Shenault Jr.		5	43		8.6	21	0
DJ Chark Jr.		4	53		13.3	22	0
Tyler Eifert		3	51		17.0	28	0
James Robinson		3	18		6.0	17t	1
Keelan Cole Sr.		2	22		11.0	14	0
Chris Conley		1	13		13.0	13t	1
Collin Johnson		1	8		8.0	8	0
Dare Ogunbowale		1	8		8.0	8	0
James O'Shaughnessy		1	6		6.0	6	0
Devine Ozigbo		1	4		4.0	4	0
TOTAL		22	226		10.3	28	2
TOP DEFENSE	TO'	Г	SOLO	AST	SCI	K YDS	S INT
Joe Schobert	1	1	6	5	0.	0.0	0
Jarrod Wilson	1	0	10	0	0.	0.0	0
Myles Jack	1)	7	3	0.	0 0.0	0
FIELD GOALS			I/FGA		PERCENT		RESULTS
	N	o Field	Goals				

	BALTI	MORE	RAVE	NS _				
PASSING	ATT	CP	YDS	SK/YD	TD	LG	INT	RTG
Lamar Jackson	22	17	243	1/0	3	44	1	133.1
Tyler Huntley	4	2	7	0/0	0	8	0	56.2
TOTAL	26	19	250	1/0	3	44	1	125.5
RUSHING		ATT	YDS		AVG		LG	TD
J.K. Dobbins		14	64		4.6		11	1
Gus Edwards		9	42		4.7		7	0
Lamar Jackson		10	35		3.5		18	1
Tyler Huntley		4	18		4.5		19	0
TOTAL		37	159		4.3		19	2
RECEIVING		NO	YDS		AVG		LG	TD
Marquise Brown		6	98		16.3		44	0
Mark Andrews		5	66	13.2			27	1
Gus Edwards		2	36	18.0		34		0
Patrick Ricard		2	10		5.0		11	0
J.K. Dobbins		1	17		17.0		17	0
Dez Bryant		1	11		11.0		11t	1
Justice Hill		1	8		8.0		8	0
Miles Boykin		1	4		4.0		4t	1
TOTAL		19	250		13.2		44	3
TOP DEFENSE	TO	T	SOLO	AST	SC	K	YDS	INT
Marlon Humphrey		7	6	1	0	.0	0.0	0
Patrick Queen		6	4	2	1	.0	4.0	0
Brandon Williams		5	4	1	0	.0	0.0	0
FIELD GOALS		FGM	I/FGA	P	ERCENT		F	RESULTS
Justin Tucker			1-2		50.0		46	G, 57WL
TOTAL			1-2		50.0			

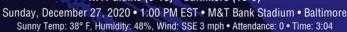
- QB Lamar Jackson has eclipsed 800 rushing yards for the second time (2019) in his career. He joins Michael Vick (2004 & 2006) as the only QBs in NFL history to notch at least 800 rushing yards in multiple seasons. Jackson also became the first QB to rush for 800-plus yards in back-to-back seasons.
- DE Yannick Ngakoue (2 sacks, FF) has recorded 10 games with two or more sacks since 2017, tying for the NFL's third most (Aaron Donald, 13 & Cameron Jordan, 12). He has also registered 18 FFs since entering the league in 2016, marking the NFL's second most during that span (Khalil Mack, 20).
- With his sixth rushing TD, RB J.K. Dobbins tied RB Jamal Lewis (6 in 2000) for the most rushing TDs by a rookie in Ravens franchise history. Dobbins has now rushed for a touchdown in four-straight games, also a Ravens' rookie record (Jamal Lewis, three games, 2000).
- WR Dez Bryant hauled in an 11-yard TD reception in the victory. It marked his first TD reception since 12/10/17 as a member of the Dallas Cowboys.

TEAM STATISTICS	JAGUARS	RAVENS
First Downs	17	26
3rd-Down Eff. (Made/Att/Pct)	5/12/42%	8/12/67%
4th-Down Eff. (Made/Att/Pct)	1/3/33%	1/2/50%
Total Net Yards	267	409
Total Plays	56	64
Yards Per Play	4.8	6.4
Rushes/Net Yards	22/62	37/159
Net Passing	205	250
Pass Attempts/Completions	29/22	26/19
Had Intercepted	0	1
Sacked/Yards Lost	5/21	1/0
Punts/Average	3/36.7	0/0.0
Penalties/Yards	7/67	4/40
Fumbles/Lost	2/1	4/0
Possession Time	28:12	31:48



GAME 15: GIANTS 13, RAVENS 27

N.Y. Giants (5-10) • Baltimore (10-5)





 New York Giants
 0
 3
 3
 7
 —
 13

 Baltimore Ravens
 14
 6
 0
 7
 —
 27

	SCORING DRIVES								
TEAM	QTR	TIME	SCORING PLAY	NYG	BAL				
Ravens	1	06:48	M.Brown 6 yd. pass from L.Jackson (J.Tucker kick) (13-82, 8:12)	0	7				
Ravens	1	00:07	J.Dobbins 2 yd. run (J.Tucker kick) (10-65, 5:05)	0	14				
Ravens	2	04:38	J.Tucker 20 yd. Field Goal (13-60, 8:13)	0	17				
Giants	2	01:08	G.Gano 31 yd. Field Goal (11-64, 3:30)	3	17				
Ravens	2	00:00	J.Tucker 28 yd. Field Goal (10-65, 1:08)	3	20				
Giants	3	03:54	G.Gano 42 yd. Field Goal (13-66, 6:52)	6	20				
Ravens	4	14:55	D.Bryant 8 yd. pass from L.Jackson (J.Tucker kick) (7-59, 3:59)	6	27				
Giants	4	08:40	S.Shepard 3 yd. pass from D.Jones (G.Gano kick) (15-76, 6:15)	13	27				

NEW Y	NEW YORK GIANTS (HEAD COACH: JOE JUDGE)								
OFFE		· ·	DEFENSE						
WR	87	S. Shepard	DT	99	L. Williams				
WR	86	D. Slayton	NT	94	D. Tomlinson				
RT	75	C. Fleming	DE	97	D. Lawrence II				
RG	70	K. Zeitler	LB	55	D. Mayo				
С	65	N. Gates	MLB	54	B. Martinez				
LG	66	S. Lemieux	WLB	48	T. Crowder				
LT	78	A. Thomas	S	29	X. McKinney				
TE	82	K. Smith	Š	21	J. Peppers				
TE	88	E. Engram	CB	24	J. Bradberry IV				
RB	22	W. Gallman Jr.	CB	23	L. Ryan I. Yiadom				
QB	8	D. Jones	CB	27	I. Yiadom				
BALT	MORE	RAVENS (HEAD COACH		iH)					
OFFE			DEFENSE						
WR	80	M. Boykin	DT	93	C. Campbell				
LT	78	O. Brown Jr.	NT	98	B. Williams				
LG	77	B. Bozeman	DE	95	D. Wolfe				
C	65	P. Mekari	RUSH	90	P. McPhee				
RG	72	B. Powers	MLB	6	P. Queen				
RT	70	D. Fluker	WLB	40	M. Harrison				
TE	68	M. Skura	SAM	99	M. Judon				
TE	85	E. Tomlinson	LCB	44	M. Humphrey				
QB	8	L. Jackson	SS	36	C. Clark				
FB	42	P. Ricard	FS	32	D. Elliott				
RB	27	J. Dobbins	RCB	23	A. Averett				

OFFICIALS: Referee: John Hussey (35), Umpire: Roy Ellison (81), Line Judge: Brian Bolinger (40), Line Judge: Tom Symonette (100), Field Judge: Allen Baynes (56), Field Judge: Steve Zimmer (33), Back Judge: Grantis Bell (27), Replay Assistant: Jamaur Law

	NEW	YORK	(GIAN1	S				
PASSING	ATT	CP	YDS	SK/YD	TD	LG	INT	RTG
Daniel Jones	41	24	252	6/37	1	20	0	84.6
TOTAL	41	24	252	6/37	1	20	0	84.6
RUSHING		ATT	YDS		AVG	L	.G	TD
Wayne Gallman Jr.		6	27		4.5		9	0
Dion Lewis		1	15		15.0	1	5	0
Evan Engram		1	5		5.0		5	0
Alfred Morris		3	4		1.3		2	0
Daniel Jones		1	3		3.0		3	0
TOTAL		12	54		4.5	1	15	0
RECEIVING		NO	YDS		AVG	L	G	TD
Sterling Shepard		9	77		8.6	1	6	1
Evan Engram		7	65		9.3	1	5	0
Dante Pettis		2	33		16.5	2	.0	0
Darius Slayton		2	26		13.0	1	5	0
Wayne Gallman Jr.		2	26		13.0	1	9	0
C.J. Board		1	16		16.0	1	6	0
Alfred Morris		1	9		9.0		9	0
TOTAL		24	252		10.5	2	:0	1
TOP DEFENSE	TO	T	SOLO	AST	SCK		YDS	INT
Blake Martinez	•	2	7	5	0.0		0.0	0
Logan Ryan		8	7	1	0.0		0.0	0
Tae Crowder		8	5	3	0.0		0.0	0
FIELD GOALS		FGM	/FGA	-	PERCENT		- 1	RESULTS
Graham Gano			2-2		100.0			31G, 42G
TOTAL			2-2		100.0			

	BALTII	MORI	E RAVE	NS			
PASSING	ATT	CP	YDS	SK/YD	TD	LG IN	IT RTG
Lamar Jackson	26	17	183	0/0	2	27	0 111.5
TOTAL	26	17	183	0/0	2	27	0 111.5
RUSHING		ATT	YDS	;	AVG	LG	TD
Gus Edwards		15	85	5	5.7	32	0
Lamar Jackson		13	80)	6.2	20	0
J.K. Dobbins		11	77	,	7.0	25	1
Devin Duvernay		1	7	,	7.0	7	0
TOTAL		40	249)	6.2	32	1
RECEIVING		NO	YDS		AVG	LG	TD
Mark Andrews		6	76		12.7	25	0
Marquise Brown		4	25		6.3	9	1
Gus Edwards		2	37		18.5	27	0
Willie Snead IV		2	24		12.0	13	0
Miles Boykin		1	13		13.0	13	0
Dez Bryant		1	8		8.0	8t	1
Devin Duvernay		1	0		0.0	0	0
TOTAL		17	183		10.8	27	2
TOP DEFENSE	TO	Т	SOLO	AST	sc	CK YD	S INT
Marlon Humphrey		6	5	1	0	.0 0	.0 0
Anthony Averett		5	4	1	0	.0 0	.0 0
Chuck Clark		4	3	1	0	.0 0	.0 0
FIELD GOALS		FGN	//FGA		PERCEN	Т	RESULTS
Justin Tucker			2-2		100.	0	20G, 28G
TOTAL			2-2		100.	0	

- With his seventh rushing TD, RB J.K. Dobbins passed RB Jamal Lewis (6 in 2000) for the most rushing TDs by a rookie in Ravens franchise history. Dobbins has now rushed for a TD in five-straight games, extending his Ravens' rookie record (Jamal Lewis, three games, 2000).
- Dobbins' 7 total TDs this season also tie for the most ever by a Ravens' rookie (Marguise Brown – 2019; Marlon Brown – 2013; Torrey Smith – 2011).
- In **QB Lamar Jackson's** 13-career December starts, he's produced 2,182 passing yards and 1,029 rushing yards. He has tallied 24 passing TDs and just 3 INTs, also rushing for 8 TDs.
- With 1 rushing TD, Baltimore produced its 22nd ground TD of the season, tying (2009) a single-season franchise record.
- The 2020 Ravens are the first team in NFL history (data available since 1932) to have three players (J.K. Dobbins, Gus Edwards and Lamar Jackson) each eclipse 600 rushing yards and record at least 6 rushing TDs in a single season.

TEAM STATISTICS	GIANTS	RAVENS
First Downs	24	25
3rd-Down Eff. (Made/Att/Pct)	1/10/10%	8/11/73%
4th-Down Eff. (Made/Att/Pct)	1/3/33%	0/0/0%
Total Net Yards	269	432
Total Plays	59	66
Yards Per Play	4.6	6.5
Rushes/Net Yards	12/54	40/249
Net Passing	215	183
Pass Attempts/Completions	41/24	26/17
Had Intercepted	0	0
Sacked/Yards Lost	6/37	0/0
Punts/Average	3/47.0	2/34.0
Penalties/Yards	5/35	10/65
Fumbles/Lost	0/0	1/1
Possession Time	24:51	35:09



GAME 16: RAVENS 38, BENGALS 3

Baltimore (11-5) • Cincinnati (4-11-1)

Sunday, January 3, 2021 • 1:00 PM EST • Paul Brown Stadium • Cincinnati Cloudy Temp: 39° F, Humidity: 79%, Wind: W 10 mph • Attendance: 10,499 • Time: 2:55



			SCORING DRIVES		
TEAM	QTR	TIME	SCORING PLAY	BAL	CIN
Ravens	1	08:08	J.Tucker 34 yd. Field Goal (12-59, 6:52)	3	0
Ravens	1	03:48	M.Boykin 43 yd. pass from L.Jackson (J.Tucker kick) (6-69, 2:52)	10	0
Ravens	2	04:26	M.Brown 18 yd. pass from L.Jackson (J.Tucker kick) (17-93, 8:39)	17	0
Bengals	2	00:32	A.Seibert 38 yd. Field Goal (8-55, 3:54)	17	3
Ravens	3	09:55	J.Dobbins 4 yd. run (J.Tucker kick) (5-70, 2:40)	24	3
Ravens	3	03:44	M.Brown 9 yd. pass from L.Jackson (J.Tucker kick) (10-50, 5:10)	31	3
Ravens	3	01:45	J.Dobbins 72 yd. run (J.Tucker kick) (2-80, 0:53)	38	3

CINCI	NNATII	BENGALS (HEAD COA	ACH: ZAC TAYLOR)	
OFFEN	ISE	,	DEFENSE		
WR	85	T. Higgins	DE	58	C. Lawson
WR	18	A. Green	DE	94	S. Hubbard
LT	74	F. Johnson	DT	99	C. Covington
LG	72	X. Su'a-Filo	DT	71	X. Williams
С	66	T. Hopkins	LB	56	J. Bynes
RG	67	Q. Spain	LB	59	A. Davis-Gaither
RT	68	B. Hart	LB	57	G. Pratt
TE	89	D. Sample	CB	23	D. Phillips
QB	8	B. Allen	CB	38	L. Sims
HB	34	S. Perine	S	24	V. Bell
HB	25	G. Bernard	Ś	30	J. Bates III
		RAVENS (HEAD COA			
OFFEN			DEFENSE		
WR	80	M. Boykin M. Brown	DT	93	C. Campbell
WR	5		NT	98	B. Williams
LT	78	O. Brown Jr.	RUSH	90	P. McPhee
LG	77	B. Bozeman	MLB	6	P. Queen
С	63	T. Colon	WLB		L. Fort
RG	72	B. Powers	SAM	54	T. Bowser
RT	70	D. Fluker	LCB	24	M. Peters
QB	8	L. Jackson	SS	36	C. Clark
FB	42	P. Ricard	FS	32	D. Elliott
RB	35	G. Edwards	RCB	23	A. Averett
WR	13	D. Duvernay	DB	44	M. Humphrey

OFFICIALS: Referee: Land Clark (130), Umpire: Alan Eck (76), Down Judge: Tripp Sutter (37), Line Judge: Mark Stewart (75), Field Judge: Tra Blake (33), Side Judge: Mearl Robinson (31), Back Judge: Tony Josselyn (67), Head Linesman: John McGrath (5), Replay Official: John McGrath

	BALTII	MORI	E RAVE	NS				
PASSING	ATT	CP	YDS	SK/YD	TD	LG	INT	RTG
Lamar Jackson	18	10	113	0/0	3	43t	1	91.0
Tyler Huntley	1	1	8	0/0	0	8	0	100.0
TOTAL	19	11	121	0/0	3	43T	1	94.5
RUSHING		ATT	YDS	3	AVG		LG	TD
J.K. Dobbins		13	160)	12.3		72t	2
Lamar Jackson		11	97	7	8.8		20	0
Gus Edwards		12	60)	5.0		11	0
Mark Ingram II		9	39)	4.3		16	0
Devin Duvernay		1	22	2	22.0		22	0
Justice Hill		2	21	1	10.5		16	0
Tyler Huntley		6	5	5	0.8		2	0
TOTAL		54	404	1	7.5		72T	2
RECEIVING		NO	YDS		AVG		LG	TD
Marquise Brown		5	41		8.2		18t	2
Mark Andrews		4	27		6.8		9	0
Miles Boykin		1	43		43.0		43t	1
Gus Edwards		1	10		10.0		10	0
TOTAL		11	121		11.0		43T	3
TOP DEFENSE	TO	Т	SOLO	AST	S	CK	YDS	INT
Matthew Judon		6	3	3		0.0	0.0	0
Chuck Clark		4	3	1		0.0	0.0	1
Patrick Queen		4	2	2		0.0	0.0	0
FIELD GOALS		FGN	I/FGA		PERCEI	TI	- 1	RESULTS
Justin Tucker			1-1		100	1.0		34G
TOTAL			1-1		100	.0		

	CINCINNA	ATI BENG	ALS			
PASSING	ATT	CP YDS	SK/YD	TD	LG IN	T RTG
Brandon Allen	21	6 48	0/0	0	21	2 0.0
TOTAL	21	6 48	0/0	0	21	2 0.0
RUSHING	AT	T YDS	6	AVG	LG	TD
Trayveon Williams		4 74	4	18.5	55	0
Samaje Perine		9 5	1	5.7	15	0
Tyler Boyd		1 1	1	11.0	11	0
Giovani Bernard	:	3	7	2.3	4	0
Alex Erickson		1 :	2	2.0	2	0
Brandon Allen		1 :	2	2.0	2	0
TOTAL	1	9 147	7	7.7	55	0
RECEIVING	NO	YDS		AVG	LG	TD
Drew Sample	2	15		7.5	8	0
Cethan Carter	1	21		21.0	21	0
Alex Erickson	1	8		8.0	8	0
Trayveon Williams	1	3		3.0	3	0
Tyler Boyd	1	1		1.0	1	0
TOTAL	6	48		8.0	21	0
TOP DEFENSE	TOT	SOLO	AST	SCK	YDS	INT
Akeem Davis-Gaither	10	6	4	0.0	0.0	1
Josh Bynes	10	7	3	0.0	0.0	0
Germaine Pratt	8	6	2	0.0	0.0	0
FIELD GOALS		FGM/FGA	PE	RCENT		RESULTS
Austin Seibert		1-1		100.0		38G
TOTAL		1-1		100.0		

- With their fifth-straight win, Baltimore clinched a playoff berth for the thirdconsecutive year and for the ninth time in 13 seasons during the John Harbaugh Era (since 2008).
- With 404 rushing yards, the Ravens set a new single-game franchise record, surpassing their previous single-game high of 343 vs. Cle. (9/14/03). Baltimore's 404 rushing yards are also the fourth most in a game since 1950 and the second most since the 1970 merger.
- Baltimore finished the regular season with the NFL's most rushing yards (3,071) for the second-straight season. Baltimore became just the fourth team since 1970 to rush for over 3,000 yards.
- **QB Lamar Jackson** became the first/fastest quarterback in NFL history to reach 30 wins in his first 37 starts. He is now 30-7 as a starter.
- RB J.K. Dobbins and RB Gus Edwards each surpassed 700 rushing yards for the season, while Jackson led the team with 1,005. The 2020 Ravens join the 2019 Ravens and 2011 Panthers as the only teams ever with three 700-yard rushers in an NFL season.

TEAM STATISTICS	RAVENS	BENGALS
First Downs	24	10
3rd-Down Eff. (Made/Att/Pct)	11/17/65%	1/9/11%
4th-Down Eff. (Made/Att/Pct)	1/2/50%	0/0/0%
Total Net Yards	525	195
Total Plays	73	40
Yards Per Play	7.2	4.9
Rushes/Net Yards	54/404	19/147
Net Passing	121	48
Pass Attempts/Completions	19/11	21/6
Had Intercepted	1	2
Sacked/Yards Lost	0/0	0/0
Punts/Average	2/50.0	7/48.4
Penalties/Yards	6/49	3/29
Fumbles/Lost	0/0	0/0
Possession Time	40:31	19:29



AFC WILD CARD PLAYOFF GAME 1: RAVENS 20, TITANS 13

Baltimore (1-0) • Tennessee (0-1)



0

0

3



Baltimore Ravens 0 10 7 3 —

			SCORING DRIVES		
TEAM	QTR	TIME	SCORING PLAY	BAL	TEN
Titans	1	05:39	A.Brown 10 yd. pass from R.Tannehill (S.Gostkowski kick) (10-70, 6:11)	0	7
Titans	1	01:38	S.Gostkowski 45 yd. Field Goal (7-45, 2:42)	0	10
Ravens	2	09:59	J.Tucker 33 yd. Field Goal (12-60, 6:39)	3	10
Ravens	2	02:32	L.Jackson 48 yd. run (J.Tucker kick) (7-82, 4:03)	10	10
Ravens	3	09:01	J.Dobbins 4 yd. run (J.Tucker kick) (10-77, 5:59)	17	10
Titans	4	14:56	S.Gostkowski 25 yd. Field Goal (7-51, 3:15)	17	13
Ravens	4	04:19	J.Tucker 51 yd. Field Goal (9-52, 5:41)	20	13

Tennessee Titans 10

TENN	ESSEE T	TITANS (HEAD COACH: MI	KE VRABEL)		
OFFER	ISE	,	DEFÉNSI	2	
WR	11	A. Brown	NT	92	M. Dickerson
LT	72	D. Quessenberry	DT	98	J. Simmons
LG	76	R. Saffold III	DT	90	D. Jones
С	60	B. Jones	OLB	58	H. Landry III
RG	64	N. Davis	OLB	49	N. Dzubnar
RT	71	D. Kelly	ILB	54	R. Evans
TE	81	J. Smith	ILB	51	D. Long Jr.
TE	87	G. Swaim	CB	21	M. Butler
QB	17	R. Tannehill	CB	25	A. Jackson
RB	22	D. Henry	S	31	K. Byard
FB	41	K. Blasingame	S	24	K. Vaccaro
BALTI	MORE	D. Henry K. Blasingame RAVENS (HEAD COACH: J	OHN HARBAUGI	H)	
OFFEN	ISE		DEFENS		
WR	80	M. Boykin	DT	93	C. Campbell
LT	78	O. Brown Jr.	NT	98	B. Williams
LG	77	B. Bozeman	DE	95	D. Wolfe
C	65	P. Mekari	RUSH	90	P. McPhee
RG	72	B. Powers	MLB	40	M. Harrison
RT	74	T. Phillips	WLB	3	L. Fort
TE	89	M. Andrews	SAM	99	M. Judon
TE	85	E. Tomlinson	LCB	24	
QB	8	L. Jackson	FS	32	D. Elliott
FB	42	P. Ricard	SS	36	C. Clark
RB	27	J. Dobbins	RCB	44	M. Humphrey

20

13

OFFICIALS: Referee: Jerome Boger (23), Umpire: Carl Paganelli (124), Line Judge: Brian Bolinger (40), Line Judge: Walt Coleman IV (65), Field Judge: Mike Weatherford (116), Side Judge: Keith Washington (7), Back Judge: Brad Freeman (88), Replay Official: John McGrath

	BALTII	40RE	RAVE	NS				
PASSING	ATT	CP	YDS	SK/YD	TD	LG	INT	RTG
Lamar Jackson	24	17	179	5/14	0	28	1	74.8
TOTAL	24	17	179	5/14	0	28	1	74.8
RUSHING	1	ATT	YDS		AVG		LG	TD
Lamar Jackson		16	136		8.5	4	l8t	1
J.K. Dobbins		9	43		4.8		12	1
Gus Edwards		8	38		4.8		8	0
Marquise Brown		2	19		9.5		15	0
TOTAL		35	236		6.7	4	8T	2
RECEIVING		NO	YDS		AVG	L	.G	TD
Marquise Brown		7	109		15.6	:	28	0
Mark Andrews		4	41		10.3		17	0
Patrick Ricard		3	26		8.7		11	0
Willie Snead IV		2	9		4.5		5	0
J.K. Dobbins		1	-6		-6.0		-6	0
TOTAL		17	179		10.5	:	28	0
TOP DEFENSE	то	,	SOLO	AST	SCK		YDS	INT
Derek Wolfe		i 5	4	2	1.0		7.0	0
Pernell McPhee		ń	5	1	0.0		0.0	0
Marlon Humphrey		5	4	1	0.0		0.0	0
FIELD GOALS		FGM/F	GA	PERCI	ENT		R	ESULTS
Justin Tucker			2-3	6	56.7	:	33G, 521	WR, 51G
TOTAL		2	2-3	6	6.7		·	

	TENNE	SSE	E TITAN	VS			
PASSING	ATT	CP	YDS	SK/YD	TD	LG IN	IT RTG
Ryan Tannehill	26	18	165	1/7	1	35	1 83.0
TOTAL	26	18	165	1/7	1	35	1 83.0
RUSHING		ATT	YDS		AVG	LG	TO
Derrick Henry		18	40		2.2	8	(
Ryan Tannehill		2	6		3.0	4	(
Jeremy McNichols		1	4		4.0	4	(
Darrynton Evans		1	1		1.0	1	0
TOTAL		22	51		2.3	8	0
RECEIVING		NO	YDS		AVG	LG	TE
A.J. Brown		6	83		13.8	28	1
Derrick Henry		3	11		3.7	7	(
Anthony Firkser		2	44		22.0	35	(
Nick Westbrook-Ikhine		2	17		8.5	12	(
Jonnu Smith		2	9		4.5	5	(
Cameron Batson		1	6		6.0	6	(
Geoff Swaim		1	5		5.0	5	(
Ryan Tannehill		1	-10		-10.0	-10	(
TOTAL		18	165		9.2	35	1
TOP DEFENSE	TO'	Т	SOLO	AST	SCK	YDS	int
Harold Landry III	1	0	8	2	2.0	0.0) (
Kenny Vaccaro		9	6	3	0.0	0.0) (
Rashaan Evans		9	5	4	0.0	0.0) (
FIELD GOALS		FGN	I/FGA	Р	ERCENT		RESULTS
Stephen Gostkowski			2-2		100.0		45G, 250
TOTAL			2-2		100.0		

- Since 2008, John Harbaugh has led Baltimore to eight road postseason wins, the most by a head coach in NFL history (Tom Landry & Tom Coughlin – 7).
- Baltimore's 236 rushing yards marked the most in franchise postseason history, eclipsing its previous high of 234 rushing yards (1/10/10 at NE).
- QB Lamar Jackson won the first postseason contest of his career. Via NFL Research, he joins Dan Marino and Patrick Mahomes as the only players in NFL history to have an MVP and a playoff win by the end of their age-23 season.
- WR Marquise Brown had 7 catches for 109 yards. He has now recorded 235 career postseason receiving yards, the most by a Raven in his first two playoff appearances.
- RB J.K. Dobbins rushed 9 times for 43 yards, including a 4-yard touchdown run.
 Dobbins, who has now rushed for at least 1 TD in his last seven overall games, joins Jamal Lewis (2000) as the only Ravens' rookie running backs to record a rushing touchdown in the postseason.

TEAM STATISTICS	RAVENS	TITANS
First Downs	22	12
3rd-Down Eff. (Made/Att/Pct)	7/13/54%	4/12/33%
4th-Down Eff. (Made/Att/Pct)	0/0/0%	1/1/100%
Total Net Yards	401	209
Total Plays	64	49
Yards Per Play	6.3	4.3
Rushes/Net Yards	35/236	22/51
Net Passing	165	158
Pass Attempts/Completions	24/17	26/18
Had Intercepted	1	1
Sacked/Yards Lost	5/14	1/7
Punts/Average	2/50.5	5/45.6
Penalties/Yards	5/60	2/10
Fumbles/Lost	0/0	0/0
Possession Time	33:38	26:22



AFC DIVISIONAL PLAYOFF GAME 2: RAVENS 3, BILLS 17

Baltimore (1-1) • Buffalo (2-0)

Saturday, January 16, 2021 • 8:15 PM EST • Bills Stadium • Buffalo Indoors • Attendance: 6,772 • Time: 3:03

0

14

0



Baltimore Ravens 0 3 0 0

			SCORING DRIVES		
TEAM	QTR	TIME	SCORING PLAY	BAL	BUF
Bills	1	02:57	T.Bass 28 yd. Field Goal (5-28, 1:47)	0	3
Ravens	2	00:04	J.Tucker 34 yd. Field Goal (8-57, 0:59)	3	3
Bills	3	09:29	S.Diggs 3 yd. pass from J.Allen (T.Bass kick) (11-66, 5:31)	3	10
Bills	3	00:41	T.Johnson 101 yd. interception return (T.Bass kick)	3	17

BUFFAL	O BILLS	(HEAD COACH: SEAN MCDE	RMOTT)		
OFFENS	E	•	DEFENSE		
WR	11	C. Beasley	LDE	55	J. Hughes
WR	15	J. Brown	LDT	94	V. Butler
WR	13	G. Davis	RDT	91	E. Oliver
WR	14	S. Diggs	RDE	97	M. Addison
LT	73	D. Dawkins	MLB	49	T. Edmunds
LG	65	I. Boettger	SLB	54	A. Klein
C	60	M. Morse	WLB	58	M. Milano
RG	76	J. Feliciano	LCB	27	T. White
RT	75	D. Williams	RCB	39	L. Wallace
QB	17	J. Allen	S	21	J. Poyer
RB	26	D. Singletary VENS (HEAD COACH: JOHN	S	23	M. Hyde
BALTIM	ORE RA	VENS (HEAD COACH: JOHN	HARBAUGH)	
OFFENS			DEFENSE		
WR	83	W. Snead IV	DT	93	C. Campbell
WR	5	M. Brown	NT	98	B. Williams
WR	80	M. Boykin	RUSH	91	Y. Ngakoue
LT	78	O. Brown Jr.	MLB	6	P. Queen
LG	77	B. Bozeman	SAM	99	M. Judon
C	65	P. Mekari	LCB	24	M. Peters
RG	72	B. Powers	FS	32	D. Elliott
RT	74	T. Phillips	SS	36	C. Clark
QB	8	L. Jackson	RCB	23	A. Averett
FB	42	P. Ricard	DB	44	M. Humphrey
RB	35	G. Edwards	DB	22	J. Smith

3

17

OFFICIALS: Referee: Carl Cheffers (51), Umpire: Fred Bryan (11), Down Judge: Ed Camp (134), Line Judge: David Oliver (24), Field Judge: Ryan Dickson (25), Side Judge: John Jenkins (117), Back Judge: Greg Meyer (78), Replay Official: Mike Wimmer, Replay Assistant: Brian Uhrmacher

	BALTII	MORE	RAVEI	NS				
PASSING	ATT	CP	YDS	SK/YD	TD	LG	INT	RTG
Lamar Jackson	24	14	162	3/24	0	31	1	61.5
Tyler Huntley	13	6	60	1/8	0	29	0	59.8
TOTAL	37	20	222	4/32	0	31	1	60.9
RUSHING		ATT	YDS		AVG	L	G	TD
Gus Edwards		10	42		4.2	1	2	0
J.K. Dobbins		10	42		4.2	1	3	0
Lamar Jackson		9	34		3.8	1	5	0
Tyler Huntley		3	32		10.7	1	9	0
TOTAL		32	150		4.7	1	9	0
RECEIVING		NO	YDS		AVG	L	3	TD
Willie Snead IV		5	25		5.0		9	0
Marquise Brown		4	87		21.8	3	0	0
Mark Andrews		4	28		7.0	1-	4	0
J.K. Dobbins		3	51		17.0	3	1	0
Miles Boykin		3	20		6.7	1	1	0
Patrick Ricard		1	11		11.0	1	1	0
TOTAL		20	222		11.1	3	1	0
TOP DEFENSE	T0	Т	SOLO	AST	SCK	1	/DS	INT
Jimmy Smith		5	3	2	0.0		0.0	0
L.J. Fort		5	4	1	0.0		0.0	0
Marcus Peters		5	3	2	0.0		0.0	0
FIELD GOALS		FGM/F	GA	PERC	ENT		R	ESULTS
Justin Tucker			1-3		33.3	41	LU, 46	RU, 34G
TOTAL		1	1-3	:	33.3			

	BUFI	FALO	BILLS					
PASSING	ATT	CP	YDS	SK/YD	TD	LG	INT	RTG
Josh Allen	37	23	206	2/18	1	21	0	86.1
TOTAL	37	23	206	2/18	1	21	0	86.1
RUSHING	A	TT	YDS		AVG		LG	TD
Devin Singletary		7	25		3.6		12	0
T.J. Yeldon		2	4		2.0		3	0
Josh Allen		7	3		0.4		6	0
TOTAL		16	32		2.0		12	0
RECEIVING	1	10	YDS		AVG		LG	TD
Stefon Diggs		8	106		13.3		20	1
John Brown		8	62		7.8		21	0
Devin Singletary		3	12		4.0		9	0
Dawson Knox		2	18		9.0		14	0
Isaiah McKenzie		2	8		4.0		7	0
TOTAL	1	23	206		9.0	:	21	1
TOP DEFENSE	тот		SOLO	AST	SCK		YDS	INT
Tremaine Edmunds	9		6	3	0.0		0.0	0
Matt Milano	7		6	1	0.0		0.0	0
Micah Hyde	7		6	1	0.0		0.0	0
FIELD GOALS	Ī	FGM/FG	A	PERCE	NT		R	ESULTS
Tyler Bass		1	-3	33	3.3	28	3G, 43W	R, 44WL
TOTAL		1.	-3	33	3.3			

PLAYOFF HIGHLIGHTS

In John Harbaugh's 13 seasons as Baltimore's head coach, the Ravens have advanced to the Divisional Round of the playoffs eight times. Those eight Divisional Playoff berths tie (GB) for the NFL's second most since Coach Harbaugh's 2008 Baltimore arrival.

Harbaugh is one of seven NFL coaches ever to reach the Divisional Round of the playoffs at least eight times in the first 13 seasons of a coaching career:

COACHES WITH AT LEAST EIGHT DIVISIONAL PLAYOFF BERTHS IN FIRST 13 SEASONS

(Divisional Berths)

John Harbaugh (8)
John Madden (8)*
Chuck NoII (8)*
* Hall of Famer

TEAM STATISTICS	RAVENS	BILLS
First Downs	19	17
3rd-Down Eff. (Made/Att/Pct)	7/17/41%	4/13/31%
4th-Down Eff. (Made/Att/Pct)	0/2/0%	0/0/0%
Total Net Yards	340	220
Total Plays	73	55
Yards Per Play	4.7	4.0
Rushes/Net Yards	32/150	16/32
Net Passing	190	188
Pass Attempts/Completions	37/20	37/23
Had Intercepted	1	0
Sacked/Yards Lost	4/32	2/18
Punts/Average	4/40.8	4/36.8
Penalties/Yards	8/59	2/11
Fumbles/Lost	5/0	1/0
Possession Time	35:33	24:27

2020 NFL RANKINGS

			GUE						
			OFFENSE				DEFENSE		
	TOTAL		RUSH		PASS	TOTAL	RUSH		PASS
izona Cardinals			7		17	13	22		10
lanta Falcons	. 18		27		5	29	6		32
altimore Ravens	. 19		*1		32	7	8		6
ıffalo Bills	. 2	T	20		3	14	17		13
arolina Panthers	. 21		21		18	18	20		18
nicago Bears	. 26		25		22	11	15		12
ncinnati Bengals	. 29		24		27	26	29		19
eveland Browns	. 16		3		24	17	9		22
ıllas Cowboys	. 14		17		8	23	31		11
enver Broncos	. 23		13		26	21	25		16
etroit Lions	. 20		30		10	32	28		30
een Bay Packers			8		9	9	13	Τ	7
ouston Texans	. 13		31		4	30	32		24
dianapolis Colts			11		11	8	2		20
icksonville Jaguars			28	Т	21	31	30		27
ansas City Chiefs			16		*1	16	21		14
s Vegas Raiders			14		7	25	24		26
s Angeles Chargers			18		6	10	18		9
os Angeles Rams			10		13	*1	3		*1
iami Dolphins			22		20	20	16		23
innesota Vikings			5		14	27	27		25
ew England Patriots			4		30	15	26		8
ew Orleans Saints			6		19	4	4		5
ew York Giants			19		29	12	10		16
ew York Jets			23		31	24	12		28
niladelphia Eagles		Т	9		28	19	23		15
ttsburgh Steelers		Ť	32		15	3	11		
n Francisco 49ers		•	15		12	5	7		2
rattle Seahawks			12		16	22	5		31
impa Bay Buccaneers			28	т	2	6	*1		21
ennessee Titans		Т	20	•	23	28	19		29
ashington		•	26		25	2	13	т	2)
	ader T = Tie				20	2	13	•	

AMERICAN F	OOTBALL	CONFEREN	CE				
		OFFE	NSE			DEFENSE	
	TOTAL	R	USH	PASS	TOTAL	RUSH	PASS
Baltimore Ravens	9		*1	16	2	2	2
Buffalo Bills	2	T	10	2	5	7	5
Cincinnati Bengals	15		13	13	13	14	8
Cleveland Browns	8		3	11	8	3	10
Denver Broncos	11		6	12	10	12	7
Houston Texans	7		15	3	15	16	12
Indianapolis Colts	6		5	6	3	*1	9
Jacksonville Jaguars	14		14	9	16	15	14
Kansas City Chiefs	*1		8	*1	7	10	6
Las Vegas Raiders	4		7	5	12	11	13
Los Angeles Chargers	5		9	4	4	8	4
Miami Dolphins	10		11	8	9	6	11
New England Patriots	13		4	14	6	13	3
New York Jets	16		12	15	11	5	15
Pittsburgh Steelers	12		16	7	*1	4	*1
Tennessee Titans	2	T	2	10	14	9	16

NATIONAL FOOTBALL CONFERENCE													
		OFFENSE			DEFENSE								
	TOTAL	RUSH	PASS	TOTAL	RUSH	PASS							
Arizona Cardinals	3	3	10	9	12	6							
Atlanta Falcons	10	14	2	15	5	16							
Carolina Panthers	12	11	11	10	11	11							
Chicago Bears	14	12	13	7	10	8							
Dallas Cowboys	7	9	3	13	16	7							
Detroit Lions	11	16	5	16	15	14							
Green Bay Packers	2	4	4	6	8	T 5							
Los Angeles Rams	5	6	7	*1	2	*1							
Los Angeles Rams	*1	*1	8	14	14	13							
New Orleans Saints	6	2	12	3	3	4							
New York Giants	16	10	16	8	7	10							
Philadelphia Eagles	13	5	15	11	13	9							
San Francisco 49ers	8	8	6	4	6	3							
Seattle Seahawks	9	7	9	12	4	15							
Tampa Bay Buccaneers	4	15	*1	5	*1	12							
Washington	15	13	14	2	8	T 2							

2020 NFL STANDINGS

	AMERICAN FOOTBALL CONFERENCE												
EAST DIVISION													
TEAM	W	L	Т	PCT	PF	PA	NET PTS	HOME	AWAY	CONF	DIV	STREAK	
Buffalo Bills	13	3	0	.813	501	375	126	7-1-0	6-2-0	10-2-0	6-0-0	Won 6	
Miami Dolphins	10	6	0	.625	404	338	66	5-3-0	5-3-0	7-5-0	3-3-0	Lost 1	
New England Patriots	7	9	0	.438	326	353	-27	5-3-0	2-6-0	6-6-0	3-3-0	Won 1	
New York Jets	2	14	0	.125	243	457	-214	1-7-0	1-7-0	1-11-0	0-6-0	Lost 1	

NORTH DIVISION	ORTH DIVISION													
TEAM	W	L	Т	PCT	PF	PA	NET PTS	HOME	AWAY	CONF	DIV	STREAK		
Pittsburgh Steelers	12	4	0	.750	416	312	104	7-1-0	5-3-0	9-3-0	4-2-0	Lost 1		
Baltimore Ravens	11	5	0	.688	468	303	165	5-3-0	6-2-0	7-5-0	4-2-0	Won 5		
Cleveland Browns	11	5	0	.688	408	419	-11	6-2-0	5-3-0	7-5-0	3-3-0	Won 1		
Cincinnati Bengals	4	11	1	.281	311	424	-113	3-5-0	1-6-1	4-8-0	1-5-0	Lost 1		

SOUTH DIVISION												
TEAM	W	L	Т	PCT	PF	PA	NET PTS	HOME	AWAY	CONF	DIV	STREAK
Indianapolis Colts	11	5	0	.688	451	362	89	6-2-0	5-3-0	7-5-0	4-2-0	Won 1
Tennessee Titans	11	5	0	.688	491	439	52	5-3-0	6-2-0	8-4-0	5-1-0	Won 1
Houston Texans	4	12	0	.250	384	464	-80	2-6-0	2-6-0	3-9-0	2-4-0	Lost 5
Jacksonville Jaguars	1	15	0	.063	306	492	-186	1-7-0	0-8-0	1-11-0	1-5-0	Lost 15

WEST DIVISION												
TEAM	W	L	Т	PCT	PF	PA	NET PTS	HOME	AWAY	CONF	DIV	STREAK
Kansas City Chiefs	14	2	0	.875	473	362	111	6-2-0	8-0-0	10-2-0	4-2-0	Lost 1
Las Vegas Raiders	8	8	0	.500	434	478	-44	2-6-0	6-2-0	6-6-0	4-2-0	Won 1
Los Angeles Chargers	7	9	0	.438	384	426	-42	4-4-0	3-5-0	6-6-0	3-3-0	Won 4
Denver Broncos	5	11	0	.313	323	446	-123	2-6-0	3-5-0	4-8-0	1-5-0	Lost 3

	NATIONAL FOOTBALL CONFERENCE											
EAST DIVISION												
TEAM	W	L	Т	PCT	PF	PA	NET PTS	HOME	AWAY	CONF	DIV	STREAK
Washington	7	9	0	.438	335	329	6	3-5-0	4-4-0	5-7-0	4-2-0	Won 1
New York Giants	6	10	0	.375	280	357	-77	3-5-0	3-5-0	5-7-0	4-2-0	Won 1
Dallas Cowboys	6	10	0	.375	395	473	-78	4-4-0	2-6-0	5-7-0	2-4-0	Lost 1
Philadelphia Eagles	4	11	1	.281	334	418	-84	3-4-1	1-7-0	4-8-0	2-4-0	Lost 3

NORTH DIVISION												
TEAM	W	L	Т	PCT	PF	PA	NET PTS	HOME	AWAY	CONF	DIV	STREAK
Green Bay Packers	13	3	0	.813	509	369	140	7-1-0	6-2-0	10-2-0	5-1-0	Won 6
Chicago Bears	8	8	0	.500	372	370	2	3-5-0	5-3-0	6-6-0	2-4-0	Lost 1
Minnesota Vikings	7	9	0	.438	430	475	-45	3-5-0	4-4-0	5-7-0	4-2-0	Won 1
Detroit Lions	5	11	0	.313	377	519	-142	1-7-0	4-4-0	4-8-0	1-5-0	Lost 4

SOUTH DIVISION												
TEAM	W	L	Т	PCT	PF	PA	NET PTS	HOME	AWAY	CONF	DIV	STREAK
New Orleans Saints	12	4	0	.750	482	337	145	6-2-0	6-2-0	10-2-0	6-0-0	Won 2
Tampa Bay Buccaneers	11	5	0	.688	492	355	137	5-3-0	6-2-0	8-4-0	4-2-0	Won 4
Carolina Panthers	5	11	0	.313	350	402	-52	2-6-0	3-5-0	4-8-0	1-5-0	Lost 1
Atlanta Falcons	4	12	0	.250	396	414	-18	2-6-0	2-6-0	2-10-0	1-5-0	Lost 5

WEST DIVISION												
TEAM	W	L	Т	PCT	PF	PA	NET PTS	HOME	AWAY	CONF	DIV	STREAK
Seattle Seahawks	12	4	0	.750	459	371	88	7-1-0	5-3-0	9-3-0	4-2-0	Won 4
Los Angeles Rams	10	6	0	.625	372	296	76	6-2-0	4-4-0	9-3-0	3-3-0	Won 1
Arizona Cardinals	8	8	0	.500	410	367	43	4-4-0	4-4-0	6-6-0	2-4-0	Lost 2
San Francisco 49ers	6	10	0	.375	376	390	-14	1-7-0	5-3-0	4-8-0	3-3-0	Lost 1

358





SUPER BOWL XLVII



An emotionally-charged and thrilling six weeks kicked off the Baltimore Ravens' 2012 campaign. Despite playing their first four games in an 18-day span, the Ravens produced a 5-1 record, marking the best start ever under John Harbaugh. Highlighted by a season-opening victory on Monday Night Football against division foe Cincinnati and an exhilarating, last-second triumph over AFC rival

New England, the Ravens immediately demonstrated the type of heart and resolve that would allow them to conquer anything in an NFL season.

Climbing to 9-2, Baltimore tied (2006) the then-best record to begin a season in franchise history. Following their Bye Week, the battle-tested Ravens won four-straight games — three of which occurred in hostile road clashes. Though a rash of injuries to key contributors left them shorthanded, the Ravens remained relentless and emerged victorious in hard-fought contests at Cleveland and Pittsburgh. Baltimore's grit was never more on display than in Week 12 at San Diego, when Ray Rice converted a fourth-and-29 catch — later voted "NFL Play of the Year" — to send the game into overtime and help capture the comeback win.

While able to secure the AFC North Title with a decisive victory over the New York Giants in Week 16, the Ravens closed out the regular season by dropping four of their last five games. This stretch included three-consecutive defeats – two by three points – to begin December, all against emerging playoff contenders. Many outsiders

perceived the run of losses to be Baltimore's late-season demise, but the Ravens felt otherwise. As each wintry week passed, the team's resilient chemistry never faded, nor did its genuine belief that the best was yet to come.


On Wild Card weekend, before a sellout M&T Bank Stadium crowd that celebrated and saluted Ray Lewis in his final home game, Baltimore pummeled the Colts, 24-9, kick-starting an incredible playoff run. Holding Indy without a touchdown, the Ravens' defense was led by Lewis, who returned to action for the first time since tearing his triceps in Week 6.

"I think we're all appreciative, grateful for the opportunity to be here and to witness this historic moment in sports," head coach John Harbaugh said after the win. "And, it wasn't just about one guy [Lewis]. Nobody understands it more than the one guy we're talking about. It was about a team. It was about a city, a fan base, a great sport, about a great career."

Fresh off an emotional victory over Indianapolis, Baltimore traveled to No. 1 seed Denver for a Divisional Playoff bout. Riding an 11-game win streak, the heavily-favored Broncos had beaten the Ravens, 34-17, in Charm City four weeks prior.

But despite its underdog status, Baltimore approached the game with the brazen attitude of a champion. It was a boldness reinforced by strength gained while facing adversity throughout the season. It was also a resiliency the team had developed and a brotherhood that leaders such as Harbaugh, Lewis, Terrell Suggs, Joe Flacco and Rice had cultivated from Day One.

In what became the fourth-longest game (4:11) in NFL history, the Ravens outlasted the Broncos, 38-35, in double OT, producing an electrifying victory-turned instant classic.



LB Ray Lewis emerges from the M&T Bank Stadium tunnel for the final home intro of his career prior to the Wild Card win over Indianapolis (1/6/13).



WR Jacoby Jones secures QB Joe Flacco's deep pass, connecting for a 70-yard TD to send the Divisional Playoff at Denver (1/12/13) into overtime.



SUPER BOWL XLVII



As part of 21 unanswered points by Baltimore, WR Anquan Boldin scores a fourthquarter TD in the 28-13 AFC Championship victory at New England (1/20/13).

Facing third-and-3 with 31 seconds remaining in regulation, Flacco found Jacoby Jones, who had blazed past defenders down the right sideline, to manufacture an improbable 70-yard touchdown bomb. The crowd-silencing connection cut the deficit to 1, with Justin Tucker then quickly tying the game at 35 to force overtime. Near the end of the extra period, Corey Graham intercepted Peyton Manning, ultimately setting up a 47-yard game-winning field goal by Tucker in double OT and sealing the Ravens' 38-35 win.

"Thanks for bearing witness to one of the greatest football games you're ever going to see," stated Harbaugh after the victory, which sent Baltimore to the AFC Championship for a second-straight season and third time in five years. "That football game did the game of football proud."

Next up was an AFC Title bout with the No. 2 seed Patriots, who just 12 months prior had knocked out Baltimore in the exact same setting. Though the Ravens' hearts were battered following the 2011 playoff loss, the defeat served as an influential lesson and a unifying force. It was an outcome that simultaneously marked the bitter end of a poignant journey, but also some inspiration for a determined 2012 Ravens team.

All season long, as they grinded away for a chance to finish what they had started the year before, the Ravens got what they wanted. And this time, they didn't disappoint.

The Patriots, who owned the NFL's No. 1-ranked and highest-scoring offense, were shut out in the second half by a dominant Ravens "D" that found ways to constantly frazzle Tom Brady and pummel his normally-potent attack. In defeating New England, 28-13, Baltimore clinched a berth in Super Bowl XLVII, seizing the franchise's second conference title.

"Congratulations to our players, to our coaches," Harbaugh said. "[Tonight] was about a football team playing really good football in one of the biggest moments that football has to offer, and that's what I am so proud of as a football coach."

On Feb. 3, 2013, the AFC Champion Ravens battled the NFC Champion 49ers in Super Bowl XLVII. It was the first time in NFL history that two brothers, John and Jim Harbaugh, faced each other as head coaches in a championship game.

"We've seen it all this year," Harbaugh stated before the game. "We've had injuries; we've had adversity; we've had exhilaration; we've had great moments. That's what a season is made of. The team that navigates all these things the best, in the end, will be the one true champion."

And in the end, no team navigated its voyage better than the 2012 Ravens. In what would become a timeless NFL masterpiece — one bursting with drama at every turn — Baltimore defeated San Francisco, 34-31, becoming the NFL's one true champion.

After taking an early 28-6 lead, the Ravens produced a valiant goal-line stand to clinch their second Super Bowl title. Overcoming a feverish 49ers' second-half comeback and a bizarre 34-minute power outage in the third quarter, Baltimore started fast and finished strong, all while entertaining millions of spectators around the globe.

Spurred by Flacco, who was named the game's MVP after completing 22-of-33 passes for 287 yards and three touchdowns, the Ravens capped a remarkable journey – one that will forever live in football lore.


"We've got a lot of resolve. That's why we won the game," stated Harbaugh, who with the victory set an NFL record for most playoff wins (nine) in a head coach's first five seasons. "It wasn't perfect, it wasn't pretty, but it was us."



John Harbaugh hoists the Lombardi Trophy following the Ravens' thrilling 34-31 victory over San Francisco in Super Bowl XLVII (2/3/13).

SUPER

SUPER BOWL XXXV



The young and brash Baltimore Ravens began the 2000 NFL season talking playoffs and ended the year as World Champions, thanks to one of the most dominant defenses in pro football history.

The Ravens' Super Journey began with an ominous regular season schedule that included five road games in seven weeks. In the middle of it all was a five-game streak without a touchdown.

Thankfully, the drought never divided the team.

The race toward the Lombardi Trophy was not without its hurdles: Ray Lewis rebounded from a trying offseason; Trent Dilfer, now a Raven, returned to Tampa Bay for the Super Bowl; an emotional Jermaine Lewis dedicated a superb performance to the memory of his stillborn son. Still, the team rallied through the season, and it made the hard-fought victory that much sweeter.

The journey was about the coming of age for talented young players like Jamal Lewis, Chris McAlister and Duane Starks. It also belonged to tough veterans like Rod Woodson, Ray Lewis, Rob Burnett, Shannon Sharpe, Matt Stover, Michael McCrary and Jonathan Ogden.

And the journey also belonged to the fans of Baltimore. The fans numbered in the thousands at the downtown sendoff at Harbor Place. Banners and promises hung in the air, and none would be broken.

While the hometown fans would celebrate with sevenstraight days of purple pride, the team took off for Tampa for a week of preparation before the ultimate contest. On Sunday, Jan. 28, 2001, the Ravens kept their promise and defeated the New York Giants. 34-7.


Ray Lewis earned Super Bowl XXXV MVP honors, as well as Defensive Player of the Year. The Ravens tied a then-Super Bowl record with four INTs and became only the third team in NFL history to not commit a turnover in a Super Bowl. The most exciting new record? Perhaps three successive scores on three seesaw plays. The back-to-back kickoff returns for TDs were yet another new record.

Following the game, owner Art Modell lifted the Lombardi Trophy in the air and said: "To the people of Baltimore City, Baltimore County and the State of Maryland, this belongs to you. From the bottom of my heart, thank you."

When the Ravens flew home on that beautiful, blue-sky Monday after the Super Bowl, they heard about the parade scheduled in their honor for the next day. The icy downpour that Tuesday phased no one. Hundreds of thousands of fans ignored the rain and cold and waited for their heroes to ride by on Baltimore's crowded city streets.

Later, the entire organization was invited to the White House in June to meet President George W. Bush.

Francine Lubera and Kevin Byrne of the Ravens' public relations office chronicled the run to the Super Bowl in the book "Super Journey: Diary of the Ravens World Championship Season" (above left), published in July of 2001.



COLTS HISTORY

- **12/28/46** Baltimore was awarded the bankrupt Miami Seahawks franchise of the All-America Football Conference. Re-named Colts via a fan contest.
- **12/8/49** AAFC/NFL reached merger agreement. Colts entered the NFL for 1950 season.
- **12/19/50** Colts finished 1-11 in their first NFL season with a 15-14 loss to the New York Yanks at Yankee Stadium. The Yanks later became the Baltimore Colts.
- **1/18/51** Franchise withdrew from league and received \$50,000 for players by the NFL.
- **1951-52** No Colts team existed.
- **12/3/52** Commissioner Bert Bell challenged Baltimore to sell 15,000 tickets in six weeks to re-enter NFL. The ticket drive reached its quota in four weeks and three days.
- **10/1/53** Carroll Rosenbloom headed an ownership group and Baltimore was awarded the Dallas Texans' franchise.
- **12/28/58** Colts defeated NYG, 23-17, at Yankee Stadium for World Championship. That game sparked the emergence of the NFL as a televised sports giant and was later deemed "The Greatest Game Ever Played."
- **12/27/59** The Colts won their second-straight World Championship over the Giants, in Baltimore, 31-16.
- 1/8/63 Don Shula replaced Weeb Ewbank as head coach.
- **12/27/64** Browns beat Colts, 27-0, in Cleveland for NFL title. Art Modell wins first title.
- **6/8/66** NFL and AFL announced plans to merge in 1970. Colts, Browns and Steelers later joined AFC in NFL's realignment.
- **1/12/69** Jets defeated Colts, 16-7, in Super Bowl III at the Orange Bowl after Joe Namath guaranteed a New York victory.
- **3/3/70** Don Shula resigned to become head coach of the Miami Dolphins.
- 1/17/71 Jim O'Brien kicked a 32-yard FG with five seconds left as Colts won Super Bowl V vs. Dallas, 16-13, in first AFC-NFC Super Bowl.
- **7/26/72** Robert Irsay traded the L.A. Rams to Carroll Rosenbloom for the Colts.
- 1/15/75 Ted Marchibroda named head coach.
- **4/26/83** Colts selected John Elway with No. 1 pick in NFL draft, but traded him to Denver for T Chris Hinton, QB Mark Herrmann and Denver's top pick in 1984.
- **12/18/83** In the last NFL regular season game in Memorial Stadium (until 1996), the Colts beat the Oilers, 20-10. TE Pat Beach scored the last TD on a 12-yard pass from QB Mike Pagel.
- 3/28/84 Colts franchise relocated to Indianapolis.

RAVENS HISTORY

1995

11/6 - Cleveland Browns announced intention to move to Baltimore for 1996 season.

1996

- 2/9 NFL approved franchise move.
- **2/15** Ted Marchibroda was named the Ravens' first head coach 21 years and one month to the day he was hired by the Baltimore Colts in 1975.
- **3/29** Baltimore's NFL franchise was officially named "Ravens" after a *Baltimore Sun* telephone poll received a record number of calls supporting the name.
- **4/1** The Ravens opened their first Owings Mills training facility with start of offseason program.
- **6/5** The new Ravens' logo, colors and uniforms were unveiled in a fashion show at Harborplace in downtown Baltimore City.
- 6/14 Ravens sold over 50,000 season tickets in 14 days.
- **9/1** The Ravens' first-ever regular season game was played before 64,124 fans at Memorial Stadium, the largest crowd in Baltimore professional sports history. QB Vinny Testaverde scored the first TD on a 9-yard run to propel the Ravens to a 19-14 win over the Baiders.
- **12/22** The Ravens concluded their inaugural season with a 4-12 record following a 24-21 loss to the Houston Oilers. The Ravens were 4-4 at home, and 0-8 on the road. The team sold out all 10 home games, including the two preseason games. Baltimore held a second-half lead in 10 of its 11 final games, but won only two. QB Vinny Testaverde was voted to the Pro Bowl after throwing for 4,177 yards and 33 TDs. WRs Michael Jackson and Derrick Alexander both eclipsed the 1,000-yard receiving mark and combined for 23 TDs.

1997

- **3/18** The Ravens and Western Maryland College (now McDaniel College) entered into a five-year agreement to hold training camp at the Westminster, MD, campus.
- **12/14** Baltimore defeated Tennessee, 21-19, in the final game at Memorial Stadium. Of the 16 regular season games played by the Ravens at Memorial Stadium, 13 were televised and all were sold out.
- **12/21** Baltimore dropped a 16-14 game at Cincinnati to finish the season 6-9-1. T Jonathan Ogden was named consensus All-Pro and voted as a starter to the Pro Bowl. LB Ray Lewis led the NFL in tackles with 210 and was voted first alternate to the Pro Bowl, then selected as a "needs" player by coach Bill Cowher.

1998

- **2/14** The Ravens traded for QB Jim Harbaugh (from Ind.), the first of several key offseason acquisitions, including RB Errict Rhett (2/17), FB Roosevelt Potts (2/24) and CB Rod Woodson (2/25).
- 9/5 The new NFL Stadium at Camden Yards (later named

PSINet Stadium) was the backdrop for an opening gala that included fireworks, a Stevie Wonder/Baltimore Symphony Orchestra concert and a spectacular laser show.

9/6 - The Ravens opened their new NFL Stadium in downtown Baltimore before a host of dignitaries, a packed house and the Steelers. The Ravens lost, 20-13.

12/28 - After a 6-10 finish, the Ravens did not renew Ted Marchibroda's contract. Six Ravens represented the AFC in the Pro Bowl: LB Peter Boulware, WR/RS Jermaine Lewis, LB Ray Lewis, DE Michael McCrary, T Jonathan Ogden and S Bennie Thompson (special teamer).

1/19 - Brian Billick became the second head coach in Ravens history when he accepted a six-year contract from owner Art Modell. Billick, the highly successful offensive coordinator for Minnesota, directed a Vikings' attack that set a variety of NFL and team records, including the league's single-season scoring mark of 556 points in 1998.

1/26 - PSINet Inc., the first and largest independent commercial Internet provider, announced a 20-year partnership to develop a global network for the Ravens. With the agreement, the new facility was named PSINet Stadium.

1/30 - Ravens executive vice president of player personnel Ozzie Newsome was selected for induction into the Pro Football Hall of Fame, along with Lawrence Taylor, Eric Dickerson, Tom Mack and Billy Shaw. Newsome was the NFL's all-time leading tight end in pass receptions until Shannon Sharpe eclipsed the record in 2001.

9/12 - Brian Billick's debut as head coach was spoiled in the season opener, as St. Louis defeated the Ravens, 27-10, in the TransWorld Dome. QB Kurt Warner had his first NFL start.

12/26 - The Ravens recorded their first-ever shutout, a 22-0 win over Cincinnati. The victory completed a perfect December and gave the Ravens a franchise-high eight victories. Five players (LB Peter Boulware, LB Ray Lewis, DE Michael McCrary, T Jonathan Ogden and S Rod Woodson) were named to the Pro Bowl. The Ravens' defense finished second in the NFL, and in the team's 6-3 finish, Baltimore outscored opponents, 324-277.

2/22 - The Ravens signed seven-time Pro Bowl TE Shannon Sharpe, an unrestricted free agent who had starred for 10 years with the Denver Broncos. Sharpe caught 552 passes for 6,983 yards and 44 TDs for Denver.

3/27 - NFL owners approved the sale of 49% of the Ravens to Anne Arundel County (MD) business executive Steve Bisciotti. In it, Bisciotti had an option to purchase the remaining 51% for \$325 million in 2004.

SEPT. - The Ravens opened the 2000 season with a 16-0 win at Pittsburgh in their last visit to Three Rivers Stadium on 9/3. They won three of their first four games, including a dramatic 39-36 win over Jacksonville (their first win over the Jaguars) and a 37-0 shutout over Cincinnati.

OCT. - Baltimore finished October at 2-3, and did not score a TD during the month. Trent Dilfer replaced Tony Banks at QB on 10/29 vs. Pittsburgh.

NOV./DEC. - Baltimore won its final seven regular season games by a combined score of 193-63. On 11/26, Earnest Byner was the first inductee to the Ravens' Ring of Honor (Ravens won 44-7 vs. Cleveland). On 12/10, Art Modell was honored in pre-game ceremonies for his 40 years of ownership. That day, the Ravens earned their first playoff berth, defeating San Diego, 24-3.

12/24 - The Ravens' defense set a 16-game record by allowing only 165 total points. Baltimore also set an NFL record by allowing only 970 yards rushing. The Ravens finished 12-4 after beating the NY Jets, 34-20, on Christmas Eve. Rookie RB Jamal Lewis rushed for a team-record 1,364 yards in 2000.


12/31 - The Ravens defeated the Denver Broncos, 21-3, in an AFC Wild Card Playoff at PSINet Stadium, the first home playoff game in Baltimore since 1977, Jamal Lewis rushed for 110 yards on 30 carries and scored twice, while the defense allowed Denver's rushing attack only 42 yards on the ground.

2001

1/2 - LB Ray Lewis won NFL Defensive Player of the Year honors from The Associated Press.

1/7 - The Ravens scored 14 fourth quarter points to defeat Tennessee, 24-10, at Adelphia Coliseum to advance to the AFC Championship. The go-ahead TD was a 90-yard return by Anthony Mitchell off a blocked FG. Then, Ray Lewis scored on a 50-yard INT return to seal the win.

1/14 - The Ravens traveled to Oakland and defeated the Raiders, 16-3, in the AFC Championship game to advance to Super Bowl XXXV. TE Shannon Sharpe scored on an NFL postseason-record 96-yard pass from Trent Dilfer. The Ravens limited the Raiders to 24 rushing yards.



LB Ray Lewis was named the 2000 NFL Defensive Player of the Year and Super Bowl XXXV MVP after the Ravens' win (34-7) over the New York Giants.

- 1/28 The Ravens defeated the New York Giants, 34-7, to capture their first World Championship in Super Bowl XXXV, played at Raymond James Stadium in Tampa, FL. Ray Lewis was named Super Bowl MVP and only Ron Dixon's 97-yard KOR for a TD averted a shutout against the Giants. A Super Bowl record was set when three TDs were scored in a span of 36 seconds, including Duane Starks' 49-yard INT return and Jermaine Lewis' 84-yard KOR.
- **1/30** Over 200,000 people turned out on a cold, rainy day to attend the Baltimore Ravens' victory parade.
- **JULY/AUG.** The Ravens opened training camp as defending World Champions with the entire nation watching, as HBO's *Hard Knocks: Training Camp with the Baltimore Ravens* debuted with the Ravens as the featured team.
- **9/9** The Ravens won their 12th-consecutive game and second-consecutive opener with a 17-6 win over the Chicago Bears at PSINet Stadium. On 9/11, the World Trade Center collapsed and the Pentagon was hit, following terrorist attacks.
- **10/21** Matt Stover broke the NFL record for most consecutive games with a FG, snapping Fred Cox's old mark of 31, when he booted two three-pointers in a 24-14 loss to the Browns at Cleveland Browns Stadium. Stover's streak ended at 38 games with a missed FGA on 12/16 vs. Pittsburgh.
- 11/18 TE Shannon Sharpe became the NFL's all-time leading pass-catching TE (surpassing Ozzie Newsome's mark of 662), when Sharpe caught a 29-yard pass on the fifth play of the game vs. the Cleveland Browns. He finished the 2001 season with 692 career receptions for 8,604 yards, both then-all-time NFL highs for a TE.
- **12/2** S Rod Woodson set an NFL record by returning a Peyton Manning INT 47 yards for a TD, his 10th career TD on an INT return, in a 39-27 win over Indy. Woodson's TD snapped a tie with Ken Houston (nine career INT-TDs).
- 12/23 RB Corey Dillon of the Bengals rushed for 127 yards, snapping the Ravens' streak of 50 games (including playoffs) of not allowing a 100-yard rusher, the longest streak since the 1989-1992 Eagles kept a 53-game streak. The Ravens scored their third-consecutive home shutout over the Bengals (16-0), the first time in 24 years (1975-77, Oakland over San Diego) that a team had three straight home shutouts over the same opponent.

2002

- 1/2 Six Ravens from the 2001 season were selected to play in the Pro Bowl, tying the team mark set in 1998. Selected were LB Ray Lewis, T Jonathan Ogden, DT Sam Adams, RS Jermaine Lewis, TE Shannon Sharpe and S Rod Woodson.
- 1/7 The Ravens played a postponed regular season game against Minnesota at Ravens Stadium and defeated the Vikings, 19-3, allowing Baltimore to advance to the playoffs. The game had been scheduled for Monday, 9/17, but was re-scheduled because of the 9/11 terrorist attacks on the United States. The victory gave the Ravens a 10-6 record and clinched a Wild Card spot as the AFC's fifth seed. LB Peter

- Boulware set a team record with four sacks vs. the Vikings to finish as the AFC's leading sacker with 15.
- 1/13 The Baltimore Ravens traveled to Miami and defeated the Dolphins, 20-3, in an AFC Wild Card Playoff game. Baltimore set a playoff team record with 226 rushing yards on 50 carries. The Ravens became the first team in NFL history to win its first five playoff games. Only Joe Gibbs, who won his first six playoff games, surpassed Brian Billick's mark of five (tied with Tom Flores).
- 1/20 After five-consecutive playoff wins (including the Super Bowl run in 2000), the Ravens were stopped at Heinz Field with a 27-10 loss to the Pittsburgh Steelers in the AFC Divisional Playoff game. The Steelers jumped to a 20-0 first-half lead and stifled Baltimore's offense. Baltimore's only TD came when RS Jermaine Lewis set a then NFL playoff record with an 88-yard punt return for a score in the third quarter.
- **5/15** The Ravens and McDaniel College (formerly Western Maryland College) announced a three-year contract extension to keep Ravens training camp in Westminster, MD, through the 2004 season.
- **9/8** With the youngest team in NFL history (19 first-year players), the Ravens dropped their first two games at Carolina (10-7) and at home (9/15) vs. the Buccaneers (25-0). A moving tribute was paid to Hall of Fame QB Johnny Unitas prior to the game, and QB Chris Redman, a close friend and admirer, wore black hightops in honor of his hero. Johnny Unitas passed away on 9/11.
- **9/30** CB Chris McAlister ran into the NFL record books against Denver. With one second remaining in the first half, Broncos K Jason Elam's FGA was short. McAlister caught it in the end zone and returned it 107 yards for a TD the then-longest play of any kind in league history. The previous record was 106 yards (3 KORs), last accomplished by Roy Green in 1979. Baltimore won 34-23. S Ed Reed blocked the first punt in Ravens history, leading to the Ravens' second TD of the second quarter against the Broncos.
- 10/20 QB Johnny Unitas and seven of his Hall of Fame Colts teammates were enshrined into the Ring of Honor at Ravens Stadium in front of a sellout crowd of 69,173 fans. Enshrined with Unitas were: WR Raymond Berry, RB Lenny Moore, DT Art Donovan, DE Gino Marchetti, TE John Mackey, OT Jim Parker and LB Ted Hendricks. A bronze statue of Unitas' likeness was sculpted by local Baltimore artist Frederick Kail and dedicated at Gate A, newly-named Unitas Plaza. In a joint effort, the Baltimore Ravens, Art Modell, the Steve Bisciotti family, and others commissioned the project.
- **12/29** The Ravens lost their final game of the season at Pittsburgh (34-31) in a heart-breaking nail-biter. Hopes of a playoff berth ended, as the Ravens finished with a 7-9 record. Three Ravens players traveled to Hawaii for the Pro Bowl: T Jonathan Ogden, LB Peter Boulware and first-timer TE Todd Heap.

2003

- JAN./FEB. Ozzie Newsome was named the NFL's first minority general manager. The executive VP and GM promoted three members of his staff: Phil Savage, player personnel director; George Kokinis, pro personnel director; and Eric DeCosta, college scouting director. Former Bears Hall of Fame LB Mike Singletary launched his coaching career when he was hired by the Ravens as the team's LBs coach. Art Modell entered his 43rd (and final) year in the NFL as a franchise owner.
- **5/6** Ravens Stadium was re-named M&T Bank Stadium in a press conference held at the stadium. The 15-year, \$75 million agreement included naming rights, as well as jointly administered community-based programs. The then-147-year-old M&T Bank was headquartered in Buffalo, NY.
- **9/2** The average age of the Ravens was only 25.8 years at roster cutdown. Baltimore had 11 first- and second-year players on the roster; seven rookies and 11 second-year veterans. The average years of experience was just four. The Ravens were the third-youngest team in the NFL (Cleveland, 24.8 and Chicago, 25.3).
- **9/14** Baltimore rolled over the Cleveland Browns, 33-13, at M&T Bank Stadium. In that home opener, RB Jamal Lewis broke a then-NFL record with 295 yards rushing on 30 carries and 2 TDs. In the game at Cleveland (12/21), Lewis rushed for 205 yards, setting the NFL mark for rushing yards in a season versus the same team -500 yards.
- **12/18** A team-record eight players were voted to the Pro Bowl (most in NFL, tied with the Chiefs): LB Ray Lewis, S Ed Reed, LB Peter Boulware, T Jonathan Ogden, TE Todd Heap, RB Jamal Lewis, CB Chris McAlister and LB/Special Teamer Adalius Thomas.
- **12/28** Art Modell was inducted into the Ring of Honor at M&T Bank Stadium in the final game of the season, a 13-10 OT win over Pittsburgh. Baltimore finished 10-6, winning its first-ever AFC North Division title.
- **12/31** RB Jamal Lewis and LB Ray Lewis were named *The Associated Press* NFL Offensive and Defensive Players of the Year, respectively, while LB Terrell Suggs was named *AP* NFL Defensive Rookie of the Year.

2004

- 1/3 The Ravens lost, 20-17, to the Titans in the AFC Wild Card game at M&T Bank Stadium on Gary Anderson's gamewinning kick (46-yard FG), with 29 seconds remaining.
- **2/4** The late Jim Fassel, former head coach of the NY Giants, was named senior consultant/offense for the Ravens. It marked the first time two Super Bowl head coaches (Brian Billick being the other) were on the same staff.
- **4/9** The NFL approved Ravens new owner Steve Bisciotti's purchase of the club.
- **4/13** The Ravens and McDaniel College extended their partnership six years to keep training camp in Westminster. The deal included installation of Sportexe Momentum Turf on the college's main athletic field, with both parties sharing costs.



The NFL approved new owner Steve Bisciotti's purchase of the Baltimore Ravens in April 2004.

- **10/4** Former Ravens Pro Bowl DE Michael McCrary, who retired in 2002, was inducted into the Smyth Jewelers Ring of Honor at halftime of the Ravens' Monday Night ABC contest vs. KC. The Chiefs won, 27-24.
- **10/15** Ravens moved into their new 200,000-sq.ft. training facility in Owings Mills, MD, during the Bye Week. The new state-of-the-art headquarters became home to over 200 Ravens employees.
- **12/22** Five Ravens were named to the Pro Bowl: T Jonathan Ogden (eighth), LB Ray Lewis (seventh), S Ed Reed (second), CB Chris McAlister (second) and LB Terrell Suggs (first).

2005

- 1/2 Finishing the 2004 season with a 9-7 record, the Ravens fell one game short of the playoffs. Baltimore produced a 6-2 mark at M&T Bank Stadium and a 3-5 record on the road. Injuries caused regular starters to miss 53 games, including the entire season for Pro Bowl LB Peter Boulware. Other Pro Bowlers who missed considerable time included: TE Todd Heap (10), RB Jamal Lewis (four), LT Jonathan Ogden (four), and CB Deion Sanders (seven). C Mike Flynn missed the first seven games.
- 1/7 S Ed Reed was named the 2004 NFL Defensive Player of the Year by the *Associated Press*, becoming the second Raven in as many years to win the award. LB Ray Lewis won the award twice (2000, 2003).
- 1/12 Jim Fassel and Rex Ryan (1/20) were promoted to offensive and defensive coordinators, respectively. Clarence Brooks (formerly with Miami) replaced Rex Ryan as D-line coach. Chris Foerster (former Miami offensive coordinator) was named offensive line/assistant head coach. Rick Neuheisel was named QBs coach. Fassel's son, John, was hired as an offensive assistant.

2006

1/1 - Baltimore finished 2005 with a disappointing 6-10 record, going 6-2 at home and netting zero wins on the road. The 67 games lost to injured starters were third most in the NFL,

with 10 games to Ray Lewis (thigh), six to Ed Reed (ankle) and seven to Kyle Boller (toe). Season highlights included two nationally-televised games, a 48-3 win over Green Bay (12/19) and a 30-23 win against Minnesota (12/25) on Christmas night that knocked the Vikings out of the playoffs. One of the victories was a 16-13 OT win over the eventual Super Bowl Champion Steelers. T Jonathan Ogden was selected to his ninth-straight Pro Bowl appearance.

6/8 - Three-time Pro Bowler and 2003 co-MVP QB Steve McNair joined the Ravens in a trade with Tennessee, in exchange for a 2007 Baltimore draft pick. McNair would go on to start at QB for the Ravens in 2006, and he became just the third player in NFL history to throw for 30,000 career passing yards and rush for 3,500 yards. He joined Hall of Famers Fran Tarkenton and Steve Young in that group.

9/10 - Baltimore shut out Tampa Bay (27-0) in the opener at Raymond James Stadium and posted a second shutout vs. Pittsburgh (also 27-0) on Nov. 26.

10/16 - Head coach Brian Billick took over coordinating the offense after the Ravens lost two in a row, falling to 4-2. Baltimore won five-straight games and four out of the last five contests on the season.

11/5 - Former LB Peter Boulware, who retired in 2006, was inducted into the Smyth Jewelers Ring of Honor at M&T Bank Stadium in an emotional halftime ceremony. In addition to family and former teammates, he was joined by Steve Bisciotti and Art Modell. Peter's younger brother Michael, a Seahawks' safety, spoke in personal terms to his brother in a pre-recorded message that was shown on the RavensVision video boards. Boulware, genuinely moved, spoke to the crowd of 69,143 Ravens fans. Baltimore defeated Cincinnati, 26-20, and carried a 6-2 record into the second half of the season.

12/22 - Three Ravens were named as starters in the Pro Bowl: T Jonathan Ogden, LB Adalius Thomas and S Ed Reed. CB Chris McAlister and LB Terrell Suggs received Pro Bowl nods as reserves. LB Ray Lewis and QB Steve McNair were named as backups, but were replaced [because of injuries] with LB Bart Scott and the Titans' QB Vince Young, respectively.

12/24 - For the first time in Ravens history, Baltimore swept AFC North rival Pittsburgh at Heinz Field, 31-7, after posting an earlier 27-0 shutout on Nov. 26 at M&T Bank Stadium. The Ravens' "D" dominated Pittsburgh in both games, sacking QB Ben Roethlisberger 14 times and intercepting him four.

12/31 - The Ravens finished 13-3, earning the AFC North Division title and a Bye Week prior to the AFC Divisional Playoffs. The Ravens' No. 1-ranked defense was elite: first in points allowed (201, including just 64 [9.1 per game] in the final seven games – 26 teams allowed 300 or more points for the season); first in total defense (264.1 ypg); first in red zone (33.3% TDs allowed); fewest third downs converted (28.8%) and fewest first downs permitted (236); first in turnover margin (+17) and second in takeaways (40 to Chicago's 44); first in INTs (28, including five for TDs); and second in sacks



In 2006, Baltimore swept the Steelers, 27-0 (M&T Bank Stadium) and 31-7 at Heinz Field, for a 58-7 point differential. LB Bart Scott posted 1.5 sacks of QB Ben Roethlisberger.

(60 to San Diego's 61). The offense led the NFL in time of possession (32:49) and sack ratio (+43); the 17 sacks allowed was a franchise record and second in the NFL to Indy's 15.

1/13 - In a Divisional Playoff game that provided great angst for Baltimore's loyal fans, the Ravens were on the wrong side of a 15-6 decision vs. Indianapolis. Not a single TD was scored in this kicking contest between Baltimore's Matt Stover and the Colts' Adam Vinatieri.

1/17 - Head coach Brian Billick signed a new four-year contract with the Ravens. Defensive coordinator Rex Ryan signed a new two-year deal with the team.

12/18 - T Jonathan Ogden was named to his 11th-straight Pro Bowl, along with LB Ray Lewis (ninth), S Ed Reed (fourth) and RB Willis McGahee (first).

12/31 - Prompted by a dismal 5-11 season in 2007, Ravens owner Steve Bisciotti, president Dick Cass and GM Ozzie Newsome held a press conference announcing the decision to relieve head coach Brian Billick and his staff of their coaching duties. Despite an injury report that would have paralyzed most teams, the Ravens never quit. In 2007, the number of games missed by starters was 77, up from just 24 in 2006. By the final gun, the Ravens had started three different QBs, including rookie Troy Smith. Baltimore had 12 rookies and one first-year player on the roster, which (13) was the third-most in the NFL to close the year. Baltimore started six different rookies, tying four teams for second most in the NFL. Smith posted only one win versus the AFC North, a 27-21 nailbiter vs. Pittsburgh on 12/30.

1/19 - Steve Bisciotti hired his first head coach - and just the third in Ravens history – John Harbaugh, former special teams/defensive backs coach for the Philadelphia Eagles under Andy Reid. Harbaugh's special teams ranked in the Top 10 of special teams rankings every year from 2000-06,

including two first-place finishes. From 2000-06, no team had a higher overall ranking (attribution: The Dallas Morning News). Harbaugh was originally hired by Ray Rhodes in 1997 and was then retained by Reid.



John Harbaugh became the third head coach in franchise history in 2008.

- 1/23 Cam Cameron, head coach of the Dolphins in 2007, was hired to be the Ravens' new offensive coordinator by head coach John Harbaugh.
- 1/28 Rex Ryan was retained as the team's defensive coordinator and also named the Ravens' assistant head coach by John Harbaugh.
- **4/17** QB Steve McNair retired after a 13-year NFL career.
- 6/12 T Jonathan Ogden retired after a 12-year NFL career.
- 9/7 John Harbaugh won his first game as an NFL head coach with a 17-10 victory over Cincinnati in Week 1 at M&T Bank Stadium. A pair of rookie players started the game on offense: QB Joe Flacco and RB Ray Rice.
- 9/14 The Ravens' Bye Week was unexpectedly moved to Week 2 after Hurricane Ike ravaged Texas' Gulf Coast area and forced the postponement of Baltimore's game at Houston until Week 10. Due to this schedule change, Baltimore would play 18-consecutive games, including three in the playoffs, before the season concluded.
- 10/26 Longtime Ravens T Jonathan Ogden was inducted into the Ravens' Symth Jewelers Ring of Honor during a win over Oakland just four months after his retirement from football.
- 12/20 In the last NFL game to ever be played at the Cowboys' historic Texas Stadium, the Ravens defeated Dallas, 33-24, with FB Le'Ron McClain recording the longest run in Texas Stadium history with a career-long 82-yard TD scamper.
- 12/28 With a Wild Card playoff spot on the line, Baltimore closed out the regular season with a 9-2 record to earn a No. 6 seed in the postseason. The Ravens beat Jacksonville in the season finale, 27-7, to earn their fifth-ever postseason appearance. After starting the year 2-3, the Ravens rallied to end the regular season with an 11-5 record to earn second place in the AFC North and a Wild Card Playoff berth. The 11 regular season wins set an NFL record for the most by a rookie QB (Joe Flacco) and a first-year head coach (John Harbaugh) tandem. Including the playoffs, Harbaugh and Flacco ended 2008 with 13 wins, a new NFL rookie benchmark.

2009

- 1/4 In the 27-9 Wild Card win at Miami, the Ravens' 4 INTs off Dolphins QB Chad Pennington (who threw only 7 during the regular season) tied for the most in team playoff history. S Ed Reed stole two from Pennington, returning the first pick 64 yards for a TD.
- 1/10 The Ravens defeated the top-seeded Tennessee Titans at LP Field, 13-10, getting Joe Flacco his second playoff win the most for a rookie QB in NFL history. A last-minute, 43yard field goal by K Matt Stover gave Baltimore the win.
- 1/18 In the AFC Championship, Baltimore suffered a narrow 23-14 loss to the Pittsburgh Steelers at Heinz Field in a hardhitting defensive battle, ending the Ravens' playoff run. John Harbaugh solidified himself as one of 12 first-year head coaches in the Super Bowl era to lead his team to the conference championship game.

The Ravens finished the season No. 2 in the NFL with 19 players on IR, the most in team history. According to Rick Gosselin of The Dallas Morning News, Baltimore lost 64 games by starters.

Baltimore's defense concluded the 2008 season ranked No. 2 in the NFL. In addition to not allowing a 100-yard rusher for the second-straight season (an NFL-best 35 games dating back to 2006), it set three team records: opponent QB rating (60.6), rushing TDs allowed (4) and rushing first downs allowed (58). A league-high 9 INTs by S Ed Reed contributed to the team's NFL top-ranked status for INTs with 26.

- 1/21 Rex Ryan, Baltimore's defensive coordinator from 2005-08 and a member of the coaching staff since 1999, was hired by the New York Jets as their head coach.
- **1/26** Having served as LBs coach in 2008, Greg Mattison was named the Ravens' new defensive coordinator. Also, special teams coordinator Jerry Rosburg earned the title of assistant head coach.
- 2/8 The Baltimore coaching staff led the AFC squad in the Pro Bowl. Five Ravens were voted into the All-Star game for the 2008 season, including ST Brendon Ayanbadejo (third), LB Ray Lewis (10th), FB Le'Ron McClain (first), S Ed Reed (fifth) and LB Terrell Suggs (third).

1/3 - To cap the 2009 regular season, the Ravens produced their sixth playoff team of the decade (2000-09), which ranked third best (tied with Pittsburgh) in the AFC behind Indianapolis (9) and New England (7).

With a 21-13 win at Oakland (1/3), John Harbaugh and Joe Flacco, who set the NFL record for most wins ever (13, including playoffs) by a rookie head coach starting a rookie QB in 2008, achieved the league mark for clinching the playoffs in their first two seasons by such a tandem.

Harbaugh also became the 10th coach since 1990 to reach the playoffs in his first two seasons as a head coach, while Flacco became the fourth starting QB since the 1970 merger to reach the playoffs in his first two NFL seasons.

The Ravens' "D" finished third in the NFL in total yards (300.5)

and third in points allowed (16.3). It was the seventh-straight season Baltimore's defense finished in the NFL's top six.

For the first time in team history, Baltimore had a 3,000-yard passer (Joe Flacco - 3,613), a 1,000-yard rusher (Ray Rice - 1,339) and a 1,000-yard receiver (Derrick Mason - 1,028) in the same season.

1/10 - In the Wild Card game at New England, Baltimore beat the Patriots, 33-14, serving the team its first home playoff defeat since 1978. Baltimore snapped New England's 11-game home playoff winning streak and halted QB Tom Brady's 23-game overall winning streak at home.

The Ravens forced QB Tom Brady into four turnovers (3 INTs and a fumble), finishing the game with a +2 ratio. Baltimore scored 20 points off its 4 turnovers on the day.

Baltimore scored 33 points against the Patriots, the thensecond most in Ravens playoff history (34 vs. NYG in Super Bowl XXXV). Twenty-four of the Ravens' points came in the first quarter, tying for the second-most points in the opening quarter of any playoff game in NFL history.

Ray Rice ran for a playoff franchise-record 159 yards and 2 TDs on 22 carries (7.2 avg.), spurring the Ravens' 234-yard rushing output (most in team playoff history).

1/16 - Baltimore fell at Indianapolis in the Divisional game, 20-3. The Ravens held the Colts to 275 net yards (including just 42 rushing), but Baltimore's four turnovers proved too costly.

1/31 - The NFL held its annual Pro Bowl in South Florida, an honor five Ravens earned: LB Ray Lewis (11th), FB Le'Ron McClain (second), DT Haloti Ngata (first), S Ed Reed (sixth) and RB Ray Rice (first).

2011

1/2 - To finish the 2010 season, Baltimore tied Pittsburgh for the best record in the division at 12-4, but lost the AFC North on the division-record tiebreaker (5-1 to 4-2). Baltimore, Indianapolis (an NFL record nine in a row) and Philadelphia became the only teams to make the playoffs from 2008-10.

The 2010 campaign also marked the first time the Ravens ever clinched the postseason three years in a row.

This was the third year in a row – the best run in team history – that the Ravens finished third in the NFL in fewest points allowed (16.9 ppg). S Ed Reed missed the first six games of the season rehabbing a hip injury, and despite that, still led the NFL with 8 INTs and 183 INT return yards.

Joe Flacco became the third starting QB since the 1970 merger to make the playoffs in his first three seasons, joining Dan Marino and Bernie Kosar. Flacco posted a Ravens' thenseason best 93.6 QB rating and established then-career highs with 3,622 yards and 25 TDs. RB Ray Rice posted 1,776 yards from scrimmage, third most in the NFL, while WR Derrick Mason became the third player in NFL annals to post 11 consecutive seasons with at least 60 catches (Jerry Rice and Tony Gonzalez).

1/9 - In the Wild Card game at Kansas City, the Ravens prevailed 30-7, becoming the only NFL team to win at least



RB Ray Rice bolted for an 83-yard TD run on the first play from scrimmage in the Ravens' Wild Card win over New England during the 2009 playoffs.

one playoff game in each of the last three seasons (2008-10). Harbaugh also became the first head coach in NFL history to win a playoff game in each of his first three seasons (2008-10).

In the victory, the Ravens set then-franchise playoff singlegame records for the following offensive marks: total net yards (390), first downs (26) and passing yards (248). Baltimore's stingy defense allowed just 161.0 yards of total offense. The Chiefs recorded just 53 net passing yards, which set a Ravens' postseason record.

Flacco set Ravens playoff records (since broken) with 25 completions, 265 yards passing and 2 TDs (on 34 attempts), also producing a franchise postseason-record 115.4 QB rating. He earned his fourth-career playoff win and tied Dan Marino for the most combined victories (36) by a QB in his first three seasons.

1/15 - After holding a 21-7 halftime lead, the Ravens fell at Pittsburgh in the Divisional Playoff, 31-24. OLB Terrell Suggs (10) became the Ravens' career postseason sacks leader with his 3-sack performance, and Baltimore's 6 total sacks on the night also set a team playoff record.

1/19 - Becoming the team's fifth defensive coordinator, Chuck Pagano was promoted from secondary coach after Greg Mattison left to coach at the University of Michigan.

1/30 - The Pro Bowl was played in Hawaii, with five Ravens earning 2010 All-Star honors: K Billy Cundiff (first), LB Ray Lewis (12th), DT Haloti Ngata (second), S Ed Reed (seventh) and OLB Terrell Suggs (fourth).

2/14 - Harbaugh and the Ravens agreed to a contract extension (with terms undisclosed).

3/4 - The NFL's Collective Bargaining Agreement between the clubs and NFL Players Association, which was signed in March of 2006, expired.

3/11 - The NFL Players Association decertified, declaring itself out of the business of representing players. In exchange for giving up rights under union labor law, the players were able to take their chances in court under antitrust law.

3/12 - NFL owners lock out the players – creating the NFL's first work stoppage since 1987.

7/25 - Following an offseason that contained no minicamps, OTAs or workout programs due to the lockout, the NFL Players Association and the league's owners reached an agreement in principle on their 10-year labor deal, creating a new CBA. After a 31-0 vote by the owners to approve the deal on July 21 (the Oakland Raiders abstained), the NFLPA would later ratify the CBA on Aug. 5.

9/11 - Marking the 10th Anniversary of the Sept. 11, 2001 terrorist attacks, the Ravens honored all military and those whose lives have been lost in the home opener against Pittsburgh. Baltimore prevailed, 35-7, in a contest that saw the Ravens force a franchise-record 7 takeaways.

11/20 - K Matt Stover, the franchise's all-time leading scorer, was inducted into the team's Ring of Honor during halftime of the Ravens' 31-24 win over Cincinnati.

12/24 - With a 20-14 win vs. Cleveland, the Ravens went undefeated at M&T Bank Stadium, matching the Packers and Saints as the only teams to go undefeated at home in 2011. Following the victory, John Harbaugh dedicated the "game ball" to the team's fans for their support during the undefeated home campaign, which marked a franchise first.



WR Torrey Smith's game-winning TD catch at Pittsburgh helped the Ravens go 12-4 in 2011 and sweep the AFC North for the first time in team histor .

1/1 - After a 24-16 victory at Cincinnati, the Ravens became the only NFL team to earn a playoff berth the past four seasons (2008-11), also winning the AFC North by sweeping the division for the first time in franchise history.

The Ravens, producing a second-straight 12-4 campaign, went 6-0 against playoff teams during the regular season, matching Green Bay as the only clubs to go undefeated in division play and against other postseason qualifiers.

QB Joe Flacco, who started every game under head coach John Harbaugh, produced his 44th regular season win as a starter, marking the most ever by an NFL QB in his initial four seasons (2008-11).

The Ravens, who finished No. 3 in the league in fewest points permitted (16.6 ppg) for the fourth-straight year, tied an NFL record for consecutive seasons of being in the Top

3 for points allowed. Overall, Baltimore's "D" ranked third in both yards allowed (288.9 ypg) and sacks (48).

Despite playing eight games against defenses ranked in the NFL's Top 8, the Ravens were 12th in scoring (23.6 ppg), seventh in third-down offense (42.4%) and 10th in rushing (124.8 ypg). RB Ray Rice produced a career-high and NFLbest 2,068 yards from scrimmage, ranking second in the league in rushing. Rice also set a team mark with 15 total TDs and was second in the NFL among RBs with a teamhigh 76 catches (704 receiving yards). Flacco produced his third-consecutive 3,500-yard/20-TD season and was 13 yards shy of his then-career high with 3,610 passing yards (3.622). WR Torrey Smith was third among NFL rookies with 841 receiving yards (50 catches); his receptions and yards, plus 7 TDs, set new Ravens first-year standards.

1/15 - Baltimore earned a 20-13 Divisional Round victory over Houston at home, helping John Harbaugh become the first head coach in NFL history (since the 1970 merger) to win a playoff game in each of his first four seasons (2008-11). The Ravens forced 4 turnovers against the Texans, and for the first time in team history (regular season or playoffs), Baltimore did not commit a single penalty.

1/22 - The Ravens' Super Bowl hopes came to a devastating end in New England with a 23-20 loss in the AFC Championship game. It came down to Baltimore's final drive in the fourth quarter, when the Ravens had a chance to win or tie the game. But, a QB Joe Flacco-to-WR Lee Evans pass fell incomplete, and K Billy Cundiff's last-second 32-yard FG attempt sailed wide left, sealing the victory for New England.

1/27 - Dean Pees was named the Ravens' new defensive coordinator after Chuck Pagano left to become head coach of the Indianapolis Colts.

1/29 - Played in Hawaii to honor the NFL's 2011 Pro Bowlers, eight Ravens earned All-Star honors: LB Ray Lewis (13th), S Ed Reed (eighth), OLB Terrell Suggs (fifth), DT Haloti Ngata (third), FB Vonta Leach (second), RB Ray Rice (second), G Ben Grubbs (first) and G Marshal Yanda (first).

2/4 - OLB Terrell Suggs was named the 2011 Associated Press Defensive Player of the Year. It marked the fourth time in 12 seasons that a Raven has earned the prestigious honor: Suggs (2011), S Ed Reed (2004) and LB Ray Lewis (2003 & 2000). Additionally, C Matt Birk was named the 2011 NFL Walter Payton Man of the Year. The award recognizes a player's off-the-field community service as well as his playing excellence.

6/8 - The Ravens and Under Armour, whose global headquarters are located in downtown Baltimore, joined forces in a wideranging collaboration that features multiple communityfocused initiatives. The 10-year agreement included naming rights for the team's practice facility in Owings Mills, which was renamed the Under Armour Performance Center.

9/6 - Art Modell, whose remarkable 43-year NFL career made him a regular finalist for the Pro Football Hall of Fame, died of natural causes at Johns Hopkins Hospital at the age of 87. As owner of both the Cleveland Browns (1961-1995) and the



OLB Terrell Suggs was named the 2011 AP NFL Defensive Player of the Year.

Baltimore Ravens (1996-2003), Modell directed teams that produced 28 winning seasons, 28 playoff games, two NFL Championships (1964 and 2000), three other appearances in NFL title contests (1965, '68 and '69), and four visits (1986, '87, '89 and 2000) to AFC championships.

9/27 - RB Jamal Lewis, the Ravens' all-time leading rusher, was inducted into the team's Ring of Honor during halftime of the Rayens' 23-16 win over Cleveland on Thursday night.

12/26 - For their 2012 season efforts, six Ravens earned Pro Bowl honors: S Ed Reed (ninth), DT Haloti Ngata (fourth), FB Vonta Leach (third), RB Ray Rice (third), G Marshal Yanda (second) and RS Jacoby Jones (first).

12/30 - The 2012 Ravens finished with a 10-6 record en route to earning their fifth-straight playoff berth and secondconsecutive AFC North title. Under head coach John Harbaugh, Baltimore became the only NFL team to make the playoffs in each of the past five seasons (2008-12). The Ravens, who earned the playoffs in six of the past seven seasons, seized the franchise's fourth-ever division title with a 4-2 mark in AFC North play and an 8-4 conference record.

The Ravens set a then-single-season franchise record by scoring 398 points, averaging the NFL's 10th-most per game (24.9). Baltimore scored a team-record 254 points at home, producing the NFL's fourth-best home average of 31.8 ppg. Baltimore also surrendered just 16 give-aways, setting a franchise single-season record low.

The Ravens' special teams units were spectacular. In addition to posting a league-best (tied, Darius Reynaud) 3 kick return TDs (108- & 105-vard KORs and 63-vard PR), RS Jacoby Jones led the NFL in KOR average (30.7). Rookie K Justin Tucker made 30 of 33 FGAs (90.9%), producing the second-best success rate in Ravens single-season history and also the second-best mark by a rookie kicker in NFL history.

Harbaugh became just the third coach in NFL history (since 1970 merger) to guide his team to the postseason in each of his first five seasons (2008-12), joining Bill Cowher and Chuck Knox. "Harbs" also became the only head coach in NFL history to win a playoff game in each of his first four and five seasons.

2013

1/2 - LB Ray Lewis announced that he would retire at the end of the Ravens' playoff run, closing one of the greatest careers in NFL history. "I talked to my team today," Lewis said. "I talked to them about life in general. And everything that starts has an end. For me, today, I told my team that this will be my last ride."

1/6 - Before a sellout M&T Bank Stadium crowd that celebrated and saluted LB Ray Lewis in his final home game, the Ravens held the Colts without a touchdown, winning 24-9 in the 2012 Wild Card Playoff. Lewis, in his 17th and final season, finished with 13 tackles and 1 PD in his first game since tearing his triceps on Oct. 14.

1/12 - In what became the fourth-longest game in NFL history, the Ravens outlasted the Broncos, 38-35, in double overtime of the 2012 Divisional Playoff at Denver, producing a thrilling victory that will go down as one of the greatest wins in franchise history. Rookie K Justin Tucker's 47-vard field goal in the second overtime period sent Baltimore into the AFC Championship for the second-straight season. The Ravens tied the contest at 35 with :31 remaining in regulation on a remarkable QB Joe Flacco-to-WR Jacoby Jones 70yard TD bomb, spurring the incredible comeback.

1/20 - The Ravens earned a trip to their second Super Bowl in franchise history, defeating the No. 2-seeded Patriots, 28-13, in the AFC Championship at New England. The Ravens' defense shut out the NFL's No. 1-ranked and highest-scoring offense in the second half, and QB Joe Flacco threw 3 TDs in leading Baltimore to victory.

2/1 - In a ceremony held in New Orleans two days before Super Bowl XLVII, Jonathan Ogden, an 11-time Pro Bowler and the Ravens' first-ever draft pick (fourth overall in 1996), was announced as a 2013 Pro Football Hall of Fame inductee.

2/3 - For the first time in any of the four major pro sports, two head-coaching brothers (John and Jim Harbaugh) faced each other in a championship game. After taking an early 28-6 lead. the Baltimore Ravens needed a goal-line stand to clinch their second World Championship, defeating the San Francisco 49ers, 34-31, in Super Bowl XLVII in New Orleans, LA, at the



For the final time in his legendary career, LB Ray Lewis performed his famous intro dance at M&T Bank Stadium before the 2012 Wild Card win vs. the Colts.

Mercedes-Benz Superdome. The Ravens' "D" delivered the critical stand late in the fourth quarter, overcoming a furious second-half comeback and a 34-minute power outage.

With a 3-TD performance vs. the 49ers, QB Joe Flacco threw 11 TD passes in the postseason, tying the NFL single-postseason record shared by Joe Montana (1989) and Kurt Warner (2008). Flacco and Montana did not throw an INT during those respective postseasons. Flacco finished the game 22-of-33 for 287 yards to produce a 124.2 rating.

In 2012, Flacco also became the first starting QB in NFL history (since 1970 merger) to make the playoffs in each of his first five seasons. Also winning at least one playoff game in each of those postseasons, he compiled nine playoff victories, which tie (Tom Brady) for the most among QBs in the first five seasons of a career.

The Ravens produced one of the most electrifying postseasons in NFL history. Averaging 410.3 yards of offense (134.8 rush & 275.5 pass), Baltimore scored 31.0 points per game while allowing just 22.0. WR Anquan Boldin recorded 22 catches for 380 yards and 4 TDs, while WR Jacoby Jones posted a 29.4 receiving average (5 for 147), catching TDs of 70 and 56 yards. (Jones also had a 108-yard KOR-TD in the Super Bowl.)

The Ravens' defense registered 10 takeaways (6 INTs and 4 FRs), helping produce a +6 overall turnover differential during their playoff run. The unit also posted 9 sacks in four playoff games, including 4.5 by OLB Paul Kruger.

2/5 - Baltimore celebrated the Ravens' Super Bowl XLVII Championship as thousands of fans lined the streets of Charm City and completely filled M&T Bank Stadium for a celebration. Fans also gathered at City Hall and cheered when the Ravens arrived to kick off the parade route with the franchise's second Lombardi Trophy.

6/5 - As guests of President Barack Obama, the Ravens visited The White House and were honored for winning Super Bowl XLVII. Said the President: "Now, I imagine there were times last year when these players were the only ones who knew that they'd make it here to show off this trophy. Because, during the year, they lost player after player to injury; they



WR/RS Jacoby Jones posted a 108-yard KOR-TD to open the second half of Super Bowl XLVII. Jones also added a 56-yard TD catch during the game, helping set a Super Bowl single-game record for most combined yards (290).



QB Joe Flacco was named Super Bowl XLVII MVP in the Ravens' 34-31 win.

dropped four of their last five regular season games. In the playoffs, they trailed Denver by a touchdown with 70 yards and less than a minute to go. ... And then, in the Super Bowl, just when it looked like they had the momentum, the lights went out for a half hour. ... But these Ravens always pulled through."

8/3 - T Jonathan Ogden, an 11-time Pro Bowler and the Ravens' first-ever draft pick (fourth overall in 1996), was inducted into the Pro Football Hall of Fame during a ceremony in Canton, OH. Ogden was presented by Ravens GM and executive VP Ozzie Newsome. Stated Ogden: "[The Ravens were] a new team, and we were new to the city [in 1996]. We were all rookies together. I watched us grow, myself as a player and the fans as an NFL city from infancy to one of – if not the best – football towns in the National Football League, with undoubtedly the best and most passionate fans that I've ever seen, and I want to thank you guys for being that."

9/22 - LB Ray Lewis, the Ravens' all-time leading tackler and second-ever draft choice, was inducted into the team's Ring of Honor during halftime of the 30-9 win over Houston.

12/8 - In a remarkable and most-memorable contest that set NFL records for the most points scored (36) in the last 2:05 of a game and most lead changes (six) in a fourth quarter, the Ravens found a way to beat the Vikings, 29-26. In the span of 121 seconds late in the game, 36 points were scored, including the winning TD by Baltimore with 4 seconds left. That score came when Joe Flacco, who led the game-winning, 5-play, 80-yard drive, hit rookie WR Marlon Brown with a 9-yard TD strike. This wild battle started with a near-blizzard snowfall that made it difficult for QBs to find receivers beyond the line of scrimmage.

12/27 - For their 2013 season production, four Ravens earned Pro Bowl honors: DT Haloti Ngata (fifth), OLB Terrell Suggs (sixth), K Justin Tucker (first) and G Marshal Yanda (third).

12/29 - For the first time since 2008 – the year the Ravens hired John Harbaugh – Baltimore did not make the playoffs, coming one game short with an 8-8 mark and placing third in the AFC North after falling 34-17 in the finale at Cincinnati. Tied 17-17 near the end of the third quarter of the game, Baltimore needed only that win to clinch a postseason berth.



Ray Lewis (above) was inducted into the Ravens' Ring of Honor (detailed on previous page) in 2013, following his incredible 17-year NFL career.

2014

- **1/27** Gary Kubiak was hired as the team's offensive coordinator following the departure of Jim Caldwell, who was named Detroit's new head coach.
- **5/21** M&T Bank and the Ravens announced a 10-year, \$60 million extension of their partnership, which includes the continuation of naming rights to M&T Bank Stadium and an array of community-focused programs, including a new initiative focused on helping at-risk children in Baltimore.
- **10/12** QB Joe Flacco became the fastest player in NFL history (since 1970 merger) to toss 5 TDs (16 minutes and 3 seconds into the game) in the 48-17 victory at Tampa Bay. The Ravens' offense gained 475 yards vs. the Bucs, with the 48 points scored marking the most in Ravens road game history.
- **10/19 -** TE Todd Heap, the Ravens' all-time leader in receiving TDs (41), was inducted into the team's Ring of Honor during halftime of the 29-7 win over Atlanta.
- **12/23** For their 2014 season production, four Ravens earned Pro Bowl honors: OLB Elvis Dumervil (fourth), RB Justin Forsett (first, originally voted a first alternate), LB C.J. Mosley (first, becoming the first Ravens rookie to earn the distinction) and G Marshal Yanda (fourth).
- **12/28** Beating the Browns 20-10, the Ravens produced a 10-6 regular season record en route to earning their sixth playoff berth in seven seasons. The Ravens set then-single-season franchise records by scoring 409 points (including a team-best 206 on the road) and producing 5,838 yards of offense. QB Joe Flacco posted career bests in yards (3,986) and touchdown passes (27). Baltimore tallied the NFL's second-most sacks (49, tied with Philadelphia) and boasted the No. 2 red zone defense (42.6), also allowing the league's sixth-fewest points per game (18.9). P Sam Koch produced the NFL's No. 3 gross average (47.4) and No. 1 net average (43.3), setting the Ravens' single-season records for each.

2015

1/3 - Behind an offensive line that included two rookie starters (LT James Hurst and RG John Urschel), the Ravens won, 30-17, at the host Steelers in a Wild Card matchup, producing their NFL-best 10th playoff victory since 2008. Baltimore's defense was stout, holding Pittsburgh out of the end zone for

three quarters and sacking QB Ben Roethlisberger five times. The win marked Baltimore's first-ever playoff triumph in the Steel City and gave the Ravens their 10th all-time postseason road victory, tying Green Bay (existing since 1919) for the most in pro football history.

- 1/10 In a tense Divisional battle at New England, the Ravens' bid to play in their fourth AFC Championship game in seven seasons came to an abrupt end in Foxborough with a narrow 35-31 defeat to the Patriots. New England erased two 14-point Baltimore leads to win the contest, becoming the first team in NFL history to accomplish the feat.
- **1/20** Marc Trestman was hired as the team's offensive coordinator following the departure of Gary Kubiak, who was named Denver's new head coach.
- **7/28** Constellation and the Ravens announced an agreement to construct a 375-kilowatt (DC) solar generation project at the team's headquarters and training facility in Owings Mills...The roof-mounted solar power system expanded the current energy services relationship...Constellation owns and operates the solar power system, while the Ravens finance the electricity generated by the solar panels from Constellation under a 20-year power purchase agreement...The solar power system went into full operation on May 26, 2016.
- **8/5** The Ravens announced fan experience and gameday enhancements at M&T Bank Stadium, including a \$6.5 million investment in an expansive Wi-Fi system, a revolutionary 3-D video system called *freeD* that shows replays from every possible angle and new safety measures to ease entry into the stadium and ensure top-of-the-line security for everyone.
- **8/18-21** Leading up to their second preseason game at Philadelphia, the Ravens traveled to the City of Brotherly Love for three days of practice at the NovaCare Center against the host Eagles.
- 9/13-10/26 Starting with a season-opening loss at Denver, five of Baltimore's first seven games of the 2015 campaign were on the road, with the Ravens dropping close contests at the Broncos, at Oakland, at San Francisco and at Arizona... The last time an NFL team opened the season playing five of its first seven games on the road was in 2000...That team 16 years prior was the eventual Super Bowl XXXV-winning Ravens...Following the Sept. 13 game at Denver, the Ravens traveled to San Jose, CA, where they stayed and practiced for an entire week at San Jose State leading up to a Week 2 matchup with the Raiders in Oakland...Baltimore also held the Saturday pre-game walk-through at Stanford University.
- **11/22** S Ed Reed, the Ravens' all-time leader in interceptions (61) and NFL's all-time record-holder in INT return yards (1,590), was inducted into the team's Ring of Honor during halftime of the 16-13 win over St. Louis.
- **12/22** For their 2015 season production, four Ravens earned Pro Bowl honors: LS Morgan Cox (first, who was selected in January as a "need" player), OLB Elvis Dumervil (fifth, who was added as an alternate in January), P Sam Koch (first) and G Marshal Yanda (fifth)...Each player represented the Ravens in Hawaii on Jan. 31, 2016.



Legendary safety Ed Reed, who ranks first in NFL history with 1,590 INT return yards, was inducted into the Ravens Ring of Honor in 2015.

2016

1/3 - The Ravens concluded their 5-11 season with a 24-16 defeat at Cincinnati...Baltimore played an NFL-record 14 games decided by 8 points or fewer (tied, 1994 NYG) and posted an NFL-high (tied, Chi.) seven games decided by 3 points or fewer (4-3 record)...Baltimore had 20 players on Injured Reserve (the NFL's second most), including eight starters, with 12 starters missing a combined 71 games... Additionally, the Ravens played four different starting QBs (Joe Flacco, Matt Schaub, Jimmy Clausen & Ryan Mallett) for the first time in franchise history.

1/16 - Ted Marchibroda, former head coach of the Baltimore Colts and the first head coach in Baltimore Ravens history, passed away peacefully at his home in Virginia at the age of 84...Marchibroda spent 12 seasons as an NFL head coach, including time with the Baltimore Colts (1975-79), Indianapolis Colts (1992-95) and Baltimore Ravens (1996-98). Stated Ravens GM Ozzie Newsome: "Ted is a founding father of the Ravens. He was a tremendous competitor and a tough man with a gentle soul. In a way, he set the Ravens' path. He wanted players who owned what he called 'a football temperament.' Those are players who love all aspects of the game — the mental part, lifting weights, practice and the physicality. That eventually became what we now call 'Playing Like a Raven.' Ted taught me more about football. He was classy in every way."

3/18 - CB Tray Walker, a 2015 fourth-round draft selection, passed away following a serious motorbike accident in Southeast Florida...Walker was involved in the accident on March 17...On March 26, approximately 45 members of the Ravens organization – teammates, coaches and front office staff – joined Walker's family and friends at the 93rd Street Community Baptist Church to celebrate his life.

Said John Harbaugh: "Tray was a young man with a good and kind heart. He was humble and loved everything about being part of the Ravens' team. He loved his teammates, the practice and the preparation, and that showed every day. He was coachable, did his most to improve and worked to

become the best. I'll never forget that smile."

5/10 - For the first time since 2002, the Ravens returned to natural grass on the playing field of M&T Bank Stadium... Baltimore grounds crews removed the artificial Shaw Sports Turf in February and began laying sod in the stadium in early May.

"To me, [playing on grass is] Baltimore," John Harbaugh stated. "It epitomizes what Baltimore is all about, the history of football in Baltimore. A Baltimore football team should be playing on a grass field, ultimately. It's a recognition of that. I like the grass. I think it's the AFC North, it's the Baltimore Ravens – it just seems right."

9/17 - At the age of 65, Clarence Brooks, the Ravens' longest-tenured assistant coach, passed away at a hospital in Weston, Fla., following a battle with esophageal and stomach cancer...The beloved Brooks – referred to by most as "C.B." – originally joined the organization in 2005 and served 11 seasons as defensive line coach...The following day (9/18), Baltimore played at Cleveland and rallied from 20 points down to beat the Browns, 25-20.

11/6 - With the Ravens' 21-14 victory over the Pittsburgh Steelers, head coach John Harbaugh (81) surpassed Brian Billick (80) for the most regular season wins by a head coach in team history.

11/10 - Baltimore debuted an all-purple uniform as part of the NFL's "Color Rush" game for the Week 10 matchup against the Cleveland Browns...The Ravens won, 28-7, in a game that was played on Thursday Night Football at M&T Bank Stadium...Unlike the purple jerseys the Ravens typically wear, the Color Rush uniforms (shown on WR Steve Smith Sr. below) displayed gold numbers and stripes on the pants.

11/20 - With 93,056 fans watching at Dallas' AT&T Stadium, the Ravens played in front of the largest crowd in their franchise's history...The Cowboys emerged victorious, however, 27-17.



WR Steve Smith Sr. seen above in the Ravens' all-purple "Color Rush" uniforms for the 11/10/16 game vs. Cleveland, which the Ravens won, 28-7.

12/20 - For their 2016 season production, seven Ravens earned Pro Bowl honors: LS Morgan Cox (second, who was selected in January as a "need" player), FB Kyle Juszczyk (first), LB C.J. Mosley (second), K Justin Tucker (second), S Eric Weddle (fourth, who was added as an alternate in January), G Marshal Yanda (sixth) and C Jeremy Zuttah (first, who was added as an alternate in January)...These players represented the Ravens in Orlando on Jan. 29, 2017.

2017

1/1 - For the 12th time in the past 14 seasons, the Ravens boasted a Top 10 defense and became one of three teams – Den. & Sea. – to finish ranked in the NFL's Top 10 in each of the past three years (2014-16)...The Ravens' defense ranked seventh overall (322.1 ypg) after the team played its final game of the season at Cincinnati (27-10 defeat) on New Year's Day.

Additionally, WR Steve Smith Sr. played in the final game of his storied 16-year NFL career, capping one of the greatest runs by a receiver in league history...Smith Sr. finished with the seventh-most receiving yards (14,731) in NFL history and with 1,031 receptions (12th in league annals).

Producing arguably the best season ever by a kicker, All-Pro K Justin Tucker connected on 38 of 39 FGAs (lone miss was a block), posting the fifth-best percentage in NFL single-season history...In addition to making 35-straight FGs at one point (tied for the fifth-best streak ever), Tucker's 38 FGs ranked No. 1 in the league, while an NFL single-season record 24 of his 38 FGs came from 40 yards or beyond.

1/13 - David Modell, the son of Art, passed away after battling cancer for almost two years. Modell, 55, served as president of the Ravens from the team's beginning in 1996 through the Super Bowl XXXV championship in 2000 and continued in that capacity until 2004. From the selection of the team name and colors, to the move to M&T Bank Stadium in 1998, to the hiring of Brian Billick, David coordinated the efforts as team president. His fingerprints are still present on many of what have become Ravens favorites and traditions.



In January of 2017, the Ravens announced a three-year, \$120 million selffunded investment that will enhance the fan experience at M&T Bank Stadium, including the addition of new 4K ultra-high definition video displays.

1/31 - The Ravens announced a three-year, approximately \$120 million self-funded investment that will enhance the fan experience at M&T Bank Stadium...Improvements include new 4K ultra-high definition video displays, escalators and elevators to the upper deck, a new sound system, upgraded kitchen facilities and club level enhancements...In January, the Ravens also launched a \$45 million construction project to upgrade their Owings Mills training facility (the Under Armour Performance Center).

JULY/AUG. - Due to renovations and construction at the Under Armour Performance Center, for just the second time in team history, the Ravens did not have fans attend training camp...The other occurrence came in 2011 following the NFL lockout...However, Baltimore still held three free and open stadium practices for fans to attend in 2017 (two at M&T Bank Stadium and one at Navy-Marine Corps Memorial Stadium in Annapolis).

9/23 - The Ravens, playing in their first-ever international game, lost, 44-7, to the Jaguars in front of 84,592 fans at London's Wembley Stadium...It marked the third-largest crowd to ever watch a Ravens' game.

10/26 - In front of a national audience on Thursday Night Football, the Ravens notched the franchise's 200th victory (regular season & playoffs combined) with a dominating 40-0 performance vs. Miami at M&T Bank Stadium.

11/19 - Baltimore posted its third shutout of the season and first-ever win at historic Lambeau Field by defeating the Packers, 23-0...The Ravens became the first team to register three shutouts in a single season since the 2003 Patriots and recorded their 13th overall in franchise history (most in the NFL since their 1996 inception).

12/19 - For their 2017 season production, three Ravens earned Pro Bowl honors: LB C.J. Mosley (third), OLB Terrell Suggs (seventh) and S Eric Weddle (fifth)...These players represented the Ravens in Orlando on Jan. 28, 2018.

12/31 - Winning six of its last nine games, Baltimore finished second in the AFC North with a 9-7 record in 2017, falling one game short of earning a playoff berth (lost on tiebreaker) for the seventh time in John Harbaugh's 10-year tenure.

All the Ravens needed to make the 2017 playoffs was a home win over Cincinnati in Week 17 (Dec. 31)...However, Baltimore's hopes were dashed when the Bengals produced a 49-yard touchdown pass on fourth-and-12 with just 44 seconds remaining to earn a hard-fought, 31-27 victory that closed out the Ravens' season in heartbreaking fashion.

The Ravens produced NFL bests in INTs (22), takeaways (34) and shutouts (3 – the most in a season since the 2003 Patriots)...Baltimore's +17 turnover differential ranked No. 1 in the NFL, while its defensive passer rating (72.4) and 5 defensive TDs (tied with Det. & Phi.) were each second best. Over the season's last nine games, Baltimore scored the NFL's second-most points per contest (29.4). During this

Over the season's last nine games, Baltimore scored the NFL's second-most points per contest (29.4)...During this span, the Ravens also ranked No. 1 in fewest giveaways (5) and No. 2 in sacks allowed (10).

Football Outsiders tabbed Baltimore's special teams as the NFL's No. 1 overall unit in 2017...The Ravens' ranking is the NFL's eighth highest in a season since 1986...In the annual ST report from senior writer Rick Gosselin, Baltimore finished No. 4 and has ranked in the Top 5 for six-straight seasons.



The night before Super Bowl LII, it was announced that LB Ray Lewis would be inducted into the Pro Football Hall of Fame Class of 2018. In the picture above, Lewis is fitted for his HOF gold jacket.

2018

- 1/9 Don "Wink" Martindale was hired as the Ravens' new defensive coordinator following the retirement of Dean Pees.
- 1/21 Ravens TE Benjamin Watson, Panthers TE Greg Olsen and Texans DE J.J. Watt were named the three finalists for the prestigious 2017 Walter Payton NFL Man of the Year Award. (Watt was eventually named the winner on Feb. 3.)
- 2/3 In a ceremony held in Minneapolis the night before Super Bowl LII, Ray Lewis, a 13-time Pro Bowler and the Ravens' second-ever draft pick (26th overall in 1996), was announced as a 2018 Pro Football Hall of Fame inductee.
- 2/13 It was announced that the Ravens and Bears would play on Aug. 2 in the annual Hall of Fame Game to kick off the 2018 Pro Football Hall of Fame Enshrinement Week in Canton, OH.
- 5/17 The Ravens introduced their new Flock Friendly Fare, dramatically reducing pricing on gameday concessions to further enhance the fan experience at M&T Bank Stadium.

In total, 21 of the most popular menu items were reduced, creating up to 53 percent savings on a single item and a 33 percent average price reduction.

"We constantly ask our fans for feedback, and the price of concessions has regularly been discussed," Ravens president Dick Cass stated. "We listened, and we have made adjustments. This price reduction, along with the \$120 million we've invested in stadium enhancements over the last three years, will make our gameday experience better."

Of all the items receiving reductions, 12 included food options, while nine beverage items reduced in cost. The menu also included a \$5 domestic beer (12 ounces) option for the first time ever.

7/12 - The Ravens announced an enhanced ticketing process, providing fans a simple, smart and secure way to enter games at M&T Bank Stadium...Beginning in 2018, traditional paper tickets were no longer used. Instead, the following two options were implemented:

Ravens season ticket holders received a PSL Owner Season Ticket card – much like a credit card – to enter the stadium. Or, fans could now access tickets via their smartphone by using the Ravens Mobile App.

- 8/2 For the first time in team history, the Ravens played in the annual Pro Football Hall of Fame game in Canton, OH... Baltimore bested the Bears, 17-16, just two nights prior to LB Ray Lewis' Hall of Fame induction.
- 8/4 LB Ray Lewis, a 13-time Pro Bowler and the Ravens' second-ever draft pick (26th overall in 1996), was inducted into the Pro Football Hall of Fame during a ceremony in Canton, OH. Lewis was presented by his daughter, Diaymon. Stated Ravens longtime GM/EVP Ozzie Newsome, who drafted Lewis in 1996: "For 17 years, we could point to No. 52 and tell the other players: 'Follow his lead. Practice like Ray practices. Prepare like Ray prepares. Be a great teammate like him.' It was our privilege to have him as a Raven. We are all better for having him here. His play on gamedays speaks for itself. Even in that small group who have the honor of being a Hall of Famer, Ray stands out. When you talk about the great players of all time, no matter position, he is among the greatest of the great."
- 8/6-9 Prior to their second preseason game vs. the Rams, Baltimore hosted Los Angeles for several joint practices at the Under Armour Performance Center.
- 8/17-20 Leading up to their third preseason game at Indy, the Ravens traveled to the Hoosier State for three days of practice at Grand Park Sports Campus in Westfield, IN.
- 10/14 The Ravens dominated the Titans in a 21-0 shutout at Nissan Stadium...Baltimore's "D," under first-year coordinator Don Martindale, set a team record with 11 sacks...Tennessee produced just 106 total yards, marking the second fewest ever allowed by a Ravens' defense (this figure included 51 net passing yards, which set a new singlegame Baltimore record)...Baltimore also became the first team since the 1934 Lions to not allow a TD after halftime in each of its first six games of a season.



Baltimore produced a franchise-record 11 sacks during a 21-0 shutout of the Titans in Tennessee (Oct. 14).

11/18 - In a 24-21 home win over Cincinnati, Baltimore produced the then-fifth-most rushing yards (267, tied) in franchise history....Rookies QB Lamar Jackson (117) and RB Gus Edwards (115) each rushed for over 100 yards, marking the first time in NFL history that a team had a rookie QB & RB each surpass 100 rushing yards in a game (Jackson's 117 also stand as the most in league history by a QB in his starting debut)...Filling in for injured Joe Flacco (hip), Jackson completed 13 of 19 passes for 150 yards, 0 TDs and 1 INT.

11/25 - John Harbaugh notched his 100th regular season win as head coach of the Ravens in a 34-17 victory over Oakland at M&T Bank Stadium.

12/18 - The NFL announced that three Ravens were voted to the Pro Bowl for their outstanding performances during the 2018 season: LB C.J. Mosley (fourth), S Eric Weddle (sixth) and G Marshal Yanda (seventh)...DT Brandon Williams was later added to the squad on Jan. 15 after originally being selected as an alternate.

12/30 - Winning six of its last seven games – all with QB Lamar Jackson as the starter - Baltimore (10-6) captured its first AFC North Division title since 2012 (and fifth ever) by beating Cleveland, 26-24, at M&T Bank stadium...The Ravens earned a playoff berth for the seventh time during head coach John Harbaugh's 11-year tenure, returning to the postseason for the first time since 2014.

In 2018, the Ravens produced the NFL's No. 1 defense, allowing 292.9 yards per game...Baltimore permitted the league's second-fewest points per game (17.9), behind Chicago's 17.7...The Ravens ranked No. 1 in total defense for the second time (2006) in team history and produced a Top 10 defense for the eighth time during Harbaugh's 11 seasons.

Boasting the NFL's No. 2 rushing attack (152.6 ypg), the Ravens racked up the then-second-most rushing yards (2.441) in franchise history...Baltimore also produced a thenfranchise-record 5,999 total yards...Over the team's final seven games (with Jackson as starter), the Ravens piled up an NFL-high 1,607 rushing yards (229.6 ypg), with Seattle (1,190) rushing for the next-highest total.

Baltimore was one of two teams (Pittsburgh) to rank in the NFL's Top 10 in both total defense (first) and total offense (ninth)...Prior to 2018, this feat had never been accomplished by a Ravens team.

2019

1/6 - Baltimore fell at home in the Wild Card round, 23-17, to the Los Angeles Chargers...LAC then lost at eventual Super Bowl Champion New England in the Divisional round...Lamar Jackson (21) became the youngest QB to ever start an NFL postseason game.

1/11 - Greg Roman was promoted to be the team's offensive coordinator, succeeding Marty Mornhinweg.

2/2 - In a ceremony held in Atlanta the night before Super Bowl LIII, Ed Reed, a nine-time Pro Bowler and the Ravens' all-time leader in INTs (61), was announced as a 2019 Pro Football Hall of Fame inductee.



S Ed Reed became the third "homegrown" Raven (T Jonathan Ogden - 2013 & LB Ray Lewis - 2018) to be inducted into the Pro Football Hall of Fame.

3/15 - Eleven-year special teams coordinator/associate head coach Jerry Rosburg announced his retirement...Chris Horton was named Baltimore's new special teams coach.

8/3 - S Ed Reed, a nine-time Pro Bowler and the Ravens' top draft pick (24th overall) in 2002, was inducted into the Pro Football Hall of Fame during a ceremony in Canton, OH.

Stated Reed, during this 36-minute induction speech: "Baltimore, I love that city. You all are the reason why I did it so hard, why I gave so much on that football field."

8/4-7 - Prior to their first preseason game vs. the Jaguars, Baltimore hosted Jacksonville for several joint practices at the Under Armour Performance Center.

8/19-21 - Prior to their third preseason game at Philadelphia, the Eagles hosted the Ravens for several joint practices at the NovaCare Complex.

9/8 - Setting team records for the most points (59) and vards (643) in a game, the Ravens won spectacularly in their season opener at Miami, drubbing the Dolphins, 59-10...Baltimore set an NFL record for most points (42) in the first half of a season opener while establishing a team mark for scoring in any half...QB Lamar Jackson produced a perfect passer rating (158.3), throwing a team-tying-record 5 TDs and completing 17 of 20 passes for 324 yards.

9/29 - Brian Billick, the first coach in Ravens history to win a Super Bowl (2000 season), was inducted into the team's Ring of Honor at halftime of the game against the Browns... Billick led Baltimore to four playoff berths in nine seasons (1999-2007), producing an 85-67 overall record, including a 13-3 mark in 2006.

10/6 - The Ravens stopped the Steelers, 26-23, in overtime, at Heinz Field when K Justin Tucker nailed a 46-yard FG with 5:26 left in the extra period...Entering the contest, Baltimore had lost two in a row, but with this victory kicked off what would become a franchise-record 12-game winning streak during the 2019 regular season.

12/12 - The Ravens clinched a second-consecutive AFC North title when they overwhelmed the Jets, 42-21, at M&T Bank Stadium on Thursday Night Football...For the first time in team history, the Ravens improved to 12-2, with QB Lamar Jackson throwing 5 TD passes and breaking the single-

season NFL record for rushing yards by a QB (Michael Vick - 1,039 in 2006).

12/17 - The NFL announced that 12 Ravens were voted to the Pro Bowl, tying 1973 Dolphins for the most-ever selections on an initial Pro Bowl roster: TE Mark Andrews (first), LS Morgan Cox (third), CB Marlon Humphrey (first), RB Mark Ingram II (third), QB Lamar Jackson (first), OLB Matthew Judon (first), CB Marcus Peters (third), FB Patrick Ricard (first), T Ronnie Stanley (first), S Earl Thomas III (seventh), K Justin Tucker (third) and G Marshal Yanda (eighth)...T Orlando Brown Jr. (first) was later added to the squad after originally being selected as an alternate, giving the Ravens 13 All-Stars, which tied the 2007 Cowboys for the most-ever selections on a Pro Bowl roster.

12/22 - The Ravens clinched homefield advantage for the AFC playoffs and their first-ever No. 1 playoff seed by winning their 11th-consecutive game in a 31-15 victory at the Browns.

12/29 - With a 28-10 home victory over Pittsburgh in Week 17, Baltimore set a team record by winning its 12th-straight game and finished the season with a franchise-best 14-2 record (which also was the NFL's best mark in 2019).

The Ravens finished the regular season ranking No. 1 in points (33.2) and rushing yards (206.0) per game, while they were No. 2 in total yards (407.6)...Baltimore became the first team ever to average 200 passing and 200 rushing yards per game...The Ravens set a new NFL single-season rushing record (3,296 yards), besting the 1978 Patriots' 3,165... Baltimore set season team records for TDs (64), points (531), net yards (6,521), first downs (386) and fewest turnovers (15). QB Lamar Jackson accounted for a league-high 43 total TDs, including a league-best and franchise-record 36 passing scores...Jackson also rushed for 1,206 yards (sixth most in the league), setting a new NFL single-season record by a QB...TE Mark Andrews had 10 receiving TDs, ranking No.1 among NFL tight ends and tying WR Cooper Kupp for second by all players...RB Mark Ingram II posted 15 total TDs, tying Ray Rice's 2011 single-season team record and ranking fourth overall in the NFL.

Baltimore allowed the NFL's third-fewest points (17.6) and fourth-fewest net yards (300.6) per game. The Ravens notched the league's No. 5 run "D" (93.4 ypg) and were No. 6



In 2019, led by QB Lamar Jackson and RB Mark Ingram II, the Ravens set a new NFL single-season rushing record (3,296 yards), besting the 1978 Patriots' 3,165.



John Harbaugh became the first Ravens coach to take home AP NFL Coach of the Year honors following the 2019 season.

vs. the pass (207.2 ypg)...During their 12-game winning streak (starting in Week 5), the Ravens allowed the NFL's fewest yards (268.9) and points (15.2) per game...Baltimore allowed just 18 TDs (a league low) in its final 12 games, also scoring 6 defensive TDs of its own during this span.

2020

1/11 - Baltimore fell at home in the Divisional round, 28-12, to the Tennessee Titans, who advanced to play Kansas City (the eventual Super Bowl Champions) in the AFC Championship.

2/1 - It was a huge night for the Ravens at the annual NFL Honors ceremony, as John Harbaugh (*AP* Coach of the Year), Lamar Jackson (*AP* NFL MVP) and Greg Roman (*AP* Assistant Coach of the Year) took home three of the night's top accolades...Jackson became the NFL's second-ever unanimous MVP (Tom Brady, 2010), also producing the Ravens' first-ever NFL MVP...Harbaugh and Roman also became the first-ever Ravens to win their respective awards.

2/29 - At the 50th Annual NFL 101 Awards, held in Kansas City, MO, John Harbaugh and QB Lamar Jackson were named the 2019 AFC Coach of the Year and AFC Offensive Player of the Year, respectively.

3/6 - At the annual Maxwell Club Awards ceremony, held in Atlantic City, NJ, QB Lamar Jackson was named the Bert Bell Professional Player of the Year, and John Harbaugh received the Greasy Neale Professional Coach of the Year Award for their outstanding 2019 seasons.

3/11 - Ravens G Marshal Yanda announced his retirement from the NFL...A 13-year veteran, Yanda played in 177 regular season games, all with Baltimore, tying T Jonathan Ogden for the most by an offensive lineman in team history...Including playoffs (14 games), Yanda saw action in 191 total games, which are the most ever by a Ravens' offensive lineman... During the ceremony, it was announced by Ravens EVP & GM Eric DeCosta that Yanda would enter the Ravens' Ring of Honor at a future date.

3/16 - Ravens employees at the team's Owings Mills training facility (the Under Armour Performance Center) and M&T Bank Stadium began working from home in the midst of the COVID-19 global pandemic...For several months, extending into late June and early July, nearly all team operations were

conducted remotely...This included the NFL's offseason program, which was held virtually via Zoom meetings... Additionally, for the first time in league history, the NFL Draft (April 23-25) was conducted virtually from personnel staff and coach homes all around the country, with NFL leadership setting up personal offices and broadcasting rooms to carry out the selection of players.

- **6/8** John Harbaugh and his coaching staff returned to the Under Armour Performance Center for the first time in nearly three months...Throughout the offseason, coaches conducted virtual training and meeting sessions with players prior to training camp due to the COVID-19 pandemic.
- **7/15** With NFL/NFLPA protocols prohibiting teams from having fans at training camp due to the COVID-19 pandemic, the Ravens announced that they would not be able to host fans during their 2020 training camp.
- **8/10** The Stephen and Renee Bisciotti Foundation and the Ravens jointly distributed \$1 million to support social justice reform throughout the Baltimore community...A committee of current and former Ravens players determined which Baltimore-area organizations would receive the funds, with 28 total programs ultimately chosen.
- **8/24** After consulting with government officials and public health experts, the Ravens announced that, due to the COVID-19 pandemic, they would not host fans at M&T Bank Stadium for at least the initial part of the 2020 season.
- **10/23** The Ravens received approval from Maryland Governor Larry Hogan and Baltimore City Mayor Bernard "Jack" Young to host approximately 4,000 fans for the Nov. 1 game vs. Pittsburgh.
- 11/16 After consulting with the offices of Maryland Governor Larry Hogan and Baltimore Mayor Bernard "Jack" Young, in addition to public health officials, the decision was made not to host fans for the Nov. 22 game vs. Tennessee...In giving the matter careful consideration, due to the rise of Maryland's COVID-19 infection rate and increased hospitalizations, the Ravens made this decision in an effort to protect the wellbeing and safety of the Baltimore community...Baltimore would not host fans at M&T Bank Stadium for the remainder of the 2020 season.
- 11/30 The NFL announced that the Ravens' game at Pittsburgh (originally scheduled for Thanksgiving Night) was moved to Wednesday, Dec. 2, at 3:40 p.m. due to the emergence of multiple COVID-19 cases in the Ravens organization... Additionally, it was announced that the Week 13 game vs. Dallas would be moved to Tuesday, Dec. 8 at 8:05 p.m.... During that Steelers game, which Baltimore dropped, 19-14, nine starters (including QB Lamar Jackson and six other Pro Bowlers) were absent due to COVID-19.
- 12/21 Seven Ravens were voted to the Pro Bowl for their standout performances during the 2020 season: T Orlando Brown Jr. (second), DE Calais Campbell (sixth), LS Morgan Cox (fourth), CB Marlon Humphrey (second), OLB Matthew Judon (second), FB Patrick Ricard (second) and K Justin Tucker (fourth) were selected to the AFC squad.

2021

1/3 - With a 38-3 victory at Cincinnati in Week 17, Baltimore clinched its third-straight playoff berth and the ninth overall during head coach John Harbaugh's 13-year tenure.

The 2020 Ravens' rushing attack finished No. 1 in the NFL (191.9 ypg) and produced the third-most yards (3,071) in a 16-game NFL season...Baltimore had three players — QB Lamar Jackson (1,005), RB J.K. Dobbins (805) & RB Gus Edwards (723) — rush for over 700 yards each, while Jackson became the first QB in NFL history to surpass the 1,000-yard rushing milestone in multiple seasons...Dobbins set a Ravens' rookie record by scoring 9 TDs (all rushing), including at least 1 TD in his final six games to close out the regular season... Dobbins' 6.01 ypc average ranked No. 1 among all NFL RBs, while Jackson's 6.32 ypc average was No. 1 overall...TE Mark Andrews had 58 catches for 701 yards and 7 TDs, becoming the first TE in Ravens history with multiple seasons of at least 700 receiving yards and 7 receiving TDs.

Baltimore allowed the NFL's second-fewest points (18.9) and seventh-fewest yards (329.8) per game...The Ravens also owned the No. 2 third-down defense (34.0%) and produced a league-high 25 FFs...CB Marlon Humphrey led the NFL with a Ravens' single-season record 8 FFs, also registering a teamhigh 11 PD...CB Marcus Peters tied (two players) to produce the NFL's third-most takeaways (4 INTs & 2 FRs), while rookie LB Patrick Queen posted a team-high 105 tackles, becoming the NFL's only defender with at least 70 tackles, 3 sacks, 2 FFs, 2 FRs, 1 INT and 1 defensive TD.

- 1/10 Baltimore prevailed, 20-13, in the Wild Card round at Tennessee...The Ravens trailed 10-0 in the first quarter, but overcame that deficit to produce the largest comeback in postseason franchise history...Baltimore's 236 rushing yards marked the most in franchise playoff history.
- 1/16 The Ravens fell, 17-3, at second-seeded Buffalo in the Divisional Playoff...QB Lamar Jackson suffered a concussion on the final play of the third quarter, and backup QB Tyler Huntley, and undrafted rookie free agent, was forced into action to attempt a comeback.
- **5/4** In a letter to PSL Owners, the Ravens announced their intentions to have a full capacity at M&T Bank Stadium during the 2021 season: "We are optimistic that we will have a full stadium of fans this season. We will continue to work diligently with state and local agencies to prepare to host fans safely."
- **6/3** Ravens owner Steve Bisciotti and his wife, Renee, announced that they would honor Ozzie Newsome the Ravens' longtime personnel executive and Pro Football Hall of Famer by making a \$4 million gift in his name to Maryland's Historically Black Colleges and Universities (HBCUs)...Through The Stephen and Renee Bisciotti Foundation, the \$4 million donation will create the Ozzie Newsome Scholars Program, which will fund scholarships for Baltimore City Public Schools graduates who attend an HBCU in Maryland.

HALL OF FAMER JONATHAN OGDEN



75 Jonathan Ogden HT: 6-9 TACKLE

BORN: 7/31/74, WASHINGTON, D.C. GP/GS (PLAYOFFS): 177/176 (8/8)

HALL OF FAME: 2013 PRO BOWLS: 11

EXP. (NFL/RAVENS): 12/12 DRAFTED: 1996, Fourth Overall: Ravens First-Ever Draft Choice

CAREER SNAPSHOT

Jonathan Ogden, an 11-time Pro Bowler and the Ravens' first-ever draft choice (fourth overall in 1996), ranks fifth in career regular season games played by a Raven (177, tied with Marshal Yanda) and is third in games started (176). Only four offensive linemen in NFL history (Bruce Matthews - 14, Randall McDaniel - 12, Jim Otto - 12 and Will Shields -12) have earned more Pro Bowl honors.

COLLEGE: UCLA

- Pro Football Hall of Fame (2013)
- Baltimore's first-ever draft pick (fourth overall) in 1996 NFL Draft
- 11-time Pro Bowler (1997-2007, 11-consecutive seasons)
- Nine-time All-Pro honoree (1997-2004, 2006)
- Super Bowl XXXV Champion (2000)
- Helped RB Jamal Lewis set a franchise record with 2.066 rushing yards in 2003, the third-most single-season rushing yards in NFL history. It included the second-highest single-game rushing total in NFL history (295 yards) against Cleveland (9/14/03).
- Ranks fifth in career regular season games played by a Raven (177, tied with Marshal Yanda) and is third in games started (176).
- Anchored an offensive line that allowed a franchise-low 17 sacks in 2006, the second-fewest (Ind. -15) in the NFL that season.

YEAR-BY-YEAR GLANCE

2007: Named to his 11th-consecutive Pro Bowl, playing in 11 games (10 starts)...Missed five games due to a toe injury suffered in 2006... Helped protect Ravens QBs, allowing them to complete a thenfranchise-record 341 passes (61.2%) for 3,308 yards and helped allow the Ravens to rush for 1,797 yards and 11 TDs.

2006: Named to his 10th-consecutive Pro Bowl as a starter...Earned Sports Illustrated All-Pro, AP second-team All-Pro and NFL.com All-Pro honors...Started 14 games, missing the final two with a toe injury in 2006...Anchored a line that allowed a franchise-recordlow 17 sacks, the second-fewest (Ind. - 15) in the NFL, and helped Ravens QBs post the then-fourth-highest completion percentage (62.6%) in franchise history...Also helped the Ravens rush for 1,637 yards and 11 TDs.

2005: Named to his ninth-consecutive Pro Bowl...Started all 16 games at LT and helped protect Ravens QBs, allowing them to complete 59.6% of their passes...Also helped the Ravens rush for 1,605 yards, averaging 3.6 yards per carry.

2004: Voted to his eighth-consecutive Pro Bowl and was also named first-team All-Pro by Football Digest, second-team All-Pro by the AP, and All-Conference by the Pro Football Writers Association... Helped the Ravens rush for 2,063 yards...Along with the rest of the

O-line, helped RB Jamal Lewis (who missed four games) eclipse the 1,000-yard rushing mark...Started 12 games...Missed the first game of the season at Cleveland and three others in midseason (at Phi., vs. Cle., at NYJ), with a hamstring injury.

2003: Earned his seventh-consecutive Pro Bowl...Also earned AP first-team All-Pro for the fourth time, Sports Illustrated All-Pro, Pro Football Weekly All-AFC, All-NFL, Football Digest first-team All-Pro and The Sporting News All-Pro honors...Started all 16 regular season games and one postseason contest and helped RB Jamal Lewis set a franchise record with 2,066 rushing yards, the thirdmost single-season rushing yards in NFL history (Eric Dickerson - 2,105 in 1984 and Adrian Peterson - 2,097 in 2012).

2002: Named to his sixth-consecutive Pro Bowl and garnered NFL Alumni Offensive Lineman of the Year honors...One of only three Ravens offensive players (TE Todd Heap and G Bennie Anderson) to start all 16 games.

2001: Was selected to start in his fifth-consecutive Pro Bowl and earned second-team All-Pro honors, when he started all 16 games.

2000: First-team AP All-Pro...Pro Bowl starter for the fourthstraight season...Also earned first-team All-Pro from Sports Illustrated, The Sporting News, Football Digest, USA Today and Pro Football Weekly...Started 15 games in the regular season and four playoff games, en route to the Ravens' Super Bowl XXXV Championship.

1999: Started every game at LT, earning his third-consecutive Pro Bowl start...Also named second-team All-Pro by AP and earned Football Digest first-team All-Pro and Pro Football Weekly All-AFC accolades.

1998: Pro Bowl starter for second-consecutive season... AP secondteam All-Pro...Missed the final three games with an ankle injury.

1997: Selected to start in his first-career Pro Bowl at LT... Earned All-Pro honors from Sports Illustrated, The Sporting News, Pro Football Weekly, College & Pro Football Weekly and Football Digest...Started 16 games at LT.

1996: Capped tremendous rookie season with All-Pro selections by Sports Illustrated and The Dallas Morning News while playing his only season at LG...Consensus All-Rookie choice...Named to USA Today's All-Rookie team...Permitted 1 sack all season and 3 penalties (1 of those on special teams)...Started all 16 games.

HALL OF FAMER RAY LEWIS



52 RAY LEWIS

LINEBACKER HT: 6-1

WT: 245



COLLEGE: MIAMI (FL) EXP. (NFL/RAVENS): 17/17

BORN: 5/15/75, LAKELAND, FL GP/GS (PLAYOFFS): 228/227 (21/21) HALL OF FAME: 2018 PRO BOWLS: 13

DRAFTED: 1996, 26th Overall: Ravens Second-Ever Draft Choice

CAREER SNAPSHOT

Ray Lewis, a 2018 Pro Football Hall of Fame inductee and 13-time Pro Bowler, was the Ravens' second-ever draft choice (26th overall in 1996). Lewis helped guide the Ravens to two Super Bowl titles during his career, capturing the Lombardi Trophy in 2000 and 2012.

Following the 2012 campaign, Lewis, who will be forever known as the greatest linebacker of his generation and one of the best defensive players in NFL history, retired after 17 seasons. Here is a brief look at his storied pro career:

- In 2000, Lewis led a defense that established a 16-game singleseason record for fewest points (165) and fewest rushing yards allowed (970), recorded four shutouts (one shy of the post-1970 merger record), and finished first league-wide in six key defensive categories.
- Was the second player in NFL history to win both NFL Defensive Player of the Year and Super Bowl MVP awards (2000)...DT Harvey Martin of Dallas won Defensive Player of the Year in 1977 and was co-MVP of Super Bowl XXII with DT Randy White.
- Is the only player in NFL history with at least 40 career sacks and 30 career INTs (41.5 sacks and 31 INTs).
- Posted a franchise-record 2,643 career tackles, including a single-season team-best 225 stops in 2003.
- Led the Ravens in tackles in 14 of his 17 seasons, registering at least 150 stops 11 times.
- Returned 3 of his 31 INTs for TDs.
- Had a team-record and career-high 25 tackles at NYG (9/14/97).
- Posted seven career 20-tackle games.
- Is second only to Jack Ham (53) in takeaways by a LB in NFL history with 50 total (31 INTs and 19 FRs).

PERENNIAL PRO BOWLER

LB Ray Lewis was invited to 13 Pro Bowls during his career, tying Hall of Famer Reggie White for the most by a defender in NFL history. Lewis played in 12 Pro Bowls, missing the 2006 Hawaiian classic due to a hand injury. Here are the defenders who have earned the most Pro Bowls during their careers.

MOST PRO BOWL INVITATIONS / DEFENSIVE PLAYERS (NFL History)

Kk.	Player	Pro Bowl Invite							
1.	LB Ray Lewis	13							
	DL Reggie White	13							
2.	CB Champ Bailey	/ 12							
	LB Junior Seau	12							

CAREER HONORS

- Pro Football Hall of Fame (2018)
- Invited to 13 Pro Bowls (1997-2001, 2003-04 and 2006-11)...Did not play in 2006 game due to a hand injury
- Two-time NFL Defensive Player of the Year (2000 & 2003) one of eight players in NFL history to win multiple times (Lawrence Taylor, J.J. Watt & Aaron Donald – three; Joe Greene, Mike Singletary, Bruce Smith & Reggie White – two)
- Seven-time AP first-team All-Pro (1999-2001, 2003-04, 2008-09)
- Three-time AP second-team All-Pro (1997-98, 2010)
- Super Bowl XXXV MVP (2000)
- Named to the NFL All-Decade (2000s) team, chosen every 10 years by the Pro Football Hall of Fame Selection Committee
- AFC Defensive Player of the Week (Week 3, 2011; Week 10, 2008; Week 1, 2006; Week 17, 2003; Week 4, 2002; Week 15, 2001; Week 9, 1997; Week 1, 1996)
- AFC Defensive Player of the Month (November, 2003)
- College & Pro Football Weekly first-team All-Pro (1997, 2000-01)
- College & Pro Football Weekly second-team All-Pro (1999, 2004)
- Football Digest Defensive Player of the Year (2003)
- Football Digest All-Pro (1999, 2000-01, 2003)
- Football Digest second-team All-Pro (2004)
- Football Digest second-team All-NFL (1997)
- Football News All-Pro (2000-01)
- KC 101 Defensive Player of the Year (2000-01, 2003)
- NFL Alumni Linebacker of the Year (1999, 2003)
- PFW/PFWA first-team All-NFL (2000, 2003, 2008)
- PFW/PFWA first-team All-AFC (1999, 2000, 2003, 2008)
- PFW/PFWA and Football Digest Defensive MVP (2003)
- Pro Football Weekly All-Pro (1999-2001 and 2003-04)
- Pro Football Weekly Defensive Player of the Week (1997)
- USA Today first-team All-Pro (1998-2000)
- USA Today All-Rookie Team (1996)
- Sporting News All-Pro (1998-2001, 2003-04)
- Sports Illustrated All-Pro (1997-2001, 2003-04, 2009-10)
- John Mackey Award (1997), AFC's best LB, as voted by peers
- NFLPA Linebacker of the Year (1997)
- Walter Payton Man of the Year Finalist (2003)
- NFL's Most Dominant Player, voted by league coaches through CBS Sports (2003)

HALL OF FAMER RAY LEWIS

REGL	ILAR SE	ASOI	La P	too.		THE .	-	•								
				3.2	TACKLES		SA	CKS		INTE	RCEPT	IONS			FUMBI	LES
Year	Team	GP	GS	TT	Solo	Asst.	No.	Yards	No.	Yards	LG	TD	PD	FF	FR	Yards
1996	Baltimore	14	13	*142	*104	38	2.5	8.5	1	0	0	0	6	0	0	0
1997	Baltimore	16	16	**210	**163	47	4.0	27.0	1	18	18	0	9	1	- 1	0
1998	Baltimore	14	14	*154	*119	35	3.0	14.0	2	25	26	0	10	1	0	0
1999	Baltimore	16	16	**198	**131	67	3.5	20.5	3	97	60	0	8	1	0	0
2000	Baltimore	16	16	*187	*120	67	3.0	33.0	2	1	1	0	7	0	3	0
2001	Baltimore	16	16	**196	**130	66	3.5	26.0	3	115	64	0	10	1	- 1	0
2002	Baltimore	5	5	85	57	28	0.0	0.0	2	4	4	0	2	1	1	0
2003	Baltimore	16	16	#**225	**160	65	1.5	11.0	6	99	37	1	13	2	2	1
2004	Baltimore	15	15	**200	**122	78	1.0	9.0	0	0	0	0	3	1	2	0
2005	Baltimore	6	6	77	47	30	1.0	1.0	1	0	0	0	3	0	1	0
2006	Baltimore	14	14	*164	*106	58	5.0	36.5	2	27	27	0	9	1	1	0
2007	Baltimore	14	14	*184	*108	76	2.0	7.0	2	35	35t	1	10	2	1	0
2008	Baltimore	16	16	*160	*84	76	3.5	32.5	3	43	29	0	12	1	2	0
2009	Baltimore	16	16	*164	*100	64	3.0	16.0	0	9	9	0	6	3	1	0
2010	Baltimore	16	16	*145	*103	42	2.0	8.0	2	26	24t	1	4	2	3	0
2011	Baltimore	12	12	*95	*72	23	2.0	16.0	1	4	4	0	7	2	0	0
2012	Baltimore	6	6	57	44	13	1.0	0.0	0	0	0	0	1	1	1	0
Totals		228	227	2,643	1,770	873	41.5	266.0	31	503	64	3	120	20	20	1

*LED TEAM; **LED TEAM AND NFL #FRANCHISE SINGLE-SEASON RECORD

CAREER SINGLE-GAME HIGHS [REGULAR SEASON]

Total Tackles: 25 (9/14/97 at NYG) Sacks:

Solo Tackles: 18 (9/14/97 at NYG) INTs:

2 (11/26/00 vs. Cle.) Forced Fumbles: 1 20 times (last: 9/16/12 at Phi.) 2 (12/28/08 vs. Jax.)

2 3 times (last: 11/9/08 at Hou.) **Fumble Recoveries:**

Passes Defensed:

3 6 times (last: 10/14/07 vs. STL)



PLAYOFFS

	*				TACKLES			SA	CKS		INTER		FUMBLES						
Year	Team	GP	● GS		*	TT		Solo	Asst.	No.	Yards	No.	Yards	LG	TD	PD	FF	FR	Yards
2000	Baltimore	4	4			44		28	16	0.0	0.0	2	54	50t	1	7	0	- 1	0
2001	Baltimore	2	2			17		10	7	0.0	0.0	0	0	0	0	0	2	0	0
2003	Baltimore	1	7	٠,		18		12	6	0.0	0.0	0	0	0	0	0	0	0	0
2006	Baltimore	>1	1	-	17	23		13	10	0.0	0.0	0	0	0	0	3	0	0	0
2008	Baltimore	7 3	3	1		29		23	6	0.0	0.0	0	0	0	0	1	2	0	0
2009	Baltimore	2	2	Mar .		21	1	10	11	1.0	7.0	0	0	0	0	1	0	0	0
2010	Baltimore	2	2			13		9	4	1.0	10.0	0	0	0	0	0	1	0	0
2011	Baltimore	2	2	5		20		12	♦	0.0	0.0	0	0	0	0	1	0	0	0
2012	Baltimore	4	4	Y		51		29	22	0.0	0.0	0	0	0	0	1	0	0	0
Totals	348	21	21	28		236		146	90	2.0	17.0	2	54	50t	1	14	5	1	0

RAVENS DEFENSIVE RECORDS

RAVENS CAREER DEFENSIVE RECORDS (All-Time History)

(Alli-Tillie Tilotory)	
TACKLES	
1. Ray Lewis (1996-2012)	2,643
2. Terrell Suggs (2003-18)	
3. Kelly Gregg (2001-10)	
4. Ed Reed (2002-12)	661
5. C.J. Mosley (2014-18)	
INTERCEPTIONS	
1. Ed Reed (2002-12)	61
2. Ray Lewis (1996-2012)	
3. Chris McAlister (1999-2008)	26
FUMBLES RECOVERED	
1. Ray Lewis (1996-2012)	
2. Terrell Suggs (2003-18)	13
3. Ed Reed (2002-12)	10

TURNOVER MACHINE

MOST CAREER TAKEAWAYS BY A LINEBACKER (Since 1970 Merger)

Rk.	Player	Takeaways	INTs	FRs
1.	Jack Ham	53	32	21
2.	Ray Lewis	50	31	19*
3.	Stan White	48	34	14

^{*}Has 20-career overall FRs, but 1 came after teammate Jamie Sharper fumbled an INT that Lewis would then recover; thus, Lewis has 19 FR takeaways.

Impressively, LB Ray Lewis is the only player in NFL history to record at least 40 sacks and 30 INTs in a career.

NFL PLAYERS W/ 30+ SACKS & 25+ INTS (Since 1970 Merger)

Player	Games	Sacks	INIS
Ray Lewis (1996-2012)	228	41.5	31
Rodney Harrison (1994-2008)	186	30.5	34
William Thomas (1991-2001)	172	37.0	27

HALL OF FAMER ED REED



20 ED REED SAFETY HT: 5-11

COLLEGE: MIAMI (FL)

WT: 205

BORN: 9/11/78, ST. ROSE, LA GP/GS (PLAYOFFS): 174/169 (15/15)

HALL OF FAME: 2019 PRO BOWLS: 9

EXP. (NFL/RAVENS): 12/11
DRAFTED: 2002, First Round (24th Overall)

CAREER SNAPSHOT

- Reed's 64 career INTs rank seventh in NFL history, while his 1,590 INT return yards stand No. 1.
- Produced a Ravens' franchise-record 61 INTs for 1,541 return yards and 7 TDs.
- Posted an NFL-record 107-yard return TD (vs. Phi. 11/23/08), breaking the previous long of 106, which he set vs. Cle. (11/7/04).
- Reed's career INT return yard average of 24.8 yards ranks No. 2 in NFL history (min. 30 INTs). (Deion Sanders is first at 25.1.)
- Scored 14 TDs in his career (including playoffs) and became the first player in NFL history to score return TDs off a punt, blocked punt, INT and fumble recovery. (Ronde Barber is the second.)
- Posted 9 regular season defensive touchdowns during his Baltimore career. Reed's 9 "D-TDs" are the most in Ravens franchise history, while his 7 INT-TDs also rank first.
- Blocked 4 punts in his career, returning 3 for TDs (ties an NFL record).
- Reed tallied 12 multi-INT games (13 including playoffs), tied for the most in the Super Bowl Era (since 1966).
- Owns 9 career postseason INTs, tying the NFL playoff record shared by Charlie Waters, Bill Simpson & Ronnie Lott.
- Finished his career with 699 total tackles, 6 sacks, 154 passes defensed, 12 forced fumbles and 10 fumble recoveries. (His 661 total tackles as a Raven rank fourth in team history.)

KEY HONORS

- Pro Football Hall of Fame (2019)
- Super Bowl XLVII Champion
- Nine-time Pro Bowler (2003-04, 2006-12)
- Associated Press NFL Defensive Player of the Year (2004)
- PFW/PFWA NFL Defensive Player of the Year (2004)
- The Sporting News All-Decade Team (2000s)
- USA Today All-Decade Team (2000s)
- Five-time AP first-team All-Pro (2004, 2006-08, 2010)
- Three-time AP second-team All-Pro (2003, 2009, 2011)
- Six-time PFW/PFWA All-NFL (2003-04, 2006-08, 2010)
- The Sporting News All-Pro (2003-04, 2006, 2007, 2008, 2010)
- AFC Defensive Player of the Month (Dec. 2010; Dec. 2008; Nov. 2004)
- AFC Defensive Player of the Week (Week 16, 2010; Week 14, 2008; Week 12, 2008; Week 9, 2004)
- AFC Special Teams Player of the Week (Week 6, 2003)

NFL INTERCEPTION RETURN YARDS

S Ed Reed's 64 career interceptions rank seventh all time, while his 1,590 INT return yards stand No. 1. Reed also owns the second-best INT return average (24.8) in league history.

ALL-TIME NFL INTERCEPTION RETURN YARDS

Rk.	Player	G	INT	Yards	Avg.	LG	TD
1.	Ed Reed	174	64	1,590	24.8	107t	7
2.	Rod Woodson	238	71	1,483	20.9	98t	12
3.	Darren Sharper	205	63	1,412	22.4	99t	11
4.	Deion Sanders	188	53	1,331	25.1	93t	9
5.	Emlen Tunnell	167	79	1,282	16.2	55t	4
6.	Night Train Lane	157	68	1,207	17.8	80t	5
7.	Paul Krause	226	81	1,185	14.6	81	3

GOING THE DISTANCE

LONGEST INTERCEPTION RETURNS / NFL HISTORY

Rk.	Player	Yards	Date/Game
1.	Ed Reed	107t	11/23/08 vs. Phi.
2.	Ed Reed	106t	11/7/04 vs. Cle.
3.	Marcus Maye	104	10/7/18 vs. Den.
4.	Vencie Glenn	103t	11/29/87 vs. Den.
	Louis Oliver	103t	10/4/92 at Buf.

WHILE WITH THE RAVENS [2002-12]

While playing in Baltimore from 2002-12, Reed had 61 INTs for 1,541 return yards, the most among all NFL players during this span.

NFL INTERCEPTION (2002-12)	IS	NFL INT RETURN Y/ (2002-12)	ARDS
Rk. Player	INT	Rk. Player	Yards
1. Ed Reed	61	1. Ed Reed	1,541
Asante Samuel	50	Darren Sharper	1,143
3. Charles Woodson	44	3. DeAngelo Hall	789

DUAL INTERCEPTION GAMES

S Ed Reed registered 12 dual-INT games (13 including playoffs) during his career, tied for the most such performances among players in the Super Bowl Era (since 1966).

MOST GAMES WITH 2+ INTERCEPTIONS / SUPER BOWL ERA

Player	2+ INT Games
Ed Reed	12
Paul Krause	12
Johnny Robinso	n 12
Ronnie Lott	11

HALL OF FAMER ED REED

REGULAR SEASON

						TACKLES				SACKS			INTERCEPTIONS					FUMBLES					
Year	Team	GP	GS			TT		Solo	Asst.			No.	Yards	No.	Yards	LG	TD	PD		FF	FR	Yards	
2002	Baltimore	16	16			86	₩.	69	17			1.0	3.0	5	167	59	0	13		1	0	0	
2003	Baltimore	16	15			92		77	15			1.0	12.0	*7	132	54t	1	*19		1	0	0	
2004	Baltimore	16	_16		1	89		80	9			2.0	28.0	**9	**358	106t	1	*17		3	2	44	
2005	Baltimore	10	10			40		36	4			0.0	0.0	1	23	23	0	12		0	0	0	
2006	Baltimore	16	16	4 6	100	66		61	5	-		0.0	0.0	5	70	37	a 4.	16		1	1	32	
2007	Baltimore	16	16		•	45		36	9		47	0.0	0.0	*7	130	32	0	13		0	1	6	
2008	Baltimore	16	16		_	40		32	8			1.0	9.0	**9	*264	^107t	2	15	4	1	2	27	
2009	Baltimore	12	12			54	M.	50	4			0.0	0.0	3	111	52t	1	6		3	1	13	
2010	Baltimore	10	10		4	39		29	10			0.0	0.0	**8	**183	44	0	*16		1	0	0	
2011	Baltimore	16	16			52		44	8			1.0	4.0	3	25	16	0	8		1	0	0	
2012	Baltimore	16	10	a,		58		49	9			0.0	0.0	*4	78	34t	1	15		0	*3	31	
2013	Hou./NYJ	14	10			38		27	11	100		0.0	0.0	3	49	25	0	4		0	0	0	
Totals		174	169	1 A	4	699		590	109			6.0	56.0	#64	^1,590	^107t	7	154		12	10	153	

^NFL RECORD

#FRANCHISE RECORD (61 WITH THE RAVENS) **LED NFL

*LED TEAM

SPECIAL TEAMS TACKLES (8): 2002 (8)

CAREER SINGLE-GAME HIGHS [REGULAR SEASON]

Total Tackles: 14 (9/7/03 at Pit.)

Sacks:

1 6 times (last: 10/2/11 vs. NYJ) Forced Fumbles:

1 12 times (last: 10/2/11 vs. NYJ) Passes Defensed:

5 (11/28/10 vs. TB)

Solo Tackles:

10 2 times (last: 11/16/03 at Mia.)

INTs:

2 12 times (last: 9/11/11 vs. Pit.) Fumble Recoveries:

1 10 times (last: 12/2/12 vs. Pit.)



Additional Statistics: Returned 29 punts for 204 yards, including 1 return for a 63-yard TD (9/10/07 at Cin.)...Returned a fumble recovery (which he forced) 22 yards for a TD (10/10/04 at Was.)...Posted a safety on 10/1/06 vs. SD...Returned a fumble recovery (which he forced) 22 yards for a TD (12/7/08 vs. Was.)

Punt Blocks: Blocked 4 punts in his career, returning 3 for TDs (tied for NFL record): 9/30/02 vs. Den., first punt block in franchise history; 11/24/02 vs. Ten., returned 11 yards for a TD; 10/12/03 at Ari., returned 22 yards for a TD; 11/23/03 vs. Sea., returned 16 yards for a TD.

PLAYOFFS

					TACKLES		SA	CKS		INTER	FUMBLES					
Year	Team	GP	GS	TT	Solo	Asst.	No.	Yards	No.	Yards	LG	TD	PD	FF	FR	Yards
2003	Baltimore	1	1	3	3	0	0.0	0.0	1	23	23	0	2	0	0	0
2006	Baltimore	1	1	2	2	0	0.0	0.0	2	0	0	0	3	0	0	0
2008	Baltimore	3	3	7	6	1	0.0	0.0	2	76	64t	1	3	0	0	0
2009	Baltimore	2	2	6	3	3	0.0	0.0	2	63	38	0	3	0	0	0
2010	Baltimore	2	2	7	6	1	0.0	0.0	0	0	0	0	0	0	- 1	0
2011	Baltimore	2	2	10	9	1	0.0	0.0	1	0	0	0	6	0	0	0
2012	Baltimore	4	4	15	14	1	0.0	0.0	1	6	6	0	3	0	0	0
Totals		15	15	50	43	7	0.0	0.0	9	168	64t	1	20	0	1	0

PLAYOFF BALLHAWK

S Ed Reed tallied 9 INTs in 15 career playoff games, tying for the most all time. Reed's 168 return yards stand fourth all time, while he also posted 50 tackles (43 solo) and 20 PD in postseason play.

POSTSEASON INTERCEPTION LEADERS (NFL History)

Rk.	Player	INT	Yards	TDs	Games
1.	Ed Reed	9	168	1	15
	Ronnie Lott	9	187	2	11
	Bill Simpson	9	149	1	6
	Charlie Waters	9	124	Ω	10

REED'S CAREER TOUCHDOWNS [14 OVERALL]

Date/Game	Result	Touchdown
09/10/12 vs. Cin.	W	34-yard INT return
10/11/09 vs. Cin.	L	52-yard INT return
1/4/09 at Mia. (WC)	W	64-yard INT return
12/7/08 vs. Was.	W	22-yard FR return
11/23/08 vs. Phi.	W	107-yard INT return (NFL record)
9/21/08 vs. Cle.	W	32-yard INT return
9/10/07 at Cin.	L	63-yard punt return
11/5/06 vs. Cin.	W	25-yard INT return
11/7/04 vs. Cle.	W	106-yard INT return
10/10/04 at Was.	W	22-yard FR return
11/23/03 vs. Sea.	W	16-yard punt block return
10/12/03 at Ari.	W	22-yard punt block return
9/14/03 vs. Cle.	W	54-yard INT return
11/24/02 vs. Ten.	W	11-yard punt block return

ALL-TIME TRADES

MARCH 12, 1996

Traded 1997 fourth-round pick to Seattle for G Jeff Blackshear.

FEBRUARY 14, 1997

Traded T Tony Jones to Denver for Broncos 1997 second-round pick (S Kim Herring).

AUGUST 24, 1997

Traded 1998 seventh-round pick to Pittsburgh for OL Bernard Dafney.

AUGUST 24, 1997

Traded 1999 seventh-round pick to Philadelphia for G Ben Cavil.

FEBRUARY 14, 1998

Traded 1998 third- and fourth-round picks to Indianapolis for QB Jim Harbaugh and Colts 1998 fourth-round pick.

FEBRUARY 18, 1998

Traded 1999 third-round pick to Tampa Bay for RB Errict Rhett.

MARCH 22, 1999

Traded 1999 third-round pick and conditional 2000 fifth-round pick to Detroit for QB Scott Mitchell.

MARCH 30, 1999

Traded 1999 sixth-round pick to New England for TE Lovett Purnell.

APRIL 17, 1999

Traded 1999 fifth-round pick and 2000 seventh-round pick to St. Louis for QB Tony Banks.

MARCH 16, 2004

In a three-team trade, the Ravens sent a second-round pick to the 49ers in exchange for WR Terrell Owens (3/3), then reached a settlement prior to arbitration when Baltimore acquired a fifth-round compensatory pick from Philadelphia, reacquired the original second-round pick, and the Eagles acquired Owens.

APRIL 25, 2004

Traded fourth-round pick to Jacksonville for WR Kevin Johnson.

JUNE 8, 2006

Traded 2007 fourth-round draft pick (128th overall) to Tennessee for QB Steve McNair.

JUNE 19, 2006

Traded 2007 conditional draft pick to Indianapolis for S Gerome Sapp.

MARCH 9, 2007

Traded three draft picks (third and seventh in 2007; third in 2008) to Buffalo for RB Willis McGahee, who signed a six-year deal with the Ravens.

APRIL 27, 2008

Traded 2008 fourth-round draft pick (125th overall) to Oakland for CB Fabian Washington.

MARCH 5, 2010

Traded 2010 third- and fourth-round draft picks to Arizona for WR Anguan Boldin and a 2010 fifth-round draft choice.

SEPTEMBER 1, 2010

Traded 2011 conditional draft pick to Seattle for CB Josh Wilson. (Trade yielded a fifthround choice for the Seahawks.)

AUGUST 12, 2011

Traded a 2012 fourth-round draft pick to Buffalo for WR Lee Evans.

MARCH 11, 2013

Traded WR Anquan Boldin to San Francisco for a 2013 sixth-round draft choice.

MAY 9, 2013

Traded a conditional 2014 draft choice to Indianapolis in exchange for G/C A.Q. Shipley.

AUGUST 21, 2013

Traded WR/RS David Reed to Indianapolis in exchange for RB Delone Carter.

OCTOBER 3, 2013

Traded a 2014 fourth- and fifth-round pick to Jacksonville in exchange for T Eugene Monroe.

OCTOBER 21, 2013

Traded T Bryant McKinnie to Miami in exchange for a conditional 2015 draft choice.

MARCH 26, 2014

Traded a 2015 draft pick to Tampa Bay in exchange for C Jeremy Zuttah.

MARCH 10, 2015

Traded DT Haloti Ngata and a 2015 seventhround draft choice to Detroit for 2015 fourthand fifth-round draft picks.

APRIL 1. 2015

Traded C/G Gino Gradkowski and a 2016 fifthround draft choice to Denver in exchange for a 2016 fourth-round pick.

SEPTEMBER 5, 2015

Traded C Nick Easton to the San Francisco 49ers in exchange for a 2016 conditional draft pick.

SEPTEMBER 21, 2015

Traded a 2016 seventh-round draft choice to Miami in exchange for CB Will Davis.

OCTOBER 3, 2015

Traded a conditional draft pick to St. Louis in exchange for WR Chris Givens.

MARCH 15, 2017

Traded C Jeremy Zuttah and a 2017 sixth-round pick to San Francisco in exchange for a 2017 sixth-round choice.

APRIL 4, 2017

Traded DT Timmy Jernigan and the 99th-overall selection (a third-round compensatory choice) in the 2017 NFL Draft to Philadelphia in exchange for the 74th-overall pick in the 2017 draft.

SEPTEMBER 1. 2017

Traded a 2018 conditional seventh-round draft pick to Arizona in exchange for G/C Tony Bergstrom.

SEPTEMBER 2, 2017

Traded an undisclosed draft pick to Jacksonville in exchange for C Luke Bowanko.

AUGUST 28, 2018

Traded OLB Kamalei Correa to Tennessee to obtain a 2019 sixth-round draft choice.

OCTOBER 30, 2018

Traded a future draft pick to Green Bay in exchange for RB/WR Ty Montgomery.

MARCH 13, 2019

Traded QB Joe Flacco to Denver in exchange for a 2019 fourth-round draft choice.

AUGUST 5. 2019

Traded G Alex Lewis to the NY Jets for a 2020 seventh-round draft pick.

AUGUST 11, 2019

Traded K/P Kaare Vedvik to Minnesota in exchange for a 2020 fifth-round draft pick.

AUGUST 28, 2019

Traded G/T Jermaine Eluemunor to New England in exchange for a 2020 fourth-round draft pick.

OCTOBER 15, 2019

Traded LB Kenny Young and a 2020 fifthround draft pick to the LA Rams in exchange for CB Marcus Peters.

MARCH 18, 2020

Traded TE Hayden Hurst and a 2020 fourthround draft choice to Atlanta in exchange for second- and fifth-round selections in the 2020 draft.

MARCH 19, 2020

Traded a 2020 fifth-round draft choice to Jacksonville in exchange for DE Calais Campbell.

MARCH 20, 2020

Traded DE Chris Wormley and a seventhround pick in the 2021 draft to Pittsburgh in exchange for a fifth-round pick in 2021.

OCTOBER 22, 2020

Traded a 2021 third-round pick and a conditional 2022 pick to Minnesota in exchange for OLB Yannick Ngakoue.

MARCH 18, 2021

Traded a conditional 2022 pick to Jacksonville in exchange for TE Josh Oliver.

APRIL 23, 2021

Traded T Orlando Brown Jr., a 2021 secondround pick and a 2022 sixth-round pick to Kansas City in exchange for a 2021 firstround pick, 2021 third-round pick, 2021 fourth-round pick and 2022 fifth-round pick.

ALL-TIME AP HONORS


ASSOCIATED PRESS PLAYERS & COACHES OF THE YEAR




LB Peter Boulware – 1997 Defensive Rookie of the Year



LB Ray Lewis – 2000 & 2003 Defensive Player of the Year



RB Jamal Lewis – 2003 Offensive Player of the Year



S Ed Reed – 2004 Defensive Player of the Year



OLB Terrell Suggs – 2003 DROY & 2011 Def. Player of the Year



QB Lamar Jackson – 2019 Unanimous NFL MVP



John Harbaugh – 2019 NFL Coach of the Year



Greg Roman – 2019 NFL Asst. Coach of the Year

ASSOCIATED PRESS ALL-PRO HONOREES

Year	Player	Team	Year	Player	Team	Year	Player	Team
1997	T Jonathan Ogden	First	2006	FB Övie Mughelli	Second	2012	RS Jacoby Jones	First
1998	RS Jermaine Lewis	First	2006	T Jonathan Ogden	Second	2012	FB Vonta Leach	First
1998	LB Ray Lewis	Second	2006	S Ed Reed	First	2012	DT Haloti Ngata	Second
1998	T Jonathan Ogden	Second	2006	LB Bart Scott	Second	2012	G Marshal Yanda	Second
1999	LB Peter Boulware	Second	2006	K Matt Stover	Second	2013	K Justin Tucker	First
1999	LB Ray Lewis	First	2006	LB Adalius Thomas	First	2014	OLB Elvis Dumervil	First
1999	T Jonathan Ogden	Second	2007	S Ed Reed	First	2014	LB C.J. Mosley	Second
2000	DT Sam Adams	Second	2008	LB Ray Lewis	First	2014	DT Haloti Ngata	Second
2000	DE Rob Burnett	Second	2008	FB Le'Ron McClain	First	2014	G Marshal Yanda	First
2000	LB Ray Lewis	First	2008	DT Haloti Ngata	Second	2015	P Sam Koch	Second
2000	T Jonathan Ogden	First	2008	S Ed Reed	First	2015	G Marshal Yanda	First
2000	K Matt Stover	First	2008	LB Terrell Suggs	Second	2016	LB Zachary Orr	Second
2000	S Rod Woodson	Second	2009	LB Ray Lewis	First	2016	K Justin Tucker	First
2001	RS Jermaine Lewis	Second	2009	FB Le'Ron McClain	Second	2016	G Marshal Yanda	Second
2001	LB Ray Lewis	First	2009	DT Haloti Ngata	Second	2017	LB C.J. Mosley	Second
2001	T Jonathan Ogden	Second	2009	S Ed Reed	Second	2017	K Justin Tucker	Second
2002	T Jonathan Ogden	First	2009	RB Ray Rice	Second	2018	K Justin Tucker	First
2003	TE Todd Heap	Second	2010	K Billy Cundiff	First	2018	LB C.J. Mosley	Second
2003	RB Jamal Lewis	First	2010	LB Ray Lewis	Second	2018	G Marshal Yanda	Second
2003	LB Ray Lewis	First	2010	DT Haloti Ngata	First	2019	CB Marlon Humphrey	First
2003	CB Chris McAlister	First	2010	S Ed Reed	First	2019	QB Lamar Jackson	First
2003	T Jonathan Ogden	First	2011	FB Vonta Leach	First	2019	CB Marcus Peters	First
2003	S Ed Reed	Second	2011	DT Haloti Ngata	First	2019	T Ronnie Stanley	First
2004	LB Ray Lewis	First	2011	S Ed Reed	Second	2019	K Justin Tucker	First
2004	CB Chris McAlister	Second	2011	RB Ray Rice	Second	2019	G Marshal Yanda	Second
2004	T Jonathan Ogden	Second	2011	LB Terrell Suggs	First	2020	LS Morgan Cox	First
2004	S Ed Reed	First	2011	G Marshal Yanda	Second	2020	K Justin Tucker	Second

ALL-TIME HONORS

AFC PLAYERS	OF THE	MONTH
Honor	Vear	Month

Year	Month	Player	Honor	Year	Month	Player	Honor
1997	Sept.	K Matt Stover	Special Teams	2010	Nov.	LB Terrell Suggs	Defense
1998	Sept.	PR Jermaine Lewis	Special Teams	2010	Dec.	S Ed Reed	Defense
2000	Sept.	DE Rob Burnett	Defense	2011	Dec.	LB Terrell Suggs	Defense
2000	Nov.	K Matt Stover	Special Teams	2012	Nov.	RS Jacoby Jones	Special Teams
2000	Dec.	KR/PR Jermaine Lewis	Special Teams	2013	Nov.	K Justin Tucker	Special Teams
2003	Nov.	LB Ray Lewis	Defense	2014	Nov.	K Justin Tucker	Special Teams
2003	Dec.	RB Jamal Lewis	Offense	2016	Sept.	K Justin Tucker	Special Teams
2004	Oct.	KR/PR B.J. Sams	Special Teams	2017	Nov.	K Justin Tucker	Special Teams
2004	Nov.	S Ed Reed	Defense	2018	Sept.	K Justin Tucker	Special Teams
2006	Sept.	LB Bart Scott	Defense	2018	Nov.	K Justin Tucker	Special Teams
2006	Sept.	K Matt Stover	Special Teams	2019	Oct.	K Justin Tucker	Special Teams
2008	Dec.	S Ed Reed	Defense	2019	Nov.	QB Lamar Jackson	Offense

NFL ROOKIES OF THE MONTH

Year	Month	Player	Honor	Year	Month	Player	Honor
1997	Sept.	LB Peter Boulware	Defense	2009	Dec./Jan.	T Michael Oher	Offense
2000	Nov.	RB Jamal Lewis	Offense	2014	Oct.	LB C.J. Mosley	Defense
2003	Sept.	OLB Terrell Suggs	Defense	2014	Dec.	LB C.J. Mosley	Defense
2008	Nov.	QB Joe Flacco	Offense	2018	Dec.	QB Lamar Jackson	Offense

AFC PLAYER OF THE WEEK HONDRS

Year Wk. Player Honor Year Wk. Player Honor Year Wk. Player 1996 1 LB Ray Lewis Def. 2004 7 CB Deion Sanders Def. 2012 16 RB Ray Rice 1996 5 RB Earnest Byner Off. 2004 9 S Ed Reed Def. 2013 10 K Justin Tucker 1996 9 QB Vinny Testaverde Off. 2004 10 QB/P Kordell Stewart ST 2013 12 K Justin Tucker 1996 14 WR Derrick Alexander Off. 2004 14 QB Kyle Boller Off. 2013 15 K Justin Tucker 1997 9 LB Ray Lewis Def. 2005 11 K Matt Stover ST 2014 3 K Justin Tucker 1997 15 WR/RS Jermaine Lewis ST 2005 13 OLB Terrell Suggs Def. 2014 6 QB Joe Flacco 1998 2	
1996 1 LB Ray Lewis Def. 2004 7 CB Deion Sanders Def. 2012 16 RB Ray Rice 1996 5 RB Earnest Byner Off. 2004 9 S Ed Reed Def. 2013 10 K Justin Tucker 1996 9 QB Vinny Testaverde Off. 2004 10 QB/P Kordell Stewart ST 2013 12 K Justin Tucker 1996 14 WR Derrick Alexander Off. 2004 14 QB Kyle Boller Off. 2013 15 K Justin Tucker 1997 9 LB Ray Lewis Def. 2005 11 K Matt Stover ST 2014 3 K Justin Tucker 1997 15 WR/RS Jermaine Lewis ST 2005 13 OLB Terrell Suggs Def. 2014 6 QB Joe Flacco 1998 2 CB Rod Woodson Def. 2006 1 LB Ray Lewis Def. 2014 10 RB Justin Forsett 1998 4	Honor
1996 5 RB Earnest Byner Off. 2004 9 S Ed Reed Def. 2013 10 K Justin Tucker 1996 9 QB Vinny Testaverde Off. 2004 10 QB/P Kordell Stewart ST 2013 12 K Justin Tucker 1996 14 WR Derrick Alexander Off. 2004 14 QB Kyle Boller Off. 2013 15 K Justin Tucker 1997 9 LB Ray Lewis Def. 2005 11 K Matt Stover ST 2014 3 K Justin Tucker 1997 15 WR/RS Jermaine Lewis ST 2005 13 OLB Terrell Suggs Def. 2014 6 QB Joe Flacco 1998 2 CB Rod Woodson Def. 2006 1 LB Ray Lewis Def. 2014 10 RB Justin Forsett 1998 4 RB Priest Holmes Off. 2006 10 DE Trevor Pryce ST 2014 12 RB Justin Forsett	Off.
1996 14 WR Derrick Alexander Off. 2004 14 QB Kyle Boller Off. 2013 15 K Justin Tucker 1997 9 LB Ray Lewis Def. 2005 11 K Matt Stover ST 2014 3 K Justin Tucker 1997 15 WR/RS Jermaine Lewis ST 2005 13 OLB Terrell Suggs Def. 2014 6 QB Joe Flacco 1998 2 CB Rod Woodson Def. 2006 1 LB Ray Lewis Def. 2014 10 RB Justin Forsett 1998 4 RB Priest Holmes Off. 2006 10 DE Trevor Pryce ST 2014 12 RB Justin Forsett	ST
1997 9 LB Ray Lewis Def. 2005 11 K Matt Stover ST 2014 3 K Justin Tucker 1997 15 WR/RS Jermaine Lewis ST 2005 13 OLB Terrell Suggs Def. 2014 6 ΩB Joe Flacco 1998 2 CB Rod Woodson Def. 2006 1 LB Ray Lewis Def. 2014 10 RB Justin Forsett 1998 4 RB Priest Holmes Off. 2006 10 DE Trevor Pryce ST 2014 12 RB Justin Forsett	ST
199715WR/RS Jermaine LewisST200513OLB Terrell SuggsDef.20146QB Joe Flacco19982CB Rod WoodsonDef.20061LB Ray LewisDef.201410RB Justin Forsett19984RB Priest HolmesOff.200610DE Trevor PryceST201412RB Justin Forsett	ST
1998 2 CB Rod Woodson Def. 2006 1 LB Ray Lewis Def. 2014 10 RB Justin Forsett 1998 4 RB Priest Holmes Off. 2006 10 DE Trevor Pryce ST 2014 12 RB Justin Forsett	ST
1998 4 RB Priest Holmes Off. 2006 10 DE Trevor Pryce ST 2014 12 RB Justin Forsett	Off.
	Off.
1998 4 KR Jermaine Lewis ST 2006 11 RS B.J. Sams ST 2014 14 OLB Elvis Dumervil	Off.
1998 10 DE Michael McCrary Def. 2006 17 CB Chris McAlister Def. 2015 4 K Justin Tucker	ST
1999 3 LB Peter Boulware Def. 2007 3 WR/RS Yamon Figurs ST 2015 8 K Justin Tucker	ST
1999 11 K Matt Stover ST 2007 6 K Matt Stover ST 2015 12 S Will Hill III	ST
1999 13 DE Michael McCrary Def. 2008 7 OLB Terrell Suggs Def. 2016 2 DE Lawrence Guy	ST
1999 14 WR Qadry Ismail Off. 2008 9 QB Joe Flacco Off. 2016 12 K Justin Tucker	ST
1999 16 K Matt Stover ST 2008 10 LB Ray Lewis Def. 2017 11 OLB Matthew Judo	
2000 1 DE Rob Burnett Def. 2008 12 S Ed Reed Def. 2017 12 P Sam Koch	ST
2000 2 QB Tony Banks Off. 2008 14 S Ed Reed Def. 2017 13 S Eric Weddle	Def.
2000 5 S Rod Woodson Def. 2008 16 P Sam Koch ST 2017 15 P Sam Koch	ST
2000 6 K Matt Stover ST 2009 3 LB Brendon Ayanbadejo Def. 2018 3 K Justin Tucker	ST
2000 16 LB Jamie Sharper Def. 2009 15 CB Domonique Foxworth Def. 2018 6 OLB Za'Darius Smi	
2000 17 WR/RS Jermaine Lewis ST 2009 17 RB Willis McGahee Off. 2018 12 RS Cyrus Jones	ST
2001 3 S Corey Harris Def. 2010 3 WR Anquan Boldin Off. 2018 16 ILB Patrick Onwua	
2001 8 K Matt Stover ST 2010 9 DT Haloti Ngata Def. 2018 17 K Justin Tucker	ST
2001 12 DE Adalius Thomas Def. 2010 14 WR/RS David Reed ST 2019 1 ΩB Lamar Jackson	
2001 15 LB Ray Lewis Def. 2010 15 RB Ray Rice Off. 2019 5 K Justin Tucker	ST
2001 17 LB Peter Boulware Def. 2010 16 S Ed Reed Def. 2019 6 K Justin Tucker	ST
2002 4 LB Ray Lewis Def. 2011 1 OLB Terrell Suggs Def. 2019 9 QB Lamar Jackson	
2002 4 CB Chris McAlister ST 2011 3 LB Ray Lewis Def. 2019 10 QB Lamar Jackson	
2002 10 WR/RS Lamont Brightful ST 2011 4 LB Jarret Johnson Def. 2019 12 QB Lamar Jackson	
2002 12 LB Ed Hartwell Def. 2011 11 WR Torrey Smith Off. 2019 15 QB Lamar Jackson	
2002 13 S Chad Williams Def. 2011 12 OLB Terrell Suggs Def. 2020 1 QB Lamar Jackson	
2003 2 RB Jamal Lewis Off. 2011 13 RB Ray Rice Off. 2020 5 LB Patrick Queen	Def.
2003 6 S Ed Reed ST 2011 14 OLB Terrell Suggs Def. 2020 6 DE Calais Campbel	
2003 12 QB Anthony Wright Off. 2011 17 RB Ray Rice Off. 2020 14 QB Lamar Jackson	off.
2003 16 RB Jamal Lewis Off. 2012 1 QB Joe Flacco Off.	
2003 17 LB Ray Lewis Def. 2012 6 RS Jacoby Jones ST	

387

RAVENS PRO BOWLERS

			Mark 1				140
1996		2004		2011		2018	
QB	Vinny Testaverde	Т	Jonathan Ogden	G	Ben Grubbs	LB	C.J. Mosley
S	Eric Turner	LB	Ray Lewis	FB	Vonta Leach	S	Eric Weddle
O	Life fairier	CB	Chris McAlister	LB	Ray Lewis	DT	Brandon Williams
1997		S	Ed Reed	DT	Haloti Ngata	G	Marshal Yanda
	Day Lauria					u u	Iviai Siiai Tallua
LB	Ray Lewis	LB	Terrell Suggs	S	Ed Reed*	0040	
Т	Jonathan Ogden			RB	Ray Rice*	2019	
		2005		OLB	Terrell Suggs*	TE	Mark Andrews
1998		T	Jonathan Ogden	G	Marshal Yanda	T	Orlando Brown Jr.
LB	Peter Boulware	· //	oonaman ogaan	* Ree	d (injury), Rice (family matter)	LS	Morgan Cox
RS	Jermaine Lewis	2006		and	Suggs (injury) did not play.	CB	Marlon Humphrey
LB	Ray Lewis	T	Jonathan Ogden*			RB	Mark Ingram II
DE	Michael McCrary	LB	Ray Lewis*	2012		QB	Lamar Jackson
Τ	Jonathan Ogden	CB	Chris McAlister	RS	Jacoby Jones	OLB	Matthew Judon
ST	Bennie Thompson	QB	Steve McNair*	FB	Vonta Leach	CB	Marcus Peters*
				DT	Haloti Ngata	FB	Patrick Ricard
1999		S	Ed Reed	S	Ed Reed	Т	Ronnie Stanley
LB	Peter Boulware	LB	Bart Scott	RB	Ray Rice	S	Earl Thomas III
LB	Ray Lewis	LB	Terrell Suggs	G	Marshal Yanda	K	Justin Tucker
DE	Michael McCrary	LB	Adalius Thomas	J	maronar randa	G	Marshal Yanda
T	Jonathan Ogden		(toe) went to the Pro Bowl	2013		_	eters (injured) did not play.
Š	Rod Woodson		ot play; Scott went instead	DT	Haloti Ngata		Ravens tied (Dallas in 2007)
O	1100 110003011		(hand); QB Vince Young) went in lieu of McNair.	OLB	Terrell Suggs		NFL's most-ever selections
2000		(1011.	, went in nea or wiordin.	K	Justin Tucker		on a Pro Bowl roster.
DT	Sam Adams	2007		G	Marshal Yanda		
		Z007	Jonathan Ogden	u	Iviai Silai Tallua	2020	
LB	Ray Lewis	LB	Ray Lewis	201/		T	Orlando Brown Jr.
T	Jonathan Ogden	RB	Willis McGahee	2014		DE	Calais Campbell
K	Matt Stover	S		OLB	Elvis Dumervil	LS	Morgan Cox
S	Rod Woodson	3	Ed Reed	RB	Justin Forsett	CB	Marlon Humphrey
0004		2000	* * 6	LB	C.J. Mosley	OLB	Matthew Judon
2001		2008	D. I. A. I. I.	G	Marshal Yanda	FB	Patrick Ricard
DT	Sam Adams	ST	Brendon Ayanbadejo			K	Justin Tucker
RS	Jermaine Lewis	LB	Ray Lewis	2015			
LB	Ray Lewis	FB	Le'Ron McClain	LS	Morgan Cox		020 Pro Bowl was not played
T	Jonathan Ogden	S	Ed Reed	OLB	Elvis Dumervil	due	to the COVID-19 pandemic.)
TE	Shannon Sharpe	LB	Terrell Suggs	Р	Sam Koch		
S	Rod Woodson			G	Marshal Yanda		
		2009					
2002		LB	Ray Lewis	2016		<u> </u>	
Т	Jonathan Ogden	FB	Le'Ron McClain	LS	Morgan Cox	M	OST PRO BOWLS
LB	Peter Boulware	DT	Haloti Ngata	FB	Kyle Juszczyk		RAVENS HISTORY
TE	Todd Heap	S	Ed Reed*	LB	C.J. Mosley*		_ewis* 13
	·	RB	Ray Rice	K	Justin Tucker	lona	than Ogden*11
2003		* Reed (i	njured hip/ankle) did not play.	S	Eric Weddle		ed* 9
LB	Peter Boulware			Ğ	Marshal Yanda		hal Yanda 8
TE	Todd Heap	2010		Č	Jeremy Zuttah	Terre	Il Suggs7
RB	Jamal Lewis	K	Billy Cundiff	_	y (calf injury) did not play.	Halot	i Ngata5
LB	Ray Lewis	LB	Ray Lewis	1410316	, wan mary and not play.		Boulware4
CB	Chris McAlister	DT	Haloti Ngata	2017			Jan Cox4
T	Jonathan Ogden	S	Ed Reed*	LB	C.J. Mosley	C.I.	Mosley 4
S	Ed Reed	OLB	Terrell Suggs	OLB	Terrell Suggs	Justi.	n Tucker4
ST	Adalius Thomas		death in family) did not play.	S	Eric Weddle		Football Hall of Famer
		neeu (C	ioaan in rannisy ulu not play.	3	LIIC VVEUUIE	- 710	rootball hall of Famer
Note	: Tied (Kansas City) for the						

Note: Tied (Kansas City) for the NFL's most selections in 2003.

RING OF HONOR & WALTER PAYTON MAN OF THE YEAR

The Ravens' Ring of Honor, presented by Meritage Jewelers, salutes special inductees at M&T Bank Stadium with banners. Each member is recognized for his extraordinary contributions to the NFL, the Ravens and the Baltimore community.



2019 HC BRIAN BILLICK Sept. 30 vs. Cleveland



2008 T JONATHAN OGDEN Oct. 26 vs. Oakland



2015 S ED REED Nov. 22 vs. St. Louis



2006 LB PETER BOULWARE Nov. 5 vs. Cincinnati

Upcoming Inductees: In 2021, DT Haloti Ngata is scheduled for induction, and G Marshal Yanda will

follow in 2022.



2014 TE TODD HEAP *Sept. 28 vs. Carolina*



2004 DE MICHAEL McCRARY Oct. 4 vs. Kansas City



2013 LB RAY LEWIS Sept. 22 vs. Houston



2003 OWNER ART MODELL Dec. 28 vs. Pittsburgh

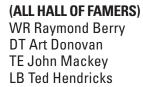


2012 RB JAMAL LEWISSept. 9 vs. Cleveland



2002
EIGHT BALTIMORE COLTS

QB Johnny Unitas
RB Lenny Moore
DE Gino Marchetti
OT Jim Parker
Oct. 20 vs. Jacksonville





2011 K MATT STOVER *Nov. 20 vs. Cincinnati*



2000 RB EARNEST BYNER Nov. 26 vs. Cleveland

WALTER PAYTON MAN OF THE YEAR



The Walter Payton NFL Man of the Year Award recognizes an NFL player for his excellence on and off the field. The award was established in 1970 and then renamed in 1999 after the late Hall of Fame Chicago Bears running back, Walter Payton. Each team nominates one player who has had a significant positive impact on his community. In 2011, Ravens C Matt Birk (left) won the prestigious NFL honor.

2020 - Bradley Bozeman

2019 - Brandon Carr

2018 - Brandon Carr

2017 - Beniamin Watson

2016 - Steve Smith Sr.

2015 - Steve Smith Sr.

2014 - Torrey Smith

2013 - Torrey Smith

2012 - Anguan Boldin

2011 - Matt Birk

(NFL Man of the Year)

2010 - Anguan Boldin

2009 - Ed Reed

2008 - Ray Lewis

2007 - Ray Lewis

2006 - Ray Lewis

2005 - Edwin Mulitalo

2004 - Ray Lewis

2003 - Ray Lewis

2002 - Jonathan Ogden

2001 - Michael McCrary

12	Abney, Derek (WR/RS) Kentucky, 2004	24	Brady, Donny (DB)
95	Adams, Sam (DT)Texas A&M, 2000-01	67	
43	Adams, Vashone (S) Eastern Michigan, 1996	88	Breeland, Jake (TE)
16	Adeboyejo, Quincy (WR)Mississippi, 2017-18	22	
51	Adeoye, Aaron (OLB) Southeast Missouri State, 2020	57	Brigance, O.J. (LB)Rice, 2000
11	Aiken, Kamar (WR) Central Florida, 2014-16	45	Brightful, Lamont (RS) E. Washington, 2002-03
50	Alaka, Otaro (LB)Texas A&M, 2019-20	16	Britton, Eddie (WR)Central State (OH), 1997
82	Alexander, Derrick (WR)Michigan, 1996-97	44	Brookins, Jason (RB)Lane College, 2000-01
35	Allen, Anthony (RB) Georgia Tech, 2011-12	77	Brooks, Ethan (T) Williams College, 2002-04
37	Allen, Javorius (RB)Southern California, 2015-18	17	Brooks, Nate (DB) North Texas, 2020
-	Allen Tarm (DD)		
29	Allen, Terry (RB)	31	Brooks, Terrence (S) Florida State, 2014-15
38	Ali, Charles (FB) Arkansas-Pine Bluff, 2009	59	Brown, Arthur (LB) Kansas State, 2013-15
66	Anderson, Bennie (OL) Tennessee State, 2001-04	23	Brown, Chykie (CB) Texas, 2011-14
14	Anderson, Derek (QB)Oregon State, 2005	51	Brown, Cornell (LB) VA Tech, 1997-2000, 2002-04
38	Anderson, Mike (RB)	18	Brown, Curtis (WR) Alabama, 1996
79	Anderson, Willie (T) Auburn, 2008	83	Brown, Daniel (WR/TE)James Madison, 2015-16
89	Andrews, Mark (TE)Oklahoma, 2018-20	60	Brown, Jason (G/C) North Carolina, 2005-08
88	Armour, Justin (WR) Stanford, 1999	13	Brown, John (WR) Pittsburg State, 2018
35	Arrington, Kyle (CB)	69	
			Brown, Leon (G)
70	Arvie, Herman (OL)	14	Brown, Marlon (WR)
74	Atkins, James (OL)SW Louisiana, 1997-99	15	Brown, Marquise (WR)Oklahoma, 2019-20
23	Averett, Anthony (CB) Alabama, 2018-20	31	Brown, Omar (S) Marshall, 2012-13
51	Ayanbadejo, Brendon (LB) UCLA, 2008-12	78	Brown, Orlando (T) S. Carolina St., 1996-98, 2003-05
30	Ayanbadejo, Obafemi (FB) San Diego State, 1999-2001	78	Brown Jr., Orlando (T) Oklahoma, 2018-20
56	Babin, Jason (OLB) Western Michigan, 2015	47	Brown, Ricky (LB) Boston College, 2012
35	Bailey, Robert (DB) Miami (FL), 2000	88	Bryant, Dez (WR) Oklahoma State, 2020
86	Bajema, Billy (TE)Oklahoma State, 2012-13	49	Bryant, D.J. (LB)James Madison, 2013
23	Baldwin, Randy (RB) Mississippi, 1996		
_	Daily Tany (DD) Mississippi, 1990	10	Bulger, Mark (QB)
12	Banks, Tony (QB) Michigan State, 1999-2000	54	Burgess, Prescott (LB)Michigan, 2007-11
94	Bannan, Justin (DT)	90	Burnett, Rob (DE) Syracuse, 1996-2001
80	Bannister, Alex (WR) Eastern Kentucky, 2006	85	Burrough, Jonathan (TE) New Mexico, 2001
50	Barnes, Antwan (LB) Florida International, 2007-09	17	Butler, Jeremy (WR)Tennessee-Martin, 2014-15
28	Baxter, Gary (DB)	38	Butler, Robb (DB) Robert Morris, 2005
12	Beck, John (QB)BYU, 2009	21	Byner, Earnest (RB) East Carolina, 1996-97
28	Bethel, Justin (CB) Presbyterian, 2019	57	Bynes, Josh (LB)
70	Bergstrom, Tony (G/T)	25	Byrdsong, Shawn (DB) Mississippi State, 2002
76	Bernstein, Alex (OL)	56	Caldwell, Mike (LB) Middle Tennessee State, 1996
28	Berry, Damien (RB)	12	Campanaro, Michael (WR)Wake Forest, 2014-17
			Campanato, Michael (VVn)
45	Beyer, Brennen (OLB) Michigan, 2015-16		Campbell, Calais (DE) Miami (FL), 2020
68	Bilukidi, Christo (DT)		Canady, Maurice (CB)Virgina, 2016-19
77	Birk, Matt (C)Harvard, 2009-12	99	Canty, Chris (DE)
89	Bishop, Harold (TE) LSU, 1996	39	Carr, Brandon (CB)Grand Valley State, 2017-19
69	Blackshear, Jeff (G) NE Louisiana, 1996-99	25	Carr, Chris (CB/RS)Boise State, 2009-11
11	Blake, Jeff (QB) East Carolina, 2002	56	Carter, Chris (OLB)Fresno State, 2015-16
49	Board, Chris (LB)	22	Carter, Dale (DB)Tennessee, 2004-05
74	Bobo, Orlando (OL)	10	Case, Stoney (QB) New Mexico, 1999
81	Boldin, Anguan (WR)	23	Cason, Antoine (CB)
7	Boller, Kyle (QB)	65	Cavil, Ben (OL) Oklahoma, 1997-98
70	Bolling, Nate (DT)Wake Forest, 2003	65	Caylor, Drew (OL)
38	Bonds, Terrell (CB)Tennessee State, 2020	92	
36	Booth, Isaac (DB)	65	Chester, Chris (G/C) Oklahoma, 2006-10
67	Boren, Justin (G/C)Ohio State, 2011	36	Clark, Chuck (S) Virginia Tech, 2017-20
58	Boulware, Peter (OLB)Florida State, 1997-2005	87	Clark, Dallas (TE) lowa, 2013
2	Bouman, Todd (QB)St. Cloud State, 2008	55	Clark, Sedric (LB)Tulsa, 1996
61	Bowanko, Luke (C/G)Virginia, 2017	63	Clausell, Blaine (T)
54	Bowser, Tyus (OLB)	2	Clausen, Jimmy (QB) Notre Dame, 2015
35	Boykin, Brandon (CB)	16	Clay, Kaelin (WR/RS)
	Paykin Miles (M/P)		
80	Boykin, Miles (WR)	89	Clayton, Mark (WR) Oklahoma, 2005-09
86	Boyle, Nick (TE) Delaware, 2015-20	81	Coates, Ben (TE)Livingstone, 2000
77	Bozeman, Bradley (G/C) Alabama, 2018-20	53	Cody, Dan (LB/DE) Oklahoma, 2005-07
53	Bradley, Bam (LB) Pittsburgh, 2017-18	62	Cody, Terrence (DT)Alabama, 2010-14

34	Collins, Alex (RB)	72	Ellison, Atiyyah (DT)	Missouri, 2006
63	Collins, Mike (G)	61	Elmore, John (OL)	Texas, 1997
49	Collins, Ryan (TE) St. Thomas (MN), 1999	71	Eluemunor, Jermaine (G/T)	Texas A&M. 2017-18
63	Colon, Trystan (C)	81	Escobar, Gavin (TE)	
37	Considine, Sean (S) lowa, 2012	85	Ethridge, Ray (WR)	
72	Cook, Damion (T) Bethune-Cookman, 2002-04	29	Evans, Charles (FB)	
26	Cook, Emanuel (S) South Carolina, 2011-12	83	Evans, Lee (WR)	
15	Copper, Terrance (WR) East Carolina, 2008	61	Everitt, Steve (C)	
51	Correa, Kamalei (LB) Boise State, 2016-17	45	Ferguson, Jaylon (OLB)	
23	Cotton, Kenyon (FB)SW Louisiana, 1997-98	16	Figurs, Yamon (WR/RS)	
64	Cousins, Oniel (G/T)	8	Finnerty, Cullen (QB)	Grand Valley State 2007
46	Cox, Morgan (LS)	98	Fitch, Zarnell (DT)	TCII 2007
15	Crabtree, Michael (WR)Texas Tech, 2018	37	Fitzhugh, Keith (S)	Mississinni State 2009
69	Crawford, Aaron (DT)		Flacco, Joe (QB)	
60	Crecelius, Randin (G/T)		Fluker, D.J. (G)	
51	Croel, Mike (LB) Nebraska, 1996		Flynn, Mike (C)	
84	Culkin, Sean (TE) Missouri, 2020	71		
7	Cundiff, Billy (K)	78	Footman, Dan (DL)	
1	Cunningham, Randall (QB) UNLV, 2001	48	Ford, Chase (TE)	
80	Curtis, Tony (TE) Portland State, 2009	29	Forsett, Justin (RB)	
72	Dafney, Bernard (OL)	58	Fort, L.J. (LB)	
91	Dalton, Lional (DT) Eastern Michigan, 1998-2001	91	Fortune, Elliott (DL)	•
30	Daniel, Eugene (CB)Louisiana State, 1997	24	Foxworth, Domonique (CB)	
31	Daniel, Robertson (DB)	91	Franklin, Aubrayo (DT)	
53	Daniels, Dexter (LB)	38		Oklahoma 2014
30	Daniels, P.J. (RB) Georgia Tech, 2006-08	97	Frase, Paul (DE)	
81	Daniels, Owen (TE)		Frederick, Mike (DL)	
81	Darling, Devard (WR)	58	Freeny, Jonathan (LB)	
56	Davis, Anthony (LB)	26	Fuller, Corey (CB/S)	
86	Davis, Billy (WR)	71	Gaither, Jared (T)	
94	Davis, Carl (DT)		Gardner, Carwell (FB)	
39	Davis, Will (CB)		Gash, Sam (FB)	
85	DeLong, Greg (HB)	44	Gaston, Willie (CB)	Loueton 2007
47	Demps, Will (S)San Diego State, 2002-05	44	Gerard, K.J. (S)	
47	Desir, Pierre (DB) Lindenwood, 2020	61	Gibson, Gary (DT)	
60	DeVries, Jed (OL)	33	Gilchrist, Marcus (S)	
84	Dickson, Ed (TE)	80	Gillmore, Crockett (TE)	
8	Dilfer, Trent (QB)Fresno State, 2000	13	Givens, Chris (WR)	
87	Dinkins, Darnell (TE) Pittsburgh, 2004-05		Goad, Tim (DT)	
96	Divens, Lamar (DT)	62	Goeas, Leo (OL)	
30	Dixon, Kenneth (RB) Louisana Tech, 2016-18	50	Goganious, Keith (LB)	
27	Dobbins, J.K. (RB) Ohio State, 2020	56	Gooden, Tavares (LB)	
70	Donnal, Andrew (G/T) lowa, 2017	76	Gordon, Amon (DT)	
31	Dorsey, Khalil (CB)	85	Gordon, Richard (TE)	
17	Doss, Tandon (WR)	37	Gorrer, Danny (DB)	
94	Douglas, Marques (DL)	66	Gradkowski, Gino (C/G)	
36	Dowden, Corey (DB)	24	Graham, Corey (CB)	
38	Draughn, Shaun (RB)North Carolina, 2013	34	Graham, Jay (RB)	Tonnessee 1997-99
80	Drew, Davon (TE) East Carolina, 2009-11	12	Graham, Shayne (K)	
62	Ducasse, Vladimir (G) Massachusetts, 2016	84	Grant, Janarion (WR/RS)	
58	Dumervil, Elvis (OLB)	63	Grasu, Hroniss (G/C)	
13	Duvernay, Devin (WR)	18	Grbac, Elvis (QB)	
40	Edison, Pedro (TE) E. Tennessee State, 2000	86	Green, Eric (TE)	
93	Edwards, Dwan (DE) Oregon State, 2004-09	95	Green, Howard (DT)	
35	Edwards, Gus (RB)	33	Green, Justin (FB)	
70	Ehinger, Parker (G)	54	Green, Roderick (LB)	
33	Elam, Matt (S)	42	Greenwood, Chris (CB)	
59	Ellerbe, Dannell (LB)	97	Gregg, Kelly (DT)	
8	Elling, Aaron (K)	59	Greisen, Nick (LB)	
32	Elliott, DeShon (S)	3	Griffin III, Robert (QB)	
71	Ellis, Justin (DT) Louisiana Tech, 2019-20	66	Grubbs, Ben (G)	
, ,	Jackin (B.),	00	3. 3550, 50H (G)	

65	Gurode, Andre (G/C)Colorado, 2011	23	Jefferson, Tony (S)Oklahoma, 2017-19
93	Guy, Lawrence (DE) Arizona State, 2014-16	6	Jenkins, J.R. (K) Marshall, 2002
	Usla David (C/T) Wahar Ctate 2000 10	_	
62	Hale, David (G/T)	66	Jensen, Ryan (G/C) Colorado State-Pueblo, 2013-17
58	Haley, Dennis (LB) Virginia, 2005-06	99	Jernigan, Timmy (DT)Florida State, 2014-16
95	Hall, Bryan (DT) Arkansas State, 2012	39	Johnson, Chris (CB)Louisville, 2012
81	Hambrick, Kenyon (WR) Alabama A&M, 2001	55	Johnson, J.R. (LB) Syracuse, 2002
54	Hamilton, Adrian (OLB) Prairie View A&M, 2012-13	95	Johnson, Jarret (LB/DE) Alabama, 2003-11
22	Hamlin, Ken (S) Arkansas, 2010	62	Johnson, Kaleb (G)Rutgers, 2015
4	Harbaugh, Jim (QB) Michigan, 1998	85	Johnson, Kevin (WR)
70	Harewood, Ramon (G/T) Morehouse, 2010-12	83	Johnson, Patrick (WR) Oregon, 1998-2001, 2004-05
82	Harper, Justin (WR)Virginia Tech, 2008-10	83	Johnson, Ron (WR)
51	Harris, Bernardo (LB) North Carolina, 2002-03	58	Johnson, Steven (LB) Kansas, 2017
45	Harris, Corey (S)Vanderbilt, 1998-2001	50	Johnson, Tim (LB)Youngstown State, 2001, 06
33	Harris, Davontae (CB) Illinois State, 2020	58	Jones, Alvin (LB)
67	Harrison, Chris (G) Virginia, 1999	97	Jones, Arthur (DE) Syracuse, 2010-13
40	Harrison, Malik (LB)Ohio State, 2020	27	Jones, Cyrus (CB/RS) Alabama, 2018-19
48	Hartley, Frank (TE) Illinois, 1996	56	Jones, Edgar (LB/TE) SE Missouri State, 2007-11
56	Hartwell, Edgerton (LB) Western Illinois, 2001-04	12	Jones, Jacoby (WR/RS) Lane College, 2012-14
6	Hauschka, Steve (K) North Carolina State, 2008-09	97	Jones, James (DL)
86	Heap, Todd (TE) Arizona State, 2001-10	88	Jones, John (TE) Indiana (PA), 2000-03
70	Hellestrae, Dale (LS) Southern Methodist, 2001	31	Jones, Rondell (S)
69	Henry, Willie (DT)Michigan, 2016-18	82	Jones, Terry (TE) Alabama, 2002-05
67	Hernandez, Adam (OL)	66	Jones, Tony (T) Western Carolina, 1996
20	Herring, Kim (S) Penn State, 1997-2000	78	Joseph, Dieugot (T) Florida International, 2017
14	Hester Sr., Devin (WR/RS) Miami, 2016	99	Judon, Matthew (OLB) Grand Valley State, 2016-20
43	Hill, Jaylen (CB)Jacksonville State, 2017-18	44	Juszczyk, Kyle (FB)
43	Hill, Justice (RB)Oklahoma State, 2019-20	92	
33	Hill III, Will (S)	70	Katula, Matt (LS)
33	Hoard, Leroy (RB)	92	Kaufusi, Bronson (DE)
66	Holden, Will (G)Vanderbilt, 2020	96	Kemoeatu, Ma'ake (DT)
33	Holmes, Priest (RB) Texas, 1997-2000	12	3, , , , ,
15	Horsey, Albert (WR) Delaware State, 2001	88	Kinchen, Brian (TE) Louisiana State, 1996-98
70	Houser, Kevin (LS) Ohio State, 2010	94	Kindle, Sergio (OLB)Texas, 2010-12
84	Houshmandzadeh, T.J. (WR) Oregon State, 2010	34	Knight, Tom (CB)lowa, 2002-03
77	Howard, Austin (T)Northern Iowa, 2017	4	Koch, Sam (P)
66	Hudson, John (LS) Auburn, 2000	60	Kooistra, Scott (G/T)North Carolina State, 2010
42	Huff, Marqueston (S)	57	Kopp, Jeff (LB)
29	Huff, Michael (S)	74	Kracalik, Mike (T)San Diego State, 2006-08
	Hughley, Delvin (CB) Jacksonville State, 2001		Kruger, Paul (OLB/DE)
33		99	
44	Humphrey, Marlon (CB) Alabama, 2017-20		Kublanow, Brandon (C)
23	Hunter, Dameon (RB)Utah, 2002	47	Kuhn, Scott (TE) Louisville, 2008
23	Hunter, Earnest (RB) SE Oklahoma, 1996	37	Lake, Carnell (S)UCLA, 2001
84	Hunter, Javin (WR) Notre Dame, 2002-03	26	Landry, Dawan (S) Georgia Tech, 2006-10
2	Huntley, Tyler (QB)Utah, 2020	38	Langford, Jeremy (RB) Michigan State, 2017
81	Hurst, Hayden (TE)South Carolina, 2018-19	38	Langham, Antonio (DB) Alabama, 1996-97
74	Hurst, James (G/T)	17	Lasley, Jordan (WR)
80	Hymes, Randy (WR)Grambling State, 2002-05		Lawrence, Matt (RB) Massachusetts, 2009-11
32	Ihedigbo, James (S)	44	Leach, Vonta (FB) East Carolina, 2011-13
	Ingram II, Mark (RB)		
21		82	LeBel, Harper (TE)
64	Isaia, Sale (G) UCLA, 1996-98	36	Leonhard, Jim (S)
87	Ismail, Qadry (WR)Syracuse, 1999-2001	41	Levine Sr., Anthony (DB/LB) Tennessee State, 2012-20
35	Ivy, Corey (CB) Oklahoma, 2006-09	79	LeVoir, Mark (OL) Notre Dame, 2011
29	Jackson, Asa (CB/RS)Cal Poly, 2012-16	72	Lewis, Alex (G/T) Nebraska, 2016-18
33	Jackson, Bennett (S)	31	Lewis, Jamal (RB)Tennessee, 2000-06
50	Jackson, Brad (LB) Cincinnati, 1998-2001	84	Lewis, Jermaine (WR)Maryland, 1996-2001
8	Jackson, Lamar (QB)Louisville, 2018-20	23	Lewis, Kendrick (S)
81	Jackson, Michael (WR)Southern Miss., 1996-98	52	Lewis, Ray (LB)
39	Jacobs, Tramain (CB)Texas A&M, 2014	31	Lewis-Harris, Chris (CB)
			Lowis Moore Kapren (DE)
54	James, Robert (LB) Arizona State, 2013	95	Lewis-Moore, Kapron (DE) Notre Dame, 2013-15
25	Jenkins, DeRon (DB)	61	Lindsay, Everett (OL) Mississippi, 1999
38	Jean-Baptiste, Stanley (CB) Nebraska, 2017-18	5	Lloyd, Rhys (K) Minnesota, 2007

50	Lopez, Nicholas (LB) Texas Southern, 1997	33	Morrow, Harold (FB)	Auburn, 2003-04
59	Louis, Lamar (LB) LSU, 2016	57	Mosley, C.J. (LB)	
		43	Mostert, Raheem (RB/RS)	
35	Love, Clarence (DB)			
6	Lucas, Ray (QB) Rutgers, 2003	27	Mouton, Cash (CB) Lo	
39	Luchey, Nick (FB)Miami (FL), 2006	34	Mughelli, Ovie (FB)	
49	Luckett, Cavellis (LB) Middle Tennessee State, 2016	64	Mulitalo, Edwin (G)	Arizona, 1999-2006
95	Lyle, Rick (DL)	16	Murphy, Nick (P)	
29	Lyons, Lamar (DB) Washington, 1997	43	Nakamura, Haruki (S)	
18	Maclin, Jeremy (WR)	11	Nash, Marcus (WR)	
94	Mack, Daylon (DT)Texas A&M, 2019	42		
92	Madubuike, Justin (DT)Texas A&M, 2020	63	Ndukwe, Ikechuku (G)	
59	Maese, Joe (LS)New Mexico, 2001-04	6	Nedney, Joe (K)	
30	Magee, Terrence (RB)Louisiana State, 2015	56	Nelson, Jim (LB)	
15	Mallett, Ryan (QB) Arkansas, 2015-17	67	Nembot, Stephane (T)	Colorado, 2016-17
37	Marshall, Iman (CB)	67	Neujahr, Quentin (C)	Kansas State, 1996-97
29	Martin, Derrick (CB)Wyoming, 2006-08	92	Ngata, Haloti (DT)	
85	Mason, Derrick (WR) Michigan State, 2005-10	91	Ngakoue, Yannick (DE)	
13	Matthews, Chris (WR)	82		
72	Mattison, Bryan (DL/OL)lowa, 2008-11	42	Norton, Zach (CB)	
17	Maxwell, Marcus (WR)Oregon, 2008	95	Nugent, Dave (DE)	
88	Mayle, Vince (WR/TE)Washington State, 2016-17	89	Ofodile, A.J. (TE)	
58	McAdoo, Michael (OLB) North Carolina, 2011-12	87	Ogden, Jeff (WR) Eas	tern Washington, 2002
21	McAlister, Chris (CB) Arizona, 1999-2008	75	Ogden, Jonathan (T)	UCLA, 1996-2007
98	McBean, Ryan (DT)Oklahoma State, 2012	25	Oglesby, Evan (CB)North A	
37	McCann, Bryan (CB) Southern Methodist, 2010-11	74		
53	McClain, Jameel (LB)	56	Olsavsky, Jerry (LB)	
33		48	Onwuasor, Patrick (LB)	
	McClain, Le'Ron (FB)			
50	McClellan, Albert (LB)	54	· · · , - · · · · · · · · · · · · · · ·	
54	McCloud, Tyrus (LB)Louisville, 1997-98		Osemele, Kelechi (G/T)	
33	McRae, Tony (CB) North Carolina A&T, 2017	6	Otis, Scott (QB)	
99	McCrary, Michael (DE) Wake Forest, 1997-2002	72	Parker, J'Vonne (DT)	Rutgers, 2007
58	McCune, Robert (LB)Louisville, 2007-08	91	Parker, Riddick (DE)	Jorth Carolina, 2002-03
47	McDermott, Kevin (LS)	34		
23	McGahee, Willis (RB) Miami (FL), 2007-10	30	Paschal, Marcus (S)	
38	McKie, Jason (FB)	79	Pashos, Tony (T)	
91	McKinney, Brandon (DT) Michigan State, 2008-11			
	Making Danget (T)	59	Payne, Rod (C)	
78	McKinnie, Bryant (T) Miami (FL), 2011-13	96	Peko Sr., Domata (DT)	
9	McNair, Steve (QB) Alcorn State, 2006-07	11	Perriman, Breshad (WR)	
90	McPhee, Pernell (OLB) Mississippi State, 2011-14, 2019-20		Perryman, Raymond (S)	
7	McSorley, Trace (QB) Penn State, 2019-20	24	Peters, Marcus (CB)	. Washington, 2019-20
56	Means, Steven (DE)	53	Peters, Tyrell (LB)	Oklahoma, 1997-99
65	Mekari, Patrick (G/C)California, 2019-20	24	Phillips, Anwar (CB)	
13	Mellette, Aaron (WR)	58	Phillips, Jason (LB)	
38	Melvin, Rashaan (CB)	74	Phillips, Tyre (G/T)	Mississinni State 2020
21	Metcalf, Eric (RB)		Pierce, Aaron (TE)	
		81		
36	Miles, Jeromy (S)	30	Pierce, Bernard (RB)	
30	Miller, Prince (CB)	97	Pierce, Michael (DT)	
97	Missouri, Dwayne (DE) Northwestern, 2001	88	Pitta, Dennis (TE)	
42	Mitchell, Anthony (DB) Tuskegee, 1999-2002	24	Pittman, David (CB) Northy	western State, 2006-07
60	Mitchell, Jeff (C)	98	Pleasant, Anthony (DE)	Tennessee State, 1996
19	Mitchell, Scott (QB)Utah, 1999	43	Poindexter, Anthony (S)	Virginia, 1999-2000
79	Moll, Tony (G/T) Nevada, 2009-10	31	Pollard, Bernard (S)	
60	Monroe, Eugene (T)	50	Polley, Tommy (LB)	
9	Montgomery, Greg (P) Michigan State, 1996-97	24	Porter, Alvin (DB)	
88	Montgomery, Ty (WR/RB)	42	Potts, Roosevelt (FB)	
10	Moore, Chris (WR/RS)	76	Powell, Carl (DE)	
84	Moore, Clarence (WR)Northern Arizona, 2004-06	59	Powell, Craig (LB)	
60	Moore, Nick (LS)	72	Powers, Ben (G)	
27	Moore, Stevon (S) Mississippi, 1996-99	26	Powers, Jerraud (CB)	
16	Morgan, Joe (WR)	27	Price, Sheldon (CB)	
33	Morris, Byron "Bam" (RB) Texas Tech, 1996-97	61	Prince, R.J. (G)	
	•			•

11	Proche II, James (WR) Southern Methodist, 2020	95	Sieler, Zach (DT)	Ferris State, 2018-19
27	Prude, Ronnie (CB) Louisiana State, 2006-07	87		Grambling State, 1997
90	Pryce, Trevor (DE) Clemson, 2006-10	65		San Diego State, 2017
80	Purnell, Lovett (TE)	98		Pittsburgh, 1997-2001
48	Queen, Patrick (LB) Louisiana State, 2020	94		Ohio State, 2013
61	Rabach, Casey (C/G)	68		Duke, 2017-20
67	Rackley, Will (G)Lehigh, 2014	69		Alcorn State, 2008
31	Rainey, Bobby (RB) Western Kentucky, 2012, 2017	53		So. Mississippi, 2003-04
93	Redding, Cory (DE)	76		Alabama, 2019
7	Redman, Chris (QB) Louisville, 2000-03	51		Georgia Tech, 2013-15
33	Redmon, Tellis (RB) Minnesota, 2002	96		Jackson State, 1999
16	Reed, David (WR/RS)	22		Colorado, 2011-20
20	Reed, Ed (S)	73		Tennessee State, 2002
76	Reid, Jah (G/T)			Rutgers, 2009
85	Reisner, Allen (TE) Iowa, 2015	11	Smith Margue (M/P)	New Mexico, 2008-10
77	Reitz, Joe (T)	51		
				Texas Tech, 2005-07
7	Renner, Bryn (QB)	32		Georgia, 2003-07
86	Reuland, Konrad (TE)	82		Maryland, 2011-14
81	Reynolds, Keenan (WR/RS)	88		Oklahoma, 2003-04
79	Reynolds, Micajah (DT) Michigan State, 2015	10		Ohio State, 2007-09
32	Rhett, Errict (RB)	90		Kentucky, 2015-18
39	Ricard, Alan (FB)	89		
42	Ricard, Patrick (FB/DL) Maine, 2017-20	46		Kansas, 2019
27	Rice, Ray (RB)	83		Ball State, 2018-20
28	Richards, Jordan (S) Stanford, 2019-20	43		
5	Richardson, Kyle (P) Arkansas State, 1998-2001	96		Louisiana State, 2013
14	Richardson, Wally (QB) Penn State, 1997-98	18		Tennessee, 2010
9	Richey, Wade (K) Louisiana State, 2003-04	79		Notre Dame, 2016-20
69	Rimpf, Brian (G) East Carolina, 2004-06			Boston College, 2005
97	Rivers, Chauncey (OLB)Mississippi State, 2020	11		Trinity International, 1996
11	Roberts, Seth (WR)West Alabama, 2019	22		
30	Robertson, Rob (FB) Northwestern State (LA), 1998	41		Alabama, 1997-98
61	Robinson, Kareem (DE)TennChattanooga, 1998			South Carolina, 2014
87	Robinson, Marcus (WR)South Carolina, 2003	10	Stewart, Kordell (QB)	Colorado, 2004-05
76	Rodgers, Jake (T)Eastern Washington, 2020	56		West Virginia, 2006-07
69	Rodgers, Stefan (G/T) Lambuth, 2010	80	Stokley, Brandon (WR)	SW Louisiana, 1999-2002, 2013
83	Roe, James (WR) Norfolk State, 1996-98	39		Maine, 2008
38	Rolle, Jumal (CB) Catawba, 2015-16	26		lowa, 2020
22	Rolle, Samari (CB) Florida State, 2005-09	3	Stover, Matt (PK)	Louisiana Tech, 1996-2008
38	Ross, Aaron (CB)	11		(FL), 2012
40	Ross, Cory (RB) Nebraska, 2006-07	55		Arizona State, 2003-18
10	Ross, Jeremy (WR) California, 2015	84		Ouachita Baptist, 2014
95	Salave'a, Joe (DT) Arizona, 2003	54		Northwestern, 1996
36	Sams, B.J. (DB/RS) McNeese State, 2004-07	70		Rutgers, 1999-2000
67	Sanders, Daniel (G/C) Colorado, 2010	88		Colorado, 2006-09
37	Sanders, Deion (CB)Florida State, 2004-05	63		Montana, 2005
81	Sanders, Frank (WR) Auburn, 2003	98		Utah, 2008-10
42	Sapp, Gerome (S) Notre Dame, 2003, 2006-07	34		Coastal Carolina, 2014-16
80	Savoy, Phil (WR)	22		Cincinnati, 2002
48	Scales, Patrick (LS) Utah State, 2014	29		Toledo, 2002-05
8	Schaub, Matt (QB)Virginia, 2015	92	Taylor, Leland (DL)	Louisville, 1997
57	Scott, Bart (LB)Southern Illinois, 2002-08	54	Taylor, Shannon (LB)	Virginia, 2001-02
34	Scott, Bernard (RB) Abilene Christian, 2013	89		Florida, 2000-04
12	Scott, Jaleel (WR) New Mexico State, 2018-19	2	Taylor, Tyrod (QB)	Virginia Tech, 2011-14
72	Searcy, Leon (T) Miami (FL), 2001	78	Terry, Adam (T)	Syracuse, 2005-09
93	Sears, Corey (DL) Mississippi State, 1996	12	Testaverde, Vinny (QB)	Miami (FL), 1996-97
64	Senat, Greg (T)	96		So. Mississippi, 2000-06
76	Shakir, Maurquice (G) Middle Tennessee State, 2017	72	Thomas, Benard (DE)	Nebraska, 2005
82	Sharpe, Shannon (TE) Savannah State, 2000-01	16	Thomas, De'Anthony (WR/R	(S) Oregon, 2019
55	Sharper, Jamie (LB) Virginia, 1997-2001	29	Thomas III, Earl (S)	Texas, 2019
68	Shipley, A.Q. (G/C) Penn State, 2013	65	Thomas, Jason (G)	Hampton, 2001-03
		-		

ALL-TIME ROSTER

		702
07	Th	C
37	Inompson, Bennie (DB)	Grambling, 1996-99
33		South Carolina State, 2012-13
83		Florida, 2012-14
16	Thompson, Germany (WR)	New Mexico, 2000
92	Thompson, Zach (OLB)	
85		UTEP, 2020
43		Michigan, 2014
6		
38	Trann James (DR)	
31	Trawick Brynden (S)	Troy, 2013-15, 2019
9		Texas, 2012-20
29		
47	Turner, De Lance	Alcorn State, 2018
87		Northwestern State (LA), 1996-98
17	Tyree, David (VVK)	Syracuse, 2009
93	Tyson, DeAngelo (DE)	Georgia, 2012-14
91		Alabama, 2012-15
96		Virginia, 2014-18
64		Penn State, 2014-16
40		Mississippi, 2015
77		Miami, 2000-01
80	Vickers, Lee (TE)	North Alabama, 2007
68	Vincent, Keydrick (G)	Mississippi, 2005-06
44		Towson, 1997-99
33		W. Illinois, 2001
71		
88		N. Colorado, 1999-2000
79		Oklahoma, 2014
41	Walker Frank (CR)	Tuskegee, 2008-09
25	Walker Tray (CB)	Texas Southern, 2015
17	Mallage Mike (M/P)	Mississippi, 2016-17
84		
		Georgia Tech, 2015-16
38		Southern Mississippi, 2003-04
46		Florida State, 2005
95		
85		Northern Iowa, 2003
53		Illinois, 2019-20
96		Texas Tech, 2020
31		Nebraska, 2008-10
93		UNLV, 1997-2000
15		Tennessee, 2009
82	Watson, Benjamin (TE)	Georgia, 2016-17
98	Weaver, Anthony (DE)	Notre Dame, 2002-05
21	Webb, Lardarius (DB)	Nicholls State, 2009-17
79		Maryland, 1996-2001
32		Utah, 2016-18
57		lowa, 2020
84		Texas Tech, 2020
77	Wesley De'Ondre (G/T)	BYU, 2015-16
28		Towson, 2015-17
14		Stanford, 2017
12		Minnesota, 2008
18	White Develope (MAD)	Alabama, 2020
30	White James (PP)	South Dakota, 2004-05
14		
		Arizona State, 2017-18
40		Appalachian State 2004 09
83		Appalachian State, 2004-08
54		Temple, 2000
63	vviillailis, Boddle (6)	Arkansas, 2012
α		Minanoumi Countly Ot-t- 0010 00
98 80	Williams, Brandon (DT)	Missouri Southern State, 2013-20 Purdue, 1996

29	Williams, Carv (CB)	
49	Williams, Chad (S)	. Southern Mississippi, 2002-05
47		Alabama, 2011
27	Williams Darious (CB)	Alabama-Birmingham, 2018
87	Williams Demetrius (WR)	Oregon, 2006-09
76	Williams Frik (OL)	Central State (OH), 2001
57		Purdue, 1996
36		Southern, 1997-98
15		
87		
		Minnesota, 2015-18
23	Williams, Moe (RB)	Kentucky, 2001
34		Texas, 2011
72	Williams, Sammy (UL)	Oklahoma, 1998-2001
56		Alabama, 2017-19
29		Louisiana Tech, 2020
34	Williams, Ty'Son (RB)	BYU, 2020
63	Williams, Wally (OL)	Florida A&M, 1996-98
17	Willis, Matt (WR)	UCLA, 2007
37	Wilson, Josh (CB)	Maryland, 2010
47	Wilson, Julian (S)	Oklahoma, 2015
87	Wilson, Kris (TE)	Pittsburgh, 2011
82	Willson, Luke (TE)	Rice, 2020
28	Winborne, Jamaine (DB)	Virginia, 2005-07
95	Wolfe, Derek (DE)	Cincinnati, 2020
59	Woodfin, Zac (LB)	AlaBirmingham, 2005
39	Woodhead, Danny (RB)	Chadron State, 2017
26		Purdue, 1998-2001
93		Michigan, 2017-19
81	Worthy, Cam (WR)	East Carolina, 2015
2	Wright, Anthony (QB)	South Carolina, 2002-05
24	Wright, Shareece (CB)	Southern California, 2015-16
85	Wynn Milton (WR)	Washington State, 2002
73	Yanda Marshal (G/T)	lowa, 2007-19
80	Varhorough Ryan (WR)	
40		UCLA, 2018-19
25		Temple, 2016-20
15		Ohio, 2002-05
28		Notre Dame, 2008-11
10		Noti e Danie, 2006-11
70	Zeiei, Liio (QD)	Duke, 2004
63		Purdue, 1999
53		
ეკ	Zuttan, Jeremy (C)	Rutgers, 2014-16

Note: The all-time alphabetical roster lists the last-known in-season jersey number worn by a player. The roster includes every year a player was on the team, whether active, IR or PUP list. Additionally, if a player was on the Ravens' 53-man roster at any time, he appears. (However, the roster does not include players who solely spent time on the practice squad or in training camp.)

The all-time numerical roster on the following pages lists all of the jersey numbers worn by a Raven. An example would be NT Kelly Gregg, who wore both 73 and 97 jerseys.

1	Cunningham, Randall QB		Banks, TonyQB	18	Brown, Curtis
2	Bouman, ToddQB		Beck, John QB		Grbac, Elvis
	Clausen, Jimmy		Campanaro, MichaelWR		Maclin, JeremyWR
	Huntley, Tyler		Graham, ShayneK		Perriman, BreshadWR
			•		Stallworth, DontéWR
	Taylor, Tyrod		Jones, JacobyWR/RS		
•	Wright, Anthony		Kight, Danny	10	White, DeAndrewWR
3	Griffin III, Robert QB		Scott, Jaleel	19	Mitchell, Scott
	Stover, MattK		St. Pierre, Brian	20	Herring, KimS
4	Harbaugh, Jim QB		Testaverde, Vinny QB		Reed, EdS
	Koch, SamP		Waller, DarrenTE/WR	21	Byner, Earnest RB
5	Flacco, Joe		Wheelwright, ErnieWR		Ingram II, Mark RB
	Lloyd, RhysK	13	Brown, JohnWR		Elliott, DeShonS
	Richardson, Kyle P		Davis, BillyWR		McAlister, Chris CB
6	Hauschka, Steve		Duvernay, DevinWR		Metcalf, Eric RB
Ü	Jenkins, J.R		Givens, ChrisWR		Webb, LardariusCB
			Matthews, ChrisWR		Williams, John CB
	Nedney, Joe		· ·	22	
	Otis, Scott QB	1.1	Mellette, Aaron	22	Brew, Dorian
	Townsend, JohnnyP	14	Anderson, Derek		Carter, Dale
	White, TimWR		Brown, MarlonWR		Hamlin, KenS
7	Boller, Kyle QB		Harper, JustinWR		Knight, Tom CB
	Cundiff, Billy		Hester Sr., DevinWR/RS		Rolle, Samari CB
	Mallett, Ryan QB		Richardson, Wally		Smith, Jimmy CB
	McSorley, Trace QB		St. Pierre, Brian		Starks, Duane
	Redman, Chris QB		Stokley, Brandon WR		Tate, Robert
	Renner, Bryn QB		Whalen, GriffWR	23	Averett, Anthony CB
8	Boller, Kyle		White, TimWR/RS	_	Baldwin, Randy RB
	Dilfer, Trent	15	Armour, Justin WR		Brown, Chykie CB
	Elling, Aaron	'	Brown, MarquiseWR		Cason, Antoine
	Finnerty, Cullen QB		Campanaro, MichaelWR		Cotton, KenyonFB
	Jackson, Lamar		Copper, Terrance		Jefferson, TonyS
	Schaub, Matt		Crabtree, Michael WR		Hunter, Dameon RB
9	McNair, Steve		Horsey, Albert		Hunter, Earnest
J			Mallett, Ryan		Lewis, Kendrick
	Montgomery, GregP				
	Richey, Wade		Washington, Kelley WR		McGahee, Willis RB
10	Tucker, Justin		Williams, LaQuanWR		Williams, Moe RB
10	Bulger, Marc	4.0	Zastudil, DaveP		Winborne, JamaineDB
	Case, Stoney	16	Adeboyejo, QuincyWR	24	Arrington, Kyle CB
	Moore, ChrisWR		Britton, EddieWR		Brady, Donny DB
	Ross, JeremyWR		Clay, Kaelin		Carr, BrandonCB
	Smith, Troy QB		Figurs, Yamon		Carter, Dale
	Stewart, Kordell QB		Mayle, VinceWR		Foxworth, Domonique CB
	Zeier, Eric QB		Moore, Clarence		Graham, Corey CB
11	Aiken, KamarWR		Morgan, Joe		Peters, Marcus CB
	Blake, Jeff		Reed, DavidWR/RS		Phillips, Anwar
	Darling, DevardWR		Thomas, De'AnthonyWR/RS		Pittman, David CB
	Johnson, PatrickWR		Thompson, GermanyWR		Porter, Alvin
	Nash, MarcusWR		Wynn, Milton WR		Stewart, Darian
	Perriman, BreshadWR	17	Brooks, Nate		Wright, ShareeceCB
	Proche II, James WR	''	Butler, Jeremy	25	Carr, Chris CB/RS
	Roberts, Seth		Doss, Tandon	23	Cook, Emanuel
	Smith, Marcus		Lasley, JordanWR		Jackson, Asa CB/RS
	Smith, Troy		Maxwell, MarcusWR		Jenkins, De'Ron
	Stark, Jon		Tyree, DavidWR		Love, Clarence
10	Stokley, Brandon		Wallace, MikeWR		Oglesby, Evan
12	Abney, DerekWR/RS		Willis, Matt		Walker, Tray CB

	Young, TavonCB	31	Brooks, Terrence		Waddell, ReggieDB
	Zbikowski, TomS		Brown, OmarS		Wright, ShareeceCB
26			Daniel, Robertson	36	Booth, Isaac
26	Canady, Maurice CB			30	
	Cook, Emanuel		Dorsey, Khalil CB		Clark, ChuckS
	Elam, MattS		Jones, Rondell		Dowden, CoreyDB
	Fuller, Corey CB/S		Lewis, Jamal RB		Gorrer, DannyCB
	Holmes, Priest		Lewis-Harris, Chris CB		Leonhard, JimS
					McCann, Bryan CB
	Landry, Dawan		Pollard, BernardS		
	Powers, Jerraud CB		Rainey, BobbyRB		Miles, JeromyS
	Stone, GenoS		Trawick, BryndenS		Sams, B.J
	Woodson, Rod CB/S		Washington, Fabian CB		Williams, John CB
27	Dobbins, J.K RB	32	Elliott, DeShon		Young, TavonCB
_,	Jackson, Asa CB/RS	"-	Gash, SamFB	37	Allen, Javorius
				0,	
	Jones, CyrusCB/RS		Ihedigbo, JamesS		Considine, SeanS
	Moore, Stevon		Lawrence, Matt RB		Fitzhugh, Keith
	Mouton, CashCB		Price, Sheldon CB		Gorrer, DannyCB
	Price, Sheldon CB		Rhett, ErrictRB		Lake, CarnellS
	Prude, Ronnie		Smith, Musa RB		Marshall, ImanCB
	Rice, Ray		Weddle, Eric		McCann, Bryan CB/RS
		22			
	Sapp, GeromeS	33	Elam, MattS		McClain, Le'RonFB
	West, Terrance RB		Gilchrist, Marcus		Sanders, DeionCB
	Williams, DariousCB		Green, JustinFB		Thompson, BennieDB
28	Averett, Anthony CB		Harris, Davontae CB		Waddell, ReggieDB
	Baxter, Gary		Hill III, WillS		Wilson, Josh
			Hoard, LeroyRB	38	Ali, Charles FB
	Berry, Damien			30	
	Bethel, Justin CB		Holmes, Priest RB		Anderson, Mike
	McAlister, Chris CB		Hughley, Delvin CB		Bonds, Terrell CB
	Richards, Jordan DB		Jackson, BennettS		Brown, OmarS
	Trawick, BryndenS		McClain, Le'RonFB		Butler, Robb DB
	West, TerranceRB		McCrae, Tony CB		Draughn, ShaunRB
	Winborne, Jamaine		Morris, Byron "Bam" RB		Franks, Dominique
			Morrow, Harold FB		·
00	Zbikowski, TomS				
29	Allen, Terry RB		Thompson, Christian		Langford, JeremyRB
	Evans, Charles		Waddell, ReggieDB		Langham, Antonio DB
	Forsett, JustinRB	34	Averett, Anthony CB		McKie, Jason
	Huff, Michael		Collins, Alex RB		Melvin, Rashaan CB
	Humphrey, Marlon		Graham, Jay RB		Parmele, Jalen RB
	Jackson, Asa CB		Knight, Tom CB		Rolle, Jumal CB
	Lyons, Lamar		Mughelli, OvieFB		Ross, Aaron CB
	Martin, Derrick		Parmele, Jalen RB		Trapp, James DB
	Taylor, Chester RB		Rainey, Bobby RB		Walls, Raymond CB
	Thomas III, Earl		Ross, CoryRB	39	Canady, Maurice CB
	Turner, Eric DB		Scott, Bernard RB		Carr, Brandon CB
	Williams, Cary CB		Taliaferro, Lorenzo RB		Davis, Will
	Williams, Tramon		Williams, John CB		Jacobs, Tramain
00					
30	Ayanbadejo, ObafemiFB		Williams, RickyRB		Johnson, Chris CB
	Daniel, EugeneCB		Williams, Ty'Son RB		Luchey, NickFB
	Daniels, P.J RB	35	Allen, Anthony RB		Ricard, AlanFB
	Dixon, KennethRB		Arrington, Kyle CB		Stone, DarenS
	Magee, Terrence		Bailey, Robert		Woodhead, Danny
	Miller, Prince CB		Boykin, Brandon CB	40	•
			-	40	Cotton, KenyonFB
	Paschal, Marcus		Edwards, Gus RB		Daniel, Robertson CB
	Pierce, Bernard RB		Gardner, CarwellFB		Edison, Pedro TE
	Robertson, RobFB		Ivy, CoreyCB		Gerard, K.JS
	White, Jamel RB		Love, Clarence DB		Harrison, MalikLB

	Juszczyk, KyleFB		Jones, EdgarLB/TE		Gooden, Tavares LB
	Ross, CoryRB		McClain, Jameel LB		Haley, Dennis LB
	Vaughn, CassiusCB		Onwuasor, PatrickLB		Hartwell, EdgertonLB
	Whitehead, Jermaine CB		Purnell, LovettTE		Jones, Edgar OLB
	Young, Kenny LB		Queen, Patrick LB		Means, Steven DE
41	Levine Sr., Anthony DB/LB		Scales, PatrickLS		Nelson, JimLB
71	Staten, Ralph	49	Board, Chris LB		Olsavsky, JerryLB
		73	Bryant, D.JOLB		Stills, GaryLB
40	Walker, Frank				
42	Brew, Dorian		Luckett, CavellisLB	F7	Williams, Tim
	Greenwood, Chris CB		Williams, Chad	57	Brigance, O.JLB
	Huff, MarquestonS	50	Alaka, Otaro LB		Bynes, JoshLB
	Mitchell, Anthony DB		Barnes, AntwanLB		Kopp, JeffLB
	Neal, Lorenzo		Goganious, Keith LB		Mosley, C.J LB
	Norton, Zach		Jackson, BradLB		Scott, BartLB
	Potts, RooseveltFB		Johnson, TimLB		Welch, KristianLB
	Ricard, Patrick		Lopez, Nicholas LB		Williams, JerrollLB
	Sapp, GeromeS		McClellan, AlbertLB	58	Boulware, Peter OLB
43	Adams, VashoneS		Polley, TommyLB		Dumervil, Elvis OLB
	Hill, Jaylen CB	51	Adeoye, Aaron OLB		Fort, L.JLB
	Hill, Justice RB		Ayanbadejo, BrendonLB		Freeny, Jonathan LB
	Mostert, Raheem RB		Brown, Cornell LB		Haley, Dennis LB
	Nakamura, Haruki		Correa, Kamalei LB		Johnson, StevenLB
	Poindexter, Anthony S		Croel, Mike LB		Jones, AlvinLB
	Solwold, MikeLS		Harris, BernardoLB		McAdoo, Michael OLB
	Toussaint, Fitzgerald RB		Smith, DarylLB		McCune, RobertLB
44	Brookins, JasonRB		Smith, MikeLB		Phillips, Jason LB
	Gaston, Willie CB	52	Lewis, RayLB	59	Brown, ArthurLB
	Humphrey, Marlon	53	Bradley, BamLB		Ellerbe, Dannell LB
	Juszczyk, KyleFB		Cody, Dan LB/DE		Greisen, Nick LB
	Leach, VontaFB		Daniels, DexterLB		Louis, Lamar LB
	Vinson, Tony		McClain, Jameel LB		Maese, JoeLS
	Wilcox, DanielTE		Peters, TyrellLB		Payne, Rod
45	Beyer, Brennen OLB		Slaughter, T.JLB		Powell, CraigLB
73	Brightful, Lamont		Ward, Jihad DE		Woodfin, ZacLB
	Ferguson, Jaylon OLB		Zuttah, JeremyC	60	Brown, Jason
		E1		00	Crecelius, Randin
40	Harris, CoreyS	54	Bowser, Tyus OLB		
46	Cox, Morgan LS		Burgess, Prescott LB		DeVries, Jed
	Smithson, Fish		Green, RoderickLB		Kooistra, Scott
47	Ward, B.JS		Hamilton, Adrian OLB		Kublanow, Brandon
47	Brown, RickyLB		James, RobertLB		Mitchell, Jeff
	Desir, Pierre DB		Johnson, TimLB		Monroe, EugeneT
	Demps, WillS		McCloud, TyrusLB		Moore, Nick LS
	Hunter, Javin WR/CB		Orr, Zachary LB	61	Bowanko, Luke
	Jones, JohnTE		Sutter, EdLB		Elmore, John
	Kuhn, Scott TE		Taylor, Shannon LB		Everitt, Steve
	McDermott, Kevin LS		Wilkinson, Calvin LB		Gibson, GaryDT
	Turner, De'Lance RB	55	Clark, Sedric LB		Grasu, Hroniss
	Williams, Chavis OLB		Johnson, J.R LB		Jones, Arthur DT
	Wilson, JulianS		Sharper, JamieLB		Lindsay, Everett
48	Collins, RyanTE		Suggs, Terrell OLB		Prince, R.J
	Edison, Pedro TE	56	Babin, JasonOLB		Rabach, Casey
	Ford, ChaseTE		Bynes, JoshLB		Robinson, Kareem DE
	Gooden, Tavares LB		Caldwell, Mike LB	62	Cody, Terrence DT
	Hartley, Frank TE		Carter, Chris OLB		Ducasse, Vladimir
	Johnson, TimLB		Davis, AnthonyLB		Flynn, Mike

	Goeas, LeoOL		Bergstrom, TonyG/T		Reitz, JoeT
	Hale, David		Donnal, Andrew G/T		Vickers, KippOL
	Johnson, KalebG		Ehinger, Parker		Wesley, De'OndreG/T
63	Cody, TerrenceDT		Fluker, D.J	78	Brown, OrlandoT
	Collins, Mike		Harewood, RamonG/T		Brown Jr., OrlandoT
	Colon, Trystan		Houser, Kevin		Fitzpatrick, Larry DT
	Grasu, Hroniss		Katula, Matt LS		Footman, Dan
	Ndukwe, Ikechuku		Nugent, Dave DT		McKinnie, BryantT
	Szalay, Thatcher		Swayne, Harry		Pierce, Michael DT
	Williams, Bobbie		Zielinski, MattDT		Terry, AdamT
	Williams, Wally	71	Ellis, Justin DT		Williams, Sammy
	Zitelli, EmmettC		Eluemunor, JermaineG/T	79	Anderson, WillieT
64	Cousins, Oniel		Folau, SpencerT		LeVoir, Mark
	Isaia, Sale		Gaither, JaredT		Moll, TonyG/T
	Mulitalo, Edwin		Wagner, RickT		Pashos, Tony
	Senat, Greg	72	Cook, Damion		Reynolds, Micajah DT
	Urschel, John		Dafney, BernardOL		Stanley, RonnieT
65	Cavil, BenOL		Ellison, Atiyyah DT		Walker, Casey DT
	Caylor, Drew		Lewis, Alex		Webster, Larry
	Chester, Chris		Mattison, Bryan DL/OL	80	Bannister, AlexWR
	Gurode, AndreG/C		Osemele, KelechiG/T		Bishop, Harold TE
	Mekari, PatrickG/C		Parker, J'vonne DT		Boykin, Miles
	Siragusa, Nico		Powers, BenG		Curtis, TonyTE
	Thomas, Jason		Searcy, LeonT		Dickson, EdTE
66	Anderson, Bennie		Thomas, Benard DE		Drew, DavonTE
00	Bolling, Nate		Williams, Sammy		Gillmore, Crockett
	Gradkowski, GinoC	73	Goad, Tim		Hymes, RandyWR
		/3	•		
	Grubbs, Ben		Gregg, Kelly DT		Purnell, LovettTE
	Hellestrae, Dale LS	74	Yanda, Marshal		Sanders, FrankWR
	Holden, Will	74	Atkins, JamesOL		Savoy, Phil
	Hudson, John LS		Bobo, OrlandoOL		Stokley, Brandon
	Jensen, Ryan		Hurst, JamesG/T		Vickers, LeeTE
	Jones, TonyT		Kracalik, MikeT		Williams, Calvin WR
67	Boren, Justin		Oher, MichaelT		Yarborough, RyanWR
	Bredeson, Ben		Phillips, Tyre G/T	81	Boldin, AnquanWR
	Guy, Lawrence DE		Webster, Larry DT		Clay, Kaelin
	Hernandez, AdamOL		Williams, Larry DT		Coates, BenTE
	Lewis-Moore, Kapron DE	75	Ogden, Jonathan		Daniels, OwenTE
	Nembot, StephaneT	76	Bernstein, AlexOL		Darling, DevardWR
	Neujahr, Quentin		Gordon, Amon DT		Escobar, Gavin TE
	Rackley, Will		Hale, David		Hambrick, Kenyon WR
	Sanders, Daniel		Johnson, Jarret OLB		Hurst, HaydenTE
68	Bilukidi, Christo DT		Powell, Carl DE		Hymes, RandyWR
	McKinney, Brandon DT		Reid, Jah		Jackson, MichaelWR
	Shipley, A.Q		Robinson, Kareem DE		Moore, Clarence WR
	Skura, MattC/G		Rodgers, JakeT		Pierce, Aaron TE
	Vincent, KeydrickG		Shakir, MaurquiceG		Reynolds, Keenan WR/RS
69	Blackshear, Jeff		Smith, AndreT		Smith, MarcusWR
00	Crawford, Aaron DT		Williams, Erik		Worthy, CamWR
	Franklin, Aubrayo	77	Birk, Matt	82	Alexander, DerrickWR
	Henry, Willie DT	′′	Bozeman, Bradley	02	Boyle, Nick
	Rimpf, Brian		Brooks, Ethan		
	•				Harper, JustinWR
	Rodgers, Stefan		Brown, Orlando		Jones, TerryTE
70	Slaughter, Chad		Howard, AustinT		LeBel, Harper
70	Arvie, HermanOL		Jensen, RyanOL		Nordin, Jake

	Sanders, FrankWR		Ismail, QadryWR		Tyson, DeAngelo	DE
	Sharpe, Shannon TE		Ogden, JeffWR		Washington, Keith	DI
	Smith, L.J		Robinson, MarcusWR		Wormley, Chris	DE
	Smith, TorreyWR		Singleton, NateWR	94	Bannan, Justin	
	Wainwright, Frank TE		Turner, Floyd WR		Davis, Carl	
	Watson, BenjaminTE		Williams, DemetriusWR		Douglas, Marques	
	Willson, LukeTE		Williams, MaxxTE		Frederick, Mike	
83	Brown, DanielWR/TE		Wilson, KrisTE		Kindle, Sergio	
	Dickson, EdTE	88	Armour, Justin		Mack, Daylon	
	Drew, DavonTE		Breeland, JakeTE		Simon, John	
	Evans, Lee		Bryant, Dez		Zielinski, Matt	
	Johnson, Patrick WR		Jones, JohnTE	95	Adams, Sam	
	Johnson, Ron		Kinchen, Brian TE		Frase, Paul	
	Snead IV, WillieWR/RS		Mayle, VinceTE/WR		Green, Howard	
	Roe, James		Montgomery, Ty RB/WR		Hall, Bryan	
	Thompson, DeonteWR/RS		Pitta, Dennis		Hamilton, Adrian	
	Wilcox, DanielTE		Smith, TrentTE		Johnson, Jarret	
84			Sypniewski, QuinnTE		Lewis-Moore, Kapron	
04	Culkin, Sean				Nugent, Dave	
	Dickson, EdTE		Turner, Floyd			
	Grant, Janarion	00	Wainwright, FrankTE		Salave'a, Joe	
	Houshmandzadeh, T.J WR	89	Andrews, MarkTE		Sieler, Zach	
	Hunter, Javin WR/CB		Bishop, HaroldTE		Ward, Chris	
	Jones, EdgarLB/TE		Clayton, MarkWR	00	Wolfe, Derek	
	Lewis, JermaineWR/KR		Ofodile, A.J	96	Divens, Lamar	
	Matthews, ChrisWR		Smith Sr., SteveWR		Kemoeatu, Ma'ake	
	Moore, Clarence		Taylor, TravisWR		Peko Sr., Domata	
	Purnell, LovettTE		Williams, Calvin		Smith, Fernando	
	Savoy, PhilWR	90	Brown, Cornell LB		Spears, Marcus	
	Supernaw, PhillipTE		Burnett, Rob DE		Thomas, Adalius	
	Waller, Darren WR/TE		McPhee, Pernell OLB		Urban, Brent	
	Wesley, AntoineWR		Pryce, Trevor DE		Washington, Broderick	Dī
	Williams, CalvinWR		Smith, Za'DariusOLB	97	Frase, Paul	DI
	Wynn, MiltonWR	91	Dalton, Lional DT		Gregg, Kelly	D
	Yarborough, RyanWR		Douglas, Marques DT		Jernigan, Timmy	Dī
85	Burrough, JonathanTE		Fortune, ElliottDL		Jones, Arthur	DI
	DeLong, Greg HB		Franklin, Aubrayo DT		Jones, James	DI
	Ethridge, RayWR		Jones, EdgarTE/LB		Missouri, Dwayne	DI
	Gordon, RichardTE		Judon, Matthew OLB		Pierce, Michael	D
	Green, EricTE		McKinney, Brandon DT		Rivers, Chauncey	OLE
	Johnson, KevinWR		Ngakoue, Yannick DE	98	McBean, Ryan	D1
	Johnson, Patrick WR		Parker, Riddick DE		Pleasant, Anthony	DE
	Jones, JohnTE		Upshaw, Courtney OLB		Siragusa, Tony	
	Mason, DerrickWR	92	Chase, Martin		Talavou, Kelly	
	Reisner, Allen TE		Kamalu, Ufomba DE		Weaver, Anthony	
	Tomlinson, EricTE		Kaufusi, Bronson DE		Williams, Brandon	
86	Bajema, BillyTE		Lyle, RickDL	99	Canty, Chris	
	Boyle, Nick		Madubuike, Justin DT		Jernigan, Timmy	
	Davis, BillyWR		Ngata, HalotiDT		Judon, Matthew	
	DeLong, Greg HB		Taylor, Leland		Kruger, Paul	
	Ethridge, Ray		Thompson, Zach OLB		McCrary, Michael	
	Green, EricTE	93	Campbell, Calais DE		5. 5. 7, 5114 51 1111111	
	Heap, ToddTE		Edwards, Dwan DE			
	Reuland, KonradTE		Guy, Lawrence DE			
87	Clark, Dallas TE		Redding, Cory DE			
01	Dinkins, DarnellTE		Sears, CoreyDL			
				1		

			1996	
Rd.	Pk.	Pos.	Player	College
1a	4	G/T	Jonathan Ogden	UCLA
1b	26	LB	Ray Lewis	Miami
2b	55	CB	DeRon Jenkins	Tennessee
5b	153	WR	Jermaine Lewis	Maryland
6a	172	LB	Dexter Daniels	Florida
6b	186	WR	James Roe	Norfolk State
7b	238	QΒ	Jon Stark	Trinity Intl.

Obtained second 1st-round choice (26) from SF along with 49ers 1995 1st-, 3rd- and 4th- (from KC) round picks for Cle. 1995 1st-round pick (obtained from Atl. for RB Eric Metcalf and Cle. original 1995 1st-round pick). First 2nd-round choice (35) was traded to TB for TE Harold Bishop. Obtained second 2nd-round choice (55) from Den. for 1996 3rd-, 4th- and 7th-round picks. First 5th-round choice (136) was traded to NO for DB Reginald Jones. Obtained second 5th-round pick (153) from Atl. for G Gene Williams. Third 5th-round choice (157) obtained from Phi. to Dal. for 1997 4th-round pick. Obtained second 6th-round choice (186) from Jax. (supplemental) along with Jaguars 1995 5th-round pick for Cle. 1995 4th-round pick. Obtained second 7th-round choice (238) from Phi. for DL Ronnie Dixon.

	1997				
Rd.	Pk.	Pos.	Player	College	
1	4	LB	Peter Boulware	Florida State	
2a	34	LB	Jamie Sharper	Virginia	
2b	58	S	Kim Herring	Penn State	
3	64	RB	Jay Graham	Tennessee	
4b	118	LB	Tyrus McCloud	Louisville	
5	134	С	Jeff Mitchell	Florida	
6a	167	FB	Steve Lee	Indiana	
6b	194	LB	Cornell Brown*	Virginia Tech	
7a	205	DE	Chris Ward	Kentucky	
7b	234	QB	Wally Richardson*	Penn State	
7c	236	S	Ralph Staten*	Alabama	
7d	238	DT	Leland Taylor*	Louisville	

Obtained second 2nd-round choice (58) from Den. for T Tony Jones. First 4th-round choice (100) was traded to Atl. through Sea. for G Jeff Blackshear. Obtained second 4th-round pick from Dal. for 1996 5th-round pick (obtained from Phi.).

4	•	•	•
7	u	w	ж

Rd.	Pk.	Pos.	Player	College
1	10	CB	Duane Starks	Miami
2	42	WR	Patrick Johnson	Oregon
5a	124	DT	Martin Chase	Oklahoma
5b	133	S	Ryan Sutter	Colorado
6a	154	LB	Ron Rogers	Georgia Tech
6b	164	Τ	Sammy Williams	Oklahoma
7b	241	TE	Cam Quayle*	Weber State

Traded 3rd-round choice (71) along with 1998 4th-round pick (93) to Ind. for QB Jim Harbaugh and Colts 1998 4th-round pick. Traded first 4th-round choice (from Ind.) to Ind. for 1998 4th-, 5th- and 6th-round picks. Traded second 4th-round pick (104) to TB for 1999 3rd-round pick. Traded first 7th-round choice (199) to Atl. through Pit. for OL Bernard Dafney.

* Compensatory Pick

1999					
Rd.	Pk.	Pos.	Player	College	
1	10	CB	Chris McAlister	Arizona	
4a	105	WR	Brandon Stokley	SW Louisiana	
4b	129	G	Edwin Mulitalo*	Arizona	
7	216	S	Anthony Poindexter	Virginia	

Traded 2nd-round choice (42) to Atl. for Atl. 2000 1st-round pick. Traded 3rd-round pick (72) to Det. along with cond. 2000 5th-round pick for QB Scott Mitchell. Traded 5th-round choice (145) to STL along with 2000 7th-round pick for QB Tony Banks. Traded first 6th-round choice (180) to NE for TE Lovett Purnell. Traded second 6th-round choice (185, from Ind.) to Min. for OL Everett Lindsay.

2000

Rd.	Pk.	Pos.	Player	College
1a	5	RB	Jamal Lewis	Tennessee
1b	10	WR	Travis Taylor	Florida
3	75	QB	Chris Redman	Louisville
5	148	0L	Richard Mercier	Miami
6a	186	DE	Adalius Thomas	So. Mississippi
6b	191	DT	Cedric Woodard	Texas

Acquired first 1st-round pick (5) from Atl. for a 1999 2nd-round choice.

2001

Rd.	Pk.	Pos.	Player	College
1	31	TE	Todd Heap	Arizona State
2	62	DB	Gary Baxter	Baylor
3	92	C/G	Casey Rabach	Wisconsin
4	126	LB	Edgerton Hartwell	W. Illinois
5	161	RB	Chris Barnes	New Mexico St.
6	194	LS	Joe Maese	New Mexico
7	231	DE	Dwayne Missouri	Northwestern

2002

Rd.	Pk.	Pos.	Player	College
1	24	S	Ed Řeed	Miami
2	52	DE	Anthony Weaver	Notre Dame
4a	112	Р	Dave Zastudil	Ohio
4b	123	WR	Ron Johnson	Minnesota
5	155	TE	Terry Jones	Alabama
6a	195	DB	Lamont Brightful	E. Washington
6b	206	WR	Javin Hunter*	Notre Dame
6c	207	RB	Chester Taylor*	Toledo
6d	209	S	Chad Williams*	So. Mississippi
7	236	QΒ	Wes Pate	Stephen F. Austin

Traded 3rd-round choice (96) to Den. for 4th- (112) and 5th-round (155) picks (Bal. traded its 5th [159] to Was. to draft Weaver).



2003						
Rd.	Pk.	Pos.	Player	College		
1a	10	LB	Terrell Suggs	Arizona State		
1b	19	QB	Kyle Boller	California		
3	77	RB	Musa Smith	Georgia		
4a	109	LB	Jarret Johnson	Alabama		
4b	134	FB	Ovie Mughelli*	Wake Forest		
5a	146	DT	Aubrayo Franklin	Tennessee		
5b	173	T	Tony Pashos*	Illinois		
6	182	S	Gerome Sapp	Notre Dame		
7a	223	TE	Trent Smith	Oklahoma		
7b	250	С	Mike Mabry*	Central Florida		
7c	258	S	Antwoine Sanders*	Utah		

Traded 2nd-round choice (41) to NE with 2004 1st-round pick for NE's 1st-round pick (19/Boller).

2004						
Rd.	Pk.	Pos.	Player	College		
2	51	DT	Dwan Edwards	Oregon State		
3	82	WR	Devard Darling	Washington St.		
5	153	OLB	Roderick Green	Cen. Missouri St.		
6a	187	QΒ	Josh Harris	Bowling Green		
6b	199	WR	Clarence Moore*	N. Arizona		
7a	244	WR	Derek Abney*	Kentucky		
7b	246	G	Brian Rimpf*	East Carolina		

Traded 1st-round pick to NE for Pats' 2003 1st-round selection (19) to draft QB Kyle Boller. Traded 4th-round pick (120) to Jax. for WR Kevin Johnson.

2005

2005						
Rd.	Pk.	Pos.	Player	College		
1	22	WR	Mark Clayton	Oklahoma		
2a	53	OLB	Dan Cody	Oklahoma		
2b	64	T	Adam Terry	Syracuse		
4	124	G/C	Jason Brown	North Carolina		
5	158	FB	Justin Green	Montana		
6	213	QB	Derek Anderson*	Oregon State		
7	234	LB	Mike Smith	Texas Tech		

Obtained second 2nd-round choice (64) from NE in exchange for Ravens 3rd- (84) and 6th-round (195) picks in 2005 and a 3rd-round selection in 2006.

	2006					
Rd.	Pk.	Pos.	Player	College		
1	12	DT	Haloti Ngata	Oregon		
2	56	C/G	Chris Chester	Oklahoma		
3	87	CB	David Pittman	NW State		
4a	111	WR	Demetrius Williams	Oregon		
4b	132	RB	P.J. Daniels*	Georgia Tech		
5a	146	S	Dawan Landry	Georgia Tech		
5b	166	TE	Quinn Sypniewski*	Colorado		
6a	203	Р	Sam Koch*	Nebraska		
6b	208	CB	Derrick Martin*	Wyoming		
7	219	LB/DE	Ryan LaCasse	Syracuse		

Obtained 1st-round choice (12) from Cle. for Baltimore's 1st-round (13) and 6th-round (181) picks. Obtained 2nd-round (56) and 3rd-round (87) choices from the N.Y. Giants for the Ravens' 2nd-round pick (44).

2007					
Rd.	Pk.	Pos.	Player	College	
1	29	G	Ben Grubbs	Auburn	
3a	74	WR	Yamon Figurs	Kansas State	
3b	86	G/T	Marshal Yanda	lowa	
4a	134	OLB	Antwan Barnes*	Florida Intl.	
4b	137	FB	Le'Ron McClain*	Alabama	
5	174	QB	Troy Smith*	Ohio State	
6	207	ILB	Prescott Burgess*	Michigan	

Obtained first 3rd-round pick (74) and a 4th-round choice (101) from Det. for the Ravens' 2nd-round (61) pick. Acquired second 3rd-round choice (86) from Jax. for 4th-round (101), 5th-round (166) and 6th-round (203) picks.

2008						
Rd.	Pk.	Pos.	Player	College		
1	18	QΒ	Joe Flacco	Delaware		
2	55	RB	Ray Rice	Rutgers		
3a	71	ILB	Tavares Gooden	Miami		
3b	86	S	Tom Zbikowski	Notre Dame		
3c	99	Τ	Oniel Cousins*	UTEP		
4a	106	WR	Marcus Smith	New Mexico		
4b	133	G/T	David Hale*	Weber State		
6	206	S	Haruki Nakamura*	Cincinnati		
7a	215	WR	Justin Harper	Virginia Tech		
7b	240	RB	Allen Patrick*	Oklahoma		

Obtained 1st-round (18) choice from Houston for the Ravens' 1st-round (26) and 3rd-round (89) picks that Baltimore received from Jacksonville, plus the Ravens' 6th-round (173) choice. Baltimore began the day with the 8th-overall pick and traded it to Jacksonville for the Jaguars' 1st-round (26), both 3rd-round (71 and 89) and 4th-round (125) selections. Obtained 2nd-round (55) choice from Seattle for the Ravens' 2nd-round (38) pick. Acquired second 3rd-round (86) choice, along with 2nd-round pick (Rice, 55) from Seattle for the Ravens' 2nd-round (38) pick. Traded 4th-round (125) choice to Oakland for CB Fabian Washington.

Note: In 2007, the Ravens used a 5th-round pick in the July Supplemental Draft to tab T Jared Gaither.

2009					
Rd.	Pk.	Pos.	Player	College	
1	23	T	Michael Oher	Mississippi	
2	57	LB/DE	Paul Kruger	Utah	
3	88	DB	Lardarius Webb	Nicholls State	
5a	137	LB	Jason Phillips	TCU	
5b	149	TE	Davon Drew	East Carolina	
6	185	RB	Cedric Peerman	Virginia	

Obtained 1st-round choice (23) from NE for the Ravens' 1st-round (26) and 5th-round (162) picks. Acquired two 5th-round choices (137 and 141) from NE for the Ravens' 4th-round (123) pick. Obtained 5th-round (149) and 6th-round (185) choices from Denver for the 5th-round (141) pick.

* Compensatory Pick

2010					
Rd.	Pk.	Pos.	Player	College	
2a	43	LB	Sergio Kindle	Texas	
2b	57	DT	Terrence Cody	Alabama	
3	70	TE	Ed Dickson	Oregon	
4	114	TE	Dennis Pitta	BYU	
5a	156	WR	David Reed	Utah	
5b	157	DT	Arthur Jones	Syracuse	
6	194	T	Ramon Harewood	Morehouse	

Acquired first 2nd-round (43), 3rd-round (70) and 4th-round (114) choices from Den. for the Ravens' 1st-round (25) pick. Traded original 3rd-round (88) and 4th-round (123) choices to Ari. for WR Anguan Boldin and a 5th-round pick (157).

2	n	4	4
Z	u	ш	П

Rd.	Pk.	Pos.	Player	College	
1	27	CB	Jimmy Smith	Colorado	
2	58	WR	Torrey Smith	Maryland	
3	85	T	Jah Reid	Central Florida	
4	123	WR	Tandon Doss	Indiana	
5a	164	CB	Chykie Brown*	Texas	
5b	165	DE	Pernell McPhee*	Mississippi St.	
6	180	QΒ	Tyrod Taylor	Virginia Tech	
7	225	RB	Anthony Allen	Georgia Tech	

Traded 3rd-round pick (90) and a 6th-round pick (191) to Phi. in exchange for Eagles' 85th selection to acquire Reid.

2012

Kd.	PK.	Pos.	Player	College
2a	35	OLB	Courtney Upshaw	Alabama
2b	60	G/T	Kelechi Osemele	Iowa State
3	84	RB	Bernard Pierce	Temple
4a	98	G/C	Gino Gradkowski	Delaware
4b	130	S	Christian Thompson*	South Carolina St.
5	169	CB/RS	Asa Jackson*	Cal Poly
6	198	WR	Tommy Streeter	Miami
7	236	DE	DeAngelo Tyson	Georgia

Obtained 2nd-round pick (35) and 4th-round choice (98) in a trade with Min. in exchange for the Ravens' 1st-round (29) selection. Obtained the 84th-overall pick in a trade with Atl. for the Ravens' 3rd-round (91) and 5th-round (164) selections.

2013

Pk.	Pos.	Player	College
32	S	Matt Elam	Florida
56	LB	Arthur Brown	Kansas State
94	DT	Brandon Williams	Missouri Southern St.
129	OLB	John Simon	Ohio State
130	FB	Kyle Juszczyk*	Harvard
168	G/T	Rick Wagner*	Wisconsin
200	DE	Kapron Lewis-Moore	Notre Dame
203	С	Ryan Jensen*	Colorado StPueblo
238	WR	Aaron Mellette	Elon
247	CB	Marc Anthony*	California
	32 56 94 129 130 168 200 203 238	32 S 56 LB 94 DT 129 OLB 130 FB 168 G/T 200 DE 203 C 238 WR	32 S Matt Elam 56 LB Arthur Brown 94 DT Brandon Williams 129 OLB John Simon 130 FB Kyle Juszczyk* 168 G/T Rick Wagner* 200 DE Kapron Lewis-Moore 203 C Ryan Jensen* 238 WR Aaron Mellette

Obtained 56th pick in a trade with Seattle for the Ravens' 2nd-round pick (62nd), 5th-round choice (165th) and 6th-round selection (199th).

2014

Rd.	Pk.	Pos.	Player	College
1	17	LB	C.J. Mosley	Alabama
2	48	DT	Timmy Jernigan	Florida State
3a	79	S	Terrence Brooks	Florida State
3b	99	TE	Crockett Gillmore*	Colorado State
4a	134	DE	Brent Urban*	Virginia
4b	138	RB	Lorenzo Taliaferro*	Coastal Carolina
5	175	G/C	John Urschel*	Penn State
6	194	QΒ	Keith Wenning	Ball State
7	218	WR/RS	Michael Campanaro	Wake Forest

Acquired 218th pick from Cle. in exchange for a 2015 draft choice.

2015

Rd.	Pk.	Pos.	Player	College
1	26	WR	Breshad Perriman	Central Florida
2	55	TE	Maxx Williams	Minnesota
3	90	DT	Carl Davis	lowa
4a	122	OLB	Za'Darius Smith	Kentucky
4b	125	RB	Javorius "Buck" Allen	Southern Cal
4c	136	CB	Tray Walker*	Texas Southern
5a	171	TE	Nick Boyle*	Delaware
5b	176	G	Robert Myers*	Tennessee State
6	204	WR	Darren Waller	Georgia Tech

Acquired 55th choice from Arizona in exchange for the Ravens' 58th (second round) and 158th (fifth round) picks.

2016

Rd.	Pk.	Pos.	Player	College
1	6	Τ	Ronnie Stanley	Notre Dame
2	42	OLB	Kamalei Correa	Boise State
3	70	DE	Bronson Kaufusi	Brigham Young
4a	104	CB	Tavon Young	Temple
4b	107	WR	Chris Moore	Cincinnati
4c	130	G/T	Alex Lewis	Nebraska
4d	132	DT	Willie Henry*	Michigan
4e	134	RB	Kenneth Dixon*	Louisiana Tech
5	146	OLB	Matthew Judon	Grand Valley State
6a	182	WR/RS	Keenan Reynolds	Navy
6b	209	CB	Maurice Canady*	Virginia

Ravens traded the 36th-overall choice to Jacksonville in exchange for the draft's 38th pick and a fifth-round pick (146th overall). Traded the 38th pick to Miami in exchange for the 42nd-overall pick and a fourth-round pick (107th overall).

2017

Rd.	Pk.	Pos.	Player	College
1	16	CB	Marlon Humphrey	Alabama
2	47	OLB	Tyus Bowser	Houston
3	74	DE	Chris Wormley	Michigan
3	78	OLB	Tim Williams	Alabama
4	122	G	Nico Siragusa	San Diego State
5	159	G/T	Jermaine Eluemunor	Texas A&M
6	186	S	Chuck Clark	Virginia Tech

* Compensatory Pick

	2018							
Rd.	Pk.	Pos.	Player	College				
1a	25	TE	Hayden Hurst	South Carolina				
1b	32	QB	Lamar Jackson	Louisville				
3a	83	Τ	Orlando Brown Jr.	Oklahoma				
3b	86	TE	Mark Andrews	Oklahoma				
4a	118	CB	Anthony Averett	Alabama				
4b	122	LB	Kenny Young	UCLA				
4c	132	WR	Jaleel Scott	New Mexico State				
5	162	WR	Jordan Lasley	UCLA				
6a	190	S	DeShon Elliott	Texas				
6b	212	Τ	Greg Senat	Wagner				
6c	215	С	Bradley Bozeman*	Alabama				
7	238	DT	Zach Sieler	Ferris State				

Ravens traded the 16th-overall pick (first round) and their fifthround selection (154 overall) to the Bills for the 22nd pick in the first round and 65th-overall pick (third round). Baltimore traded the 22nd-overall selection and the 215th pick (sixth round) to Tennessee in exchange for the 25th-overall selection (used on Hayden Hurst) and the 125th pick (fourth round). Ravens traded picks in the second (52nd) and fourth (118th) rounds, as well as their 2019 second-round pick, to Philadelphia for the No. 32 overall pick (used on Lamar Jackson) and the Eagles' 2018 fourth-rounder (132nd). Ravens traded the 75th-overall pick to Kansas City in exchange for the 86th and 122nd picks. Baltimore traded the 152nd pick to Tennessee for the 162nd and 215th picks. Ravens traded the 65th pick to Oakland in exchange for the 75th-, 152nd- and 212th-overall selections. Traded the 152nd pick to Tennessee for the 162nd- and 215th-overall selections.

2019

Rd.	Pk.	Pos.	Player	College
1	25	WR	Marquise Brown	Oklahoma
3a	85	OLB	Jaylon Ferguson	Louisiana Tech
3b	93	WR	Miles Boykin	Notre Dame
4a	113	RB	Justice Hill	Oklahoma St.
4b	123	G	Ben Powers	Oklahoma
4c	127	CB	Iman Marshall	Southern Cal
5	160	DT	Daylon Mack	Texas A&M
6	197	QB	Trace McSorley	Penn State

Ravens traded the 22nd-overall pick to Philadelphia in exchange for the 25th, 127th (fourth round) and 197th (sixth round) picks. Traded picks 102 (third round), 191 (sixth round) and 193 (sixth round) to Minnesota in exchange for the 93rd-overall selection.

	2020							
Rd.	Pk.	Pos.	Player	College				
1	28	LB	Patrick Queen	LSU				
2	55	RB	J.K. Dobbins	Ohio State				
3a	71	DL	Justin Madubuike	Texas A&M				
3b	92	WR	Devin Duvernay	Texas				
3c	98	LB	Malik Harrison	Ohio State				
3d	106	G	Tyre Phillips*	Mississippi State				
4	143	G	Ben Bredeson*	Michigan				
5	170	DL	Broderick Washington	Texas Tech				
6	201	WR	James Proche	SMU				
7	219	S	Geno Stone	lowa				

Ravens traded their 60th-overall (second round) and 129th-overall (fourth round) picks to New England in exchange for the 71st and 98th (third round) picks. Baltimore traded its 225th-overall pick and a 2021 fifth-round pick to Minnesota in exchange for the 201st and 219th (seventh round) picks.

2021

Rd.	Pk.	Pos.	Player	College
1a	27	WR	Rashod Bateman	Minnesota
1b	31	OLB	Odafe Oweh	Penn State
3a	94	G	Ben Cleveland	Georgia
3b	104	CB	Brandon Stephens*	Southern Methodist
4	131	WR	Tylan Wallace	Oklahoma State
5a	160	CB	Shaun Wade	Ohio State
5b	171	0LB	Daelin Hayes	Notre Dame
5c	184	TE	Ben Mason*	Michigan

Ravens traded their 136th (fourth round) & 210th (sixth round) picks to Arizona in exchange for the 160th pick and a 2022 fourth-round pick.

* Compensatory Pick

MOST RAVENS DRAFT PICKS [BY SCHOOL]

Alabama 11, Arizona 2, Arizona State 2, Auburn 1, Ball State 1, Baylor 1, Boise State 1, Bowling Green 1, BYU 2, California 2, Cal Poly 1, Central Florida 3, Central Missouri State 1, Cincinnati 2, Coastal Carolina 1, Colorado 3, Colorado State 1, Colorado State - Pueblo 1, Delaware 3, East Carolina 2, Eastern Washington 1, Elon 1, Ferris State 1, Florida 4, Florida International 1, Florida State 3, Georgia 3, Georgia Tech 5, Grand Valley State 1, Harvard 1, Houston 1, Illinois 1, Indiana 2, Iowa 3, Iowa State 1, Kansas State 2, Kentucky 3, Louisiana Tech 2, Louisville 4, LSU 1, Maryland 3, Miami (FL) 6, Michigan 5, Minnesota 3, Mississippi 1, Mississippi State 2, Missouri Southern State 1, Montana 1, Morehouse 1, Navy 1, Nebraska 2, New Mexico 2, New Mexico State 2, Nicholls State 1, Norfolk State 1, North Carolina 1, Northern Arizona 1, Northwestern 1, Northwestern State 1, Notre Dame 8, Ohio State 5, Ohio University 1, Oklahoma 11, Oklahoma State 2, Oregon 4, Oregon State 2, Penn State 5, Rutgers 1, San Diego State 1, South Carolina 1, South Carolina State 1, Southern California 2, Southern Methodist 2, Southern Mississippi 2, Southwest Louisiana 1, Stephen F. Austin 1, Syracuse 3, Temple 2, Tennessee 4, Tennessee State 1, Texas 5, Texas A&M 3, Texas Christian 1, Texas Southern 1, Texas Tech 2, Toledo 1, Trinity International 1, UCLA 3, Utah 3, UTEP 1, Virginia 5, Virginia Tech 4, Wagner 1, Wake Forest 2, Washington State 1, Weber State 2, Western Illinois 1, Wisconsin 2, Wyoming 1

Schools/Draft Fast Fact: Alabama (11) and Oklahoma (11) have produced the most Ravens' draft picks.

RAVENS ATTENDANCE & SHUTOUTS

ALL-TIME ATTENDANCE FIGURES

Year	Home Attend.	Home Average	Road Attend.	Road Average	Preseason Attend.	Playoffs Attend.	Total Attend.	Average
1996	471,665	58,958	434,075	54,259	217,533	——	1,123,273	56,164
1997	475,236	59,404	465,680	58,210	189,179		1,130,095	56,505
1998	549,531	68,691	434,548	54,318	228,568		1,212,647	60,632
1999	547,127	68,391	458,844	57,356	214,734		1,220,705	61,035
2000	551,695	68,961	510,678	63,834	281,125	272,870	1,616,368	67,349
2001	554,991	69,374	508,251	63,531	209,222	136,227	1,408,691	67,080
2002	554,724	69,341	519,740	64,925	270,117		1,344,581	67,229
2003	556,634	69,579	450,295	56,287	275,416	69,452	1,351,797	64,371
2004	558,594	69,824	564,694	70,586	281,567		1,404,855	70,243
2005	563,076	70,385	533,939	66,742	251,796		1,348,811	67,441
2006	566,547	70,818	558,640	69,830	264,087	71,162	1,460,436	69,545
2007	569,226	71,153	542,974	67,872	273,271		1,385,471	69,274
2008	570,152	71,269	545,313	68,164	270,352	208,733	1,594,550	69,328
2009	568,660	71,083	505,417	63,177	278,713	136,291	1,489,081	67,686
2010	569,817	71,227	553,619	69,202	256,642	137,069	1,517,147	68,961
2011	569,792	71,224	514,110	64,264	277,681	140,303	1,501,886	68,268
2012	570,229	71,279	539,175	67,397	262,889	287,891	1,660,184	69,174
2013	569,084	71,136	536,938	67,117	242,044		1,348,066	67,403
2014	568,353	71,044	527,776	65,972	292,033	131,536	1,519,698	69,077
2015	568,018	71,002	515,901	64,488	278,422		1,362,341	68,117
2016	568,823	71,103	565,310	70,664	279,483		1,413,616	70,681
2017	564,709	70,589	523,347	65,418	278,259		1,366,315	68,316
2018	563,451	70,431	489,932	61,242	280,695	70,432	1,404,510	63,841
2019	565,020	70,628	526,343	65,793	243,499	71,254	1,406,116	66,958
<u>2020**</u>	4,345	543	40,173	5,022		20,801	65,319	3,629
Total	13,339,499	69,454^	12,365,712	64,194^	6,197,327	1,754,021	33,656,559	66,782^
# of Ga	ames 200		200		96*	27	521	

^{**}Reduced capacities due to COVID-19 pandemic

^{*8/13/01 @} Philadelphia cancelled: field conditions

	Sie Sie	RA	VENS ALL-TIME S	HUTOUTS	11.	The Contract of the Contract o
DATE	OPPONENT	SCORE	YARDS ALLOWED	SACKS/YDS	INTs/YDS	LEADING TACKLER
12/26/99	Cincinnati Bengals	22-0	280	7/39	2/53	Ray Lewis (11)
09/03/00	@ Pittsburgh Steelers	16-0	229	1/6	0/0	Ray Lewis (7)
09/24/00	Cincinnati Bengals	37-0	109	4/15	2/15	Michael McCrary (7)
10/01/00	@ Cleveland Browns	12-0	230	1/9	3/5	Ray Lewis (10)
11/19/00	Dallas Cowboys	27-0	193	1/1	3/42	Ray Lewis (8)
12/23/01	Cincinnati Bengals	16-0	305	3/22	3/94	Ray Lewis (12)
12/21/03	@ Cleveland Browns	35-0	241	5/30	1/52	Ray Lewis (12)
09/10/06	@ Tampa Bay Buccaneers	27-0	142	3/21	3/123	Ray Lewis (10)
11/26/06	Pittsburgh Steelers	27-0	172	9/73	2/7	Ray Lewis (9)
11/16/09	@ Cleveland Browns	16-0	160	4/25	2/59	Ray Lewis (8)
09/10/17	@ Cincinnati Bengals	20-0	221	5/26	4/69	Tony Jefferson (9)
10/26/17	Miami Dolphins	40-0	196	3/25	2/113	Brandon Carr (7)
11/19/17	@ Green Bay Packers	23-0	265	6/49	3/18	Patrick Onwuasor (10)
10/14/18	@ Tennessee Titans	21-0	106	11/66	0/0	Za'Darius Smith (5)

Shutout Fast Fact:

[^]Total Averages do not include the limited capacity for 2020 season

[•] The Ravens have posted an NFL-high 14 shutouts since their 1996 inception, a mark that included three opponent "blankings" in 2017. That season, Baltimore became the fifth team – and first since 2003 (NE) – in 30 years to record at least three shutouts in a season. Dating back to 2017, the Ravens' four total shutouts rank as the NFL's most.

RAVENS IN PRIMETIME

	DECORDE IN DRIM	ETIME (NAT	TONAL CAMEC CTARTING	ACTED 7	IM ETT.
Total Dri	metime Games	1000	TONAL GAMES STARTING		imetime
	Primetime Record40-31		metime		time
Sunday I	Primetime		rimetime8-5	Road Primet	time18-23
2020		2013		2007	
Mon. 09/2	28 Kansas City at Baltimore L, 20-34 (ESPN)	Thu. 09/05	Baltimore at Denver L, 27-49 (NBC)	Mon. 09/10	Baltimore at Cincinnati L, 20-27 (ESPN)
Sun. 11/	15 Baltimore at New England L, 17-23 (NBC)	Thu. 11/28	Pittsburgh at Baltimore W, 22-20 (NBC)	Mon. 11/05	Baltimore at Pittsburgh L, 7-38 (ESPN)
Tues. 12/		Mon. 12/16	Baltimore at Detroit W, 18-16 (ESPN)	Mon. 12/03	
Mon. 12/		2012	, (- ,	Sun. 12/09	Indianapolis at Baltimore L, 20-44 (NBC)
	, (,	Mon. 09/10	Cincinnati at Baltimore		_, (0,
2019	02 Now England at Baltimara	C 00/22	W, 44-13 (ESPN)	2006	Daltimana at Damina
Sun. 11/0	W, 37-20 (NBC)	Sun. 09/23	New England at Baltimore W, 31-30 (NBC)	Mon. 10/09	Baltimore at Denver L, 3-13 (ESPN)
Mon. 11/2	W, 45-6 (ESPN)	Thu. 09/27	Cleveland at Baltimore W, 23-16 (NFL Network)	Thu. 11/30	Baltimore at Cincinnati L, 7-13 (NFL Network)
Thu. 12/	12 NY Jets at Baltimore W, 42-21 (NFLN)	Sun. 11/18	Baltimore at Pittsburgh W, 13-10 (NBC)	2005	
2018		2011		Sun. 09/11	Indianapolis at Baltimore L, 7-24 (ESPN)
Thu. 09/	13 Baltimore at Cincinnati L, 23-34 (FOX/NFLN)	Sun. 10/02	New York Jets at Baltimore W, 34-17 (NBC)	Mon. 10/31	Baltimore at Pittsburgh L, 19-20 (ABC)
Sun. 09/3		Mon. 10/24	Baltimore at Jacksonville L, 7-12 (ESPN)	Mon. 12/19	
Sat. 12/2		Sun. 11/06	Baltimore at Pittsburgh W, 23-20 (NBC)	Sun. 12/25	Minnesota at Baltimore W, 30-23 (ESPN)
2017	, , ,	Thu. 11/24	San Francisco at Baltimore W, 16-6 (NFL Network)	2004	, (,
Thu. 10/2	26 Miami at Baltimore W, 40-0 (CBS/NFLN)	Sun. 12/18	Baltimore at San Diego L, 14-34 (NBC)	Mon. 10/04	Kansas City at Baltimore L, 24-27 (ABC)
Mon. 11/2		2010	_,	Sun. 10/10	
Sun. 12/		Mon. 09/13	Baltimore at New York Jets W, 10-9 (ESPN)	Sun. 11/07	
2016	_, == == (, == =,	Thu. 11/11	Baltimore at Atlanta L, 21-26 (NFL Network)	Sun. 12/19	Baltimore at Indianapolis L, 10-20 (ESPN)
Thu. 11/	10 Cleveland at Baltimore W, 28-7 (NFLN)	Sun. 12/05	Pittsburgh at Baltimore L, 10-13 (NBC)	2003	2, 10 20 (2011)
Mon. 12/		Mon. 12/13	Baltimore at Houston W, 34-28 OT (ESPN)	Sun. 11/09	Baltimore at St. Louis L, 22-33 (ESPN)
2015	_, (,	2009	,	Sun. 12/28	
Thu. 10/0	01 Baltimore at Pittsburgh W, 23-20 OT (CBS/NFLN)	Mon. 11/16	Baltimore at Cleveland W, 16-0 (ESPN)	2002	VV, 10 10 01 (E011V)
Mon. 10/2		Sun. 11/29	Pittsburgh at Baltimore W, 20-17 OT (NBC)	Mon. 09/30	Denver at Baltimore W, 34-23 (ABC)
Mon. 11/3		Mon. 12/07	Baltimore at Green Bay L, 14-27 (ESPN)	Sun. 10/06	
2014		2000			
2014 Thu. 09/	•	2008 Mon. 09/29	Baltimore at Pittsburgh		
Sun. 11/0		Sun. 12/07	L, 20-23 (ESPN) Washington at Baltimore		
Mon. 11/2	L, 23-43 (NBC) 24 Baltimore at New Orleans	Sat. 12/20	W, 24-10 (NBC) Baltimore at Dallas		
IVIOII. II/	W, 34-27 (ESPN)	Jul. 12/20	W, 33-24 (NFL Network)	(co	ntinued on next page)

RAVENS IN PRIMETIME [CONT'D]


2001		2000			1998		
Mon. 11/12	Baltimore at Tennessee W, 16-10 (ABC)	Sun. 09	9/17	Baltimore at Miami L, 6-19 (ESPN)	Sun.	09/27	Cincinnati at Baltimore W, 31-24 (ESPN)
Sun. 12/16	Pittsburgh at Baltimore L, 21-26 (ESPN)	Sun. 10	0/08	Baltimore at Jacksonville W, 15-10 (ESPN)	1997		
Sat. 12/29	Baltimore at Tampa Bay L, 10-22 (ABC)	1999		, , , , ,	Sun.	11/09	Baltimore at Pittsburgh L, 0-37 (ESPN)
Mon. 01/07	Minnesota at Baltimore	Thu. 10	0/21	Kansas City at Baltimore	1996		, , ,
•	W, 19-3 (ABC)			L, 8-35 (ESPN)	Sun.	10/13	Baltimore at Indianapolis L, 21-26 (ESPN)

COLDEST HOME GAMES

On Dec. 31, 2017 vs. Cincinnati, it was 19 degrees (felt like 7 with wind chill) at kickoff, marking the coldest home game in Ravens history. The previous record was 22 degrees (5 wind chill) on 12/31/00 vs. Denver in a Wild Card playoff.

COLDEST HOME GAMES RAVENS FRANCHISE HISTORY

Date	Opponent	Kickoff Temp.	Wind Chill
12/31/17	Cincinnati	19	7
12/31/00	Denver (WC)	22	5
12/07/08	Washington	29	12
12/19/05	Green Bay	29	19
1/15/12	Houston (Div.)	31	24



2020 PRIMETIME THRILLER AT CLEVELAND

In a battle for the ages and one of the best games ever played on Monday Night Football, the Ravens produced a thrilling 47-42 victory over the host Browns on 12/14/20. Baltimore twice held 14-point leads, but the high-powered Cleveland attack kept climbing back, eventually taking a 35-34 edge midway through the fourth quarter after QB Lamar Jackson left the game with cramps. After Jackson's backup, QB Trace McSorley, went down with a knee injury with 2:12 remaining, No. 8 returned from the locker room on the ensuing 4th-and-5 play, ultimately connecting with WR Marguise Brown for an improbable 44-yard TD to give Baltimore the lead (a RB J.K. Dobbins 2-point conversion made the score 42-35). Cleveland then drove 75 yards in 47 seconds to tie the score, setting up Jackson's next drive (38 yards) that put K Justin Tucker in position to hit a game-winning 55-yard FG with :02 remaining. (A late safety by CB Marlon Humphrey on multiple desperation laterals by Cleveland led to the final score.) Jackson rushed for 2 TDs and 124 of the Ravens' 231 ground yards, also completing 11-of-17 passes for 163 yards and the TD to Brown. TE Mark Andrews, who made 3 clutch catches on the game-winning drive, hauled in 5 passes for 78 yards.



ALL-TIME WIN / LOSS RESULTS

ı	R	Ē	C	ī	П	1	١	R	•	2	Ē	Λ	Ç	ì	n	Ī	V	١	V	V	I	N	1	Ī	n	ľ	c	C	R	Ē	C	1	Ī	L	r	2
1	n	Е	u	ı	J	LP	•	n	-	3	E,	н	Ю	н	u	ш	V	'	V۱	v	ш	IV	17	L	.u		3	a	n	Е	-	ш	J	_		•

Overall. 225-174-1 138-61-1 87-113 In M&T Bank Stadium (since 1998) 131-53 131-53 n/a Coached by Ted Marchibroda 16-31-1 11-12-1 5-19 Coached by Brian Billick 80-64 50-22 30-42 Coached by John Harbaugh 129-79 77-27 52-52 VS. AFC Teams 167-135 101-51 66-84 VS. AFC North. 67-47 39-18 28-29 VS. AFC Central (1996-2001) 26-28 13-14 13-14 VS. AFC South. 22-18 14-6 8-12 VS. AFC West 22-18 14-6 8-12 VS. AFC West 25-21 16-8 9-13 VS. NFC Teams 58-39-1 37-10-1 21-29 VS. NFC North. 8-8 6-2 2-6 VS. NFC Central (1996-2001) 3-5 3-1 0-4 VS. NFC South 12-8 6-4 6-4 VS. NFC West 18-9 12-1 6-8 On Modnesday 0-1 <td< th=""><th>HEGULAN SEASON WIN/EUSS HESULIS</th><th></th><th></th><th></th></td<>	HEGULAN SEASON WIN/EUSS HESULIS			
In M&T Bank Stadium (since 1998) 131-53 131-53n/a Coached by Ted Marchibroda 16-31-1 11-12-1 5-19 Coached by Brian Billick 80-64 50-22 30-42 Coached by John Harbaugh 129-79 77-27 52-52 vs. AFC Teams 167-135 101-51 66-84 vs. AFC North 67-47 39-18 28-29 vs. AFC Contral (1996-2001) 26-28 13-14 13-14 vs. AFC East 27-21 19-5 8-16 vs. AFC South 22-18 14-6 8-12 vs. AFC South 22-18 14-6 8-12 vs. AFC West 25-21 16-8 9-13 vs. NFC Teams 58-39-1 37-10-1 21-29 vs. NFC Central (1996-2001) 3-5 3-1 37-10-1 21-29 vs. NFC Central (1996-2001) 3-5 3-1 0-4 vs. NFC West 12-8 6-4 6-4 6-4 6-4 0-4 0-4 0-4 0-4 0-4 0-4 0-4 0-4 0-4 0		Overall Record	<u>Home</u>	<u>Away</u>
Coached by Ted Marchibroda 16-31-1 11-12-1 5-19 Coached by Brian Billick 80-64 50-22 30-42 Coached by John Harbaugh 129-79 77-27 52-52 vs. AFC Roms 167-135 101-51 66-84 vs. AFC North 67-47 39-18 28-29 vs. AFC Central (1996-2001) 26-28 13-14 13-14 vs. AFC South 22-18 14-6 81-2 vs. AFC West 22-18 14-6 8-16 vs. AFC West 25-21 16-8 9-13 vs. NFC Isams 58-39-1 37-10-1 21-29 vs. NFC North 8-8 6-2 2-6 vs. NFC Central (1996-2001) 3-5 3-1 0-4 vs. NFC East 17-9-1 10-2-1 7-7 vs. NFC West 12-8 6-4 6-4 vs. NFC West 18-9 12-1 6-8 On Tuesday 10-0 10-0 0-1 On Wednesday 0-1 0-0 0-1	Overall	225-174-1	138-61-1	
Coached by Brian Billick 80-64 50-22 30-42 Coached by John Harbaugh 129-79 77-27 52-52 vs. AFC Teams 167-135 101-51 66-84 vs. AFC North 67-47 39-18 28-29 vs. AFC Central (1996-2001) 26-28 13-14 13-14 vs. AFC East 27-21 19-5 8-16 vs. AFC South 22-18 14-6 8-12 vs. AFC West 25-21 16-8 9-13 vs. NFC Teams 58-39-1 37-10-1 21-29 vs. NFC North 8-8 6-2 2-6 vs. NFC Central (1996-2001) 3-5 3-1 0-4 vs. NFC South 12-8 6-4 6-4 vs. NFC South 12-8 6-4 6-4 vs. NFC West 18-9 12-1 6-8 0n Monday Night Football 14-12 5-3 9-9 0n Tuesday 0-1 0-0 0-1 0n Season Upeners 1-1 9-3 6-11	In M&T Bank Stadium (since 1998)	131-53		n/a
Coached by John Harbaugh 129-79 77-27 52-52 vs. AFC Teams 167-135 101-51 66-84 vs. AFC North 67-47 39-18 28-29 vs. AFC Central (1996-2001) 26-28 13-14 13-14 vs. AFC East 27-21 19-5 8-16 vs. AFC West 22-18 14-6 8-12 vs. AFC West 25-21 16-8 9-13 vs. NFC Teams 58-39-1 37-10-1 21-29 vs. NFC North 8-8 6-2 2-6 vs. NFC Central (1996-2001) 3-5 3-1 0-4 vs. NFC Seat 17-9-1 10-2-1 7-7 vs. NFC South 12-8 6-4 6-4 vs. NFC West 18-9 12-1 6-8 NFC West 19-9 10-0 0-0 NFC West 19-9 10-	Coached by Ted Marchibroda	16-31-1		5-19
vs. AFC Teams 167-135 101-51 66-84 vs. AFC Central (1996-2001) 26-28 13-14 13-14 vs. AFC East 27-21 19-5 8-16 vs. AFC South 22-18 14-6 8-12 vs. AFC West 25-21 16-8 9-13 vs. NFC Teams 58-39-1 37-10-1 21-29 vs. NFC Ontrh 8-8 6-2 2-6 vs. NFC East 17-9-1 10-2-1 7-7 vs. NFC East 17-9-1 10-2-1 7-7 vs. NFC West 12-8 6-4 6-4 vs. NFC West 18-9 12-1 6-8 0n Monday Night Football 14-12 5-3 9-9 0n Tuesday 1-0 1-0 0-0 0n Wednesday 0-1 0-0 0-1 0n Saturday 4-1 2-0 2-1 0n Suturday 4-1 2-0 2-1 0n Sunday Night Football 15-14 9-3 6-11 1n Overtime 13-14-1 7-5-1 6-9 Ravens Shutout Wins 14-0 <td>Coached by Brian Billick</td> <td></td> <td> 50-22</td> <td> 30-42</td>	Coached by Brian Billick		50-22	30-42
vs. AFC North. 67-47 39-18 28-29 vs. AFC Central (1996-2001) 26-28 13-14 13-14 vs. AFC South. 27-21 19-5 8-6 vs. AFC West 22-18 14-6 8-12 vs. AFC West 25-21 16-8 9-13 vs. NFC Teams 58-39-1 37-10-1 21-29 vs. NFC North. 8-8 6-2 2-6 vs. NFC Central (1996-2001) 3-5 3-1 0-4 vs. NFC South 17-9-1 10-2-1 7-7 vs. NFC West 18-9 12-1 6-8 0n Monday Night Football 14-12 5-3 9-9 0n Tuesday. 1-0 10-0 0-0 0n Thursday Night Football 8-5 7-1 1-4 0n Saturday. 4-1 2-0 2-1 0n Sunday Night Football 15-14 9-3 6-11 1n Overtime. 13-4-1 7-5-1 6-9 Ravens Shutout Wins 14-0 6-0 8-0 In Season Openers. 14-11 9-4 5-7	Coached by John Harbaugh	129-79	77-27	52-52
vs. AFC Central (1996-2001) 26-28 13-14 13-14 vs. AFC East 27-21 19-5 8-16 vs. AFC West 22-18 14-6 8-12 vs. AFC West 25-21 16-8 9-13 vs. NFC Teams 58-39-1 37-10-1 21-29 vs. NFC North 8-8 6-2 2-6 vs. NFC Central (1996-2001) 3-5 3-1 0-4 vs. NFC South 17-9-1 10-2-1 7-7 vs. NFC South 12-8 6-4 6-4 vs. NFC West 18-9 12-1 6-8 0n Monday Night Football 14-12 5-3 9-9 0n Tuesday. 1-0 1-0 0-0 0n Wednesday 0-1 0-0 0-1 0n Saturday 4-1 2-0 2-1 0n Sunday Night Football 15-14 9-3 6-11 1n Overtime 13-14-1 7-5-1 6-9 Ravens Shutout Wins 14-0 6-0 8-0 In Season Openers 14-11 9-4 5-7 Indoors 7-				
vs. AFC East 27-21 19-5 8-16 vs. AFC South 22-18 14-6 8-12 vs. AFC West 25-21 16-8 9-13 vs. NFC Teams 58-39-1 37-10-1 21-29 vs. NFC North 8-8 6-2 2-6 vs. NFC Central (1996-2001) 3-5 3-1 0-4 vs. NFC South 17-9-1 10-2-1 7-7 vs. NFC West 18-9 12-1 6-8 0n Monday Night Football 14-12 5-3 9-9 0n Tuesday. 1-0 1-0 0-0 0n Wednesday 0-1 0-0 0-1 0n Saturday 4-1 2-0 2-1 0n Sunday Night Football 8-5 7-1 1-4 0n Saturday 4-1 2-0 2-1 0n Sunday Night Football 15-14 9-3 6-11 1n Overtime 13-14-1 7-5-1 6-9 Ravens Shutout Wins 14-0 6-0 8-0 In Season Openers 14-11 9-4 5-7 Indoors 7-15				
vs. AFC South 22-18 14-6 8-12 vs. AFC West 25-21 16-8 9-13 vs. NFC Teams 58-39-1 37-10-1 21-29 vs. NFC North 8-8 6-2 2-6 vs. NFC Central (1996-2001) 3-5 3-1 0-4 vs. NFC East 17-9-1 10-2-1 7-7 vs. NFC South 12-8 6-4 6-4 vs. NFC West 18-9 12-1 6-8 0n Monday Night Football 14-12 5-3 9-9 0n Tuesday. 1-0 1-0 0-0 0n Wednesday 0-1 0-0 0-1 0n Saturday 4-1 2-0 2-1 0n Sunday Night Football 8-5 7-1 1-4 0n Sunday Night Football 15-14 9-3 6-11 1n Overtime 13-14-1 7-5-1 6-9 Ravens Shutout Wins 14-0 6-0 8-0 In Season Openers 14-11 9-4 5-7 Indoors 7-15 n/a 7-15 Note: Baltimore has played in Houston's R				
vs. AFC West 25-21 16-8 9-13 vs. NFC Teams 58-39-1 37-10-1 21-29 vs. NFC North 8-8 6-2 2-6 vs. NFC Central (1996-2001) 3-5 3-1 0-4 vs. NFC East 17-9-1 10-2-1 7-7 vs. NFC South 12-8 6-4 6-4 vs. NFC West 18-9 12-1 6-8 On Monday Night Football 14-12 5-3 9-9 On Tuesday 0-1 0-0 0-1 On Wednesday 0-1 0-0 0-1 On Saturday 4-1 2-0 2-1 On Sunday Night Football 8-5 7-1 1-4 On Sunday Night Football 15-14 9-3 6-11 In Overtime 13-14-1 7-5-1 6-9 Ravens Shutout Wins 14-0 6-0 8-0 In Season Openers 14-11 9-4 5-7 Indoors 7-15 n/a 7-15 Note: Baltimore has played in Houston's Reliant/NRG Stadium six times (4-2), Indy's Lucas Oil Stadium three times (1-2), Dallas' Texas Stadium once (1-	vs. AFC East	27-21		8-16
vs. NFC Teams 58-39-1 37-10-1 21-29 vs. NFC North 8-8 6-2 2-6 vs. NFC Central (1996-2001) 3-5 3-1 0-4 vs. NFC East 17-9-1 10-2-1 7-7 vs. NFC South 12-8 6-4 6-4 vs. NFC West 18-9 12-1 6-8 0n Monday Night Football 14-12 5-3 9-9 0n Tuesday 1-0 1-0 0-0 0n Tuesday Night Football 8-5 7-1 1-4 0n Saturday 0-1 0-0 0-1 0n Saturday 4-1 2-0 2-1 0n Sunday Night Football 15-14 9-3 6-11 1n Overtime 13-14-1 7-5-1 6-9 Ravens Shutout Wins 14-0 6-0 8-0 In Season Openers 14-11 9-4 5-7 Indoors 7-15 n/a 7-15 Note: Baltimore has played in Houston's Reliant/NRG Stadium six times (4-2), Indy's Lucas Oil Stadium three times (1-2), Dallas' Texas Stadium once (1-0) Four of those games at Reliant Stadium/NRG Stadium (12/13/10, 10/21/12, 12/21/14 & 9/20/20) <td>vs. AFC South</td> <td> 22-18</td> <td></td> <td> 8-12</td>	vs. AFC South	22-18		8-12
vs. NFC North. 8-8 6-2 2-6 vs. NFC Central (1996-2001). 3-5 3-1 0-4 vs. NFC East. 17-9-1 10-2-1 7-7 vs. NFC South 12-8 6-4 6-4 vs. NFC West. 18-9 12-1 6-8 On Monday Night Football 14-12 5-3 9-9 On Tuesday. 1-0 1-0 0-0 On Wednesday 0-1 0-0 0-1 On Saturday 4-1 2-0 2-1 On Sunday Night Football 15-14 9-3 6-11 In Overtime 13-14-1 7-5-1 6-9 Ravens Shutout Wins 14-0 6-0 8-0 In Season Openers 14-11 9-4 5-7 Indoors 7-15 n/a 7-15 Note: Baltimore has played in Houston's Reliant/NRG Stadium six times (4-2), Indy's Lucas Oil Stadium (12/13/10, 10/21/12, 12/21/14 & 9/20/20)	vs. AFC West	25-21		9-13
vs. NFC Central (1996-2001). 3-5. 3-1. 0-4 vs. NFC East. 17-9-1. 10-2-1. 7-7 vs. NFC South. 12-8. 6-4. 6-4 vs. NFC West. 18-9. 12-1. 6-8 0n Monday Night Football. 14-12. 5-3. 9-9 0n Tuesday. 1-0. 1-0. 0-0 0n Thursday Night Football. 8-5. 7-1. 1-4 0n Saturday. 4-1. 2-0. 2-1 0n Sunday Night Football. 15-14. 9-3. 6-11 In Overtime. 13-14-1. 7-5-1. 6-9 Ravens Shutout Wins 14-0. 6-0. 8-0 In Season Openers. 14-11. 9-4. 5-7 Indoors. 7-15. n/a 7-15 Note: Baltimore has played in Houston's Reliant/NRG Stadium six times (4-2), Indy's Lucas Oil Stadium three times (1-2), Dallas' Texas Stadium once (1-0) and Atlanta's Mercedes-Benz Stadium once (1-0). Four of those games at Reliant Stadium/NRG Stadium (12/13/10, 10/21/12, 12/21/14 & 9/20/20)	vs. NFC Teams	58-39-1		21-29
vs. NFC East 17-9-1 10-2-1 7-7 vs. NFC South 12-8 6-4 6-4 vs. NFC West 18-9 12-1 6-8 On Monday Night Football 14-12 5-3 9-9 On Tuesday 1-0 1-0 0-0 On Wednesday 0-1 0-0 0-1 On Thursday Night Football 8-5 7-1 1-4 On Saturday 4-1 2-0 2-1 On Sunday Night Football 15-14 9-3 6-11 In Overtime 13-14-1 7-5-1 6-9 Ravens Shutout Wins 14-0 6-0 8-0 In Season Openers 14-11 9-4 5-7 Indoors 7-15 n/a 7-15 Note: Baltimore has played in Houston's Reliant/NRG Stadium six times (4-2), Indy's Lucas Oil Stadium three times (1-2), Dallas' Texas Stadium once (1-0) and Atlanta's Mercedes-Benz Stadium once (1-0). Four of those games at Reliant Stadium/NRG Stadium (12/13/10, 10/21/12, 12/21/14 & 9/20/20)	vs. NFC North		6-2	2-6
vs. NFC East 17-9-1 10-2-1 7-7 vs. NFC South 12-8 6-4 6-4 vs. NFC West 18-9 12-1 6-8 On Monday Night Football 14-12 5-3 9-9 On Tuesday 1-0 1-0 0-0 On Wednesday 0-1 0-0 0-1 On Thursday Night Football 8-5 7-1 1-4 On Saturday 4-1 2-0 2-1 On Sunday Night Football 15-14 9-3 6-11 In Overtime 13-14-1 7-5-1 6-9 Ravens Shutout Wins 14-0 6-0 8-0 In Season Openers 14-11 9-4 5-7 Indoors 7-15 n/a 7-15 Note: Baltimore has played in Houston's Reliant/NRG Stadium six times (4-2), Indy's Lucas Oil Stadium three times (1-2), Dallas' Texas Stadium once (1-0) and Atlanta's Mercedes-Benz Stadium once (1-0). Four of those games at Reliant Stadium/NRG Stadium (12/13/10, 10/21/12, 12/21/14 & 9/20/20)	vs. NFC Central (1996-2001)		3-1	0-4
vs. NFC West 18-9 12-1 6-8 On Monday Night Football 14-12 5-3 9-9 On Tuesday. 1-0 1-0 0-0 On Wednesday 0-1 0-0 0-1 On Thursday Night Football 8-5 7-1 1-4 On Saturday 4-1 2-0 2-1 On Sunday Night Football 15-14 9-3 6-11 In Overtime 13-14-1 7-5-1 6-9 Ravens Shutout Wins 14-0 6-0 8-0 In Season Openers 14-11 9-4 5-7 Indoors 7-15 n/a 7-15 Note: Baltimore has played in Houston's Reliant/NRG Stadium six times (4-2), Indy's Lucas Oil Stadium three times (1-2), Dallas' Texas Stadium once (1-0) and Atlanta's Mercedes-Benz Stadium once (1-0). Four of those games at Reliant Stadium/NRG Stadium (12/13/10, 10/21/12, 12/21/14 & 9/20/20)	vs. NFC East	17-9-1		
On Monday Night Football 14-12 5-3 9-9 On Tuesday. 1-0 1-0 0-0 On Wednesday 0-1 0-0 0-1 On Thursday Night Football 8-5 7-1 1-4 On Saturday 4-1 2-0 2-1 On Sunday Night Football 15-14 9-3 6-11 In Overtime 13-14-1 7-5-1 6-9 Ravens Shutout Wins 14-0 6-0 8-0 In Season Openers 14-11 9-4 5-7 Indoors 7-15 n/a 7-15 Note: Baltimore has played in Houston's Reliant/NRG Stadium six times (4-2), Indy's Lucas Oil Stadium three times (1-2), Dallas' Texas Stadium once (1-0) and Atlanta's Mercedes-Benz Stadium once (1-0). Four of those games at Reliant Stadium/NRG Stadium (12/13/10, 10/21/12, 12/21/14 & 9/20/20)	vs. NFC South	12-8	6-4	6-4
On Monday Night Football 14-12 5-3 9-9 On Tuesday. 1-0 1-0 0-0 On Wednesday 0-1 0-0 0-1 On Thursday Night Football 8-5 7-1 1-4 On Saturday 4-1 2-0 2-1 On Sunday Night Football 15-14 9-3 6-11 In Overtime 13-14-1 7-5-1 6-9 Ravens Shutout Wins 14-0 6-0 8-0 In Season Openers 14-11 9-4 5-7 Indoors 7-15 n/a 7-15 Note: Baltimore has played in Houston's Reliant/NRG Stadium six times (4-2), Indy's Lucas Oil Stadium three times (1-2), Dallas' Texas Stadium once (1-0) and Atlanta's Mercedes-Benz Stadium once (1-0). Four of those games at Reliant Stadium/NRG Stadium (12/13/10, 10/21/12, 12/21/14 & 9/20/20)	vs. NFC West		12-1	6-8
On Tuesday. 1-0 1-0 0-0 On Wednesday 0-1 0-0 0-1 On Thursday Night Football 8-5 7-1 1-4 On Saturday 4-1 2-0 2-1 On Sunday Night Football 15-14 9-3 6-11 In Overtime 13-14-1 7-5-1 6-9 Ravens Shutout Wins 14-0 6-0 8-0 In Season Openers 14-11 9-4 5-7 Indoors 7-15 n/a 7-15 Note: Baltimore has played in Houston's Reliant/NRG Stadium six times (4-2), Indy's Lucas Oil Stadium three times (1-2), Dallas' Texas Stadium once (1-0) and Atlanta's Mercedes-Benz Stadium once (1-0). Four of those games at Reliant Stadium/NRG Stadium (12/13/10, 10/21/12, 12/21/14 & 9/20/20)	On Monday Night Football	14-12	5-3	9-9
On Wednesday 0-1 0-0 0-1 On Thursday Night Football 8-5 7-1 1-4 On Saturday 4-1 2-0 2-1 On Sunday Night Football 15-14 9-3 6-11 In Overtime 13-14-1 7-5-1 6-9 Ravens Shutout Wins 14-0 6-0 8-0 In Season Openers 14-11 9-4 5-7 Indoors 7-15 n/a 7-15 Note: Baltimore has played in Houston's Reliant/NRG Stadium six times (4-2), Indy's Lucas Oil Stadium three times (1-2), Dallas' Texas Stadium once (1-0) and Atlanta's Mercedes-Benz Stadium once (1-0). Four of those games at Reliant Stadium/NRG Stadium (12/13/10, 10/21/12, 12/21/14 & 9/20/20)	On Tuesday	1-0		0-0
On Thursday Night Football 8-5 7-1 1-4 On Saturday 4-1 2-0 2-1 On Sunday Night Football 15-14 9-3 6-11 In Overtime 13-14-1 7-5-1 6-9 Ravens Shutout Wins 14-0 6-0 8-0 In Season Openers 14-11 9-4 5-7 Indoors 7-15 n/a 7-15 Note: Baltimore has played in Houston's Reliant/NRG Stadium six times (4-2), Indy's Lucas Oil Stadium three times (1-2), Dallas' Texas Stadium once (1-0) and Atlanta's Mercedes-Benz Stadium once (1-0). Four of those games at Reliant Stadium/NRG Stadium (12/13/10, 10/21/12, 12/21/14 & 9/20/20)	On Wednesday	0-1	0-0	0-1
On Saturday 4-1 2-0 2-1 On Sunday Night Football 15-14 9-3 6-11 In Overtime 13-14-1 7-5-1 6-9 Ravens Shutout Wins 14-0 6-0 8-0 In Season Openers 14-11 9-4 5-7 Indoors 7-15 n/a 7-15 Note: Baltimore has played in Houston's Reliant/NRG Stadium six times (4-2), Indy's Lucas Oil Stadium three times (1-2), Dallas' Texas Stadium once (1-0) and Atlanta's Mercedes-Benz Stadium once (1-0). Four of those games at Reliant Stadium/NRG Stadium (12/13/10, 10/21/12, 12/21/14 & 9/20/20)				
On Sunday Night Football 15-14 9-3 6-11 In Overtime 13-14-1 7-5-1 6-9 Ravens Shutout Wins 14-0 6-0 8-0 In Season Openers 14-11 9-4 5-7 Indoors 7-15 n/a 7-15 Note: Baltimore has played in Houston's Reliant/NRG Stadium six times (4-2), Indy's Lucas Oil Stadium three times (1-2), Dallas' Texas Stadium once (1-0) and Atlanta's Mercedes-Benz Stadium once (1-0). Four of those games at Reliant Stadium/NRG Stadium (12/13/10, 10/21/12, 12/21/14 & 9/20/20)	On Saturday	4-1	2-0	2-1
In Overtime. 13-14-1	On Sunday Night Football		9-3	6-11
Ravens Shutout Wins 14-0 6-0 8-0 In Season Openers 14-11 9-4 5-7 Indoors 7-15 n/a 7-15 Note: Baltimore has played in Houston's Reliant/NRG Stadium six times (4-2), Indy's Lucas Oil Stadium three times (1-2), Dallas' Texas Stadium once (1-0) and Atlanta's Mercedes-Benz Stadium once (1-0). Four of those games at Reliant Stadium/NRG Stadium (12/13/10, 10/21/12, 12/21/14 & 9/20/20)	In Overtime.	13-14-1	7-5-1	6-9
In Season Openers	Ravens Shutout Wins	14-0	6-0	8-0
Indoors	In Season Openers	14-11	9-4	5-7
Note: Baltimore has played in Houston's Reliant/NRG Stadium six times (4-2), Indy's Lucas Oil Stadium three times (1-2), Dallas' Texas Stadium once (1-0) and Atlanta's Mercedes-Benz Stadium once (1-0). Four of those games at Reliant Stadium/NRG Stadium (12/13/10, 10/21/12, 12/21/14 & 9/20/20)	Indoors	7-15	n/a	7-15
(1-0) and Atlanta's Mercedes-Benz Stadium once (1-0). Four of those games at Reliant Stadium/NRG Stadium (12/13/10, 10/21/12, 12/21/14 & 9/20/20)	Note: Baltimore has played in Houston's Reliant/NRG	Stadium six times (4-2). Indv	's Lucas Oil Stadium three times (1-2). Dallas' 1	Texas Stadium once
came when the roof was closed, meaning those games were "indoors," while the other games listed are considered "outdoors" due to open roofs.				
One of these games at Lucas Oil Stadium (11/8/20) came when the roof was opened, deeming that an outdoor game.	One of these games at Lucas Oil Stadium (11/8/20) c	ame when the roof was open	ned, deeming that an outdoor game.	
In August				N-N
In September	In Sentember	52-33	33-9	19-24
In October				

POSTSEASON WIN/LOSS RESULTS (2000, 2001, 2003, 2006, 2008, 2009, 2010, 2011, 2012, 2014, 2018, 2019, 2020)

		Home	Away	Neutral
Overall	16-11			
vs. AFC North	1-2			n/a
vs. AFC South	4-4			n/a
vs. AFC East	4-3			n/a
vs. AFC West	4-1			n/a
vs. NFC	2-0			
* C D VVVV / : T-	EL LO D LVIV	///: N O I I A		

Super	DOWI A	/V / III	ташра, г	L, and Su	jei bowi	VEALULI III IA	ew onean	S, LA	

-	24.12	OVERTIME G	AMES:	13-14-1 REG	ULAR SE	ASON & 1-	O PLAYOFFS	The state of	•
DATE	OPP.	PLAY	TIME	RESULT	DATE	OPP.	PLAY	TIME	RESULT
10/27/96	STL	Jackson 22 Pass	0:10	W, 37-31	10/24/10	Buf.	Cundiff 38 FG	10:54	W, 37-34
11/24/96	Jax.	Hollis 34 FG	5:54	L, 25-28	12/13/10	@ Hou.	Wilson 12 INT-TD	11:55	W, 34-28
11/02/97	@ NYJ	Hall 37 FG	10:02	L, 16-19	11/25/12	@ SD	Tucker 38 FG	1:07	W, 16-13
11/16/97	Phi.	n/a	0:00	T, 10-10	12/09/12	@ Was.	Forbath 34 FG	11:37	L, 28-31
10/03/99	@ Atl.	Armour 54 Pass	12:31	W, 19-13	01/12/13	@ Den. (Div.)	Tucker 47 FG	13:18 20T	W, 38-35
11/16/03	@ Mia.	Mare 43 FG	8:48	L, 6-9	11/10/13	Cin.	Tucker 46 FG	5:27	W, 20-17
11/23/03	Sea.	Stover 42 FG	6:32	W, 44-41	11/17/13	@ Chi.	Gould 38 FG	8:41	L, 20-23
12/28/03	Pit.	Stover 47 FG	11:32	W, 13-10	10/01/15	@ Pit.	Tucker 52 FG	5:08	W, 23-20
11/14/04	@ NYJ	Stover 42 FG	7:35	W, 20-17	10/11/15	Cle.	Coons 32 FG	6:43	L, 30-33
11/20/05	Pit.	Stover 44 FG	4:09	W, 16-13	10/15/17	Chi.	Barth 40 FG	2:06	L, 24-27
11/18/07	Cle.	Dawson 33 FG	9:10	L, 30-33	10/07/18	@ Cle.	Joseph 37 FG	0:02	L, 9-12
12/16/07	@ Mia.	Camarillo 64 Pass	8:14	L, 16-22	12/09/18	@ KC	Butker 35 FG	4:42	L, 24-27
09/29/08	@ Pit.	Reed 46 FG	3:56	L, 20-23	10/06/19	@ Pit.	Tucker 46 FG	5:26	W, 26-23
11/29/09	Pit.	Cundiff 29 FG	6:42	W, 20-17	11/22/20	Ten.	Henry 29 Run	5:21	L, 24-30
10/17/10	@ NE	Gostkowski 35 FG	1:56	L, 20-23					

FRANCHISE FIRSTS / TOP COMEBACKS

RA	VENS FRANCHISE FIRS	TS .	The state of the s
EVENT First Win	OPPONENT Oakland Raiders	DATE 9/1/96	LOCATION Memorial Stadium
First Loss	Pittsburgh Steelers	9/8/96	Three Rivers Stadium
First Reception (Vinny Testaverde to TE Brian Kinchen 27 yards	Oakland Raiders - first quarter)	9/1/96	Memorial Stadium
First Touchdown (Vinny Testaverde 9-yard run - first quarter)	Oakland Raiders	9/1/96	Memorial Stadium
First Interception (Ray Lewis - second quarter)	Oakland Raiders	9/1/96	Memorial Stadium
First Field Goal (Matt Stover, 25 yards - second quarter)	Oakland Raiders	9/1/96	Memorial Stadium

M&T BANK STADIUM FIRSTS

M&T Bank Stadium opened to kick off the 1998 season, when the Ravens played their first game on Sept. 6 vs. the Steelers.

EVENT	OPPONENT	DATE	SCORE
First Win	Cincinnati Bengals	9/27/98	31-24, Ravens
First Loss	Pittsburgh Steelers	9/6/98	20-13, Steelers
First Passing TD (Jermaine Lewis from Eric Zeier, 64 Yards - fo	Pittsburgh Steelers ourth quarter)	9/6/98	20-13, Steelers
First Rushing TD (Priest Holmes, 3-Yard run - first quarter)	Cincinnati Bengals	9/27/98	31-24, Ravens
First Interception (Duane Starks - second quarter)	Pittsburgh Steelers	9/6/98	20-13, Steelers
First Field Goal (Matt Stover, 41 yards - first quarter)	Pittsburgh Steelers	9/6/98	20-13, Steelers
First Blocked Punt (Ed Reed - second quarter: Den. 16-yard line	Denver Broncos - Led to a Jamal Lewis TD 3	9/30/02 plays later)	34-23, Ravens

Date 10/30/11	Opponent vs. Arizona	Points Down/ Score 21 / 24-3	Quarter 2nd	Final Score W, 30-27
09/18/16	at Cleveland	20 / 20-0	1st	W, 25-20
11/12/06	at Tennessee	19 / 26-7	2nd	W, 27-26
11/23/03	vs. Seattle	17 / 41-24	4th	W, 44-41 OT
09/10/00	vs. Jacksonville	16 / 23-7	2nd	W, 39-36
11/14/04	at NY Jets	14 / 14-0	2nd	W, 20-17 OT
11/21/99	at Cincinnati	14 / 14-0	1st	W, 34-31
11/29/98	vs. Indianapolis	14 / 24-10	2nd	W, 38-31
10/27/96	vs. St. Louis	14 / 20-6	3rd	W, 37-31 OT

ALL-TIME RANKINGS: OFFENSE

NET YARDS		RUSH YARI		PCT. INTER		3RD DOW		KICK RETUR		POINTS/	GAME
2020 - 19th	(363.1)	2020 - 1st	(5.5)	2020 - 26th	(2.7%)	2020 - 4th	(48.8%)	2020 - 2nd	(26.7)	2020 - 7th	(29.3)
2019 - 2nd	(407.6)	2019 - 1st	(5.5)	2019 - 11th	(1.8%)	2019 - 2ndT	(47.1%)	2019 - 30th	(18.3)	2019 - 1st	(33.2)
2018 - 9th	(374.9)	2018 - 15th	(4.5)	2018 - 5th	(1.6%)	2018 - 6th	(45.0%)	2018 - 18th	(22.1)	2018 - 13th	(24.3)
2017 - 27th	(305.4)	2017 - 19th	(4.0)	2017 - 13th	(2.3%)	2017 - 27th	(34.1%)	2017 - 1st	(27.5)	2017 - 9th	(24.7)
2016 - 17th	(347.7)	2016 - 21st	(4.0)	2016 - 18th	(2.4%)	2016 - 24th	(36.9%)	2016 - 12th	(22.7)	2016 - 21st	(21.4)
	(359.3)	2015 - 24th	(3.9)	2015 - 29th	(3.1%)	2015 - 23rd	(37.6%)	2015 - 7th	(25.2)	2015 - 25th	(20.5)
2015 - 14th 2014 - 12th	(364.9)	2014 - 7th	(4.5)	2014 - 10th	(2.2%)	2014 -14th	(41.0%)	2014 - 1st	(28.3)	2014 - 8th	(25.6)
2013 - 29th	(307.4)	2013 - 32nd	(3.1)	2013 - 28th	(3.7%)	2013 - 20th	(36.4%)	2013 - 2nd	(26.4)	2013 - 25th	(20.0)
2012 - 16th	(352.5)	2012 - 12th	(4.3)	2012 - 6th	(2.0%)	2012 - 20thT	(36.9%)	2012 - 1st	(27.3)	2012 - 10th	(24.9)
2011 - 15th	(338.7)	2011 - 12th	(4.3)	2011 - 9th 2010 - 6th	(2.2%) (2.0%)	2011 - 7th 2010 - 16th	(42.4%)	2011 - 9th 2010 - 6th	(24.9) (24.7)	2011 - 12th 2010 - 16th	(23.6) (22.3)
2010 - 22nd 2009 - 13th	(322.9) (351.2)	2010 - 28th 2009 - 4th	(3.8) (4.7)	2009 - 10th	(2.5%)	2009 - 11thT	(39.0%) (41.6%)	2009 - 2nd	(26.2)	2009 - 9th	(24.4)
2008 - 18th	(324.0)	2008 - 22nd	(4.0)	2008 - 16th	(2.8%)	2008 - 15th	(40.9%)	2008 - 31st	(20.1)	2008 - 11th	(24.1)
2007 - 22nd	(302.0)	2007 - 17th	(4.0)	2007 - 6th	(2.5%)	2007 - 18th	(38.5%)	2007 - 10th	(23.5)	2007 - 24th	(17.2)
2006 - 17th	(317.0)	2006 - 31st	(3.4)	2006 - 10th	(2.7%)	2006 - 9th	(41.2%)	2006 - 10th 2005 - 22nd	(23.2) (21.5)	2006 - 12thT 2005 - 25th	(22.1) (16.6)
2005 - 24th 2004 - 31st	(293.3) (273.4)	2005 - 27th 2004 - 15th	(3.6) (4.2)	2005 - 28th 2004 - 6th	(3.7%) (2.7%)	2005 - 16th 2004 - 22nd	(39.1%) (35.1%)	2004 - 21st	(20.7)	2004 - 20th	(19.8)
2003 - 21st	(308.1)	2003 - 3rd	(4.8)	2003 - 32nd	(4.5%)	2003 - 27th	(31.9%)	2003 - 15th	(21.4)	2003 - 8th	(24.7)
2002 - 26th	(289.9)	2002 - 14th	(4.2)	2002 - 15th	(2.9%)	2002 - 24th	(37.7%)	2002 - 19th	(21.1)	2002 - 23rd	(19.7)
2001 - 14th	(320.3)	2001 - 25th	(3.7)	2001 - 18thT	(3.9%)	2001 - 19th	(35.7%)	2001 - 3rd	(23.6)	2001 - 18th	(19.9)
2000 - 16th	(313.4)	2000 - 8th	(4.3)	2000 - 21st	(3.8%)	2000 - 11th	(40.3%)	2000 - 12th	(22.3)	2000 - 14th	(20.8)
1999 - 24th	(298.6)	1999 - 10th	(4.1)	1999 - 23rd	(3.7%)	1999 - 31st	(28.4%)	1999 - 19th	(20.3)	1999 - 14th	(20.3)
1998 - 26th	(281.1)	1998 - 15th	(4.0)	1998 - 16th	(3.1%)	1998 - 28th	(30.9%)	1998 - 4th	(24.6)	1998 - 26th	(16.8)
1997 - 9th	(330.7)	1997 - 19th	(3.8)	1997 - 13th	(2.7%)	1997 - 20th	(36.1%)	1997 - 27th	(20.2)	1997 - 16th	(20.4)
1996 - 3rd	(357.7)	1996 - 7th	(4.2)	1996 - 19th	(3.5%)	1996 - 3rd	(43.8%)	1996 - 26th	(20.2)	1996 - 6th	(23.2)
YARDS PER P		NET PASS YA 2020 - 32nd		SACKS/PAS		4TH DOW		GROSS PUN 2020 - 27th	IT AVG. (44.7)	RED ZONE 2020 - 12th	TD PCT. (63.3%)
2020 - 10th 2019 - 3rd	(5.9) (6.1)	2019 - 27th	(171.2) (201.6)	2020 - 24th 2019 - 13th	(.073) (.060)	2020 - 8th 2019 - 1st	(63.2%) (70.8%)	2019 - 17th	(45.2)	2019 - 2nd	(67.2%)
2018 - 25th	(5.3)	2018 - 22nd	(222.4)	2018 - 7th	(.054)	2018 - 14th	(59.1%)	2018 - 4th	(46.6)	2018 - 20th	(55.9%)
2017 - 31st	(4.6)	2017 - 29th	(189.4)	2017 - 7th	(.045)	2017 - 4th	(62.5%)	2017 - 21st	(44.3)	2017 - 10th	(57.7%)
2016 - 24th	(5.2)	2016 - 12th	(256.3) (266.9)	2016 - 7th	(.046) (.034)	2016 - 24thT	(42.1%)	2016 - 14th 2015 - 7th	(45.8) (46.7)	2016 - 20th 2015 - 26th	(52.2%) (48.9%)
2015 - 22nd 2014 - 9th	(5.3) (5.7)	2015 - 8th 2014 - 13th	(238.7)	2015 - 1st 2014 - 2nd	(.033)	2015 - 15thT 2014 - 11thT	(50.0%) (50.0%)	2014 - 1st	(47.4)	2014 - 19th	(52.4%)
2013 - 32nd	(4.5)	2013 - 18th	(224.4)	2013 - 20th	(.072)	2013 - 22nd	(37.5%)	2013 - 13th	(45.5)	2013 - 31st	(46.2%)
2012 -16th	(5.4)	2012 - 15th	(233.7)	2012 - 17th	(.063)	2012 - 22nd	(42.9%)	2012 - 8th	(47.1)	2012 - 11th	(57.1%)
2011 - 18th	(5.2)	2011 - 19th	(213.9)	2011 - 13th	(.057)	2011 - 6thT	(57.1%)	2011 - 9th	(46.5)	2011 - 17th	(51.0%)
2010 - 23rd	(5.1)	2010 - 20th	(208.4)	2010 - 25th	(.075)	2010 - 21stT	(40.0%)	2010 - 16th	(43.6)	2010 - 22nd	(49.0%)
2009 - 14th	(5.5)	2009 - 18th	(213.7)	2009 - 20th	(.066)	2009 - 19th	(46.2%)	2009 - 19th	(43.1)	2009 - 11th	(52.6%)
2008 - 25th	(4.9)	2008 - 28th	(175.5)	2008 - 22nd	(.071)	2008 - 6th	(63.6%)	2008 - 8th	(45.0)	2008 - 25th	(47.1%)
2007 - 28th	(4.6)	2007 - 23rd	(189.7)	2007 - 19th	(.065)	2007 - 13th	(52.4%)	2007 - 15th	(43.0)	2007 - 27th	(42.2%)
2006 - 22nd	(5.0)	2006 - 11th	(214.7)	2006 - 2nd	(.031)	2006 - 2nd	(72.7%)	2006 - 18th	(43.0)	2006 - 28th	(42.3%)
2005 - 27th	(4.4)	2005 - 22nd	(193.0)	2005 - 20th	(.069)	2005 - 9th	(57.9%)	2005 - 16th	(42.8)	2005 - 28thT	(38.1%)
2004 - 28th	(4.4)	2004 - 31st	(144.5)	2004 - 19th	(.070)	2004 - 30th	(26.7%)	2004 - 22nd	(40.6)	2004 - 20th	(50.0%)
2003 - 18th	(5.1)	2003 - 32nd	(140.9)	2003 - 31st	(.092)	2003 - 4th	(63.6%)	2003 - 17th	(40.8)	2003 - 29th	(42.0%)
2002 - 25th	(4.9)	2002 - 27th	(177.9)	2002 - 26th	(.079)	2002 - 15th	(53.8%)	2002 - 19th	(40.5)	2002 - 21st	(50.0%)
2001 - 23rd	(4.7)	2001 - 16th	(207.1)	2001 - 14th	(.067)	2001 - 30th	(23.1%)	2001 - 31st	(38.0)	2001 - 26th	(41.1%)
2000 - 21st	(4.7)	2000 - 22nd	(175.9)	2000 - 21st	(.079)	2000 - 31st	(16.7%)	2000 - 20th	(40.2)	2000 - 26th	(40.0%)
1999 - 24th	(4.6)	1999 - 25th	(189.0)	1999 - 27th	(.093)	1999 - 28th	(27.3%)	1999 - 13th	(41.9)	1999 - 30th	(34.1%)
1998 - 19th	(4.9)	1998 - 25th	(179.3)	1998 - 19th	(.079)	1998 - 18thT	(40.0%)	1998 - 16th	(42.9)	1998 - 30th	(37.5%)
1997 - 12th	(5.1)	1997 - 5th	(231.4)	1997 - 8th	(.059)	1997 - 7thT	(57.1%)	1997 - 14th	(42.7)	1997 - 20th	(47.6%)
1996 - 1st	(5.6)	1996 - 2nd	(248.6)	1996 - 14th	(.063)	1996 - 25thT	(40.0%)	1996 - 14th	(43.2)	1996 - 4th	(60.0%)
RUSHING YA 2020 - 1st	RDS/GM (191.9)	NET YARDS/I 2020 - 21st	PASS PLY (6.3)	1ST DOW! 2020 - 24th	NS/GM (20.4)	PUNT RETU 2020 - 16th	RN AVG. (9.0)	NET PUNTIN 2020 - 9th	IG AVG. (42.3)	FIELD GO/ 2020 - 12th	AL PCT. (89.7%)
2019 - 1st 2018 - 2nd	(206.0)	2019 - 10th 2018 - 23rd	(6.9) (6.1)	2019 - 1st 2018 - 7thT	(24.1) (22.9)	2019 - 8th 2018 - 5th	(8.2) (11.5)	2019 - 25th 2018 - 16th	(39.8)	2019 - 2nd 2018 - 8th	(96.6%) (89.7%)
2017 - 11th	(152.6) (116.0)	2017 - 32nd	(5.1)	2017 - 15thT	(19.4)	2017 - 5th	(10.1)	2017 - 20th	(39.9)	2017 - 6th	(91.9%)
2016 - 28th	(91.4)	2016 - 26th	(5.8)	2016 - 21st	(19.8)	2016 - 21st	(7.7)	2016 - 16th	(39.9)	2016 - 1st	(97.4%)
2015 - 26th	(92.4)	2015 - 22nd	(6.1)	2015 - 16th	(20.2)	2015 - 3rd	(11.3)	2015 - 2nd	(42.9)	2015 - 21st	(82.5%)
2014 - 8th	(126.2)	2014 - 12th	(6.7)	2014 - 10th	(21.6)	2014 - 14th	(9.1)	2014 - 1st	(43.3)	2014 - 15th	(85.3%)
2013 - 30th	(83.0)	2013 - 30th	(5.4)	2013 - 24th	(18.4)	2013 - 3rd	(14.2)	2013 - 22nd	(38.9)	2013 - 6thT	(92.7%)
2012 - 11th	(118.8)	2012 - 15th	(6.2)	2012 - 15th	(19.6)	2012 - 16th	(9.4)	2012 - 6th	(40.8)	2012 - 6th	(90.9%)
2011 - 10th	(124.8)	2011 - 19th	(6.3)	2011 - 15thT	(19.5)	2011 - 19th	(9.6)	2011 - 18th	(38.6)	2011 - 26th	(76.9%)
2010 - 14th	(114.4)	2010 - 13th	(6.8)	2010 - 18th	(18.9)	2010 - 24th	(7.4)	2010 - 4th	(39.2)	2010 - 6th	(89.7%)
2009 - 5th	(137.5)	2009 - 13th	(6.7)	2009 - 13th	(20.0)	2009 - 20th	(7.4)	2009 - 19th	(37.3)	2009 - 27th	(70.0%)
2008 - 4th	(148.5)	2008 - 17th	(6.5)	2008 - 14th	(18.8)	2008 - 19th	(8.6)	2008 - 5th		2008 - 24thT	(80.0%)
2007 - 16th	(112.3)	2007 - 29th	(5.4)	2007 - 20th	(18.2)	2007 - 9th	(9.7)	2007 - 24th	(35.5)	2007 - 17th	(84.4%)
2006 - 25th	(102.3)	2006 - 8th	(6.6)	2006 - 22ndT	(17.6)	2006 - 25thT	(7.8)	2006 - 10th	(37.6)	2006 - 1st	(93.3%)
2005 - 21st	(100.3)	2005 - 27th	(5.5)	2005 - 19th	(17.9)	2005 - 1st	(11.1)	2005 - 24th	(35.2)	2005 - 9th	(85.7%)
2004 - 9th	(128.9)	2004 - 31st	(5.0)	2004 - 30th	(16.3)	2004 - 7th	(10.3)	2004 - 23rd	(34.6)	2004 - 3rd	(90.6%)
2003 - 1st	(167.1)	2003 - 27th	(5.4)	2003 - 27th	(16.2)	2003 - 24th	(7.7)	2003 - 11th	(34.9)	2003 - 9th	(85.0%)
2002 - 16th	(112.0)	2002 - 25th	(5.9)	2002 - 27th	(16.3)	2002 - 8th	(11.8)	2002 - 20th	(32.9)	2002 - 10th	(80.7%)
2001 - 11th	(113.1)	2001 - 20th	(5.9)	2001 - 8th	(18.7)	2001 - 5th	(11.7)	2001 - 29th	(32.9)	2001 - 5th	(85.7%)
2000 - 5th	(137.4)	2000 - 24th	(5.6)	2000 - 18th	(18.0)	2000 - 1st	(15.8)	2000 - 21st	(33.9)	2000 - 4th	(89.7%)
1999 - 16th	(109.6)	1999 - 28th	(5.5)	1999 - 27th	(16.2)	1999 - 24th	(7.7)	1999 - 15th	(35.1)	1999 - 7th	(84.8%)
1998 - 20th	(101.8)	1998 - 21st	(6.0)	1998 - 30th	(15.2)	1998 - 5th	(12.6)	1998 - 6th	(37.5)	1998 - 21stT	(75.0%)
1997 - 22nd	(99.3)	1997 - 11th	(6.3)	1997 - 17th	(18.3)	1997 - 2nd	(13.4)	1997 - 9th	(36.6)	1997 - 19thT	(76.5%)
1996 - 14th	(109.1)	1996 - 4th	(7.0)	1996 - 2ndT	(21.1)	1996 - 18th	(9.4)	1996 - 6th	(37.2)	1996 - 22nd	(76.0%)
1330 - 14111	(105.1)	1330 - 401	(7.0)	1990 - ZIIU I	(∠1.1)	1330 - 10111	(3.4)	1990 - 0111	(37.2)	1330 - ZZIIU	(70.070)

410

ALL-TIME RANKINGS: DEFENSE

2001 - 7th	NET YARDS	/GAME	RUSH YARI	DS/ATT.	PCT. INTER	CEPTED	3RD DOW	N PCT.	KICK RETUR	N AVG.	POINTS/0	GAME
2991 - 1st (28,9) 2018 - 3rd (31) 2018 - 2rd (21%) 2018 - 3rd (31.8) 2018 - 1sh (22.3) 2011 - 2rd (21.8) 2017 - 1sh (22.3) 201												
2015 - 2th (22.1) 2016 - 5th (3.2) 2016 - 1st (3.1) 2016 - 2nd (25.95) 2015 - 10th (2015 - 2dh (25.5)) 2015 - 2th (25.5) 2015 - 2th (2		(292.9)				(2.1%)		(34.1%)	2018 - 19th	(23.3)		(17.9)
2015 - 8th 333-4 2015 - 10th 4.00 2015 - 20th 1.15% 2015 - 12th 1.28 5th 2015 - 22th 1.25.4 2015 - 24th 1.25.1 2011 - 21th 1.25.1												
2011 - 12th												
2011 - 3rd (25.93) 2012 - 3rd (4.0) 2012 - 3rd (4.0) 2012 - 3rd (25.93) 2011 - 3rd (25.93) 2012 - 3rd (25.93) 2013 - 3rd (25.93) 2013 - 3rd (25.93) 2013 - 3rd (25.93) 2013 - 3rd (25.93	2014 - 8th	(336.9)	2014 - 3rd	(3.6)	2014 - 26th	(1.8%)	2014 - 17th	(40.3%)	2014 - 14th	(23.1)	2014 - 6th	(18.9)
2011 - 2nd (28-9) 2011 - 2nd (28-9) 2011 - 2nd (28-9) 2011 - 3nd (
2009 - 2nd (300.9) 2009 - 1st (3.4) 2009 - 1st (4.2%) 2009 - 1st (5.3%) 2009 - 3nd (5.3%) 2009 - 3n			2011 - 2nd	(3.5)		(2.8%)	2011 - 2nd	(32.1%)	2011 - 31st		2011 - 3rd	(16.6)
2003 - 2nd												
2000 - 1sh		: :				(4.2%) (4.9%)						
2006 - 96h (2847) 2006 - 96h (3.74) 2005 - 27h (2.15) 2005 - 109h (38.15) 2005 - 16h (21.8) 2005 - 109h (18.7) 2005 - 20h (21.8) 2002 - 27h (18.8) 2005 - 109h (18.7) 2005 - 20h (21.8) 2005 - 109h (18.7) 2005 - 109h (21.8) 2005 -	2007 - 6th		2007 - 1st	(2.8)	2007 - 10th	(3.5%)		(36.6%)	2007 - 24th			(24.0)
2000 - 2nd (23.40) (2000 - 2nd (3.46) (2000 - 2												
2001 - 2nd (27.73)	2004 - 6th	(300.2)	2004 - 2nd	(3.6)	2004 - 3rd	(4.2%)	2004 - 8th	(34.4%)	2004 - 27th	(23.2)	2004 - 6th	(16.8)
2001 - 2nd (277-9) 2001 - 3nd (3.4) 2001 - 21st (2.9%) 2001 - 3nd (3.08%) 2001 - 19th (21.8) 2001 - 4th (16.8) 2002 - 21st (2.9%) 2003 - 2nd (3.4%) 2003 - 19th (2.18) 2001 - 4th (16.8) 2003 - 21st (2.9%) 2003 - 2nd (3.1%) 2003 - 2nd 2003 - 2nd (3.1%) 2003 - 2nd 2003 - 2nd (3.1%) 2003 - 2nd 2003				(3.4)								
1998 - 2nd (263.9) 1999 - 2nd (3.1) 1999 - 4th (3.5%) 1998 - 12nh (3.1%) 1998 - 16th (2.1) 1999 - 6th (17.3) 1998 - 2ph (3.31) 1998 - 6th (3.6) 1989 - 19th (3.2%) 1998 - 2ph (3.2%) 1997 - 10th (2.28) 1997 - 10th (2.28) 1997 - 10th (2.28) 1997 - 10th (2.28) 1998 - 10th (2.29) 1999 - 10th (2.28) 1998 - 10th (2.29) 1999 - 10th (2.29) 199	2001 - 2nd			(3.4)		(2.9%)			2001 - 19th		2001 - 4th	
1989 - 22nd (331,1) 1989 - 6th (3.8) 1989 - 19th (3.2%) 1997 - 22nd (4.32%) 1996 - 6th (20.8) 1996 - 15th (2.1%) 1996 - 20th (2.8%) 1996 - 20th (48.2%) 1996 - 4th (20.8) 1996 - 2th (2.8%) 1996 - 2th (2.8%) 1996 - 4th (20.8) 1996 - 2th (2.8%) 1996							2000 - 5th				2000 - 1st	
1996 - 20th 688.1 1996 - 5th (3.8) 1997 - 14th (3.1%) 1997 - 23rd (40.3%) 1997 - 20th (22.8) 1996 - 20th (42.8) 1996 - 20th						(3.5%)	1999 - 12til 1998 - 22nd		1999 - 10th			
VARDS PER PLAY AVG. NET PASS YARDS/GM C2210 2020 - 6th (2210) 2020 - 15th (0.611) 2020 - 9th (45,7%) 2020 - 25th (46,7%) 2020 - 15th (62,2%) 2011 - 20th (63,2%) 2011		(335.2)		(3.6)		(3.1%)	1997 - 23rd	(40.3%)	1997 - 20th	(22.8)		(21.6)
2020 - 7th	1996 - 30th	(368.1)	1996 - 15th	(3.8)	1996 - 20th	(2.8%)	1996 - 30th	(48.2%)	1996 - 4th	(20.0)	1996 - 28th	(27.6)
2019 - 21th (5.2) 2019 - 5th (207.2) 2019 - 20th (.064) 2019 - 4th (.33.3%) 2019 - 27th (46.7) 2019 - 3rd (47.7%) 2011 - 7th (5.0) 2017 - 10th (.21.38) 2017 - 11th (.067) 2017 - 11th (.37.5%) 2017 - 9th (44.6) 2017 - 11th (48.9%) 2015 - 2015 - 13th (.54.8) 2015 - 10th (.21.38) 2015 - 13th (.54.8) 2015 - 10th (.22.38) 2015 - 13th (.68.8%) 2016 - 2015 - 13th (.49.9) 2016 - 2015 - 13th (.68.8%) 2016 - 2015 - 13th (.49.9) 2016 - 2015 - 13th (.49.9) 2016 - 2015 - 10th (.22.36) 2015 - 13th (.20.36) 2015 -												TD PCT.
2018 - 2nd (4.8)												
2016 - 8th		(4.8)	2018 - 5th	(210.0)	2018 - 13th	(.069)	2018 - 10thT	(50.0%)	2018 - 8th	(43.7)	2018 - 24th	(63.4%)
2014 - 8th									2017 - 9th 2016 - 13th			
2013 - 12th		(5.4)	2015 - 10th	(233.6)		(.064)		(44.4%)	2015 - 24th	(45.9)		(53.2%)
2011 - 2nd								(35.7%)				
2011 - 2nd								(57.1%)				
2009 - 3'rd		(4.6)			2011 - 3rd		2011 - 21st	(47.6%)	2011 - 8th		2011 - 1st	
2008 - 3rd							2010 - 17th i 2009 - 6th					
2006 - 1st	2008 - 3rd	(4.5)	2008 - 2nd	(179.7)	2008 - 14th	(.060)	2008 - 1st	(18.8%)	2008 - 9th	(42.8)	2008 - 2nd	(35.9%)
2005 - 3rd												
2003 - 1st (4.4) 2003 - 4th (175.3) 2003 - 1st (0.81) 2003 - 3rd (29.4%) 2003 - 9th (40.1) 2003 - 1sth (48.5%) 2002 - 29th (47.2%) 2001 - 1st (4.4) 2001 - 8th (188.7) 2001 - 9th (0.75) 2001 - 11th (40.0%) 2001 - 14th (41.6) 2001 - 4th (39.9%) 2000 - 2nd (4.3) 2000 - 8th (187.3) 2000 - 22nd (0.62) 2000 - 4th (21.1%) 2000 - 31st (44.5) 2000 - 2nd (29.6%) 1999 - 1st (4.1) 1999 - 6th (188.9) 1999 - 9th (0.67) 1999 - 19th (46.7%) 1999 - 21st (42.9) 1999 - 16th (47.6%) 1998 - 18th (5.0) 1998 - 24th (224.5) 1998 - 20th (0.67) 1998 - 8th (36.4%) 1998 - 10th (42.5) 1998 - 18th (5.5) 1996 - 30th (248.1) 1996 - 26th (0.53) 1996 - 18th (5.5) 1996 - 30th (248.1) 1996 - 26th (0.53) 1996 - 18th (5.3.8%) 1996 - 18th (42.9) 1997 - 17th (55.1%) 1996 - 28th (10.8) 2020 - 8th (10.8) 2020 - 8th (5.5) 2019 - 5th (5.7) 2019 - 2nd (17.3) 2019 - 29th (5.7) 2019 - 26th (40.0) 2016 - 4th (5.5) 2017 - 9th (85.2) 2018 - 24th (25.8%) 2018 - 2nd (17.3) 2019 - 29th (9.5) 2019 - 26th (40.0) 2017 - 15th (11.3) 2017 - 4th (5.6) 2017 - 9th (18.5) 2017 - 20th (8.1) 2017 - 10th (8.1) 2017 - 10th (8.8) 2015 - 16th (6.1) 2016 - 3rdT (18.4) 2016 - 29th (11.4) 2016 - 15th (40.0) 2016 - 4th (72.7%) 2013 - 1th (10.2) 2013 - 4th (8.8%) 2013 - 1th (10.2) 2013 - 1th (6.2) 2013 - 6th (17.7) 2013 - 4th (88.3) 2014 - 12th (6.2) 2013 - 6th (17.7) 2015 - 2th (19.3) 2015 - 1th (19.4) 2015 - 2nd (17.9) 2013 - 4th (19.3) 2015 - 1th (19.4) 2015 - 2nd (17.9) 2013 - 4th (19.3) 2015 - 1th (19.4) 2015 - 2nd (19.2) 2014 - 2th (40.0) 2016 - 4th (72.7%) 2015 - 2th (19.3) 2015 - 1th (19.4) 2015 - 2nd (19.3) 2017 - 2th (19.3) 2017 -	2005 - 3rd	(4.6)	2005 - 8th	(184.9)	2005 - 11th	(.074)	2005 - 5thT	(33.3%)	2005 - 7th	(40.5)	2005 - 5th	(45.2%)
2002 - 10th (5.1) 2002 - 28th (224.4) 2002 - 23rd (.054) 2002 - 29th (.074.5) 2002 - 29th (.075.5) 2001 - 14th (41.6) 2000 - 2nd (29.6%) 1993 - 18th (.076) 1993 - 19th (.076) 1994 - 19th (.076) 1995 - 19th (.					2004 - 12th							
2000 - 2nd (4.3) 2000 - 8th (187.3) 2000 - 8th (187.3) 2000 - 2nd (29.6%) 1999 - 1st (4.1) 1999 - 6th (186.9) 1999 - 9th (.076) 1999 - 19th (46.7%) 1999 - 21st (42.9) 1999 - 16th (47.6%) 1998 - 8th (50.0) 1997 - 28th (224.5) 1998 - 28th (224.5) 1998 - 28th (224.5) 1998 - 28th (224.5) 1997 - 28th (229.6) 1997 - 28th (229.6) 1997 - 28th (229.6) 1997 - 28th (229.6) 1997 - 18th (.070) 1997 - 17th (50.0%) 1997 - 28th (44.0) 1997 - 17th (52.1%) 1996 - 29th (5.5) 1996 - 30th (248.1) 1996 - 28th (25.3) 1996 - 18th (53.8%) 1997 - 28th (44.0) 1997 - 17th (52.1%) 1996 - 28th (10.8) 2002 - 4th (5.6) 2020 - 16th (21.7) 2020 - 4th (5.7) 2020 - 4th (8.2) 2018 - 24th (82.9) 2018 - 24th (5.6) 2018 - 24th (17.9) 2018 - 25th (10.2) 2018 - 24th (27.7) 2019 - 29th (17.9) 2018 - 25th (10.2) 2018 - 24th (27.7) 2019 - 29th (27.7) 2019 - 2												(47.2%)
1999 - 1st (4.1) 1999 - 6th (186.9) 1998 - 2th (224.5) 1998 - 20th (.067) 1998 - 8th (65.0) 1998 - 24th (224.5) 1998 - 20th (.067) 1997 - 17th (50.0%) 1997 - 25th (42.9) 1999 - 18th (42.8) 1997 - 18th (50.0) 1997 - 28th (229.6) 1997 - 18th (.067) 1997 - 17th (50.0%) 1997 - 25th (44.0) 1997 - 17th (52.1%) 1996 - 29th (5.5) 1996 - 30th (248.1) 1996 - 26th (.063) 1996 - 18th (53.8%) 1996 - 18th (42.4) 1996 - 24th (56.7%) 1996 - 24th (76.7%) 1997 - 17th (76.7%) 1999 - 11th (10.6) 1997 - 17th (10.7%) 1997 - 17th 1997 - 17th 1999 - 17th 1997 - 17th 1999 - 17th 19												
1998 - 18th (5.0) 1998 - 24th (224.5) 1997 - 18th (.070) 1997 - 17th (50.0%) 1997 - 25th (44.0) 1997 - 17th (52.1%) 1996 - 29th (5.5) 1996 - 30th (248.1) 1996 - 26th (.053) 1996 - 18th (53.8%) 1996 - 13th (42.4) 1996 - 24th (56.7%) 1996 - 18th (10.8) (20.0 + 10.1												
RUSHING YARDS/GM NET YARDS/PASS PLY 2020 - 16th (.053) 1996 - 18th (53.8%) 1996 - 13th (42.4) 1996 - 24th (56.7%)				(224.5)				(36.4%)				(48.7%)
RUSHING YARDS/GM 2020 - 4th (5.6) 2020 - 16th (21.7) 2020 - 4th (5.7) 2020 - 2020 - 15th (40.6)		(5.0) (5.5)										
2020 - 8th												
2019 - 5th (93.4) 2019 - 6th (5.7) 2019 - 2nd (17.3) 2019 - 29th (9.5) 2019 - 26th (42.3) 2019 - 25th (76.9%) 2018 - 4th (82.9) 2018 - 2nd (5.4) 2018 - 2nd (17.9) 2018 - 25th (10.2) 2018 - 7th (38.2) 2018 - 6th (76.9%) 2017 - 15th (111.3) 2017 - 4th (5.6) 2017 - 9th (18.5) 2017 - 20th (8.1) 2017 - 11th (40.2) 2017 - 14th (84.8%) 2016 - 5th (89.4) 2016 - 10th (6.1) 2016 - 3rdT (18.4) 2016 - 29th (11.4) 2016 - 15th (40.0) 2016 - 4th (72.7%) 2015 - 12th (103.8) 2015 - 16th (6.4) 2015 - 12th (19.4) 2015 - 2014 -		(108.8)									2020 - 1st	(66.7%)
2017 - 15th (111.3)					2019 - 2nd							(87.1%)
2016 - 5th (89.4) 2016 - 10th (6.1) 2016 - 3rdT (18.4) 2016 - 29th (11.4) 2016 - 15th (40.0) 2016 - 4th (72.7%) 2015 - 12th (103.8) 2015 - 16th (6.4) 2015 - 12th (19.4) 2015 - 20nd (5.0) 2015 - 12th (39.1) 2015 - 14th (88.3%) 2014 - 14th (88.3) 2014 - 12th (6.2) 2014 - 14th (19.4) 2014 - 9th (7.2) 2014 - 20th (40.0) 2014 - 16th (83.3%) 2013 - 11th (105.4) 2013 - 16th (6.2) 2013 - 6th (17.8) 2013 - 17th (9.1) 2013 - 4th (37.5) 2013 - 25th (91.4%) 2012 - 20th (122.8) 2012 - 16th (6.1) 2012 - 21st (20.4) 2012 - 7th (7.8) 2012 - 27th (41.2) 2012 - 32nd (94.9%) 2011 - 2nd (92.6) 2011 - 3rd (5.9) 2011 - 4th (16.8) 2011 - 24th (11.9) 2011 - 14th (38.4) 2011 - 29th (90.3%) 2009 - 5th (93.3) 2009 - 14th (6.3) 2009 - 7th (17.7) 2010 - 11th (8.1) 2010 - 27th (39.1) 2010 - 9th (88.9%) 2008 - 3rd (81.4) 2008 - 3rd (81.4) 2008 - 3rd (5.4) 2008 - 1st (14.3) 2008 - 6th (6.4) 2008 - 11th (36.6) 2009 - 30th (95.5%) 2006 - 2nd (75.9) 2006 - 2nd (5.6) 2005 - 10th (17.3) 2005 - 22nd (8.7) 2006 - 28th (38.3) 2006 - 8th (73.9) 2005 - 9th (99.4) 2005 - 2nd (5.6) 2005 - 10th (17.3) 2005 - 22nd (8.7) 2006 - 28th (38.3) 2006 - 8th (73.9%) 2003 - 3th (90.3%) 2004 - 8th (10.1) 2004 - 9th (6.2) 2004 - 6th (17.1) 2004 - 14th (7.8) 2004 - 3rd (33.1) 2004 - 17th (83.9%) 2003 - 3th (90.3%) 2004 - 20th (88.2) 2001 - 2nd (5.5) 2001 - 3rd (16.2) 2002 - 23th (10.1) 2002 - 20th (6.3) 2002 - 23rd (19.8) 2002 - 24th (18.8) 2000 - 5th (33.6) 2002 - 29th (8.7) 2000 - 9th (83.3%) 2000 - 9th (83.3%) 2001 - 2nd (5.5) 2001 - 3rd (16.2) 2009 - 25th (10.9) 2009 - 20th (30.6) 2009 - 20t									2018 - 7th 2017 - 11th			
2014 - 4th (88.3)	2016 - 5th	(89.4)	2016 - 10th	(6.1)	2016 - 3rdT	(18.4)	2016 - 29th	(11.4)	2016 - 15th	(40.0)	2016 - 4th	(72.7%)
2013 - 11th (105.4) 2013 - 16th (6.2) 2013 - 6thT (17.8) 2013 - 17th (9.1) 2013 - 4th (37.5) 2013 - 25th (91.4%) 2012 - 20th (122.8) 2012 - 16th (6.1) 2012 - 21stT (20.4) 2012 - 7th (7.8) 2012 - 27th (41.2) 2012 - 32nd (94.9%) 2011 - 2nd (92.6) 2011 - 3rd (5.9) 2011 - 4th (16.8) 2011 - 24th (11.9) 2011 - 14th (38.4) 2011 - 29th (90.3%) 2010 - 5th (93.9) 2010 - 7th (6.0) 2010 - 10thT (17.7) 2010 - 11th (8.1) 2010 - 27th (39.1) 2010 - 19th (84.4%) 2009 - 5th (93.3) 2009 - 14th (6.3) 2009 - 7thT (17.5) 2009 - 10th (7.6) 2009 - 11th (37.2) 2009 - 30th (88.9%) 2008 - 3rd (81.4) 2008 - 3rd (5.4) 2008 - 1st (14.3) 2008 - 6th (6.4) 2008 - 11th (36.6) 2008 - 30th (95.5%) 2007 - 2nd (79.3) 2007 - 30th (7.3) 2007 - 2ndT (16.1) 2007 - 21st (9.9) 2007 - 18th (37.4) 2007 - 21st (86.0%) 2005 - 9th (99.4) 2005 - 2nd (5.9) 2006 - 1st (14.8) 2006 - 20th (9.2) 2006 - 28th (38.3) 2006 - 8th (73.9%) 2005 - 9th (99.4) 2005 - 2nd (5.6) 2005 - 10th (17.1) 2004 - 9th (6.2) 2004 - 6th (17.1) 2004 - 3th (7.8) 2004 - 3th (38.1) 2004 - 3th (38.9%) 2003 - 6th (96.0) 2003 - 1st (5.3) 2003 - 3rd (15.5) 2003 - 10th (8.4) 2003 - 10th (8.4) 2003 - 10th (8.4) 2003 - 10th (32.8) 2002 - 29th (9.0) 2003 - 1st (6.6) 2002 - 20th (6.3) 2002 - 23rd (19.8) 2002 - 24th (11.8) 2002 - 10th (32.8) 2002 - 29th (87.9%) 2001 - 4th (88.2) 2001 - 2nd (5.5) 2001 - 3rdT (16.4) 2001 - 3rd (5.5) 2001 - 4th (33.6) 2001 - 2nd (5.7.6%) 2000 - 1st (6.6) 1999 - 1st (4.9) 1999 - 5thT (16.2) 1999 - 25th (10.9) 1999 - 29th (36.9) 1999 - 11th (76.0%) 1998 - 23rd (6.6) 1997 - 23rd (6.6) 1997 - 23rd (19.1) 1997 - 11th (8.7) 1997 - 11th (35.5) 1997 - 6th (70.6%)												(83.3%) (83.3%)
2011 - 2nd (92.6)	2013 - 11th	(105.4)		(6.2)	2013 - 6thT		2013 - 17th		2013 - 4th	(37.5)	2013 - 25th	(91.4%)
2010 - 5th (93.9) 2010 - 7th (6.0) 2010 - 10thT (17.7) 2010 - 11th (8.1) 2010 - 27th (39.1) 2010 - 19th (84.4%) 2009 - 5th (93.3) 2009 - 14th (6.3) 2009 - 7thT (17.5) 2009 - 10th (7.6) 2009 - 11th (37.2) 2009 - 30th (88.9%) 2008 - 3rd (81.4) 2008 - 3rd (5.4) 2008 - 18t (14.3) 2008 - 6th (6.4) 2008 - 11th (36.6) 2008 - 30th (95.5%) 2007 - 2nd (79.3) 2007 - 2nd (79.3) 2007 - 2nd (5.9) 2006 - 2nd (5.9) 2006 - 18t (14.8) 2006 - 20th (9.2) 2007 - 18th (37.4) 2007 - 21st (86.0%) 2005 - 9th (99.4) 2005 - 2nd (5.6) 2005 - 10th (17.3) 2005 - 22nd (8.7) 2005 - 18t (33.3) 2006 - 8th (73.9%) 2004 - 8thT (105.1) 2004 - 9th (6.2) 2004 - 6th (17.1) 2004 - 14th (7.8) 2004 - 3rd (33.1) 2004 - 17th (83.9%) 2003 - 6th (96.0) 2003 - 1st (5.3) 2003 - 3rd (15.5) 2003 - 10th (8.4) 2003 - 13th (34.0) 2003 - 30th (90.3%) 2002 - 23th (10.1) 2002 - 20th (8.2) 2001 - 2nd (5.5) 2001 - 3rd (10.4) 2001 - 3rd (5.5) 2001 - 4th (88.2) 2001 - 2nd (5.5) 2001 - 3rd (16.4) 2001 - 3rd (5.5) 2001 - 4th (33.6) 2001 - 2nd (5.6) 2000 - 2nd (13.5) 2000 - 13th (9.3) 2000 - 5th (33.1) 2000 - 9th (83.3%) 2000 - 9th (83.3%) 2000 - 20th (10.6) 1999 - 21th (10.6) 1999 - 23rd (10.6) 1997 - 23rd (10.6) 1997 - 23rd (10.1) 1997 - 11th (8.7) 1997 - 11th (8.7) 1997 - 11th (35.5) 1997 - 6th (70.6%) 1997 - 10th (10.5.6) 1997 - 23rd (10.1) 1997 - 23rd (10.1) 1997 - 11th (8.7) 1997 - 11th (35.5) 1997 - 6th (70.6%) 1997 - 11th (10.5.6) 1997 - 23rd (10.5) 1997 - 23rd (10.5) 1997 - 23rd (10.5) 1997 - 11th (10.5.6) 1997 - 11th (10.5.6) 1997 - 11th (10.5.6) 1997 - 23rd (10.5) 1997 - 23rd (10.5) 1997 - 11th (10.5.6) 1997 - 23rd (10.5) 10th (10.5.6) 1997 - 23rd (10.5) 1997 - 11th (10.5.6) 1997 - 11th (10.5.6) 1997 - 11th (10.5.												
2009 - 5th (93.3) 2009 - 14th (6.3) 2009 - 7thT (17.5) 2009 - 10th (7.6) 2009 - 11th (37.2) 2009 - 30th (88.9%) 2008 - 3rd (81.4) 2008 - 3rd (5.4) 2008 - 1st (14.3) 2008 - 6th (6.4) 2008 - 11th (36.6) 2008 - 30th (95.5%) 2007 - 2nd (79.3) 2007 - 20th (79.9) 2007 - 2nd (79.9) 2007 - 21st (86.0%) 2006 - 2nd (75.9) 2006 - 2nd (5.9) 2006 - 1st (14.8) 2006 - 20th (9.2) 2006 - 28th (38.3) 2006 - 8th (73.9%) 2005 - 9th (99.4) 2005 - 2nd (5.6) 2005 - 10th (17.3) 2005 - 22nd (8.7) 2005 - 1st (33.0) 2005 - 31st (93.5%) 2004 - 8thT (105.1) 2004 - 9th (6.2) 2004 - 6th (17.1) 2004 - 14th (7.8) 2004 - 3rd (33.1) 2004 - 17th (83.9%) 2003 - 6th (96.0) 2003 - 1st (5.3) 2003 - 3rd (15.5) 2003 - 10th (8.4) 2003 - 13th (34.0) 2003 - 30th (90.3%) 2002 - 13th (110.1) 2002 - 20th (6.3) 2002 - 23rd (19.8) 2002 - 24th (11.8) 2002 - 10th (32.8) 2002 - 29thT (87.9%) 2001 - 4th (88.2) 2001 - 2nd (5.5) 2001 - 3rd (16.4) 2001 - 3rd (5.5) 2001 - 4th (33.6) 2001 - 2nd (57.6%) 2009 - 23rd (19.9) - 25th (10.9) 1999 - 29th (36.9) 1999 - 11th (76.0%) 1998 - 10th (105.6) 1997 - 23rd (6.6) 1997 - 23rd (19.1) 1997 - 11th (8.7) 1997 - 11th (35.5) 1997 - 6th (70.6%)					2010 - 10thT							
2007 - 2nd (79.3) 2007 - 30th (7.3) 2007 - 2ndT (16.1) 2007 - 21st (9.9) 2007 - 18th (37.4) 2007 - 21st (86.0%) 2006 - 2nd (75.9) 2006 - 2nd (5.9) 2006 - 1st (14.8) 2006 - 20th (9.2) 2006 - 28th (38.3) 2006 - 8th (73.9%) 2005 - 9th (99.4) 2005 - 2nd (5.6) 2005 - 10th (17.3) 2005 - 22nd (8.7) 2005 - 1st (33.0) 2005 - 31st (93.5%) 2004 - 8thT (105.1) 2004 - 9th (6.2) 2004 - 6th (17.1) 2004 - 14th (7.8) 2004 - 3rd (33.1) 2004 - 17th (83.9%) 2003 - 6th (96.0) 2003 - 1st (5.3) 2003 - 3rd (15.5) 2003 - 10th (8.4) 2003 - 13th (34.0) 2003 - 30th (90.3%) 2002 - 13th (110.1) 2002 - 20th (6.3) 2002 - 23rd (19.8) 2002 - 24th (11.8) 2002 - 10th (32.8) 2002 - 29thT (87.9%) 2001 - 4th (88.2) 2001 - 2nd (5.5) 2001 - 3rdT (16.4) 2001 - 3rd (5.5) 2001 - 4th (33.6) 2001 - 2nd (57.6%) 2000 - 1st (60.6) 2000 - 7th (5.7) 2000 - 2nd (13.5) 2000 - 13th (9.3) 2000 - 5th (33.1) 2000 - 9th (83.3%) 1999 - 2nd (76.9) 1999 - 1st (4.9) 1999 - 5thT (16.2) 1999 - 25th (10.9) 1999 - 29th (36.9) 1999 - 11thT (76.0%) 1997 - 10th (105.6) 1997 - 23rd (6.6) 1997 - 23rd (19.1) 1997 - 11th (8.7) 1997 - 11th (8.7) 1997 - 11th (35.5) 1997 - 6th (70.6%)		(93.3)					2009 - 10th					
2006 - 2nd (75.9) 2006 - 2nd (5.9) 2006 - 1st (14.8) 2006 - 20th (9.2) 2006 - 28th (38.3) 2006 - 8th (73.9%) 2005 - 9th (99.4) 2005 - 2nd (5.6) 2005 - 10th (17.3) 2005 - 22nd (8.7) 2005 - 1st (33.0) 2005 - 31st (93.5%) 2004 - 8thT (105.1) 2004 - 9th (6.2) 2004 - 6th (17.1) 2004 - 14th (7.8) 2004 - 3rd (33.1) 2004 - 17th (83.9%) 2003 - 6th (96.0) 2003 - 1st (5.3) 2003 - 3rd (15.5) 2003 - 10th (8.4) 2003 - 13th (34.0) 2003 - 30th (90.3%) 2002 - 13th (110.1) 2002 - 20th (6.3) 2002 - 23rd (19.8) 2002 - 24th (11.8) 2002 - 10th (32.8) 2002 - 29thT (87.9%) 2001 - 4th (88.2) 2001 - 2nd (5.5) 2001 - 3rd (16.4) 2001 - 3rd (5.5) 2001 - 4th (33.6) 2001 - 2nd (57.6%) 2000 - 1st (60.6) 2000 - 7th (5.7) 2000 - 2nd (13.5) 2000 - 13th <td></td>												
2004 - 8thT (105.1) 2004 - 9th (6.2) 2004 - 6th (17.1) 2004 - 14th (7.8) 2004 - 3rd (33.1) 2004 - 17th (83.9%) 2003 - 6th (96.0) 2003 - 1st (5.3) 2003 - 3rd (15.5) 2003 - 10th (8.4) 2003 - 13th (34.0) 2003 - 30th (90.3%) 2002 - 13th (110.1) 2002 - 20th (6.3) 2002 - 23rd (19.8) 2002 - 24th (11.8) 2002 - 10th (32.8) 2002 - 29thT (87.9%) 2001 - 4th (88.2) 2001 - 2nd (5.5) 2001 - 3rdT (16.4) 2001 - 3rd (5.5) 2001 - 4th (33.6) 2001 - 2nd (57.6%) 2000 - 1st (60.6) 2000 - 7th (5.7) 2000 - 2nd (13.5) 2000 - 13th (9.3) 2000 - 5th (33.1) 2000 - 9th (83.3%) 1999 - 2nd (76.9) 1999 - 1st (4.9) 1999 - 5thT (16.2) 1999 - 25th (10.9) 1999 - 29th (33.6) 1998 - 11th (76.0%) 1997 - 10th (105.6) 1997 - 23rd (6.6) 1997 - 23rd (19.1) 1997 - 11	2006 - 2nd	(75.9)	2006 - 2nd	(5.9)	2006 - 1st	(14.8)	2006 - 20th	(9.2)	2006 - 28th	(38.3)	2006 - 8th	(73.9%)
2003 - 6th (96.0) 2003 - 1st (5.3) 2003 - 3rd (15.5) 2003 - 10th (8.4) 2003 - 13th (34.0) 2003 - 30th (90.3%) 2002 - 13th (110.1) 2002 - 20th (6.3) 2002 - 23rd (19.8) 2002 - 24th (11.8) 2002 - 10th (32.8) 2002 - 29thT (87.9%) 2001 - 4th (88.2) 2001 - 2nd (5.5) 2001 - 3rd (16.4) 2001 - 3rd (5.5) 2001 - 4th (33.6) 2001 - 2nd (57.6%) 2000 - 1st (60.6) 2000 - 7th (5.7) 2000 - 2nd (13.5) 2000 - 13th (9.3) 2000 - 5th (33.1) 2000 - 9th (83.3%) 1999 - 2nd (76.9) 1999 - 1st (4.9) 1999 - 5thT (16.2) 1999 - 25th (10.9) 1999 - 29th (36.9) 1999 - 11thT (76.0%) 1998 - 16th (106.6) 1998 - 23rd (6.7) 1998 - 17th (18.6) 1998 - 4th (7.1) 1998 - 2nd (33.6) 1998 - 25thT (86.7%) 1997 - 10th (105.6) 1997 - 23rd (6.6) 1997 - 23rd (19.1) 1997 -												
2001 - 4th (88.2) 2001 - 2nd (5.5) 2001 - 3rd (5.5) 2001 - 4th (33.6) 2001 - 2nd (57.6%) 2000 - 1st (60.6) 2000 - 7th (5.7) 2000 - 2nd (13.5) 2000 - 13th (9.3) 2000 - 5th (33.1) 2000 - 9th (83.3%) 1999 - 2nd (76.9) 1999 - 1st (4.9) 1999 - 5thT (16.2) 1999 - 25th (10.9) 1999 - 29th (36.9) 1999 - 11thT (76.0%) 1998 - 16th (106.6) 1998 - 23rd (6.7) 1998 - 17th (18.6) 1998 - 4th (7.1) 1998 - 2nd (33.6) 1998 - 25thT (86.7%) 1997 - 10th (105.6) 1997 - 23rd (6.6) 1997 - 23rd (19.1) 1997 - 11th (8.7) 1997 - 11th (35.5) 1997 - 6th (70.6%)	2003 - 6th	(96.0)	2003 - 1st	(5.3)	2003 - 3rd	(15.5)	2003 - 10th	(8.4)	2003 - 13th	(34.0)	2003 - 30th	(90.3%)
2000 - 1st (60.6) 2000 - 7th (5.7) 2000 - 2nd (13.5) 2000 - 13th (9.3) 2000 - 5th (33.1) 2000 - 9th (83.3%) 1999 - 2nd (76.9) 1999 - 1st (4.9) 1999 - 5thT (16.2) 1999 - 25th (10.9) 1999 - 29th (36.9) 1999 - 11thT (76.0%) 1998 - 16th (106.6) 1998 - 23rd (6.7) 1998 - 17th (18.6) 1998 - 4th (7.1) 1998 - 2nd (33.6) 1998 - 25thT (86.7%) 1997 - 10th (105.6) 1997 - 23rd (6.6) 1997 - 23rd (19.1) 1997 - 11th (8.7) 1997 - 11th (35.5) 1997 - 6th (70.6%)								*	2002 - 10th 2001 - 4th			
1999 - 2nd (76.9) 1999 - 1st (4.9) 1999 - 5thT (16.2) 1999 - 25th (10.9) 1999 - 29th (36.9) 1999 - 11thT (76.0%) 1998 - 16th (106.6) 1998 - 23rd (6.7) 1998 - 17th (18.6) 1998 - 4th (7.1) 1998 - 2nd (33.6) 1998 - 25thT (86.7%) 1997 - 10th (105.6) 1997 - 23rd (6.6) 1997 - 23rd (19.1) 1997 - 11th (8.7) 1997 - 11th (35.5) 1997 - 6th (70.6%)	2000 - 1st	(60.6)	2000 - 7th	(5.7)	2000 - 2nd	: :	2000 - 13th	(9.3)	2000 - 5th	(33.1)	2000 - 9th	(83.3%)
1997 - 10th (105.6) 1997 - 23rd (6.6) 1997 - 23rd (19.1) 1997 - 11th (8.7) 1997 - 11th (35.5) 1997 - 6th (70.6%)					1999 - 5thT				1999 - 29th			(76.0%)
	1997 - 10th	(105.6)							1997 - 11th	(35.5)	1997 - 6th	(70.6%)
	1996 - 23rd	(120.0)	1996 - 29th	(7.4)	1996 - 29th	(21.9)	1996 - 16th	(10.1)	1996 - 16th	(35.6)	1996 - 27th	(90.3%)

YEAR-BY-YEAR TOTALS & RANKINGS

OFFENSE

				OTTENOL		
					TOTAL NET YARDS LEAGUE RANK	
1996	1,024	338	1,745 14	3,978 2	5,723 3	371
1997	1,043	292	1,589 22	3,702 5	5,291 9	326
1998	926	243	1,629 20	2,869	4,498 26	269
1999	1,033	259	1,754 16	3,024 25	4,778 24	324
2000	1,058	288	2,1995	2,815 22	5,014 16	333
2001	1,080	299	1,810 11	3,314 16	5,124 14	303
2002	947	261	1,792 16	2,847 27	4,639 26	316
2003	1,009	259	2,674 1	2,255 32	4,929 21	391
2004	991	260	2,0639	2,312 31	4,375 31	317
2005	1,056	286	1,605 21	3,088 22	4,693 24	265
2006	1,017	282	1,637 25	3,435 11	5,072 17	353
2007	1,042	291	1,797 16	3,035 23	4,832 22	275
2008	1,058	300	2,376 4	2,808	5,184 18	385
2009	1,014	320	2,200 5	3,419	5,619 13	391
2010	1,018	303	1,831 14	3,335	5,166 22	357
2011	1,036	312	1,996 10	3,423 19	5,419 15	378
2012	1,042	314	1,901 11	3,739 15	5,640 16	398
2013	1,090	295	1,328 30	3,590 18	4,918 29	320
2014	1,022	345	2,019 8	3,819 13	5,838 12	409
2015	1,083	323	1,478 26	4,271 8	5,749 14	328
2016	1,079	316	1,463 28	4,100 12	5,563 17	343
2017	1,054	311	1,856 11	3,030 29	4,886 27	395
2018	1,135	367	2,4412	3,558 22	5,999 9	389
2019	1,064	386	3,296* 1	3,225 27	6,521 2	531
2020	993	327	3,0711	2,739 32	5,810 19	468
				,	,	
					,	
	TOTAL PLAYS			DEFENSE		TOTAL POINTS
YEAR		1ST DOWNS	NET RUSH YARDS LEAGUE RANK	DEFENSE NET PASS YARDS LEAGUE RANK	TOTAL NET YARDS LEAGUE RANK	
YEAR 1996	1,075	1ST DOWNS 351	NET RUSH YARDS LEAGUE RANK 1,92023	DEFENSE NET PASS YARDS LEAGUE RANK 3,96930	TOTAL NET YARDS LEAGUE RANK 5,889 30	441
YEAR 1996 1997	1,075 1,068	1ST DOWNS 351 306	NET RUSH YARDS LEAGUE RANK 1,92023 1,69010	DEFENSE NET PASS YARDS LEAGUE RANK 3,969	TOTAL NET YARDS LEAGUE RANK 5,889 30 5,363 25	441 345
YEAR 1996 1997 1998	1,075 1,068 1,050	1ST DOWNS 351 306 298	NET RUSH YARDS LEAGUE RANK 1,920	DEFENSE NET PASS YARDS LEAGUE RANK 3,969	TOTAL NET YARDS LEAGUE RANK 5,889 5,363 5,297	441 345 335
YEAR 1996 1997 1998 1999	1,075 1,068 1,050 1,040	1ST DOWNS 351 306 298 260	NET RUSH YARDS LEAGUE RANK 1,920	DEFENSE NET PASS YARDS LEAGUE RANK 3,969	TOTAL NET YARDS LEAGUE RANK 5,889 5,363 5,297 4,222	441 345 335 277
YEAR 1996 1997 1998 1999 2000	1,075 1,068 1,050 1,040 924	1ST DOWNS 351 306 298 260 216	NET RUSH YARDS LEAGUE RANK 1,920	DEFENSE NET PASS YARDS LEAGUE RANK 3,969	TOTAL NET YARDS LEAGUE RANK 5,889 5,363 5,297 4,222 2 30 5,297 22 4,222 2 3,967	441 345 335 277 165*
YEAR 1996 1997 1998 1999 2000 2001	1,075 1,068 1,050 1,040 924 1,010	1ST DOWNS 351 306 298 260 216 262	NET RUSH YARDS LEAGUE RANK 1,920	DEFENSE NET PASS YARDS LEAGUE RANK 3,969	TOTAL NET YARDS LEAGUE RANK 5,889 30 5,363 25 5,297 22 4,222 2 3,967 4,446	441 345 335 277 165* 265
YEAR 1996 1997 1998 1999 2000 2001 2002	1,075 1,068 1,050 1,040 924 1,010 1,077	351 306 298 260 216 262 316	NET RUSH YARDS LEAGUE RANK 1,920	DEFENSE NET PASS YARDS LEAGUE RANK 3,969	TOTAL NET YARDS LEAGUE RANK 5,889 5,363 5,297 22 4,222 4,222 2 4,446 2 5,353	441 345 335 277 165* 265 354
YEAR 1996 1997 1998 1999 2000 2001 2002 2003	1,075 1,068 1,050 1,040 924 1,010 1,077 1,026	351 306 298 260 216 262 316 248	NET RUSH YARDS LEAGUE RANK 1,920	DEFENSE NET PASS YARDS LEAGUE RANK 3,969	TOTAL NET YARDS LEAGUE RANK 5,889 5,363 5,297 22 4,222 2 2 4,446 2 2 4,341 3	441 345 335 277 165* 265 354 281
YEAR 1996 1997 1998 1999 2000 2001 2002 2003 2004	1,075 1,068 1,050 1,040 924 1,010 1,077 1,026 1,009	351 306 298 260 216 262 316 248 273	NET RUSH YARDS LEAGUE RANK 1,920	DEFENSE NET PASS YARDS LEAGUE RANK 3,969	TOTAL NET YARDS LEAGUE RANK 5,889 5,363 5,297 22 4,222 4,446 2 4,446 5,353 4,803	441 345 335 277 165* 265 354 281 268
YEAR 1996 1997 1998 1999 2000 2001 2002 2003 2004 2005	1,075 1,068 1,050 1,040 924 1,010 1,077 1,026 1,009 998	351 306 298 260 216 262 316 248 273 277	NET RUSH YARDS LEAGUE RANK 1,920 23 1,690 10 1,705 16 1,231 2 970 1 1,411 4 1,762 13 1,536 6 1,681 8T 1,591 9	DEFENSE NET PASS YARDS LEAGUE RANK 3,969	TOTAL NET YARDS LEAGUE RANK 5,889 30 5,363 25 5,297 22 4,222 2 3,967 2 4,446 2 5,353 22 4,341 3 4,803 6 4,555 5	441 345 335 277 165* 265 354 281 268 299
YEAR 1996 1997 1998 1999 2000 2001 2002 2003 2004 2005 2006	1,075 1,068 1,050 1,040 924 1,010 1,077 1,026 1,009 998 936	351 306 298 260 216 262 316 248 273 277 236	NET RUSH YARDS LEAGUE RANK 1,920 23 1,690 10 1,705 16 1,231 2 970 1 1,411 4 1,762 13 1,536 6 1,681 8T 1,591 9 1,214 2	DEFENSE NET PASS YARDS LEAGUE RANK 3,969	TOTAL NET YARDS LEAGUE RANK 5,889 30 5,363 25 5,297 22 4,222 2 3,967 2 4,446 2 5,353 22 4,341 3 4,803 6 4,555 5 4,225 1	441 345 335 277 165* 265 354 281 268 299
YEAR 1996 1997 1998 1999 2000 2001 2002 2003 2004 2005 2006 2007	1,075 1,068 1,050 1,040 924 1,010 1,077 1,026 1,009 998 936 968	351 306 298 260 216 262 316 248 273 277 236 258	NET RUSH YARDS LEAGUE RANK 1,920 23 1,690 10 1,705 16 1,231 2 970 1 1,411 4 1,762 13 1,536 6 1,681 8T 1,591 9 1,214 2 1,268 2	DEFENSE NET PASS YARDS LEAGUE RANK 3,969	TOTAL NET YARDS LEAGUE RANK 5,889 30 5,363 25 5,297 22 4,222 2 3,967 2 4,446 2 5,353 22 4,341 3 4,803 6 4,555 5 4,225 1 4,825 6	441 345 335 277 165* 265 354 281 268 299 201 384
YEAR 1996 1997 1998 1999 2000 2001 2002 2003 2004 2005 2006 2007 2008	1,075 1,068 1,050 1,040 924 1,010 1,077 1,026 1,009 998 936 968 928	351 306 298 260 216 262 316 248 273 277 236 258 228	NET RUSH YARDS LEAGUE RANK 1,920 23 1,690 10 1,705 16 1,231 2 970 1 1,411 4 1,762 13 1,536 6 1,681 8T 1,591 9 1,214 2 1,268 2 1,302 3	DEFENSE NET PASS YARDS LEAGUE RANK 3,969. 30 3,673. 28 3,592. 24 2,991. 6 2,997. 8 3,035. 8 3,591. 26 2,805. 4 3,122. 10 2,964. .8 3,011. 6 3,557. 20 2,875. 2	TOTAL NET YARDS LEAGUE RANK 5,889 30 5,363 25 5,297 22 4,222 2 3,967 2 4,446 2 5,353 22 4,341 3 4,803 6 4,555 5 4,225 1 4,825 6 4,177 2	441 345 335 277 165* 265 354 281 268 299 201 384 244
YEAR 1996 1997 1998 1999 2000 2001 2002 2003 2004 2005 2006 2007 2008 2009	1,075 1,068 1,050 1,040 924 1,010 1,077 1,026 1,009 998 936 968 928 991	351 306 298 260 216 262 316 248 273 277 236 258 228 280	NET RUSH YARDS LEAGUE RANK 1,920 23 1,690 10 1,705 16 1,231 2 970 1 1,411 4 1,762 13 1,536 6 1,681 8T 1,591 9 1,214 2 1,268 2 1,302 3 1,492 5	DEFENSE NET PASS YARDS LEAGUE RANK 3,969	TOTAL NET YARDS LEAGUE RANK 5,889 30 5,363 25 5,297 22 4,222 2 3,967 2 4,446 2 5,353 22 4,341 3 4,803 6 4,555 5 4,225 1 4,825 6 4,177 2 4,808 3	441 345 335 277 165* 265 354 281 268 299 201 384 244
YEAR 1996 1997 1998 1999 2000 2001 2002 2003 2004 2005 2006 2007 2008 2009 2010	1,075 1,068 1,050 1,040 924 1,010 1,077 1,026 1,009 998 936 968 928 991 1,007	351 306 298 260 216 262 316 248 273 277 236 258 228 280 284	NET RUSH YARDS LEAGUE RANK 1,920	DEFENSE NET PASS YARDS LEAGUE RANK 3,969	TOTAL NET YARDS LEAGUE RANK 5,889 30 5,363 25 5,297 22 4,222 2 3,967 2 4,446 2 5,353 22 4,341 3 4,803 6 4,555 5 4,225 1 4,825 6 4,177 2 4,808 3 5,102 10	441 345 335 277 165* 265 354 281 268 299 201 384 244 261 270
YEAR 1996 1997 1998 1999 2000 2001 2002 2003 2004 2005 2006 2007 2008 2009 2010 2011	1,075 1,068 1,050 1,040 924 1,010 1,077 1,026 1,009 998 936 968 928 991 1,007 1,002	351 306 298 260 216 262 316 248 273 277 236 258 228 280 284 269	NET RUSH YARDS LEAGUE RANK 1,920	DEFENSE NET PASS YARDS LEAGUE RANK 3,969	TOTAL NET YARDS LEAGUE RANK 5,889 30 5,363 25 5,297 22 4,222 2 3,967 2 4,446 2 5,353 22 4,341 3 4,803 6 4,555 5 4,225 1 4,825 6 4,177 2 4,808 3 5,102 10 4,622 3	441 345 335 277 165* 265 354 281 268 299 201 384 244 261 270 266
YEAR 1996 1997 1998 1999 2000 2001 2002 2003 2004 2005 2006 2007 2008 2009 2010 2011 2012	1,075 1,068 1,050 1,040 924 1,010 1,077 1,026 1,009 998 936 968 928 991 1,007 1,002 1,086	351 306 298 260 216 262 316 248 273 277 236 258 228 280 284 269 326	NET RUSH YARDS LEAGUE RANK 1,920	DEFENSE NET PASS YARDS LEAGUE RANK 3,969	TOTAL NET YARDS LEAGUE RANK 5,889 30 5,363 25 5,297 22 4,222 2 3,967 2 4,446 2 5,353 22 4,341 3 4,803 6 4,555 5 4,225 1 4,825 6 4,177 2 4,808 3 5,102 10 4,622 3 5,615 17	441 345 335 277 165* 265 354 281 268 299 201 384 244 261 270 266 344
YEAR 1996 1997 1998 1999 2000 2001 2002 2003 2004 2005 2006 2007 2008 2009 2010 2011 2012 2013	1,075 1,068 1,050 1,040 924 1,010 1,077 1,026 1,009 998 936 968 928 991 1,007 1,002 1,086 1,032	351 306 298 260 216 262 316 248 273 277 236 258 228 280 284 269 326 284	NET RUSH YARDS LEAGUE RANK 1,920	DEFENSE NET PASS YARDS LEAGUE RANK 3,969	TOTAL NET YARDS LEAGUE RANK 5,889 30 5,363 25 5,297 22 4,222 2 3,967 2 4,446 2 5,353 22 4,341 3 4,803 6 4,555 5 4,225 1 4,825 6 4,177 2 4,808 3 5,102 10 4,622 3 5,615 17 5,368 12	441 345 335 277 165* 265 354 281 268 299 201 384 244 261 270 266 344 352
YEAR 1996 1997 1998 1999 2000 2001 2002 2003 2004 2005 2006 2007 2008 2010 2011 2012 2013 2014	1,075 1,068 1,050 1,040 924 1,010 1,077 1,026 1,009 998 936 968 928 991 1,007 1,002 1,086 1,032 1,034	351 306 298 260 216 262 316 248 273 277 236 258 228 280 284 269 326 284 311	NET RUSH YARDS LEAGUE RANK 1,920 23 1,690 10 1,705 16 1,231 2 970 1 1,411 4 1,762 13 1,536 6 1,681 8T 1,591 9 1,214 2 1,268 2 1,302 3 1,492 5 1,503 5 1,482 2 1,965 20 1,687 11 1,412 4	DEFENSE NET PASS YARDS LEAGUE RANK 3,969	TOTAL NET YARDS LEAGUE RANK 5,889 30 5,363 25 5,297 22 4,222 2 3,967 2 4,446 2 5,353 22 4,341 3 4,803 6 4,555 5 4,225 1 4,825 6 4,177 2 4,808 3 5,102 10 4,622 3 5,615 17 5,368 12 5,391 8	441 345 335 277 165* 265 354 281 268 299 201 384 244 261 270 266 344 352 302
YEAR 1996 1997 1998 1999 2000 2001 2002 2003 2004 2005 2006 2007 2008 2009 2010 2011 2012 2013 2014 2015	1,075 1,068 1,050 1,040 924 1,010 1,077 1,026 1,009 998 936 968 928 991 1,007 1,002 1,086 1,032 1,034 1,000	351 306 298 260 216 262 316 248 273 277 236 258 228 280 284 269 326 284 311 311	NET RUSH YARDS LEAGUE RANK 1,920 23 1,690 10 1,705 16 1,231 2 970 1 1,411 4 1,762 13 1,536 6 1,681 8T 1,591 9 1,214 2 1,268 2 1,302 3 1,492 5 1,503 5 1,482 2 1,965 20 1,687 11 1,412 4 1,661 12	DEFENSE NET PASS YARDS LEAGUE RANK 3,969 30 3,673 28 3,592 24 2,997 8 3,035 8 3,591 26 2,805 4 3,122 10 2,964 .8 3,011 6 3,557 20 2,875 2 3,316 8T 3,599 21 3,140 4 3,650 17 3,681 12 3,979 23 3,737 10	TOTAL NET YARDS LEAGUE RANK 5,889 30 5,363 25 5,297 22 4,222 2 3,967 2 4,446 2 5,353 22 4,341 3 4,803 6 4,555 5 4,225 1 4,825 6 4,177 2 4,808 3 5,102 10 4,622 3 5,615 17 5,368 12 5,391 8 5,398 8	441 345 335 277 165* 265 354 281 268 299 201 384 244 261 270 266 344 352 302 401
YEAR 1996 1997 1998 1999 2000 2001 2002 2003 2004 2005 2006 2007 2008 2010 2011 2012 2013 2014 2015 2016	1,075 1,068 1,050 1,040 924 1,010 1,077 1,026 1,009 998 936 968 928 991 1,007 1,002 1,086 1,032 1,034 1,000 993	351 306 298 260 216 262 316 248 273 277 236 258 228 280 284 269 326 284 311 311 294	NET RUSH YARDS LEAGUE RANK 1,920 23 1,690 10 1,705 16 1,231 2 970 1 1,411 4 1,762 13 1,536 6 1,681 8T 1,591 9 1,214 2 1,268 2 1,302 3 1,492 5 1,503 5 1,482 2 1,965 20 1,687 11 1,412 4 1,661 12 1,430 5	DEFENSE NET PASS YARDS LEAGUE RANK 3,969 30 3,673 28 3,592 24 2,997 8 3,035 8 3,591 26 2,805 4 3,122 10 2,964 .8 3,011 .6 3,557 20 2,875 .2 3,316 8T 3,599 .21 3,140 .4 3,681 .12 3,979 .23 3,737 .10 3,724 .9	TOTAL NET YARDS LEAGUE RANK 5,889 30 5,363 25 5,297 22 4,222 2 4,446 2 5,353 22 4,341 3 4,803 6 4,555 5 4,225 1 4,825 6 4,177 2 4,808 3 5,102 10 4,622 3 5,615 17 5,368 12 5,391 8 5,398 8 5,154 7	441 345 335 277 165* 265 354 281 268 299 201 384 244 261 270 266 344 352 302 401 321
YEAR 1996 1997 1998 1999 2000 2001 2002 2003 2004 2005 2006 2007 2008 2010 2011 2012 2013 2014 2015 2016 2017	1,075 1,068 1,050 1,040 924 1,010 1,077 1,026 1,009 998 936 968 928 991 1,007 1,002 1,086 1,032 1,034 1,000 993 1,045	351 306 298 260 216 262 316 248 273 277 236 258 228 280 284 269 326 284 311 311 294 296	NET RUSH YARDS LEAGUE RANK 1,920 23 1,690 10 1,705 16 1,231 2 970 1 1,411 4 1,762 13 1,536 6 1,681 8T 1,591 9 1,214 2 1,268 2 1,302 3 1,492 5 1,503 5 1,482 2 1,965 20 1,687 11 1,412 4 1,661 12 1,430 5 1,780 15	DEFENSE NET PASS YARDS LEAGUE RANK 3,969 30 3,673 28 3,592 24 2,997 8 3,035 8 3,591 26 2,805 4 3,122 10 2,964 .8 3,011 6 3,557 20 2,875 .2 3,316 8T 3,599 .21 3,140 .4 3,650 .17 3,681 .12 3,979 .23 3,737 .10 3,724 .9 3,421 .10	TOTAL NET YARDS LEAGUE RANK 5,889 30 5,363 25 5,297 22 4,222 2 4,446 2 5,353 22 4,341 3 4,803 6 4,555 5 4,225 1 4,825 6 4,177 2 4,808 3 5,102 10 4,622 3 5,615 17 5,368 12 5,391 8 5,398 8 5,154 7 5,201 12	441 345 335 277 165* 265 354 281 268 299 201 384 244 261 270 266 344 352 302 401 321 303
YEAR 1996 1997 1998 1999 2000 2001 2002 2003 2004 2005 2006 2007 2008 2010 2011 2012 2013 2014 2015 2016 2017 2018	1,075 1,068 1,050 1,040 924 1,010 1,077 1,026 1,009 998 936 968 928 991 1,007 1,002 1,086 1,032 1,034 1,000 993 1,045 974	351 306 298 260 216 262 316 248 273 277 236 258 228 280 284 269 326 284 311 311 294 296 286	NET RUSH YARDS LEAGUE RANK 1,920 23 1,690 10 1,705 16 1,231 2 970 1 1,411 4 1,762 13 1,536 6 1,681 8T 1,591 9 1,214 2 1,268 2 1,302 3 1,492 5 1,503 5 1,482 2 1,965 20 1,687 11 1,412 4 1,661 12 1,430 5 1,780 15 1,327 4	DEFENSE NET PASS YARDS LEAGUE RANK 3,969	TOTAL NET YARDS LEAGUE RANK 5,889 30 5,363 25 5,297 22 4,222 2 4,446 2 5,353 22 4,341 3 4,803 6 4,555 5 4,225 1 4,825 6 4,177 2 4,808 3 5,102 10 4,622 3 5,615 17 5,368 12 5,391 8 5,398 8 5,154 7 5,201 12 4,687 1	441 345 335 277 165* 265 354 281 268 299 201 384 244 261 270 266 344 352 302 401 321 303 287
YEAR 1996 1997 1998 1999 2000 2001 2002 2003 2004 2005 2006 2007 2008 2010 2011 2012 2013 2014 2015 2016 2017	1,075 1,068 1,050 1,040 924 1,010 1,077 1,026 1,009 998 936 968 928 991 1,007 1,002 1,086 1,032 1,034 1,000 993 1,045	351 306 298 260 216 262 316 248 273 277 236 258 228 280 284 269 326 284 311 311 294 296	NET RUSH YARDS LEAGUE RANK 1,920 23 1,690 10 1,705 16 1,231 2 970 1 1,411 4 1,762 13 1,536 6 1,681 8T 1,591 9 1,214 2 1,268 2 1,302 3 1,492 5 1,503 5 1,482 2 1,965 20 1,687 11 1,412 4 1,661 12 1,430 5 1,780 15	DEFENSE NET PASS YARDS LEAGUE RANK 3,969 30 3,673 28 3,592 24 2,997 8 3,035 8 3,591 26 2,805 4 3,122 10 2,964 .8 3,011 6 3,557 20 2,875 .2 3,316 8T 3,599 .21 3,140 .4 3,650 .17 3,681 .12 3,979 .23 3,737 .10 3,724 .9 3,421 .10	TOTAL NET YARDS LEAGUE RANK 5,889 30 5,363 25 5,297 22 4,222 2 4,446 2 5,353 22 4,341 3 4,803 6 4,555 5 4,225 1 4,825 6 4,177 2 4,808 3 5,102 10 4,622 3 5,615 17 5,368 12 5,391 8 5,398 8 5,154 7 5,201 12	441 345 335 277 165* 265 354 281 268 299 201 384 244 261 270 266 344 352 302 401 321 303

^{* 16-}game NFL record Bold denotes franchise record

5,276 7

1,017

347

1,740.....8

2020

3,536.....6

ALL-TIME PRESEASON RESULTS

1996 (3-1) 08/03 Philadelphia Eagles 08/10 @ New York Giants 08/17 Green Bay Packers 08/23 @ Buffalo Bills	63,804 39,799 62,025 51,905	W W L W	17-9 37-27 15-17 37-14	2005 (2-2) 08/13 @ Atlanta Falcons 67,123 L 3-16 08/20 Philadelphia Eagles 70,303 L 14-20 08/26 @ New Orleans Saints 44,485 W 21-6 09/01 Washington 69,885 W 26-20,0T
1997 (0-4) 08/02 New York Giants 08/08 @ New York Jets 08/16 @ Philadelphia Eagles 08/22 Buffalo Bills	53,268 23,067 60,939 51,905	L L L	20-21 29-39 13-24 28-31	2006 (2-2) 08/11 New York Giants 70,249 L 16-17 08/17 Philadelphia Eagles 70,255 W 20-10 08/25 @ Minnesota Vikings 63,257 L 7-30 08/31 @ Washington 60,326 W 17-10
1998 (4-0) 08/08 Chicago Bears 08/15 @ New York Jets 08/24 Philadelphia Eagles 08/28 @ New York Giants 1999 (4-0)	65,938 47,906 65,970 48,754	W W W	19-14 33-0 23-6 14-6	2007 (1-3) 08/13 Philadelphia Eagles 71,060 W 29-3 08/19 New York Giants 70,754 L 12-13 08/25 @ Washington 60,080 L 7-13* 08/31 @ Atlanta Falcons 71,377 L 10-13 *Game Terminated in 3rd Qtr Severe Weather
08/12 @ Philadelphia Eagles 08/21 @ Atlanta Falcons 08/28 Carolina Panthers 09/03 New York Giants	43,552 44,843 66,247 60,092	W W W	10-7 19-6 28-24 28-24	2008 (1-3) 08/07 @ New England Patriots 68,756 W 16-15 08/16 Minnesota Vikings 70,585 L 15-23 08/23 @ St. Louis Rams 60,862 L 10-24 08/28 Atlanta Falcons 70,149 L 9-10
08/05 Philadelphia Eagles 08/12 New York Jets 08/18 @ Carolina Panthers 08/25 @ New York Giants	65,459 66,588 72,551 76,527	W W W	16-13 10-0 24-13 28-24	2009 (4-0) 08/13 Washington 70,723 W 23-0 08/24 New York Jets 70,335 W 24-23 08/29 @ Carolina Panthers 71,045 W 17-13
2001 (1-2) 08/13 @ Philadelphia Eagles - 08/18 @ New York Jets 08/23 Carolina Panthers 08/31 New York Giants *Field Conditions Caused Cancella	76,406 66,619 66,197	L L W	3-16 17-20 38-9	09/03 @ Atlanta Falcons 66,610 W 20-3 2010 (3-1) 08/12 Carolina Panthers 70,579 W 17-12 08/21 @ Washington 72,994 W 23-3 08/28 New York Giants 70,742 W 24-10 09/02 @ St. Louis Rams 42,327 L 21-27
2002 (2-2) 08/09 Detroit Lions 08/15 New York Jets 08/23 @ Philadelphia Eagles 08/29 @ New York Giants	67,421 67,681 58,443 76,572	W L W L	12-6 14-16 13-12 0-13	2011 (3-1) 42,527 2 21 27 2011 (3-1) 08/11 @ Philadelphia Eagles 69,144 L 6-13 08/19 Kansas City Chiefs 70,690 W 31-13 08/25 Washington 70,631 W 34-31 09/01 @ Atlanta Falcons 67,216 W 21-7
2003 (1-3) 08/09 Buffalo Bills 08/16 @ Atlanta Falcons 08/23 @ Washington 08/28 New York Giants	68,550 68,237 70,460 68,169	L W L	19-20 13-10 3-24 24-30	2012 (2-2) 08/09 @ Atlanta Falcons 68,449 W 31-17 08/17 Detroit Lions 70,567 L 12-27 08/23 Jacksonville Jaguars 70,502 W 48-17 08/30 @ St. Louis Rams 53,371 L 17-31
2004 (3-1) 08/12 Atlanta Falcons 08/20 @ Philadelphia Eagles 08/25 Detroit Lions 09/02 @ New York Giants	69,299 67,218 69,552 75,498	W L W W	24-0 17-26 17-6 27-17	2013 (2-2) 08/08 @ Tampa Bay Buccaneers 47,599 W 44-16 08/15 Atlanta Falcons 70,527 W 27-23 08/22 Carolina Panthers 70,554 L 27-34 08/29 @ St. Louis Rams 53,364 L 21-24

ALL-TIME PRESEASON RESULTS

2014 (4-0 08/07 08/16 08/23 08/28	San Francisco 49ers © Dallas Cowboys Washington © New Orleans Saints	70,529 77,624 70,876 73,004	W W W	23-3 37-30 23-17 22-13
2015 (1-3 08/13 08/22 08/29 09/03	New Orleans Saints Philadelphia Eagles Washington Atlanta Falcons	70,501 69,596 70,932 67,393	W L L L	30-27 17-40 13-31 19-20
2016 (4 -08/11 08/20 08/27 09/01	Carolina Panthers Indianapolis Colts Detroit Lions New Orleans Saints	70,682 65,327 70,473 73,001	W W W	22-19 19-18 30-9 23-14
2017 (4 -08/10 08/17 08/26 08/31	D) Washington Miami Dolphins Buffalo Bills New Orleans Saints	70,469 64,464 70,229 73,097	W W W	23-3 31-7 13-9 14-13
2018 (5-08/02 08/09 08/20 08/25 08/30	Chicago Bears (HOF) Los Angeles Rams Indianapolis Colts Miami Dolphins Washington	19,876 70,144 60,576 60,071 70,028	W W W W	17-16 33-7 20-19 27-10 30-20
2019 (4-08/08) 08/15 08/22 08/29	Jacksonville Jaguars Green Bay Packers @ Philadelphia Eagles @ Washington	69,699 69,822 69,696 34,282	W W W	29-0 26-13 26-15 20-7

2020 (n/a)

Preseason cancelled due to COVID-19 pandemic.

PRESEASON FAST FACTS

- The Ravens are 64-32 all time in preseason play.
- Under head coach John Harbaugh (2008-19), Baltimore has compiled a 37-12 record in the preseason.
- Entering 2021, the Ravens have not dropped a preseason game since 2015, posting an impressive 17-0 record over the past four seasons that were played (2016-19).

ATTENDANCE RECORDS



The Ravens played in Memorial Stadium from 1996-97 and PSINet Stadium from 1998-2001. In 2002, the facility was known as Ravens Stadium. In 2003, the stadium was re-named M&T Bank Stadium. Capacity was increased in 2007 to 71,008 from previous marks of 70,107 and 69,084. In 2018, with the addition of the Bud Light Touchdown Club, official capacity was reduced to 70,745.

HOME ATTENDANCE RECORDS

01/15/12	71,547 vs. Houston Texans (Div.)
12/14/08	71,502 vs. Pittsburgh Steelers
12/23/12	71,470 vs. New York Giants
12/02/12	71,442 vs. Pittsburgh Steelers
12/07/08	71,438 vs. Washington
09/11/11	71,434 vs. Pittsburgh Steelers
12/22/13	71,433 vs. New England Patriots
12/19/10	71,432 vs. New Orleans Saints
12/05/10	71,418 vs. Pittsburgh Steelers
10/14/12	71,384 vs. Dallas Cowboys

AWAY ATTENDANCE RECORDS

	AWAY ALIENDANCE KECUKDS
11/20/16	93,056 @ Dallas Cowboys
10/10/04	90,287 @ Washington
09/24/17	84,592 @ Jacksonville (London)
10/15/00	83,252 @ Washington
12/09/12	81,178 @ Washington
11/16/08	78,849 @ New York Giants
10/16/16	78,487 @ New York Giants
09/13/10	78,127 @ New York Jets
11/19/17	77,945 @ Green Bay Packers
11/14/04	77 826 @ New York Lets

1996: 4-12 HEAD COACH: TED MARCHIBRODA

5th AFC Central • Top Draft Choice: T Jonathan Ogden

-					3
09/01		Oakland Raiders	64,124	W	19-14
09/08	@	Pittsburgh Steelers	57,241	L	17-31
09/15	@	Houston Oilers	20,082	L	13-29
09/29		New Orleans Saints	61,063	W	17-10
10/06		New England Patriots	63,569	L	38-46
10/13	@	Indianapolis Colts	56,978	L	21-26
10/20	@	Denver Broncos	70,453	L	34-45
10/27		St. Louis Rams	60,256	W	37-31 OT
11/03		Cincinnati Bengals	60,743	L	21-24
11/10	@	Jacksonville Jaguars	64,628	L	27-30
11/17	@	San Francisco 49ers	51,596	L	20-38
11/24		Jacksonville Jaguars	57,384	L	25-28 OT
12/01		Pittsburgh Steelers	51,822	W	31-17
12/08	@	Cincinnati Bengals	43,022	L	14-21
12/15	@	Carolina Panthers	70,075	L	16-27
12/22		Houston Oilers	52,704	L	21-24

1997: 6-9-1 HEAD COACH: TED MARCHIBRODA

5th AFC Central • Top Draft Choice: LB Peter Boulware

-		o contial top Diale of	==	_	
08/31		Jacksonville Jaguars	61,018	L	27-28
09/07		Cincinnati Bengals	52,968	W	23-10
09/14	@	New York Giants	69,768	W	24-23
09/21	@	Tennessee Titans	17,737	W	36-10
09/28	@	San Diego Chargers	54,094	L	17-21
10/05		Pittsburgh Steelers	64,421	L	34-42
10/19		Miami Dolphins	64,354	L	13-24
10/26	@	Washington	75,067	W	20-17
11/02	@	New York Jets	77,716	L	16-19 OT
11/09	@	Pittsburgh Steelers	56,669	L	0-37
11/16		Philadelphia Eagles	63,546	T	10-10 OT
11/23		Arizona Cardinals	53,976	L	13-16
11/30	@	Jacksonville Jaguars	63,712	L	27-29
12/07		Seattle Seahawks	54,395	W	31-24
12/14		Tennessee Oilers	60,558	W	21-19
12/21	@	Cincinnati Bengals	50,917	L	14-16

1998: 6-10 HEAD COACH: TED MARCHIBRODA 4th AFC Central • Top Draft Choice: CB Duane Starks

09/06		Pittsburgh Steelers	68,847	L	13-20
09/13	@	New York Jets	70,063	W	24-10
09/20	@	Jacksonville Jaguars	67,069	L	10-24
09/27		Cincinnati Bengals	68,154	W	31-24
10/11		Tennessee Titans	68,561	L	8-12
10/18	@	Pittsburgh Steelers	58,620	L	6-16
10/25	@	Green Bay Packers	59,860	L	10-28
11/01		Jacksonville Jaguars	68,915	L	19-45
11/08		Oakland Raiders	69,037	W	13-10
11/15	@	San Diego Chargers	54,388	L	13-14
11/22	@	Cincinnati Bengals	52,571	W	20-13
11/29		Indianapolis Colts	68,898	W	38-31
12/06	@	Tennessee Oilers	31,124	L	14-16
12/13		Minnesota Vikings	69,074	L	28-38
12/20	@	Chicago Bears	40,853	L	3-24
12/27		Detroit Lions	68,045	W	19-10

1999: 8-8 HEAD COACH: BRIAN BILLICK

3rd AFC Central • Top Draft Choice: CB Chris McAlister 12 @ St. Louis Rams 62.100 L 10

0.1		o contial top brait of			
09/12	@	St. Louis Rams	62,100	L	10-27
09/19		Pittsburgh Steelers	68,965	L	20-23
09/26		Cleveland Browns	68,803	W	17-10
10/03	@	Atlanta Falcons	50,712	W	19-13 OT
10/10	@	Tennessee Titans	65,486	L	11-14
10/21		Kansas City Chiefs	68,771	L	8-35
10/31		Buffalo Bills	68,673	L	10-13
11/07	@	Cleveland Browns	72,898	W	41-9
11/14	@	Jacksonville Jaguars	67,391	L	3-6
11/21	@	Cincinnati Bengals	43,279	W	34-31
11/28		Jacksonville Jaguars	68,428	L	23-30
12/05		Tennessee Titans	67,854	W	41-14
12/12	@	Pittsburgh Steelers	46,715	W	31-24
12/19		New Orleans Saints	67,597	W	31-8
12/26		Cincinnati Bengals	68,036	W	22-0
1/2/00	@	New England Patriots	50,263	L	3-20

2000: 12-4 HEAD COACH: BRIAN BILLICK

2nd AFC Central - Wild Card • Top Draft Choice: RB Jamal Lewis

09/03	@	Pittsburgh Steelers	55,049	W	16-0
09/10		Jacksonville Jaguars	68,843	W	39-36
09/17	@	Miami Dolphins	73,464	L	6-19
09/24		Cincinnati Bengals	68,481	W	37-0
10/01	@	Cleveland Browns	73,018	W	12-0
10/08	@	Jacksonville Jaguars	65,194	W	15-10
10/15	@	Washington	83,252	L	3-10
10/22		Tennessee Titans	69,200	L	6-14
10/29		Pittsburgh Steelers	69,405	L	6-9
11/05	@	Cincinnati Bengals	54,759	W	27-7
,	@	Tennessee Titans	68,490	W	24-23
11/19		Dallas Cowboys	69,416	W	27-0
11/26		Cleveland Browns	68,361	W	44-7
12/10		San Diego Chargers	68,805	W	24-3
,	@		37,452	W	13-7
12/24		New York Jets	69,184	W	34-20
AFC Wi	ld	Card Playoff Game			
12/31/00		Denver Broncos	69,638	W	21-3
AFC Div	isi	onal Playoff Game			
1/7/01	@	Tennessee Titans	68,527	W	24-10
AFC Cha	am	pionship Game			
1/14/01	@	Oakland Raiders	62,784	W	16-3
Super B	Bov	vI XXXV (Tampa, FL)			
1/28/01	@	New York Giants	71,921	W	34-7



2001: 10-6 HEAD COACH: BRIAN BILLICK

2-4 45	C C	mend Wild Cond a Ton D	west Chains	TE Tab	d IIaan
	L L	entral - Wild Card • Top D			
09/09		Chicago Bears	69,365	W	17-6
09/23	@	Cincinnati Bengals	49,632	L	10-21
09/30	@	Denver Broncos	75,082	W	20-13
10/07		Tennessee Titans	69,494	W	26-7
10/14	@	Green Bay Packers	59,866	L	23-31
10/21	@	Cleveland Browns	72,818	L	14-24
10/28		Jacksonville Jaguars	69,439	W	18-17
11/04	@	Pittsburgh Steelers	62,906	W	13-10
11/12	@	Tennessee Titans	68,798	W	16-10
11/18		Cleveland Browns	69,353	L	17-27
11/25	@	Jacksonville Jaguars	53,530	W	24-21
12/02		Indianapolis Colts	69,382	W	39-27
12/16		Pittsburgh Steelers	69,506	L	21-26
12/23		Cincinnati Bengals	68,987	W	16-0
12/29	@	Tampa Bay Buccaneers	65,619	L	10-22
1/7/02		Minnesota Vikings	69,465	W	19-3
AFC W	ild (Card Playoff Game			
		Miami Dolphins	72,251	W	20-3
AFC Di	visi	onal Playoff Game			
		Pittsburgh Steelers	63,976	L	10-27

2002: 7-9 HEAD COACH: BRIAN BILLICK 3rd AFC North • Top Draft Choice: S Ed Reed

ord Arc North - top Draft Choice. S Ed need								
09/08	@	Carolina Panthers	70,386	L	7-10			
09/15		Tampa Bay Buccaneers	69,304	L	0-25			
09/30		Denver Broncos	69,538	W	34-23			
10/06	@	Cleveland Browns	73,688	W	26-21			
10/13	@	Indianapolis Colts	56,174	L	20-22			
10/20		Jacksonville Jaguars	69,173	W	17-10			
10/27		Pittsburgh Steelers	69,638	L	18-31			
11/03	@	Atlanta Falcons	68,532	L	17-20			
11/10		Cincinnati Bengals	69,024	W	38-27			
11/17	@	Miami Dolphins	73,013	L	7-26			
11/24		Tennessee Titans	69,365	W	13-12			
12/01	@	Cincinnati Bengals	44,878	W	27-23			
12/08		New Orleans Saints	69,334	L	25-37			
12/15	@	Houston Texans	70,108	W	23-19			
12/22		Cleveland Browns	69,349	L	13-14			
12/29	@	Pittsburgh Steelers	61,961	L	31-34			



OLB Peter Boulware led the Ravens with 7 sacks in 2002.

2003: 10-6 HEAD COACH: BRIAN BILLICK

1st AFC	: No	orth - Division Title • Top	Draft Choice:	OLB Terrel	I Suggs
09/07	@	Pittsburgh Steelers	63,157	L	15-34
09/14		Cleveland Browns	69,473	W	33-13
09/21	@	San Diego Chargers	52,028	W	24-10
09/28		Kansas City Chiefs	69,459	L	10-17
10/12	@	Arizona Cardinals	24,193	W	26-18
10/19	@	Cincinnati Bengals	53,553	L	26-34
10/26		Denver Broncos	69,721	W	26-6
11/02		Jacksonville Jaguars	69,486	W	24-17
11/09	@	St. Louis Rams	66,085	L	22-33
11/16	@	Miami Dolphins	73,333	L	6-9 OT
11/23		Seattle Seahawks	69,477	W 4	4-41 OT
11/30		San Francisco 49ers	69,549	W	44-6
12/07		Cincinnati Bengals	69,468	W	31-13
12/14	@	Oakland Raiders	45,398	L	12-20
12/21	@	Cleveland Browns	72,548	W	35-0
12/28		Pittsburgh Steelers	70,001	W 1	3-10 OT
AFC W	ild	Card Playoff Game			
1/3/04		Tennessee Titans	69,452	L	17-20

2004: 9-7 HEAD COACH: BRIAN BILLICK

2nd AFC North • Top Draft Choice: DT Dwan Edwards

		no monan lop brancon	0.00. 2 . 2		aido
09/12	@	Cleveland Browns	73,068	L	3-20
09/19		Pittsburgh Steelers	69,859	W	30-13
09/26	@	Cincinnati Bengals	65,575	W	23-9
10/04		Kansas City Chiefs	69,827	L	24-27
10/10	@	Washington	90,287	W	17-10
10/24		Buffalo Bills	69,809	W	20-6
10/31	@	Philadelphia Eagles	67,715	L	10-15
11/07		Cleveland Browns	69,781	W	27-13
11/14	@	New York Jets	77,826	W	20-17 OT
11/21		Dallas Cowboys	69,924	W	30-10
11/28	@	New England Patriots	68,756	L	3-24
12/05		Cincinnati Bengals	69,695	L	26-27
12/12		New York Giants	69,856	W	37-14
12/19	@	Indianapolis Colts	57,240	L	10-20
12/26	@	Pittsburgh Steelers	64,227	L	7-20
1/2/05		Miami Dolphins	69,843	W	30-23
		•	•		

2005: 6-10 HEAD COACH: BRIAN BILLICK

3rd AFC North • Top Draft Choice: WR Mark Clayton

09/18 @ Tennessee Titans 69,149 L 1	0-25
05/10 😊 16111165366 11ta113	
10/02 New York Jets 70,479 W	13-3
10/09 @ Detroit Lions 61,201 L 1	7-35
10/16 Cleveland Browns 70,196 W	16-3
10/23 @ Chicago Bears 62,102 L	6-10
10/31 @ Pittsburgh Steelers 64,178 L 1	9-20
11/06 Cincinnati Bengals 70,540 L	9-21
11/13 @ Jacksonville Jaguars 66,107 L	3-30
11/20 Pittsburgh Steelers 70,601 W 16-13	3 OT
11/27 @ Cincinnati Bengals 65,680 L 2	9-42
12/04 Houston Texans 69,909 W 1	6-15
12/11 @ Denver Broncos 75,651 L 1	0-12
12/19 Green Bay Packers 70,604 W	48-3
	0-23
1/1/06 @ Cleveland Browns 69,871 L 1	6-20

2006: 13-3 HEAD COACH: BRIAN BILLICK

1st AF	C N	orth - Division Title • Top Dr	aft Choice	: DT Haloti	Ngata
09/10	@	Tampa Bay Buccaneers	65,087	W	27-0
09/17		Oakland Raiders	70,744	W	28-6
09/24	@	Cleveland Browns	72,474	W	15-14
10/01		San Diego Chargers	70,743	W	16-13
10/09	@	Denver Broncos	76,355	L	3-13
10/15		Carolina Panthers	70,762	L	21-23
10/29	@	New Orleans Saints	69,152	W	35-22
11/05		Cincinnati Bengals	70,792	W	26-20
11/12	@	Tennessee Titans	69,143	W	27-26
11/19		Atlanta Falcons	70,790	W	24-10
11/26		Pittsburgh Steelers	70,946	W	27-0
11/30	@	Cincinnati Bengals	65,973	L	7-13
12/10	@	Kansas City Chiefs	77,232	W	20-10
12/17		Cleveland Browns	70,857	W	27-17
12/24	@	Pittsburgh Steelers	63,224	W	31-7
12/31		Buffalo Bills	70,913	W	19-7
AFC Di	visi	onal Playoff Game			
1/13/07		Indianapolis Colts	71,162	L	6-15

2007: 5-11 HEAD COACH: BRIAN BILLICK 4th AFC North • Top Draft Choice: G Ben Grubbs

09/10	@	Cincinnati Bengals	66,093	L	20-27
09/16		New York Jets	71,246	W	20-13
09/23		Arizona Cardinals	71,372	W	26-23
09/30	@	Cleveland Browns	73,024	L	13-27
10/07	@	San Francisco 49ers	67,885	W	9-7
10/14		St. Louis Rams	71,175	W	22-3
10/21	@	Buffalo Bills	70,727	L	14-19
11/05	@	Pittsburgh Steelers	63,457	L	7-38
11/11		Cincinnati Bengals	71,130	L	7-21
11/18		Cleveland Browns	71,055	L	30-33 OT
11/25	@	San Diego Chargers	63,337	L	14-32
12/03		New England Patriots	71,382	L	24-27
12/09		Indianapolis Colts	70,513	L	20-44
12/16	@	Miami Dolphins	70,287	L	16-22 OT
12/23	@	Seattle Seahawks	68,164	L	6-27
12/30		Pittsburgh Steelers	71,353	W	27-21



WR Derrick Mason, the Ravens' all-time leading receiver, led the team with 103 catches during the 2007 season.

2008: 11-5 HEAD COACH: JOHN HARBAUGH

2nd A	FC I	North - Wild Card • Top	Draft Choice:	QB Jo	e Flacco
09/07		Cincinnati Bengals	70,978	W	17-10
09/21		Cleveland Browns	71,104	W	28-10
09/29	@	3	64,038	L	20-23 OT
10/05		Tennessee Titans	71,131	L	10-13
10/12	@	Indianapolis Colts	66,153	L	3-31
10/19	@	Miami Dolphins	64,972	W	27-13
10/26		Oakland Raiders	71,254	W	29-10
11/02	@	Cleveland Browns	73,078	W	37-27
11/09	@	Houston Texans	70,552	W	41-13
11/16	@	New York Giants	78,849	L	10-30
11/23		Philadelphia Eagles	71,379	W	36-7
11/30	@	Cincinnati Bengals	63,871	W	34-3
12/07		Washington	71,438	W	24-10
12/14		Pittsburgh Steelers	71,502	L	9-13
12/20	@		63,800	W	33-24
12/28		Jacksonville Jaguars	71,366	W	27-7
AFC W		Card Playoff Game			
1/4/09	@	Miami Dolphins	74,240	W	27-9
AFC Di	visi	onal Playoff Game			
1/10/09	@	Tennessee Titans	69,143	W	13-10
AFC CI	nam	pionship Game			
1/18/09	@	Pittsburgh Steelers	65,350	L	14-23

2009: 9-7 HEAD COACH: JOHN HARBAUGH

2nd A	2nd AFC North - Wild Card • Top Draft Choice: T Michael Oher						
09/13		Kansas City Chiefs	71,099	W	38-24		
09/20	@	San Diego Chargers	66,882	W	31-26		
09/27		Cleveland Browns	70,950	W	34-3		
10/04	@	New England Patriots	68,756	L	21-27		
10/11		Cincinnati Bengals	71,161	L	14-17		
10/18	@	Minnesota Vikings	63,689	L	31-33		
11/01		Denver Broncos	71,132	W	30-7		
11/08	@	Cincinnati Bengals	64,313	L	7-17		
11/16	@	Cleveland Browns	69,023	W	16-0		
11/22		Indianapolis Colts	71,320	L	15-17		
11/29		Pittsburgh Steelers	71,314	W	20-17 OT		
12/07	@	Green Bay Packers	70,286	L	14-27		
12/13		Detroit Lions	70,673	W	48-3		
12/20		Chicago Bears	71,011	W	31-7		
12/27	@	3	64,068	L	20-23		
1/3/10	@	Oakland Raiders	38,400	W	21-13		
AFC W	AFC Wild Card Playoff Game						
1/10/10) @	New England Patriots	68,756	W	33-14		
AFC Di	ivisi	onal Playoff Game					
1/16/10	0	Indianapolis Colts	67,535	L	3-20		

2010: 12-4 HEAD COACH: JOHN HARBAUGH

2nd A	FC N	lorth - Wild Card • Top Dra	aft Choice: OL	B Serg	jio Kindle
09/13	@	New York Jets	78,127	W	10-9
09/19	@	Cincinnati Bengals	64,071	L	10-15
09/26		Cleveland Browns	71,119	W	24-17
10/03	@	Pittsburgh Steelers	64,729	W	17-14
10/10		Denver Broncos	71,246	W	31-17
10/17	@	New England Patriots	68,756	L	20-23 OT
10/24		Buffalo Bills	71,220	W	37-34 OT
11/07		Miami Dolphins	71,305	W	26-10
11/11	@	Atlanta Falcons	68,474	L	21-26
11/21	@	Carolina Panthers	73,021	W	37-13
11/28		Tampa Bay Buccaneers	70,989	W	17-10
12/05		Pittsburgh Steelers	71,418	L	10-13
12/13	@	Houston Texans	71,413	W	34-28 OT
12/19		New Orleans Saints	71,432	W	30-24
12/26	@	Cleveland Browns	65,028	W	20-10
1/2/11		Cincinnati Bengals	71,088	W	13-7
AFC W		Card Playoff Game			
1/9/11	@	Kansas City Chiefs	72,190	W	30-7
AFC Di	visi	onal Playoff Game			
1/15/11	@	Pittsburgh Steelers	64,879	L	24-31

2011: 12-4 HEAD COACH: JOHN HARBAUGH

1st AF	C N	orth - Division Title • Top	Draft Choice:	CB Jimn	ny Smith		
09/11		Pittsburgh Steelers	71,434	W	35-7		
09/18	@	Tennessee Titans	69,143	L	13-26		
09/25	@	St. Louis Rams	56,289	W	37-7		
10/02		New York Jets	71,247	W	34-17		
10/16		Houston Texans	71,154	W	29-14		
10/24	@	Jacksonville Jaguars	62,976	L	7-12		
10/30		Arizona Cardinals	71,022	W	30-27		
11/06	@	Pittsburgh Steelers	64,851	W	23-20		
11/13	@	Seattle Seahawks	66,522	L	17-22		
11/20		Cincinnati Bengals	71,320	W	31-24		
11/24		San Francisco 49ers	71,345	W	16-6		
12/04	@	Cleveland Browns	63,648	W	24-10		
12/11		Indianapolis Colts	71,187	W	24-10		
12/18	@	San Diego Chargers	67,242	L	14-34		
12/24		Cleveland Browns	71,083	W	20-14		
1/1/12	@	Cincinnati Bengals	63,439	W	24-16		
AFC Di	AFC Divisional Playoff Game						
1/15/12	2	Houston Texans	71,547	W	20-13		
		pionship Game					
1/22/12	2 @	New England Patriots	68,756	L	20-23		

BALTIMORE RAYENS.COM

2012: 10-6 HEAD COACH: JOHN HARBAUGH

1st AFC	No	th - Division Title • Top Draft C	hoice: OLE	3 Courtne	y Upshaw
09/10		Cincinnati Bengals	71,064	W	44-13
09/16	@	Philadelphia Eagles	69,144	L	23-24
09/23		New England Patriots	71,269	W	31-30
09/27		Cleveland Browns	70,944	W	23-16
10/07	@	Kansas City Chiefs	68,803	W	9-6
10/14		Dallas Cowboys	71,384	W	31-29
10/21	@	Houston Texans	71,708	L	13-43
11/04	@	Cleveland Browns	65,449	W	25-15
11/11		Oakland Raiders	71,339	W	55-20
11/18	@	Pittsburgh Steelers	63,446	W	13-10
11/25	@	San Diego Chargers	57,882	W	16-13 OT
12/02		Pittsburgh Steelers	71,442	L	20-23
12/09	@	Washington	81,178	L	28-31 OT
12/16		Denver Broncos	71,317	L	17-34
12/23		New York Giants	71,470	W	33-14
12/30	@	Cincinnati Bengals	61,565	L	17-23
AFC W	ild (Card Playoff Game			
1/6/13		Indianapolis Colts	71,379	W	24-9
AFC Di	visi	onal Playoff Game			
		Denver Broncos	76,732	W :	38-35 20T
AFC Ch	am	pionship Game			
1/20/13	@	New England Patriots	68,756	W	28-13
Super	Bov	VI XLVII (New Orleans, LA)			
2/3/13	VS.	San Francisco 49ers	71,024	W	34-31





CHAMPIONS

2013: 8-8 HEAD COACH: JOHN HARBAUGH Brd AFC North • Top Draft Choice: S Matt Elam

	31	ra AFC North • Top Drat	t Choice: 5 ivi	att Elar	n
09/05	@	Denver Broncos	76,977	L	27-49
09/15		Cleveland Browns	71,098	W	14-6
09/22		Houston Texans	71,168	W	30-9
09/29	@	Buffalo Bills	68,296	L	20-23
10/06	@	Miami Dolphins	68,342	W	26-23
10/13		Green Bay Packers	71,319	L	17-19
10/20	@	Pittsburgh Steelers	62,295	L	16-19
11/03	@	Cleveland Browns	71,513	L	18-24
11/10		Cincinnati Bengals	70,992	W	20-17 OT
11/17	@	Chicago Bears	62,367	L	20-23 OT
11/24		New York Jets	71,148	W	19-3
11/28		Pittsburgh Steelers	71,005	W	22-20
12/08		Minnesota Vikings	70,921	W	29-26
12/16	@	Detroit Lions	64,742	W	18-16
12/22		New England Patriots	71,433	L	7-41
12/29	@	Cincinnati Bengals	62.406	L	17-34

2014: 10-6 **HEAD COACH: JOHN HARBAUGH**

3rd AFC North - Wild Card • Top Draft Choice: LB C.J. Mosley

09/07		Cincinnati Bengals	70,925	L	16-23
09/11		Pittsburgh Steelers	71,181	W	26-6
09/21	@	Cleveland Browns	67,407	W	23-21
09/28		Carolina Panthers	71,218	W	38-10
10/05	@	Indianapolis Colts	65,258	L	13-20
10/12	@	Tampa Bay Buccaneers	60,041	W	48-17
10/19		Atlanta Falcons	71,184	W	29-7
10/26	@	Cincinnati Bengals	55,711	L	24-27
11/02	@	Pittsburgh Steelers	63,971	L	23-43
11/09		Tennessee Titans	70,914	W	21-7
11/24	@	New Orleans Saints	73,373	W	34-27
11/30		San Diego Chargers	71,060	L	33-34
12/07	@	Miami Dolphins	70,244	W	28-13
12/14		Jacksonville Jaguars	70,801	W	20-12
12/21	@	Houston Texans	71,771	L	13-25
12/28		Cleveland Browns	71,070	W	20-10
AFC W	ild	Card Playoff Game			
1/3/15	@	Pittsburgh Steelers	62,780	W	30-17
AFC Di	visi	onal Playoff Game			
		New England Patriots	68,756	L	31-35



OLB Terrell Suggs helped lead the Ravens to a 30-17 victory in the 2014 Wild Card Playoff victory at Pittsburgh, posting 6 tackles and 1 INT.

2015: 5-11 **HEAD COACH: JOHN HARBAUGH**

3rd AFC North • Top Draft Choice: WR Breshad Perriman

09/13	@	Denver Broncos	76,798	L	13-19
09/20	@	Oakland Raiders	53,500	L	33-37
09/27		Cincinnati Bengals	70,970	L	24-28
10/01	@	Pittsburgh Steelers	63,929	W	23-20 OT
10/11		Cleveland Browns	71,046	L	30-33 OT
10/18	@	San Francisco 49ers	70,799	L	20-25
10/26	@	Arizona Cardinals	64,722	L	18-26
11/01		San Diego Chargers	70,829	W	29-26
11/15		Jacksonville Jaguars	70,837	L	20-22
11/22		St. Louis Rams	71,105	W	16-13
11/30	@	Cleveland Browns	64,380	W	33-27
12/06	@	Miami Dolphins	64,519	L	13-15
12/13		Seattle Seahawks	71,179	L	6-35
12/20		Kansas City Chiefs	70,791	L	14-34
12/27		Pittsburgh Steelers	71,261	W	20-17
1/3/16	@	Cincinnati Bengals	57,254	L	16-24

2016: 8-8 **HEAD COACH: JOHN HARBAUGH**

2nd AFC North • Top Draft Choice: T Ronnie Stanley

09/11		Buffalo Bills	71,104	W	13-7
09/18	@	Cleveland Browns	67,431	W	25-20
09/25	@	Jacksonville Jaguars	60,127	W	19-17
10/02		Oakland Raiders	71,152	L	27-28
10/09		Washington	71,318	L	10-16
10/16	@	New York Giants	78,487	L	23-27
10/23	@	New York Jets	78,160	L	16-24
11/06		Pittsburgh Steelers	71,286	W	21-14
11/10		Cleveland Browns	70,921	W	28-7
11/20	@	Dallas Cowboys	93,056	L	17-27
11/27		Cincinnati Bengals	70,903	W	19-14
12/04		Miami Dolphins	70,916	W	38-6
12/12	@	New England Patriots	66,829	L	23-30
12/18		Philadelphia Eagles	71,223	W	27-26
12/25	@	Pittsburgh Steelers	66,276	L	27-31
1/1/17	@	Cincinnati Bengals	54,944	L	10-27

2017: 9-7 **HEAD COACH: JOHN HARBAUGH**

2nd AFC North • Top Draft Choice: CB Marlon Humphrey

		a o itoitai Top Brait oi	iologi ob illalic	m mann	,,,,,
09/10	@	Cincinnati Bengals	55,254	W	20-0
09/17		Cleveland Browns	70,605	W	24-10
09/24	@	Jacksonville Jaguars	84,592	L	7-44
10/01		Pittsburgh Steelers	71,126	L	9-26
10/08	@	Oakland Raiders	54,980	W	30-17
10/15		Chicago Bears	70,616	L	24-27 OT
10/22	@	Minnesota Vikings	66,751	L	16-24
10/26		Miami Dolphins	70,408	W	40-0
11/05	@	Tennessee Titans	67,322	L	20-23
11/19	@	Green Bay Packers	77,945	W	23-0
11/27		Houston Texans	70,357	W	23-16
12/03		Detroit Lions	70,500	W	44-20
12/10	@	Pittsburgh Steelers	60,069	L	38-39
12/17	@	Cleveland Browns	56,434	W	27-10
12/23		Indianapolis Colts	70,590	W	23-16
12/31		Cincinnati Bengals	70,507	L	27-31



Rookie CB Marlon Humphrey recorded 3 tackles, 2 PD and 1 INT in the Ravens' 23-0 victory at Green Bay, marking Baltimore's third shutout win of the 2017 campaign.

2018: 10-6 HEAD COACH: JOHN HARBAUGH

IILAD COACII. JOHN HANDAOGII						
1st AF	CNo	orth - Division Title • Top	Draft Choice:	TE Hay	den Hurst	
09/09		Buffalo Bills	70,591	W	47-3	
09/13	@	Cincinnati Bengals	50,018	L	23-34	
09/23		Denver Broncos	70,156	W	27-14	
09/30	@	Pittsburgh Steelers	62,030	W	26-14	
10/07	@	Cleveland Browns	67,431	L	9-12 OT	
10/14	@	Tennessee Titans	64,441	W	21-0	
10/21		New Orleans Saints	70,639	L	23-24	
10/28	@	Carolina Panthers	73,843	L	21-36	
11/04		Pittsburgh Steelers	70,997	L	16-23	
11/18		Cincinnati Bengals	70,077	W	24-21	
11/25		Oakland Raiders	70,035	W	34-17	
12/02	@	Atlanta Falcons	72,262	W	26-16	
12/09	@	Kansas City Chiefs	74,336	L	24-27 OT	
12/16		Tampa Bay Buccaneers	s 70,031	W	20-12	
12/22	@	Los Angeles Chargers	25,571	W	22-10	
12/30		Cleveland Browns	70,925	W	26-24	
AFC W	AFC Wild Card Playoff Game					
1/6/19		Los Angeles Chargers	70,432	L	17-23	

2019: 14-2 **HEAD COACH: JOHN HARBAUGH**

1st AF0	1st AFC North - Division Title • Top Draft Choice: WR Marquise Brown					
09/08	@	Miami Dolphins	65,012	W	59-10	
09/15		Arizona Cardinals	70,126	W	23-17	
09/22	@	Kansas City Chiefs	73,390	L	28-33	
09/29		Cleveland Browns	70,686	L	25-40	
10/06	@	Pittsburgh Steelers	64,037	W	26-23 OT	
10/13		Cincinnati Bengals	70,051	W	23-17	
10/20	@	Seattle Seahawks	69,012	W	30-16	
11/03		New England Patriots	71,157	W	37-20	
11/10	@	Cincinnati Bengals	45,918	W	49-13	
11/17		Houston Texans	70,731	W	41-7	
11/25	@	LA Rams	72,409	W	45-6	
12/01		San Francisco 49ers	71,029	W	20-17	
12/08	@	Buffalo Bills	69,134	W	24-17	
12/12		NY Jets	70,545	W	42-21	
12/22	@	Cleveland Browns	67,431	W	31-15	
12/29		Pittsburgh Steelers	70,695	W	28-10	
AFC Di	visi	onal Playoff Game				



71,254

L

12-28

In 2019, John Harbaugh led Baltimore to a franchise-best 14-2 record, a mark that included a 12-game win streak to close out regular season play.



The Ravens won six-straight games – inluding a 20-13 Wild Card battle at Tennessee – before falling in the Divisional Round at No. 2 Buffalo to close out the 2020 campaign. QB Lamar Jackson improved to 30-7 as a regular season starter, becoming the fastest QB in NFL history to reach 30 wins in his first 37 starts

2020: 11-5 **HEAD COACH: JOHN HARBAUGH** 2nd AFC North • Top Draft Choice: LB Patrick Queen

09/13		Cleveland Browns	n/a	W	38-6
09/20	@	Houston Texans	n/a	W	33-16
09/28		Kansas City Chiefs	n/a	L	20-34
10/04	@	Washington Football Team	n/a	W	31-17
10/11		Cincinnati Bengals	n/a	W	27-3
10/18	@	Philadelphia Eagles	5,500	W	30-28
11/01		Pittsburgh Steelers	4,345	L	24-28
11/08	@	Indianapolis Colts	12,200	W	24-10
11/15	@	New England Patriots	n/a	L	17-23
11/22		Tennessee Titans	n/a	L	24-30 OT
12/02	@	Pittsburgh Steelers	n/a	L	14-19
12/08		Dallas Cowboys	n/a	W	34-17
12/14	@	Cleveland Browns	11,974	W	47-42
12/20		Jacksonville Jaguars	n/a	W	40-14
12/27		New York Giants	n/a	W	27-13
01/03	@	Cincinnati Bengals	10,499	W	38-3
AFC W	ild	Card Playoff Game			
1/10/21	@	Tennessee Titans	14,029	W	20-13
AFC Di	visi	onal Playoff Game			
		Buffalo Bills	6,772	L	3-17

2020: DID YOU KNOW?

- The Ravens finished 2020 with the NFL's No. 1 rushing attack (191.9 ypg) for the second-straight season. Baltimore's 3,071 rushing yards stand as the third most in a 16-game NFL season. (The Ravens own two of the Top 3 marks.)
- Entering 2021, Baltimore has rushed for 100+ yards in 39-straight games, marking the second-longest streak in pro football history.
- In 2020, Baltimore also registered an NFL-best six games with at least 200 rushing yards, including a franchiserecord 404-yard output in Week 17's victory at the Cincinnati Bengals.

1/11/20

Tennessee Titans

VS. AFC NORTH

CINCINNATI BENGALS HEAD COACH ZAC TAYLOR

Ravens Lead Regular Season Series, 27-23 Preseason Series, No Meetings



11/03/96	Bengals	24-21 Bal	60 743
12/08/96	Bengals	21-14 @ Cin	
09/07/97	Ravens	23-10 Bal	
12/21/97	Bengals	16-14 @ Cin	
09/27/98	Ravens	31-21 Bal	
11/22/98	Ravens	20-13 @ Cin	
11/21/99	Ravens	34-31 @ Cin	
12/26/99	Ravens	22-0 Bal	
09/24/00	Ravens	37-0 Bal	
11/05/00	Ravens	27-7 @ Cin	
09/23/01	Bengals	21-10 @ Cin	
12/23/01	Ravens	16-0 Bal	
11/10/02	Ravens	38-27 Bal	
12/01/02	Ravens	27-23 @ Cin	44 878
10/19/03	Bengals	34-26 @ Cin	
12/07/03	Ravens	31-13 Bal	
09/26/04	Ravens	23-9 @ Cin	
12/05/04	Bengals	27-26 Bal	
11/06/05	Bengals	21-9 Bal	
11/27/05	Bengals	42-29 @ Cin	
11/05/06	Ravens	26-20 Bal	
11/30/06	Bengals	13-7 @ Cin	
09/10/07	Bengals	27-20 @ Cin	
11/11/07	Bengals	21-7 Bal	
09/07/08	Ravens	17-10 Bal	
11/30/08	Ravens	34-3 @ Cin	
10/11/09	Bengals	17-14 Bal	
11/08/09	Bengals	17-7 @ Cin	
09/19/10	Bengals	15-10 @ Cin	
01/02/11	Ravens	13-7 Bal	
11/20/11	Ravens	31-24 Bal	
01/01/12	Ravens	24-16 @ Cin	
09/10/12	Ravens	44-13 Bal	
12/30/12	Bengals	23-17 @ Cin	
11/10/13	Ravens	20-17 Bal. OT	
12/29/13	Bengals	34-17 @ Cin	
09/07/14	Bengals	23-16 Bal	
10/26/14	Bengals	27-24 @ Cin	
09/27/15	Bengals	28-24 Bal	
01/03/16	Bengals	24-16 @ Cin	
11/27/16	Ravens	19-14 Bal	
01/01/17	Bengals	27-10 @ Cin	. 54,944
09/10/17	Ravens	20-0 @ Cin	
12/31/17	Bengals	31-27 Bal	
09/13/18	Bengals	34-23 @ Cin	
11/18/18	Ravens	24-21 Bal	
10/13/19	Ravens	23-17 Bal	
11/10/19	Ravens	49-13 @ Cin	
10/11/20	Ravens	27-3 Bal	
01/03/21	Ravens	38-3 @ Cin	
, - -			,

CLEVELAND BROWNS HEAD COACH KEVIN STEFANSKI

Ravens Lead Regular Season Series, 33-11 Preseason Series, No Meetings



09/26/99	Ravens	17-10 Bal	68,803
11/07/99	Ravens	41-9 @ Cle	72,898
10/01/00	Ravens	12-0 @ Cle	
11/26/00	Ravens	44-7 Bal	
10/21/01	Browns	24-14 @ Cle	
11/18/01	Browns	27-17 Bal	69 353
10/06/02	Ravens	26-21 @ Cle	
12/22/02	Browns	14-13 Bal	
09/14/03	Ravens	33-13 Bal	
12/21/03	Ravens	35-0 @ Cle	
09/12/04	Browns	20-3 @ Cle	
11/07/04	Ravens	27-13 Bal	
10/16/05	Ravens	16-3 Bal	
01/01/06	Browns	20-16 @ Cle	
09/24/06	Ravens	15-14 @ Cle	
12/17/06	Ravens	27-17 Bal	
09/30/07	Browns	27-13 @ Cle	
11/18/07	Browns	33-30 Bal. OT	
09/21/08	Ravens	28-10 Bal	
11/02/08	Ravens	37-27 @ Cle	
09/27/09	Ravens	34-3 Bal	
11/16/09	Ravens	16-0 @ Cle	
09/26/10	Ravens	24-17 Bal	
12/26/10	Ravens	20-10 @ Cle	
12/04/11	Ravens	24-10 @ Cle	
12/24/11	Ravens	20-14 Bal	
09/27/12	Ravens	23-16 Bal	
11/04/12	Ravens	25-15 @ Cle	
09/15/13	Ravens	14-6 Bal	71,098
11/03/13	Browns	24-18 @ Cle	
09/21/14	Ravens	23-21 @ Cle	
12/28/14	Ravens	20-10 Bal	
10/11/15	Browns	33-30 Bal. OT	
11/30/15	Ravens	33-27 @ Cle	
09/18/16	Ravens	25-20 @ Cle	
11/10/16	Ravens	28-7 Bal	70,921
09/17/17	Ravens	24-10 Bal	
12/17/17	Ravens	27-10 @ Cle	56,434
10/07/18	Browns	12-9 @ Cle. OT	
12/30/18	Ravens	26-24 Bal	
09/29/19	Browns	40-25 Bal	
12/22/19	Ravens	31-15 @ Cle	
09/13/20	Ravens	38-6 Bal	
12/14/20	Ravens	47-42 @ Cle	

PITTSBURGH STEELERS HEAD COACH MIKE TOMLIN

Steelers Lead Regular Season Series, 27-23 Preseason Series, No Meetings



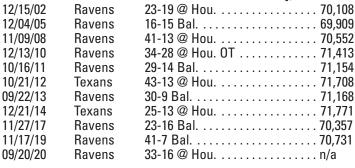
09/08/96	Steelers	31-17 @ Pit	57,241
12/01/96	Ravens	31-17 Bal	51,822
10/05/97	Steelers	42-34 Bal	64,421
11/09/97	Steelers	37-0 @ Pit	56,669
09/06/98	Steelers	20-13 Bal	68,847
10/18/98	Steelers	16-6 @ Pit	58,620
09/19/99	Steelers	23-20 Bal	68,965

	VS. A	FC NORTH CONT'D
12/12/99	Ravens	31-24 @ Pit
09/03/00	Ravens	16-0 @ Pit
10/29/00	Steelers	9-6 Bal 69,405
11/04/01	Ravens	13-10 @ Pit
12/16/01	Steelers	26-21 Bal
10/27/02	Steelers	31-18 Bal
12/29/02	Steelers	34-31 @ Pit
09/07/03	Steelers	34-15 @ Pit
12/28/03	Ravens	13-10 Bal. OT
09/19/04	Ravens	30-13 Bal
12/26/04	Steelers	20-7 @ Pit
10/31/05	Steelers	20-19 @ Pit
11/20/05	Ravens	16-13 Bal. OT
11/26/06	Ravens	27-0 Bal
12/24/06	Ravens	31-7 @ Pit
11/05/07	Steelers	38-7 @ Pit
12/30/07	Ravens	27-21 Bal
09/29/08	Steelers	23-20 @ Pit. OT
12/14/08	Steelers	13-9 Bal
11/29/09	Ravens	20-17 Bal. OT
12/27/09	Steelers	23-20 @ Pit
10/03/10	Ravens	17-14 @ Pit
12/05/10	Steelers	13-10 Bal
09/11/11	Ravens	35-7 Bal
11/06/11	Ravens	23-20 @ Pit
11/18/12	Ravens	13-10 @ Pit
12/02/12	Steelers	23-20 Bal
10/20/13	Steelers	19-16 @ Pit
11/28/13	Ravens	22-20 Bal
09/11/14	Ravens	26-6 Bal 71,181
11/02/14	Steelers	43-23 @ Pit
10/01/15	Ravens	23-20 @ Pit. OT 63,929
12/27/15	Ravens	20-17 Bal 71,261
11/06/16	Ravens	21-14 Bal 71,286
12/25/16	Steelers	31-27 @ Pit
10/01/17	Steelers	26-9 Bal 71,126
12/10/17	Steelers	39-38 @ Pit 60,069
09/30/18	Ravens	26-14 @ Pit 62,030
11/04/18	Steelers	23-16 Bal 70,997
10/06/19	Ravens	26-23 @ Pit. OT 64,037
12/29/19	Ravens	28-10 Bal
11/01/20	Steelers	28-24 Bal 4,345
12/02/20	Steelers	19-14 @ Pitn/a
Steelers Le	ad Postseaso	on Series, 3-1
01/20/02	Steelers	27-10 @ Pit
	Divisional P	layoff
01/18/09	Steelers	23-14 @ Pit
	AFC Champ	ionship
01/15/11	Steelers	31-24 @ Pit 64,879
	Divisional P	
01/03/15	Ravens	30-17 @ Pit
	Wild Card	

VS. AFC SOUTH

HOUSTON TEXANS **HEAD COACH DAVID CULLEY**

Ravens Lead Regular Season Series, 9-2 **Preseason Series, No Meetings**



Ravens Lead Postseason Series, 1-0 01/15/12 Ravens **Divisional Playoff**

INDIANAPOLIS COLTS **HEAD COACH FRANK REICH**

Colts Lead Regular Season Series, 8-5 Ravens Lead Preseason Series, 2-0



Preseason 08/20/16 Ravens 19-18 @ Ind. 65,327 20-19 @ Ind. 60.576 08/20/18 Ravens Regular Season 10/13/96 Colts 11/29/98 Ravens 12/02/01 39-27 Bal. 69,382 Ravens Colts 22-20 @ Ind. 56,174 10/13/02 Colts 20-10 @ Ind. 57.240 12/09/04 09/11/05 Colts 12/09/07 Colts 10/12/08 Colts 31-3 @ Ind. 66,153 11/22/09 Colts 12/11/11 Ravens 24-10 Bal. 71,187 10/05/14 Colts 20-13 @ Ind. 65.258 12/23/17 Ravens 24-10 @ Ind. 12,200 11/08/20 Ravens Colts Lead Postseason Series, 2-1 01/13/07 Colts **Divisional Playoff** 20-3 @ Ind. 67,535 01/16/10 Colts **Divisional Playoff** 01/06/13 Ravens Wild Card Playoff

JACKSONVILLE JAGUARS **HEAD COACH URBAN MEYER**

Jaguars Lead Regular Season Series, 12-10 Ravens Lead Preseason Series, 2-0



Preseason

08/23/12	Ravens	48-17 Bal	70,502
08/08/19	Ravens	29-0 Bal	69,699

VS. AFC SOUTH CONT'D

Regular Season			
11/10/96	Jaguars	30-27 @ Jax	. 64,628
11/24/96	Jaguars	28-25 Bal. OT	
08/31/97	Jaguars	28-27 Bal	
11/30/97	Jaguars	29-27 @ Jax	
09/20/98	Jaguars	24-10 @ Jax	
11/01/98	Jaguars	45-19 Bal	
11/14/99	Jaguars	6-3 @ Jax	
11/28/99	Jaguars	30-23 Bal	. 68,428
09/10/00	Ravens	39-36 Bal	. 68,843
10/08/00	Ravens	15-10 @ Jax	. 65,194
10/28/01	Ravens	18-17 Bal	. 69,439
11/25/01	Ravens	24-21 @ Jax	. 53,530
10/20/02	Ravens	17-10 Bal	. 69,173
11/02/03	Ravens	24-17 Bal	. 69,486
11/13/05	Jaguars	30-3 @ Jax	. 66,107
12/28/08	Ravens	27-7 Bal	. 71,366
10/24/11	Jaguars	12-7 @ Jax	. 62,976
12/14/14	Ravens	20-12 Bal	. 70,801
11/15/15	Jaguars	22-20 Bal	. 70,837
09/25/16	Ravens	19-17 @ Jax	. 60,127
09/24/17	Jaguars	44-7 @ Jax. (London)	. 84,592
12/20/20	Ravens	40-14 Bal	. n/a

TENNESSEE TITANS HEAD COACH MIKE VRABEL

Titans Lead Regular Season Series, 11-10
Preseason Series. No Meetings

Preseason S	Series, No M	eetings	
09/15/96	Oilers	29-13 @ Hou	20,082
12/22/96	Oilers	24-21 Bal	
09/21/97	Ravens	36-10 @ Ten	
12/14/97	Ravens	21-19 Bal	
10/11/98	Titans	12-8 Bal	
12/06/98	Titans	16-14 @ Ten	
10/10/99	Titans	14-11 @ Ten	
12/05/99	Ravens	41-14 Bal	
10/22/00	Titans	16-14 Bal	68,490
11/12/00	Ravens	24-23 @ Ten	69,200
10/07/01	Ravens	26-7 Bal	69,494
11/12/01	Ravens	16-10 @ Ten	68,798
11/24/02	Ravens	13-12 Bal	69,365
09/18/05	Titans	25-10 @ Ten	
11/12/06	Ravens	27-26 @ Ten	69,143
10/05/08	Titans	13-10 Bal	
09/18/11	Titans	26-13 @ Ten	69,143
11/09/14	Ravens	21-7 Bal	
11/05/17	Titans	23-20 @ Ten	67,322
10/14/18	Ravens	21-0 @ Ten	64,441
11/22/20	Titans	30-24 Bal. OT	n/a
Ravens Lea	d Postseason		
01/07/01	Ravens	24-10 @ Ten	68,527
	Divisional P	layoff	
01/03/04	Titans	20-17 Bal	69,452
	Wild Card		
01/10/09	Ravens	13-10 @ Ten	69,143
	Divisional P		
01/11/20	Titans	28-12 Bal	71,254
	Divisional P		
01/10/21	Ravens	20-13 @ Ten	14,029

VS. AFC EAST

BUFFALO BILLS HEAD COACH SEAN MCDERMOTT

Ravens Lead Regular Season Series, 6-3 Preseason Series Tied, 2-2



Preseason		
08/23/96	Ravens	37-14 @ Buf 51,905
08/22/97	Bills	31-28 Bal 54,473
08/09/03	Bills	28-10 Bal
08/26/17	Ravens	13-9 Bal 70,229
Regular Se	ason	
10/31/99	Bills	13-10 Bal 68,673
10/24/04	Ravens	20-6 Bal 69,809
12/31/06	Ravens	19-7 Bal 70,913
10/21/07	Bills	19-14 @ Buf
10/24/10	Ravens	37-34 Bal. OT 71,220
09/29/13	Bills	23-20 @ Buf 68,296
09/11/16	Ravens	13-7 Bal 71,104
09/09/18	Ravens	47-3 Bal 70,591
12/08/19	Ravens	24-17 @ Buf
Bills Lead I	Postseason S	
01/16/21	Bills	17-3 @ Buf
	Divisional	Playoff

MIAMI DOLPHINS HEAD COACH BRIAN FLORES

Ravens Lead Regular Season Series, 8-6 Ravens Lead Preseason Series, 2-0



		,	
Preseason 08/17/17 08/25/18	Ravens Ravens	31-7 @ Mia	
Regular Sea	son		
10/19/97	Dolphins	24-13 Bal	64,354
09/17/00	Dolphins	19-6 @ Mia	
11/17/02	Dolphins .	26-7 @ Mia	
11/16/03	Dolphins	9-6 @ Mia. OT	
01/02/05	Ravens	30-23 Bal	69,843
12/16/07	Dolphins	22-16 @ Mia. OT	70,287
10/19/08	Ravens	27-13 @ Mia	64,972
11/07/10	Ravens	26-10 Bal	71,305
10/06/13	Ravens	26-23 @ Mia	68,342
12/07/14	Ravens	28-13 @ Mia	70,244
12/06/15	Dolphins	15-13 @ Mia	64,519
12/04/16	Ravens	38-6 Bal	70,916
10/26/17	Ravens	40-0 Bal	70,408
09/08/19	Ravens	59-10 @ Mia	65,012
Ravens Lead Postseason Series, 2-0			
01/13/02	Ravens Wild Card	20-3 @ Mia	72,251
01/04/09	Ravens Wild Card	27-9 @ Mia	74,240

Wild Card

VS. AFC EAST CONT'D

NEW ENGLAND PATRIOTS HEAD COACH BILL BELICHICK

Patriots Lead Regular Season Series, 9-2 Ravens Lead Preseason Series, 1-0



Preseason 08/07/08	Ravens	16-15 @ NE	. 68,756
Regular Sea	ason		
10/06/96	Patriots	46-38 Bal	
01/02/00	Patriots	20-3 @ NE	. 50,263
11/28/04	Patriots	24-3 @ NE	. 68,756
12/03/07	Patriots	27-24 Bal	. 71,382
10/04/09	Patriots	27-21 @ NE	. 68,756
10/17/10	Patriots	23-20 @ NE OT	. 68,756
09/23/12	Ravens	31-30 Bal	
12/22/13	Patriots	41-7 Bal	
12/12/16	Patriots	30-23 @ NE	
11/03/19	Ravens	37-20 Bal	
11/15/20	Patriots	23-17 @ NE	
Postseason	Series Tied,		
01/10/10	Ravens	33-14 @ NE	. 68,756
	Wild Card		
01/22/12	Patriots	23-20 @ NE	. 68,756
	AFC Champ	ionship	
01/20/13	Ravens	28-13 @ NE	. 68,756
	AFC Champ		
01/10/15	Patriots	35-31 @ NE	. 68,756
	Divisional P	layoff	

NEW YORK JETS HEAD COACH ROBERT SALEH

Ravens Lead Regular Season Series, 9-2 Preseason Series Tied, 3-3



Preseason 08/08/97 08/16/98 08/22/00 08/18/01 08/15/02 08/24/09	Jets Ravens Ravens Jets Jets Ravens	39-29 @ NYJ 23,067 33-0 @ NYJ 47,906 10-0 Bal 66,588 16-3 @ NYJ 76,406 34-16 Bal 67,681 24-23 Bal 70,335
Regular Se	ason	
11/02/97	Jets	19-16 @ NYJ OT 59,524
09/13/98	Ravens	24-10 @ NYJ
12/24/00	Ravens	34-20 Bal 69,184
11/14/04	Ravens	20-17 @ NYJ OT 77,826
10/02/05	Ravens	13-3 Bal
09/16/07	Ravens	20-13 Bal
09/13/10	Ravens	10-9 @ NYJ 78,127
10/02/11	Ravens	34-17 Bal 71,247
11/24/13	Ravens	19-3 Bal 71,148
10/23/16	Jets	24-16 @ NYJ
12/12/19	Ravens	42-21 Bal

VS. AFC WEST

DENVER BRONCOS HEAD COACH VIC FANGIO

Regular Season Series Tied, 6-6 Preseason Series, No Meetings



10/20/96	Broncos	45-34 @ Den 70,4	53
09/30/01	Ravens	20-13 @ Den	
09/30/02	Ravens	34-23 Bal 69,6	38
10/26/03	Ravens	26-6 Bal	21
12/11/05	Broncos	12-10 @ Den	51
10/09/06	Broncos	13-3 @ Den	55
11/01/09	Ravens	30-7 Bal	32
10/10/10	Ravens	31-17 Bal	46
12/16/12	Broncos	34-17 Bal 71,3	17
09/05/13	Broncos	49-27 @ Den	77
09/13/15	Broncos	19-13 @ Den	98
09/23/18	Ravens	27-14 Bal 70,1	56
Ravens Lead	Postseason	Series, 2-0	
12/31/00	Ravens	21-3 Bal 69,6	38
	Wild Card		
01/12/13	Ravens	38-35 @ Den. 20T 76,7	32
	Divisional Pl	ayoff	

KANSAS CITY CHIEFS HEAD COACH ANDY REID

Chiefs Lead Regular Season Series, 7-3 Ravens Lead Preseason Series, 1-0



Preseason 08/19/11	Ravens	31-13 Bal
Regular Sea	ason	
10/21/99	Chiefs	35-8 Bal
09/28/03	Chiefs	17-10 Bal 69,459
10/04/04	Chiefs	27-24 Bal 69,827
12/10/06	Ravens	20-10 @ KC
09/13/09	Ravens	38-24 Bal 71,099
10/07/12	Ravens	9-6 @ KC
12/20/15	Chiefs	34-14 Bal 70,791
12/09/18	Chiefs	27-24 @ KC OT
09/22/19	Chiefs	33-28 @ KC
09/28/20	Chiefs	34-20 Bal n/a
Ravens Lead Postseason Series, 1-0		
01/09/11	Ravens Wild Card	30-7 @ KC

LAS VEGAS RAIDERS HEAD COACH JON GRUDEN

Ravens Lead Regular Season Series, 8-3 Preseason Series, No Meetings



09/01/96	Ravens	19-14 Bal 64,124
11/08/98	Ravens	13-10 Bal 69,037
12/14/03	Raiders	20-12 @ Oak 45,398
09/17/06	Ravens	28-6 Bal 70,744
10/26/08	Ravens	29-10 Bal
01/03/10	Ravens	21-13 @ Oak
11/11/12	Ravens	55-20 Bal
09/20/15	Raiders	37-33 @ Oak 53,500
10/02/16	Raiders	28-27 Bal
10/08/17	Ravens	30-17 @ Oak 54,980
11/25/18	Ravens	34-17 Bal 70,035

RAVENS VS. AFC & NFC OPPONENTS

VS. AFC WEST CONT'D

Ravens Lea	ad Postseasc	on Series, 1-0	
01/14/01	Ravens	16-3 @ Oak.	62,784
	AFC Cham	nionshin	

LOS ANGELES CHARGERS HEAD COACH BRANDON STALEY

Ravens Lead Regular Season Series, 7-5 Preseason Series, No Meetings



09/28/97 11/15/98 12/10/00	Chargers Chargers Ravens	21-17 @ SD
09/21/03	Ravens	24-10 @ SD 52,028
10/01/06	Ravens	16-13 Bal
11/25/07	Chargers	32-14 @ SD 63,337
09/20/09	Ravens	31-26 @ SD 66,882
12/18/11	Chargers	34-14 @ SD 67,242
11/25/12	Ravens	16-13 @ SD OT 57,882
11/30/14	Chargers	34-33 Bal 71,060
11/01/15	Ravens	29-26 Bal
12/22/18	Ravens	22-10 @ LAC 25,571
Chargers Lead Postseason Series, 1-0		

VS. NFC NORTH

CHICAGO BEARS HEAD COACH MATT NAGY

01/06/19

Preseason

Preseason

Bears Lead Regular Season Series, 4-2 Ravens Lead Preseason Series, 2-0

Chargers Wild Card



23-17 Bal. 70,432

08/08/98 08/02/18	Ravens Ravens	19-14 @ Chi 65,938 17-16 @ HOF Game 19,876
Regular Se	eason	
12/20/98	Bears	24-3 @ Chi 40,853
09/09/01	Ravens	17-6 Bal 69,365
10/23/05	Bears	10-6 @ Chi 62,102
12/20/09	Ravens	31-7 Bal 71,011
11/17/13	Bears	23-20 @ Chi. OT 62,367
10/15/17	Bears	27-24 OT Bal 70,616

DETROIT LIONS HEAD COACH DAN CAMPBELL

Ravens Lead Regular Season Series, 4-1 Ravens Lead Preseason Series, 3-1



1 1000000011		
08/09/02	Ravens	12-6 Bal 67,421
08/28/04	Ravens	17-6 Bal 69,552
08/17/12	Lions	27-12 Bal 70,567
08/27/16	Ravens	30-9 Bal
Regular Se	eason	
12/27/98	Ravens	19-10 Bal
10/09/05	Lions	35-17 @ Det
12/13/09	Ravens	48-3 Bal 70,673
12/16/13	Ravens	18-16 @ Det
12/03/17	Ravens	44-20 Bal

GREEN BAY PACKERS HEAD COACH MATT LAFLEUR

Packers Lead Regular Season Series, 4-2 Preseason Series Tied, 1-1



Preseason 08/17/96 08/15/19	Packers Ravens	17-15 Bal
Regular Sea	son	
10/25/98	Packers	28-10 @ GB 59,860
10/14/01	Packers	31-23 @ GB 59,866
12/19/05	Ravens	48-3 Bal 70,604
12/07/09	Packers	27-14 @ GB 70,286
10/13/13	Packers	19-17 Bal 71,319
11/19/17	Ravens	23-0 @ GB 77,945

MINNESOTA VIKINGS HEAD COACH MIKE ZIMMER

Regular Season Series Tied, 3-3 Vikings Lead Preseason Series, 2-0



Vikings Vikings	30-7 @ Min
ason	
Vikings	38-28 Bal 69,074
Ravens	19-3 Bal
Ravens	30-23 Bal 70,246
Vikings	33-31 @ Min 63,689
Ravens	29-26 Bal 70,921
Vikings	24-16 @ Min 66,751
	Vikings ason Vikings Ravens Ravens Vikings Ravens

VS. NFC SOUTH

ATLANTA FALCONS HEAD COACH ARTHUR SMITH

Ravens Lead Regular Season Series, 4-2 Ravens Lead Preseason Series, 7-4



Preseason		
08/21/99	Ravens	19-6 @ Atl
08/16/03	Ravens	13-10 @ Atl 68,237
08/12/04	Ravens	24-0 Bal 69,299
08/13/05	Falcons	16-3 @ Atl 67,123
08/31/07	Falcons	13-10 @ Atl 71,377
08/28/08	Falcons	10-9 Bal 70,149
09/03/09	Ravens	20-3 @ Atl 66,610
09/01/11	Ravens	21-7 @ Atl 61,216
08/09/12	Ravens	31-17 @ Atl 68,449
08/15/13	Ravens	27-23 Bal 70,527
09/03/15	Falcons	20-19 @ Atl 67,393
Regular Se	eason	
10/03/99	Ravens	19-13 OT @ Atl 50,712
11/03/02	Falcons	20-17 @ Atl 68,532
11/19/06	Ravens	24-10 Bal 70,790
11/11/10	Falcons	26-21 @ Atl 68,474
10/19/14	Ravens	29-7 Bal
12/02/18	Ravens	26-16 @ Atl

VS. NFC SOUTH CONT'D

CAROLINA PANTHERS HEAD COACH MATT RHULE

Panthers Lead Regular Season Series, 4-2 **Ravens Lead Preseason Series, 5-2**



Preseason		
08/28/99	Ravens	28-24 Bal
08/18/00	Ravens	24-13 @ Car
08/23/01	Panthers	20-17 Bal
08/29/09	Ravens	17-13 @ Car 71,045
08/12/10	Ravens	17-12 Bal 70,579
08/22/13	Panthers	34-27 Bal
08/11/16	Ravens	22-19 Bal
Regular Sea	ison	
12/15/96	Panthers	27-16 @ Car 70,075
09/08/02	Panthers	10-7 @ Car
10/15/06	Panthers	23-21 Bal
11/21/10	Ravens	37-13 @ Car
09/28/14	Ravens	38-10 Bal
10/28/18	Panthers	36-21 @ Car

NEW ORLEANS SAINTS HEAD COACH SEAN PAYTON

Ravens Lead Regular Season Series, 5-2 **Ravens Lead Preseason Series, 5-0**



Preseason	1	•
08/26/05	Ravens	21-6 @ NO 44,485
08/28/14	Ravens	22-13 @ NO 73,004
08/13/15	Ravens	30-27 Bal
09/01/16	Ravens	23-14 @ NO
08/31/17	Ravens	14-13 @ NO 73,097
Regular So	eason	
09/29/96	Ravens	17-10 Bal 61,063
12/19/99	Ravens	31-8 Bal 67,597
12/08/02	Saints	37-25 Bal 69,334
10/29/06	Ravens	35-22 @ NO 69,152
12/19/10	Ravens	30-24 Bal 71,432
11/24/14	Ravens	34-27 @ NO
10/21/18	Saints	24-23 Bal 70,639

TAMPA BAY BUCCANEERS HEAD COACH BRUCE ARIANS

Ravens Lead Regular Season Series, 4-2 **Ravens Lead Preseason Series, 1-0**



08/08/13	Ravens	44-16 @ TB 47,599
Regular Se	ason	
12/29/01	Bucs	22-10 @ TB 65,619
09/15/02	Bucs	25-0 Bal 69,304
09/10/06	Ravens	27-0 @ TB 65,087
11/28/10	Ravens	17-10 Bal 70,989
10/12/14	Ravens	48-17 @ TB 60,041
12/16/18	Ravens	20-12 Bal 70,031

VS. NFC EAST

DALLAS COWBOYS HEAD COACH MIKE MCCARTHY

Ravens Lead Regular Season Series, 5-1 **Ravens Lead Preseason Series, 1-0**



_		
Preseason 08/16/14	Ravens	37-30 @ Dal
Regular Sea	ason	
11/19/00	Ravens	27-0 Bal 69,416
11/21/04	Ravens	30-10 Bal 69,924
12/20/08	Ravens	33-24 @ Dal
10/14/12	Ravens	31-29 Bal
11/20/16	Cowboys	27-17 @ Dal
12/08/20	Ravens	34-17 Bal n/a

NEW YORK GIANTS HEAD COACH JOE JUDGE

Ravens Lead Regular Season Series, 4-2 **Ravens Lead Preseason Series, 7-5**



Preseason		
08/10/96	Ravens	37-27 @ NYG 39,799
08/02/97	Giants	21-20 Bal 53,268
08/28/98	Ravens	14-6 @ NYG 48,754
09/03/99	Ravens	28-24 Bal 60,092
08/25/00	Ravens	24-17 @ NYG 76,527
08/31/01	Ravens	38-9 Bal
08/29/02	Giants	13-0 @ NYG 76,572
08/28/03	Giants	30-24 Bal 68,169
09/02/04	Ravens	27-17 @ NYG 75,498
08/11/06	Giants	17-16 Bal 70,249
08/19/07	Giants	13-12 Bal
08/28/10	Ravens	24-10 Bal
Regular Sea	ason	
09/14/97	Ravens	24-23 @ NYG 69,768
12/12/04	Ravens	37-14 Bal 69,856
11/16/08	Giants	30-10 @ NYG 78,849
12/23/12	Ravens	33-14 Bal
10/16/16	Giants	27-23 @ NYG 78,487
12/27/20	Ravens	27-13 Bal n/a
Ravens Lea	d Postseason	series, 1-0
01/28/01	Ravens	34-7 @ NYG 71,921
	Super Bowl	XXXV (Tampa, FL)

PHILADELPHIA EAGLES **HEAD COACH NICK SIRIANNI**

Ravens Lead Regular Season Series, 3-2-1 **Ravens Lead Preseason Series, 8-5**



Preseason		
08/03/96	Ravens	17-9 Bal
08/16/97	Eagles	24-13 @ Phi 60,939
08/24/98	Ravens	23-6 Bal 65,970
08/12/99	Ravens	10-7 @ Phi
08/05/00	Ravens	16-13 Bal 65,459
08/13/01	Game Can	celled / Field Conditions
08/23/02	Ravens	13-12 Bal 58,443
08/20/04	Eagles	26-17 @ Phi 67,218
08/20/05	Eagles	20-14 Bal

Preseason

	J. V.	S. EAST CONT'D	The second second
08/17/06 08/13/07	Ravens Ravens	29-3 Bal	
08/11/11 08/22/15 08/22/19	Eagles Eagles Ravens	40-17 @ Phi	
Regular So	eason		
11/16/97 10/31/04 11/23/08	Tie Eagles Ravens	15-10 @ Phi	
09/16/12 12/18/16	Eagles Ravens	24-23 @ Phi	
10/18/20	Ravens		5,500

WASHINGTON FOOTBALL TEAM HEAD COACH RON RIVERA

Ravens Lead Regular Season Series, 4-3 Ravens Lead Preseason Series, 9-3



Preseason		
08/23/03	Washington	24-3 @ Was 70,460
09/01/05	Ravens	26-20 Bal. OT 69,885
08/31/06	Ravens	17-10 @ Was 60,326
08/25/07*	Washington	13-7 @ Was 60,080
08/13/09	Ravens	23-0 Bal
08/21/10	Ravens	23-3 @ Was 72,994
08/25/11	Ravens	34-31 Bal 70,631
08/23/14	Ravens	23-17 Bal 70,876
08/29/15	Washington	31-13 Bal 70,932
08/10/17	Ravens	23-3 Bal
08/30/18	Ravens	30-20 Bal
08/29/19	Ravens	20-7 @ Was
*Game Termin	ated (3rd Otr. /	Weather Conditions)

Regular Sea	son		
10/26/97	Ravens	20-17 @ Was	75,067
10/15/00	Washington	10-3 @ Was	83,252
10/10/04	Ravens	17-10 @ Was	90,287
12/07/08	Ravens	24-10 Bal	71,438
12/09/12	Washington	31-28 @ Was. OT	81,178
10/09/16	Washington	16-10 Bal	71,318
10/04/20	Ravens	31-17 @ Was	n/a

VS. NFC WEST

ARIZONA CARDINALS HEAD COACH KLIFF KINGSBURY

Ravens Lead Regular Season Series, 5-2 Preseason Series, No Meetings



11/28/97	Cardinals	16-13 Bal 53,976
12/17/00	Ravens	13-7 @ Ari
10/12/03	Ravens	26-18 @ Ari 24,193
09/23/07	Ravens	26-23 Bal
10/30/11	Ravens	30-27 Bal 71,022
10/26/15	Cardinals	26-18 @ Ari 64,722
09/15/19	Ravens	23-17 Bal 70,126

LOS ANGELES RAMS HEAD COACH SEAN MCVAY

Ravens Lead Regular Season Series, 5-2 Rams Lead Preseason Series, 5-0



Rams	24-10 @ STL	60,862
Rams	27-21 @ STL	
Rams	31-17 @ STL	53,371
Rams	24-21 @ STL	53,364
Ravens	33-7 Bal	70,144
son		
Ravens	37-31 Bal. OT	60,256
Rams	27-10 @ STL	62,100
Rams	33-22 @ STL	66,085
Ravens	22-3 Bal	71,175
Ravens	37-7 @ STL	56,289
Ravens	16-13 Bal	71,105
Ravens	45- 6 @ LA	72,409
	Rams Rams Rawens son Ravens Rams Rams Rams Rams Rams Ravens Ravens Ravens Ravens	Rams 27-21 @ STL Rams 31-17 @ STL Rams 24-21 @ STL Ravens 33-7 Bal son Ravens 37-31 Bal 0T Rams 27-10 @ STL Rams 33-22 @ STL Ravens 22-3 Bal Ravens 37-7 @ STL Ravens 16-13 Bal

SAN FRANCISCO 49ERS HEAD COACH KYLE SHANAHAN

Ravens Lead Regular Season Series, 4-2 Ravens Lead Preseason Series, 1-0



Preseason 08/07/14	Ravens	23-3 Bal	70,529
Regular Sea	son		
11/17/96	49ers	38-20 @ SF	51,596
11/30/03	Ravens	44-6 Bal	69,549
10/07/07	Ravens	9-7 @ SF	67,885
11/24/11	Ravens	16-6 Bal	71,345
10/18/15	49ers	25-20 @ SF	70,799
12/01/19	Ravens	20-17 Bal	71,029
Ravens Lead	Postseason	Series, 1-0	
02/03/13	Ravens	34-31 vs. SF	71,024
	Super Bowl	XLVII (New Orleans, LA)	

SEATTLE SEAHAWKS HEAD COACH PETE CARROLL

Regular Season Series Tied, 3-3 Preseason Series, No Meetings



12/07/97	Ravens	31-24 Bal	54,395
11/23/03	Ravens	44-41 Bal. OT	69,477
12/23/07	Seahawks	27-6 @ Sea	68,164
11/13/11	Seahawks	22-17 @ Sea	66,522
12/13/15	Seahawks	35-6 Bal	71,179
10/20/19	Ravens	30-16 @ Sea	69,012

1996 STATISTICS

09/08		TTEN	19-1 17-3 13-2	4	at F at F	kland Pittsburç Houston Week	,			64,124 57,241 20,082	RUSHING Morris Byner Testaverde Gardner Hoard			NO 172 159 34 26 15	YDS 737 634 188 108 61	AVG 4.3 4.0 5.5 4.2 4.1	LG 19 42 22 19	TD 4 4 2 0 0
09/29 \	N		17-1	0	Ne	w Orlea	ns		6	61,063	Turner			2	12	6.0	6	0
	L		38-4			w Engla				63,569	Zeier			2	8	4.0	5	0
	L		21-2			ndianap	oolis			56,978	Hunter			1	0	0.0	0	0
	L	07.0	34-4			Denver				70,453	Montgomery			1	0	0.0	0	0
	N	37-3	1 (01			Louis				60,256	Alexander			3	0	0.0	12	0
	L L		21-2			cinnati	مااند			60,743	Lewis RAVENS			1 416	-3 1745	-3.0 4.2	-3 42	0 10
	L L		20-3	-		lackson San Fra				54,628 51,596	Opponents			508	1920	3.8	71t	18
	L	25-2	20-3 8 (O)			ksonvil		,		57,384	Opponents			300	1920	3.0	711	10
	N	25-2	31-1			sburgh	C			51,822	RECEIVING			NO	YDS	AVG	LG	TD
	L		14-2	-		Cincinna	ati			43,022	Jackson			76	1201	15.8	86t	14
	_ L		16-2			Carolina				70,075	Alexander			62	1099	17.7	64t	9
12/22	L		21-2	4	Ho	uston				52,704	Kinchen			55	581	10.6	29	1
											Turner			38	461	12.1	27t	2
TEAM STAT					RA	VENS			OPPO		Byner			30	270	9.0	40	1
TOTAL FIRS		WNS	6			338				351	Morris			25	242	9.7	52t	1
Rushing						108				115	Green			15	150	10.0	23	1
Passing						208				213	Williams			13 7	85 28	6.5 4.0	19 7	1
Penalty		-I - /A			,	22			40	23	Gardner Lewis			5	26 78	15.6	24	1
3rd Dov			π			38/201 43.8			10	08/224 48.2	Ethridge			2	24	12.0	15	0
4th Dow			#			43.6				7/13	Bishop			2	22	11.0	13	0
4th Dow			ш			40.0				53.8	Hunter			1	25	25.0	25	0
TOTAL NET						5723				5889	Hoard			1	4	4.0	4	0
Avg. Pe						357.7				368.1	Jones			1	2	2.0	2t	1
Total Pla						1024				1075	Ogden			1	1	1.0	1t	1
Avg. Pe	r Play					5.6				5.5	Arvie			1	1	1.0	1t	1
NET YARDS	RUS	HING	à			1745				1920	RAVENS			335	4274	12.8	86t	34
Avg. Pe		ie				109.1				120.0	Opponents			350	4115	11.8	55	27
Total Ru						416				508	INTERCEPTIONS			NO	YDS	AVG	LG	TD
NET YARDS			i			3978				3969	Langham			5	59	11.8	28	0
Avg. Pe					,	248.6			,	248.1	Turner			5	1	0.2	1	0
Sacked/ Gross Y		LOSI				38/296 4274				30/146 4115	Caldwell			1	45	45.0	45t	1
Att./Con		nne			57	70/335			53	37/350	Adams			1	16	16.0	16	0
Comple					3,	58.8			00	65.2	Croel			1	16	16.0	16	0
Had Inte						20				15	Moore			1	10	10.0	10	0
PUNTS/AVE					6	9/43.2			6	8/42.4	Lewis			1	0	0.0	0	0
NET PUNTI	NG A	/G.				37.8				35.6	RAVENS			15	147	9.8	45t	1
PENALTIES	/YAR	DS			9	94/818			10	04/744	Opponents			20	349	17.5	68t	3
FUMBLES/E		LOS	Т			23/13				23/7	PUNTING	NO	YDS	AVG	тв	IN	LG	BLK
TOUCHDOV						45				50	Montgomery	68	2980	43.8		23	67	1
Rushing						10				18	Team	1	0	0.0		0	0	0
Passing						34 1				27 5	RAVENS	69	2980	43.2	5	23	67	1
Returns	•					'				5	Opponents	68	2881	42.4	5	27	64	0
SCORE BY	PERI	ons			- 1	2	3	4	ОТ	PTS	DUNT DETUDUO				VD0	****		
RAVENS					70	129	64	102	6	371	PUNT RETURNS Lewis		RET 36	FC 13	YDS 339	AVG 9.4	LG 46	TD 0
Opponents					88	128	92	130	3	441	Alexander		1	0	15	15.0	15	0
											Ethridge		1	0	3	3.0	3	0
SCORING	R	Р	KR	DR	PAT	FG	2R	2P	S	TP	Hunter		0	1	0	-	0	0
Stover	0	0	0	0	34/35	19/25	0	0	0	91	RAVENS		38	14	357	9.4	46	Ō
Jackson	0	14	0	0	0/0	0/0	0	2	0	88	Opponents		27	14	273	10.1	47	0
Alexander	0	9	0	0	0/0	0/0	0	1	0	56								
Byner	4	1	0	0	0/0	0/0	0	0	0	30	KICKOFF RETURNS			NO	YDS	AVG	LG	TD
Morris	4	1	0	0	0/0	0/0	0	0	0	30	Lewis Baldwin			41 20	883 405	21.5 20.3	44 34	0
Testaverde	2	0	0	0	0/0	0/0	1	0	0	14	Hunter			9	178	19.8	29	0
Turner	0	2	0	0	0/0	0/0	0	0	0	12	Ethridge			8	171	21.4	29	0
Arvie	0	1	0	0	0/0	0/0	0	0	0	6	Byner			4	61	15.3	19	0
Caldwell	0	0	0	1	0/0	0/0	0	0	0	6	Kinchen			1	19	19.0	19	0
Green	0	1	0	0	0/0	0/0	0	0	0	6	Alexander			1	13	13.0	13	0
Jones	0	1	0	0	0/0	0/0	0	0	0	6	Morris			1	3	3.0	3	0
	0	1	0	0	0/0	0/0	0	0	0	6	Isaia			1	2	2.0	2	0
Kinchen	0	1	0	0	0/0	0/0	0	0	0	6	Frederick			0	-1	0.0	-1	0
Lewis		1	0	0	0/0	0/0	0	0	0	6	RAVENS			86	1734	20.2	44	0
Lewis Ogden	0	1	0	0	0/0	0/0	0	0	0	6	Opponents			70	1402	20.0	51	0
Lewis Ogden Williams	0		0	0	0/0	0/0	1	0	0	2	FIELD GOALS			1-19	20-29	30-30	40-49	50+
Lewis Ogden Williams Gardner	0	0					•	3	0	371	Stover							30 T
Lewis Ogden Williams Gardner RAVENS	0 0 0 10	0 34	0	1			2							O/O				1/1
Lewis Ogden Williams Gardner	0 0 0 10	0		1 5	34/35 41/41		3	4	1	441	RAVENS			0/0 0/0	8/8 8/8	5/6 5/6	5/10 5/10	1/1 1/1
Lewis Ogden Williams Gardner RAVENS Opponents	0 0 10 18	0 34 27	0	5	41/41	28/31	3	4		441				0/0	8/8 8/8	5/6	5/10	
Lewis Ogden Williams Gardner RAVENS	0 0 10 18	0 34 27	0	5	41/41	28/31	3	4		441	RAVENS Opponents	(38 49	SH 4011/1	0/0 0/0	8/8 8/8 11/11	5/6 5/6 10/11	5/10 5/10 5/7	1/1 2/2
Lewis Ogden Williams Gardner RAVENS Opponents 2-PT. CONV	0 0 10 18 (ERSI	0 34 27 ONS	0 0 : RA\	5 ENS	41/41 5 5-9; O	28/31 ppone	3 nts 7-	4 9	1		RAVENS Opponents Stover: (25,37); (29); ();			0/0 0/0 L); (); ()	8/8 8/8 11/11 ; (45,33	5/6 5/6 10/11 3); (43W	5/10 5/10 5/7 (L,50,32)	1/1 2/2
Lewis Ogden Williams Gardner RAVENS Opponents	0 0 10 18 /ERSI	0 34 27 ONS:	0 0 : RA\	5 ENS	41/41 5 5-9; O 4.0, Cro	28/31 ppone el 3.0, l	3 nts 7 - Burne	4 9 tt 3.0,	1 Willian	ns	RAVENS Opponents	1,33,49	9WR); (4	0/0 0/0 L); (); () 0); (458	8/8 8/8 11/11 ; (45,33 SH); (3	5/6 5/6 10/11 3); (43W 7,46,25)	5/10 5/10 5/7 (L,50,32)	1/1 2/2 WL); ();

PASSING

Zeier RAVENS

Testaverde

Opponents

ATT COMP 549 325 21 10

335

570

YARDS 4177 97

4274

COMP% 59.2

47.6

58.8

TD 33

34

TD%6.0
4.8

6.0

YDS/ATT 7.61 4.62

7.50

LG SACK/LOST 86t 34/270 15 4/26

38/296

RATING 88.7 57.0

87.6

3.5 4.8

3.5

86t

19 1

20

1996 STATISTICS

DEFENSIVE

SPECIAL TEAMS

	F	ROM	COA	CHES VI	DEO				FROM (COACHES V	IDEO					
PLAYER	TT S	OLO	AS	SACKS	YDS	PD	FR	FF	INT	PLAYER	TT	SOLO	AS	FR	FF	BK
Lewis, Ray	142	104	38	2.5	8.5	6	0	0	1	Thompson, Bennie	15	10	5	0	0	0
Turner, Eric	112	80	32	0.0	0.0	15	0	0	5	Gardner, Carwell	13	8	5	0	0	0
	108	78	30	0.0	0.0	5	1	0	1	Sutter, Ed	11	8	3	1	0	0
Croel, Mike	81	56	25	3.0	11.0	1	0	2	1	Adams, Vashone	11	6	5	0	0	0
Caldwell, Mike	76	49	27	4.5	35.5	3	0	1	1	Jenkins, Deron	10	7	3	0	2	0
Brady, Donny	66	53	13	0.5	4.5	10	1	0	0	Goganious, Keith	10	6	4	0	0	0
Jones, James	59	37	22	1.0	5.0	3	0	1	0	Powell, Craig	8	7	1	0	0	0
Langham, Antonio	47	39	8	0.0	0.0	21	0	0	5	Langham, Antonio	7	4	3	0	1	0
Goganious, Keith	47	33	14	0.0	0.0	0	0	0	0	Clark, Sedric	6	5	1	0	0	0
Sutter, Ed	46	25	21	0.0	0.0	2	0	0	0	Kinchen, Brian	6	3	3	0	0	0
Williams, Jerrol	43	30	13	3.0	8.0	0	1	2	0	Booth, Issac	5	4	1	0	0	0
Goad, Tim	42	29	13	3.0	19.0	1	0	0	0	Daniels, Dexter	5	3	2	0	0	0
Frederick, Mike	37	23	14	0.0	0.0	1	0	0	0	Williams, Jerrol	5	2	3	0	0	0
Pleasant, Anthony		28	5	4.0	23.0	1	1	0	0	Byner, Earnest	4	4	0	0	0	0
Footman, Dan	32	22	10	0.5	1.5	1	0	2	0		4	2	2	0	0	0
Adams, Vashone	29	23	6	0.0	0.0	4	0	0	1	Dowden, Corey		3	_	-	-	•
Burnett, Rob	29	20	9	3.0	17.0	0	0	1	0	Brady, Donny	3	-	0	0	0	0
Jenkins, Deron	24	19	5	0.0	0.0	2	1	1	0	Brew, Dorian	3	2	1	0	0	0
Booth, Issac	18	15	3	0.0	0.0	6	0	0	0	Ethridge, Ray	2	2	0	1	0	0
Fortune, Elliott	16	11	5	1.0	4.0	0	0	0	0	Lewis, Jermaine	2	2	0	0	0	0
Thompson, Bennie	15	10	5	3.0	5.0	2	0	0	0	Baldwin, Randy	2	2	0	0	0	0
Lyle, Rick	12	7	5	1.0	4.0	0	0	0	0	Hartley, Frank	2	1	1	0	0	0
Brew, Dorian	4	4	0	0.0	0.0	0	0	0	0	Stover, Matt	1	1	0	0	0	0
Turner, Floyd	0	0	0	0.0	0.0	0	0	1	0	Lewis, Ray	1	1	0	0	0	0
Powell, Craig	0	0	0	0.0	0.0	0	0	0	0	Moore, Stevon	1	0	1	0	0	0

TOP THREE

	SOLO		SACKS		FF		FR		PD
104	Ray Lewis	4.5	Mike Caldwell	2	Mike Croel	1	5 players tied	21	Antonio Langham
80	Eric Turner	4	Anthony Pleasant	2	Dan Footman			15	Eric Turner
78	Stevon Moore	5	3 players tied	2	Jerrol Williams			10	Donny Brady

USUAL STARTERS

COACHES

	OF	ENSE	DEFENSE						
WR1	81	Michael Jackson	LDE	90	Rob Burnett				
WR2	82	Derrick Alexander	NT	97	James Jones				
LT	66	Tony Jones	RDE	99	Anthony Pleasant				
LG	75	Jonathan Ogden	LOLB	51	Mike Croel				
С	61	Steve Everitt	LILB	52	Ray Lewis				
	63	Wally Williams	RILB	56	Mike Caldwell				
RG	69	Jeff Blackshear	ROLB	57	Jerrol Williams				
	63	Wally Williams		50	Keith Goganious				
RT	77	Orlando Brown	LCB	38	Antonio Langham				
TE	88	Brian Kinchen	RCB	24	Donny Brady				
QB	12	Vinny Testaverde	SS	27	Stevon Moore				
RB	33	Bam Morris	FS	29	Eric Turner				
	21	Earnest Byner							

FB 35 Carwell Gardner

Ted Marchibroda, Head Coach; Kirk Ferentz, Assistant Head Coach-Offense; Marvin Lewis, Defensive Coordinator; Maxie Baughan, Linebackers; Jacob Burney, Defensive Line; Pat Hill, Tight Ends/ Offensive Line; Al Lavan, Running Backs; Scott O'Brien, Special Teams; Alvin Reynolds, Secondary; Mike Sheppard, Wide Receivers; Jerry Simmons, Strength and Conditioning; Don Strock, Quarterbacks; Eric Mangini, Quality Control/Offense; Jim Schwartz, Quality Control/ Defense; John Settle, Quality Control/Special Teams

RAVENS HONOR ROLL

Pro Bowl: S Eric Turner (2nd alternate, started); QB Vinny Testaverde (3rd QB) All-Pro: LG Jonathan Ogden (SI, The Dallas Morning News)

> Ravens Roost Unsung Hero: RB Earnest Byner Ravens Roost Extra Effort Award: TE Brian Kinchen Ed Block Courage Award: DE Anthony Pleasant

SEASON TRENDS

Record	Trailing at Halftime2-8
vs. AFC Central	Leading After 3 Quarters
vs. AFC	Trailing After 3 Quarters
vs. NFC	Winning Coin Toss
Home	Losing Coin Toss
Away	Decided by 7 Points or Less
On Grass	Decided by 3 Points or Less0-4
Artificial Turf	When Scoring First
Outdoors	When Not Scoring First1-7
Indoors	Overtime1-1
Leading at Halftime2-4	Preseason

1997 STATISTICS

RESULTS A	ND A	TTEN	IDAN	ICE							RUSHING			NO	YDS	AVG	LG	TD
WON 6, LOS				-							Morris			204	774	3.8	25	4
	L		27-2	8	Jac	ksonvil	le		6	31.018	Byner			84	313	3.7	19	0
	N		23-1			cinnati				2,968	Graham			81	299	3.7	19	2
	N		24-2			Vew Yor	k			9,768	Testaverde			34	138	4.1	16	0
	N		36-1			enness				17,737	Lewis			3	35	11.7	24	0
	L		17-2			San Die				4,094	Zeier			10	17	1.7	12	0
							go			,	Montgomery			1	11	11.0	11	Ö
	L		34-4	2		sburgh				34,421	Cotton			2	2	1.0	1t	1
10/12			40.0		,	Week			_		Alexander			1	0	0.0	0	0
	L		13-2		Mia					34,354	RAVENS					3.8	25	7
	Ν		20-1			Vashin				'5,067	Opponents			470	1690	3.6	74t	17
	L	16-1	9 (OT	,		New Yor				77,716	Орроненко			4.0	.000	0.0	1-10	•••
	L		0-3	7	at F	Pittsburg	gh			6,669	RECEIVING			NO	YDS	AVG	LG	TD
11/16	Τ	10-1	TO) 0	Γ)	Phi	ladelph	ia		6	3,546	Jackson			69	918	13.3	54t	4
11/23 L	L		13-1	6	Ariz	zona			5	3,976	Alexander			65	1009	15.5	92	9
11/30 L	L		27-2	9	at J	lackson	ville		6	3,712								
12/07 V	Ν		31-2	4	Sea	attle			5	4,395	Green			65	601	9.2	37t	5
12/14 V	Ν		21-1	9	Ten	nessee)		6	0.558	Lewis			42	648	15.4	42t	6
12/21 L	L		14-1	6	at C	Cincinna	ati		5	50,917	Morris			29	176	6.1	15	0
										-,-	Byner			21	128	6.1	17	0
TEAM STAT	ISTIC	S			RA	VENS			ОРРО	NENT	Yarborough			16	183	11.4	26	0
TOTAL FIRS	ST DO	WNS	3			292				306	Graham			12	51	4.3	19	0
Rushing	1					99				101	Kinchen			11	95	8.6	24t	1
Passing	-					176				180	Roe			7	124	17.7	29	0
Penalty	'					17				25	Testaverde			1	-4	-4.0	-4	0
	un. Ma	.d. / ^				32/227				4/233	RAVENS			338	3929	11.6	92	25
3rd Dow			ıll		c				٤						3966	11.9	77	20
3rd Dow						36.1				40.3	Opponents			332	3900	11.9	"	20
4th Dow			.tt			12/21				7/14	INTERCEPTIONS			NO	YDS	AVG	LG	TD
4th Dow	vn Pct					57.1				50.0	INTERCEPTIONS Moore			4	56	14.0	38	0
TOTAL NET	YARE	os				5291				5363	Daniel			3	60	20.0	36 43	0
Avg. Per	r Gam	ie				330.7				335.2				3	40	13.3	43 40t	1
Total Pla	ays					1043				1068	Langham			2	12	6.0	40t 9	0
Avg. Per	r Play					5.1				5.0	Staten Brown			1	21	21.0	21	0
NET YARDS		HING	à			1589				1690				1				
Avg. Per						99.3				105.6	Lewis			1	18 15	18.0 15.0	18 15	0
Total Ru						420				470	Jones			1	15		15	0
NET YARDS		SING				3702				3673	Jenkins			1		15.0		0
											Sharper				4	4.0	0	
Avg. Per						231.4				229.6	RAVENS			17	241	14.2	43	1
Sacked/		Lost			3	37/227			4	2/293	Opponents			16	118	7.4	42	0
Gross Ya	ards					3929				3966	BUNTING	NO	VDC	41/0	TD			DI K
Att./Com	npletic	ons			58	36/338			55	6/332	PUNTING	NO	YDS	AVG	ТВ	IN 0.4	LG	BLK
Complet	tion P	ct.				57.7				59.7	Montgomery	83	3540	42.7	2	24	60	0
Had Inte	ercept	ed				16				17	RAVENS	83	3540	42.7	2	24	60	0
PUNTS/AVE	RAG	E			8	3/42.7			8:	2/44.0	Opponents	82	3611	44.0	7	24	63	0
NET PUNTIN	NG A	/G.				36.6				35.5	DUNT DETUDNO		DET		VDC	41/0		TD
PENALTIES					10	01/777			10	6/822	PUNT RETURNS		RET	FC	YDS	AVG	LG	TD
FUMBLES/E			т			37/17				23/11	Lewis		28	13	437	15.6	89t	2
TOUCHDOW		LUJ				35				39	Roe		8	0	72	9.0	14	0
						7					Ethridge		5	1	21	4.2	16	0
Rushing	-									17	Alexander		1	0	34	34.0	34	0
Passing						25				20	RAVENS		42	14	564	13.4	89t	2
Returns	;					3				2	Opponents		53	11	460	8.7	60	0
SCORE BY	DEDI	ane			1	2	3	4	ОТ	PTS	KICKOFF RETURNS			NO	YDS	AVC	LG	TD
	PERI	JUS			67			103	0	326				NO		AVG		
RAVENS						98	58				Lewis			41	905	22.1	51	0
Opponents					89	92	81	80	3	345	Roe			9	189	21.0	33	0
	R	P	KR	DR	PAT	FG	2R	2P	s	TP	Graham			6	115	19.2	24	0
SCORING	0	0	0				0	0	0		Brew			5	88	17.6	24	0
SCORING					32/32					110	Singleton			4	64	16.0	19	0
Stover		9	0	0	0/0	0/0	0	0	0	54	Ethridge			2	37	18.5	22	0
Stover Alexander	0	6	2	0	0/0	0/0	0	0	0	48	Morris			1	23	23.0	23	0
Stover Alexander Lewis	0		0	0	0/0	0/0	0	0	0	30	Holmes			1	14	14.0	14	0
Stover Alexander Lewis Green	0 0 0	5				0/0	0	1	0	26	McCloud			1	0	0.0	0	0
Stover Alexander Lewis Green Jackson	0 0 0	5 4	0	0	0/0					24								U
Stover Alexander Lewis Green Jackson Morris	0 0 0	5		0	0/0	0/0	0	0	0									0
Stover Alexander Lewis Green Jackson	0 0 0	5 4	0				0	0	0	12	Byner			1	0	0.0	0	0
Stover Alexander Lewis Green Jackson Morris	0 0 0 0 4	5 4 0	0	0	0/0	0/0				12 6	RAVENS			1 71	0 1435	0.0 20.2	0 51	0
Stover Alexander Lewis Green Jackson Morris Graham	0 0 0 0 4 2	5 4 0 0	0 0 0	0	0/0 0/0	0/0 0/0	0	0	0					1	0	0.0	0	
Stover Alexander Lewis Green Jackson Morris Graham Cotton Kinchen	0 0 0 0 4 2 1	5 4 0 0 0	0 0 0 0	0 0 0	0/0 0/0 0/0 0/0	0/0 0/0 0/0 0/0	0 0	0 0	0 0	6 6	RAVENS Opponents			1 71 59	0 1435 1323	0.0 20.2 22.4	0 51 97t	0
Stover Alexander Lewis Green Jackson Morris Graham Cotton Kinchen Langham	0 0 0 0 4 2 1 0	5 4 0 0 0 1 0	0 0 0 0 0	0 0 0 0	0/0 0/0 0/0 0/0 0/0	0/0 0/0 0/0 0/0 0/0	0 0 0	0 0 0	0 0 0 0	6 6 6	RAVENS Opponents FIELD GOALS			1 71 59 1-19	0 1435 1323 20-29	0.0 20.2 22.4 30-39	0 51 97t 40-49	0 0 50+
Stover Alexander Lewis Green Jackson Morris Graham Cotton Kinchen Langham Byner	0 0 0 0 4 2 1 0 0	5 4 0 0 0 1 0	0 0 0 0 0	0 0 0 0 1	0/0 0/0 0/0 0/0 0/0 0/0	0/0 0/0 0/0 0/0 0/0 0/0	0 0 0 0	0 0 0 0	0 0 0 0	6 6 6 2	RAVENS Opponents FIELD GOALS Stover			1 71 59 1-19 0/0	0 1435 1323 20-29 8/9	0.0 20.2 22.4 30-39 12/12	0 51 97t 40-49 6/11	0 0 50+ 0/2
Stover Alexander Lewis Green Jackson Morris Graham Cotton Kinchen Langham Byner Team Stat	0 0 0 4 2 1 0 0	5 4 0 0 0 1 0 0	0 0 0 0 0 0	0 0 0 0 1 0	0/0 0/0 0/0 0/0 0/0 0/0 0/0	0/0 0/0 0/0 0/0 0/0 0/0 0/0	0 0 0 0 0	0 0 0 0 1	0 0 0 0 0	6 6 6 2 2	RAVENS Opponents FIELD GOALS Stover RAVENS			1 71 59 1-19 0/0 0/0	0 1435 1323 20-29 8/9 8/9	0.0 20.2 22.4 30-39 12/12 12/12	0 51 97t 40-49 6/11 6/11	0 0 50+ 0/2 0/2
Stover Alexander Lewis Green Jackson Morris Graham Cotton Kinchen Langham Byner	0 0 0 4 2 1 0 0 0 7	5 4 0 0 0 1 0	0 0 0 0 0	0 0 0 0 1 0	0/0 0/0 0/0 0/0 0/0 0/0 0/0 32/32	0/0 0/0 0/0 0/0 0/0 0/0 0/0 26/34	0 0 0 0	0 0 0 0	0 0 0 0	6 6 6 2	RAVENS Opponents FIELD GOALS Stover			1 71 59 1-19 0/0 0/0	0 1435 1323 20-29 8/9	0.0 20.2 22.4 30-39 12/12	0 51 97t 40-49 6/11	0 0 50+ 0/2

2-PT. CONVERSIONS: RAVENS 2-3; OPPONENTS 2-4

SACKS: Boulware 11.5, McCrary 9.0, Jones 6.0, Burnett 4.0, Lewis 4.0, Sharper 3.0, Washington 2.0, Herring 1.0, Langham 1.0, Brown 0.5 RAVENS 42.0; Opponents: 37.0

PASSING	ATT	COMP	YARDS	COMP%	YDS/ATT	TD	TD%	INT	INT%	LG	SACK/LOST	RATING
Testaverde	470	271	2971	57.7	6.32	18	3.8	15	3.2	54t	20/129	75.9
Zeier	116	67	958	57.8	8.26	7	6.0	1	0.9	92	17/98	101.1
RAVENS	586	338	3929	57.7	6.70	25	4.3	16	2.7	92	37/227	80.9
Opponents	556	332	3966	59.7	7.13	20	3.6	17	3.1	77t	42/293	80.8

WR);(50BL,27BL); (44WR)

(41,42,31,29,22); (); (25,40); (44)

 $\textbf{Stover:} \ (33.25); (37.32.41); (37); (38.46WL, 42.49, 34.36); \ (47.35.28); (34); \ (38.23); (48SH, 34.28); (41.22.24); (); (23.53WR); (46.34); (); (24.45WR, 42.48); (34.28); (34.28); (34.28); (34.28); (34.28); (38$

Opponents: (43WL);(46,51WL,43WL,46BL);(41WR,27,41WR);(45,41WR); (49WL);();(23);(26);(47WR,28,33,31,37);(52,22,39);(33,40 WL);(22,27,43);

2021 BALTIMORE RAVENS

DEFENSIVE

SPECIAL TEAMS

FROM COACHES VIDEO										FROM COACHES VIDEO						
PLAYER	TT	SOLO	AS	SACKS	YDS	PD	FR	FF	INT	PLAYER	TT	SOLO	AS	FR	FF	BK
Lewis, Ray 210 163 47 4.0 27.0 9 0 1 1 Bra		Brady, Donny	19	17	2	0	0	0								
Moore, Stevon	86	63	23	0.0	0.0	9	0	2	4	Thompson, Bennie	18	18	0	2	1	0
McCrary, Micheal	80	59	21	9.0	70.5	2	2	0	0	Herring, Kim	10	9	1	1	0	0
Sharper, Jamie	79	57	22	3.0	24.0	3	0	1	1	Vinson, Tony	9	9	0	0	0	0
Jones, James	75	50	25	6.0	44.0	1	1	3	0	McCloud, Tyrus	9	7	2	1	0	0
Boulware, Peter	66	42	24	11.5	70.5	0	0	1	0	Brown, Cornell	8	8	0	0	0	0
Burnett, Rob	59	40	19	4.0	36.0	1	1	1	0	Williams, John	7	7	0	0	0	0
Langham, Antonio	51	41	10	1.0	0.0	14	0	1	3	Washington, Keith	5	5	0	0	0	0
Herring, Kim	51	34	17	1.0	4.0	1	0	1	0	Jenkins, DeRon	5	4	1	0	0	0
Jenkins, DeRon	44	40	4	0.0	0.0	7	1	0	1	Kinchen, Brian	4	3	1	0	1	0
Siragusa, Tony	44	30	14	0.0	0.0	2	1	0	0	Moore, Stevon	3	3	0	0	0	0
Jones, Rondell	40	32	8	0.0	0.0	4	1	0	1	Byner, Earnest	2	2	0	2	0	0
Webster, Larry	34	25	9	0.0	0.0	0	0	0	0	Graham, Jay	2	2	0	1	0	0
Brady, Donny	33	29	4	0.0	0.0	7	1	0	0	Sharper, Jamie	2	2	0	0	0	0
Staten, Ralph	30	22	8	0.0	0.0	6	0	0	2	Langham, Antonio	2	2	0	0	0	0
Washington, Keith	24	17	7	2.0	16.0	1	0	1	0	Holmes, Priest	2	2	0	0	0	0
Brown, Cornell	17	12	5	0.5	1.0	2	0	2	1	Jones, Rondell	2	1	1	0	0	1
Daniel, Eugene	17	9	8	0.0	0.0	7	0	0	3	Brew, Dorian	1	1	0	0	0	0
Frederick, Mike	10	8	2	0.0	0.0	1	1	0	0	Peters, Tyrell	1	1	0	0	0	0
McCloud, Tyrus	9	5	4	0.0	0.0	1	0	0	0	Montgomery, Greg	1	1	0	0	0	0
Ward, Chris	3	3	0	0.0	0.0	0	0	0	0	Ethridge, Ray	1	1	0	0	0	0
Thompson, Bennie	e 3	3	0	0.0	0.0	1	0	0	0	Stover, Matt	1	1	0	0	0	0
Brew, Dorian	3	2	1	0.0	0.0	0	0	0	0	Cotton, Kenyon	1	0	1	0	0	0
Williams, John	2	2	0	0.0	0.0	2	0	0	0	Staten, Ralph	1	0	1	0	0	0
Taylor, Leland	1	0	1	0.0	0.0	0	0	0	0	Ofodile, A.J.	1	0	1	0	0	0
., .,		•	-			-	-	-	-	Burnett, Rob	0	0	0	0	0	1

TOP THREE

	SOLO		SACKS		FF		FR		PD
163	Ray Lewis	11.5	Peter Boulware	3	James Jones	2	Michael McCrary	14	Antonio Langham
63	Stevon Moore	9.0	Michael McCrary	2	Cornell Brown	1	7 players tied	9	Ray Lewis
59	Michael McCrary	6.0	James Jones	2	Stevon Moore			9	Stevon Moore

USUAL STARTERS

	OF	FENSE		DE	FENSE
WR1	81	Michael Jackson	LDE	90	Rob Burnett
WR2	82	Derrick Alexander	LDT	97	James Jones
LT	75	Jonathan Ogden	RDT	98	Tony Siragusa
LG	65	Ben Cavil	RDE	99	Michael McCrary
	62	Leo Goeas	LLB	58	Peter Boulware
С	63	Wally Williams	MLB	52	Ray Lewis
	67	Quentin Neujahr	RLB	55	Jamie Sharper
RG	69	Jeff Blackshear	LCB	38	Antonio Langham
RT	77	Orlando Brown	RCB	25	DeRon Jenkins
TE	86	Eric Green		30	Eugene Daniel
QB	12	Vinny Testaverde	SS	27	Stevon Moore
WR3	84	Jermaine Lewis	FS	31	Rondell Jones
RB	33	Bam Morris		20	Kim Herring

COACHES

Ted Marchibroda, Head Coach; Kirk Ferentz, Assistant Head Coach-Offense; Marvin Lewis, Defensive Coordinator; Maxie Baughan, Linebackers; Jacob Burney, Defensive Line; Al Lavan, Running Backs; Scott O'Brien, Special Teams; Alvin Reynolds, Secondary; Richard Mann, Wide Receivers; Jerry Simmons, Strength and Conditioning; Don Strock, Quarterbacks; Ken Whisenhunt, Tight Ends; Lester Erb, Quality Control/Offense; Jim Schwartz, Quality Control/Defense; John Settle, Quality Control/Special Teams

RAVENS HONOR ROLL

NFL Defensive Rookie of the Year: LB Peter Boulware

Pro Bowl: OT Jonathan Ogden (starter), Ray Lewis (1st alternate, played in game)

All-Pro: OT Jonathan Ogden (SI, TSN, PFW, CPFW, FD), LB Ray Lewis (SI, CPFW)

Ravens Roost Unsung Hero: S Stevon Moore
Ravens Roost Extra Effort Award: S Bennie Thompson
Ed Block Courage Award: OL Wally Williams

Record	Leading After 3 Quarters
vs. AFC Central	Trailing After 3 Quarters
vs. AFC	Winning Coin Toss
vs. NFC2-1-1	Losing Coin Toss
Home	Decided by 8 Points or less
Away	Decided by 3 Points or less
On Grass	When Scoring First
Artificial Turf	When Not Scoring First
Outdoors	Overtime0-1-7
Indoors	Preseason0-4
Leading at Halftime4-1-1	When Allowing a 100-Yard Rusher
Tied at Halftime	When Allowing a 100-Yard Receiver1-6
Trailing at Halftime 1-7	When Not Allowing a 100-Yard Rusher
Tied After 3 Quarters	When Not Allowing a 100-Yard Receiver 5-3-1

RESULTS A	AND A	TTE	NDAN	ICE							RUSHING			NO	YDS	AVG	LG	TD
WON 6, LO											Holmes			233	1008	4.3	56	7
,	L		13-2	0	Pitt	sburgh			e	88,847	Rhett			44	180	4.1	46	0
	W		24-1			New You				70,063	Harbaugh			40	172	4.3	15	0
	L		10-2			Jacksor				67,069	Potts			36	115	3.2	33	0
	W		31-2			cinnati	IVIIIC			68,154							12	
	vv		31-2	.4					,	56, 154	Graham			35	109	3.1		0
10/04				_		e Week					Lewis			5	20	4.0	9	0
10/11	L		8-1			nesse				8,561	Zeier			11	17	1.5	7	0
	L		6-1			Pittsbur	-			58,620	Cotton			2	8	4.0	7	0
	L		10-2	8	at (Green E	Bay		5	59,860	Mitchell			1	0	0.0	0	0
11/01	L		19-4	5	Jac	ksonvil	le		6	8,915	Richardson, W.			1	0	0.0	0	0
11/08	W		13-1	0	Oa	kland			6	59,037	Richardson, K.			1	0	0.0	0	0
11/15	L		13-1	4	at S	San Die	ego		5	54,388	RAVENS			408	1629	4.0	56	7
11/22	W		20-1	3	at (Cincinn	ati		5	52,571	Opponents			472	1705	3.6	68t	12
	W		38-3	1		ianapol				8,898	- P. P. S.							
	L		14-1			Tenness				31.124	RECEIVING			NO	YDS	AVG	LG	TD
	Ĺ		28-3			nesota				69,074	Holmes			43	260	6.0	25	0
	Ĺ		3-2							10,853	Lewis			41	784	19.1	73t	6
	W					Chicago	,			,	Jackson			38	477	12.6	53	0
12/27	VV		19-1	U	De	troit				88,045	Green			34	422	12.4	56	1
TEAM STA	гістіл	20			D/	VENS				NENT	Turner			32	512	16.0	66t	5
TOTAL FIR			2		n/	243			OFFO	298								
		, with	,			86				90	Potts			30	168	5.6	18	2
Rushin	-										Kinchen			13	110	8.5	24	0
Passin						140				180	Johnson			12	159	13.3	35	1
Penalty						17				28	Rhett			11	65	5.9	16	0
3rd Do			\tt		(64/207			ξ	93/237	Roe			8	115	14.4	27	1
3rd Do						30.9				39.2	Graham			5	41	8.2	14	0
4th Do			\tt			6/15				4/11	Yarborough			4	39	9.8	18	0
4th Do	vn Pc	t.				40.0				36.4	Atkins			1	0	0.0	0	0
TOTAL NET	TYAR	DS				4498				5297	RAVENS				3152	11.6	73t	16
Avg. Pe	er Gan	ne				281.1				331.1	Opponents			316	3878	12.3	78t	20
Total P	lays					926				1050	Opponents			010	3070	12.0	700	20
Avg. Pe	r Play	,				4.9				5.0	INTERCEPTIONS			NO	YDS	AVG	LG	TD
NET YARDS	S RUS	HING	3			1629				1705	Woodson			6	108	18.0	60t	2
Avg. Pe	r Gan	ne				101.8				106.6	Starks			5	3	0.6	2	0
Total R	ushes					408				472								
NET YARDS		SING				2869				3592	Staten			3	25	8.3	14	0
Avg. Pe						179.3				224.5	Lewis			2	25	12.5	26	0
Sacked						41/283				39/286	Jenkins			1	0	0.0	0	0
Gross \		LUS	ı		•	3152				3878	RAVENS			17	161	9.5	60t	2
					4-				-		Opponents			15	148	9.9	43	0
Att./Co					4.	77/272			50	39/316								
Comple						57.0				58.6	PUNTING	NO	YDS	AVG		IN	LG	BLK
Had In					_	15			_	17	Montgomery	83	3540	42.7	2	24	60	0
PUNTS/AV					9	2/42.9			8	6/42.5	RAVENS	83	3540	42.7	2	24	60	0
NET PUNT						38.3				33.6	Opponents	82	3611	44.0	7	24	63	0
PENALTIES					1	13/908			123	3/1013								
FUMBLES/	BALL	LOS	Т			31/15				17/6	PUNT RETURNS		RET	FC	YDS	AVG	LG	TD
TOUCHDO	WNS					29				37	Lewis		32	10	405	12.7	87t	2
Rushin	g					7				12	Roe		9	2	87	9.7	19	0
Passin	g					16				20	Thompson		1	0	43	43.0	43	0
Return	S					6				5	Johnson		1	0	6	6.0	6	0
											RAVENS		43	12	541	12.6	87t	2
SCORE BY	PERI	ODS			- 1	2	3	4	OT	PTS	Opponents		40	24	284	7.1	71t	1
RAVENS					79	63	41	86	0	269	Орронена		-10		201			
Opponents	;				96	104	85	50	0	335	KICKOFF RETURNS			NO	YDS	AVG	LG	TD
	_	_							_		Harris			35	965	27.6	95t	1
SCORING	R	_	KR	_	PAT	FG	2R	2P	S	TP	Johnson			16	399	24.9	97t	1
Stover	0	0	0	0	24/24		0	0	0	87					145	24.9	37	0
Lewis	0	6	2	0	0/0	0/0	0	0	0	48	Lewis			6				
Holmes	7	0	0	0	0/0	0/0	0	0	0	42	Graham			3	52	17.3	22	0
Turner	0	5	0	0	0/0	0/0	0	2	0	34	Roe			2	40	20.0	27	0
Johnson	0	1	1	0	0/0	0/0	0	0	0	12	Cotton			2	33	16.5	18	0
Potts	0	2	0	0	0/0	0/0	0	0	0	12	Kinchen			2	33	16.5	21	0
Woodson	0	0	0	2	0/0	0/0	0	0	0	12	Holmes			2	30	15.0	19	0
Green	0	1	0	0	0/0	0/0	0	0	0	6	Potts			1	3	3.0	3	0
Harris	0	0	1	0	0/0	0/0	0	0	0	6	RAVENS			69	1700	24.6	97t	2
Roe	0	1	0	0	0/0	0/0	0	0	0	6	Opponents			57	1168	20.5	97t	2
Burnett	0	0	0	0	0/0	0/0	0	0	1	2	"			٠.		_0.5		_
Stat	0	0	0	0	0/0	0/0	0	0	1	2	FIELD GOALS			1-19	20-29	30-39	40-49	50+
RAVENS	7	16	4		24/24		0	2	2	269	Stover			0/0	6/6		10/17	0/0
Opponents	12	20	3	2	35/35	26/30	0	0	0	335	RAVENS			0/0	6/6		10/17	0/0
											Opponents			0/0	8/9		11/12	1/3
	/EE 6			, _							- ppononia			3/0	3/3	0,0	,12	1,5
2-PT. CON	/ERS	ONS	: HA\	ENS	2-5; C	PPON	ENTS	0-2			Stover: (41,42WR,42W	L,45W	L,25);(2	9,44W	R);(25);(46); (21,45):(4	41,40):
SACKS: Mo	Cror	11 5	Bou	lwar	285 1	once E	5 1 ~	ie 2 ^	Burns	o# 2 5	(38,45WL);();(41WL,30,3							
SMUND. IVI	viai)	14.0	, buu	ivvait	, U.U, U	UIIES 3.	J, ∟EW	13 J.U,	, Duille	-u Δ.U,		,.,	. , (. ,, ,	, -, -,		,	,

SACKS: McCrary 14.5, Boulware 8.5, Jones 5.5, Lewis 3.0, Burnett 2.5, Brady 1.0, Harris 1.0, Sharper 1.0, Staten 1.0, Washington 1.0 RAVENS 39.0; Opponents: 41.0

(38,45WL);();(41WL,30,30);(42,42):(34,23); (43,48,47);();();(45BL,27);(30) **Opponents:** (27,49);(60SH,20);(34,25BL);(48);(26,42WL,29);(41,42,40); ():(33);(23);();(40,34);(53,52BL);(48,48,34); (43,31,45,24,46,20);(20);(39)

PASSING	ATT	COMP	YARDS	COMP%	YDS/ATT	TD	TD%	INT	INT%	LG	SACK/LOST	RATING
Harbaugh	293	164	1839	56.0	6.28	12	4.1	11	3.8	66t	23/145	72.9
Zeier	181	107	1312	59.1	7.25	4	2.2	3	1.7	73t	18/138	82.0
Richardson	2	1	1	50.0	0.50	0	0.0	0	0.0	1	0/0	56.3
Holmes	1	0	0	0.0	0.00	0	0.0	1	100.0	0	0/0	0.0
RAVENS	477	272	3152	57.0	6.61	16	3.4	15	3.1	73t	41/283	75.2
Onnonento	530	216	2979	58.6	710	20	27	17	2.2	79+	20/286	20 1

SPECIAL TEAMS DEFENSIVE FROM COACHES VIDEO FROM COACHES VIDEO **PLAYER** TT SOLO AS SACKS YDS PD FR INT **PLAYER** SOLO FF вк 14.0 Lewis, Ray 3.0 Thompson, Bennie McCrary, Michael 14.5 124.0 Williams, John Moore, Stevon 0.0 0.0 Brady, Donny 0.0 Woodson, Rod 0.0 Brown, Cornell Sharper, Jamie 1.0 14.0 Olsavsky, Jerry Boulware, Peter 8.5 49.5 Kopp, Jeff Jones, James 5.5 41.0 Peters, Tyrell Burnett, Rob 2.5 24.5 Starks, Duane Siragusa, Tony 0.0 0.0 Harris, Corey Harris, Corey 1.0 8.0 Washington, Keith Starks, Duane 0.0 0.0 Kinchen, Brian 0.0 0.0 Jenkins, DeRon Holmes, Priest Staten, Ralph 1.0 3.0 Herring, Kim McCloud, Tyrus 0.0 0.0 Staten, Ralph Herring, Kim 0.0 0.0 Stover, Matt Washington, Keith 1.0 7.0 Sharper, Jamie 0.0 Webster, Larry 0.0 McCloud, Tyrus Olsavsky, Jerry 0.0 0.0 LeBel, Harper Brown Cornell 0.0 0.0 Ω Ω Ω Richardson, Kyle Brady, Donny 8.0 Ω Dalton, Lional 0.0 0.0 Yarborough, Ryan Frederick, Mike 0.0 0.0 Rhett, Errict Peters, Tyrell 0.0 0.0 Cotton, Kenyon Williams, John 0.0 0.0 Woodson, Rod

TOP THREE

	TOP THREE												
	SOLO		SACKS		FF		FR		PD				
119	Ray Lewis	14.5	Michael McCrary	2	Duane Starks	1	4 players tied	23	Rod Woodson				
74	Rod Woodson	8.5	Peter Boulware	1	7 players tied			19	Duane Starks				
70	Stevon Moore	5.5	James Jones					17	DeRon Jenkins				

USUAL STARTERS

	OF	FENSE		DE	FENSE
WR1	81	Michael Jackson	LDE	90	Rob Burnett
WR2	84	Jermaine Lewis	LDT	97	James Jones
LT	75	Jonathan Ogden	RDT	98	Tony Siragusa
LG	63	Wally Williams	RDE	99	Michael McCrary
	65	Ben Cavil	LLB	58	Peter Boulware
С	60	Jeff Mitchell	MLB	52	Ray Lewis
	63	Wally Williams	RLB	55	Jamie Sharper
RG	69	Jeff Blackshear	LCB	26	Rod Woodson
RT	77	Orlando Brown	RCB	25	DeRon Jenkins
TE	86	Eric Green		22	Duane Starks
QB	4	Jim Harbaugh	SS	27	Stevon Moore
RB	33	Priest Holmes	FS	20	Kim Herring
FB	42	Roosevelt Potts		45	Corey Harris

COACHES

Ted Marchibroda, Head Coach; Kirk Ferentz, Assistant Head Coach-Offense; Marvin Lewis, Defensive Coordinator; Maxie Baughan, Linebackers; Jacob Burney, Defensive Line; Al Lavan, Running Backs; Scott O'Brien, Special Teams; Alvin Reynolds, Secondary; Richard Mann, Wide Receivers; Jerry Simmons, Strength and Conditioning; Don Strock, Quarterbacks; Ken Whisenhunt, Tight Ends; Lester Erb, Quality Control/Offense; Jim Schwartz, Quality Control/Defense; Darrin Simmons, Quality Control/Special Teams

RAVENS HONOR ROLL

Pro Bowl: OT Jonathan Ogden (starter); DE Michael McCrary (starter); LB Ray Lewis (2nd team); WR/PR Jermaine Lewis (selected as returner); S Bennie Thompson (selected as special teams performer), LB Peter Boulware (needs player)

All-Pro: WR Jermaine Lewis (AP, TSN); LB Ray Lewis (SI, TSN, USA, AP-2nd team); DE Michael McCrary (SI, TSN); OT Jonathan Ogden (SI, CPFW, AP-2nd team), S Bennie Thompson (PFW special teams)

Quarterback Club MVP: WR/RS Jermaine Lewis Ravens Roost Unsung Hero: OG Jeff Blackshear Ravens Roost Extra Effort Award: DE Michael McCrary Ed Block Courage Award: S Stevon Moore

Record	Winning Coin Toss	3-6
s. AFC Central	Losing Coin Toss	3-4
s. AFC	Decided by 8 Points or less	3-4
rs. NFC	Decided by 3 Points or less	1-2
lome	When Scoring First	5-2
way2-6	When Not Scoring First	1-8
On Grass	Overtime	0-0
Artificial Turf	Preseason	4-0
Dutdoors	With a 100-Yard Rusher	4-0
ndoors	With a 100-Yard Receiver	1-3
eading at Halftime5-1	Without a 100-yard Rusher	. 2-10
ied at Halftime	Without a 100-yard Receiver	5-7
railing at Halftime	When Allowing a 100-Yard Rusher	2-3
ied After 3 Quarters	When Allowing a 100-Yard Receiver	4-2
eading After 3 Quarters	When Not Allowing a 100-Yard Rusher	4-7
railing After 3 Quarters	When Not Allowing a 100-Yard Receiver	2-8

RESULT	SAND	ATTEN	DANC	E						RUSHING			NO	YDS	AVG	LG	TD
WON 8, I										Rhett			236	852	3.6	52t	5
09/12	L		10-27	at	St. Lou	iis		6	2,100	Holmes			89	506	5.7	72	1
09/19	L		20-23	Pi	ittsburgl	n		6	8,965	Case			36	141	3.9	28	3
09/26	W		17-10	С	levelan	t		6	8,803	Evans			38	134	3.5	12	0
10/03	W	19-13	3 (OT)		Atlanta				0,712	Banks			24	93	3.9	12	0
10/10	L		11-14		Tennes			6	5,486	Johnson			1	12	12.0	12	0
10/17					ye Wee					J. Lewis			5	11	2.2	4	0
10/21	L		8-35		ansas C	City			8,771	Ismail			1	4	4.0	4	0
10/31	L		10-13		uffalo				8,673	S. Mitchell			1	1	1.0	1	0
11/07	W		41-9		Clevel				2,898	RAVENS			431	1754	4.1	72	9
11/14 11/21	L W		3- 6 34-31		Jackso Cincin				7,391 3,279	Opponents				1231	3.1	31	6
11/21	L		23-30		cksonv				3,279 8,428	Opponents			332	1231	3.1	31	U
12/05	W		41-14		ennesse				6,426 7,854	RECEIVING			NO	YDS	AVG	LG	TD
12/03	W		31-24		Pittsbu				6,715	Ismail			68	1105	16.3	76t	6
12/19	w		31-8		ew Orle	0			7.597	Armour			37	538	14.5	54t	4
12/26	W		22-0		incinna				8,036	Evans			32	235	7.3	27	1
01/02	Ë		3-20		New E				0,263	Johnson			29	526	18.1	76t	3
						3			-,	J. Lewis			25	281	11.2	46	2
TEAM S				R	AVENS		OP	POI	NENT	Rhett			24	169	7.0	20t	2
TOTAL F		OWNS			259				260	Holmes			13	104	8.0	34t	1
Rusl					87				70	DeLong			13	52	4.0	9	1
Pass					148				158	Pierce			11	102	9.3	26	0
Pena					24			_	32	Davis			6	121	20.2	73	0
	Down: N		t		65/229			8	6/252	Collins			4	62	15.5	28	0
	Down P				28.4				34.1				4				
	Down: M Down Po		I		3/11				7/15	Ofodile			2	25	6.3	9 5	0
TOTAL N					27.3 4778				46.7 4222	Purnell			1	10	5.0		
	Per Ga				298.6				263.9	Stokley			1	28 2	28.0	28t 2	1
	l Plays	.1116			1033				1040	Ayanbadejo RAVENS			270	3360	2.0 12.4	76t	21
	Per Pla	ıv			4.6				4.1								20
NET YAF					1754				1231	Opponents			328	3282	10.0	61	20
Avg.	Per Ga	me			109.6	i			76.9	INTERCEPTIONS			NO	YDS	AVG	LG	TD
Tota	I Rushe	s			431				392	Woodson			7	195	27.9	66t	2
NET YAF	RDS PAS	SSING			3024				2991	Starks			5	59	11.8	43t	1
	Per Ga				189.0				186.9	McAlister			5	28	5.6	21	0
	ked/Yard				56/336			4	9/291	R. Lewis			3	97	32.3	60	0
	ss Yards				3360				3282	Harris			1	24	24.0	24t	1
	Comple			;	546/270			59	9/328	RAVENS			21	403	19.2	66t	4
	pletion				49.5				54.8	Opponents			20	220	11.0	56t	3
	Interce				20				21	Opponents			20	220	11.0	301	3
PUNTS//					04/41.9				/42.2	PUNTING	NO	YDS	AVG	ТВ	IN	LG	BLK
NET PUI PENALT					04/35.5 25/1010				6/36.9 2/1118	Richardson	103	4355	42.3	3 10	39	63	1
FUMBLE					24/11				25/10	Team	1	0	0		0	0	0
TOUCHE					34				31	RAVENS	104	4355	41.9	10	39	63	1
Rusi					9				6	Opponents	115	4854	42.2		24	59	0
Pass					21				20								
Retu					-4				5	PUNT RETURNS		RET	FC	YDS	AVG	LG	TD
										J. Lewis		57	18	452	7.9	33	0
SCORE	BY PER	RIODS	1	2	3	4	OT		PTS	Woodson		2	2	0	0.0	7	0
RAVENS	6		64	84	85	85	6		324	RAVENS		59	20	452	7.7	33	0
Oppone	nts		47	71	51	108	0		277	Opponents		43	28	468	10.9	86t	1
SCORIN	6 1	TD I	RU	PA	RT	K/PAT	FG	s	PTS								
Stover	G i	0	0	0	0	32/32	28/33	0	116	KICKOFF RETURNS			NO	YDS	AVG	LG	TD
Rhett		7	5	2	0	32/32	20/33	0	42	Harris			38	843	22.2	66	0
Ismail		6	0	6	0			0	36	J. Lewis			8	158	19.8	25	0
Armour		4	0	4	0			0	24	Ismail			4	55	13.8	19	0
Case		3	3	0	Ō			0	18	DeLong			1	11	11.0	11	0
Johnson		3	0	3	0			0	18	McAlister			1	12	12.0	12	0
Holmes		2	1	1	0			0	12	Pierce			1	7	7.0	7	0
J. Lewis		2	0	2	0			0	12	Washington			1	12	12.0	12	0
Woodsor	n	2	0	0	2			0	12	RAVENS			54	1098	20.3	66	0
Evans		1	0	1	0			0	8	Opponents			70	1479	21.1	54	0
DeLong		1	0	1	0			0	6	FIELD COM C			4.40	00.00	00.00	40.40	
Harris		1	0	0	1			0	6	FIELD GOALS					30-39		50+
Starks		1	0	0	1			0	6	Stover			4/4	9/9	6/8	7/7	2/5
Stokley		1	0	1	0			0	6	RAVENS			4/4	9/9	6/8	7/7	2/5
R. Lewis RAVENS		0 34	0 9	0 21	0 4	32/32	28/33	1	2 324	Opponents			1/1	6/7	7/9	3/6	2/2
Oppone		34 31	6	20	5	26/27	19/25	0	277	Stover: (54N,25G,54N)(45G 28	3G)(44G)	(38N 3	38G 260	3)(44G	46G 500	i)(37N)
Oppoile		• •	U	20	3	20/21	13/23	J	211	(37G,51B)(28G,44G)(23							

2-PT. CONVERSIONS: RAVENS 1-1; Opponents 4-4

SACKS: McCrary 11.5, Boulware 10.0, Burnett 6.5, Sharper 4.0, R. Lewis 3.5, Siragusa 3.5, Smith 2.0, Webster 2.0, Brown 1.0, Dalton 1.0, Harris 1.0, Jenkins 1.0, Trapp 1.0, Washington 1.0 RAVENS 49.0; Opponents 56.0

(24G,48G,19G,30G,19) (19G)

Opponents: (36G,51G)(32G,28G,36G)(49G)(33N,41G,35G)()(42N)(25G, 40G)(25G)(28G,28G,41N)(39B,19G)()(39G,33G)(31G,46N)()(20B)(25G, 51G)

PASSING	ATT	COMP	YARDS	COMP%	YDS/ATT	TD	TD%	INT	INT%	LG	SACK/LOST	RATING
Banks	320	169	2136	52.8	6.68	17	5.3	8	2.5	76t	33/190	81.2
Case	170	77	988	45.3	5.81	3	1.8	8	4.7	54t	17/116	50.3
S. Mitchell	56	24	236	42.9	4.21	1	1.8	4	7.1	28t	6/30	31.5
Ravens	546	270	3360	49.5	6.15	21	3.8	20	3.7	76t	56/336	66.5
Opponents	599	328	3282	54.8	5.48	20	3.3	21	3.5	61	49/291	67.1

DEFENSIVE SPECIAL TEAMS FROM COACHES VIDEO FROM COACHES VIDEO PLAYER **PLAYER** TT SOLO AS SACKS YDS PD FR INT SOLO вк FF TT AS FR FF Thompson, Bennie Lewis, Ray 131 67 3.5 20.5 0 3 24 11 13 0 0 198 8 Sharper, Jamie 122 85 37 4.0 19.0 0 0 0 Davis, Billy 21 0 0 McCrary, Michael 92 49 43 11.5 75.5 Ayanbadejo, Obafemi 19 12 0 Brown, Cornell Woodson, Rod 81 64 17 0.0 0.0 0 15 2 0 Burnett, Rob 81 49 32 6.5 33.5 0 2 0 Trapp, James 14 13 0 Siragusa, Tony 68 44 24 3.5 19.5 0 0 Jackson, Brad 13 6 0 0 Jenkins, DeRon 66 54 12 1.0 9.0 13 0 2 0 Harris, Corey 12 9 3 0 0 Herring, Kim 65 51 14 0.0 0.0 8 0 0 Sharper, Jamie 10 8 2 Ω n 27 McAlister, Chris 50 8 0 7 58 0.0 0.0 0 Peters, Tyrell 10 3 0 0 0 Webster, Larry 44 32 0 0 12 2.0 6.0 0 0 Herring, Kim 8 0 0 42 Boulware, Peter 29 10.0 64.0 3 13 0 0 Armour, Justin 5 3 0 0 0 8 Starks, Duane 34 0.0 0.0 23 0 Jenkins, DeRon 41 0 5 6 5 0 0 0 33 Harris, Corey 38 5 1.0 8.0 Moore, Stevon 0 Smith, Fernando 37 16 21 2.0 15.0 0 Stover, Matt 0 0 Brown, Cornell 32 20 12 1.0 0.0 0 0 0 Wainright, Frank 0 0 Dalton, Lional 32 16 16 1.0 2.0 0 0 Richardson, Kyle 0 0 0 Washington, Keith 26 11 15 1.0 12.0 0 0 0 Woodson, Rod 0 0 0 0 Jackson, Brad 2 0 0.0 0.0 0 0 0 Burnett, Rob 0 0 0 0 0 0 Trapp, James 1.0 7.0 0 Washington, Keith Moore, Stevon 0.0 0.0 0 0 0 0 Chase, Martin 0 2 0.0 0.0 0 0

TOP THREE

0

0

0

0

0 0

0.0

0.0

	SOLO		SACKS		FF		FR		PD
131	Ray Lewis	11.5	Michael McCrary	3	Peter Boulware	3	Fernando Smith	27	Chris McAlister
85	Jamie Sharper	10.0	Peter Boulware	2	Rob Burnett	1	4 players tied	23	Duane Starks
64	Rod Woodson	6.5	Rob Burnett	2	DeRon Jenkins			18	Rod Woodson

USUAL STARTERS

Peters, Tyrell

	OF	FENSE			DE	FENSE
WR1	87	Qadry Ismail	L	DE	90	Rob Burnett
WR2	88	Justin Armour	L	.DT	79	Larry Webster
	84	Jermaine Lewis	R	DT	98	Tony Siragusa
LT	75	Jonathan Ogden	R	DE	99	Michael McCrary
LG	61 64	Everett Lindsay Edwin Mulitalo	L	LB	58	Peter Boulware
С	60	Jeff Mitchell	N	1LB	52	Ray Lewis
RG	69	Jeff Blackshear	F	RLB	55	Jamie Sharper
RT	70	Harry Swayne	L	CB	21	Chris McAlister
	61	Everett Lindsay	R	СВ	25	DeRon Jenkins
TE	81	Aaron Pierce			22	Duane Starks
	85	Greg DeLong		SS	20	Kim Herring
QB	12	Tony Banks		FS	26	Rod Woodson
RB FB	10 32 29	Stoney Case Errict Rhett Charles Evans				

COACHES

Brian Billick, Head Coach; Matt Cavanaugh, Offensive Coordinator/ Quarterbacks; Marvin Lewis, Defensive Coordinator; Jim Colletto, Offensive Line; Jack Del Rio, Linebackers; Jeff Friday, Strength and Conditioning; Wade Harman, Tight Ends/Assistant Offensive Line; Donnie Henderson, Assistant Defensive Backs; Milt Jackson, Wide Receivers; Chip Morton, Assistant Strength and Conditioning; Russ Purnell, Special Teams; Rex Ryan, Defensive Line; Steve Shafer, Defensive Backs/Assistant Head Coach: Matt Simon. Running Backs: Mike Smith, Defensive Assistant

RAVENS HONOR ROLL

Pro Bowl: LB Peter Boulware (starter); LB Ray Lewis (starter); OT Jonathan Ogden (starter); DE Michael McCrary (2nd team); S Rod Woodson (2nd team) All Pro: LB Ray Lewis (SI, PFW, TSN, FN, FD, USA, AP-1st team); LB Peter Boulware (AP-2nd team, PFW-AFC, FN-AFC); OT Jonathan Ogden (FD, PFW-AFC, AP-2nd team), S Rod Woodson (CPFW, FD-2nd team)

NFL Alumni Linebacker of the Year: LB Ray Lewis

Quarterback Club MVP: LB Ray Lewis

Ravens Roost Unsung Hero: DL Larry Webster Ravens Nest Lineman of the Year: DE Rob Burnett Ravens Roost Extra Effort Award: FB Charles Evans

Ed Block Courage Award: LB Peter Boulware

Record	Decided by 8 Points or less	4-5
vs. AFC Central	Decided by 3 Points or less	.1-4
vs. AFC	When Scoring First	5-4
vs. NFC	When Not Scoring First	3-4
Home	Positive Turnover Ratio	6-2
Away4-4	Negative Turnover Ratio	0-8
On Grass	Winning Penalty Ratio	5-2
Artificial Turf	Negative Penalty Ratio	0-8
Outdoors	Overtime	.1-0
Indoors	Preseason	4-0
Leading at Halftime5-2	With a 100-Yard Rusher	5-
Trailing at Halftime	With a 100-Yard Receiver	3-
Tied at Halftime	Without a 100-yard Rusher	3-7
Tied After 3 Quarters	Without a 100-yard Receiver	5-7
Leading After 3 Quarters7-2	When Allowing a 100-Yard Rusher	0-0
Trailing After 3 Quarters	When Not Allowing a 100-Yard Rusher	8-8
Winning Coin Toss	When Allowing a 100-Yard Receiver	0-
Losing Coin Toss	When Not Allowing a 100-Yard Receiver	8-7

	_			_													
RESULT										RUSHING			NO	YDS	AVG	LG	TD
WON 12,		51 4 (WI					CHAM			Ja. Lewis			309	1364	4.4	45	6
09/03	W		16-0		t Pittsbu	-			5,049	Holmes			137	588	4.3	21	2
09/10	W		39-36		acksonv	ille			8,843	Dilfer			20	75	3.8	19	0
09/17	L		6-19	а	ıt Miami			7	3,464	Banks			19	57	3.0	10	0
09/24	W		37-0	C	Cincinnat	i		6	8,481	Je. Lewis			3	38	12.7	23	0
10/01	W		12-0	а	t Clevela	and		7	3,018	Ayanbadejo			15	37	2.5	8	1
10/08	W		15-10	а	t Jackso	nville		6	5,194	Johnson			2	21	10.5	19	C
10/15	L		3-10	а	t Washir	naton		8	3,252	Taylor			2	11	5.5	12	(
10/22	L		6-14		ennesse	-			9,200	Stokley			1	6	6.0	6	(
10/22	Ĺ		6-9		ittsburgh				9,405	1 '			2	2			(
	W		27-7						,	Gash					1.0	1	
11/05					t Cincini				4,759	Redman			_ 1	0	0.0	0	(
11/12	W		24-23		t Tennes	ssee			8,490	RAVENS			511	2199	4.3	45	ę
11/19	W		27-0	_	Dallas				9,416	Opponents			361	970	2.7	33t	56
11/26	W		44-7	C	Cleveland	t		6	8,361								
12/02				E	Bye Weel	k				RECEIVING			NO	YDS	AVG	LG	TE
12/10	W		24-3	5	San Dieg	0		6	8,805	Sharpe			67	810	12.1	59t	
12/17	W		13-7	а	t Arizona	a		3	37,452	Ismail			49	655	13.4	53t	į
12/24	W		34-20	N	lew York	Jets		6	9,184	Holmes			32	221	6.9	27	(
									-,	Taylor			28	276	9.9	40	(
TEAM ST	TATIS	STICS		F	RAVENS		OP	109	NENT	Ja. Lewis			27	296	11.0	45	(
TOTAL F	IRST	DOWNS	3		288				216	Ayanbadejo			23	168	7.3	26	
Rush	hing				116				59	Je. Lewis			19	161	8.5	26	-
Pass	sing				156				135	Johnson			12	156	13.0	46t	2
Pena	_				16				22								2
		: Made/A	\tt		95/236			7	2/211	Stokley			11	184	16.7	32	
3rd [Down	Pct.			40.3				34.1	Coates			9	84	9.3	28	(
4th [Down	: Made/A	\tt		1/6				4/19	Gash			6	30	5.0	9	1
4th [Down	Pct.			16.7				21.1	B. Davis			3	62	20.7	28	(
POSSES	1012	N AVG.			33:19)		:	26:41	Dilfer			1	-1	-1.0	-1	(
TOTAL N	IET Y	ARDS			5014				3967	RAVENS			287	3102	10.8	59t	20
Avg.	Per (Game			313.4				247.9	Opponents			295	3175	10.8	67	11
Total	l Play	/S			1058				924	''							
	Per l				4.7				4.3	INTERCEPTIONS			NO	YDS	AVG	LG	TD
NET YAR			à		2199)			970	Starks			6	125	20.8	64	(
Avg.	Per (Game			137.4				60.6	McAlister			4	165	41.3	98t	1
	l Rus				511				361	Woodson			4	20	5.0	18	(
NET YAR	RDS F	PASSING	ì		2815				2997	Herring			3	74	24.7	30	(
Ava.	Per (Game			175.9				187.3	Harris			2	44	22.0	42	(
		ards Los	t		43/287			3	5/178	R. Lewis			2	1	0.5	1	(
	ss Yaı				3102				3175				1	45	45.0	45	(
		oletions			504/287			52	8/295	Sharper							
		on Pct.			56.9				55.9	Burnett			1	3	3.0	3	(
		cepted			19				23	RAVENS			23	477	20.7	98t	1
PUNTS/A					86/40.2			87	7/44.5	Opponents			19	234	12.3	87t	2
NET PUN					86/33.9				7/33.1								
PENALT					95/730				4/535	PUNTING	NO	YDS	AVG		IN	LG	BLK
FUMBLE			т		26/7				45/26	Richardson	86	3457	40.2		35	55	(
TOUCHE			•		32				18	RAVENS	86	3457	40.2	8	35	55	(
Rush					9				5	Opponents	87	3872	44.5	14	17	67	(
Pass					20				11	''							
Retu	-				3				2	PUNT RETURNS		RET	FC	YDS	AVG	LG	TE
rictu	11113								_	Je. Lewis		36	9	578	16.1	89t	2
SCORE	ву р	ERIODS	1	2	3	4	ОТ		PTS	Starks		9	- 1	135	15.0	47	(
RAVENS			62	134	67	70	0		333	RAVENS		45	10	713	15.8	89t	2
Opponer			44	36	43	42	Ō		165	Opponents		41	23	382	9.3	31	(
- -										·							
SCORING	G	TD	RU	PA	RT	K/PAT	FG	S	PTS	KICKOFF RETURNS			NO	YDS	AVG	LG	TE
Stover		0	0	0	0	30/30	35/39	0	135	Harris			39	907	23.3	41	(
Ja. Lewis	3	6	6	0	0			0	38	Ismail			2	51	25.5	38	(
Ismail		5	0	5	0			0	30	Brown			1	0	0.0	0	(
Sharpe		5	0	5	0			0	30	Holmes			1	7	7.0	7	(
Je. Lewis	3	3	0	1	2			0	18								
Taylor		3	Ö	3	0			0	18	Je. Lewis			1	23	23.0	23	(
Ayanbad	ejo	2	1	1	0			0	12	Washington			1	17	17.0	17	(
Holmes		2	2	0	Ö			0	12	RAVENS			45	1005	22.3	41	(
Johnson		2	0	2	0			0	12	Opponents			73	1558	21.3	52	(
Stoklev		2	0	2	0			0	12								
Gash		1	0	1	0			0	6	FIELD GOALS					30-39		50-
McAlister	r	1	0	Ö	1			0	6	Stover			2/2	9/9	12/13	10/12	2/3
Coates		0	0	0	Ö			0	2	RAVENS			2/2	9/9	12/13	10/12	2/3
McCrary		0	0	0	0			1	2	Opponents			1/1	2/2	3/4	8/12	0/0
RAVENS		32	9	20	3	30/30	35/39	1	333				., .		<i>3,</i> 1	· -	0,0
Opponer		18	5	11	2	15/18	14/19	Ö	165	Stover:(23G,26G,33G)	(44G)(3	30B,27G	i,33G(3	30G,37	G,19G(4	45G,300	3,44G.
Opponer	iiio	10	J	- ''	_	13/10	17/13	U	100	51N,22G)(47G,32G,430							
2-PT CO	NIVE					-NO 4 4				1							۵,02

2-PT. CONVERSIONS: Coates, Ja. Lewis RAVENS 1-1; Opponents 4-4 (45G)(25G,47N,19G)(39G,26G,38G)(32G)(42G,42G)(42G,45N)

SACKS: Burnett 10.5, Boulware 7.0, McCrary 6.5, Brown 3.0, R. Lewis 3.0, Adams 2.0, Trapp 2.0, Herring 1.0, RAVENS 35.0; Opponents 43.0

Opponents: (45N)(36G,45G,48G,34G,48G)(42G,41G)()()(49G,31N)(37G) ()(24G)()(23G,43N)(46N)()(47G)(46N)(40G,19G)

PASSING	ATT	COMP	YARDS	COMP%	YDS/ATT	TD	TD%	INT	INT%	LG	SACK/LOST	RATING
Banks	274	150	1578	54.7	5.76	8	2.9	8	2.9	53t	20/152	69.3
Dilfer	226	134	1502	59.3	6.65	12	5.3	11	4.9	59t	23/135	76.6
Redman	3	2	19	66.7	6.33	0	0.0	0	0.0	12	0/0	84.0
Je. Lewis	1	1	3	100.0	3.00	0	0.0	0	0.0	3	0/0	79.2
RAVENS	504	287	3102	56.9	6.15	20	4.0	19	3.8	59t	43/287	72.7
Opponents	528	295	3175	55.9	6.01	11	2.1	23	4.4	67	35/178	62.5

DEFENSIVE SPECIAL TEAMS FROM COACHES VIDEO

		HOW C	OAC	IILO VID	LO						I HOW	COACTILO	VIDLO			
PLAYER	TT	SOLO	AS	SACKS	YDS	INT	PD	FF	FR	PLAYER	TT	SOLO	AS	FF	FR	BK
Lewis, Ray	187	120	67	3	33	2	10	0	3	Harris, Corey	26	20	6	1	0	0
McCrary, Michael	103	60	43	6.5	35	0	2	2	3	Brigance, O.J.	25	16	9	2	1	0
Sharper, Jamie	102	68	34	0	0	1	4	5	2	Mitchell, Anthony	18	14	4	0	0	0
Burnett, Rob	97	53	44	10.5	57	1	3	3	5	Davis, Billy	15	12	3	0	0	0
Woodson, Rod	82	65	17	0	0	4	10	1	4	Trapp, James	15	10	5	1	0	0
Siragusa, Tony	75	40	35	0	0	0	2	0	1	Davis, Anthony	14	12	2	0	1	0
Adams, Sam	69	36	33	2	5	0	7	5	1	Jackson, Brad	13	9	4	0	2	0
Herring, Kim	66	54	12	1	5	3	12	2	0	Herring, Kim	11	10	1	0	0	0
Starks, Duane	59	46	13	0	0	6	28	0	1	Poindexter, Anthony	11	8	3	1	0	0
McAlister, Chris	50	39	11	0	0	4	23	0	1			-	-		-	-
Boulware, Peter	45	26	19	7	24	0	1	2	0	Brown, Cornell	9	6	3	0	0	0
Harris, Corey	37	31	6	0	0	2	8	1	0	Bailey, Robert	7	4	3	0	0	0
Dalton, Lional	33	21	12	0	0	0	2	0	0	Sharper, Jamie	5	5	0	0	0	0
Washington, Keith	29	14	15	0	0	0	0	0	1	Ayanbadejo, Obafemi	3	3	0	0	0	0
Bailey, Robert	27	20	7	0	0	0	4	3	1	Jones, John	3	2	1	0	0	0
Trapp, James	25	23	2	2	5	0	4	1	0	Johnson, Patrick	3	1	2	0	0	0
Brown, Cornell	25	17	8	3	17	0	0	2	0	Love, Clarence	2	2	0	1	0	0
Webster, Larry	10	8	2	0	0	0	0	0	1	Richardson, Kyle	2	2	0	0	0	0
Davis, Anthony	5	2	3	0	0	0	0	0	0	Stover, Matt	2	2	0	0	0	0
Jackson, Brad	4	2	2	0	0	0	0	0	0	Powell, Carl	1	1	0	0	0	0
Powell, Carl	1	0	1	0	0	0	0	0	0		1	0	4	0	-	0
Thomas, Adalius	1	0	1	0	0	0	0	0	0	Wainright, Frank	'	U	- 1	U	0	U

	SOLO		SACKS		FF		FR		PD
120	Ray Lewis	10.5	Rob Burnett	5	Sam Adams	5	Rob Burnett	28	Duane Starks
68	Jamie Sharper	7.0	Peter Boulware	5	Jamie Sharper	4	Rod Woodson	23	Chris McAlister
65	Rod Woodson	6.5	Michael McCrary	3	2 players tied	3	2 players tied	12	Kim Herring

USUAL STARTERS

	OF	FENSE		DE	FENSE
WR	87	Qadry Ismail	LDE	90	Rob Burnett
WR	83	Patrick Johnson	LDT	95	Sam Adams
LT	75	Jonathan Ogden	RDT	98	Tony Siragusa
LG	64	Edwin Mulitalo	RDE	99	Michael McCrary
С	60	Jeff Mitchell	LLB	58	Peter Boulware
RG	62	Mike Flynn	MLB	52	Ray Lewis
RT	70	Harry Swayne	RLB	55	Jamie Sharper
TE	82	Shannon Sharpe	LCB	22	Duane Starks
QB	8	Trent Dilfer	RCB	21	Chris McAlister
	12	Tony Banks	SS	20	Kim Herring
RB	31	Jamal Lewis	FS	26	Rod Woodson
FB	32	Sam Gash			

COACHES

Brian Billick, Head Coach; Matt Cavanaugh, Offensive Coordinator/ Quarterbacks; Marvin Lewis, Defensive Coordinator; Jim Colletto, Offensive Line; Jack Del Rio, Linebackers; Jeff Friday, Strength and Conditioning; Wade Harman, Tight Ends/Assistant Offensive Line; Donnie Henderson, Secondary; Milt Jackson, Wide Receivers; Chip Morton, Assistant Strength and Conditioning; Russ Purnell, Special Teams; Rex Ryan, Defensive Line; Steve Shafer, Assistant Head Coach/Secondary; Matt Simon, Running Backs; Mike Smith, Defensive Assistant

RAVENS HONOR ROLL

NFL Defensive Player of the Year: LB Ray Lewis Super Bowl XXXV MVP: LB Ray Lewis

Pro Bowl: DT Sam Adams (starter); LB Ray Lewis (starter); OT Jonathan Ogden (starter); K Matt Stover (starter); S Rod Woodson (starter) All Pro: DT Sam Adams (AP-2nd Team, PFW-AFC, FN); DE Rob Burnett (AP-2nd Team, SI, FN, FD); RB Jamal Lewis (PFW-Rookie Team, FN-Rookie Team, FD); PR Jermaine Lewis (FN, FD); LB Ray Lewis (AP-1st Team, SI, PFW, CPFW, TSN, FN, FD, USA); CB Chris McAlister (FD-2nd Team); OT Jonathan Ogden (AP-1st Team, SI, PFW, CPFW, TSN, FN, FD, USA); CB Duane Starks (USA); K Matt Stover (AP-1st Team, PFW, CPFW, TSN, FN, FD); FS Rod Woodson (AP-2nd Team, PFW-AFC, CPFW-2nd Team, FN)

Quarterback Club MVP: LB Ray Lewis Ravens Roost Unsung Hero: S Kim Herring Ravens Nest Lineman of the Year: DE Rob Burnett Ravens Roost Extra Effort Award: S Corey Harris

Ed Block Courage Award: S Anthony Poindexter SEASON TRENDS

Post. Post. . 4-0 When Scoring First... Record . 12-4 . 3-0 3-0 Positive Turnover Ratio..... vs. NFC.... Negative Turnover Ratio 1-0 . 0-0 1-0 Losing Penalty Ratio..... On Grass 4-0 Overtime......0-0. 0-0 Outdoors.... With a 100-Yard Rusher 6-0 Indoors . . 0-0 0-0 2-0 Without a 100-yard Receiver.... Tied at Halftime. 0-1. Tied After 3 Quarters 0-1. 1-0 0-0 1-0 4-0 When Not Allowing a 100-Yard Receiver 9-4 4-0 With a 300-Yard Passer 0-0 0-0 Trailing After 3 Quarters 1-3 . 0-0 1-0 Decided by 8 Points or less 0-0 0-0 0-0 When Not Allowing a 300-Yard Passer 10-4 .

4-0

1-0

3-0

2000 POSTSEASON STATISTICS

RESULTS WON 4, L 12/31 01/07 01/14 01/28 TEAM ST TOTAL FI Rush	OST 0 (W W W W TATISTICS	SUPE 2		VL XX	CXV CHA Denver at Tennes at Oaklan at New Your RAVENS 44	see d ork Giant	s	68 68 7	9,638 8,527 2,784 1,921 NENT 55		RUSHING Ja. Lewis Holmes Dilfer Je. Lewis Gash Banks Ismail RAVENS Opponents			NO 103 18 13 3 1 1 1 1 140 84	YDS 338 45 7 7 0 -1 -4 392 258	AVG 3.3 2.5 0.5 2.3 0.0 -1.0 -4.0 2.8 3.1	27t 11 6 5 0 -1 -4 27t 27	TD 4 0 0 0 0 0 0 0 4 1
Passi Pena 3rd D 3rd D 4th D 4th D POSSES TOTAL NI Avg. I Total Avg. I NET YARI	ing Ity Down: Mac Down Pct. Down: Mac Jown Pct. SION AVC ET YARD PET Game Plays Per Play DS RUSH Per Game Rushes	de/Att G. S. e			222 3 15/60 25.0 0/0 0.0 30:10 900 225.0 226 4.0 392 98.0 140 508			:	32 7 12/60 20.0 2/6 33.3 29:51 837 209.3 259 3.2 258 64.5 84		RECEIVING Ismail Stokley Sharpe Ja. Lewis Coates Johnson Gash Je. Lewis Holmes RAVENS Opponents			NO 9 7 6 5 4 1 1 1 1 35 77	YDS 150 91 230 40 54 8 7 6 4 590 672	AVG 16.7 13.0 38.3 8.0 13.5 8.0 7.0 6.0 4.0 16.9 8.7	LG 44 38t 96t 15 24 8 7 6 4 96t 31	TD 0 1 2 0 0 0 0 0 0 0 0 0 0 0 0 0 0 0 0 0
Avg. I Sack Gross Att./C Comp Had I PUNTS/A NET PUN PENALTII	Per Game ed/Yards s Yards completion pletion Po Intercepte VERAGE ITING AV ES/YARD	e Lost ns et. ed : G.			127.0 10/82 590 76/35 46.1 1 35/37.7 35/33.9 30/245			32 32	144.8 14/93 672 61/77 47.8 10 2/40.1 2/36.3 3/151		INTERCEPTIONS Starks R. Lewis Sharper McAlister Herring Bailey RAVENS Opponents			NO 3 2 2 1 1 1 1 10 1	93 54 19 4 2 0 172 2	AVG 31.0 27.0 9.5 4.0 2.0 0.0 17.2 2.0	LG 49t 50t 15 4 2 0 50t 2	TD 1 1 0 0 0 0 2 0
FUMBLE: TOUCHD Rush Passi Retur	OWNS ing ing	-051			5/1 11 4 3 4				4/2 2 1 0 1		PUNTING Richardson Team RAVENS Opponents	NO 33 2 35 32	YDS 1318 0 1318 1282	39.9 0 37.7 40.1	TB 3 0 3 0	14 0 14 8	66 0 66 64	2 0 2 0
SCORE E RAVENS Opponen	its		1 7 7	2 34 3 PA	3 27 13 RT	4 27 0 K/PAT	OT 0 0 FG	s	PTS 95 23 PTS		PUNT RETURNS Je. Lewis RAVENS Opponents		11 11 13	FC 9 9	YDS 122 122 73	AVG 11.1 11.1 5.6	38 38 19	TD 0 0
Stover Ja. Lewis Sharpe Je. Lewis R. Lewis A. Mitchel Starks	0 4 2 1		0 4 0 0 0 0	0 0 2 0 0 0	0 0 0 1 1 1	11/11	6/8	0 0 0 0 0 0	29 24 12 6 6 6		KICKOFF RETURNS Je. Lewis Harris Coates RAVENS Opponents			NO 5 3 1 9	YDS 189 51 8 248 340	AVG 37.8 17.0 8.0 27.6 18.9	LG 84t 20 8 84t 97t	TD 1 0 0 1 1
Stokley RAVENS Opponen 2-PT. COI		DNS: F	0 4 1 RAVEN	1 3 0 S 0-0	0 4 1 ; Oppone	11/11 2/2 ents 0-0	6/8 3/6	0 0 0	6 95 235		FIELD GOALS Stover RAVENS Opponents			0/0 0/0 0/0 0/0	20-29 2/2 2/2 2/2 2/2	30-39 3/4 3/4 1/3	1/2 1/2 1/2 0/1	50+ 0/0 0/0 0/0
SACKS: 1.0, Wash							arper 2.	0, A	dams		Stover: ()(38G)(36N,31 Opponents: (31G)(45E	,	, , ,		,)		
PASSING Dilfer Banks RAVENS Opponen	i	73 3 76 161	COMI 3	? \ 5 0 5	590 0 590 672	COMI 4	7.9 0.0 6.1 7.8	YDS	8.08 0.00 7.76 4.17		3 3.9	IT II 1 0 1	1.4 0.0 1.3 6.2	96t 0 96t 31	SACI	10/82 0/0 10/82 14/93	R	83.7 39.6 80.5 33.4
		D	EF	Εľ	ISI	/E					SPE	C	AL	T	ΞΑ	MS		
PLAYER			ROM C		HES VIDI		T PD	FF	FR	1	PLAYER	FROM TT	COACH SOL		DEO AS	FF	FR	вк
Lewis, Ra Woodson Burnett, F Sharper, Starks, Di	, Rod Rob Jamie	44 24 21 20 19	28 19 14 14 18	16 5 7 6 1	0 0 2 2 0	0 0 12 10 0	2 7 0 2 0 1 2 2 3 6	0 0 0 1) 1) 0) 0 0		Brigance, O.J. Jackson, Brad Davis, Billy Trapp, James	10 8 8		8 7 6 3	2 1 2 3	0 0 0	0 0 0	0 0 0
McCrary, Harris, Co McAlister, Boulware, Siragusa, Webster,	Michael orey Chris Peter Tony	18 18 17 17 17 17	14 13 15 12 10 7	4 5 2 4 7 3	6 0 0 2 0	0 0 14 0	0 0 0 2 1 8 0 0 0 4 0 1	1 0 0 0 0	0 0 0		Mitchell, Anthony Harris, Corey Starks, Duane Davis, Anthony	4 4 2 2		3 2 2	1 2 0 1	0 0 0	0 0 0	0 0 0
Washingto Adams, S Dalton, Lie Bailey, Ro Trapp, Jar	on, Keith am onal obert nes	10 9 5 5 3	7 7 5 4 2	3 2 0 1 1	1 1 0 0	9 4 0 0	0 0 0 3 0 0 1 1 0 1	0 1 0 0	0 0 0 0 0		Herring, Kim Bailey, Robert Brown, Cornell Poindexter, Anthony	2 1 1 1		1 1 1 1	1 0 0	0 0 0	0 1 0 0	0 0 0
Brown, Co Davis, And Herring, K Mitchell, A	thony (im	1 1 1	1 1 1 1	0 0 0	0 0 0 0	0	0 0 0 0 1 2 0 0	0 0 0	0		Sharper, Jamie Thomas, Adalius Washington, Keith	1 1 0		1 1 0	0 0 0	0 0 0	0 0 0	0 0 2

RESULTS A									RUSHING			NO	YDS	AVG	LG	TD
WON 10, LO									Allen			168	658	3.9	26	3
	N	17-6		Chicago				9,365	Brookins			151	551	3.6	25	5
	L	10-21		t Cincin				9,632	M. Williams			65	291	4.5	55	0
	N	20-13		t Denve				5,082	Ayanbadejo			46	173	3.8	17	1
	N	26-7		ennesse				9,494	T. Taylor			5	46	9.2	16	0
	L	23-31	a	t Green	Bay		5	9,866	Cunningham			14	40	2.9	15	1
10/21 I	L	14-24	a	at Clevel	and		7	2,818	Je. Lewis			9	33	3.7	14	0
	N	18-17	J	lacksonv	ille		6	9,439								
11/04 V	N	13-10	a	t Pittsbu	rgh		6	2,906	Grbac			21	18	0.9	6	1
11/12 V	N	16-10	a	at Tennes	ssee		6	8,798	Stokley			1	1	1.0	1	0
11/18 I	L	17-27	(Clevelan	b		6	9,353	Richardson			1	0	0.0	0	0
11/25 V	N	24-21	a	t Jackso	nville		5	3,530	Gash			2	-1	5	0	0
12/02 V	N	39-27	1	ndianap	olis		6	9,382	RAVENS			483	1810	3.7	55	11
12/09				Bye Wee				,	Opponents			410	1411	3.4	38	10
12/16 I	L	21-26		Pittsburg			6	9,506	- PF							
12/23 V	N	16-0		Cincinna			6	8,987	RECEIVING			NO	YDS	AVG	LG	TD
	L	10-22		t Tampa				5.619	Ismail			74	1059	14.3	77t	7
	N	19-3		/linnesot				9,465	Sharpe			73	811	11.1	37	2
0.707	•				~		•	0, .00	T. Taylor			42	560	13.3	63	3
TEAM STAT	ISTICS			RAVENS	;	OP	109	VENT								
TOTAL FIRS		NS		299				262	Stokley			24	344	14.3	46	2
Rushing				92				81	Ayanbadejo			24	121	5.0	18	1
Passing	,			180				161	M. Williams			23	210	9.1	46	0
Penalty				27				20	Allen			17	68	4.0	11	0
	n: Made	/Δ ++		82/230			7	0/227	Heap			16	206	12.9	24t	1
3rd Dow		//~tt		35.7			,	30.8	Gash			9	80	8.9	16	1
	/n: Made	/A#		3/13				6/15	Brookins			6	45	7.5	15	0
4th Dow		/AII		23.1				40.0	Johnson			5	57	11.4	25	1
POSSESSIO				29:39				30:21								
									Je. Lewis			4	32	8.0	12	0
TOTAL NET				5124				4446	Jones			2	13	6.5	13	0
Avg. Per				320.3				277.9	A. Mitchell			1	-11	-11.0	-1	0
Total Pla	,			1080				1010	RAVENS			320	3595	11.2	77t	1
Avg. Per				4.7				4.4	Opponents			321	3325	10.4	90t	16
NET YARDS		NG		1810				1411	''							
Avg. Pe				113.1				88.2	INTERCEPTIONS			NO	YDS	AVG	LG	TD
Total Ru				483				410	Starks			4	9	2.3	9	0
NET YARDS		IG		3314				3035	R. Lewis			3	115	38.3	64	0
Avg. Per	r Game			207.1				189.7	Woodson			3	57	19.0	47t	1
Sacked/	Yards Lo	ost		40/281			4	5/290	Harris			2	1	0.5		0
Gross Y	ards			3595	;			3325							1	
Att./Con	npletions	3		557/320)		55	5/321	Trapp			1	15	15.0	15	0
Comple				57.5	;			57.8	McCrary			1	1	1.0	1	0
Had Inte				20)			16	McAlister			1	0	0.0	0	0
PUNTS/AVE				87/38.0)		98	3/41.6	Porter			1	-3	-3.0	-3	0
NET PUNTII	NG AVG			87/33.6	i		98	3/33.6	RAVENS			16	195	12.2	64	1
PENALTIES				89/728				5/903	Opponents			20	331	16.6	66t	3
FUMBLES/E				31/16				22/12	Орроненко				٠٠.	.0.0	001	•
TOUCHDOV				31				30	PUNTING	NO	YDS	AVG	тв	IN	LG	BLK
Rushing				11				10	Richardson	85	3309	38.9		29	65	2
Passing	,			18				16	RAVENS	87	3309	38.0		29	65	2
Returns				2				4								
rictarris	'							7	Opponents	98	4076	41.6	11	24	69	0
SCORE BY	PERIOD	S 1	2	3	4	ОТ		PTS	PUNT RETURNS		RET	FC	YDS	AVG	LG	TD
RAVENS		29	92	63	119	0		303			42				62	
Opponents		38	77	89	61	0		265	Je. Lewis			9	519	12.4		0
Орронента		30	• • •	03	01	U		200	McAlister		5	1	44	8.8	24	0
SCORING	TD	RU	PA	RT	K/PAT	FG	s	PTS	Lake		1	0	0	0.0	0	0
Stover	0	0	0	0	25/25	30/35	0	115	RAVENS		48	10	563	11.7	62	0
Ismail	7	0	7	0	دعادع	00/00	0	44	Opponents		33	22	183	5.5	30	0
Brookins	5	5	0	0			0	30								
Allen	3	3	0	0			0	18	KICKOFF RETURNS			NO	YDS	AVG	LG	TD
	3	0	3	0			0	18	Je. Lewis			42	1039	24.7	76	0
T. Taylor	2	1	1	0			0	12	Harris			- 11	235	21.4	34	0
Ayanbadejo									Johnson			2	39	19.5	23	0
Sharpe	2	0	2	0			0	12	Bobo			1	11	11.0	11	0
Stokley	2	0	2	0			0	12	Brookins			1	23	23.0	23	0
Cunningham		1	0	0			0	6	RAVENS			57	1347	23.6	76	0
Gash	1	0	1	0			0	6	Opponents			64	1393	21.8	51	0
Grbac	1	1	0	0			0	6	''							
Heap	1	0	1	0			0	6	FIELD GOALS			1-19	20-29	30-39	40-49	50 +
Johnson	1	0	1	0			0	6	Stover			0/0	16/16	9/10	5/9	0/0
Sharper	1	0	0	1			0	6	RAVENS			0/0	16/16	9/10	5/9	0/0
Woodson	1	0	0	1			0	6	Opponents			0/0	7/7	6/11	6/15	0/0
RAVENS	31	11	18	2	25/25	30/35	0	303	''							
Opponents	30	10	16	4	28/28	19/33	0	265	Stover: (46N,37G)(38G)							
									(25G 39G)(31G 33G 30(21/420	2)//16 /	11 NI\/0	60 200	2000	7C 46N	\/AONI\

2-PT. CONVERSIONS: Ismail, RAVENS 1-6; Opponents 0-2

SACKS: Boulware 15.0, McCrary 7.5, Sharper 6.0, R. Lewis 3.5, A. Thomas 3.5, Adams 2.0, Siragusa 2.0, Douglas 1.0, Gregg 1.0, S. Taylor 1.0, Team 1.0, Trapp 1.0, Webster 0.5, RAVENS 44.0, Opponents 40.0

Stover: (46N,37G)(38G)(29G,26G)(26G,25G)(28G)(21G,38G)(49G,28G) (25G,39G)(31G,33G,30G)(42G)(41G,41N)(26G,30G,29G,27G,46N)(48N) (43G,29G,433N,43G)(24G)(21G,20G,38G20G)

Opponents: (20G,43N,46G)(43N,39N,45N)(43G,49G)(46N)(33G,47N) (33G)(40G)(38G,41N,33N,48N,35)(48N,27G)(29G,42G)(38N)(33G,25G) (22G,33G,32N)()(42G,38G,24G,40N)(26G)

PASSING	ATT	COMP	YARDS	COMP%	YDS/ATT	TD	TD%	INT	INT%	LG	SACK/LOST	RATING
Grbac	467	265	3033	56.7	6.49	15	3.2	18	3.9	77t	28/215	71.1
Cunningham	89	54	573	60.7	6.44	3	3.4	2	2.2	30	12/66	81.3
Richardson	1	1	-11	100.0	-11.00	0	0.0	0	0.0	11	0/0	79.2
RAVENS	557	320	3595	57.5	6.45	18	3.2	20	3.6	77t	40/281	72.7
Opponents	555	321	3325	57.8	5.99	16	2.9	16	2.9	90t	45/290	72.8

DEFENSIVE

SPECIAL TEAMS

	ı	FROM C	OAC	HES VIDE	ΕΟ						FROM (COACHES	VIDEO			
PLAYER	TT	SOLO	AS	SACKS	YDS	INT	PD	FF	FR	PLAYER	TT	SOLO	AS	FF	FR	вк
Lewis, Ray	196	130	66	3.5	26	3	13	1	1	Thomas, Adalius	18	14	4	0	0	0
Sharper, Jamie	135	101	34	6	31	0	12	0	1	Mitchell, Anthony	18	12	6	0	0	0
Woodson, Rod	93	70	23	0	0	3	13	1	1	Jackson, Brad	16	9	7	0	1	0
Harris, Corey	91	70	21	0	0	2	12	3	4	Porter, Alvin	14	11	3	1	0	0
Boulware, Peter	82	51	31	15	86.5	0	4	3	1	Trapp, James	12	9	3	0	0	0
McAlister, Chris	69	59	10	0	0	1	11	0	0	Taylor, Shannon	9	8	1	0	0	0
McCrary, Michael	64	42	22	7.5	42.5	1	2	1	0	Hartwell, Edgerton	9	5	4	0	0	0
Starks, Duane	59	52	7	0	0	4	17	2	0	Baxter, Gary	8	8	0	0	0	0
Siragusa, Tony	58	27	31	2	12	0	3	0	0	Ayanbadejo, Obafemi	8	7	1	0	0	0
Adams, Sam	51	28	23	2	16	0	2	1	0	Jones, John	8	7	1	0	0	0
Burnett, Rob	50	28	22	0	0	0	6	0	1	Lake, Carnell	7	4	3	0	0	0
Thomas, Adalius	39	27	12	3.5	32.5	0	8	3	0	Williams, Moe	5	4	1	0	0	0
Lake, Carnell	32	27	5	0	0	0	0	0	1	Starks, Duane	4	4	0	0	0	0
Trapp, James	31	25	6	1	8	1	4	0	0	Harris, Corey	4	3	1	0	0	0
Dalton, Lional	29	15	14	0	0	0	0	0	0	Kight, Danny	2	2	0	0	0	0
Webster, Larry	28	13	15	0.5	1.5	0	0	0	0	Stover, Matt	2	2	0	0	0	0
Jackson, Brad	25	13	12	0	0	0	1	1	0	Maese, Joe	1	1	0	0	0	0
Gregg, Kelly	19	10	9	1	7	0	1	0	0	McAlister, Chris	1	1	0	0	0	1
Mitchell, Anthony	11	9	2	0	0	0	1	0	0	Ricard, Alan	1	1	0	0	0	0
Porter, Alvin	8	8	0	0	0	1	1	0	0	Sharper, Jamie	1	1	0	0	0	0
Taylor, Shannon	5	2	3	1	6	0	0	0	1	Hellestrae, Dale	1	0	1	0	0	0
Douglas, Marques	3	2	1	1	11	0	0	0	0	*McAlister partially deflected	l a FG at F	•	Π 01	U	U	U

TOP THREE

	SOLO		SACKS		FF		FR		PD
130	Ray Lewis	15.0	Peter Boulware	3	Peter Boulware	4	Corey Harris	17	Duane Starks
101	Jamie Sharper	7.5	Michael McCrary	3	Corey Harris	1	7 players tied	13	Ray Lewis
70	2 players tied	6.0	Jamie Sharper	3	Adalius Thomas			13	Rod Woodson

USUAL STARTERS

OF	ENSE	DEFENSE					
87	Qadry Ismail	LDE	90	Rob Burnett			
89	Travis Taylor	LDT	95	Sam Adams			
75	Jonathan Ogden	RDT	98	Tony Siragusa			
64	Edwin Mulitalo	RDE	99	Michael McCrary			
62	Mike Flynn	LLB	58	Peter Boulware			
66	Bennie Anderson	MLB	52	Ray Lewis			
77	Kipp Vickers	RLB	55	Jamie Sharper			
82	Shannon Sharpe	LCB	22	Duane Starks			
18	Elvis Grbac	RCB	21	Chris McAlister			
29	Terry Allen	SS	45	Corey Harris			
32	Sam Gash	FS	26	Rod Woodson			
	87 89 75 64 62 66 77 82 18 29	89 Travis Taylor 75 Jonathan Ogden 64 Edwin Mulitalo 62 Mike Flynn 66 Bennie Anderson 77 Kipp Vickers 82 Shannon Sharpe 18 Elvis Grbac 29 Terry Allen	87 Qadry Ismail LDE 89 Travis Taylor LDT 75 Jonathan Ogden RDT 64 Edwin Mulitalo RDE 62 Mike Flynn LLB 66 Bennie Anderson MLB 77 Kipp Vickers RLB 82 Shannon Sharpe LCB 18 Elvis Grbac RCB 29 Terry Allen SS	87 Qadry Ismail LDE 90 89 Travis Taylor LDT 95 75 Jonathan Ogden RDT 98 64 Edwin Mulitalo RDE 99 62 Mike Flynn LLB 58 66 Bennie Anderson MLB 52 77 Kipp Vickers RLB 55 82 Shannon Sharpe LCB 22 18 Elvis Grbac RCB 21 29 Terry Allen SS 45			

COACHES

Brian Billick, Head Coach; Matt Cavanaugh, Offensive Coordinator/
Quarterbacks; Marvin Lewis, Defensive Coordinator; Jim Colletto,
Offensive Line; Jack Del Rio, Linebackers; Jeff Friday, Strength and
Conditioning; Wade Harman, Tight Ends/Assistant Offensive Line;
Donnie Henderson, Secondary; Milt Jackson, Offensive Assistant;
Chip Morton, Assistant Strength and Conditioning; Mike Nolan, Wide
Receivers; Russ Purnell, Special Teams; Rex Ryan, Defensive Line;
Steve Shafer, Assistant Head Coach/Secondary; Matt Simon, Running
Backs; Mike Smith, Defensive Assistant/Defensive Line; Bennie
Thompson, Special Teams Assistant

RAVENS HONOR ROLL

Pro Bowl: DT Sam Adams (2nd team); WR/KR Jermaine Lewis (2nd team); LB Ray Lewis (starter); OT Jonathan Ogden (starter); TE Shannon Sharpe (2nd team); S Rod Woodson (starter)

All-Pro: DT Sam Adams (PFW, FN, CPFW); WR/KR Jermaine Lewis (PFW, FD, TSN); TE Shannon Sharpe (CPFW); LB Ray Lewis (AP-1st team, SI, PFW, FD, FN, CPFW, TSN); OL Edwin Mulitalo (SI); OT Jonathan Ogden (AP-2nd team, PFW, FD, FN, CPFW, TSN)

Ravens Nest Lineman of the Year: OL Edwin Mulitalo Ravens Roost Extra Effort Award: WR Brandon Stokley

Ravens Roost Unsung Hero: LB Jamie Sharper

Ed Block Courage Award: S Corey Harris

	Reg. Post.		Reg.	Post.
Record	10-6 1-1	When Scoring First	5-2	0-0
vs. AFC Central		When Not Scoring First	5-4	1-1
vs. AFC	8-4 1-1	Positive or Even Turnover Ratio	9-0	1-0
vs. NFC		Negative Turnover Ratio		
Home	6-2 0-0	Winning Penalty Ratio		
Away	4-4 1-1	Losing Penalty Ratio	3-2	0-1
On Grass	10-6 1-1	Overtime	0-0	0-0
Artificial Turf	0-0 0-0	Preseason	1-2	0-0
Outdoors	10-6 1-1	With a 100-Yard Rusher	3-0	1-0
Indoors	0-0 0-0	With a 100-Yard Receiver	1-0	0-0
Leading at Halftime	5-1 1-0	Without a 100-yard Rusher	7-6	0-1
Trailing at Halftime	2-5 0-1	Without a 100-yard Receiver	9-6	1-1
Tied at Halftime	3-0 0-0	When Allowing a 100-Yard Rusher	1-0	0-0
Tied After 3 Quarters	2-0 0-0	When Not Allowing a 100-Yard Rusher	9-6	1-1
Leading After 3 Quarters	5-0 1-0	When Allowing a 100-Yard Receiver	1-2	0-0
Trailing After 3 Quarters	3-6 0-1	When Not Allowing a 100-Yard Receiver	9-4	1-1
Winning Coin Toss	6-2 1-1	With a 300-Yard Passer	0-1	0-0
Losing Coin Toss	4-4 0-0	Without a 300-Yard Passer		
Decided by 8 Points or less	5-2 0-0	When Allowing a 300-Yard Passer	2-2	0-0
Decided by 3 Points or less	3-0 0-0	When Not Allowing a 300-Yard Passer	8-4	1-1

2001 POSTSEASON STATISTICS

RESULTS / WON 1, LO 01/13 01/20		20- 3 10-27	а	t Miami t Pittsbu	ırgh			2,251 3,976	RUSHING Allen Brookins M. Williams T. Taylor			NO 29 14 9	YDS 120 71 29 15	4.1 5.1 3.2 15.0	LG 13 18 9
TEAM STA	TISTICS			RAVENS		OP	POI	NENT	Ayanbadejo			2	8	4.0	5
TOTAL FIR		S		27		011	. 0.	30	Je. Lewis			2	4	2.0	5 5
Rushin		•		12				12	Grbac Grbac			2	3	1.5	4
Passin				13	_			14	Redman			2	-2	-1.0	-1
Penalty	_							4	RAVENS			61	248	4.1	18
	wn: Made/	Att		11/28	3			10/27	Opponents			64	200	3.1	23
3rd Do	wn Pct			39.3	3			37.0	Орронения			0.1	_00	0	
4th Do	wn: Made/	Att		1/	1			0/1	RECEIVING			NO	YDS	AVG	LG
4th Do	wn Pct.			100.0)			0.0	Sharpe			9	79	8.8	27
POSSESSI	ON AVG.			28:35	5		;	31:26	T. Taylor			6	76	12.7	45
TOTAL NE	TYARDS			497	7			448	M. Williams			4	24	6.0	14
Avg. Pe	er Game			248.5	5			224.0	Allen			3	11	3.7	6
Total P	lays			120)			119	Stokley			2	38	19.0	27
Avg. Pe	er Play			4.1	1			3.8	Ismail			2	24	12.0	16
NET YARD	S RUSHIN	G		248	3			200	Gash			1	13	13.0	13
Avg. Pe	er Game			124.0)			100.0	Heap			1	11	11.0	11
Total R				61				64	Ayanbadejo			1	7	7.0	7
NET YARD		G		249	-			248	Brookins			1	3	3.0	3
	er Game			124.5				124.0	RAVENS			30	286	9.5	45
	/Yards Los	st		4/37				5/28	Opponents			27	276	10.2	32t
Gross `				286				276	INTERCEPTIONS			NO	YDS	AVG	LG
	mpletions			55/30				50/27 54.0	Starks			1	26	26.0	26
	etion Pct.			54.5	3			54.0	McAlister			1	18	18.0	18
PUNTS/AV	tercepted			12/40.1				/43.5	RAVENS			2	44	22.0	26
NET PUNT				12/40.				/43.5	Opponents			3	51	17.0	32
PENALTIE:				14/100				11/86	Орронена			·	٠.	11.0	02
FUMBLES/		2T		2/2				6/2	PUNTING	NO	YDS	AVG	TB	IN	LG
TOUCHDO		J1			3			3	Richardson	12	481	40.1	1	1	52
Rushin								2	RAVENS	12	481	40.1	1	1	52
Passin	0				-			1	Opponents	11	479	43.5	2	4	52
Return	_							0							
									PUNT RETURNS		RET	FC	YDS	AVG	LG
SCORE BY	PERIODS	3 1	2	3	4	OT		PTS	Je. Lewis		5	2	102	20.4	88t
RAVENS		0	10	14	6	0		30	RAVENS		5 7	2	102 76	20.4 10.9	88t
Opponents	3	13	10	0	7	0		30	Opponents		,	U	70	10.9	35
SCORING	TD	RU	PA	RT	K/PAT	FG	s	PTS	KICKOFF RETURNS			NO	YDS	AVG	LG
Stover	0	0	0	0	3/3	3/4	0	12	Je. Lewis			6	104	17.3	28
Allen	1	1	0	0	3/3	3/4	0	6	Harris			2	33	16.5	18
Je. Lewis	i	0	0	1			0	6	RAVENS			8	137	17.1	28
T. Taylor	i	0	1	0			0	6	Opponents			8	187	23.4	32
RAVENS	3	1	i	1	3/3	3/4	0	30							
Opponents	-	2	i	Ö	3/3	3/4	Ö	30	FIELD GOALS					30-39	
• • •				-					Stover			0/0	1/1	1/1	1/2
2-PT. CON	VERSIONS	: RAVE	NS 0-0;	Oppon	ents 0-0				RAVENS			0/0	1/1 1/1	1/1 1/2	1/2 1/1
									Opponents			0/0	1/1	1/2	1/1

SACKS: Boulware 1.0, A. Mitchell 1.0, Sharper 1.0, Webster 1.0, Burnett 0.5, A. Thomas 0.5, RAVENS 5.0, Opponents 4.0

Stover: (40N,35G,40G)(26G) **Opponents:** (33G)(21G,35N,46G)

PASSING	ATT	COMP	YARDS	COMP%	YDS/ATT	TD	TD%	INT	INT%	LG	SACK/LOST	RATING
Grbac	55	30	286	54.5	5.20	1	1.8	3	5.5	45	4/37	52.5
RAVENS	55	30	286	54.5	5.20	1	1.8	3	5.5	45	4/37	52.5
Opponents	50	27	276	54.0	5.52	1	2.0	2	4.0	32t	5/28	60.1

DEFENSIVE SPECIAL TEAMS FROM COACHES VIDEO FROM COACHES VIDEO **PLAYER** TT SOLO AS SACKS YDS INT **PLAYER** SOLO вк PD AS FR Sharper, Jamie Porter, Alvin Lewis, Ray Ayanbadejo, Obafemi Woodson, Rod Baxter, Gary Harris, Corey Mitchell, Anthony Webster, Larry Starks, Duane Starks, Duane Harris, Corev Boulware, Peter Hellestrae, Dale Burnett, Rob Siragusa, Tony Ω Jackson, Brad Adams, Sam Richardson, Kyle McAlister, Chris Thomas, Adalius Mitchell, Anthony Hartwell, Edgerton Gregg, Kelly Lake, Carnell Thomas, Adalius Jackson, Brad Dalton, Lional

TD 1 0

TD

TD

BLK

TD

TD

50+ 0/0 **0/0**

RESULTS A	ND ATT	ENDANC	E						RUSHING			NO	YDS	AVG	LG	TD
WON 7, LOS	T 9								J. Lewis			308	1327	4.3	75	6
09/08 L	_	7-10	á	at Carolin	а		70	0,386	C. Taylor			33	122	3.7	17	0
09/15 L	_	0-25	7	Tampa Ba	ay		69	9,304	Blake			39	106	2.7	17	1
09/22				Bye Weel					T. Taylor			11	105	9.5	39	0
09/30 V	V	34-23		Denver			69	9,538	Ricard			14	58	4.1	19t	2
10/06 V	V	26-21	á	at Clevela	and		7	3,688	Heap			4	38	9.5	15	0
10/13 L		20-22		at Indiana				6,174	Stoklev			6	31	5.2	14	0
10/20 V		17-10		Jacksonv				9,173	J. Hunter			1	9	9.0	9	Ō
10/27 L		18-31		Pittsburgh				9,638	Redman			10	8	0.8	6	0
11/03 L		17-20		at Atlanta				8,532	Zastudil			1	-12	-12.0	-12	0
11/10 V		38-27		Cincinnat				9,024	RAVENS			427	1792	4.2	75	9
11/17 L		7-26		at Miami				3,013	Opponents			471	1762	3.7	35t	17
11/24 V		13-12		Tennesse	ιρ.			9.365	Орронена					0.,	001	
12/01 V	-	27-23		at Cincini				4,878	RECEIVING			NO	YDS	AVG	LG	TD
12/08 L	-	25-37		New Orle				9,334	Heap			68	836	12.3	43	6
12/15 V		23-19		at Housto				0.108	T. Taylor			61	869	14.2	64	6
12/13 V	-	13-14		Cleveland				9,348	J. Lewis			47	442	9.4	77t	1
12/29 L		31-34		at Pittsbu				1,961	Stokley			24	357	14.9	35t	2
12/29 L	-	31-34	•	สเ ศาแรมน	igii		0	1,901	C. Taylor			14	129	9.2	20t	2
TEAM STAT	ISTICS			RAVENS		OPI	PON	NENT	T. Jones			11	106	9.6	27	1
TOTAL FIRS	T DOW	NS		261				316	R. Johnson			10	114	11.4	33	1
Rushing				90				95	Ricard			10	60	6.0	17	0
Passing				145				190	Hymes			6	123	20.5	43	0
Penalty				26				31	J. Jones			6	47	7.8	18t	1
3rd Dow	n: Made	/Att		81/215			9	5/236	J. Hunter			5	35	7.0	8	0
3rd Dow	n Pct.			37.7				40.3	RAVENS				3118	11.9	77t	20
4th Dow	n: Made	/Att		7/13				15/21	Opponents			360	3823	10.6	54	16
4th Dow	n Pct.			53.8				71.4	Opponents			300	3023	10.0	34	10
POSSESSIO				27:47			;	32:13	INTERCEPTIONS			NO	YDS	AVG	LG	TD
TOTAL NET				4639				5353	Reed			5	167	33.4	59	0
Avg. Per				289.9				334.6	Williams			3	98	32.7	98t	1
Total Pla				947				1077	A. Mitchell			3	62	20.7	32	0
Avg. Per				4.9				5.0	Trapp			3	26	8.7	11	0
NET YARDS		NG		1792				1762	A. Thomas			2	57	28.5	32	1
Avg. Per				112.0				110.1	Harris			2	11	5.5	11	0
Total Ru				427				471	R. Lewis			2	4	2.0	4	0
NET YARDS		IG		2847				3591				1	18	18.0	18	0
Avg. Per				177.9				224.4	Demps			1	6		6	0
Sacked/		net		41/271				3/232	Boulware			1		6.0	0	0
Gross Ya		731		3118			0,	3823	Baxter				0	0.0		
Att./Com				479/262			E7'	3/360	McAlister			1	0	0.0	0	0
Complet		•		54.7			57.	62.8	Scott			1	0	0.0	0	0
Had Inte				54.7 14				25	RAVENS			25	449	18.0	98t	2
PUNTS/AVE				84/40.5			70	25 8/40.8	Opponents			14	241	17.2	97t	1
									DUNTING	NO	YDS	AVG	ТВ	IN	LG	BLK
NET PUNTIN				84/33.7 101/846				3/34.1 4/874	PUNTING	81	3368	41.6		31	61	DLK 2
PENALTIES							10		Zastudil							
FUMBLES/B		151		34/18				24/6	Stover	1	33	33.0		1	33	0
TOUCHDOW				36				38	RAVENS	84	3401	40.5		32	61	2
Rushing				9				17	Opponents	78	3184	40.8	7	27	69	3
Passing				20				16	DUNT DETUDNE		RET	FC	YDS	AVG	LG	TD
Returns				7				5	PUNT RETURNS			4		7.2	28	
SCORE BY I	PERIOD	S 1	2	3	4	ОТ		PTS	McAlister		17		122			0
RAVENS		53	123	82	58	0		316	Brightful		15	10	241	16.1	95t	1
Opponents		88	110	51	105	Ō		354	Je. Ogden RAVENS		2	0 14	21 384	10.5	19	0
							_		1		34			11.3	95t	1 2
SCORING	TD	RU	PA	RT	K/PAT	FG		PTS	Opponents		40	14	471	11.8	76t	
Stover	0	0	0	0	33/33	21/25	0	96	KICKOFF RETURNS			NO	YDS	AVG	LG	TD
J. Lewis	7	6	1	0			0	42	Brightful			34	701	20.6	54	0
Heap	6	0	6	0			0	38	Tate			17	356	20.0	64	0
T. Taylor	6	0	6	0			0	36	C. Taylor			10	236	23.6	54	0
Ricard	3	2	0	1			0	18				4	105		63	
C. Taylor	2	0	2	0			0	14	J. Hunter R. Johnson					26.3		0
R. Johnson	2	0	1	1			0	12				2	21	10.5	11	0
Stokley	2	0	2	0			0	12	Gash			1	14	14.0	14	0
Blake	1	1	0	0			0	6	Ricard			0	0			0
Brightful	1	0	0	1			0	6	A. Thomas			0	0			0
J. Jones	1	0	1	0			0	6	RAVENS			68	1433	21.1	67	0
T. Jones	1	0	1	0			0	6	Opponents			67	1512	22.6	94t	1
McAlister	1	0	0	1			0	6	EIELD COALS			1.10	20.20	20.20	40.40	EQ.
Reed	1	0	0	1			0	6	FIELD GOALS					30-39		50+
A. Thomas	1	0	0	1			0	6	Stover			0/0	9/9	4/5	7/10	1/1
Williams	1	0	0	1			0	6	Jenkins			0/0	0/0	0/0	0/0	0/1
Jenkins	0	0	0	0	0/0	0/1	0	0	RAVENS			0/0	9/9	4/5	7/10	1/2
RAVENS	36	9	20	7	33/33	21/26	0	316	Opponents			0/0	8/8	10/11	10/11	1/3
Opponents	38	17	16	5	31/32		2	354	Stover:(47N)()(23G,410	2)(400	286 03	C 200	2)//110	51C)/4	evi soc.	(38C)
			-	-				-	Stover: (4/N)()(23G,41C							

2-PT. CONVERSIONS: Heap, C. Taylor RAVENS 2-3; Opponents 2-6

SACKS: Boulware 7.0, Weaver 3.5, Hartwell 3.0, A. Thomas 3.0, Gregg 2.0, Harris 2.0, Kemoeatu 2.0, McCrary 2.0, Team 2.0, Brown 1.5, Demps 1.0, Douglas 1.0, Parker 1.0, Reed 1.0, Trapp 1.0, RAVENS 33.0, Opponents 41.0

PASSING	ATT	COMP	YARDS	COMP%	YDS/ATT
Blake	295	165	2084	55.9	7.06
Redman	182	97	1034	53.3	5.68
Heap	1	0	0	0.0	0.00
Zastudil	1	0	0	0.0	0.00
RAVENS	479	262	3118	54.7	6.51
Opponents	573	360	3823	62.8	6.67

Opponents: (27G,50N)(36G,30G,30G)(40G,57N,44N)()(39G,50G,43G, 25G,38G)(39N,22G)(34G)(23G,40G)(43G,35G)(42G,49G)(32G,37G,40G,21G) (40G)(34G,28G,28G)(41G)()(23G,48G)

TD	TD%	INT	INT%	LG	SACK/LOST	RATING
13	4.4	11	3.7	77t	30/203	77.3
7	3.8	3	1.6	36	11/68	76.1
0	0.0	0	0.0	0	0/0	39.6
0	0.0	0	0.0	0	0/0	39.6
20	4.2	14	2.9	77t	41/ 271	76.5
16	2.8	25	4.4	54	33/ 232	73.4

DEFENSIVE

SPECIAL TEAMS

FROM COACHES VIDEO									FROM COACHES VIDEO							
PLAYER	TT	SOLO	AS	SACKS	YDS	INT	PD	FR	FF	PLAYER	TT	SOLO	AS	FF	FR	BK
Hartwell, Ed	191	125	66	3	18.0	0	7	0	0	Scott, Bart	17	13	4	0	0	0
Baxter, Gary	90	75	15	0	0	1	20	0	0	Williams, Chad	17	12	5	1	0	1
Boulware, Peter	87	63	24	7	57.0	1	4	1	1	Thomas, Adalius	15	11	4	0	0	0
Reed, Ed	86	69	17	1	3.0	5	13	0	1	Taylor, Shannon	14	12	2	0	0	0
Lewis, Ray	85	57	28	0	0	2	2	1	1	Mitchell, Anthony	12	10	2	0	0	0
Gregg, Kelly	84	53	31	2	13.0	0	0	0	0	Trapp, James	12	9	3	0	0	0
Harris, Bernardo	73	47	26	2	23.0	2	4	0	0	Jones, John	10	3	7	0	0	0
Thomas, Adalius	68	38	30	3	20.0	2	11	1	3	Porter, Alvin	9	6	3	0	1	0
Brown, Cornell	67	47	20	1.5	14.0	0	3	0	0	Reed, Ed	8	5	3	0	0	2
McAlister, Chris	67	58	9	0	0	1	24	0	1	Brown, Cornell	7	4	3	0	0	0
Weaver, Anthony	65	43	22	3.5	33.0	0	4	0	1	Demps, Will	6	3	3	0	0	0
Demps, Will	64	51	13	1	2.0	1	7	0	1	Johnson, Ron	3	3	0	0	1	0
Williams, Chad	43	35	8	0	0	3	8	0	1	Maese, Joe	3	2	1	0	1	0
Porter, Alvin	41	36	5	0	0	0	3	0	0	Ricard, Alan	3	2	1	0	0	0
Trapp, James	36	26	10	1	17.0	3	11	0	1	Stover, Matt	3	2		0	0	0
Kemoeatu, Maake		20	12	2	6.0	0	0	0	0	Tate, Robert	3	1	2	0	0	0
Mitchell, Anthony	31	25	6	0	0	3	2	0	0	Harris, Bernardo	0	2	0	0	0	0
Parker, Riddick	29	17	12	1	5.0	0	0	0	2		2	2	0	0	· ·	0
McCrary, Michael	16	10	6	2	6.0	0	1	0	0	Jenkins, J.R.	2	2	0		0	0
Douglas, Marques	15	9	6	1	9.0	0	0	0	0	Perryman, Ray	2	1	1	0	0	0
Nugent, David	15	8	7	0	0	0	0	0	0	Hartwell, Ed	1	0	1	0	0	0
Tate, Robert	14	13	1	0	0	0	2	0	0	Jones, Terry	1	0	1	0	0	0
Taylor, Shannon	14	8	6	0	0	0	0	0	1	Zastudil, Dave	1	1	0	0	0	0
Scott, Bart	5	2	3	0	0	1	0	0	0	Gash, Sam	0	0	0	0	1	0

TOP THREE

	SOLO		SACKS		FF		FR		PD
125	Ed Hartwell	7.0	Peter Boulware	3	Adalius Thomas	1	Peter Boulware	24	Chris McAlister
75	Gary Baxter	3.5	Anthony Weaver	2	Riddick Parker	1	Ray Lewis	20	Gary Baxter
69	Ed Reed	3.0	2 players tied			1	Adalius Thomas	13	Ed Reed

USUAL STARTERS

	OF	ENSE		FENSE	
WR	89	Travis Taylor	DE	98	Anthony Weaver
LT	75	Jonathan Ogden	DT	97	Kelly Gregg
LG	64	Edwin Mulitalo	DE	96	Adalius Thomas
С	62	Mike Flynn		99	Michael McCrary'
RG	66	Bennie Anderson	LOLB	90	Cornell Brown
RT	77	Ethan Brooks	LILB	56	Ed Hartwell
TE	86	Todd Heap	RILB	52	Ray Lewis*
WR	80	Brandon Stokley*		51	Bernardo Harris
	81	Randy Hymes	ROLB	58	Peter Boulware
QB	7	Chris Redman	LCB	21	Chris McAlister
	11	Jeff Blake	RCB	28	Gary Baxter
RB	31	Jamal Lewis	SS	20	Ed Reed
FB	39	Alan Ricard	FS	47	Will Demps
*10				42	Anthony Mitchell

COACHES

Brian Billick, Head Coach; Matt Cavanaugh, Offensive Coordinator; Mike Nolan, Defensive Coordinator; Gary Zauner, Special Teams Coordinator; Mark Asanovich, Assistant Strength and Conditioning; Jim Colletto, Offensive Line; Jeff Friday, Strength and Conditioning; Wade Harman, Tight Ends/Assistant Offensive Line; Donnie Henderson, Secondary; Paul Ricci, Assistant Strength and Conditioning; Rex Ryan, Defensive Line; David Shaw, Quarterbacks/Wide Receivers; Matt Simon, Running Backs; Mike Smith, Linebackers; Bennie Thompson, Special Teams Assistant; Phil Zacharias, Defensive Assistant/Defensive Line

RAVENS HONOR ROLL

Pro Bowl: LB Peter Boulware (2nd team); TE Todd Heap (2nd team); OT Jonathan Ogden (starter)

All-Pro: OT Jonathan Ogden (AP-1st team, PFW, FD-2nd team, TSN)

Comeback Player of the Year: RB Jamal Lewis (FD)

All-Rookie Team: S Ed Reed (PFW), P Dave Zastudii (PFW) Ravens Nest Lineman of Year: DE Adalius Thomas Ravens Roost Extra Effort Award: LB Edgerton Hartwell

Ravens Roost Unsung Hero: NT Kelly Gregg Ed Block Courage Award: OT Ethan Brooks

SEASON TRENDS

Record	When Scoring First	. 5-2
s. AFC North	When Not Scoring First	. 2-7
s. AFC	Positive or Even Turnover Ratio	. 7-1
s. NFC	Negative Turnover Ratio	. 0-8
lome	Winning Penalty Ratio	. 5-3
way	Losing Penalty Ratio	. 1-5
On Grass	Overtime	. 0-0
artificial Turf	Preseason	. 2-2
Outdoors	With a 100-Yard Rusher	. 4-1
ndoors	With a 100-Yard Receiver	. 1-1
eading at Halftime5-1	Without a 100-yard Rusher	. 3-8
railing at Halftime	Without a 100-yard Receiver	. 6-8
ied at Halftime	When Allowing a 100-Yard Rusher	. 2-3
ied After 3 Quarters	When Not Allowing a 100-Yard Rusher	. 5-6
eading After 3 Quarters	When Allowing a 100-Yard Receiver	. 2-1
railing After 3 Quarters	When Not Allowing a 100-Yard Receiver	
Vinning Coin Toss	With a 300-Yard Passer	
osing Coin Toss	Without a 300-Yard Passer	
Decided by 7 Points or less	When Allowing a 300-Yard Passer	
Decided by 3 Points or less	When Not Allowing a 300-Yard Passer	. 5-8

443

RESULTS A									
WON 10, LO							0	0.457	
	L	15-34		t Pittsbu				3,157	
-,	N	33-13		levelan				9,473	
	N	24-10		t San D				2,028	
	L	10-17		ansas (69	9,459	
10/05				ye Wee			_		
	V	26-18		t Arizon				4,193	
	L	26-34		t Cincin	ınati	53,553			
	V	26-6		enver				9,721	
	V	24-17		ackson				9,486	
	L	22-33		t St. Lo				3,085	
		6-9 (OT)		t Miami			73	3,333	
		-41 (OT)		eattle			69	9,477	
	N	44-6		an Frar			69	9,549	
	N	31-13		incinna			69	9,468	
	L	12-20		t Oakla			4	5,398	
	N	35-0	a	t Clevel	land		72	2,548	
12/28 V	V 13	-10 (OT)	Р	ittsburg	jh		7	0,001	
TEAM STAT	POITE			RAVENS	2	OPI		IENT	
TOTAL FIRS		ıc		25		011	0.	248	
Rushing		•••		11:				78	
Passing	•			12				144	
Penalty				2:				26	
	n: Made	Λ++		72/22			60	9/235	
Down P		All		31.			O:	29.4	
	cı. /n: Made/	Λ.							
		All		7/1				5/17	
Down P				63.				29.4	
TOTAL NET				30:1				29:46	
				492				4341	
Per Gan				308.				271.3	
Total Pla				100				1026	
Avg. Pei				4.9		4.2 1536			
NETYARDS		lG		267		1536 96.0			
Avg. Per				167.	96.0 448				
Total Ru		_		55	_				
NET YARDS		G		225				2805	
Avg. Pei				140.				175.3	
	Yards Lo	st		42/26			4.	7/353	
Gross Y				251				3158	
	npletions			415/21			53	1/296	
	tion Pct.			52.				55.7	
	ercepted			19				24	
PUNTS/AVE				91/40.				/40.1	
NET PUNTII				91/34.				/34.7	
PENALTIES				126/97				6/935	
FUMBLES/E		ST		37/1			- 2	29/17	
TOUCHDOV				4				28	
Rushing				18				6	
Passing				10				19	
Returns					7			3	
SCORE BY	PERIOD	S 1	2	3	4	ОТ		PTS	
RAVENS		61	90	84	150	6		391	
Opponents		63	73	77	65	3		281	
SCORING	TD	RU	PA	RT	K/PAT	FG	S	PTS	
Stover	0	0	0	0	35/35	33/38	0	134	
J. Lewis	14	14	0	0			0	84	
Robinson	6	0	6	0			0	36	
Heap	3	0	3	0			0	26	
T. Jones	3	0	3	0			0	18	
Reed	3	0	0	3			0	18	
T. Taylor	3	0	3	0			0	18	
M. Smith	2	2	0	0			0	12	
C. Taylor	2	2	0	0			0	12	
R. Lewis	1	0	0	1			0	6	
McAlister	1	0	0	1			0	6	
Ogden	1	0	1	0			0	6	
Ricard	1	0	0	1			0	6	
Williams	1	0	0	1			0	6	
Richey	0	0	0	0	0/0	1/2	0	3	
RAVENS	41	18	16	7	35/35	34/40	0	391	
Opponents	28	6	19	3	27/27	28/31	0	281	

2-PT. CONVERSIONS: Heap 4, RAVENS 4-6; Opponents 1-1

SACKS: Suggs 12.0, Boulware 8.5, Weaver 5.0, Douglas 4.5, A. Thomas 4.0, Gregg 3.0, Hartwell 3.0, R. Lewis 1.5, Baxter 1.0, C. Brown 1.0, Kemoeatu 1.0, Reed 1.0, Slaughter LG 1.0, Williams 1.0, Knight 0.5 RAVENS 47.0, Opponents 42.0

RUSHING J. Lewis C. Taylor Ricard Wright Boller T. Taylor M. Smith Heap Redman RAVENS Opponents			NO 387 63 19 28 30 11 9 3 2 552 448	YDS 2066 276 79 73 62 62 31 21 4 2674 1536	5.3 4.4 4.2 2.6 2.1 5.6 3.4 7.0 2.0 4.8 3.4	82t 32 30 17 15 16 11t 9 4 82t 36	TD 14 2 0 0 0 0 2 0 18 6
RECEIVING Heap T. Taylor Robinson J. Lewis C. Taylor T. Jones Sanders Ricard R. Johnson Ogden Boller Ward RAVENS Opponents			NO 57 39 31 26 20 19 14 9 1 0 0 217 296	YDS 693 632 451 205 132 159 170 62 12 1 0 0 2517 3158	AVG 12.2 16.2 14.5 7.9 6.6 8.4 12.1 6.9 12.0 1.0	LG 33t 73t 50t 26 23 25 44 15 12 1t 0 0 73t 82t	TD 3 3 6 0 0 0 1 0 16 19
INTERCEPTIONS Reed R. Lewis McAlister Baxter Demps Williams Hartwell Suggs RAVENS Opponents			NO 7 6 3 2 1 1 1 24 19	YDS 132 99 93 41 57 52 26 11 511 269	AVG 18.9 16.5 31.0 13.7 28.5 52.0 26.0 11.0 21.3 14.2	LG 54t 37 83t 34 54 52t 26 11 83t 45	TD 1 1 1 0 0 1 0 4 0
PUNTING Zastudil Boller Stover RAVENS Opponents	NO 89 1 1 91 105	YDS 3649 29 34 3712 4211	41.0 29.0 34.0 40.8 40.1	8 0 1 1 9	IN 21 0 0 21 28	67 29 34 67 68	BLK 0 0 0 0 0 2
PUNT RETURNS Brightful Reed Ward RAVENS Opponents		45 5 3 53 42	FC 20 3 0 23 18	351 33 26 410 354	7.8 6.6 8.7 7.7 8.4	LG 44 19 16 44 44	TD 0 0 0 0
KICKOFF RETURNS Brightful C. Taylor M. Smith A. Thomas Walls Ward RAVENS Opponents				7DS 716 448 17 21 0 20 1222 1495		20 75	TD 0 0 0 0 0 0 0 0
FIELD GOALS Stover Richey RAVENS Opponents	040	00/222	0/0 0/0 0/0 0/0	16/16 0/0 16/16 9/9	6/6 0/0 6/6 5/6	11/14 13/14	50+ 0/2 1/2 1/4 1/2

 $\label{eq:Stover: ()(45N,20G,40G,21G)(49G)(29G)(31G,22G,29G,37G)(25G)(45N,25G,39G,22G,29G)(23G,32G,23G)(41G,25G,41G)(39G,45G)(21G,40G,42G)(28G,47G,41G)(22G)(32G,28G,50N)(46N)(46G,52N,47G)\\ \textbf{Richey:}()(56G)()()()()()()()()()()()()()(51N)\\ \end{array}$

Opponents: (29G,31G)(44G,35G)(24G,50N)(46G)(46G)(44G,37G)(28G, 22G)(24G)(49G,46G,48G,27G)(23G,52G,48N,43G)(45G,46G)(48G,40G) (25G,38G)(37G,23G)(37N)(42G)

PASSING	ATT	COMP	YARDS	COMP%	YDS/ATT	TD	TD%	INT	INT%	LG	SACK/LOST	RATING
Boller	224	116	1260	51.8	5.63	7	3.1	9	4.0	73t	17/92	62.4
Wright	178	94	1199	52.8	6.74	9	5.1	8	4.5	64	19/125	72.3
Redman	13	7	58	53.8	4.46	0	0.0	2	15.4	16	6/45	26.0
RAVENS	415	217	2517	52.3	6.07	16	3.9	19	4.6	73t	42/262	64.7
Opponents	531	296	3158	55.7	5.95	19	3.6	24	4.5	82t	47/353	66.4

DEFENSIVE FROM COACHES VIDEO

SPECIAL TEAMS

BK 1 0
1 0
0
0
0
0
0
0
0
0
0
0
0
0
0
0
0
0
0
0
0
0
2

TOP THREE

	SOLO		SACKS		FF		FR		PD
160	Ray Lewis	12.0	Terrell Suggs	6	Adalius Thomas	4	Terrell Suggs	19	Ed Reed
89	Ed Hartwell	8.5	Peter Boulware	3	Peter Boulware	2	Ray Lewis	16	Gary Baxter
88	Gary Baxter	5.0	Anthony Weaver	2	3 players tied	2	Anthony Weaver	16	Chris McAlister

USUAL STARTERS

COACHES

OF	FENSE		FENSE	
89	Travis Taylor	DE	98	Anthony Weaver
82	Terry Jones		97	Kelly Gregg
75	Jonathan Odden		94	Marques Douglas
64		LOLB	96	Adalius Thomas*
			90	Cornell Brown
		LILB	56	Ed Hartwell
		RILB	52	Ray Lewis
		ROLB	58	Peter Boulware
		LCB	21	Chris McAlister
		RCB	26	Corey Fuller
2			28	Gary Baxter
31	Jamal Lewis	SS	20	Ed Řeed
39	Alan Ricard	FS	28	Gary Baxter
			47	Will Demps
	89 82 75 64 62 66 77 86 8 2	82 Terry Jones 75 Jonathan Ogden 64 Edwin Mulitalo 62 Mike Flynn 66 Bennie Anderson 77 Orlando Brown 86 Todd Heap 8 Kyle Boller 2 Anthony Wright 31 Jamal Lewis	89 Travis Taylor DE 82 Terry Jones NT 75 Jonathan Ogden DE 64 Edwin Mulitalo LOLB 62 Mike Flynn LILB 66 Bennie Anderson RILB 77 Orlando Brown ROLB 86 Todd Heap LCB 8 Kyle Boller RCB 2 Anthony Wright SCB 31 Jamal Lewis SS	89 Travis Taylor DE 98 82 Terry Jones NT 97 75 Jonathan Ogden DE 94 64 Edwin Mulitalo LOLB 96 62 Mike Flynn LILB 56 66 Bennie Anderson RILB 52 77 Orlando Brown ROLB 58 86 Todd Heap LCB 21 8 Kyle Boller RCB 26 2 Anthony Wright 28 31 Jamal Lewis SS 20 39 Alan Ricard FS 28

Brian Billick, Head Coach; Matt Cavanaugh, Offensive Coordinator; Mike Nolan, Defensive Coordinator; Gary Zauner, Special Teams Coordinator; Jim Colletto, Offensive Line; Jeff Friday, Strength and Conditioning; Wade Harman, Tight Ends/Offensive Line; Donnie Henderson, Secondary; Mike Pettine, Coaching Assistant/Quality Control; Paul Ricci, Assistant Strength and Conditioning; Rex Ryan, Defensive Line; David Shaw, Quarterbacks/Wide Receivers; Matt Simon, Running Backs; Mike Singletary, Linebackers; Bennie Thompson, Special Teams Assistant; Dennis Thurman, Assistant Defensive Backs; Phil Zacharias, Defensive Assistant/Outside Linebackers

RAVENS HONOR ROLL

AP Offensive Player of the Year: RB Jamal Lewis AP Defensive Player of the Year: LB Ray Lewis AP Defensive Rookie of the Year: LB Terrell Suggs

Pro Bowl: LB Peter Boulware (2nd team), TE Todd Heap (2nd team), RB Jamal Lewis (starter), LB Ray Lewis (starter), CB Chris McAlister (starter), T Jonathan Ogden (starter), S Ed Reed (starter), LB Adalius Thomas (ST)

All-Pro: LB Peter Boulware (FD-2nd team), TE Todd Heap (AP-2nd team, FD-2nd team), RB Jamal Lewis (AP-1st team, FD-1st tea

Pro Football Weekly Most Valuable Player: RB Jamal Lewis
Pro Football Weekly Defensive Most Valuable Player: LB Ray Lewis

Pro Football Weekly Defensive Rookie of the Year: LB Terrell Suggs

Pro Football Weekly All-Rookie Team: LB Terrell Suggs
Pro Football Weekly All-AFC: RB Jamal Lewis, T Jonathan Ogden, LB Ray Lewis, S Ed Reed, LB Adalius Thomas (ST)

Football Digest Defensive Player of the Year: LB Ray Lewis

Football Digest Assistant Coach of the Year: Defensive Coordinator Mike Nolan

Ravens Nest Lineman of the Year: DE Anthony Weaver Ravens Roost Extra Effort Award: NT Kelly Gregg Ravens Roost Unsung Hero: LB Edgerton Hartwell Ed Block Courage Award: DE Marques Douglas

Record	When Scoring First	5-
vs. AFC North	When Not Scoring First	
vs. AFC	Positive or Even Turnover Ratio	10-0
vs. NFC	Negative Turnover Ratio	0-6
Home	Winning Penalty Ratio	5-4
Away	Losing Penalty Ratio	5-2
On Grass	Overtime	1-1
Artificial Turf	Preseason	
Outdoors	With a 100-Yard Rusher	8-4
Indoors	With a 100-Yard Receiver	2-
Leading at Halftime	Without a 100-yard Rusher	2-
Trailing at Halftime	Without a 100-yard Receiver	8-
Tied at Halftime	When Allowing a 100-Yard Rusher	1-
Tied After 3 Quarters	When Not Allowing a 100-Yard Rusher	9-
Leading After 3 Quarters	When Allowing a 100-Yard Receiver	
Trailing After 3 Quarters	When Not Allowing a 100-Yard Receiver	
Winning Coin Toss	With a 300-Yard Passer	
Losing Coin Toss	Without a 300-Yard Passer	
Decided by 7 Points or less	When Allowing a 300-Yard Passer	
Decided by 3 Points or less	When Not Allowing a 300-Yard Passer	9-

2003 POSTSEASON STATISTICS

RESULTS AND ATTEN WON 0, LOST 1 01/03 L	DANCE 17-20	Tenness	ee		69	9,452	RUSHIN J. Lewis Wright RAVEN					NO 14 2 16	YDS 35 19 54	2.5 9.5 3.4	LG 8 11 11	TD 0 0 0 0
TEAM STATISTICS		RAVENS		OP	PON	NENT	Oppone					40	165	4.1	16	1
TOTAL FIRST DOWNS		1	_			16										
Rushing			1			10	RECEIV					NO	YDS	AVG	LG	TD
Passing		1				6	T. Taylor	1				7	82	11.7	30	0
Penalty			0			0	Heap					6	80	13.3	35t	1
3rd Down: Made/At	t	3/1				6/15	C. Taylo					2	19	9.5	16	0
3rd Down Pct.		25.				40.0	T. Jones					2	16	8.0	9	0
4th Down: Made/At	t	0/				0/0	J. Lewis					2	4	2.0	6	0
4th Down Pct.		0.				0.0	Robinso					1	13	13.0	13	0
POSSESSION AVG.		24:5			:	35:08	RAVEN	S				20	214	10.7	35t	1
TOTAL NET YARDS		25	5			324	Oppone	ents				14	159	11.4	49t	1
Avg. Per Game		255.	0		;	324.0										
Total Plays		5	5			63	INTERC	EPTIONS				NO	YDS	AVG	LG	TD
Avg. Per Play		4.	6			5.1	Demps					1	56	56.0	56t	1
NET YARDS RUSHING		5	4			165	Reed					1	23	23.0	23	0
Avg. Per Game		54.	0			165.0	McAliste	er				1	0	0.0	0	0
Total Rushes		1	6			40	RAVEN	S				3	79	26.3	56t	1
NET YARDS PASSING		20				159	Oppone	ents				2	1	0.5	1	0
Avg. Per Game		201.				159.0										
Sacked/Yards Lost		2/1				0/0	PUNTIN	IG	1	OV	YDS	AVG	TB	IN	LG	BLK
Gross Yards		21				159	Zastudil			8	390	48.8	0	0	56	0
Att./Completions		37/2				23/14	RAVEN	S		8	390	48.8	0	0	56	0
Completion Pct.		54.				60.9	Oppone	ents		6	268	44.7	0	4	63	0
Had Intercepted			2			3										
PUNTS/AVERAGE		8/48.			6	6/44.7		RETURNS			RET	FC	YDS	AVG	LG	TD
NET PUNTING AVG.		8/40.				6/44.3	Brightfu				2	2	2	1.0	2	0
PENALTIES/YARDS		8/7			٠	6/55	RAVEN	S			2	2	2	1.0	2	0
FUMBLES/BALL LOST	-	1/				0/0	Oppone	ents			6	1	70	11.7	17	0
TOUCHDOWNS			2			2										
			2			1		FF RETUR	NS			NO	YDS	AVG	LG	TD
Rushing			1			1	Brightfu					2	34	17.0	26	0
Passing							C. Taylo	r				2	45	22.5	26	0
Returns			1			0	RAVEN	S				4	79	19.8	26	0
SCORE BY PERIODS	1 :	2 3	4	ОТ		PTS	Oppone	ents				4	61	15.3	24	0
RAVENS		3 0	7	0		17										
Opponents		0 7	6	0		20	FIELD (GOALS						30-39		50+
Opponents	,	,	0	U		20	Stover					0/0	0/0	0/0	1/1	0/0
SCORING TD	RU PA	A RT	K/PAT	FG	S	PTS	RAVEN					0/0	0/0	0/0	1/1	0/0
Demps 1		0 1			0	6	Oppone	ents				0/0	0/0	0/0	2/2	0/0
Heap 1		1 0			0	6	۱	(100)								
Stover 0	-	0 0	2/2	1/1	0	5	Stover:	` '								
RAVENS 2	•	1 1	2/2	1/1	Õ	17	Oppone	ents: (45G	,46G)							
Opponents 2	-	1 0	2/2	2/2	0	20										
2-PT. CONVERSIONS:				_,_	·											
SACKS: RAVENS 0.0, 0	Opponents	2.0														
PASSING ATT	COMP	YARDS	COMP%	,	YDS	/ATT	TD	TD%	INT	IN	IT%	LG	SAC	K/LOS1	г в	ATING
Wright 37	20	214	54.1			5.78	1	2.7	2		5.4	35t		2/13	3	57.7
RAVENS 37	20	214	54.1			5.78	1	2.7	2		5.4	35t		2/13		57.7
Opponents 23	14	159	60.9			6.91	1	4.3	3		13.0	49t		0/0		56.5
••																

	D	EF	Εľ	VSI	VΕ					SP	ECI	AL T	EAI	MS		
		FROM C	COAC	CHES VID	EO						FROM	COACHES	VIDEO			
PLAYER	TT	SOLO	AS	SACKS	YDS	INT	PD	FF	FR	PLAYER	TT	SOLO	AS	FF	FR	вк
Lewis, Ray	18	12	6	0	0	0	0	0	0	Smith, Musa	4	2	2	0	0	0
Douglas, Marques	10	7	3	0	0	0	0	0	0	Morrow, Harold	3	1	2	0	0	0
Hartwell, Ed	10	7	3	0	0	0	0	0	0	Brightful, Lamont	1	1	0	0	0	0
Demps, Will	8	7	1	0	0	1	1	0	0	Brown, Cornell	1	1	0	0	0	0
Gregg, Kelly	6	2	4	0	0	0	0	0	0	Demps, Will	1	1	0	0	0	0
Weaver, Anthony	6	5	1	0	0	0	0	0	0	Jones, Terry	1	1	0	0	0	0
Baxter, Gary	5	5	0	0		0	0	0	0	Knight, Tom	1	1	0	0	0	0
McAlister, Chris	3	3	0	0		1	2	0	0	Maese, Joe	1	1	0	0	0	0
Parker, Riddick	3	3	0	0	0	0	0	0	0	Mughelli, Ovie	,	4	0	0	0	0
Reed, Ed	3	3	0	0	0	1	2	0	0			!		-	-	-
Brown, Cornell	2	2	0	0	0	0	0	0	0	Scott, Bart	1	1	0	0	0	0
Kemoeatu, Maake	2	2	0	0	0	0	0	0	0	Franklin, Aubrayo	1	1	0	0	0	0
Suggs, Terrell	2	1	1	0	0	0	0	0	0							
Johnson, Jarret	1	0	1	0	0	0	0	0	0							
Knight, Tom	1	1	0	0	0	0	0	0	0							
Williams, Chad	1	1	0	0	0	0	0	0	0							

RESULTS			NDANC	•						RUSHING				NO	YDS	AVG	LG	TD
WON 9, LO 09/12	JSI / L		3-20		at Clevela	and		7	3,068	J. Lewis				235	1006	4.3	75t	7
09/12	W		30-13		Pittsburg				9.859	C. Taylor				160	714	4.5	47	2
09/26	W		23-9		at Cincin				5,575	Boller				53	189	3.6	19	1
10/04	ï		24-27		Kansas C				9,827	White				27	82	3.0	16	0
10/10	w		17-10		at Washir				0,287	White				14	62	4.4	16	0
10/17	••				Bye Wee			•	0,20.	M. Smith				12	48	4.0	13	0
10/24	W		20-6		Buffalo			6	9,809	Ricard				10	36	3.6	14	0
10/31	Ľ		10-15		at Philad	elphia			37,715	Sams				4	19	4.8	8	1
11/07	W		27-13		Cleveland				9,781	K. Johnson				1	0	0.0	0	0
11/14	W	20-1	17 (OT)		at New Yo				7,826	Stewart				1	-1	-1.0	-1	0
11/21	W		30-10		Dallas				9,924	Sanders				1	-10	-10.0	-10	0
11/28	L		3-24	а	at New E	ngland			8,756	RAVENS				491	2063	4.2	75t	11
12/05	L		26-27		Cincinnat			6	9,695	Opponents				469	1681	3.6	35t	9
12/12	W		37-14	N	New York	Giants		6	9,856									
12/19	L		10-20	а	at Indiana	apolis		5	57,240	RECEIVING				NO	YDS	AVG	LG	TD
12/26	L		7-20	а	at Pittsbu	rgh		6	4,227	K. Johnson				35	373	10.7	35	1
1/2/05	W		30-23	N	∕liami			6	9,843	T. Taylor				34	421	12.4	47	0
	TIOT!				ENG		0.0			C. Taylor				30	184	6.1	23	0
TEAM STA					RAVENS		OP	POI	NENT	Heap				27	303	11.2	37	3
TOTAL FIF		OWNS	5		260				273	Hymes				26	323	12.4	57t	2
Rushir	•				103				88	Wilcox				25	219	8.8	20	1
Passir					135				158	Moore				24	293	12.2	52	4
Penalt		Anda/A			22 81/231			7	27 5/218	Jones				20	152	7.6	19	1
3rd Do 3rd Do			ALL		35.1			- /	34.4	Ricard				11	39	3.5	8	0
4th Do					4/15				2/8	J. Lewis				10	116	11.6	46	0
4th Do			···		26.7				25.0	Dinkins				9	94	10.4	18	1
POSSESS					29:36				30:24	White				6	21	3.5	12	0
TOTAL NE					4375			•	4803	White				2	4	2.0	6	0
Avg. P					273.4				300.2	M. Smith				2	31	15.5	25	0
Total F					991				1009	Darling				2	5	2.5	4	0
Avg. P		ŧγ			4.4				4.8	Sams				1	2	2.0	2	0
NET YARD			G		2063	3			1681	RAVENS				258	2559	9.9	57t	13
Avg. P	er Ga	me			128.9)			105.1	Opponents				276	3386	12.3	76t	14
Total F	Rushe	S			491				469	· · ·								
NET YARD	S PAS	SSING	ì		2312	2			3122	INTERCEPTI	IONS			NO	YDS	AVG	LG	TD
Avg. P	er Ga	me			144.5	5			195.1	Reed				9	358	39.8	106t	1
Sacke	d/Yard	ds Los	t		35/247	7		3	9/264	Williams				3	156	52.0	94	1
Gross	Yards	;			2559				3386	Sanders				3	87	29.0	48t	1
Att./Co	mple	tions			465/258			50	1/276	McAlister				1	51	51.0	51t	1
Comp	letion	Pct.			55.5				55.1	Baxter				1	33	33.0	33	0
Had Ir					11				21	Thomas				1	8	8.0	8	0
PUNTS/AV					97/40.6				1/40.1	J. Johnson				1	6	6.0	6t	1
NET PUNT					97/34.6				1/33.1	Weaver				1	1	1.0	1	0
PENALTIE			_		94/894				1/798	Demps				1	0	0.0	0	0
FUMBLES			1		26/12				23/13	RAVENS				21	700	33.3	106t	5
TOUCHDO		•			33				27	Opponents				11	172	15.6	71	0
Rushir					11				9 14									
Passir Returr					13				4	PUNTING	NO	YDS	AVG	NET		IN	LG	BLK
Hetun	15				-	,			4	Zastudil	73	2948	40.4	34.6		26	61	0
SCORE B	/ PER	RIODS	1	2	3	4	ОТ		PTS	Murphy	18	777	43.2	36.6		6	54	0
RAVENS			63	89	75	87	3		317	Stewart	5	177	35.4	31.2		2	42	0
OPPONEN	ITS		46	59	57	106	Ō		268	Stover	1	33	33.0	13.0		0	33	0
										RAVENS	97	3935	40.6	34.6	15	34	61	0
SCORING	1	ΓD	RU	PA	RT	K/PAT	FG	S		Opponents	94	3767	40.1	33.1	2	24	59	0
Stover		0	0	0	0	30/30	29/32	0	117	PUNT RETUI	RNS		RET	FC	YDS	AVG	LG	TD
J. Lewis		7	7	0	0			0	42	Sams			55	12	575	10.5	78t	2
Moore		4	0	4	0			0	26	Sanders			5	0	41	8.2	23	0
Heap		3	0	3	0			0	18	RAVENS			60	12	616	10.3	23 78t	2
Sams		3	1	0	2			0	18	Opponents			36	21	281	7.8	18	0
Hymes		2	0	2	0			0	12				50	-1				
McAlister		2	0	0	2			0	12	KICKOFF RE	TURNS			NO	YDS	AVG	LG	TD
Reed		2	0	0	2			0	12	Sams				59	1251	21.2	64	0
C. Taylor		2	2	0	0			0	12	White				4	99	24.8	44	0
Boller		1	1	0	0			0	6	Dinkins				1	7	7.0	7	0
Dinkins		1	0	1	0			0	6	J. Johnson				1	6	6.0	6	0
J. Johnson		1	0	0	1			0	6	RAVENS				61	1264	20.7	64	0
K. Johnson	ı	1	0	1	0			0	6	Opponents				65	1509	23.2	95t	2
Jones Sandors		1	0	1	0			0	6	FIELD GOAL	.s			1-19	20-29	30-39	40-49	50+
Sanders Wilcox		1	0	0 1	1 0			0	6 6	Stover				2/2	9/9	7/8	9/10	2/3
Williams		1	0	0	1			0	6	RAVENS				2/2	9/9	7/8	9/10	2/3
RAVENS		33	11	13	9	30/30	29/32	0	317	Opponents					13/13	3/4	8/10	1/3
Opponent		33 27	9	14	4	24/24	26/31	1	268)(35C 97)	3 3401	216\/50			50N 10		VAAC
Shhouelit			,	177	-	27/24	20/31	•	200	Stover: (42G) 39G,43G,36G								
2-PT. CON	VERS	SIONS	: Moore,	RAVE	NS 1-3, (Opponer	nts 1-3			(42G,31B)(44				_00,22	_0,000	,, ,, ,,((100,44C	,,_1 G)
SACKS: S	uaae '	10 5 T	homae	R D Do	unlae 5 l	5 Weave	r40 De	mn	e 2 5	Opponents:	(37G 250	///ARNI/	20G 470	3 26G	1//20	3861/26	G)/24G	21G)

SACKS: Suggs 10.5, Thomas 8.0, Douglas 5.5, Weaver 4.0, Demps 2.5, Baxter 2.0, Reed 2.0, Williams 2.0, Gregg 1.5, R. Lewis 1.0, RAVENS 39.0, Opponents 35.0

Opponents: (37G,25G)(48N)(29G,47G,26G)(42G,38G)(26G)(24G,21G) (20G,41G,43G)(50G,29G)(20G)(19G,41N)(28G,40G,48G)(53N,41G,24G) ()(24G,33G,33N)(23G,40G)(53N)

PASSING	ATT	COMP	YARDS	COMP%	YDS/ATT	TD	TD%	INT	INT%	LG	SACK/LOST	RATING
Boller	464	258	2559	55.6	5.52	13	2.8	11	2.4	57t	35/247	70.9
Hymes	1	0	0	0.0	0.00	0	0.0	0	0.0	0	0/0	39.6
RAVENS	465	258	2559	55.5	5.50	13	2.8	11	2.4	57t	35/247	70.7
Opponents	501	276	3386	55.1	6.76	14	2.8	21	4.2	76t	39/264	68.0

DEFENSIVE

SPECIAL TEAMS

FROM COACHES VIDEO											
PLAYER	TT	SOLO	AS	SACKS	YDS	INT	YDS	PD	FF	FR	PLAYER
Lewis, Ray	200	122	78	1	9	0	0	3	1	2	Morrow, Hard
Hartwell, Ed	141	83	58	0	0	0	0	0	1	0	Scott, Bart
Douglas, Marques		47	45	5.5	37.5	0	0	2	1	0	Thomas, Ada
Gregg, Kelly	89	54	35	1.5	5.5	0	0	.2	1	1	Williams, Ch
Reed, Ed	89	80	9	2	28	9	358	17	3	2	Brown, Corn
Baxter, Gary	86	78	8	2	8	1	33	14	2	0	
Demps, Will	86	72	14	2.5	23.5	1	0	8	2	2	Slaughter, T.
Thomas, Adalius	80	48	32	8	28	1	8	5	4	0	Smith, Musa
Suggs, Terrell Weaver, Anthony	72 61	48 35	24 26	10.5 4	83.5 23	0	0	1 5	1	2	Wilcox, Danie
Kemoeatu, Maake		27	21	0	23	0	0	0	0	0	Fuller, Corey
McAlister, Chris*	44	38	6	0	0	1	51	8	0	2	Taylor, Chest
Williams, Chad	32	31	1	2	18	3	158	6	0	0	Walls, Ray
Johnson, Jarret	30	17	13	0	0	1	6	1	0	1	Green, Rod
Fuller, Corey	14	13	1	0	Ö	Ö	0	Ö	0	Ö	Demps, Will
Walls, Ray	12	10	2	0	0	0	0	2	0	0	Dinkins, Dari
Brown, Cornell	10	6	4	0	0	0	0	0	0	0	White, Jame
Sanders, Deion	9	8	1	0	0	3	87	7	0	0	Maese, Joe
Franklin, Aubrayo		3	4	0	0	0	0	1	0	0	
Slaughter, T.J.	7	4	3	0	0	0	0	0	0	0	Mughelli, Ov
Scott, Bart	5	3	2	0	0	0	0	0	0	0	Sams, B.J.
Edwards, Dwan	4	1	3	0	0	0	0	0	0	0	Hartwell, Ed
Green, Roderick	1	1	0	0	0	0	0	0	0	0	Richey, Wad
	219	829	390		264.0	21	700	82	16	13	Totals
* McAlister recovered	an Ed	Heed fur	nbie vs	s. Cin. (12/5) aπer F	reed ii	ntercep	ted a	pass		

	FROM (COACHES	VIDEO			
PLAYER	TT	SOLO	AS	FF	FR	BK
Morrow, Harold	21	15	6	0	0	0
Scott, Bart	17	10	7	0	1	0
Γhomas, Adalius	16	15	1	0	0	0
Nilliams, Chad	14	10	4	0	0	0
Brown, Cornell	8	6	2	0	0	0
Slaughter, T.J.	8	7	1	1	0	0
Smith, Musa	8	8	0	0	0	0
Nilcox, Daniel	8	8	0	0	0	0
Fuller, Corey	7	5	2	0	0	0
Taylor, Chester	7	6	1	0	0	0
Nalls, Ray	7	5	2	0	1	0
Green, Rod	5	4	1	0	0	0
Demps, Will	4	4	0	0	0	0
Dinkins, Darnell	3	2	1	0	0	0
Nhite, Jamel	3	3	0	0	0	0
Maese, Joe	2	2	0	0	0	0
Mughelli, Ovie	2	2	0	0	0	0
Sams, B.J.	2	2	0	0	0	0
Hartwell, Ed	1	0	1	0	1	0
Richey, Wade	1	1	0	0	0	0
Totals	144	115	29	1	3	0

TOP THREE

	SOLO		SACKS		FF		FR		PD
122	Ray Lewis	10.5	Terrell Suggs	4	Adalius Thomas	2	5 tied	17	Ed Reed
83	Ed Hartwell	8.0	Adalius Thomas	3	Ed Reed	1	3 tied	14	Gary Baxter
80	Ed Reed	5.5	Marques Douglas	2	2 tied			8	2 tied

USUAL STARTERS

\sim	\frown	ж.	\frown	CC	-
C	Ų,	н			Э.

		OFFENSE			DEFENSE
WR	89	Travis Taylor	DE	98	Anthony Weaver
LT	75	Jonathan Ogden	NT	97	Kelly Gregg
LG	64	Edwin Mulitalo	DE	94	Marques Douglas
С	62	Casey Rabach	LOLB	55	Terrell Suggs
RG	66	Bennie Anderson	LILB	56	Edgerton Hartwel
RT	78	Orlando Brown	RILB	52	Ray Lewis
TE	86	Todd Heap	ROLB	96	Adalius Thomas
	82	Terry Jones	LCB	21	Chris McAlister
WR	80	Randy Hymes	RCB	28	Gary Baxter
QB	7	Kyle Boller	SS	20	Ed Reed
RB	31	Jamal Lewis	FS	47	Will Demp
FB	39	Alan Ricard			

Brian Billick, Head Coach; Matt Cavanaugh, Offensive Coordinator; Mike Nolan, Defensive Coordinator; Gary Zauner, Special Teams Coordinator; Jim Fassel, Senior Consultant/Offense; Jim Colletto, Offensive Line; Jedd Fisch, Offensive Assistant; Jeff FitzGerald, Outside Linebackers; Jeff Friday, Strength and Conditioning; Wade Harman, Tight Ends/Asst. Offensive Line; Johnnie Lynn, Secondary; Mike Pettine, Defensive Assistant; Paul Ricci, Asst. Strength and Conditioning; Rex Ryan, Defensive Line; David Shaw, Wide Receivers; Mike Singletary, Inside Linebackers; Matt Simon, Running Backs; Bennie Thompson, Special Teams Assistant; Dennis Thurman, Secondary; Phil Zacharias, Defensive Assistant

RAVENS HONOR ROLL

Pro Bowl: LB Ray Lewis (starter), CB Chris McAlister (starter), T Jonathan Ogden (starter), S Ed Reed (starter), LB Terrell Suggs

AP Defensive Player of the Year: S Ed Reed

All-Pro: LB Ray Lewis (AP-1st team, FD-1st team, PFW, SI, TSN), CB Chris McAlister (AP-2nd team, FD-1st team, PFW),

T Jonathan Ogden (AP-2nd team, PFW, FD-1st team, SI, TSN), S Ed Reed (AP-1st team, FD-2nd team, SI, TSN)

Pro Football Weekly Defensive Most Valuable Player: S Ed Reed
Pro Football Weekly All-AFC: RB Jamal Lewis, T Jonathan Ogden, LB Ray Lewis, S Ed Reed, LB Adalius Thomas (ST)

Football Digest Defensive Player of the Year: S Ed Reed

Football Digest Assistant Coach of the Year: Defensive Coordinator Mike Nolan

NFL Players of the Month/Week: RS B.J. Sams (Oct.) – Special Teams, S Ed Reed (Nov.) – Defense, CB Deion Sanders (Week 7) – Defense, S Ed Reed (Week 9) – Defense, QB Kordell Stewart (Week 10) – Special Teams, QB Kyle Boller (Week 14) – Offense

Ravens Nest Lineman of the Year: DT Ma'ake Kemoeatu

Ravens Roost Extra Effort Award: QB Kyle Boller Ravens Roost Unsung Hero: C/G Casey Rabach Ed Block Courage Award: T Orlando Brown

1100014
vs. AFC North
vs.AFC
vs. NFC
Home
Away
On Grass
On Artificial Turf
Outdoors
Indoors
Leading at Halftime6-1
Trailing at Halftime
Tied at Halftime
Leading After 3 Quarters
Tied After 3 Quarters
Trailing After 3 Quarters
Winning Coin Toss
Losing Coin Toss
Decided by 7 Points or Less
Decided By 3 Points or Less

When Scoring First3-
When Not Scoring First 6-
Positive or Even Turnover Ratio 8-
Negative Turnover Ratio
Winning or even Penalty Ratio
Losing Penalty Ratio
With a 100-Yard Rusher
With a 100-Yard Receiver0-
Without a 100-Yard Rusher5-
Without a 100-Yard Receiver
When Allowing a 100-Yard Rusher
When Not Allowing a 100-Yard Rusher8-
When Allowing a 100-Yard Receiver4-
When Not Allowing a 100-Yard Receiver 6-
With a 300-Yard Passer
Without a 300-Yard Passer9-
Allowing a 300-Yard (net) Passer
Not Allowing a 300-Yard (net) Passer9-
Overtime 1-
Preseason

RESULTS A	ND ATT	ENDANC	E						RUSHING				NO	YDS	AVG	LG	TD
WON 6, LOS			_						J. Lewis				269	906	3.4	25	3
09/11 L		7-24	Ir	ndianapo	olis		7	0,501	Taylor				117	487	4.2	52	0
09/18 I	L	10-25	а	t Tennes	ssee		6	9,149	Wright				18	68	3.8	22	0
09/25			В	ye Wee	k				Boller				23	66	2.9	9	1
10/02 V		13-3	N	IY Jets				0,479	Clayton				8	33	4.1	11t	1
10/09 I		17-35		t Detroit				1,201	Stewart				4	24	6.0	13	0
10/16 V		16-3		levelan				0,196	White				6	17	2.8	5	0
10/23 I		6-10		t Chicaç	•			2,102	J. Green				5	4	0.8	4	0
10/31 I		19-20		t Pittsbu				4,178	Sanders				1	0	0.0	0	0
11/06 I		9-21		incinna				0,540	Zastudil				1	0	0.0	0	0
11/13 I		3-30		t Jacksc				6,107						1605	3.6	52	5
11/20 V		5-13 (OT)		ittsburgl				0,601	RAVENS								
11/27 L 12/04 V		29-42 16-15		t Cincini	nati			5,680 9,909	Opponents				431	1591	3.7	77t	8
12/04 V 12/11 L		10-15		louston t Denve				5,651	RECEIVING				NO	YDS	AVG	LG	TD
12/11 V		48-3		reen Ba				0,604	Mason				86	1073	12.5	39t	3
12/19 V	•	30-23		linnesot				0,246					75	855			7
01/01 L		16-20		t Clevela				9,871	Heap				75 44	471	11.4	48	2
01/01	_	.0 20	~	. 0.010.			•	0,01.	Clayton						10.7	47t	
TEAM CTAT	ICTICC			AVENC		OB	DO1	JENIT	Taylor				41	292	7.1	20	1
TEAM STAT		NC.	-	RAVENS 286		OP	POr	VENT	J. Lewis				32	191	6.0	15t	1
TOTAL FIRS		NO		200				277 79	Wilcox				20	154	7.7	17t	1
Rushing				163				161	Hymes				11	132	12.0	21	2
Passing Penalty				26				37	J. Green				7	32	4.6	8	0
3rd Dow	ın. Mədə	/Δtt		95/243			7	9/219	Dinkins				6	55	9.2	15	0
3rd Dow		/All		39.1			,	36.1	Moore				3	59	19.7	24	0
4th Dow		/Att		11/19				4/12	Mughelli				3	13	4.3	6	0
4th Dow		,,		57.9				33.3	Mu. Smith				3	5	1.7	4	0
POSSESSIC				30:22			:	29:38	P. Johnson				2	31	15.5	19	0
TOTAL NET				4693				4555	Ricard				2	18	9.0	11	0
Avg. Per				293.3	3		:	284.7	RAVENS				335	3381	10.1	48	17
Total Pla				1056				998	Opponents				296	3228	10.9	56	18
Avg. Per				4.4	ļ			4.6									
NET YARDS	RUSHII	NG		1605	;			1591	INTERCEPTION	ONS			NO	YDS	AVG	LG	TD
Avg. Per	Game			100.3	3			99.4	Sanders				2	57	28.5	33	0
Total Ru	shes			452	2			431	Thomas				2	48	24.0	28	1
NET YARDS	PASSIN	IG		3088	3			2964	Suggs				2	38	19.0	38	0
Avg. Per				193.0				185.3	Reed				1	23	23.0	23	0
Sacked/		ost		42/293			4	1/264	Williams				1	14	14.0	14	0
Gross Ya				3381				3228	Rolle				1	11	11.0	11	0
Att./Com		;		562/335			52	6/296	Polley				1	2	2.0	2	0
Complet				59.6				56.3	R. Lewis				1	0	0.0	0	0
Had Inte				21				11	McAlister				1	0	0.0	0	0
PUNTS/AVE				86/42.8				/40.5	RAVENS				12	193	16.1	48	1
NET PUNTIN				86/35.6				0/33.0	Opponents				21	256	12.2	37	3
PENALTIES,			1	39/1067				0/844	ļ ··								
FUMBLES/E		151		28/15			-	27/14	PUNTING	NO	YDS	AVG	NET	ТВ	IN	LG	BLK
TOUCHDON				25				30	Zastudil	84	3653	43.5	35.7	7	11	60	1
Rushing Passing				5 17				8 18	Elling	1	32	32.0	32.0	0	1	32	0
Returns				3				4	RAVENS	86	3685	42.8	35.6	7	12	60	1
									Opponents	89	3605	40.5	33.0	12	30	61	0
SCORE BY	PERIOD		2	3	4	ОТ		PTS	l								
RAVENS		50	77	44	91	3		265	PUNT RETUR	INS		RET	FC	YDS	AVG	LG	TD
OPPONENT	S	54	75	90	80	0		299	Sams			33	10	401	12.2	51	0
SCORING	TD	RU	PA	RT	K/PAT	FG	s	PTS	Clayton			6	2	30	5.0	10	0
Stover	0	0	0	0	23/23	30/34	0	113	Sanders			0	1	0			0
Неар	7	Ö	7	Ö			0	42	RAVENS			39	13	431	11.1	51	0
J. Lewis	4	3	1	Ö			0	24	Opponents			55	12	481	8.7	62t	1
Clayton	3	1	2	Ö			0	18									
Mason	3	Ö	3	Ö			0	18	KICKOFF RE	TURNS			NO	YDS	AVG	LG	TD
Thomas	3	0	0	3			0	18	Sams				44	998	22.7	87	0
Hymes	2	0	2	0			0	12	Taylor				12	253	21.1	45	0
Boller	1	1	0	0			0	6	White				2	18	9.0	9	0
Taylor	1	0	1	0			0	6	Dinkins				1	10	10.0	10	0
Wilcox	1	0	1	0			0	6	J. Green				1	10	10.0	10	0
J. Green	0	0	0	0			0	2	RAVENS					1289	21.5	87	0
Elling	0	0	0	0	0/0	0/1	0	0	Opponents				62	1352	21.8	59	0
RAVENS	25	5	17	3	23/23	30/35	0	265	FIELD GOALS	3			1-19	20-29	30-39	40-49	50+
Opponents	30	8	18	4	28/29	29/31	1	299	Stover				1/1	8/8	10/11	11/14	0/0
2-PT. CONV	EBSION	S. I Gro	an PAV	ENG 1.1	· Onnon	onte 1.1			Elling				0/0	0/0	0/0	0/0	0/1
2-F 1. CONV	LIGION	J. J. GIE	on, nav	LING 1-2	., Oppon	ionio I-I			RAVENS				1/1	8/8	10/11	11/14	0/1
SACKS: The	ACKS: Thomas 9.0. Suggs 8			ev 4.0 S	Scott 4 0	Boulwar	re 2	.5.	Opponents				0/0	12/12	9/9	8/10	0/0
0.5.0	CKS: Thomas 9.0, Suggs 8.0, Polley 4.0, Scott 4.0, Boulware 2.5,																

SACKS: Thomas 9.0, Suggs 8.0, Polley 4.0, Scott 4.0, Boulware 2.5, Gregg 2.5, R. Green 2.0, Weaver 2.0, (group) 2.0, J. Johnson 1.5, Williams 1.5, Franklin 1.0, Kemoeatu 1.0, R. Lewis 1.0 RAVENS 42.0; Opponents 42.0

Stover: (38N,47N,45N)(30)(42,25)(46)(39,27,38)(40,29)(22,43N,40,49,47) (34,32,31)(41)(47,25,44)()(38)(29)(23,40)(37,38,19)(21,43,31) Elling: ()()()()()()()()()(54N)()()()()() () () (0) Opponents: (20)(39,29,47)(21)()(24)(23,47N)(42,37)(48N)(48,33,26)(44,37) (26,31)(39,26,22,29,39)(47,48)(27)(36,40,46)(21,39)

PASSING	ATT	COMP	YARDS	COMP%	YDS/ATT	TD	TD%	INT	INT%	LG	SACK/LOST	RATING
Boller	293	171	1799	58.4	6.14	11	3.8	12	4.1	47t	23/146	71.8
Wright	266	164	1582	61.7	5.95	6	2.3	9	3.4	48	19/147	71.7
Hymes	2	0	0	0.0	0.00	0	0.0	0	0.0	0	0/0	39.6
Clayton	1	0	0	0.0	0.00	0	0.0	0	0.0	0	0/0	39.6
RAVENS	562	335	3381	59.6	6.02	17	3.0	21	3.7	48	42/293	71.3
Opponents	526	296	3228	56.3	6.14	18	3.4	11	2.3	56	41/264	76.4

DEFENSIVE

SPECIAL TEAMS

		FROM	COA	CHES V	IDEO				FROM COACHES VIDEO								
PLAYER	TT	SOLO	AS	SACKS	YDS	INT	YDS	PD	FF	FR	PLAYER	TT	SOLO	AS	FF	FR	BK
Polley, Tommy	134	95	39	4	29	0	0	2	2	1	Wilcox, Daniel	18	12	6	0	1	0
Scott, Bart	119	77	42	4	24.5	0	0	5	1	1	Green, Roderick	17	12	5	0	1	0
Thomas, Adalius	104	70	34	9	75	2	48	9	3	4	Ward, B.J.	17	11	6	1	0	0
Gregg, Kelly	102	61	41	2.5	15	0	0	4	0	0	Mughelli, Ovie	16	15	1	0	0	0
Suggs, Terrell	86	65	21	- 8	64.5	2	38	3	6	1	Scott, Bart Taylor, Chester	15 13	12 10	3	2	0	0
Lewis, Ray	77	47	30	1	1	1	0	3	0	1	Williams, Chad	12	10	2	0	0	0
Demps, Will	70	56	14	0	0	0	0	3	0	2	Carter, Dale	10	10	0	1	0	0
Kemoeatu, Maak			26	1	2	0	0	0	0	1	Dinkins, Darnell	10	9	1	ò	0	0
Johnson, Jarret	61	37	24	1.5	4	0	0	2	0	1	Katula, Matt	10	7	3	Ö	Ö	Ö
McAlister, Chris	53	47	6	0	0	1	0	20	1	0	Demps, Will	7	3	4	0	0	0
,	47	34	13	1.5	12	- 1	14		1	0	Green, Justin	4	3	1	0	0	0
Williams, Chad						1		3	2	0	Thomas, Adalius	4	4	0	0	0	0
Weaver, Anthony		35	11	2	11	0	0	2	0	1	Polley, Tommy	3	1	2	0	0	0
Rolle, Samari	45	40	5	0	0	1	11	14	1	0	Clayton, Mark	2	2	0	0	0	0
Reed, Ed	40	36	4	0	0	1	23	12	0	0	Haley, Dennis	2	2	0	0	0	0
Sanders, Deion	40	30	10	0	0	2	57	7	0	0	Oglesby, Evan	2	1	1	0	0	0
Edwards, Dwan	38	23	15	0	0	0	0	0	0	0	Smith, Mike	2	1	1	0	0	0
Franklin, Aubrayo	34	18	16	1	1	0	0	1	0	0	Smith, Musa	2	2	0	0	0	0
Carter, Dale	18	17	1	0	0	0	0	1	0	0	Elling, Aaron	1	1	0	0	0	0
Boulware, Peter	15	6	9	2.5	18	0	0	1	0	٥	Nelson, Jim	1	1	0	0	0	0
Green, Roderick	4	4	0	2.3	4	0	0	٠	0	0	Stover, Matt	1	1	0	0	0	0
	- 1		0	_		-	-	0	0	4	Woodfin, Zac	1	1	0	0	0	0
Ward, B.J.	4	4	•	0	0	0	0	0	0	- 1	Zastudil, Dave	474	100	0 39	0 4	0 2	0
Totals 1	1207	846	361	42	261	11	191	92	16	14	Totals	171	132	39	4	2	U

TOP THREE

	SOLO		SACKS		FF		FR		PD
95	Tommy Polley	9	Adalius Thomas	6	Terrell Suggs	4	Adalius Thomas	20	Chris McAlister
77	Bart Scott	8	Terrell Suggs	3	Adalius Thomas	2	Will Demps	14	Samari Rolle
70	Adalius Thomas	4	2 Tied	2	2 Tied	1	8 Tied	12	Ed Reed

USUAL STARTERS

COACHES

		OFFENSE			DEFENSE
WR	89	Mark Clayton	LDE	98	Anthony Weaver
LT	75	Jonathan Ogden	DT	97	Kelly Gregg
LG	64	Edwin Mulitalo	NT	92	Maake Kemoeat
С	62	Mike Flynn	RDE	55	Terrell Suggs
RG	68	Keydrick Vincent	LLB	96	Adalius Thomas
RT	77	Orlando Brown	MLB	50	Tommy Polley
TE	86	Todd Heap	RLB	57	Bart Scott
WR	85	Derrick Mason	LCB	21	Chris McAlister
QB	7	Kyle Boller	RCB	22	Samari Rolle
RB	31	Jamal Lewis	SS	20	Ed Reed
FB	34	Ovie Mughelli	FS	47	Will Demps

Brian Billick, Head Coach; Jim Fassel, Offensive Coordinator; Rex Ryan, Defensive Coordinator; Gary Zauner, Special Teams Coordinator; Clarence Brooks. Defensive Line: John Fassel. Offensive Assistant: Jedd Fisch, Asst. Quarterbacks/Wide Receivers; Jeff FitzGerald, Linebackers; Chris Foerster, Asst. Head Coach/Offensive Line; Jeff Friday, Strength and Conditioning; Wade Harman, Tight Ends/ Asst. Offensive Line; Johnnie Lynn, Secondary; Rick Neuheisel, Quarterbacks; Mike Pettine, Outside Linebackers; Paul Ricci, Asst. Strength and Conditioning; David Shaw, Wide Receivers; Matt Simon, Running Backs; Bennie Thompson, Asst. Special Teams; Dennis Thurman, Secondary

RAVENS HONOR ROLL

Pro Bowl: LT Jonathan Ogden (starter); TE Todd Heap and S Ed Reed (alternates) FedEx Air Player of the Week: QB Kyle Boller (Week 16) Pro Football Weekly/PFWA All-Rookie Team: WR Mark Clayton

The Sporting News All-Pro: PR B.J. Sams

USA Today All-Joe Team: DT Kelly Gregg

NFL Players of the Week: K Matt Stover (Week 11) - Special Teams; LB Terrell Suggs (Week 13) - Defense

Ravens Nest Player of the Year: LB Bart Scott Ravens Roost Extra Effort Award: DE Jarret Johnson Ravens Roost Unsung Hero: LB Adalius Thomas Ed Block Courage Award: CB Dale Carter

necora	when Scoring First	4-4
/s. AFC North	When Not Scoring First	1-6
/s. AFC	Positive or Even Turnover Ratio	4-4
/s. NFC	Negative Turnover Ratio	2-6
Home	Winning or Even Penalty Ratio	3-2
Away	Losing Penalty Ratio	3-8
On Ġrass	With a 100-Yard Rusher	1-1
On Artificial Turf	With a 100-Yard Receiver	2-1
Outdoors	Without a 100-Yard Rusher	5-9
ndoors	Without a 100-Yard Receiver	4-9
_eading at Halftime5-1	When Allowing a 100-Yard Rusher	
Trailing at Halftime	When Not Allowing a 100-Yard Rusher	5-7
Fied at Halftime	When Allowing a 100-Yard Receiver	
_eading After 3 Quarters5-0	When Not Allowing a 100-Yard Receiver	6-7
Fied After 3 Quarters	With a 300-Yard Passer	0-0
Trailing After 3 Quarters	Without a 300-Yard Passer	. 6-10
Winning Coin Toss	Allowing a 300-Yard (net) Passer	0-1
_osing Coin Toss	Not Allowing a 300-Yard (net) Passer	
Decided by 7 Points or Less	Overtime	1-0
Decided By 3 Points or Less	Preseason	2-2

RESULTS WON 13, L					MPION	S)				RUSHING				NO	YDS	AVG	LG 52	TD 9
9/10	w	(^	27-0		at Tampa	,		6	5,087	J. Lewis				314	1132	3.6		
9/17	W		28-6		Dakland	Бау			0,744	Anderson				39	183	4.7	34t	1
9/24	W		15-14		at Clevela	and			2,474	Mu. Smith				36	153	4.3	30	0
10/01	W		16-13		San Dieg				0,743	McNair				45	119	2.6	19	1
10/09	Ľ		3-13		at Denve				6,355	Mughelli				12	50	4.2	12	0
10/15	Ĺ		21-23		Carolina				0,762	Boller				22	34	1.5	10	0
10/22	_		2120		Bye Weel			,	0,702	Mason				1	-4	-4.0	-4	0
10/29	W		35-22		at New O			6	9,152									
11/05	W		26-20		Cincinnat				0,792	Clayton				7	-30	-4.3	3	0
11/12	W		27-26		at Tennes				9,143	RAVENS				476	1637	3.4	52	11
11/19	W		24-10		Atlanta	,000			0,790	Opponents				367	1214	3.3	47	5
11/26	W		27-0		Pittsburgh	,			0,730	''								
11/30	L		7-13		at Cincini				5,973	RECEIVING				NO	YDS	AVG	LG	TD
12/10	W		20-10						77,232	Heap				73	765	10.5	30	6
	W		27-17		t Kansa									68	750	11.0	38	2
12/17 12/24	W		31-7		Cleveland				0,857	Mason								
					t Pittsbu	igii			3,224	Clayton				67	939	14.0	87t	5
12/31	W		19-7		Buffalo			/	0,913	Williams				22	396	18.0	77t	2
TEAM STA	ATIS	TICS			RAVENS		OP	POI	NENT	Mu. Smith				22	135	6.1	30	0
TOTAL FIF	RST	DOWN	NS		282				236	Mughelli				21	182	8.7	30t	2
Rushir					86				59	Wilcox				20	166	8.3	35	3
Passir	-				179				151									
	_				173				26	J. Lewis				18	115	6.4	15	0
Penalt		Made	/Λ#		96/233				0/208	Anderson				9	54	6.0	13	0
		: Made	/All					Ö		Green				4	17	4.3	12	0
3rd Do					41.2				28.8	Sypniewski				2	15	7.5	9	0
		Made/	/Att		8/11				9/23	71				2	1	0.5	4t	1
4th Do					72.7				39.1	Moore								
POSSESS					32:49				27:12	RAVENS				328	3535	10.8	87t	21
TOTAL NE	TY.	ARDS			5072				4225	Opponents				279	3429	12.3	72t	16
Avg. P	er C	ame			317.0	1			264.1									
Total F	Play:	S			1017				936	INTERCEPTION	NS			NO	YDS	AVG	LG	TD
Avg. P	er F	Play			5.0	1			4.5	McAlister				6	121	20.2	60t	2
NET YARD			NG		1637				1214	Landry				5	101	20.2	37	1
Avg. P					102.3				75.9	Reed				5	70	14.0	37	1
Total F					476				367	Rolle				3	60	20.0	44	0
NET YARD			IG		3435				3011	Prude				2	66	33.0	54	1
Avg. P					214.7				188.2	Scott				2	31	15.5		0
-			o.t														24	
		ards Lo	St		17/100			О	0/418	R. Lewis				2	27	13.5	27	0
Gross					3535				3429	Ngata				1	60	60.0	60	0
Att./Co					524/328			50	9/279	Thomas				1	7	7.0	7	0
Comp					62.6				54.8	lvy				1	0	0.0	0	0
Had Ir	nterd	epted			14				28	Sapp				0	1	0.0	1	0
PUNTS/AV	/ER	AGE			86/43.0	1		86	6/44.9	RAVENS				28	544	19.4	60t	5
NET PUNT	ΓINC	AVG.			86/37.6			86	6/38.3	Opponents				14	142	10.1	45	0
PENALTIE	S/Y	ARDS			109/878			7	9/580	Орроненио							-10	·
FUMBLES	/BA	LL LO	ST		21/9	1			24/12	PUNTING	NO	YDS	AVG	NET	ТВ	IN	LG	BLK
TOUCHDO	1WC	IS			38				21	Koch	86	3695	43.0	37.6		30	61	0
Rushir					11				5									
Passir	-				21				16	RAVENS	86	3695	43.0	37.6		30	61	0
Return	_				6				0	Opponents	86	3864	44.9	38.3	11	26	71	0
netuii	15				C	'			U	l								
SCORE B	Y PI	ERIOD	S 1	2	3	4	OT		PTS	PUNT RETUR	NS		RET	FC	YDS	AVG	LG	TD
RAVENS			84	91	73	105	0		353	Sams			29	4	307	10.6	65	0
Opponent	s		32	84	30	55	0		201	Ross			13	3	37	2.8	9	0
CCODING		TD	DII	DA	DT	K/DAT	FC		DTC	lvy			2	0	7	3.5	7	0
SCORING		TD	RU	PA	RT	K/PAT	FG		PTS	Oglesby			1	0	0	0.0	0	0
Stover		0	0	0	0	37/37	28/30	0	121	RAVENS			45	7	351	7.8	65	0
J. Lewis		9	9	0	0			0	54	Opponents			44	16	404	9.2	38	0
Heap		6	0	6	0			0	36	l								
Clayton		5	0	5	0			0	30	KICKOFF RET	TURNS			NO	YDS	AVG	LG	TD
Wilcox		3	0	3	0			0	18	Sams				30	772	25.7	72	0
Mason		2	0	2	0			0	12	Ross				9	194	21.6	28	0
McAlister		2	0	0	2			0	12	J. Johnson				3	28	9.3	14	Ö
Mughelli		2	0	2	0			0	12	lvy				1	14	14.0	14	0
Williams		2	0	2	0			0	12	Mu. Smith				i	27	27.0	27	0
Reed		1	0	0	1			1	8	Sypniewski				i	11	11.0	11	0
Thomas		1	0	0	1			1	8	RAVENS				45	1046	23.2	72	0
Anderson		1	1	0	0			0	6	Opponents				75	1636	21.8	46	0
Landry		1	0	0	1			0	6									
McNair		1	1	0	0			0	6	FIELD GOALS	6					30-39		50+
Moore		1	0	1	0			0	6	Stover				0/0	12/13	9/9	6/7	1/1
Prude		1	0	0	1			0	6	RAVENS				0/0	12/13	9/9	6/7	1/1
RAVENS		38	11	21	6	37/37	28/30	2	353	Opponents				0/0	6/6	4/5	3/8	4/4
Opponent	s	21	5	16	0	20/20	17/23	1	201	Stover: (20G,4	20/250	330 03	(C 22C)	(30C 4	30 500	2)()(040	2)()()(404	2 0FC
					_					36G,35G)(27G								
2-PT. CON	PT. CONVERSIONS: RAVENS 0-1; Opponents 1-1								(26G,37G,39G,		_, v,_3U)	(J, U,40	الاعارت	•)(+ 1G	,_00)(0	المراجدة	/(200)	

SACKS: Pryce 13, Thomas 11, Scott 9.5, Suggs 9.5, R. Lewis 5, Gregg 3.5, Landry 3, Ivy 2, J. Johnson 1.5, Ngata 1, Rolle 1 **RAVENS 60**; Opponents 17

PASSING	ATT	COMP	YARDS	COMP%	YDS/ATT	TD	TD%	INT	INT%	LG	SACK/LOST
McNair	468	295	3050	63.0	6.52	16	3.4	12	2.6	87t	14/84
Boller	55	33	485	60.0	8.82	5	9.1	2	3.6	77t	3/16
Clayton	1	0	0	0.0	0.00	0	0.0	0	0.0	0	0/0
RAVENS	524	328	3535	62.6	6.75	21	4.0	14	2.7	87t	17/100
Opponents	509	279	3429	54.8	6.74	16	3.1	28	5.5	72t	60/418

(26G,37G,39G,29G)

Opponents: ()(34G,51G)()(34G,54G,40N)(43G,44G)(21G,31G,21G)()(51G,31G)
(21G,41N,43B)(21G)()(23G,27G,46N)(32N,49G)(51G,47N)()()

82.5 104.0 39.6 84.6

DEFENSIVE

SPECIAL TEAMS

		FROM	COA	CHES VI	DEO							FROM (COACHES \	/IDEO			
PLAYER	TT	SOLO	AS	SACKS	YDS	INT	YDS	PD	FF	FR	PLAYER	TT	SOLO	AS	FF	FR	BK
Lewis, Ray	164	106	58	5	36.5	2	27	9	1	1	Stills, Gary	44	29	15	0	1	0
Scott, Bart	135	93	42	9.5	66	2	31	9	1	0	Wilcox, Daniel	20	13	7	0	0	0
Thomas, Adalius		75	31	11	59	1	7	9	1	1	Oglesby, Evan	17	9	8	0	0	0
Gregg, Kelly	101	61	40	3.5	23	0	0	1	1	3	Ivy, Corey	14	11	3	0	0	0
Landry, Dawan	89	55	34	3	16	5	101	13	0	0	Mughelli, Ovie	14	10	4	0	0	0
Suggs, Terrell	86	63	23	9.5		0	0	7	3	2	Green, Justin	12	6	6	0	0	0
Pryce, Trevor	73	49	24		113.5	0	0	3	2	0	Sapp, Gerome	10	7	3	0	0	0
Reed, Ed	66	61	5	0	0	5	70	16	1	1	Haley, Dennis	9	3	6	0	0	0
Rolle, Samari	60	55	5	1	7	3	60	13	0	0	Johnson, Jarret	6	5	1	0	0	0
McAlister, Chris	56	51	5	0	0	6	121	25	0	2	Prude, Ronnie	6	5	1	0	0	0
Ngata, Haloti	51	28	23	1	3	1	60	3	0	0	Smith, Mike	6	2	4	1	0	0
Johnson, Jarret	35	23	12	1.5	16.5	0	0	2	0	0	Katula, Matt	5	1	4	0	0	0
Franklin, Aubrayo		13	10	0	0	0	0	1	0	0	Johnson, Tim	4	4	0	0	0	Ō
Bannan, Justin	20	13	7	0	0	0	0	0	1	0	Landry, Dawan	4	3	1	0	0	0
Ivy, Corey	17	14	3	2	13	1	0	6	2	0	Martin, Derrick	4	3	1	Ō	Ō	Ō
Edwards, Dwan	12	7	5	0	0	0	0	1	0	0	Smith, Musa	4	2	2	ñ	1	ñ
Sapp, Gerome	12	10	2	0	0	0	1	2	1	0	Bannister, Alex	2	2	0	Ô	'n	n
Haley, Dennis	11	6	5	0	0	0	0	2	0	0	Koch, Sam	2	2	0	0	0	0
Oglesby, Evan	9	8	1	0	0	0	0	2	0	0	Sypniewski, Quinn	2	1	1	0	0	0
Prude, Ronnie	4	4	0	0	0	2	66	5	0	0	Winborne, Jamaine	2	1	1	0	0	0
Stills, Gary	2	2	0	0	0	0	0	0	1	1		_	1	- 1	0	0	0
Cody, Dan	1	0	1	0	0	0	0	0	0	0	Anderson, Mike	!	0	1	0	0	0
Martin, Derrick	1	1	0	0	0	0	0	0	0	0	Stover, Matt	1	1	0	0	0	0
Smith, Mike	1	0	1	0	0	0	0	0	0	0	Thomas, Adalius	. 1	0	1	0	0	0
Totals	1135	798	337	60	418	28	544	129	15	11	Totals	190	120	70	1	2	0

TOP THREE

	SOLO		SACKS		FF		FR		PD
106	Ray Lewis	13	Trevor Pryce	3	Terrell Suggs	3	Kelly Gregg	25	Chris McAlister
93	Bart Scott	11	Adalius Thomas	2	Corey Ivy	2	Chris McAlister	16	Ed Reed
75	Adalius Thomas	9.5	2 Players	2	Trevor Pryce	2	Terrell Suggs	13	2 Players

USUAL STARTERS

		OFFENSE			DEFENSE
WR	89	Mark Clayton	LDT	90	Trevor Pryce
LT	75	Jonathan Ogden	NT	97	Kelly Gregg
LG	60	Jason Brown	RDT	92	Haloti Ngata
С	62	Mike Flynn	LOLB	55	Terrell Suggs
RG	68	Keydrick Vincent	LILB	57	Bart Scott
RT	79	Tony Pashos	RILB	52	Ray Lewis
TE	86	Todd Heap	ROLB	96	Adalius Thomas
WR	85	Derrick Mason	LCB	21	Chris McAlister
QB	9	Steve McNair	RCB	22	Samari Rolle
RB	31	Jamal Lewis	SS	26	Dawan Landry
FB	34	Ovie Mughelli	FS	20	Ed Reed

COACHES

Brian Billick, Head Coach; Rex Ryan, Defensive Coordinator; Frank Gansz Jr, Special Teams Coordinator; Clarence Brooks, Defensive Line; Mark Carrier, Secondary; Vic Fangio, Special Assistant; Jim Fassel, Offensive Coordinator (games 1-4); John Fassel, Special Teams Assistant; Jedd Fisch, Asst. Quarterbacks/Wide Receivers; Jeff FitzGerald, Linebackers; Chris Foerster, Asst. Head Coach/Offensive Line; Jeff Friday, Strength and Conditioning; Wade Harman, Tight Ends/Asst. Offensive Line; Mike Johnson, Wide Receivers; Tony Nathan, Running Backs; Rick Neuheisel, Quarterbacks; Mike Pettine, Outside Linebackers; Paul Ricci, Asst. Strength and Conditioning; Greg Roman, Asst. Offensive Line; Dennis Thurman, Secondary

RAVENS HONOR ROLL

Pro Bowl: LB Ray Lewis, CB Chris McAlister, QB Steve McNair; LT Jonathan Ogden (starter), S Ed Reed (starter), LB Bart Scott, LB Terrell Suggs, LB Adalius Thomas (starter)

NFL Alumni Association's TE of the Year: Todd Heap Pro Football Weekly Asst. Coach of the Year: Rex Ryan

USA Today's All-Joe Team: NT Kelly Gregg, TE Todd Heap, FB Ovie Mughelli, DE Trevor Pryce, LB Bart Scott, K Matt Stover NFL Players of the Month/Week: LB Bart Scott (Sept.) - Defense, K Matt Stover (Sept.) - Special Teams, LB Ray Lewis (Week 1) - Defense, CB Chris McAlister (Week 17) - Defense, DT Trevor Pryce (Week 10) - Special Teams, RB B.J. Sams (Week 11) - Special Teams

Ed Block Courage Award: CB Corey Ivy Ravens Roost Unsung Hero: CB Corey Ivy Ravens Roost Extra Effort: TE Daniel Wilcox Ravens Nest Player of the Year: NT Kelly Gregg

Record	When Scoring First	9-
vs. AFC North	When Not Scoring First	4-
vs. AFC	Positive or Even Turnover Ratio	9-
vs. NFC	Negative Turnover Ratio	4-
Home	Winning or Even Penalty Ratio	6-
Away	Losing Penalty Ratio	
On Grass	With a 100-Yard Rusher	2-
On Artificial Turf	With a 100-Yard Receiver	
Outdoors	Without a 100-Yard Rusher	. 11-
Indoors	Without a 100-Yard Receiver	8-
Leading at Halftime9-0	When Allowing a 100-Yard Rusher	2-
Trailing at Halftime	When Not Allowing a 100-Yard Rusher	. 11-
Tied at Halftime	When Allowing a 100-Yard Receiver	4-
Leading After 3 Quarters	When Not Allowing a 100-Yard Receiver	9-
Tied After 3 Quarters	With a 300-Yard Passer	1-
Trailing After 3 Quarters	Without a 300-Yard Passer	. 12-
Winning Coin Toss	Allowing a 300-Yard (net) Passer	1-
Losing Coin Toss	Not Allowing a 300-Yard (net) Passer	. 12-
Decided by 7 Points or Less	Overtime	
Decided By 3 Points or Less	Preseason	2-

2006 POSTSEASON STATISTICS

RESULTS AN		IDANC	E				
01/13 L		6-15	In	ıdianap	olis		71,162
TEAM STATIS TOTAL FIRST Rushing Passing Penalty 3rd Dowr 3rd Dowr 4th Dowr 4th Dowr 4th Dowr 4th Dowr 100 First Avg. Per Total Play Avg. Per Total Rus NET YARDS I Avg. Per Total Rus NET YARDS I Avg. Per Sacked/Y Gross Ya Att./Comp Completi Had Inter PUNTS/AVER NET PUNTIN PENALTIES/F FUMBLES/B TOUCHDOW	a: Made/A a: Pct. a: Made/A a: Pct. b: Made/A a: Pct. b: MavG. AARDS Game bes PASSING Game bes PASSING Game bes pards Lost dds bletions on Pct. cepted BAGE GAVG. CARDS ALL LOS	tt tt		2/11 18.2 2/11 18.2 0// 0.0 28:33 244 244.0 5 5 4.8 83.0 2/1 17; 29/18 62.: 5/38.1 5/27.4	3 3 3 5 5 6 6 2 1 1 2 2 0 0 6 6 4 4 0 0 1 1 8 8 3 0 0 0 1 1 0 0 2 2 3 3 8 8 1 1 2 2 0 0 4 4 9 9 2 2 0 0	OPI	PONENT 15 6 9 0 8/19 42.1 0/0 0.0 31:24 261 261.0 66 4.0 100.0 35 161 161.0 1/9 170 30/15 50.0 2 4/45.0 4/32.5 3/19 3/0 0
Rushing Passing Returns				(0 0 0		0 0 0
SCORE BY P RAVENS Opponents	ERIODS	1 0 6	2 3 3	3 0 3	4 3 3	OT 0 0	PTS 6 15
SCORING Stover RAVENS Opponents	TD 0 0	0 0 0	PA 0 0 0	0 0 0	K/PAT 0/0 0/0 0/0	FG 2/2 2/2 5/5	S PTS 0 6 0 6 0 15

2-PT. CONVERSIONS: RAVENS 0-0; Opponents 0-0

SACKS: Gregg 0.5, Thomas 0.5 RAVENS 1.0; Opponents 2.0

J. Lewis Anderson McNair Mughelli RAVENS Opponents				NO 13 4 1 2 20 35	YDS 53 18 6 6 83 100	4.1 4.5 6.0 3.0 4.2 2.9	LG 18 8 6 3 18 25	TD 0 0 0 0 0 0
RECEIVING Clayton Heap J. Lewis Mason Mughelli Wilcox Anderson RAVENS Opponents				NO 6 3 2 2 1 1 1 18 15	73 28 24 16 11 15 6 173	AVG 12.2 9.3 8.0 8.0 5.5 15.0 6.0 9.6	LG 21 23 13 9 9 15 6 23	TD 0 0 0 0 0 0 0 0 0 0 0 0 0 0 0 0 0 0 0
INTERCEPT Reed RAVENS Opponents	IONS			NO 2 2 2	YDS 0 0 9	0.0 0.0 4.5	LG 0 0 9	TD 0 0
	NO	YDS	AVG	NET	ТВ	IN	LG	BLK
PUNTING Koch RAVENS Opponents	5 5 4	190 190 180	38.0 38.0 45.0	27.4 27.4 32.5		1 1 1	47 47 51	0 0 0
Koch RAVENS	5 5 4	190	38.0	27.4 27.4	1	1	47	0
Koch RAVENS Opponents PUNT RETU Ross RAVENS	5 5 4 RNS	190	38.0 45.0 RET 2 2	27.4 27.4 32.5 FC 0 0	1 1 YDS 30 30	1 1 AVG 15.0 15.0	47 51 LG 18 18	0 0 TD 0

Stover: (40G,51G)

Opponents: (23G,42G,51G,48G,35G)

PASSING	ATT	COMP	YARDS	COMP%	YDS/ATT	TD	TD%	INT	INT%	LG	SACK/LOST	RATING
McNair	29	18	173	62.1	5.97	0	0.0	2	6.9	23	2/12	49.9
RAVENS	29	18	173	62.1	5.97	0	0.0	2	6.9	23	2/12	49.9
Opponents	30	15	170	50.0	5.67	0	0.0	2	6.7	27	1/9	39.6

DEFENSIVE

FROM COACHE	ES VIDEO

PLAYER	П	SOLO	AS	SACKS	LOST	INT	YDS	PD	FF	FR
Lewis, Ray	23	13	10	0	0	0	0	3	0	0
Scott, Bart	12	5	7	0	0	0	0	0	0	0
Suggs, Terrell	10	9	1	0	0	0	0	0	1	0
Pryce, Trevor	8	3	5	0	0	0	0	0	0	0
Thomas, Adalius	8 8	5	3	0	0	0	0	0	0	0
Gregg, Kelly	7	5	2	1	9	0	0	0	0	0
Ngata, Haloti	7	3	4	0	0	0	0	0	0	0
Rolle, Samari	4	3	1	0	0	0	0	1	0	0
McAlister, Chris	3	3	0	0	0	0	0	1	0	0
Ivy, Corey	2	2	0	0	0	0	0	0	0	0
Johnson, Jarret	2	2	0	0	0	0	0	0	0	0
Reed, Ed	2	2	0	0	0	2	0	3	0	0
Franklin, Aubray	o 1	0	1	0	0	0	0	0	0	0
Landry, Dawan	1	0	1	0	0	0	0	0	0	0
Totals	90	55	35	1	9	2	0	8	1	0

SPECIAL TEAMS FROM COACHES VIDEO

PLAYER	TT	SOLO	AS	FF	FR	ВК
Haley, Dennis	1	1	0	0	0	C
Johnson, Tim	1	1	0	0	0	C
Katula, Matt	1	1	0	0	0	C
Landry, Dawan	1	1	0	0	0	C
Oglesby, Evan	1	1	0	0	0	C
Sapp, Gerome	1	1	0	0	0	C
Totals	6	6	0	0	0	0

RESULTS AN		ENDANC	E						RUSHING				NO	YDS	AVG	LG	TD
WON 5, LOS									McGahee				294	1207	4.1	46t	7
9/10 L		20-27		t Cincin				6,093	Mu. Smith				75	264	3.5	24	2
9/16 W		20-13		lew York	Jets			1,246	Boller				19	89	4.7	15	0
9/23 W		26-23		rizona				1,372	Ross				12	72	6.0	32t	1
9/30 L		13-27		t Clevel				3,024	Anderson				15	62	4.1	16	0
10/07 W		9-7		t San Fr	ancisco			7,885	T. Smith				12	54	4.5	14	1
10/14 W		22-3		St. Louis				1,175	McNair				10	32	3.2	13	0
10/21 L		14-19		t Buffalo				0,727	McClain				8	18	2.3	4	0
11/05 L		7-38		t Pittsbu				3,457	Figurs				1	-1	-1.0	-1	0
11/11 L		7-21		Cincinna				1,130	RAVENS				446	1797	4.0	46t	11
11/18 L)-33 (OT)		Clevelan				1,055					446	1268	2.8	36	9
11/25 L		14-32		t San Di				3,337	Opponents				440	1200	2.0	30	9
12/03 L		24-27		lew Eng				1,382	RECEIVING				NO	YDS	AVG	LG	TD
12/09 L		20-44		ndianap	OIIS			0,513	Mason				103	1087	10.6	79t	5
12/16 L		6-22 (OT)		t Miami				0,287					48	531	11.1	52	0
12/23 L 12/30 W		6-27		t Seattle				8,164	Clayton							30	
12/30 W	,	27-21	-	Pittsburg	1		1	1,353	McGahee				43	231	5.4		1
TEAM STATIS	STICS		F	RAVENS	3	OP	POI	NENT	Sypniewski				34	246	7.2	13	1
TOTAL FIRST	T DOW	NS		291				258	Mu. Smith				27	192	7.1	29	0
Rushing				96	i			69	Heap				23	239	10.4	37	1
Passing				175	;			162	Williams				20	290	14.5	34	0
Penalty				20)			27	Darling				18	326	18.1	53	3
3rd Dowr	n: Made	e/Att		90/234			8	2/224	McClain				9	55	6.1	13t	1
3rd Dowr	n Pct.			38.5	;			36.6	Wilcox				6	18	3.0	7	1
4th Dowr	n: Made	/Att		11/21				7/13	Anderson				4	26	6.5	10	0
4th Dowr	n Pct.			52.4				53.8	Green				2	16	8.0	10	0
POSSESSIO	N AVG.			30:46	i			29:14	Vickers				2	4	2.0	5	0
TOTAL NET \	YARDS			4832	!			4825	Figurs				1	36	36.0	36	0
Avg. Per	Game			302.0)			301.6	Willis				1	11	11.0	11	0
Total Play				1042				968	RAVENS				341	3308	9.7	79t	13
Avg. Per				4.6				5.0					293	3740	12.8	79t 78t	27
NET YARDS		NG		1797				1268	Opponents				293	3740	12.0	701	21
Avg. Per				112.3				79.3	INTERCEPTI	ONS			NO	YDS	AVG	LG	TD
Total Rus				446				446	Reed				7	130	18.6	32	0
NET YARDS		NG		3035				3557	Lewis				2	35	17.5	35t	1
Avg. Per				189.7				222.3	Pittman				2	21	10.5	29	0
Sacked/Y		ost		39/273			3	2/183	Martin				2	3	1.5	3	0
Gross Ya				3308				3740	lvy				1	22	22.0	22	0
Att./Comp		3		557/341			49	0/293	Edwards				i	1	1.0	1	Ő
Completi				61.2				59.8	McAlister				1	0	0.0	0	0
Had Inter				14			_	17	Rolle				1	0	0.0	0	0
PUNTS/AVE				79/43.0				6/43.1	RAVENS				17	212	12.5	35t	1
NET PUNTIN				79/36.0				6/37.4	Opponents				14	293	20.9	100t	- 1
PENALTIES/				107/873			8	4/728	оррононио						_0.0		•
FUMBLES/B		OST		35/26				12/6	PUNTING	NO	YDS	AVG	NET	ТВ	IN	LG	BLK
TOUCHDOW	NS			28				39	Koch	78	3397	43.6	36.0	9	20	64	1
Rushing				11				9	RAVENS	79	3397	43.0	36.0	9	20	64	1
Passing				13				27	Opponents	76	3277	43.1	37.4	- 5	26	74	0
Returns				4	+			3	l								
SCORE BY P	PERIOD	S 1	2	3	4	OT		PTS	PUNT RETUR	RNS		RET	FC	YDS	AVG	LG	TD
RAVENS		33	110	44	88	0		275	Figurs			16	9	171	10.7	75t	1
Opponents		69	136	87	83	9		384	Reed			10	3	94	9.4	63t	1
SCORING	TD	RU	PA	RT	K/PAT	FG	s	PTS	Ross			5	0	36	7.2	15	0
Stover	0	0	0	0	26/26	27/32	0	107	Sams			4	0	37	9.3	16	0
McGahee	8	7	1	0	20/20	21/32	0	48	RAVENS			35	12	338	9.7	75t	2
Mason	5	0	5	0			0	30	Opponents			38	16	375	9.9	49	0
Darling	3	0	3	0			0	18	KICKOFF RE	THOME			NO	YDS	AVG	LG	TD
Figurs	2	0	0	2			0	12	Figurs	IUNINO				1138	24.7	94t	1
Mu. Smith	2	2	0	0			0	12	Ross				46 9	148	16.4	94t 25	0
Heap	1	0	1	0			0	6	Sams				5	140	28.0	25 47	0
пеар Lewis	1	0	0	1			0	6	Mu. Smith				3	89	29.7	52	0
McClain	i	0	1	Ö			0	6	Anderson				2	10	5.0	10	0
Reed	1	0	0	1			0	6	RAVENS					1525	23.5	94t	1
Ross	1	1	0	0			0	6	Opponents				61	1444	23.7	50	Ö
T. Smith	1	1	0	0			0	6	Opponents				01	1744	20.7	30	U
Sypniewski	1	0	1	0			0	6	FIELD GOAL	s			1-19	20-29	30-39	40-49	50+
Wilcox	1	0	1	0			0	6	Stover	-				11/11	7/7	8/12	0/1
RAVENS	8	11	13	4	26/26	27/32	0	275	RAVENS					11/11	7/7	8/12	0/1
			10	-	20/20												2/5
		a	27	2	35/36	37/42	- 1	32/	Opponents				1/1	14/14	10/12	10/11	
Opponents 2-PT. CONVE	39	9	27	3	35/36	37/43	1	384	Opponents								

2-PT. CONVERSIONS: RAVENS 0-2, Opponents 1-2

SACKS: Suggs 5, Gregg 3, Ivy 3, Ngata 3, Bannan 2, Barnes 2, Johnson 2, Lewis 2, Pryce 2, Sapp 2, Edwards 1, Jones 1, Landry 1, Scott 1, Stills 1, (group) 1, RAVENS 32, Opponents 39

FUM/LOST: McNair 8/7, Boller 5/4, Figurs 4/1, McGahee 4/3, T. Smith 3/2, Anderson 2/2, Reed 2/2, Ross 2/2, Mason 1/1, McClain 1/1, Pittman 1/0, Mu. Smith 1/0, Sypniewski 1/1

 $\label{eq:Stover: 36G,23G,48G,46N,43G,(21G,28G,43G,46G)(46N,21G,29G,41N) (26G,32G,49G)(43G,42G,23G,31G,36G)()()()()(34G,41G,47G)()(29G)() (27G,39G,50B,18G,44N)()(28G,31G) }$

Opponents: (53N,23G,40G)(50G,52N,21G)(48G,47N,40G,41G)(41G,20G) (52N)(35N,32G)(29G,26G,35G,41G)(22G)(34G,19G,22G,35G,35G,21G,33G) (35N,28G,39G,51G,33G)(27G,46G,41G,41G)(21G,38G)()(23G,22G,29G) (42G,39G)()

PASSING	ATT	COMP	YARDS	COMP%	YDS/ATT	TD	TD%	INT	INT%	LG	SACK/LOST	RATING
Boller	275	168	1743	61.1	6.34	9	3.3	10	3.6	53	24/159	75.2
McNair	205	133	1113	64.9	5.43	2	1.0	4	2.0	30	11/85	73.9
T. Smith	76	40	452	52.6	5.95	2	2.6	0	0.0	79t	4/29	79.5
Clayton	1	0	0	0.0	0.00	0	0.0	0	0.0	0	0/0	39.6
RAVENS	557	341	3308	61.2	5.94	13	2.3	14	2.5	79t	39/273	75.2
Opponents	490	293	3740	59.8	7.63	27	5.5	17	3.5	78t	32/183	87.6

DEFENSIVE

SPECIAL TEAMS

		FROM	COA	CHES V	IDEO							FROM	COACHES	VIDEO			
PLAYER	TT	SOLO	AS	SACKS	YDS	INT	YDS	PD	FF	FR	PLAYER	TT	SOLO	AS	FF	FR	BK
Lewis, Ray	184	108	76	2	7	2	35	10	2	1	Stills, Gary	26	25	1	1	0	0
Scott, Bart	131	84	47	1	2	0	0	3	0	0	Winborne, Jamaine	21	21	0	0	0	0
Gregg, Kelly	111	78	33	3	15	0	0	4	0	1	Green, Justin	19	18	1	0	0	0
Suggs, Terrell	95	51	44	5	34	0	0	7	1	0	Martin, Derrick	17	17	0	0	1	0
Johnson, Jarret	94	59	35	2	19	0	0	2	2	0	Greisen, Nick	13	13	0	0	0	0
Ngata, Haloti	94	58	36	3	14	0	0	2	1	0	McClain, Le'Ron	12	12	0	0	0	0
Landry, Dawan	91	73	18	1	9	0	0	7	0	0	Prude, Ronnie	8	8	0	0	0	0
Ivy, Corey	63	55	8	3	21	1	22	16	1	1	Barnes, Antwan	8	7	1	1	0	0
Edwards, Dwan	58	30	28	1	8	1	1	1	0	0	Burgess, Prescott	7	7	0	0	0	0
Reed, Ed	45	36	9	0	0	7	130	13	0	1	Katula, Matt	7	7	0	0	0	0
Greisen, Nick	38	22	16	0	0	0	0	0	0	1	Smith, Musa	7	7	0	0	0	0
Bannan, Justin	37	19	18	2	4	0	0	0	1	0	Sapp, Gerome	5	5	0	0	0	0
Martin, Derrick	26	23	3	0	0	2	3	8	0	0	Wilcox, Daniel	5	5	0	0	0	0
Rolle, Samari	25	23	2	0	0	1	0	5	0	0	Landry, Dawan	5	5	0	0	0	0
McAlister, Chris	23 19	19	4 10	0	0 8	1	0	10	0	0	Anderson, Mike	4	3	1	0	0	0
Pryce, Trevor	10	9	2	0	0	2	21	0	0	0	McCune, Robert	3	2	1	0	0	0
Pittman, David	9	8		0	0	0	0	4	0	0	Darling, Devard	2	2	0	0	1	0
Gaston, Willie Sapp, Gerome	9	8	- 1	2	15	0	0	0	0	0	Haley, Dennis	2	2	0	0	0	0
Barnes, Antwan	8	4	4	2	20	0	0	0	0	0	Ivy, Corey	2	2	0	0	0	0
Prude, Ronnie	6	6	0	0	0	0	0	3	0	0	Jones, Edgar	2	2	0	0	0	0
Winborne, Jama	_	5	1	0	0	0	0	3	0	0	Willis, Matt	2	2	0	0	0	0
Jones, Edgar	5	2	3	1	0	0	0	0	0	0	Gaston, Willie	1	1	0	0	0	0
Gordon, Amon	3	2	1	0	0	0	0	0	0	0	Koch, Sam	1	1	0	0	0	0
Stills, Gary	3	1	2	1	5	0	0	n	0	Ô	Edwards, Dwan	0	0	0	0	0	1
Totals	1193	791	402	32*	181	17	212	99	8	5	Totals	179	174	5	2	2	1
*Includes a team					-	-			-	-							

TOP THREE

	SOLO		SACKS		FF		FR		PD
108	Ray Lewis	5	Terrell Suggs	2	Jarret Johnson	1	5 Players	16	Corey Ivy
84	Bart Scott	3	3 Players	2	Ray Lewis			13	Ed Reed
78	Kelly Gregg	2	6 Players	1	4 Players			10	2 Players

USUAL STARTERS

		OFFENSE			DEFENSE
WR	89	Mark Clayton	LDT	93	Dwan Edwards
LT	75	Jonathan Ogden	NT	97	Kelly Gregg
LG	60	Jason Brown	RDT	92	Haloti Ngata
С	62	Mike Flynn	LOLB	95	Jarret Johnson
RG	66	Ben Grubbs	LILB	52	Ray Lewis
RT	73	Marshal Yanda	RILB	57	Bart Scott
TE	88	Quinn Sypniewski	ROLB	55	Terrell Suggs
WR QB	85 9	Derrick Mason Steve McNair	LCB	21	Chris McAlister
QB	7	Kyle Boller	RCB	35	Corey Ivy
RB	23	Willis McGahee	SS	26	Dawan Landry
FB	39	Le'Ron McClain	FS	20	Ed Reed

COACHES

Brian Billick, Head Coach; Rick Neuheisel, Offensive Coordinator/ Quarterbacks; Rex Ryan, Defensive Coordinator; Frank Gansz Jr., Special Teams Coordinator; Clarence Brooks, Defensive Line; Mark Carrier, Secondary; Vic Fangio, Special Assistant to the Head Coach/ Defense; John Fassel, Special Teams Assistant; Jedd Fisch, Asst. Quarterbacks; Jeff FitzGerald, Linebackers; Chris Foerster, Asst. Head Coach/Offensive Line; Jeff Friday, Strength and Conditioning; Wade Harman, Tight Ends/Asst. Offensive Line; Mike Johnson, Wide Receivers; Tony Nathan, Running Backs; Mike Pettine, Outside Linebackers; Paul Ricci, Asst. Strength and Conditioning; Greg Roman, Asst. Offensive Line; Dennis Thurman, Secondary

RAVENS HONOR ROLL

Pro Bowl: LB Ray Lewis, RB Willis McGahee, LT Jonathan Ogden, S Ed Reed (starter)

Pro Bowl (1st Alternate): LB Terrell Suggs, ST Gary Stills

Pro Football Weekly's All-Rookie Team: G Ben Grubbs, RS Yamon Figurs

USA Today's All-Joe Team: NT Kelly Gregg, DT Haloti Ngata

NFL Players of the Week: K Matt Stover (Week 6) - Special Teams, RS Yamon Figurs (Week 3) - Special Teams

Ed Block Courage Award: CB Samari Rolle Ravens Roost Unsung Hero: NT Kelly Gregg Ravens Roost Extra Effort: G Ben Grubbs Ravens Nest Player of the Year: LB Jarret Johnson

Record	When Scoring First	5-1
rs. AFC North	When Not Scoring First	0-10
s. AFC	Positive or Even Turnover Ratio	5-1
s. NFC	Negative Turnover Ratio	0-10
Home	Winning or Even Penalty Ratio	3-5
Away	Losing Penalty Ratio	2-6
On Grass	With a 100-Yard Rusher	0-5
On Artificial Turf	With a 100-Yard Receiver	0-2
Outdoors	Without a 100-Yard Rusher	5-6
ndoors	Without a 100-Yard Receiver	5-9
eading at Halftime5-1	When Allowing a 100-Yard Rusher	0-0
railing at Halftime	When Not Allowing a 100-Yard Rusher	5-11
ied at Halftime	When Allowing a 100-Yard Receiver	2-4
eading After 3 Quarters	When Not Allowing a 100-Yard Receiver	
ied After 3 Quarters	With a 300-Yard Passer	0-1
railing After 3 Quarters	Without a 300-Yard Passer	5-10
Vinning Coin Toss	Allowing a 300-Yard (net) Passer	
osing Coin Toss	Not Allowing a 300-Yard (net) Passer	
Decided by 7 Points or Less	Overtime	
Decided By 3 Points or Less	Preseason	1-3

DEOU! TO !!	ND 4	NIB 4 SEC	_						. Buoime					VE -			
WON 11, LO		NUANC	=						RUSHING L. McClain				NO 232	YDS 902	AVG 3.9	LG 82t	TE 10
WILD CARD		ΔΜΡΙΩΝ	ISHID (SAME					L. McClain McGahee				170	902 671	3.9	82t 77t	10
09/07 V		17-10		Cincinnat	i		70	0,978	Rice				107	454	4.2	60	(
09/21 V	-	28-10		Cleveland				1,104	Flacco				52	180	3.5	38t	2
09/29 L	L 20)-23 OT		t Pittsbu				4,038	Clayton				6	81	13.5	42t	
10/05 L		10-13		ennesse				1,131	Parmele				2	27	13.5	31	(
10/12 L	L	3-31	а	t Indiana	apolis		6	6,153	Neal				12	25	2.1	5	(
10/19 V	٧	27-13	а	t Miami			64	4,972	T. Smith				9	24	2.7	8	(
10/26 V	٧	29-10		Dakland			7	1,254	Koch				1	9	9.0	9	
11/02 V		37-27	а	t Clevela	and			3,078	D. Mason				1	3	3.0	3	
11/09 V		41-13		t Housto				0,552	RAVENS				592	2376	4.0	82t	2
11/16 L		10-30			ork Giant	S		8,849	Opponents				366	1302	3.6	77	
11/23 V		36-7		hiladelp				1,379	RECEIVING				NO	YDS	AVG	LG	TI
11/30 V	-	34-3		t Cincini				3,871	D. Mason				80	1037	13.0	54	
12/07 V	-	24-10 9-13		Vashingt				1,438	Clayton				41	695	17.0	70t	
12/14 L 12/20 V		33-24		Pittsburgl it Dallas	1			1,502	Heap				35	403	11.5	30	
12/20 V		27-7		lacksonv	ماان			3,800 1,366	Rice				33	273	8.3	40	
		21-1							McGahee				24	173	7.2	35	
TEAM STATI			F	RAVENS		OP	PON	NENT	L. McClain				19	123	6.5	25	
TOTAL FIRS		S		300				228	D. Williams				13	180	13.8	70t	
Rushing				132				58	Neal				7	35	5.0	13	
Passing				147				152	Wilcox				5	19	3.8	8	
Penalty 2rd Dow	m. Made/	۸++		21 95/232			7	18 1/212	Figurs Flacco				1	43 43	43.0 43.0	43t 43	
3rd Dow	n: Made/	Απ		40.9			/	33.5	T. Smith				1	36	36.0	36	
	m: Made/	۸++		7/11				3/16	Jones				1	25	25.0	25	
4th Dow		¬.u.		63.6				18.8	RAVENS				261	3085	11.8	70t	1
POSSESSIO				33:10			•	26:50	Opponents				276	3132	11.3	67t	1
TOTAL NET				5184				4177	l								
Avg. Per				324.0				261.1	INTERCEPTION	ONS			NO 9	YDS 264	AVG	LG	TI
Total Pla	ays			1058	3			928	Reed Lewis				3	43	29.3 14.3	107t 29	
Avg. Per				4.9)			4.5	McAlister				3	28	9.3	16	ď
NET YARDS		G		2376				1302	Rolle				3	5	1.7	3	ì
Avg. Per				148.5				81.4	Suggs				2	86	43.0	44t	
Total Ru		_		592				366	Ngata				2	8	4.0	7	(
NET YARDS		2		2808				2875 179.7	Leonhard				1	35	35.0	35t	
Avg. Per	r Game 'Yards Los	.+		175.5 33/277				1/9.7 4/257	Washington				1	12	12.0	12	(
Gross Ya		il		3085			34	3132	Walker				1	0	0.0	0	(
	npletions			433/261			52	8/276	Bannan				1	-4	-4.0	-4	(
Complet				60.3			521	52.3	RAVENS				26	477	18.3	107t	į
Had Inte				12				26	Opponents				12	104	8.7	50t	
PUNTS/AVE				84/45.0)		92	/42.8	PUNTING	NO	YDS	AVG	NET	TB	IN	LG	BL
NET PUNTIN	NG AVG.			84/39.9)		92	2/37.0	Koch	84	3777	45.0	39.9	9	34	74	(
PENALTIES/	/YARDS			103/785			114	4/792	RAVENS	84	3777	45.0	39.9	9	34	74	(
FUMBLES/B		ST		28/9				21/8	Opponents	92	3938	42.8	37.0	8	21	59	
TOUCHDOW				42				26	PUNT RETUR	RNS		RET	FC	YDS	AVG	LG	TI
Rushing				20				4	Figurs			23	11	138	6.0	35	
Passing				16				17	Leonhard			20	9	232	11.6	46	
Returns				6	i			5	Reed			1	0	8	8.0	8	
				3	4	ОТ		PTS	RAVENS			44	20	378	8.6	46	(
SCORE BY I	PERIONS	. 1	2			01			l . .					045	6.4	33	(
SCORE BY I	PERIODS		2 115		115	0		385	Opponents			38	12	245	0.4	-	
RAVENS	PERIODS	58	115	97	115 60	0		385 244	l	THOMS		38					
	PERIODS	58 57	115 58	97 66	60	3		244	KICKOFF RE	TURNS		38	NO	YDS	AVG	LG	TI
RAVENS Opponents SCORING	TD	58 57 RU	115 58 PA	97 66 RT	60 K/PAT	3 FG	s	244 PTS	KICKOFF RE Figurs	TURNS		38	NO 29	YDS 608	AVG 21.0	LG 39	TI
RAVENS Opponents SCORING Stover	TD 0	58 57 RU 0	115 58 PA 0	97 66 RT 0	60	3	0	244 PTS 122	KICKOFF RE Figurs Leonhard	TURNS		38	NO	YDS	AVG	LG	TI
RAVENS Opponents SCORING Stover L. McClain	TD 0 11	58 57 RU 0 10	115 58 PA 0 1	97 66 RT 0	60 K/PAT	3 FG	0	244 PTS 122 66	KICKOFF RE Figurs	TURNS		38	NO 29 8	YDS 608 163	AVG 21.0 20.4	LG 39 30	TI
RAVENS Opponents SCORING Stover L. McClain McGahee	TD 0 11 7	58 57 RU 0 10 7	115 58 PA 0 1	97 66 RT 0 0	60 K/PAT	3 FG	0 0 0	244 PTS 122 66 42	KICKOFF RE Figurs Leonhard Rice	TURNS		38	NO 29 8 7	YDS 608 163 161	AVG 21.0 20.4 23.0	LG 39 30 30	TI
RAVENS Opponents SCORING Stover L. McClain McGahee D. Mason	TD 0 11 7 5	58 57 RU 0 10 7	115 58 PA 0 1 0 5	97 66 RT 0 0 0	60 K/PAT	3 FG	0 0 0	244 PTS 122 66 42 32	KICKOFF RE Figurs Leonhard Rice Copper	TURNS		38	NO 29 8 7 2	YDS 608 163 161 35	AVG 21.0 20.4 23.0 17.5	LG 39 30 30 18	TI
RAVENS Opponents SCORING Stover L. McClain McGahee D. Mason Clayton	TD 0 11 7 5	58 57 RU 0 10 7 0	115 58 PA 0 1 0 5 3	97 66 RT 0 0 0	60 K/PAT	3 FG	0 0 0 0	244 PTS 122 66 42 32 24	KICKOFF RE Figurs Leonhard Rice Copper Zbikowski Clayton J. Johnson	TURNS		38	NO 29 8 7 2 2 1	YDS 608 163 161 35 48 12 13	AVG 21.0 20.4 23.0 17.5 24.0 12.0 13.0	LG 39 30 30 18 26 12 13	TI
RAVENS Opponents SCORING Stover L. McClain McGahee D. Mason Clayton Heap	TD 0 11 7 5 4 3	58 57 RU 0 10 7 0 1	115 58 PA 0 1 0 5 3 3	97 66 RT 0 0 0 0	60 K/PAT	3 FG	0 0 0 0 0	244 PTS 122 66 42 32 24 18	KICKOFF RE Figurs Leonhard Rice Copper Zbikowski Clayton J. Johnson Jones	TURNS		38	NO 29 8 7 2 2 1 1	YDS 608 163 161 35 48 12 13 0	AVG 21.0 20.4 23.0 17.5 24.0 12.0 13.0 0.0	LG 39 30 30 18 26 12 13 0	TI
RAVENS Opponents SCORING Stover L. McClain McGahee D. Mason Clayton Heap Reed	TD 0 11 7 5 4 3 3	58 57 RU 0 10 7 0 1 0 0	115 58 PA 0 1 0 5 3 3 0	97 66 RT 0 0 0 0 0 0 0	60 K/PAT	3 FG	0 0 0 0 0	244 PTS 122 66 42 32 24 18 18	KICKOFF RE Figurs Leonhard Rice Copper Zbikowski Clayton J. Johnson Jones Neal	TURNS		38	NO 29 8 7 2 2 1 1 1	YDS 608 163 161 35 48 12 13 0	AVG 21.0 20.4 23.0 17.5 24.0 12.0 13.0 0.0 2.0	LG 39 30 30 18 26 12 13 0	TI
RAVENS Opponents SCORING Stover L. McClain McGahee D. Mason Clayton Heap Reed Flacco	TD 0 11 7 5 4 3 3	58 57 RU 0 10 7 0 1 0 0 2	115 58 PA 0 1 0 5 3 3 0 0	97 66 RT 0 0 0 0 0 0	60 K/PAT	3 FG	0 0 0 0 0 0	244 PTS 122 66 42 32 24 18 18 12	KICKOFF RE Figurs Leonhard Rice Copper Zbikowski Clayton J. Johnson Jones Neal RAVENS	TURNS		38	NO 29 8 7 2 2 1 1 1 1 50	YDS 608 163 161 35 48 12 13 0 2 1007	AVG 21.0 20.4 23.0 17.5 24.0 12.0 13.0 0.0 2.0 20.1	LG 39 30 30 18 26 12 13 0 2	TI
RAVENS Opponents SCORING Stover L. McClain McGahee D. Mason Clayton Heap Reed Flacco Suggs	TD 0 11 7 5 4 3 3 2 2 2	58 57 RU 0 10 7 0 1 0 0 1 0 0 2	115 58 PA 0 1 0 5 3 3 0 0	97 66 RT 0 0 0 0 0 0 0 2	60 K/PAT	3 FG	0 0 0 0 0 0	244 PTS 122 66 42 32 24 18 18 12 12	KICKOFF RE Figurs Leonhard Rice Copper Zbikowski Clayton J. Johnson Jones Neal	TURNS		38	NO 29 8 7 2 2 1 1 1 1 50	YDS 608 163 161 35 48 12 13 0	AVG 21.0 20.4 23.0 17.5 24.0 12.0 13.0 0.0 2.0	LG 39 30 30 18 26 12 13 0	TI
RAVENS Opponents SCORING Stover L. McClain McGahee D. Mason Clayton Heap Reed Flacco Suggs Wilcox	TD 0 11 7 5 4 3 3	58 57 RU 0 10 7 0 1 0 0 2	115 58 PA 0 1 0 5 3 3 0 0	97 66 RT 0 0 0 0 0 0	60 K/PAT	3 FG	0 0 0 0 0 0	244 PTS 122 66 42 32 24 18 18 12	KICKOFF RE Figurs Leonhard Rice Copper Zbikowski Clayton J. Johnson Jones Neal RAVENS			38	NO 29 8 7 2 1 1 1 50 76	YDS 608 163 161 35 48 12 13 0 2 1007 1720	AVG 21.0 20.4 23.0 17.5 24.0 12.0 13.0 0.0 2.0 20.1	LG 39 30 30 18 26 12 13 0 2 39	TI
RAVENS Opponents SCORING Stover L. McClain McGahee D. Mason Clayton Heap Reed Flacco Suggs	TD 0 11 7 5 4 3 3 2 2 2 2	58 57 RU 0 10 7 0 1 0 0 1 0 0 2 0 0	115 58 PA 0 1 0 5 3 3 0 0 0 2	97 66 RT 0 0 0 0 0 0 0 0 0 2	60 K/PAT	3 FG	0 0 0 0 0 0 0	244 PTS 122 66 42 32 24 18 18 12 12	KICKOFF RE Figurs Leonhard Rice Copper Zbikowski Clayton J. Johnson Jones Neal RAVENS Opponents			38	NO 29 8 7 2 1 1 1 50 76	YDS 608 163 161 35 48 12 13 0 2 1007 1720	AVG 21.0 20.4 23.0 17.5 24.0 12.0 13.0 0.0 2.0 20.1 22.6	LG 39 30 30 18 26 12 13 0 2 39	TI
RAVENS Opponents SCORING Stover L. McClain McGahee D. Mason Clayton Heap Reed Flacco Suggs Wilcox Figurs	TD 0 11 7 5 4 3 3 2 2 2 1	58 57 RU 0 10 7 0 1 1 0 0 2 0 0 0	115 58 PA 0 1 0 5 3 3 0 0 0 2 1	97 66 RT 0 0 0 0 0 0 0 0 0 2 0	60 K/PAT	3 FG	0 0 0 0 0 0 0	244 PTS 122 66 42 32 24 18 12 12 12 6	KICKOFF RE Figurs Leonhard Rice Copper Zbikowski Clayton J. Johnson Jones Neal RAVENS Opponents FIELD GOALS Stover Hauschka			38	NO 29 8 7 2 1 1 1 50 76 1-19 0/0 0/0	YDS 608 163 161 35 48 12 13 0 2 1007 1720 20-29 11/11 0/0	AVG 21.0 20.4 23.0 17.5 24.0 12.0 0.0 2.0 20.1 22.6 30-39 11/12 0/0	LG 39 30 30 18 26 12 13 0 2 39 100t 40-49 5/9 0/0	50- 0/
RAVENS Opponents SCORING Stover L. McClain McGahee D. Mason Clayton Heap Reed Flacco Suggs Wilcox Figurs Leonhard	TD 0 11 7 5 4 3 3 2 2 2 1 1 1	58 57 RU 0 10 7 0 1 0 0 2 0 0 0 0 0	115 58 PA 0 1 0 5 3 3 0 0 0 2 1 0	97 66 RT 0 0 0 0 0 0 0 0 0 0 0 0 0 0 0 0 0 0	60 K/PAT	3 FG	0 0 0 0 0 0 0 0	PTS 122 66 42 32 24 18 12 12 12 6 6	KICKOFF RE Figurs Leonhard Rice Copper Zbikowski Clayton J. Johnson Jones Neal RAVENS Opponents FIELD GOAL: Stover Hauschka RAVENS			38	NO 29 8 7 2 2 1 1 1 50 76 1-19 0/0 0/0 0/0	YDS 608 163 161 35 48 12 13 0 2 1007 1720 20-29 11/11 0/0 11/11	AVG 21.0 20.4 23.0 17.5 24.0 12.0 13.0 0.0 2.0 20.1 22.6 30-39 11/12 0/0 11/12	LG 39 30 30 18 26 12 13 0 2 39 100t 40-49 5/9 0/0 5/9	T[
RAVENS Opponents SCORING Stover L. McClain McGahee D. Mason Clayton Heap Reed Flacco Suggs Wilcox Figurs Leonhard D. Williams J. McClain Hauschka	TD 0 111 7 5 4 3 3 2 2 2 1 1 1 0 0 0	58 57 RU 0 10 7 0 1 0 0 0 2 0 0 0 0 0 0 0 0 0 0 0 0 0 0	115 58 PA 0 1 0 5 3 3 0 0 0 2 1 1 0 0 0 0 0 0 0 0 0 0 0 0 0 0	97 66 RT 0 0 0 0 0 0 0 2 0 0 0 1 0 0 0 0 0 0 0 0	60 K/PAT 41/41	3 FG 27/33	0 0 0 0 0 0 0 0 0 0 0 0 0 0 0	PTS 122 66 42 32 24 18 12 12 12 6 6 6	KICKOFF RE Figurs Leonhard Rice Copper Zbikowski Clayton J. Johnson Jones Neal RAVENS Opponents FIELD GOALS Stover Hauschka			38	NO 29 8 7 2 1 1 1 50 76 1-19 0/0 0/0	YDS 608 163 161 35 48 12 13 0 2 1007 1720 20-29 11/11 0/0	AVG 21.0 20.4 23.0 17.5 24.0 12.0 0.0 2.0 20.1 22.6 30-39 11/12 0/0	LG 39 30 30 18 26 12 13 0 2 39 100t 40-49 5/9 0/0	TE () () () () () () () () () () () () ()
RAVENS Opponents SCORING Stover L. McClain McGahee D. Mason Clayton Heap Reed Flacco Suggs Wilcox Figurs Leonhard D. Williams J. McClain Hauschka RAVENS	TD 0 11 7 5 4 3 3 2 2 2 1 1 1 0 0 42	58 57 RU 0 10 7 0 1 0 0 2 0 0 0 0 0 0 0 0 0 0 0 0 0 0 0	115 58 PA 0 1 0 5 3 3 0 0 0 2 1 0 1 0 0 1 0 0 0 1 0 0 0 1 0 0 0 1 0 0 0 0 0 1 0	97 66 RT 0 0 0 0 0 0 0 2 0 0 1 0 0 0 0 0 0 0 0 0	60 K/PAT 41/41	3 FG 27/33 1/2 28/35	0 0 0 0 0 0 0 0 0 0 0 0 0 0 0 0 0 0 0	PTS 122 66 42 32 24 18 12 12 12 6 6 6 4 3 385	KICKOFF RE Figurs Leonhard Rice Copper Zbikowski Clayton J. Johnson Jones Neal RAVENS Opponents FIELD GOALS Stover Hauschka RAVENS Opponents	S	N)(33G.;		NO 29 8 7 2 2 1 1 1 50 76 1-19 0/0 0/0 0/0 2/2	YDS 608 163 161 35 48 12 13 0 2 1007 1720 20-29 11/11 0/0 11/11	AVG 21.0 20.4 23.0 17.5 24.0 12.0 0.0 20.1 22.6 30-39 11/12 6/6	LG 39 30 30 18 26 12 13 0 2 39 100t 40-49 5/9 0/0 5/9 5/6	TE (((((((((((((((((((
RAVENS Opponents SCORING Stover L. McClain McGahee D. Mason Clayton Heap Reed Flacco Suggs Wilcox Figurs Leonhard D. Williams J. McClain Hauschka	TD 0 111 7 5 4 3 3 2 2 2 1 1 1 0 0 0	58 57 RU 0 10 7 0 1 0 0 0 2 0 0 0 0 0 0 0 0 0 0 0 0 0 0	115 58 PA 0 1 0 5 3 3 0 0 0 2 1 1 0 0 0 0 0 0 0 0 0 0 0 0 0 0	97 66 RT 0 0 0 0 0 0 0 2 0 0 0 1 0 0 0 0 0 0 0 0	60 K/PAT 41/41	3 FG 27/33	0 0 0 0 0 0 0 0 0 0 0 0 0 0 0	PTS 122 66 42 32 24 18 12 12 12 6 6 6	KICKOFF RE Figurs Leonhard Rice Copper Zbikowski Clayton J. Johnson Jones Neal RAVENS Opponents FIELD GOAL: Stover Hauschka RAVENS	S 21G)(48		20G)(38	NO 29 8 7 2 2 1 1 1 50 76 1-19 0/0 0/0 0/0 2/2 8G,45N	YDS 608 163 161 35 48 12 13 0 2 1007 1720 20-29 11/11 0/0 11/11 7/7	AVG 21.0 20.4 23.0 17.5 24.0 12.0 13.0 0.0 20.1 22.6 30-39 11/12 6/6	LG 39 30 30 18 26 12 13 0 2 39 100t 40-49 5/9 0/0 5/9 5/6	TE (((((((((((((((((((
RAVENS Opponents SCORING Stover L. McClain McGahee D. Mason Clayton Heap Reed Flacco Suggs Wilcox Figurs Leonhard D. Williams J. McClain Hauschka RAVENS	TD 0 11 7 5 4 3 3 2 2 2 1 1 1 0 0 42 26	58 57 RU 0 10 7 0 1 0 0 0 0 0 0 0 0 0 0 0 0 0 0	115 58 PA 0 1 0 5 3 3 0 0 0 2 1 0 1 0 0 1 0 0 1 0 0 0 1 0 0 0 0	97 666 RT 0 0 0 0 0 0 2 0 0 1 0 0 0 0 0 0 0 0 0 0	0/0 41/41 0/0 41/41 25/25	3 FG 27/33 1/2 28/35 21/22	0 0 0 0 0 0 0 0 0 0 0 0 0 0 0 0 0 0 0	PTS 122 66 42 32 24 18 12 12 12 6 6 6 4 3 385	KICKOFF RE Figurs Leonhard Rice Copper Zbikowski Clayton J. Johnson Jones Neal RAVENS Opponents FIELD GOAL Stover Hauschka RAVENS Opponents Stover: (47N,	S 21G)(48 3)(50N)(3	2B,38G	20G)(38)(44G,4;	NO 29 8 7 2 2 1 1 1 50 76 1-19 0/0 0/0 0/0 2/2 8G,45N	YDS 608 163 161 35 48 12 13 0 2 1007 1720 20-29 11/11 0/0 11/11 7/7	AVG 21.0 20.4 23.0 17.5 24.0 12.0 13.0 0.0 20.1 22.6 30-39 11/12 6/6	LG 39 30 30 18 26 12 13 0 2 39 100t 40-49 5/9 0/0 5/9 5/6	500 0/ 1// 1// 1// 3,30G

SACKS: Suggs 8, J. Johnson 5, Pryce 4.5, Lewis 3.5, Ivy 2.5, J. McClain 2.5, Scott 1.5, Ayanbadejo 1, Bannan 1, Leonhard 1, Ngata 1, Reed 1, (group) 1, Jones 0.5, RAVENS 34, Opponents 33

FUM/LOST: Flacco 11/2, L. McClain 4/1, Figurs 3/0, McGahee 3/3, D. Mason 2/1, Brown 1/0, Heap 1/1, Leonhard 1/0, Reed 1/0, Rice 1/1

PASSING ATT COMP **YARDS** COMP% YDS/ATT TD TD% INT INT% LG SACK/LOST **RATING** 3.3 2.8 32/276 80.3 Flacco 428 257 2971 60.0 6.94 14 12 70t 0 T. Smith 4 3 82 75.0 20.50 25.0 0.0 43 1/1 156.3 Clayton 100.0 100.0 0.0 RAVENS 433 261 3085 60.3 7.12 3.7 12 2.8 70t 33/277 82.8 Opponents 528 3132 52.3 5.93 34/257 60.6

Hauschka: ()()()()()()()()(54G)()(53N)()()()()()

Opponents: (43G)(38G)(49G,19G,46G)(35G,26G)(37G)(21G,26G)(22G)

(23G,54G)(23G,48G)(19G)()(21G)(48N,43G)(31G,30G)(35G)()

DEFENSIVE

SPECIAL TEAMS

FROM COACHES VIDEO										FROM COACHES VIDEO							
PLAYER	TT	SOLO	AS S	SACKS	YDS LOST	INT	RET. YDS	PD	FF	FR	PLAYER	TT	SOLO	AS	FF	FR	вк
Lewis, Ray	160	84	76	3.5	32.5	3	43	12	1	2	Ayanbadejo, Brendon	30	18	12	0	1	0
Scott, Bart	104	54	50	1.5	12	0	0	5	0	0	Zbikowski, Tom	23	19	4	1	0	0
Suggs, Terrell	102	62	40	8	69.5	2	86	11	2	1	McClain, Jameel	17	8	9	0	0	1
Leonhard, Jim	85	61	24	1	7	1	35	6	0	0	Nakamura, Haruki	14	11	3	0	0	0
Johnson, Jarret	82	46	36	5	32	0	0	4	2	1	Greisen, Nick	12	5	7	0	0	0
Ngata, Haloti	77	43	34	1	8	2	8	4	0	0	Barnes, Antwan	9	7	2	0	0	0
Bannan, Justin	56	30	26	1	6	1	-4	3	0	0	· '	-			-	0	-
Ivy, Corey	46	39	7	2.5	7	0	0	5	1	0	Stone, Daren	8	4	4	0	1	0
Douglas, Marques		24	19	0	0	0	0	0	0	0	Ivy, Corey	7	7	0	0	0	0
Reed, Ed	40	32	8	. 1	9	9	264	14	1	2	Wilcox, Daniel	7	5	2	0	0	0
Pryce, Trevor	35	20	15	4.5	23	0	0	6	0	0	Gooden, Tavares	6	6	0	0	0	0
Washington, Fabia		30	4	0	0	1	12	19	0	0	Jones, Edgar	6	4	2	0	1	0
Walker, Frank	33	28	5	0	0	1	0	14	2	0	Figurs, Yamon	5	4	1	0	0	0
Rolle, Samari	27	22 17	5	0	0	3	5	13	1	0	Oglesby, Evan	5	4	1	0	0	0
McAlister, Chris	19		2	0	0	3	28	7	0	1	Koch, Sam	3	3	0	0	0	0
McKinney, Brandor		12 9	5	0	0	0	0	0	0		Smith, Marcus	3	3	0	0	0	0
Landry, Dawan	14	-	0	0	-	0	0	0	0	0	1	-	-	•	-	•	-
McClain, Jameel Barnes, Antwan	8 5	8	2	2.5	26.5	0	0	0	0	0	Stover, Matt	2	2	0	0	0	0
Greisen, Nick	5	5	0	0	0	0	0	0	0	0	Walker, Frank	2	2	0	0	0	0
Ogelsby, Evan	4	4	0	0	0	0	0	0	0	1	Copper, Terrance	1	1	0	0	0	0
Nakamura, Haruki		2	1	0	0	0	0	1	0	0	Hauschka, Steve	1	1	0	0	0	0
Ayanbadejo, Brendo	_	1	1	1	9	0	0	0	0	0	Landry, Dawan	1	1	0	0	0	0
Jones, Edgar	1	1	0	0.5	4.5	0	0	0	0	0	Leonhard, Jim	1	1	0	0	0	0
Zbikowski, Tom	- 1	1	0	0.5	0	0	0	0	0	0	McCune, Robert	1	1	0	0	0	0
Stone, Daren	0	0	0	0	0	0	0	1	0	0	Martin, Derrick	1	1	0	0	0	0
	1005	638	-	33	246	26	477	125	10	9	TOTALS	165	118	47	1	3	1

TOP THREE

	SOLO		SACKS		FF		FR		PD
84	Ray Lewis	8	Terrell Suggs	2	3 Players	2	Ray Lewis	19	Fabian Washington
62	Terrell Suggs	5	Jarret Johnson	1	4 Players	2	Ed Reed	14	Ed Reed
61	Jim Leonhard	4.5	Trevor Prvce			1	5 Plavers	14	Frank Walker

USUAL STARTERS

WR	89	Mark Clayton	LDT	94	Justin Bannan
LT	71	Jared Gaither	NT	92	Haloti Ngata
LG	66	Ben Grubbs	RDT	90	Trevor Pryce
С	60	Jason Brown	LOLB	95	Jarret Johnson
RG	65	Chris Chester	LILB	52	Ray Lewis
RT	79	Willie Anderson	RILB	57	Bart Scott
TE	86	Todd Heap	ROLB	55	Terrell Suggs
WR	85	Derrick Mason	LCB	31	Fabian Washington
QB	5	Joe Flacco	RCB	22	Samari Rolle
RB	23	Willis McGahee	SS	36	Jim Leonhard
FB	33	Le'Ron McClain	FS	20	Ed Reed

COACHES

John Harbaugh, Head Coach; Rex Ryan, Asst. Head Coach/Defensive Coordinator; Cam Cameron, Offensive Coordinator; Jerry Rosburg, Special Teams Coordinator; Clarence Brooks, Defensive Line; Mark Carrier, Defensive Backs; John Dunn, Asst. Strength and Conditioning; Vic Fangio, Special Assistant to the Head Coach/Defense; Wade Harman, Tight Ends; Jim Hostler, Wide Receivers; Hue Jackson, Quarterbacks; Marwan Maalouf, Assistant Special Teams; John Matsko, Offensive Line; Greg Mattison, Linebackers; Andy Moeller, Assistant Offensive Line; Wilbert Montgomery, Running Backs; Chuck Pagano, Secondary; Mike Pettine, Outside Linebackers; Bob Rogucki, Strength and Conditioning; Craig Ver Steeg, Offensive Assistant

RAVENS HONOR ROLL

Pro Bowl: ST Brendon Ayanbadejo, LB Ray Lewis (starter), FB Le'Ron McClain (starter), S Ed Reed (starter), OLB Terrell Suggs Pro Bowl Alternates: DT Haloti Ngata (1st); LB Bart Scott (2nd); WR Derrick Mason (3rd)

Pro Bowl Alternates: D1 Halott Ngata (1st); LB Bart Scott (2nd); WR Derrick Mason (3rd)

Diet Pepsi Rookle of the Year: QB Joe Flacco

USA Today's All-Joe Team: C Jason Brown, P Sam Koch, T Jared Gaither, DT Haloti Ngata

NFL Players of the Month: QB Joe Flacco (Rookle, November) - Offense, S Ed Reed (December) - Defense

NFL Players of the Week: QB Joe Flacco (Week 9) - Offense, P Sam Koch (Week16) - Special Teams,

LB Ray Lewis (Week 10) - Defense, S Ed Reed (Weeks 12, 14) - Defense, OLB Terrell Suggs (Week7) - Defense

Ed Block Courage Award: S Ed Reed

Ravens Roost Unsung Hero: C Jason Brown Ravens Roost Extra Effort: P Sam Koch Ravens Nest Player of the Year: WR Derrick Mason

SEASON TRENDS

Doct

	Reg.	Post.		нед.	Post.
Record	. 11-5	2-1	When Scoring First	8-2	0-0
vs. AFC North	4-2	0-1	When Not Scoring First	3-3	2-1
vs. AFC	8-4	2-1	Positive Turnover Ratio	11-3	2-0
vs. NFC	3-1	0-0	Negative Turnover Ratio	0-2	0-1
Home	6-2	0-0	Winning Penalty Ratio	8-2	1-0
Away	5-3	2-1	Losing Penalty Ratio	3-3	1-0
On Grass	3-1	2-1	Overtime	0-1	0-0
Artificial Turf	8-4	0-0	Preseason	1-3	N/A
Outdoors	9-4	2-1	With a 100-Yard Rusher	4-0	0-0
Indoors	2-1	0-0	With a 100-Yard Receiver	3-1	0-0
Leading at Halftime	9-2	1-0	Without a 100-yard Rusher	7-5	2-1
Trailing at Halftime	1-2	0-1	Without a 100-yard Receiver	8-4	2-1
Tied at Halftime	1-1	1-0	When Allowing a 100-Yard Rusher	0-0	0-0
Tied After 3 Quarters	0-0	1-0	When Not Allowing a 100-Yard Rusher	11-5	2-1
Leading After 3 Quarters	. 10-2	1-0	When Allowing a 100-Yard Receiver	0-2	1-0
Trailing After 3 Quarters			When Not Allowing a 100-Yard Receiver	11-3	1-1
Winning Coin Toss	1-3	0-1	With a 300-Yard Passer	0-0	0-0
Losing Coin Toss	. 10-2	2-0	Without a 300-Yard Passer	11-5 .	2-1
Decided by 7 Points or less	1-3	1-0	When Allowing a 300-Yard Passer	0-0	0-0
Decided by 3 Points or less	0-2	1-0	When Not Allowing a 300-Yard Passer	11-5	2-1

2008 POSTSEASON STATISTICS

RESULTS AND ATTENDANC	E		RUSHING	NO	YDS	AVG	LG	TD
WON 2, LOST 1			McGahee	39	154	3.9	48	2
01/04 W 27-9	at Miami	74,240	L. McClain	32	90	2.8	11	1
01/10 W 13-10	at Tennessee	69,143	Clayton	1	16	16.0	16	0
01/18 L 14-23	at Pittsburgh	65,350	Flacco	12	5	0.4	5t	1
TE 444 OT4TIOTIOS	DAVENO	OPPONENT	Neal	2	5	2.5	4	0
TEAM STATISTICS	RAVENS	OPPONENT	Rice	1	2	2.0	2	0
TOTAL FIRST DOWNS	38	50	T. Smith	1	2	2.0	2	0
Rushing	16	10	RAVENS	88	274	3.1	48	4
Passing	18	36	Opponents	77	220	2.9	32	1
Penalty	4	4	''					
3rd Down: Made/Att	11/38	13/42	RECEIVING	NO	YDS	AVG	LG	TD
3rd Down Pct.	28.9	31.0	D. Mason	12	190	15.8	48t	1
4th Down: Made/Att	0/1	0/3	Clayton	6	79	13.2	37	0
4th Down Pct.	0.0	0.0	Heap	5	80	16.0	31	0
POSSESSION AVG.	26:26	33:34	McGahee	4	26	6.5	11	0
TOTAL NET YARDS	695	942	Rice	3	43	14.3	22	0
Avg. Per Game	231.7	314.0	Neal	2	15	7.5	8	0
Total Plays	166	198	Wilcox	1	4	4.0	4	0
Avg. Per Play	4.2	4.8	RAVENS	33	437	13.2	48t	1
NET YARDS RUSHING	274	220	Opponents	67	788	11.8	65t	2
Avg. Per Game	91.3	73.3	INTERCEPTIONS	NO	YDS	AVG	LG	TD
Total Rushes	88	77	Reed	2	76	38.0	64t	1
NET YARDS PASSING	421	722	Leonhard	1	20	20.0	20	0
Avg. Per Game	140.3	240.7	Washington	1	12	12.0	12	0
Sacked/Yards Lost	3/16	8/66	Rolle	1	3	3.0	3	0
Gross Yards	437	788	RAVENS	5	111	22.2	64t	1
Att./Completions	75/33	`113/67	Opponents	3	47	15.7	40t	1
Completion Pct.	44.0	59.3	Opponents	3	47	13.7	401	
Had Intercepted	3	5	PUNTING NO YDS	AVG NET	TB	IN	LG	BLK
PUNTS/AVERAGE	20/42.3	14/43.5	Koch 20 845	42.3 38.1	2	7	52	0
NET PUNTING AVG.	20/38.1	14/32.4	RAVENS 20 845	42.3 38.1	2	7	52	0
PENALTIES/YARDS	21/152	22/190	Opponents 14 609	43.5 32.4	2	1	66	0
FUMBLES/BALL LOST	4/2	9/4	PUNT RETURNS	RET FC	YDS	AVG	LG	TD
TOUCHDOWNS	6	4	Leonhard	9 2	115	12.8	45	0
Rushing	4	1	RAVENS	9 2	115	12.8	45 45	0
Passing	1	2		10 4	44	4.4	45 25	0
Returns	1	1	Opponents	10 4	44	4.4	25	U
			KICKOFF RETURNS	NO	YDS	AVG	LG	TD
SCORE BY PERIODS 1	2 3		Zbikowski	3	68	22.7	31	0
RAVENS 10	17 7 20		Figurs	2	19	9.5	18	0
OPPONENTS 16	7 3 16	6 0 42	Rice	2	31	15.5	17	0
			L. McClain	1	23	23.0	23	0
SCORING TD RU	PA RT K/PA		Wilcox	1	14	14.0	14	0
Stover 0 0	0 0 6/		RAVENS	9	155	17.2	31	0
McGahee 2 2	0 0	0 12	Opponents	10	237	23.7	34	0
Flacco 1 1	0 0	0 6	FIELD GOALS	1 10	20.20	30-39	40.40	50+
D. Mason 1 0	1 0	0 6						
L. McClain 1 1	0 0	0 6	Stover	0/0	2/2	1/1	1/1	0/0
Reed 1 0	0 1	0 6	RAVENS	0/0 1/1	2/2 1/1	1/1	1/1 2/2	0/0 0/1
RAVENS 6 4	1 1 6/		Opponents	1/1	1/1	1/1	212	U/ I
Opponents 4 1	2 1 3/	4 5/6 0 42	Stover: (22G 21G)(21G 42G)	()				
	NS 0-0, Opponents 0	.0	Stover: (23G,31G)(21G,43G)					

SACKS: Suggs 4, Douglas 1, Ngata 1, Pryce 1, Leonhard 0.5,

Nakamura 0.5, RAVENS 8, Opponents 3

FUM/LOST: Leonhard 2/0, L. McClain 1/1, McGahee 1/1

PASSING	ATT	COMP	YARDS	COMP%	YDS/ATT
Flacco	75	33	437	44.0	5.83
RAVENS	75	33	437	44.0	5.83
Opponents	113	67	788	59.3	6.97

RAVENS: (23G,31G)(21G,43G)() Opponents: (19G)(51N,27G)(34G,42G,46G)

INT INT% 3 4.0 3 4.0 50.8 **50.8** TD% 1.3 1.3 LG SACK/LOST 48t 3/16

DEFENSIVE

SPECIAL TEAMS

FROM COACHES VIDEO											FROM COACHES VIDEO						
PLAYER	тт	SOLO	AS	SACKS	YDS LOST	INT	RET. YDS	PD	FF	FR	PLAYER	TT	SOLO	AS	FF	FR	вк
Lewis, Ray	29	23	6	0	0	0	0	1	2	0	Ayanbadejo, Brendon	3	3	0	0	0	0
Scott, Bart	26	22	4	0	0	0	0	0	0	0				-		-	-
Leonhard, Jim	16	14	2	0.5	5	1	20	1	1	2	Greisen, Nick	3	3	0	0	0	0
Washington, Fabian	15	13	2	0	0	1	12	3	0	1	McClain, Jameel	3	2	1	0	0	0
Ngata, Haloti	12	10	2	1	8	0	0	0	0	0	Nakamura, Haruki	3	3	0	0	0	0
Bannan, Justin	11	9	2	0	0	0	0	0	0	0	Nakamura, Haruki	3	3	U	U	U	U
Suggs, Terrell	11	10	1	4	35	0	0	0	0	1	Smith, Marcus	3	3	0	0	0	0
Douglas, Marques	8	4	4	1	7	0	0	0	1	0	Stone, Daren	2	1	1	0	0	0
Reed, Ed	7	6	1	0	0	2	76	3	0	0	· '	_			-	-	-
Johnson, Jarret	6	6	0	0	0	0	0	0	1	0	Jones, Edgar	1	1	0	0	0	0
Rolle, Samari	6	4	2	0	0	1	3	2	0	0	Katula, Matt	1	1	0	0	0	0
Ivy, Corey	5	5	0	0	0	0	0	1	0	0	Oslashy Fyon	4	0	4	0	0	0
Walker, Frank	5	5	0	0	0	0	0	2	0	0	Oglesby, Evan	- 1	U	- 1	U	U	U
Nakamura, Haruki	4	3	1	0.5	5	0	0	0	0	0	Walker, Frank	1	1	0	0	0	1
McKinney, Brandon	3	2	1	0	0	0	0	0	0	0	Wilcox, Daniel	1	0	1	0	0	0
Pryce, Trevor	3	3	0	1	6	0	0	1	0	0	· '		-		-	-	-
Oglesby, Evan	2	2	0	0	0	0	0	0	0	0	Zbikowski, Tom	1	0	1	0	0	0
Zbikowski, Tom	2	1	1	0	0	0	0	0	0	0	Leonhard, Jim	0	0	0	0	1	0
McClain, Jameel	1	1	0	0	0	0	0	0	0	0	TOTALS	23	18	5	0	-	4
TOTALS	172	143	29	8	66	5	111	14	5	4	IOIALS	23	10	5	U	,	'

RESULTS A																	
	ND AT	TENDAN	CE						RUSHING				NO	YDS	AVG	LG	TD
WON 9, LOS									Rice				254	1339	5.3	59t	7
WILD CARE	D/AFC	DIVISION	IAL GAI	ME					McGahee				109	544	5.0	77t	12
	W	38-2		Kansa				71,099	L. McClain				46	180	3.9	20	2
	W	31-2			Diego			66,882	Flacco				35	56	1.6	10	0
	W	34-		Clevel				70,950	T. Smith				8 4	31	3.9	15t	1
	L	21-2			/ Englar	ıd		68,756	Clayton				5	28 17	7.0	12 7	0
	L	14-1		Cincin				71,161	Parmele				1		3.4 2.0		0
	L	31-3		at Min				63,689	Heap Mason				1	2	2.0	2	0
	W	30-		Denve	•			71,132	K. Washingtor	,			1	1	1.0	1	0
	L	7-1		at Cind				64,313	Lawrence				4	0	0.0	4	0
	W	16-		at Clev				69,023	RAVENS				468	2200	4.7	77t	22
	L	15-1		Indian				71,320	Opponents				435	1492	3.4	58	8
	W	20-17 O		Pittsbu				71,314	Орроненко				-100	1402	0.4	00	·
	L	14-2			en Bay			70,286	RECEIVING				NO	YDS	AVG	LG	TD
	W	48-		Detroit				70,673	Rice				78	702	9.0	63	1
	W	31-		Chicag				71,011	Mason				73	1028	14.1	72t	7
	L	20-2		at Pitts				64,068	Heap				53	593	11.2	31	6
01/03	W	21-1	3	at Oak	land			38,400	Clayton				34	480	14.1	54	2
									K. Washingtor	n			34	431	12.7	28	2
TEAM STAT	ISTICS	3		RAVE	NS		OPF	ONENT	L. McClain				21	141	6.7	19	0
TOTAL FIRS					20			280	McGahee				15	85	5.7	14	2
Rushing					15			82	D. Williams				8	142	17.8	34	1
Passino				1	87			164	L. Smith				2	31	15.5	26	0
Penalty					18			34	Jones				1	8	8.0	8	0
3rd Dov		de/Att		89/2	14			80/218	Lawrence				1	4	4.0	4	0
3rd Dov				41.6	6%			36.7%	Oher				1	-8	-8.0	-8	0
4th Dov	vn: Mad	de/Att		6/	13			7/17	RAVENS				321	3637	11.3	72t	21
4th Dov	vn Pct.			46.2	2%			41.2%	Opponents				306	3506	11.5	81t	17
POSSESSIO	ON AVO	3.		29:	18			30:42									
TOTAL NET	YARD	S		56	19			4808	INTERCEPTION	ONS			NO	YDS	AVG	LG	TD
Avg. Pe	r Game	9		35	1.2			300.5	Landry				4	89	22.3	48t	1
Total Pla	ays)14			991	Foxworth				4	34 111	8.5 37.0	19 52t	0
Avg. Pe				į	5.5			4.9	Reed Carr				2	24	12.0	13	1
NET YARDS	RUSH	IING		22	00			1492	Zbikowski				2	13	6.5	21	0
Avg. Pe	r Game	9		13	7.5			93.3	Johnson				2	8	4.0	8	0
Total Ru					68			435	Ellerbe				1	28	28.0	28	0
NET YARDS					19			3316	Kruger				i	26	26.0	26	0
Avg. Pe	r Game	9		213				207.3	Barnes				i	4	4.0	4	0
Sacked		Lost		36/2				32/190	Ayanbadejo				i	0	0.0	Ö	0
Gross Y	'ards				37			3506	Walker				i	Ö	0.0	Ö	ő
								524/306									
Attempt	s/Com			510/3					Lewis				0	9		9	0
Comple	ts/Cometion Po	t.		62.9	9%			58.4%	Lewis RAVENS				22	9 346	15.7	9 52t	0 2
Comple Had Inte	ts/Com etion Po ercepte	t. d		62.9	9% 13			22	RAVENS								
Comple Had Inte PUNTS/AVE	ts/Cometion Poercepte ERAGE	t. d		62.9 74/4 3	9% 13 3.1			22 79/43.4					22	346	15.7	52t	2
Comple Had Into PUNTS/AVE NET PUNTI	ts/Cometion Po ercepte ERAGE NG AV	t. d G.		62.9 74/4 ;	9% 13 3.1 7.9			22 79/43.4 37.2	RAVENS Opponents	NO	YDS	AVG	22	346 195	15.7	52t	2
Comple Had Into PUNTS/AVE NET PUNTI PENALTIES	ts/Cometion Poercepte ERAGE NG AV	t. d G. S		74/43 3 115/10	9% 13 3.1 7.9 94			22 79/43.4 37.2 88/741	RAVENS	NO 73	YDS 3188	AVG 43.7	22 13	346 195 TB	15.7 15.0	52t 70	2 0
Comple Had Inte PUNTS/AVE NET PUNTI PENALTIES FUMBLES/I	ts/Cometion Poercepte ERAGE NG AV B/YARD	t. d G. S		74/43 3 115/10	9% 13 3.1 7.9 94 9/9			22 79/43.4 37.2 88/741 20/10	RAVENS Opponents PUNTING				22 13 NET	346 195 TB 5	15.7 15.0 IN	52t 70 LG	2 0 BLK
Comple Had Into PUNTS/AVE NET PUNTI PENALTIES FUMBLES/I TOUCHDOV	ts/Cometion Poercepte ERAGE NG AV S/YARD BALL I	t. d G. S		74/43 3 115/10	9% 13 3.1 7.9 94 9/9			22 79/43.4 37.2 88/741 20/10 27	RAVENS Opponents PUNTING Koch	73	3188	43.7	22 13 NET 37.9	346 195 TB 5	15.7 15.0 IN 26	52t 70 LG 60	2 0 BLK 1
Comple Had Into PUNTS/AVE NET PUNTI PENALTIES FUMBLES/I TOUCHDOV Rushing	ts/Cometion Postion Po	t. d G. S		74/4: 3 115/10	9% 13 3.1 7.9 94 9/9 47 22			22 79/43.4 37.2 88/741 20/10 27 8	PUNTING Koch RAVENS Opponents	73 74 79	3188 3188	43.7 43.1 43.4	22 13 NET 37.9 37.9 37.2	346 195 TB 5 5	15.7 15.0 IN 26 26 24	52t 70 LG 60 60 61	2 0 BLK 1 1 0
Comple Had Into PUNTS/AVE NET PUNTI PENALTIES FUMBLES/I TOUCHDOV Rushing Passing	is/Comption Poercepte ERAGE NG AV S/YARD BALL I WNS	t. d G. S		74/4: 3 115/10	9% 13 3.1 7.9 94 9/9 47 22 21			22 79/43.4 37.2 88/741 20/10 27 8 17	PUNTING Koch RAVENS Opponents PUNT RETUF	73 74 79	3188 3188	43.7 43.1 43.4 RET	22 13 NET 37.9 37.9 37.2	346 195 TB 5 5 10	15.7 15.0 IN 26 26 24 AVG	52t 70 LG 60 60 61 LG	2 0 BLK 1 1 0
Comple Had Into PUNTS/AVE NET PUNTI PENALTIES FUMBLES/I TOUCHDOV Rushing	is/Comption Poercepte ERAGE NG AV S/YARD BALL I WNS	t. d G. S		74/4: 3 115/10	9% 13 3.1 7.9 94 9/9 47 22			22 79/43.4 37.2 88/741 20/10 27 8	PUNTING Koch RAVENS Opponents PUNT RETUR Carr	73 74 79	3188 3188	43.7 43.1 43.4 RET	22 13 NET 37.9 37.9 37.2 FC	346 195 TB 5 5 10 YDS 262	15.7 15.0 IN 26 26 24 AVG 8.2	52t 70 LG 60 60 61 LG 34	2 0 BLK 1 0 TD 0
Comple Had Interpretation PUNTS/AVE NET PUNTI PENALTIES FUMBLES/I TOUCHDOV Rushing Passing Returns	is/Competion Polercepte ERAGE NG AV 6/YARD BALL I WNS	et. ed G. es LOST		62.9 74/43 3 115/10 19	9% 13 3.1 7.9 94 9/9 47 22 21			22 79/43.4 37.2 88/741 20/10 27 8 17 2	PUNTING Koch RAVENS Opponents PUNT RETUF Carr Reed	73 74 79	3188 3188	43.7 43.1 43.4 RET 32 7	22 13 NET 37.9 37.9 37.2 FC 17 1	346 195 TB 5 5 10 YDS 262 29	15.7 15.0 IN 26 26 24 AVG 8.2 4.1	52t 70 LG 60 60 61 LG 34 9	2 0 BLK 1 1 0 TD 0
Comple Had Inte PUNTS/AVE NET PUNTI PENALTIES FUMBLES/I TOUCHDOV Rushing Passing Returns	is/Competion Polercepte ERAGE NG AV 6/YARD BALL I WNS	et. ed G. es LOST	2	62.9 74/43 3 115/10 19	9% 13 3.1 7.9 94 9/9 47 22 21 4		OŢ	22 79/43.4 37.2 88/741 20/10 27 8 17 2	RAVENS Opponents PUNTING Koch RAVENS Opponents PUNT RETUR Carr Reed Webb	73 74 79	3188 3188	43.7 43.1 43.4 RET 32 7	22 13 NET 37.9 37.9 37.2 FC 17 1 0	346 195 TB 5 5 10 YDS 262 29 -1	15.7 15.0 IN 26 26 24 AVG 8.2 4.1	52t 70 LG 60 60 61 LG 34 9	2 0 BLK 1 1 0 TD 0 0
Comple Had Inte PUNTS/AVE NET PUNTI PENALTIES FUMBLES/I TOUCHDOV Rushing Passing Returns SCORE BY RAVENS	es/Cometion Poerceptes ERAGE NG AV S/YARD BALL I WNS	et. ed G. SS SOST	81	62.9 74/43 3 115/10 19	9% 13 3.1 7.9 94 9/9 47 22 21 4	7	3	22 79/43.4 37.2 88/741 20/10 27 8 17 2 PTS 391	PUNTING Koch RAVENS Opponents PUNT RETUR Carr Reed Webb RAVENS	73 74 79	3188 3188	43.7 43.1 43.4 RET 32 7 0 39	22 13 NET 37.9 37.2 FC 17 1 0 18	346 195 TB 5 5 10 YDS 262 29 -1 290	15.7 15.0 IN 26 26 24 AVG 8.2 4.1	52t 70 LG 60 61 LG 34 9 -1 34	2 0 BLK 1 1 0 TD 0 0 0
Comple Had Inte PUNTS/AVE NET PUNTI PENALTIES FUMBLES/I TOUCHDOV Rushing Passing Returns	es/Cometion Poercepte ERAGE NG AV S/YARD BALL I WNS	et. ed G. es LOST		62.9 74/43 3 115/10 19	9% 13 3.1 7.9 94 9/9 47 22 21 4			22 79/43.4 37.2 88/741 20/10 27 8 17 2	RAVENS Opponents PUNTING Koch RAVENS Opponents PUNT RETUR Carr Reed Webb	73 74 79	3188 3188	43.7 43.1 43.4 RET 32 7	22 13 NET 37.9 37.2 FC 17 1 0 18	346 195 TB 5 5 10 YDS 262 29 -1	15.7 15.0 IN 26 26 24 AVG 8.2 4.1	52t 70 LG 60 60 61 LG 34 9	2 0 BLK 1 1 0 TD 0 0
Comple Had Inti PUNTS/AVE NET PUNTI PENALTIES FUMBLES/I TOUCHDOV Rushing Passing Returns SCORE BY RAVENS Opponents	ss/Cometion Poercepte ercepte ERAGE NG AV S/YARD BALL I WNS 9 3 5	DDS 1 77 57	81 95	62.9 74/43 3 115/10 19	9% 13 3.1 7.9 94 9/9 47 22 21 4	7 62	3	22 79/43.4 37.2 88/741 20/10 27 8 17 2 PTS 391 261	RAVENS Opponents PUNTING Koch RAVENS Opponents PUNT RETUR Carr Reed Webb RAVENS Opponents	73 74 79 RNS	3188 3188	43.7 43.1 43.4 RET 32 7 0 39	22 13 NET 37.9 37.9 37.2 FC 17 1 0 18 12	346 195 TB 5 5 10 YDS 262 29 -1 290 287	15.7 15.0 IN 26 26 24 AVG 8.2 4.1 7.4 7.6	52t 70 LG 60 60 61 LG 34 9 -1 34 49t	2 0 BLK 1 1 0 TD 0 0 0 0
Comple Had Int PUNTS/AVE NET PUNTI PENALTIES TOUCHDOV Rushing Passing Returns SCORE BY RAVENS Opponents SCORING	as/Cometion Poercepte ercepte ERAGE NG AV 6/YARD BALL I WNS 9 9 9 9 9	it. dd	81 95 PA	62.9 74/43 3 115/10 19	9% 13 3.1 7.9 94 994 47 22 21 4 8 8 10 6	7 2 FG	3 0 S	22 79/43.4 37.2 88/741 20/10 27 8 17 2 PTS 391 261 PTS	PUNTING Koch RAVENS Opponents PUNT RETUR Carr Reed Webb RAVENS Opponents KICKOFF RE	73 74 79 RNS	3188 3188	43.7 43.1 43.4 RET 32 7 0 39	22 13 NET 37.9 37.9 37.2 FC 17 1 0 18 12	346 195 TB 5 5 10 YDS 262 29 -1 290 287 YDS	15.7 15.0 IN 26 26 24 AVG 8.2 4.1 7.4 7.6	52t 70 LG 60 60 61 LG 34 9 -1 34 49t LG	2 0 BLK 1 1 0 TD 0 0 0 0 1 TD
Comple Had Inti PUNTS/AVE NET PUNTI PENALTIES FUMBLES/I TOUCHDOV Rushing Passing Returns SCORE BY RAVENS Opponents SCORING McGahee	ts/Comption Potercepted ERAGE ANG AVECTOR AND BALL INNS	DS 1 77 57 RU 12	81 95 PA 2	62.9 74/43 3 115/10 19 3 123 47 RT 0	9% 13 3.1 7.9 94 99,9 47 22 21 4 8 8 10 6 K/PAT 0/0	7 2 FG 0/0	3 0 S 0	22 79/43.4 37.2 88/741 20/10 27 8 17 2 PTS 391 261 PTS 84	PUNTING Koch RAVENS Opponents PUNT RETUF Carr Reed Webb RAVENS Opponents KICKOFF RE Webb	73 74 79 RNS	3188 3188	43.7 43.1 43.4 RET 32 7 0 39	22 13 NET 37.9 37.9 37.2 FC 17 1 0 18 12 NO 35	346 195 TB 5 5 10 YDS 262 299 -1 290 287 YDS 918	15.7 15.0 IN 26 26 24 AVG 8.2 4.1 7.4 7.6 AVG 26.2	52t 70 LG 60 60 61 LG 34 9 -1 34 49t LG 95t	2 0 BLK 1 1 0 TD 0 0 0 0 1 TD
Comple Had Inti PUNTS/AVE NET PUNTI PENALTIES FUMBLES/I TOUCHDOV Rushing Passing Returns SCORE BY RAVENS Opponents SCORING McGahee Cundiff	ts/Comption Poercepte EFRAGE NG AVV S/YARD BALL I WNS G FERIO	et. dd	81 95 PA 2 0	62.9 74/43 3 115/10 19 3 123 47 RT 0	9% 13 3.1 7.9 94 9/9 47 22 21 4 8 10 6 K/PAT 0/0 19/19	7 2 FG 0/0 12/17	3 0 S 0	22 79/43.4 37.2 88/741 20/10 27 8 17 2 PTS 391 261 PTS 84 55	RAVENS Opponents PUNTING Koch RAVENS Opponents PUNT RETUR Carr Reed Webb RAVENS Opponents KICKOFF RE Webb Carr	73 74 79 RNS	3188 3188	43.7 43.1 43.4 RET 32 7 0 39	22 13 NET 37.9 37.9 37.2 FC 17 1 0 18 12 NO 35 13	346 195 TB 5 10 YDS 262 29 -1 290 287 YDS 918 315	15.7 15.0 IN 26 26 24 AVG 8.2 4.1 7.4 7.6 AVG 26.2 24.2	52t 70 LG 60 60 61 LG 34 9 -1 34 49t LG 95t 41	2 0 BLK 1 1 0 TD 0 0 0 0 1 TD
Comple Had Int PUNTS/AVE NET PUNTI PENALTIES TOUCHDOV Rushing Passing Returns SCORE BY RAVENS Opponents SCORING McGahee Cundiff Hauschka	ss/Comption Potercepted ERAGE NG AV SyYARD BALL I WNS PERIC TD 14 0 0	DS 1 777 57 RU 12 0 0	81 95 PA 2 0 0	62.5 74/43 3 115/10 15 123 47 RT 0 0	9% 13 3.1 7.9 94 99 47 22 21 4 8 10 6 K/PAT 0/0 19/19 27/28	FG 0/0 12/17 9/13	3 0 S 0 0	22 79/43.4 37.2 88/741 20/10 27 8 17 2 PTS 391 261 PTS 84 55 54	PUNTING Koch RAVENS Opponents PUNT RETUF Carr Reed Webb RAVENS Opponents KICKOFF RE Webb Carr Parmele	73 74 79 RNS	3188 3188	43.7 43.1 43.4 RET 32 7 0 39	22 13 NET 37.9 37.9 37.2 FC 17 1 0 18 12 NO 35 13 9	346 195 TB 5 10 YDS 262 29 -1 290 287 YDS 918 315 283	15.7 15.0 IN 26 26 24 AVG 8.2 4.1 7.4 7.6 AVG 26.2 24.2 31.4	52t 70 LG 60 60 61 LG 34 9 -1 34 49t LG 95t 41 53	2 0 BLK 1 1 0 0 0 0 0 0 1 1 TD 1 0 0
Comple Had Inti PUNTS/AVE NET PUNTI PENALTIES FUMBLES/I TOUCHDOV Rushing Passing Returns SCORE BY RAVENS Opponents SCORING McGahee Cundiff Hauschka Rice	ss/Cometion Polestein Pole	DS 1 77 57 RU 12 0 7	81 95 PA 2 0 0	62.5 74/43 115/10 15 123 47 RT 0 0 0	9% 13 3.1 7.9 94 9/9 47 22 21 4 8 10 10 19/19 27/28 0/0	FG 0/0 12/17 9/13 0/0	3 0 S 0 0 0	22 79/43.4 37:2 88/741 20/10 27 8 17 2 PTS 391 261 PTS 84 55 54 48	RAVENS Opponents PUNTING Koch RAVENS Opponents PUNT RETUF Carr Reed Webb RAVENS Opponents KICKOFF RE Webb Carr Parmele Edwards	73 74 79 RNS	3188 3188	43.7 43.1 43.4 RET 32 7 0 39	22 13 NET 37.9 37.9 37.2 17 1 0 18 12 NO 35 13 9	346 195 TB 5 5 10 YDS 262 29 -1 290 287 YDS 918 315 283 14	15.7 15.0 IN 26 26 24 AVG 8.2 4.1 7.4 7.6 AVG 26.2 24.2 31.4 14.0	52t 70 LG 60 60 61 LG 34 9 -1 34 49t LG 95t 41 53 14	2 0 BLK 1 1 0 0 0 0 0 0 1 TD 1 0 0 0 0 0 0 0
Comple Had Inti PUNTS/AVE NET PUNTI PENALTIES: TUNELES/I TOUCHDOV Rushing Passing Returns SCORE BY RAVENS Opponents SCORING McGahee Cundiff Hauschka Rice Mason	ss/Competion Polercepte ERAGE NG AV S/YARD BALL I WNS PERIC TD 14 0 0 8 7	et. dd	81 95 PA 2 0 0 1 7	62.5 74/43 3 115/10 15 123 47 RT 0 0 0 0	9% 13 3.1 7.9 94 994 47 22 21 4 3 3 6 6 K/PAT 0/0 19/19 27/28 0/0	FG 0/0 12/17 9/13 0/0 0/0	3 0 S 0 0 0	22 79/43.4 37.2 88/741 20/10 27 8 17 2 PTS 391 261 PTS 84 55 54 44 48	RAVENS Opponents PUNTING Koch RAVENS Opponents PUNT RETUR Carr Reed Webb RAVENS Opponents KICKOFF RE Webb Carr Parmele Edwards L. McClain	73 74 79 RNS	3188 3188	43.7 43.1 43.4 RET 32 7 0 39	22 13 NET 37.9 37.9 37.2 17 1 0 18 12 NO 35 13 9 1	346 195 TB 5 5 10 YDS 262 29 -1 290 287 YDS 918 315 283 14	15.7 15.0 IN 26 26 24 AVG 8.2 4.1 7.4 7.6 AVG 26.2 24.2 31.4 14.0 17.0	52t 70 LG 60 60 61 LG 34 9 -1 34 49t LG 95t 41 53 14 17	2 0 BLK 1 1 0 0 0 0 0 1 1 TD 1 0 0 0 0 0 0 0 0 0 0 0 0 0 0 0 0 0 0
Comple Had Inti PUNTS/AVE NET PUNTI PENALTIES TUMBLES/I TOUCHDOV Rushing Passing Returns SCORE BY RAVENS Opponents SCORING McGahee Cundiff Hauschka Rice Mason Heap	ss/Comption Poercepte ERAGE ERAGE NG AV 6/YARE BALL I WS 9 9 9 9 14 0 0 0 8 7 6	et. dd. dd. dd. dd. dd. dd. dd. dd. dd. d	81 95 PA 2 0 0 1 7 6	62:5 74/43 3115/10 115 123 47 RT 0 0 0 0	9% 13 3.1 7.9 94 994 47 22 21 4 8 10 6 K/PAT 0/0 19/19 27/28 0/0 0/0	FG 0/0 12/17 9/13 0/0 0/0 0/0	3 0 S 0 0 0 0	22 79/43.4 37:2 88/741 20/10 27 8 17 2 PTS 391 261 PTS 84 55 54 48 48 48 48 48 48 48 48 48 48 48 48 48	RAVENS Opponents PUNTING Koch RAVENS Opponents PUNT RETUF Carr Reed Webb RAVENS Opponents KICKOFF RE Webb Carr Parmele Edwards	73 74 79 RNS	3188 3188	43.7 43.1 43.4 RET 32 7 0 39	22 13 NET 37.9 37.9 37.2 FC 17 1 0 18 12 NO 35 13 9 1 1	346 195 TB 5 5 10 YDS 262 29 -1 290 287 YDS 918 315 283 14	15.7 15.0 IN 26 26 24 AVG 8.2 4.1 7.4 7.6 AVG 26.2 24.2 31.4 14.0	52t 70 LG 60 60 61 LG 34 9 -1 34 49t LG 95t 41 53 14	2 0 BLK 1 1 0 0 0 0 0 0 1 TD 1 0 0 0 0 0 0 0
Comple Had Inti PUNTS/AVE NET PUNTI PENALTIESE TUMBLES/I TOUCHDOV Rushing Passing Returns SCORE BY RAVENS Opponents SCORING McGahee Cundiff Hauschka Rice Mason Heap Clayton	Is/Comption Policy Properties Pro	et. dd	81 95 PA 2 0 0 1 7 6 2	62.5 74/43 3115/10 15 115/10 15 123 47 RT 0 0 0 0 0	9% 13 3.1 7.9 94 47 22 21 4 6 K/PAT 0/0 19/19 27/28 0/0 0/0 0/0 0/0	FG 0/0 12/17 9/13 0/0 0/0 0/0 0/0	3 0 S 0 0 0 0 0	22 79/43.4 37.2 88/741 20/10 27 8 17 2 PTS 391 261 PTS 84 55 55 54 48 42 366 12	PUNTING Koch RAVENS Opponents PUNT RETUR Carr Reed Webb RAVENS Opponents KICKOFF RE Webb Carr Parmele Edwards L. McClain RAVENS	73 74 79 RNS	3188 3188	43.7 43.1 43.4 RET 32 7 0 39	22 13 NET 37.9 37.9 37.2 FC 17 1 0 18 12 NO 35 13 9 1 1	346 195 TB 5 5 10 YDS 262 29 -1 290 287 YDS 918 315 283 14 17 1547	15.7 15.0 IN 26 26 24 AVG 8.2 4.1 	52t 70 LG 60 60 61 LG 34 9 -1 34 49t LG 95t 41 53 14 17 95t	2 0 BLK 1 1 0 0 0 0 0 1 1 TD 1 0 0 0 0 0 1 1
Comple Had Inti PUNTS/AVE NET PUNTI PENALTIES: FUMBLES/I TOUCHDOV Rushing Returns SCORE BY RAVENS Opponents SCORING McGahee Cundiff Hauschka Rice Mason Heap Clayton L. McClain	is/Com is/SCOm	et. dd	81 95 PA 2 0 0 1 7 6 2 0	62.5 74/4: 3 115/10 15 123 47 RT 0 0 0 0 0	9% 13 3.1 7.9 94 47 22 21 4 3 6 K/PAT 0/0 19/19 27/28 0/0 0/0 0/0	FG 0/0 12/17 9/13 0/0 0/0 0/0 0/0 0/0 0/0	3 0 S 0 0 0 0 0 0	22 79/43.4 37.2 88/741 20/10 27 8 17 2 PTS 391 261 PTS 84 55 54 44 42 36 11 21 21	PUNTING Koch RAVENS Opponents PUNT RETUR Carr Reed Webb RAVENS Opponents KICKOFF RE Webb Carr Parmele Edwards L. McClain RAVENS	73 74 79 RNS	3188 3188	43.7 43.1 43.4 RET 32 7 0 39	22 13 NET 37.9 37.9 37.2 FC 17 1 0 18 12 NO 35 13 9 1 1 59 77	346 195 TB 5 5 5 10 YDS 262 299 -1 290 287 YDS 918 315 283 314 17 1547 1565	15.7 15.0 IN 26 26 24 AVG 8.2 4.1 	52t 70 LG 60 60 61 LG 9 -1 34 49t LG 95t 41 53 14 17 95t 53	2 0 BLK 1 1 0 0 0 0 0 1 1 TD 1 0 0 0 0 0 1 1
Comple Had Int PUNTS/AVE NET PUNTI PENALTIES TOUCHDOV Rushing Passing Returns SCORE BY RAVENS Opponents SCORING McGahee Cundiff Hauschka Rice Mason Heap Clayton L. McClain K. Washingth K. Washingth	is/Com isin/Com isin/	et. dd dd dd G. S. OST 1 77 57 RU 12 0 0 7 0 0 0 0 2 0 0	81 95 PA 2 0 0 1 7 6 2 0 2	62.9 74/43 3 115/10 19 3 123 47 RT 0 0 0 0 0 0 0 0 0 0 0 0 0 0 0 0 0 0 0	9% 13 3.1 7.9 94 47 22 21 4 K/PAT 0/0 19/19 27/28 0/0 0/0 0/0 0/0 0/0	FG 0/0 12/17 9/13 0/0 0/0 0/0 0/0 0/0 0/0 0/0	3 0 S 0 0 0 0 0 0 0	22 79/43.4 37:2 88/741 20/10 27 8 8 17 2 PTS 391 261 PTS 84 55 54 48 48 36 12 12 12	RAVENS Opponents PUNTING Koch RAVENS Opponents PUNT RETUR Carr Reed Webb RAVENS Opponents KICKOFF RE Webb Carr Parmele Edwards L. McClain RAVENS Opponents FIELD GOALS	73 74 79 RNS	3188 3188	43.7 43.1 43.4 RET 32 7 0 39	22 13 NET 37.9 37.9 37.2 FC 17 1 0 18 12 NO 35 13 9 1 1 59 77	346 195 TB 5 5 5 10 YDS 262 299 -1 290 287 YDS 918 315 283 314 17 1547 1565	15.7 15.0 IN 26 26 24 AVG 8.2 4.1 7.6 AVG 26.2 24.2 31.4 0 17.0 26.2 20.3	52t 70 LG 60 60 61 LG 9 -1 34 49t LG 95t 41 53 14 17 95t 53	2 0 BLK 1 1 1 0 0 0 0 0 1 1 TD 0 0 0 0 0 0 0 0 0 0 0 0 0 0 0 0 0 0
Comple Had Inti PUNTS/AVE NET PUNTI PENALTIESE FUMBLES/I TOUCHDON Rushing Passing Returns SCORE BY RAVENS Opponents SCORING McGahee Cundiff Hauschka Rice Mason Heap Clayton L. McClain K. Washingk Edwards	ss/Commission Policy States of the States of	et. dd. dd. G. S. OST 1 77 57 RU 12 0 0 7 0 0 2 0 0 0 0 0	81 95 PA 2 0 0 1 7 6 2 0 2	62.5 74/4: 3 3 115/10 119 3 122 47 8T 0 0 0 0 0 0 0 0	9% 13 3.1 7.9 94 47 22 21 4 6 K/PAT 0/0 19/19 27/28 0/0 0/0 0/0 0/0 0/0 0/0 0/0 0/0	FG 0/0 12/17 9/13 0/0 0/0 0/0 0/0 0/0 0/0 0/0 0/0 0/0	3 0 0 0 0 0 0 0 0 0	22 79/43.4 37.2 88/741 20/10 27 8 17 2 PTS 391 261 PTS 84 55 54 48 42 36 6 12 12 12 12	RAVENS Opponents PUNTING Koch RAVENS Opponents PUNT RETUR Carr Reed Webb RAVENS Opponents KICKOFF RE Webb Carr Parmele Edwards L. McClain RAVENS Opponents FIELD GOALS Cundiff Hauschka	73 74 79 RNS TURNS	3188 3188	43.7 43.1 43.4 RET 32 7 0 39	22 13 NET 37.99 37.99 37.22 FC 117 1 0 18 12 NO 35 13 9 9 1 1 1 59 77 77 77	346 195 TB 5 5 5 10 YDS 262 299 -1 290 287 YDS 918 315 283 14 17 1547 1565 20-29 5/5 1/1	15.7 15.0 IN 26 26 24 AVG 8.2 4.1 7.4 7.6 AVG 26.2 24.2 31.4 17.0 17.0 26.2 20.3 30-39 4/7 5/7	52t 70 LG 600 61 LG 344 99 -1 344 49t LG 95t 41 17 95t 53 144 177 95t 53 3/3 3/5	2 0 0 BLK 1 1 0 0 0 0 0 0 1 1 TD 1 0 0 0 0 0 0 0 0 0 0 0 0 0 0 0 0 0 0
Comple Had Inti PUNTS/AVE NET PUNTI PENALTIES FUMBLES/I TOUCHDOU Rushing Passing Returns SCORE BY RAVENS Opponents SCORING McGahee Cundiff Hauschka Rice Mason Heap Clayton L. McClain K. Washingt Edwards Landry	Is/Com Is	et. dd	81 95 PA 2 0 0 1 7 6 2 0 0 2	62.5 74/4:3 3 115/10 115 87 87 87 0 0 0 0 0 0 0 0 0 0 0 0 0 0 0 0 0 0 0	9% 13 3.1 7.9 94 47 22 21 4 6 K/PAT 0/0 19/19 27/28 0/0 0/0 0/0 0/0 0/0 0/0 0/0 0/0 0/0	FG 0/0 12/17 9/13 0/0 0/0 0/0 0/0 0/0 0/0 0/0 0/0 0/0 0/	3 0 0 0 0 0 0 0 0 0 0	22 79/43.4 37.2 88/741 20/10 27 8 17 2 PTS 391 261 PTS 84 55 54 42 36 12 12 12 12 66 6	RAVENS Opponents PUNTING Koch RAVENS Opponents PUNT RETUR Carr Reed Webb RAVENS Opponents KICKOFF RE Webb Carr Parmele Edwards L. McClain RAVENS Opponents FIELD GOALS Cundiff Hauschka RAVENS	73 74 79 RNS TURNS	3188 3188	43.7 43.1 43.4 RET 32 7 0 39	22 13 NET 37.9 37.9 37.9 37.2 17 1 1 0 0 18 12 NO 35 5 13 3 9 9 1 1 1 59 77 1-19 0/0 0/0 0/0 0/0 0/0 0/0 0/0 0/0 0/0 0/	346 195 TB 5 5 10 YDS 262 29 -1 290 287 YDS 315 283 14 17 1547 1565 20-29 5/5 1/1 6/6	15.7 15.0 IN 26 264 244.1 7.4 7.6 AVG 26.2 24.2 31.4 14.0 17.0 26.2 20.3 30-39 4/7 5/7 9/14	52t 70 LG 60 61 LG 34 9 -1 34 49t LG 95t 41 17 95t 53 40-49 3/3 3/5 6/8	2 0 0 BLK 1 1 1 0 0 0 0 0 1 1 1 0 0 0 0 1 1 0
Comple Had Inti PUNTS/AVE NET PUNTI PENALTIES FUMBLES/I TOUCHDOW Rushing Passing Returns SCORE BY RAVENS Opponents SCORING McGahee Cundiff Hauschka Rice Mason Heap Clayton L. McClain K. Washinght Edwards Landry Reed	ss/Compution Pc ercepted BALL I WNS D D TD 144 0 0 0 88 7 7 6 2 2 2 2 0 0 2 1 1 1 1	et. dd. dd. G. S. OST ODS	81 95 PA 2 0 0 1 7 6 2 0 0 2 0 0	62.5 74/4:3 3 115/10 119 8T 0 0 0 0 0 0 0 0 0 1 1 1	9% 13 3.1 7.9 94 994 97 98 47 22 21 4 6 K/PAT 0/0 19/19 27/28 0/0 0/0 0/0 0/0 0/0 0/0 0/0 0/0 0/0	FG 0/0 12/17 9/13 0/0 0/0 0/0 0/0 0/0 0/0 0/0 0/0 0/0 0/	3 0 0 0 0 0 0 0 0 0 0 0 0	22 79/43.4 37.2 88/741 20/10 27 8 17 2 PTS 391 261 PTS 44 55 54 48 48 36 12 12 12 12 6 6 6 6	RAVENS Opponents PUNTING Koch RAVENS Opponents PUNT RETUR Carr Reed Webb RAVENS Opponents KICKOFF RE Webb Carr Parmele Edwards L. McClain RAVENS Opponents FIELD GOALS Cundiff Hauschka	73 74 79 RNS TURNS	3188 3188	43.7 43.1 43.4 RET 32 7 0 39	22 13 NET 37.9 37.9 37.9 37.2 17 1 1 0 0 18 12 NO 35 5 13 3 9 9 1 1 1 59 77 1-19 0/0 0/0 0/0 0/0 0/0 0/0 0/0 0/0 0/0 0/	346 195 TB 5 5 5 10 YDS 262 299 -1 290 287 YDS 918 315 283 14 17 1547 1565 20-29 5/5 1/1	15.7 15.0 IN 26 26 24 AVG 8.2 4.1 7.4 7.6 AVG 26.2 24.2 31.4 17.0 17.0 26.2 20.3 30-39 4/7 5/7	52t 70 LG 600 61 LG 344 99 -1 344 49t LG 95t 41 17 95t 53 144 177 95t 53 3/3 3/5	2 0 0 BLK 1 1 0 0 0 0 0 0 1 1 TD 1 0 0 0 0 0 0 0 0 0 0 0 0 0 0 0 0 0 0
Comple Had Inti PUNTS/AVE NET PUNTI PENALTIES: FUMBLES/I TOUCHDON Rushing Passing Returns SCORE BY RAVENS Opponents SCORING McGahee Cundiff Hauschka Rice Mason Heap Clayton L. McClain K. Washingth Edwards Landry Reed T. Smith	Is/Com Is	et. dd	81 95 PA 2 0 0 1 7 6 2 0 0 0 0 0 1 7 6 2 0 0 0 0 0	62.5 74/4:3 3 115/10 115 87 87 87 0 0 0 0 0 0 0 0 0 0 0 0 0 0 0 0 0 0 0	9% 13 3.1 7.9 94 47 22 21 4 6 K/PAT 0/0 19/19 27/28 0/0 0/0 0/0 0/0 0/0 0/0 0/0 0/0 0/0 0/	FG 0/0 12/17 9/13 0/0 0/0 0/0 0/0 0/0 0/0 0/0 0/0 0/0 0/	3 0 0 0 0 0 0 0 0 0 0 0 0 0 0 0 0 0 0 0	22 79/43.4 37.2 88/741 20/10 27 8 17 2 PTS 391 261 PTS 84 55 54 42 36 12 12 12 12 66 6	RAVENS Opponents PUNTING Koch RAVENS Opponents PUNT RETUR Carr Reed Webb RAVENS Opponents KICKOFF RE Webb Carr Parmele Edwards L. McClain RAVENS Opponents FIELD GOAL Cundiff Hauschka RAVENS Opponents	73 74 79 RNS TURNS	3188 3188 3426	43.7 43.1 43.4 RET 32 7 0 0 39 38	22 13 NET 37.9 37.2 17 1 1 10 18 12 NO 35 13 13 9 9 1 1 1 59 77 7 1-19 0/0 0/0 0/0 0/0 0/0 0/0 0/0 0/0 0/0 0/	346 195 TB 5 5 10 YDS 262 29 -1 287 YDS 918 315 283 14 17 1547 1547 1547 5/5 1/1 6/6 12/12	15.7 15.0 IN 266 24 AVG 8.2 4.1 7.4 7.6 AVG 26.2 24.2 31.4 14.0 26.2 20.3 30-39 4/7 5/7 9/14 9/11	52t 70 LG 600 61 LG 344 99 -1 344 49t LG 95t 41 53 144 17 95t 53 3/5 6/8 2/3	2 0 0 BLK 1 1 1 0 0 0 0 0 1 1 TD 1 0 0 0 0 0 1 1 0 0 0 0 0 0 1 1 0
Comple Had Inti PUNTS/AVE NET PUNTI PENALTIES FUMBLES/I TOUCHDOU Rushing Passing Returns SCORE BY RAVENS Opponents SCORING McGahee Cundiff Hauschka Rice Mason Heap Clayton L. McClain K. Washingt Edwards Landry Reed T. Smith Webb	ss/Composition Pc ercepted and selection Pc TD 14 00 88 7 7 6 2 2 2 0 1 1 1 1 1	et. dd. dd. G. S. OST 1 77 57 RU 12 0 0 7 0 0 2 0 0 0 0 0 1 1	81 95 PA 2 0 0 1 7 6 2 0 0 2 0 0	62.5 74/4:3 3 115/10 1! 8 8 7 8 8 7 0 0 0 0 0 0 0 0 0 0 1 1 1	9% 13 3.1 7.9 94 994 97 98 47 22 21 4 6 K/PAT 0/0 19/19 27/28 0/0 0/0 0/0 0/0 0/0 0/0 0/0 0/0 0/0	FG 0/0 12/17 9/13 0/0 0/0 0/0 0/0 0/0 0/0 0/0 0/0 0/0 0/	3 0 0 0 0 0 0 0 0 0 0 0 0	22 79/43.4 37.2 88/741 20/10 27 8 17 2 PTS 391 261 PTS 84 55 54 48 42 366 12 12 12 12 6 6 6	RAVENS Opponents PUNTING Koch RAVENS Opponents PUNT RETUR Carr Reed Webb RAVENS Opponents KICKOFF RE Webb Carr Parmele Edwards L. McClain RAVENS Opponents FIELD GOALS Cundiff Hauschka RAVENS Opponents Cundiff: (gam	73 74 79 RNS TURNS S 3al.	3188 3188 3426	43.7 43.1 43.4 RET 32 7 0 39 38 38	22 13 NET 37.99 37.93 37.2 17 1 1 0 0 0 18 12 NO 0 35 5 13 3 9 1 1 1 5 9 77 7 1 0 0 0 0 0 0 0 0 0 0 0 0 0 0 0 0	346 195 TB 5 5 10 YDS 262 29 287 YDS 918 135 283 147 1547 1547 1547 1547 1547 16/6 612/12	15.7 15.0 IN 26 264 244.1 7.4 7.6 AVG 26.2 24.2 31.4 14.0 1.70 26.2 20.3 30-39 4/7 5/7 9/14 9/11	52t 70 LG 600 61 LG 344 99 -1 344 49t LG 95t 41 53 144 17 95t 53 3/5 6/8 2/3	2 0 0 BLK 1 1 1 0 0 0 0 0 1 1 TD 1 0 0 0 0 0 1 1 0 0 0 0 0 0 1 1 0
Comple Had Inti PUNTS/AVE NET PUNTI PENALTIES: FUMBLES/I TOUCHDON Rushing Passing Returns SCORE BY RAVENS Opponents SCORING McGahee Cundiff Hauschka Rice Mason Heap Clayton L. McClain K. Washingth Edwards Landry Reed T. Smith	ss/Compileton Policy Solit	DS 1 77 57 RU 12 0 0 0 0 0 0 0 0 0 0 0 0 0 0 0 0 0 0	81 95 PA 2 0 0 1 7 6 2 0 0 0 0 1 7 6 0 0 0	62.5 74/4:3 3 115/10 115 8 7 8 7 8 7 8 7 8 7 9 0 0 0 0 0 0 0 0 0 0 0 0 0 0 0 0 0 0	9% 13 3.1 7.9 94 994 97 98 47 22 21 4 6 K/PAT 0/0 19/19 27/28 0/0 0/0 0/0 0/0 0/0 0/0 0/0 0/0 0/0 0/	FG 0/0 12/17 9/13 0/0 0/0 0/0 0/0 0/0 0/0 0/0 0/0 0/0 0/	3 0 0 0 0 0 0 0 0 0 0 0 0 0 0 0 0 0 0 0	22 79/43.4 37.2 88/741 20/10 27 8 17 2 PTS 391 261 PTS 44 48 42 36 12 12 12 66 66 66 66	RAVENS Opponents PUNTING Koch RAVENS Opponents PUNT RETUF Carr Reed Webb RAVENS Opponents KICKOFF RE Webb Carr Parmele Edwards L. McClain RAVENS Opponents FIELD GOALE Cundiff Hauschka RAVENS Opponents Cundiff: (gam 29G) () (38G,	73 74 79 RNS TURNS S 3al.	3188 3188 3426 6) (46G 0N, 40G	43.7 43.1 43.4 RET 32 7 0 39 38 38	22 13 NET 37.9 37.9 37.2 17 1 1 0 0 35 13 9 9 1 1 1 1 5 9 7 7 7 7 7 1 1 9 0 0 0 0 0 0 0 0 0 0 0 0 0 0 0 0 0	346 195 TB 5 5 10 YDS 262 299 -1 290 287 YDS 283 315 283 17, 1547 1545 1/16 6 12/12	15.7 15.0 IN 26 264 244.1 	52t 70 LG 600 61 LG 344 99 -1 34 49t LG 95t 41 53 14 17 95t 3 3/5 6/8 2/3 (24 G)	2 0 0 BLK 1 1 1 0 0 0 0 0 1 1 TD 0 0 0 0 0 1 1 0 0 0 0 0 0 0 1 1 0 0 0 0 0 0 1 1 0 0 0 1
Comple Had Inthe PUNTS/AVE NET PUNTI PENALTIES FUMBLES/I TOUCHDOW Rushing Passing Returns SCORE BY RAVENS Opponents SCORING McGahee Cundiff Hauschka Rice Mason Heap Clayton L. McClain K. Washingh Edwards Landry Reed T. Smith Webb D. Williams	S/Components S/Co	E. C. S. T. 77 57 RU 12 0 0 7 7 0 0 0 0 0 0 0 0 0 0 0 0 0 0 0	81 95 PA 2 0 0 1 7 6 2 0 0 0 0 1 7 6 2 0 0 0 1 7 6 0 0 0 0 0 0 0 0 0 0 0 0 0 0 0 0 0 0	62.5 74/4:3 3 115/10 119 8 8 7 8 7 8 7 8 7 8 7 9 0 0 0 0 0 0 0 0 0 0 0 0 0 0 0 0 0 0	9% 13 3.1 7.9 94 47 22 21 4 6 6 K/PAT 0/0 19/19 27/28 0/0 0/0 0/0 0/0 0/0 0/0 0/0 0/0 0/0 0/	FG 0/0 12/17 9/13 0/0 0/0 0/0 0/0 0/0 0/0 0/0 0/0 0/0 0/	3 0 S S O O O O O O O O O O O O O O O O O	22 79/43.4 37.2 88/741 20/10 27 8 17 2 PTS 391 261 PTS 442 366 12 12 12 6 6 6 6 6 6	RAVENS Opponents PUNTING Koch RAVENS Opponents PUNT RETUF Carr Reed Webb RAVENS Opponents KICKOFF RE Webb Carr Parmele Edwards L. McClain RAVENS Opponents FIELD GOAL: Cundiff: (gam 29G) () (38G, Hauschka: (g8G, Hauschk	73 74 79 RNS TURNS S 3al.	3188 3188 3426 6) (46G 0)N, 40G 9) (44G	43.7 43.1 43.4 RET 32 7 0 39 38 38 , 44G,) (27G, , 41N)	22 13 NET 37.9 37.9 37.2 17 1 1 0 0 35 13 9 9 1 1 1 1 5 9 7 7 7 7 7 1 1 9 0 0 0 0 0 0 0 0 0 0 0 0 0 0 0 0 0	346 195 TB 5 5 10 YDS 262 299 -1 290 287 YDS 283 315 283 17, 1547 1545 1/16 6 12/12	15.7 15.0 IN 26 264 244.1 	52t 70 LG 600 61 LG 344 99 -1 34 49t LG 95t 41 53 14 17 95t 3 3/5 6/8 2/3 (24 G)	2 0 0 BLK 1 1 1 0 0 0 0 0 1 1 TD 0 0 0 0 0 1 1 0 0 0 0 0 0 0 1 1 0 0 0 0 0 0 1 1 0 0 0 1
Comple Had Inti PUNTS/AVE NET PUNTI PENALTIES: FUMBLES/I TOUCHDON Rushing Passing Returns SCORE BY RAVENS Opponents SCORING McGahee Cundiff Hauschka Rice Mason Heap Clayton L. McClain K. Washingt Edwards Landry Reed T. Smith Webb D. Williams RAVENS	S/Components S/Co	et. dd. dd. G. S. OST 1 77 57 RU 12 0 0 0 0 0 0 0 0 0 0 0 0 0 0 0 0 0 0	81 95 PA 2 0 0 1 7 6 2 0 0 0 0 0 1 7 6 2 0 0 0 1 2 0 0 0 1 0 0 0 0 0 0 0 0 0 0	62.5 74/4:3 3 115/10 1! 8 8 7 8 8 7 8 0 0 0 0 0 0 0 0 0 0 0 1 1 1 1 1 0	9% 13 3.1 7.9 94 47 22 21 4 8 100 8 K/PAT 0/0 19/19 27/28 0/0 0/0 0/0 0/0 0/0 0/0 0/0 0/0 0/0 0/	FG 0/0 12/17 9/13 0/0 0/0 0/0 0/0 0/0 0/0 0/0 0/0 0/0 0/	3 0 S S O O O O O O O O O O O O O O O O O	22 79/43.4 37.2 88/741 20/10 27 8 17 2 PTS 391 261 PTS 84 55 54 48 42 36 66 66 66 66 66 66 66 66 66	RAVENS Opponents PUNTING Koch RAVENS Opponents PUNT RETUF Carr Reed Webb RAVENS Opponents KICKOFF RE Webb Carr Parmele Edwards L. McClain RAVENS Opponents FIELD GOALE Cundiff Hauschka RAVENS Opponents Cundiff: (gam 29G) () (38G,	73 74 79 RNS TURNS S 3al. nes 10-1 25G) (3 3games 1-1 1G) (38N	3188 3188 3426 6) (46G 0N, 40G 9) (44G,	43.7 43.1 43.4 RET 32 7 0 39 38 8 (, 44G,) (27G) (, 41N) 44G)	22 13 NET 37.9 37.9 37.9 37.2 17 1 1 0 0 18 12 NO 0 15 11 1 1 1 1 1 1 1 1 1 1 1 1 1 1 1 1	346 195 TB 5 5 10 YDS 262 29 287 YDS 918 315 283 14 7 1547 1547 1547 1547 1547 1547 1547	15.7 15.0 IN 26 264 244.1 7.4 7.6 AVG 26.2 24.2 31.4 14.0 17.0 26.2 20.3 30-39 4/7 5/7 9/14 9/11 DN, 200 (51N), 33G) ()	52t 70 LG 60 61 LG 34 9 -1 34 49t LG 95t 41 53 14 17 95t 53 40-49 3/3 3/5 6/8 2/3 6) (24G, () (29G, () (29G, ()	2 0 0 BLK 1 1 1 0 0 0 0 0 0 1 1 TD 1 0 0 0 0 0 1 0 0 0 0 0 1 1 0 0 0 0 0

2-PT. CONVERSIONS: RAVENS 0-0, Opponents 0-0

SACKS: Pryce 6.5, J. Johnson 6, Suggs 4.5, Barnes 3, Gregg 3, Lewis 3, Carr 1.5, Ngata 1.5, Ayanbadejo 1, Edwards 1, Webb 1, RAVENS 32, Opponents 36

FUM/LOST: Flacco 8/2, Reed 3/1, Rice 3/3, Carr 2/1, Clayton 1/1, Heap 1/0, McGahee 1/1

Opponents	77	1565	20.3	53	Ö
FIELD GOALS Cundiff Bal. Hauschka RAVENS Opponents	0/0 0/0 0/0	20-29 5/5 1/1 6/6 12/12	30-39 4/7 5/7 9/14 9/11	40-49 3/3 3/5 6/8 2/3	50+ 0/2 0/0 0/2 1/1
Cundiff: (games 10-16) (46G, 44G, 29G) () (38G, 25G) (30N, 40G) (27G Hauschka: (games 1-9) (44G, 41N) (43G, 35G, 31G) (38N) (36N, 44G) Opponents: (53G) (29G, 22G, 23G, (40G, 22G, 29G, 31G) () (23G) () (25G, 25G) () (26G, 39G, 38G) (37G)	, 35G) (33G) 25G) (6G) (44	(37Ň, 5 (36G, 3 29G) (3	51Ň) 33G) () 32G, 33	() (29G G) (32B	, 44N)

PASSING	ATT	COMP	YARDS	COMP%	YDS/ATT	TD	TD%	INT	INT%	LG	SACK/LOST	RATING
Flacco	499	315	3613	63.1%	7.2	21	4.2%	12	2.4%	72t	36/218	88.9
T.Smith	9	5	24	55.6%	2.7	0	0.0%	1	11.1%	9	0/0	21.3
Clayton	1	1	0	100.0%	0.0	0	0.0%	0	0.0%	0	0/0	79.2
Rice	1	0	0	0.0%	0.0	0	0.0%	0	0.0%		0/0	39.6
RAVENS	510	321	3637	62.9%	7.1	21	4.1%	13	2.5%	72t	36/218	87.4
Opponents	524	306	3506	58.4%	6.7	17	3.2%	22	4.2%	81t	32/190	71.9

DEFENSIVE

SPECIAL TEAMS

	FRO	OM CC	DAC	HES VII								FROM (COACHES	VIDEO			
					YDS		RET.										
PLAYER					LOST		YDS		FF		PLAYER	TT	SOLO	AS	FF	FR	BK
Lewis, Ray	164	100	64	3	16	0	9	6	3	1	Burgess, Prescott	34	18	16	0	0	0
Landry, Dawan	82	74	8	0	0	4	89	11	0	0	McClain, Jameel	33	16	17	1	0	0
Johnson, Jarret	70	49	21	6	45	2	8	4	1	0	Zbikowski, Tom	28	19	9	0	0	0
Gregg, Kelly	64	40	24	3	3	0		0	0	0	Jones, Edgar	19	12	7	0	0	0
Foxworth, Domoniqu		51	11	0	0	4		21	0	1	Lawrence, Matt	16	7	9	1	0	0
Suggs, Terrell	58	41	17	4.5	33	0	0	5	1	1	Gooden, Tavares	13	8	5	0	0	0
Ellerbe, Dannell	55	37	18	0	0	1	28	4	0	1	Webb, Lardarius	11	6	5	0	0	0
Reed, Ed	54	50	4	0	0	3	111	6	3	1			7	0	-	-	-
Gooden, Tavares	52 50	29	23	0	0	0	0	2	0	0	Carr, Chris	10		3	0	0	0
Edwards, Dwan	41	30 23	18	1.5	13	0	-	0	0	2	Landry, Dawan	10	9	1	0	0	0
Ngata, Haloti	41	33	8	1.5	0	0	0	8	0	0	Tyree, David	10	9	1	0	0	0
Washington, Fabian Carr, Chris	39	31	8	1.5	13.5	2	24	9	2	0	Ellerbe, Dannell	8	8	0	0	0	0
Bannan, Justin	37	23	14	0.0	0.5	0	0	0	0	0	Barnes, Antwan	7	5	2	0	0	0
Pryce, Trevor	37	23	14	6.5	40.5	0	0	0	1	0	Nakamura, Haruki	7	4	3	1	0	0
Webb, Lardarius	36	25	11	1	40.5	0	Ö	6	Ó	0	Parmele, Jalen	7	5	2	0	1	0
McClain, Jameel	29	17	12	ó	0	0	0	0	0	0	Ayanbadejo, Brendon	6	6	0	0	0	0
Ayanbadejo, Brendor		14	8	1	5	1	Ô	1	Ö	0	Williams, Cary	5	4	1	2	0	0
Zbikowski, Tom	16	15	1	Ö	Ö	2	13	4	Ö	Ö	Katula, Matt	1	2	2	0	0	0
Walker, Frank	14	8	6	Ō	Ö	1	0	4	ō	1	Walker, Frank	2	3	0	0	0	0
Kruger, Paul	12	4	8	0	0	- 1	26	4	0	0	Gerard, K.J.	2	2	0	0	0	0
Barnes, Antwan	7	6	1	3	15	1	4	1	1	0		2	2	0	0	-	0
McKinney, Brandon	3	- 1	2	0	0	0	0	0	0	0	Hauschka, Steve			0	0	0	-
Burgess, Prescott	2	0	2	0	0	0	0	0	0	0	Harper, Justin	1	0	1	0	0	0
Nakamura, Haruki	1	1	0	0	0	0	0	0	0	0	McClain, Le'Ron	1	1	0	0	0	0
Talavou, Kelly	1	1	0	0	0	0	0	0	0	0	Paschal, Marcus	1	0	1	0	0	0
Williams, Cary	1	1	0	0	0	0	-	0	0	0	Washington, Kelley	1	1	0	0	0	0
Ivy, Corey	0	0	0	0	0	0	0	1	0	0	Gregg, Kelly	0	0	0	0	0	1
Totals	1050	727	323	32	190	22	346	98	13	9	Totals	241	155	86	5	1	2

TOP THREE

	SOLO		SACKS		FF		FR		PD
100	Ray Lewis	6.5	Trevor Pryce	3	Ray Lewis	2	Dwan Edwards	21	Domonique Foxworth
74	Dawan Landry	6	Jarret Johnson		Ed Reed	1	7 Players	11	Dawan Landry
51	Domonique Foxworth	4.5	Terrell Suggs	2	Chris Carr			9	Chris Carr

USUAL STARTERS

	OF	FENSE	DEFENSE				
WR	89	Mark Clayton	DT	92	Haloti Ngata		
LT	71	Jared Gaither	NT	97	Kelly Gregg		
LG	66	Ben Grubbs	DE	93	Dwan Edwards		
С	77	Matt Birk	SLB	95	Jarret Johnson		
RG	73	Marshal Yanda	MIKE	52	Ray Lewis		
RT	74	Michael Oher	JACK	56	Tavares Gooden		
TE	86	Todd Heap	RLB	55	Terrell Suggs		
WR	85	Derrick Mason	LCB	31	Fabian Washington		
QB	5	Joe Flacco	RCB	24	Domonique Foxworth		
RB	27	Ray Rice	SS	26	Dawan Landry		
FB	33	Le'Ron McClain	FS	20	Ed Reed		

COACHES

John Harbaugh, Head Coach; Jerry Rosburg, Asst. Head Coach/ Special Teams Coordinator; Cam Cameron, Offensive Coordinator; Greg Mattison, Defensive Coordinator; Roy Anderson, Defensive Asst.; Clarence Brooks, Defensive Line; Jason Brooks, Asst. to the Offense; Mark Carrier, Defensive Backs; John Dunn, Asst. Strength and Conditioning; $\mbox{Vic Fangio}$, Linebackers; $\mbox{Wade Harman}$, $\mbox{Tight Ends}$; Jim Hostler, Wide Receivers; Hue Jackson, Quarterbacks; Marwan Maalouf, Asst. Special Teams; John Matsko, Offensive Line; Andy Moeller, Asst. Offensive Line; Wilbert Montgomery, Running Backs; Chuck Pagano, Secondary; Bob Rogucki, Strength and Conditioning; Craig Ver Steeg, Offensive Asst.; Matt Weiss, Head Coach's Asst.

RAVENS HONOR ROLL

AP All-Pro: LB Ray Lewis (1st Team), FB Le'Ron McClain (2nd Team), DT Haloti Ngata (2nd Team), S Ed Reed (2nd Team), RB Ray Rice (2nd Team) Pro Bowl: LB Ray Lewis (starter), FB Le'Ron McClain (starter), DT Haloti Ngata (starter), S Ed Reed (starter), RB Ray Rice
Pro Bowl Alternate: G Ben Grubbs (first)

Pro Football Weekly/PFWA's All-NFL Team: DT Haloti Ngata; T Michael Oher (Rookie) USA Today's All-Joe Team: QB Joe Flacco, T Michael Oher

NFL Players of the Week/Month: LB Brendon Ayanbadejo (Week 3) - Defense, CB Domonique Foxworth (Week 15) - Defense, RB Willis McGahee (Week 17) - Offense, T Michael Oher (Rookie, December)

Ed Block Courage Award: S Dawan Landry Ravens Roost Unsung Hero: C Matt Birk Ravens Roost Extra Effort: CB Domonique Foxworth

Ravens Nest Player of the Year: DT Haloti Ngata

	Reg.	Post.		Reg.	Post.
Record	9-7	1-1	When Scoring First	8-1	1-0
vs. AFC North	3-3	0-0	When Not Scoring First		
vs. AFC	7-5	1-1	Positive or even Turnover Ratio	7-3	1-0
vs. NFC	2-2	0-0	Negative Turnover Ratio	2-4	0-1
Home			Winning Penalty Ratio	1-1	1-0
Away			Losing Penalty Ratio		
On Grass			Overtime		
Artificial Turf			With a 100-Yard Rusher		
Outdoors			With a 100-Yard Receiver		
Indoors			Without a 100-yard Rusher		
			Without a 100-yard Receiver		
Leading at Halftime			When Allowing a 100-Yard Rusher	0-3	0-0
Trailing at Halftime			When Not Allowing a 100-Yard Rusher		
Tied at Halftime			When Allowing a 100-Yard Receiver	1-2	0-0
Tied After 3 Quarters			When Not Allowing a 100-Yard Receiver	8-5	1-1
Leading After 3 Quarters	9-0	1-0	With a 300-Yard Passer	2-1	0-0
Trailing After 3 Quarters	0-6	0-1	Without a 300-Yard Passer		
Decided by 7 Points or less	2-5	0-0	When Allowing a 300-Yard Passer		
Decided by 3 Points or less	1-4	0-0	When Not Allowing a 300-Yard Passer		

2009 POSTSEASON STATISTICS

RESULTS AN		NDANC	E								
01/10 W 01/16 L	01/16 L 3-20				and llis		68,756 67,535				
TEAM STATI		10	RAV	ENS		OPI	PONENT				
TOTAL FIRS	DOWN	15		28			37				
Rushing				15 13			7 25				
Passing						25 5					
Penalty	N 4l - /	· • · · ·		0							
3rd Down		Αtt		15/29 51.7			9/27 33.3				
4th Dowr		Απ		0/2			2/3				
4th Dowr				0.0			66.7				
POSSESSIO			2	9:12			30:49				
TOTAL NET				538			471				
Avg. Per			2	269.0			235.5				
Total Pla				117			134				
Avg. Per				4.6			3.5				
NET YARDS		IG		321			106				
Avg. Per				160.5			53.0				
Total Rus		_		71			43				
NETYARDS		G		217		365 182.5					
Avg. Per			1	108.5							
Sacked/\		st		1/6			5/35				
Gross Ya				223			400				
Att./Com			4	15/24			86/53				
Completi				53.3		61.6					
Had Inte				3		11/40					
PUNTS/AVEI				/41.6		11/42.7					
NET PUNTIN				/35.2			11/37.8				
PENALTIES/			1	10/79			9/66				
FUMBLES/B		ST		4/3			1/1				
TOUCHDOW	NS			4			4				
Rushing				4			0				
Passing				0			4				
Returns				0			0				
SCORE BY F	PERIODS	S 1	2	3	4	ОТ	PTS				
RAVENS		27	0	3	6	0	36				
OPPONENTS	3	3	21	7	3	0	34				
SCORING	TD	RU	PA	RT	K/PAT	FG	S PTS				
Cundiff	0	0	0	0	3/3	3/3	0 12				
Rice	2	2	0	0			0 12				
L. McClain	1	1	0	0			0 6				
McGahee	1	1	0	0			0 6				
RAVENS	4	4	0	0	3/3	3/3	0 36				
Opponents	4	0	4	0	4/4	2/3	0 34				
				_							

2-PT. CONVERSIONS: RAVENS 0-1, Opponents 0-0

SACKS: Edwards 1, Johnson 1, Lewis 1, Ngata 1, Suggs 1, RAVENS 5, Opponents 1

FUM/LOST: Heap 1/0, Reed 1/1, Rice 1/1, Zbikowski 1/1

PASSING	ATT	COMP	YARDS	COMP%	YDS/ATT
Flacco	45	24	223	53.3	4.96
RAVENS	45	24	223	53.3	4.96
Opponents	86	53	400	61.6	4.65

RUSHING Rice McGahee L. McClain Clayton Flacco RAVENS Opponents				NO 35 22 6 1 7 71 43	YDS 226 69 11 8 7 321 106	AVG 6.5 3.1 1.8 8.0 1.0 4.5 2.5	LG 83t 12 4 8 7 83t 13	TD 2 1 1 0 0 4 0
RECEIVING Rice Mason Heap McGahee Clayton D. Williams K. Washington L. McClain RAVENS Opponents				NO 9 5 4 2 1 1 1 2 24 53	YDS 60 72 35 20 17 12 11 -4 223 400	AVG 6.7 14.4 8.8 10.0 17.0 12.0 11.0 -4.0 9.3 7.5	LG 26 27 11 13 17 12 11 -4 27 24	TD 0 0 0 0 0 0 0 0 0 0 0 0 4
INTERCEPTION Reed Landry Carr RAVENS Opponents	NS			NO 2 1 1 4 3	905 63 67 3 133 0	31.5 67.0 3.0 33.3 0.0	LG 38 42 3 50	TD 0 0 0 0 0
PUNTING Koch RAVENS Opponents	9 9 11	YDS 374 374 470	41.6 41.6 42.7	NET 35.2 35.2 37.8	TB 0 0 1	IN 3 3 3	LG 59 59 56	8LK 0 0 0
PUNT RETURN Carr Zbikowski RAVENS Opponents	IS		RET 3 1 4 5	FC 3 0 3 2	YDS 34 0 34 57	AVG 11.3 0.0 8.5 11.4	LG 34 0 34 28	TD 0 0 0 0
RICKOFF RETUPARMELE L. McClain Zbikowski RAVENS Opponents	JRNS	6		NO 5 1 1 7	97 97 30 136 132	AVG 19.4 9.0 30.0 19.4 18.9	26 9 30 30 42	TD 0 0 0 0 0 0
FIELD GOALS Cundiff RAVENS Opponents				1-19 0/0 0/0 0/0	3/3 3/3 3/3 0/0	30-39 0/0 0/0 1/1	40-49 0/0 0/0 1/2	50+ 0/0 0/0 0/0

Cundiff: (27G,23G)(25G) **RAVENS:** (27G,23G)(25G) Opponents: (44N)(44G,33G)

TD	TD%	INT	INT%	LG	SACK/LOST	RATING
0	0.0	3	6.7	27	1/6	39.4
0	0.0	3	6.7	27	1/6	39.4
4	4.7	4	4.7	24	5/35	68.9

DEFENSIVE

FROM COACHES VIDEO

					YDS		RET.			
PLAYER	TT	SOLO	AS	SACKS	LOST	INT	YDS	PD	FF	FR
Lewis, Ray	21	10	11	1	7	0	0	1	0	0
Foxworth, Domonique	17	16	1	0	0	0	0	1	0	0
Ellerbe, Dannell	16	15	1	0	0	0	0	0	0	0
Carr, Chris	10	9	1	0	0	1	3	1	0	0
Suggs, Terrell	10	7	3	1	9	0	0	0	1	1
Edwards, Dwan	9	7	2	1	6	0	0	0	0	0
Johnson, Jarret	8	7	1	1	4	0	0	0	0	0
Landry, Dawan	7	4	3	0	0	- 1	67*	2	0	0
Ngata, Haloti	7	4	3	1	9	0	0	0	0	0
Walker, Frank	7	6	1	0	0	0	0	1	0	0
Reed, Ed	6	3	3	0	0	2	63	3	0	0
Gregg, Kelly	3	3	0	0	0	0	0	0	0	0
Zbikowski, Tom	2	2	0	0	0	0	0	0	0	0
Bannan, Justin	1	1	0	0	0	0	0	0	0	0
Ivy, Corey	1	1	0	0	0	0	0	0	0	0
Totals	125	95	30	5	35	4	66	9	1	1

*Dawan Landry had an INT at NE (1/10/10) and returned it 42 yards. He also took a lateral from Ed Reed after an INT, which Landry returned an additional 25 yards.

SPECIAL TEAMS

FROM COACHES VIDEO

PLAYER	TT	SOLO	AS	FF	FR	BK
Landry, Dawan	3	2	1	0	0	0
Gooden, Tavares	2	2	0	0	0	0
Katula, Matt	2	2	0	0	0	0
Tyree, David	2	1	1	0	0	0
Foxworth, Domonique	1	1	0	0	0	0
Jones, Edgar	1	1	0	0	0	0
Parmele, Jalen	1	1	0	0	0	0
Walker, Frank	1	1	0	0	0	0
Zbikowski, Tom	1	1	0	0	0	0
Totale	1/1	12	2	Λ.	Λ.	Λ.

461

RESULTS WON 12,	LOS	T 4								RUSHING Rice				307	YDS 1220	AVG 4.0	LG 50	TD 5
WILD CA									70 /	McGahee				100	380	3.8	30t	5
09/13	W		10-			v York J	ets		78,127	L. McClain				28	85	3.0	16	0
09/19	L		10-1	5	at Cin	cinnati			64,071	Flacco				43	84	2.0	14	1
09/26	W	/	24-1	7	Clevel	and			71,119	Stallworth				5	45	9.0	19	0
10/03	W	/	17-1	4	at Pitts	sburgh			64.729	D. Reed				1	15	15.0	15	0
10/10	W		31-1		Denve	-			71,246	Boldin				2	2	1.0	3	0
10/17	Ë		20-23 O			v Engla	nd		68,756	Koch				1	0	0.0	0	0
	W					-	IIu										50	11
10/24			37-34 O		Buffalo)			71,220	RAVENS					1831	3.8		
11/07	W		26-1		Miami				71,305	Opponents				384	1503	3.9	48	5
11/11	L		21-2	6	at Atla	nta			68,474									
11/21	W	/	37-1	3	at Car	olina			73,021	RECEIVING				NO	YDS	AVG	LG	TD
11/28	W	/	17-1	0	Tampa	a Bay			70,989	Boldin				64	837	13.1	61	7
12/05	L		10-1	3	Pittsbu				71,418	Rice				63	556	8.8	34	1
12/13	W		34-28 O		at Hou				71,113	Mason				61	802	13.1	42	7
12/19	w		30-2			Orleans			71,432	Heap				40	599	15.0	65t	5
									,									
12/26	W		20-1		at Cle				65,028	Houshmandza	aden			30	398	13.3	56t	3
01/02	W	/	13-	7	Cincin	nati			71,008	L. McClain				21	134	6.4	19	0
										McGahee				14	55	3.9	32t	1
TEAMOT		TIO0			DAVE	NO		000	ONENT	Dickson				11	152	13.8	58	1
TEAM ST					RAVE			OPP	ONENT	Stallworth				2	82	41.0	67	0
TOTAL FI		DOM	MS			803			284	Williams				1	13	13.0	13	0
Rush	ing					97			79	Pitta				i	1	1.0	1	0
Pass	ing				1	75			187									
Pena	-					31			18	RAVENS				308	3629	11.8	67	25
		: Mad	e/Att		82/2			۶	37/229	Opponents				349	3789	10.9	88t	22
3rd D			0,7 111			9.0		`	38.0									
		: Mad	o/A#			/10			6/12	INTERCEPTION	ONS			NO	YDS	AVG	LG	TD
			e/All							E. Reed				8	183	22.9	44	0
4th D						0.0			50.0	Wilson				3	12	4.0	12t	1
POSSES						:42			29:18	Webb				2	32	16.0	32	0
TOTAL N	ET Y	ARDS	3		51	66			5102	Lewis				2	26	13.0	24t	1
Avg.	Per (Game			32	2.9			318.9									
Total	Plav	/S			10	018			1007	Carr				2	13	6.5	12	0
Avg.						5.1			5.1	Hamlin				1	0	0.0	0	0
NET YAR			ING			331			1503	Redding				1	0	0.0	0	0
										Landry				0	23		23t	1
AVU	1-61 (Game				4.4			93.9	DAVENC				19	289	15.2	44	3
										RAVENS				19	209	13.2		J
Total	Rus					187			384									
	Rus		NG			187 1 35			3599	Opponents				10	191	19.1	66	0
Total NET YAR	Rusl					35				Opponents	NO	VDC	AVC	10	191	19.1	66	0
Total NET YAR Avg.	Rusi DS F Per (PASSI			33	8 35 8.4		2	3599	Opponents PUNTING	NO	YDS	AVG	10 NET	191 TB	19.1 IN	66 LG	0 BLK
Total NET YAR Avg. Sack	Rusi DS F Per (ed/Ya	PASSI Game ards L			20: 40/2	8.4 94		2	3599 224.9 27/190	Opponents PUNTING Koch	81	3530	43.6	10 NET 39.2	191 TB 4	19.1 IN 39	66 LG 60	0 BLK 0
Total NET YAR Avg. Sack Gross	Rusl DS F Per (ed/Ya s Yar	PASSI Game 'ards L rds	ost		20/ 40/2 36	8.4 294 329			3599 224.9 27/190 3789	Opponents PUNTING	81 81	3530 3530	43.6 43.6	10 NET 39.2 39.2	191 TB 4 4	19.1 IN 39 39	66 LG 60 60	0 BLK 0 0
Total NET YAR Avg. Sack Gross Att./C	Rusi DS F Per (ed/Ya s Yar Comp	PASSI Game ards L rds oletion	ost is		20/ 40/2 36/ 491/3	8.4 294 629 808			3599 224.9 27/190 3789 96/349	Opponents PUNTING Koch	81	3530	43.6	10 NET 39.2	191 TB 4	19.1 IN 39	66 LG 60	0 BLK 0
Total NET YAR Avg. Sack Gross Att./C	Rush DS F Per (ed/Ya s Yar Comp pletic	PASSI Game ards L rds oletion on Pct	ost is		20/ 40/2 36/ 491/3	835 8.4 994 629 808 2.7			3599 224.9 27/190 3789 96/349 58.6	Opponents PUNTING Koch RAVENS	81 81	3530 3530	43.6 43.6	10 NET 39.2 39.2	191 TB 4 4	19.1 IN 39 39	66 LG 60 60	0 BLK 0 0
Total NET YAR Avg. Sack Gross Att./C Comp	Rusi DS F Per (ed/Ya s Yar Comp pletic Interd	PASSI Game ards L rds oletion on Pct cepted	ost is		33 20/ 40/2 36 491/3	835 8.4 294 629 808 2.7		59	3599 224.9 27/190 3789 96/349 58.6 19	PUNTING Koch RAVENS Opponents	81 81 89	3530 3530	43.6 43.6 43.5	10 NET 39.2 39.2 39.1	191 TB 4 4	19.1 IN 39 39 26	66 LG 60 60 65	0 BLK 0 0
Total NET YAR Avg. Sack Gross Att./C Comp Had I	Rusi DS F Per (ed/Ya s Yar Comp pletic Interd VER	PASSI Game ards L rds oletion on Pct cepted	ost s t.		33 20 40/2 36 491/3 6:	335 8.4 294 529 808 2.7 10 3.6		59 8	3599 224.9 27/190 3789 96/349 58.6 19 9/43.5	Opponents PUNTING Koch RAVENS Opponents PUNT RETUR	81 81 89	3530 3530	43.6 43.6 43.5 RET	10 NET 39.2 39.2 39.1 FC	191 TB 4 4 4 YDS	19.1 IN 39 39 26	66 LG 60 60 65 LG	0 BLK 0 0 0
Total NET YAR Avg. Sack Gross Att./C Comp	Rusi DS F Per (ed/Ya s Yar Comp pletic Interd VER	PASSI Game ards L rds oletion on Pct cepted	ost s t.		33 20/ 40/2 36 491/3	335 8.4 294 529 808 2.7 10 3.6		59 8	3599 224.9 27/190 3789 96/349 58.6 19	Opponents PUNTING Koch RAVENS Opponents PUNT RETUR Webb	81 81 89	3530 3530	43.6 43.6 43.5 RET 21	10 NET 39.2 39.2 39.1 FC	191 TB 4 4 4 4 YDS 199	19.1 IN 39 39 26 AVG 9.5	66 LG 60 65 LG 35	0 BLK 0 0 0 TD
Total NET YAR Avg. Sack Gross Att./C Comp Had I	Rusi DS F Per (ed/Ya s Yar Comp pletic Intero VER	PASSI Game ards L rds bletion on Pct cepted RAGE G AVC	Lost us t. d		33 20 40/2 36 491/3 6:	335 8.4 994 529 808 2.7 10 3.6 9.2		59 8 8	3599 224.9 27/190 3789 96/349 58.6 19 9/43.5	Opponents PUNTING Koch RAVENS Opponents PUNT RETUR Webb Zbikowski	81 81 89	3530 3530	43.6 43.5 RET 21 16	10 NET 39.2 39.2 39.1 FC 12 8	191 TB 4 4 7DS 199 101	19.1 IN 39 39 26 AVG 9.5 6.3	66 LG 60 65 LG 35 20	0 BLK 0 0 0 TD 0
Total NET YAR Avg. Sack Gross Att./C Comp Had I PUNTS/A NET PUN	Rusi DS F Per (ed/Ya s Yar Comp pletic Interd VER ITING ES/Y	PASSI Game ards L rds bletion on Pct cepted CAGE GAVO (ARD)	Lost us t. d		33 200 40/2 36 491/3 6. 81/4 81/3 90/6	335 8.4 994 529 808 2.7 10 3.6 9.2		59 8 8	3599 224.9 27/190 3789 96/349 58.6 19 9/43.5 9/39.1	PUNTING Koch RAVENS Opponents PUNT RETUR Webb Zbikowski Carr	81 81 89	3530 3530	43.6 43.5 RET 21 16 3	10 NET 39.2 39.2 39.1 FC 12 8 0	191 TB 4 4 4 7DS 199 101 8	19.1 IN 39 39 26 AVG 9.5 6.3 2.7	66 LG 60 65 LG 35 20	0 BLK 0 0 0 TD 0
Total NET YARI Avg. I Sack Gross Att./C Comp Had I PUNTS/A NET PUN PENALTI FUMBLE	Rusi DS F Per (ed/Ya s Yar Comp pletic Interd VER ITING ES/Y S/BA	PASSI Game fards L rds bletion on Pct cepted CAGE GAVO VARDS	Lost us t. d		33 200 40/2 36 491/3 6. 81/4 81/3 90/6	835 8.4 994 629 608 22.7 10 33.6 99.2 673 /10		59 8 8	3599 224.9 27/190 3789 96/349 58.6 19 9/43.5 9/39.1 17/984 24/8	PUNTING Koch RAVENS Opponents PUNT RETUR Webb Zbikowski Carr E. Reed	81 81 89	3530 3530	43.6 43.6 43.5 RET 21 16 3 3	10 NET 39.2 39.2 39.1 FC 12 8 0 6	191 TB 4 4 4 4 YDS 199 101 8 11	19.1 IN 39 39 26 AVG 9.5 6.3 2.7 3.7	66 LG 60 65 LG 35 20 10 9	0 BLK 0 0 0 TD 0 0
Total NET YAR Avg. Sack Gross Att./C Comp Had I PUNTS/A NET PUN PENALTI FUMBLE: TOUCHD	Rusi DS F Per (ed/Yas Yar Comp pletic Interd VER ITING ES/Y S/BA	PASSI Game fards L rds bletion on Pct cepted CAGE GAVO VARDS	Lost us t. d		33 200 40/2 36 491/3 6. 81/4 81/3 90/6	335 8.4 994 529 508 52.7 10 3.6 9.2 573 /10		59 8 8	3599 224.9 27/190 3789 96/349 58.6 19 9/43.5 9/39.1 17/984 24/8 27	PUNTING Koch RAVENS Opponents PUNT RETUR Webb Zbikowski Carr	81 81 89	3530 3530	43.6 43.5 RET 21 16 3	10 NET 39.2 39.2 39.1 FC 12 8 0	191 TB 4 4 4 7DS 199 101 8	19.1 IN 39 39 26 AVG 9.5 6.3 2.7	66 LG 60 65 LG 35 20	0 BLK 0 0 0 TD 0
Total NET YAR Avg Sack Gross Att./C Comp Had I PUNTS/A NET PUN PENALTI FUMBLE TOUCHD Rush	Rusi DS F Per (ed/Yas Yar Comp pletic Interd VER ITING ES/Y S/BA OWN	PASSI Game fards L rds bletion on Pct cepted CAGE GAVO VARDS	Lost us t. d		33 200 40/2 36 491/3 6. 81/4 81/3 90/6	335 8.4 994 529 508 52.7 10 3.6 9.2 573 /10 40		59 8 8	3599 224.9 27/190 3789 96/349 58.6 19 9/43.5 9/39.1 17/984 24/8 27	PUNTING Koch RAVENS Opponents PUNT RETUR Webb Zbikowski Carr E. Reed	81 81 89	3530 3530	43.6 43.6 43.5 RET 21 16 3 3	10 NET 39.2 39.2 39.1 FC 12 8 0 6	191 TB 4 4 4 4 YDS 199 101 8 11	19.1 IN 39 39 26 AVG 9.5 6.3 2.7 3.7	66 LG 60 65 LG 35 20 10 9	0 BLK 0 0 0 TD 0 0
Total NET YAR Avg. I Sack Gross Att./C Comp Had I PUNTS/A NET PUN PENALTI FUMBLES TOUCHD Rush Passi	Rusi DS F Per (ed/Ya s Yar Comp pletic Interc VER ITING ES/Y S/BA OWN ing ing	PASSI Game fards L rds bletion on Pct cepted CAGE GAVO VARDS	Lost us t. d		33 200 40/2 36 491/3 6. 81/4 81/3 90/6	335 8.4 994 329 308 22.7 10 3.6 99.2 373 /10 40		59 8 8	3599 224.9 27/190 3789 96/349 58.6 19 9/43.5 9/39.1 17/984 24/8 27 5	PUNTING Koch RAVENS Opponents PUNT RETUR Webb Zbikowski Carr E. Reed RAVENS	81 81 89	3530 3530	43.6 43.6 43.5 RET 21 16 3 3 43	10 NET 39.2 39.2 39.1 FC 12 8 0 6 26	191 TB 4 4 4 4 YDS 199 101 8 11 319	19.1 IN 39 39 26 AVG 9.5 6.3 2.7 3.7 7.4	66 LG 60 65 LG 35 20 10 9	0 BLK 0 0 0 0 TD 0 0 0
Total NET YAR Avg Sack Gross Att./C Comp Had I PUNTS/A NET PUN PENALTI FUMBLE TOUCHD Rush	Rusi DS F Per (ed/Ya s Yar Comp pletic Interc VER ITING ES/Y S/BA OWN ing ing	PASSI Game fards L rds bletion on Pct cepted CAGE GAVO VARDS	Lost us t. d		33 200 40/2 36 491/3 6. 81/4 81/3 90/6	335 8.4 994 529 508 52.7 10 3.6 9.2 573 /10 40		59 8 8	3599 224.9 27/190 3789 96/349 58.6 19 9/43.5 9/39.1 17/984 24/8 27	PUNTING Koch RAVENS Opponents PUNT RETUR Webb Zbikowski Carr E. Reed RAVENS	81 81 89 RNS	3530 3530	43.6 43.6 43.5 RET 21 16 3 3 43	10 NET 39.2 39.2 39.1 FC 12 8 0 6 26	191 TB 4 4 4 4 YDS 199 101 8 11 319	19.1 IN 39 39 26 AVG 9.5 6.3 2.7 3.7 7.4	66 LG 60 65 LG 35 20 10 9	0 BLK 0 0 0 0 TD 0 0 0
Total NET YAR Avg., Sack Gross Att./C Comp Had I PUNTS/A NET PUN PENALTI FUMBLE TOUCHD Rush Pass Retur	Rusi DS F Per (ed/Ya s Yar Comp pletic Interd VER ITING ES/Y S/BA OWN ing ing rns	PASSI Game fards L rds bletion on Pct cepted RAGE G AVC YARDS	ost		33 200 40/2 36 491/3 6: 81/4: 81/3: 90/6 22	335 8.4 294 529 508 2.7 10 3.6 9.2 573 710 40 11 25 4		59 8 8 11	3599 224.9 27/190 3789 96/349 58.6 19 9/43.5 9/39.1 17/984 24/8 27 5 22 0	PUNTING Koch RAVENS Opponents PUNT RETUR Webb Zbikowski Carr E. Reed RAVENS Opponents KICKOFF RE	81 81 89 RNS	3530 3530	43.6 43.6 43.5 RET 21 16 3 3 43	10 NET 39.2 39.2 39.1 FC 12 8 0 6 26 22 NO	191 TB 4 4 4 7DS 199 101 8 11 319 275 YDS	19.1 IN 39 39 26 AVG 9.5 6.3 2.7 7.4 8.1	66 LG 60 65 LG 35 20 10 9 35 32 LG	0 BLK 0 0 0 0 0 0 0 0 0 0
Total NET YAR Avg. I Sack Gross Att./C Comp Had I PUNTS/A NET PUN PENALTI FUMBLES TOUCHD Rush Passi	Rusi DS F Per (ed/Ya s Yar Comp pletic Interd VER ITING ES/Y S/BA OWN ing ing rns	PASSI Game fards L rds bletion on Pct cepted RAGE G AVC YARDS	ost	2	33 200 40/2 36 491/3 6: 81/4: 81/3: 90/6 22	335 8.4 994 329 308 22.7 10 3.6 99.2 373 /10 40	4	59 8 8	3599 224.9 27/190 3789 96/349 58.6 19 9/43.5 9/39.1 17/984 24/8 27 5	PUNTING Koch RAVENS Opponents PUNT RETUR Webb Zbikowski Carr E. Reed RAVENS Opponents KICKOFF RE Parmele	81 81 89 RNS	3530 3530	43.6 43.6 43.5 RET 21 16 3 3 43	10 NET 39.2 39.2 39.1 FC 12 8 0 6 26 22 NO 24	191 TB 4 4 4 YDS 199 101 8 11 319 275 YDS 562	19.1 IN 39 39 26 AVG 9.5 6.3 2.7 7.4 8.1 AVG 23.4	66 LG 60 65 LG 35 20 10 9 35 32 LG 39	0 BLK 0 0 0 0 0 0 0 0 0 0 0 0
Total NET YAR Avg. Sack Gross Att./C Comp Had I PUNTS/A NET PUN PENALTI FUMBLE: TOUCHD Rush Pass Retur	Rusi DS F Per (ed/Ya s Yar Comp pletic Interd VER ITING ES/Y S/BA OWN ing ing rns	PASSI Game fards L rds bletion on Pct cepted RAGE G AVC YARDS	ost		33 200 40/2 36 491/3 6; 81/4: 81/3; 90/6 22	335 8.4 1994 329 308 308 308 308 308 308 40 310 40 40 41 41 42 43	4 80	59 8 8 11	3599 224.9 277/190 3789 36/349 58.6 19 9/43.5 9/39.1 17/984 27 5 22 0	Opponents PUNTING Koch RAVENS Opponents PUNT RETUF Webb Zbikowski Carr E. Reed RAVENS Opponents KICKOFF RE Parmele D. Reed	81 81 89 RNS	3530 3530	43.6 43.6 43.5 RET 21 16 3 3 43	10 NET 39.2 39.2 39.1 FC 12 8 0 6 26 22 NO 24 21	191 TB 4 4 4 YDS 199 101 8 11 319 275 YDS 562 616	19.1 IN 39 26 AVG 9.5 6.3 2.7 7.4 8.1 AVG 23.4 29.3	66 LG 60 65 LG 35 20 10 9 35 32 LG 39	0 BLK 0 0 0 0 0 0 0 0 0 0 0 0 0
Total NET YAR Avg. Sack Gross Att./C Comp Had I PUNTS/A NET PUN PENALTI FUMBLE TOUCHD Rush Pass Retur SCORE E RAVENS	Rusi DS F Per (ed/Ya s Yar Comp pletic Interce VER ITINO ES/YY S/BA OWN ing rns	PASSI Game fards L rds bletion on Pct cepted RAGE G AVC YARDS	ost is id d G. S. SOST	132	33 200 40/2 36 491/3 6: 81/4: 81/3: 90/6 22	335 8.4 1994 329 308 2.7 10 3.6 9.2 373 /10 40 11 25 4	80	59 8 8 8 11	3599 224.9 227/190 3789 36/349 58.6 19 9/43.5 9/39.1 17/984 24/8 27 5 22 0	PUNTING Koch RAVENS Opponents PUNT RETUF Webb Zbikowski Carr E. Reed RAVENS Opponents KICKOFF RE Parmele D. Reed Wilson	81 81 89 RNS	3530 3530	43.6 43.6 43.5 RET 21 16 3 3 43	10 NET 39.2 39.2 39.1 FC 12 8 0 6 26 22 NO 24 21 6	191 TB 4 4 4 YDS 199 101 8 11 319 275 YDS 562 616 117	19.1 IN 39 26 AVG 9.5 6.3 2.7 7.4 8.1 AVG 23.4 29.3 19.5	66 LG 60 65 LG 35 20 10 9 35 32 LG 39 103t 26	0 BLK 0 0 0 0 0 0 0 0 0 0 0 0 0
Total NET YAR Avg. Sack Gross Att./C Comp Had I PUNTS/A NET PUN PENALTI FUMBLE: TOUCHD Rush Pass Retur	Rusi DS F Per (ed/Ya s Yar Comp pletic Interce VER ITINO ES/YY S/BA OWN ing rns	PASSI Game fards L rds bletion on Pct cepted RAGE G AVC YARDS	cost is side did is side did		33 200 40/2 36 491/3 6; 81/4: 81/3; 90/6 22	335 8.4 1994 329 308 2.7 10 3.6 9.2 373 /10 40 11 25 4		59 8 8 11	3599 224.9 277/190 3789 36/349 58.6 19 9/43.5 9/39.1 17/984 27 5 22 0	Opponents PUNTING Koch RAVENS Opponents PUNT RETUF Webb Zbikowski Carr E. Reed RAVENS Opponents KICKOFF RE Parmele D. Reed	81 81 89 RNS	3530 3530	43.6 43.6 43.5 RET 21 16 3 3 43	10 NET 39.2 39.2 39.1 FC 12 8 0 6 26 22 NO 24 21	191 TB 4 4 4 YDS 199 101 8 11 319 275 YDS 562 616	19.1 IN 39 26 AVG 9.5 6.3 2.7 7.4 8.1 AVG 23.4 29.3	66 LG 60 65 LG 35 20 10 9 35 32 LG 39	0 BLK 0 0 0 0 0 0 0 0 0 0 0 0 0
Total NET YAR Avg. Sack Gross Att./C Comp Had I PUNTS/A NET PUN PENALTI FUMBLE TOUCHD Rush Pass Retur SCORE E RAVENS Opponen	Rusi DS F Per (ed/yas Yar Comp pletic Interd VER ITING ES/YBA OWN ing ing rns BY Pl	Game fards L Game	ost	132 73	33 200 40/2 36 491/3 6: 81/4 81/3 90/6 22	335 8.4 994 629 808 82.7 10 3.6 9.2 673 670 11 25 4	80 19	59 8 8 8 11	3599 224.9 227/190 3789 3789 36/349 58.6 19 9/43.5 9/39.1 17/984 24/8 27 5 22 0 PTS 357 270	PUNTING Koch RAVENS Opponents PUNT RETUF Webb Zbikowski Carr E. Reed RAVENS Opponents KICKOFF RE Parmele D. Reed Wilson	81 81 89 RNS	3530 3530	43.6 43.6 43.5 RET 21 16 3 3 43	10 NET 39.2 39.2 39.1 FC 12 8 0 6 26 22 NO 24 21 6	191 TB 4 4 4 YDS 199 101 8 11 319 275 YDS 562 616 117	19.1 IN 39 26 AVG 9.5 6.3 2.7 7.4 8.1 AVG 23.4 29.3 19.5	66 LG 60 65 LG 35 20 10 9 35 32 LG 39 103t 26	0 BLK 0 0 0 0 0 0 0 0 0 0 0 0 0
Total NET YAR Avg. Sack Gross Att./C Comp Had I PUNTS/A NET PUN PENALTI FUMBLE: TOUCHD Rush Pass Retur SCORE E RAVENS Opponen	Rusi DS F Per (ed/yas Yar Comp pletic Interd VER ITING ES/YBA OWN ing ing rns BY Pl	PASSI Game ards L rds oletion on Pct ocepted cepted ARDS ALL L TD	ost	132 73 PA	33 200 40/2 36 491/3 6: 81/4 81/3 90/6 22	835 8.4 494 529 508 2.7 10 3.6 99.2 773 710 40 11 25 4 3 5 1 1 1 1 1	80 19 FG	59 8 8 8 11 OT 9 3	3599 224.9 227/190 3789 3789 36/349 58.6 19 9/43.5 9/39.1 17/984 24/8 27 5 22 0 PTS 357 270 PTS	PUNTING Koch RAVENS Opponents PUNT RETUR Webb Zbikowski Carr E. Reed RAVENS Opponents KICKOFF RE Parmele D. Reed Wilson Zbikowski	81 81 89 RNS	3530 3530	43.6 43.6 43.5 RET 21 16 3 3 43	10 NET 39.2 39.2 39.1 FC 12 8 0 6 26 22 NO 24 21 6 3	191 TB 4 4 4 YDS 199 101 8 11 319 275 YDS 562 616 117 48	19.1 IN 39 39 26 AVG 9.5 6.3 2.7 7.4 8.1 AVG 23.4 29.3 19.5 16.0	66 LG 60 65 LG 35 20 10 9 35 32 LG 39 1035 26 20	0 BLK 0 0 0 0 0 0 0 0 0 0 0 0 0
Total NET YAR Avg. Sack Gross Att./C Comm Had I PUNTS/A NET PUN PENALTI FUMBLE: TOUCHD Rush Pass Retur SCORE E RAVENS Opponen SCORINC Cundiff	Rusi DS F Per (ed/yas Yar Comp pletic Interd VER ITING ES/YBA OWN ing ing rns BY Pl	PASSI Game ards L dds oletion on Pct RAGE RAGE RAGE RAGE RAGE RAGE RAGE RAGE	ost	132 73 PA 0	33 20. 40/2 491/3 6. 81/4: 81/3: 90/6 22	335 8.4 994 629 808 82.7 10 3.6 9.2 673 670 11 25 4	80 19 FG	59 8 8 8 11	3599 224.9 27/190 3789 36/349 58.6 19 9/43.5 9/39.1 17/984 24/8 27 5 22 0 PTS 357 270 PTS	PUNTING Koch RAVENS Opponents PUNT RETUF Webb Zbikowski Carr E. Reed RAVENS Opponents KICKOFF RE Parmele D. Reed Wilson Zbikowski Carr Nakamura	81 81 89 RNS	3530 3530	43.6 43.6 43.5 RET 21 16 3 3 43	10 NET 39.2 39.2 39.1 FC 12 8 0 6 22 22 NO 24 21 6 3 3 1	191 TB 4 4 4 4 YDS 199 101 8 11 319 275 YDS 562 616 117 48 14 0	19.1 IN 39 26 AVG 9.5 6.3 2.7 7.4 8.1 AVG 23.4 29.3 19.5 16.0 14.0	66 LG 60 65 20 10 9 35 32 LG 39 103t 26 20 14	0 BLK 0 0 0 0 0 0 0 0 0 0 0 0 0
Total NET YAR Avg. Sack Gross Att./C Comp Had I PUNTS/A NET PUN PENALTI FUMBLE: TOUCHD Rush Pass Retur SCORE E RAVENS Opponen	Rusi DS F Per (ed/yas Yar Comp pletic Interd VER ITING ES/YBA OWN ing ing rns BY Pl	PASSI Game ards L ds obletion on Pot cepter RAGE G AVC /ARD: ALL L' NS	OST 1 61 51 RU 0 0	132 73 PA 0 7	33 200 40/2 36 491/3 6: 81/4 81/3 90/6 22	835 8.4 494 529 508 2.7 10 3.6 99.2 773 710 40 11 25 4 3 5 1 1 1 1 1	80 19 FG	558 8 8 8 111	3599 224.9 227/190 3789 3789 36/349 58.6 19 9/43.5 9/39.1 17/7984 24/8 27 5 22 0 PTS 357 270 PTS 117 42	PUNTING Koch RAVENS Opponents PUNT RETUF Webb Zbikowski Carr E. Reed RAVENS Opponents KICKOFF RE Parmele D. Reed Wilson Zbikowski Carr Nakamura RAVENS	81 81 89 RNS	3530 3530	43.6 43.6 43.5 RET 21 16 3 3 43	10 NET 39.23 39.2 39.1 FC 12 8 0 6 26 22 NO 24 21 6 3 3 1 0 5 5 5	191 TB 4 4 4 4 YDS 199 101 8 11 319 275 YDS 562 616 117 48 14 0 1357	19.1 IN 39 39 26 AVG 9.5 6.3 3.7 7.4 8.1 AVG 23.4 29.3 19.5 16.0 14.0 24.7	66 LG 60 65 LG 35 20 10 9 35 32 LG 39 103t 26 20 14	0 BLK 0 0 0 0 0 0 0 0 0 0 0 0 0 0 0 0 0 0 0
Total NET YAR Avg. Sack Gross Att./C Comm Had I PUNTS/A NET PUN PENALTI FUMBLE: TOUCHD Rush Pass Retur SCORE E RAVENS Opponen SCORINC Cundiff	Rusi DS F Per (ed/yas Yar Comp pletic Interd VER ITING ES/YBA OWN ing ing rns BY Pl	PASSI Game ards L dds oletion on Pct RAGE RAGE RAGE RAGE RAGE RAGE RAGE RAGE	ost	132 73 PA 0	33 20. 40/2 491/3 6. 81/4: 81/3: 90/6 22	835 8.4 494 529 508 2.7 10 3.6 99.2 773 710 40 11 25 4 3 5 1 1 1 1 1	80 19 FG	59 8 8 8 11	3599 224.9 27/190 3789 36/349 58.6 19 9/43.5 9/39.1 17/984 24/8 27 5 22 0 PTS 357 270 PTS	PUNTING Koch RAVENS Opponents PUNT RETUF Webb Zbikowski Carr E. Reed RAVENS Opponents KICKOFF RE Parmele D. Reed Wilson Zbikowski Carr Nakamura	81 81 89 RNS	3530 3530	43.6 43.6 43.5 RET 21 16 3 3 43	10 NET 39.2 39.2 39.1 FC 12 8 0 6 22 22 NO 24 21 6 3 3 1	191 TB 4 4 4 4 YDS 199 101 8 11 319 275 YDS 562 616 117 48 14 0	19.1 IN 39 26 AVG 9.5 6.3 2.7 7.4 8.1 AVG 23.4 29.3 19.5 16.0 14.0	66 LG 60 65 20 10 9 35 32 LG 39 103t 26 20 14	0 BLK 0 0 0 0 0 0 0 0 0 0 0 0 0
Total NET YAR Avg. Sack Gross Att./C Complete Had I PUNTS/A NET PUN PENALTI FUMBLE: TOUCHD Rush Pass Retur SCORE E RAVENS Opponen SCORINC Cundiff Boldin	Rusi DS F Per (ed/Yas Yar Sed/Yas Yar Comp pletic Interac INTINO ES/YBA OWN ing ing rns TS Y Pl	PASSI Game ards L ds obletion on Pot cepter RAGE G AVC /ARD: ALL L U	.ost	132 73 PA 0 7	33 200 40/2/ 491/5 6 6 81/4 81/3 90/6 22 RT 0 0	835 8.4 494 529 508 2.7 10 3.6 99.2 773 710 40 11 25 4 3 5 1 1 1 1 1	80 19 FG	558 8 8 8 111	3599 224.9 227/190 3789 3789 36/349 58.6 19 9/43.5 9/39.1 17/984 24/8 27 5 22 0 PTS 357 270 PTS 42 42	Opponents PUNTING Koch RAVENS Opponents PUNT RETUF Webb Zbikowski Carr E. Reed RAVENS Opponents KICKOFF RE Parmele D. Reed Wilson Zbikowski Carr Nakamura RAVENS Opponents	81 81 89 RNS	3530 3530	43.6 43.6 43.5 RET 21 16 3 3 43	10 NETT 39.2 39.2 39.2 39.1 12 8 0 6 22 NO 24 21 6 3 1 0 55 38	191 TB 4 4 4 4 YDS 199 101 8 11 319 275 YDS 562 616 117 48 14 0 1357 987	19.1 IN 39 39 26 AVG 9.5 6.3 2.7 7.4 8.1 AVG 23.4 29.3 19.5 16.0 14.0	66 LG 60 65 LG 35 20 10 9 35 32 LG 39 103t 26 20 14 103t 64	0 BLK 0 0 0 0 TD 0 0 0 TD 0 0 0 1 0 0 0 1 0
Total NET YAR Avg. Sack Gross Att./C Comp Had I PUNTS/A NET PUN PENALTI FUMBLE: TOUCHD Rush Pass Retur SCORE E RAVENS Opponen SCORINC Cundiff Boldin Mason McGahee	Rusi DS F Per (ed/Yas Yar Sed/Yas Yar Comp pletic Interac INTINO ES/YBA OWN ing ing rns TS Y Pl	PASSI Game ards L ds olletion on Pct cepter RAGE G AVC (ARD: ALL L D 0 7 7 6	DS 1 61 51 RU 0 0 5	132 73 PA 0 7 7 1	33 20 40/2/2 32 491/5 6. 81/4 81/3 90/6 22 81/2 75 24 RT 0 0 0 0	835 8.4 494 529 508 2.7 10 3.6 99.2 773 710 40 11 25 4 3 5 1 1 1 1 1	80 19 FG	558 8 8 8 111	3599 224.9 224.9 27/190 3789 36/349 58.6 19 9/43.5 9/39.1 117/984 24/8 27 5 22 0 PTS 357 270 PTS 117 42 42 42 36	PUNTING Koch RAVENS Opponents PUNT RETUF Webb Zbikowski Carr E. Reed RAVENS Opponents KICKOFF RE Parmele D. Reed Wilson Zbikowski Carr Nakamura RAVENS Opponents FIELD GOAL	81 81 89 RNS	3530 3530	43.6 43.6 43.5 RET 21 16 3 3 43	10 NETT 39.22 39.23 39.23 39.11 10 66 26 22 24 21 63 31 10 55 38 1-19	191 TB 4 4 4 4 YDS 199 101 8 11 319 275 YDS 562 616 117 48 14 0 1357 987	19.1 IN 39 39 26 AVG 9.5 6.3 2.7 7.4 8.1 AVG 23.4 29.3 19.5 16.0 14.0 24.7 26.0 30-39	66 LG 60 65 LG 35 20 10 9 35 32 LG 39 103t 26 20 110 41 103t 64	0 BLK 0 0 0 0 0 0 0 0 0 0 0 0 0 0 0 0 0 0 0
Total NET YAR Avg. Sack Gross Att./C Comm Had I PUNTS/A NET PUN PENALTI FUMBLE: TOUCHD Rush Pass Retur SCORE E RAVENS Opponen SCORING Cundiff Boldin Mason McGahee Rice	Rusi DS F Per (ed/Yas Yar Sed/Yas Yar Comp pletic Interac INTINO ES/YBA OWN ing ing rns TS Y Pl	PASSI Game Gards L dds oletion on Pct cepter RAGE GARDS ALL L NS	DS 1 61 51 RU 0 0 0 5 5	132 73 PA 0 7 7 1	33 20 40/2/24 491/5 6. 81/44 81/3 90/66 22 22 RT 0 0 0 0	835 8.4 494 529 508 2.7 10 3.6 99.2 773 710 40 11 25 4 3 5 1 1 1 1 1	80 19 FG	558 8 8 8 111	3599 224.9 227/190 3789 3789 36/349 58.6 19 9/43.5 9/39.1 117/984 24/8 27 5 22 0 PTS 357 270 PTS 117 42 42 36 36	Opponents PUNTING Koch RAVENS Opponents PUNT RETUF Webb Zbikowski Carr E. Reed RAVENS Opponents KICKOFF RE Parmele D. Reed Wilson Zbikowski Carr Nakamura RAVENS Opponents FIELD GOAL Cundiff	81 81 89 RNS	3530 3530	43.6 43.6 43.5 RET 21 16 3 3 43	10 NETT 39.22 39.23 39.23 39.11 10 66 26 22 24 21 63 31 10 55 38 1-19	191 TB 4 4 4 4 YDS 199 101 8 11 319 275 YDS 562 616 117 48 14 0 1357 987	19.1 IN 39 39 26 AVG 9.5 6.3 2.7 7.4 8.1 AVG 23.4 29.3 16.0 14.0 24.7 26.0 30-39 8/9	66 LG 60 65 LG 35 20 10 9 35 32 LG 39 103t 26 20 14 103t 64	0 BLK 0 0 0 0 TD 0 0 0 TD 0 0 0 1 0 0 0 1 0
Total NET YAR Avg. Sack Gross Att./C Comp Had I PUNTS/A NET PUN PENALTI FUMBLE: TOUCHD Rush Pass Retur SCORE E RAVENS Opponen SCORINC Cundiff Boldin Mason McGahee Rice Heap	Rusi DS F Per (ed/Ya somp pletic Interactives ITINO ES/YY ing ing rns BAY PI	PASSI Game Gards Lodds obletion on Pot cepter RAGE GARD: TD 0 7 7 7 6 6 5	OST DS 1 61 51 RU 0 0 0 5 5 0	132 73 PA 0 7 7 1 1 5	33 20 40/2 36 491/5 6 81/4 81/3 90/6 22 81 75 24 81 0 0 0 0 0	835 8.4 494 529 508 2.7 10 3.6 99.2 773 710 40 11 25 4 3 5 1 1 1 1 1	80 19 FG	558 88 811 00 9 3 3 8 0 0 0 0 0 0	3599 224.9 227/190 37/89 37/89 36/349 58.6 19 9/43.5 9/39.1 117/984 24/8 27 5 22 0 PTS 357 270 PTS 117 42 42 36 36 36 30	PUNTING Koch RAVENS Opponents PUNT RETUF Webb Zbikowski Carr E. Reed RAVENS Opponents KICKOFF RE Parmele D. Reed Wilson Zbikowski Carr Nakamura RAVENS Opponents FIELD GOAL	81 81 89 RNS	3530 3530	43.6 43.6 43.5 RET 21 16 3 3 43	10 NET 39.23 39.1 12 8 0 6 6 22 24 21 6 6 3 1 0 55 38 1-19 0/0	191 TB 4 4 4 4 YDS 199 101 8 11 319 275 YDS 562 616 117 48 14 0 1357 987	19.1 IN 39 39 26 AVG 9.5 6.3 2.7 7.4 8.1 AVG 23.4 29.3 19.5 16.0 14.0 24.7 26.0 30-39	66 LG 60 65 LG 35 20 10 9 35 32 LG 39 103t 26 20 110 41 103t 64	0 BLK 0 0 0 0 0 0 0 0 0 0 0 0 0 0 0 0 0 0 0
Total NET YAR Avg. Sack Gross Att./C Comm Had I PUNTS/A NET PUN PENALTI FUMBLE: TOUCHD Rush Pass Retur SCORE E RAVENS Opponen SCORINC Cundiff Boldin Mason McGahee Rice Heap Houshmar	Rusi DS F Per (ed/Ya somp pletic Interactives ITINO ES/YY ing ing rns BAY PI	PASSI Game iards Lards Lards bletton Pct Cepter R. G. AVC /ARD: ALL L. L	DS 1 61 51 RU 0 0 5 5 0 0 0	132 73 PA 0 7 7 1 1 5 3	33 20 40/2/2 36 491/5 6 81/4 81/3 90/6 22 RT 0 0 0 0 0 0	835 8.4 494 529 508 2.7 10 3.6 99.2 773 710 40 11 25 4 3 5 1 1 1 1 1	80 19 FG	555 8 8 8 8 8 117 OT 9 3 3 S 0 0 0 0 0 0 0 0 0 0 0 0 0 0 0 0 0	3599 224.9 227/190 27/190 3789 36/349 58.6 19 9/43.5 9/39.1 17/984 24/8 27 5 22 0 PTS 357 270 PTS 117 42 42 36 36 36 30 18	Opponents PUNTING Koch RAVENS Opponents PUNT RETUR Webb Zbikowski Carr E. Reed RAVENS Opponents KICKOFF RE Parmele D. Reed Wilson Zbikowski Carr Nakamura RAVENS Opponents FIELD GOAL Cundiff RAVENS	81 81 89 RNS	3530 3530	43.6 43.6 43.5 RET 21 16 3 3 43	10 NET 39.239.1 90.239.1 12 8 0 6 6 22 24 21 6 3 1 1 0 5 55 38 1-19 0/0 0/0	191 TB 4 4 4 4 YDS 199 101 8 11 319 275 YDS 562 616 117 48 14 10 1357 987	19.1 IN 39 39 26 AVG 9.5 6.3 2.7 7.4 8 4 29.3 19.5 16.0 14.0 24.7 26.3 30.3 9.5 16.3 19.5 10.3 10.	66 LG 60 65 LG 35 20 10 9 35 32 LG 39 103t 26 62 20 14 103t 64 40-49 7/8 7/8	0 BLK 0 0 0 0 TD 0 0 0 0 TD 0 1 0 0 1 0 50+ 0/1
Total NET YAR Avg. Sack Gross Att./C Comm Had I PUNTS/A NET PUN PENALTI FUMBLE: TOUCHD Rush Pass Retur SCORE E RAVENS Opponen SCORING Cundiff Boldin Mason McGahee Rice Heap Houshman Dickson	Rusi DS F Per (ed/Ya somp pletic Interactives ITINO ES/YY ing ing rns BAY PI	PASSI Game fards L dds oldetion on Pct cepter RAGE G AVC/ARD: ALL L L NS TD 0 7 7 6 6 6 5 5 deh3 1	DS 1 61 51 RU 0 0 5 5 0 0 0 0 0	132 73 PA 0 7 7 1 1 5 3 1	33 200 40/2 36 491/3 6 81/4 81/3 90/6 22 81 7 7 2 4 8 1 0 0 0 0 0 0 0 0 0 0 0 0 0 0 0 0 0 0	835 8.4 1994 1994 1908 1908 10	80 19 FG	55 8 8 8 8 11 0 0 0 0 0 0 0 0 0 0 0 0 0 0 0 0 0 0	3599 224.9 227/190 3789 36/349 58.6 19 9/43.5 9/39.1 17/984 24/8 27 5 22 0 PTS 357 270 PTS 117 42 42 42 42 36 36 36 30 18 86	Opponents PUNTING Koch RAVENS Opponents PUNT RETUF Webb Zbikowski Carr E. Reed RAVENS Opponents KICKOFF RE Parmele D. Reed Wilson Zbikowski Carr Nakamura RAVENS Opponents FIELD GOAL Cundiff	81 81 89 RNS	3530 3530	43.6 43.6 43.5 RET 21 16 3 3 43	10 NET 39.23 39.1 12 8 0 6 6 22 24 21 6 6 3 1 0 55 38 1-19 0/0	191 TB 4 4 4 4 4 YDS 101 8 11 319 275 YDS 662 616 117 48 14 0 1357 987	19.1 IN 39 39 26 AVG 9.5 6.3 2.7 7.4 8.1 AVG 23.4 29.3 16.0 14.0 24.7 26.0 30-39 8/9	66 LG 60 65 20 10 9 35 32 LG 39 103t 26 20 14 103t 64	0 BLK 0 0 0 0 0 0 0 0 0 0 0 0 0 0 0 0 0 0 0
Total NET YAR Avg. Sack Gross Att./C Complete Had I PUNTS/A NET PUN PENALTI FUMBLE: TOUCHD Rush Passs Retur SCORE E RAVENS Opponen SCORINC Cundiff Boldin Mason McGahee Rice Heap Houshmar Dickson Flacco	Rusi DS F Per (ed/Ya somp pletic Interactives ITINO ES/YY ing ing rns BAY PI	PASSI Game iards Lards Lards bletton Pct Cepter R. G. AVC /ARD: ALL L. L	OST DS 1 61 51 RU 0 0 0 5 5 0 0 0 0 1	132 73 PA 0 7 7 1 1 5 3	33 20 40/2/2 36 491/5 6 81/4 81/3 90/6 22 RT 0 0 0 0 0 0	835 8.4 1994 1994 1908 1908 10	80 19 FG	55 8 8 8 8 11 11 11 11 11 11 11 11 11 11 1	3599 224.9 227/190 27/190 3789 36/349 58.6 19 9/43.5 9/39.1 17/984 24/8 27 5 22 0 PTS 357 270 PTS 117 42 42 36 36 36 30 18	Opponents PUNTING Koch RAVENS Opponents PUNT RETUF Webb Zbikowski Carr E. Reed RAVENS Opponents KICKOFF RE Parmele D. Reed Wilson Zbikowski Carr Nakamura RAVENS Opponents FIELD GOAL Cundiff RAVENS Opponents	81 81 89 RNS TURNS	3530 3530 3875	43.6 43.5 RET 21 166 3 3 43 343	10 NET 39.23 39.23 39.11 FC 12 8 0 6 26 22 NO 24 21 1 6 3 1 1 0 5 5 3 8 8 1 1 1 1 1 1 1 1 1 1 1 1 1	191 TB 4 4 4 4 4 YDS 199 101 319 275 YDS 562 616 616 117 48 14 0 1357 987 20-29 11/11 11/11 8/9	19.1 IN 39 39 26 AVG 9.5 6.3 7.7 7.4 8.1 AVG 23.4 29.3 19.5 16.0 14.0 24.7 26.0 30.3 8/9 8/9 8/9 8/9 8/9 8/9 8/9 8/9 8/9 8/9	66 LG 60 65 LG 35 20 10 9 35 32 LG 39 103t 26 20 14 40 40 40 47/8 7/10	0 BLK 0 0 0 0 TD 0 0 0 TD 0 1 0 0 1 0 50+ 0/1 2/3
Total NET YAR Avg. Sack Gross Att./C Comm Had I PUNTS/A NET PUN PENALTI FUMBLE: TOUCHD Rush Pass Retur SCORE E RAVENS Opponen SCORING Cundiff Boldin Mason McGahee Rice Heap Houshman Dickson	Rusi DS F Per (ed/Ya somp pletic Interactives ITINO ES/YY ing ing rns BAY PI	PASSI Game fards L dds oldetion on Pct cepter RAGE G AVC/ARD: ALL L L NS TD 0 7 7 6 6 6 5 5 deh3 1	DS 1 61 51 RU 0 0 5 5 0 0 0 0 0	132 73 PA 0 7 7 1 1 5 3 1	33 200 40/2 36 491/3 6 81/4 81/3 90/6 22 81 7 7 2 4 8 1 0 0 0 0 0 0 0 0 0 0 0 0 0 0 0 0 0 0	835 8.4 1994 1994 1908 1908 10	80 19 FG	55 8 8 8 8 11 0 0 0 0 0 0 0 0 0 0 0 0 0 0 0 0 0 0	3599 224.9 227/190 3789 36/349 58.6 19 9/43.5 9/39.1 17/984 24/8 27 5 22 0 PTS 357 270 PTS 117 42 42 42 42 36 36 36 30 18 86	Opponents PUNTING Koch RAVENS Opponents PUNT RETUR Webb Zbikkowski Carr E. Reed RAVENS Opponents KICKOFF RE Parmele D. Reed Wilson Zbikowski Carr Nakamura RAVENS Opponents FIELD GOAL Cundiff RAVENS Opponents Cundiff: (250	81 81 89 RNS TURNS	3530 3530 3875	43.6 43.5 RET 21 16 3 3 43 34	10 NETT 39.239.1 39.239.1 FC 12 8 0 6 6 26 22 NO 244 21 1 6 3 1 1 0 0 555 38 1-19 0/0 0/0 2/2 SN, 33	191 TB 4 4 4 4 4 YDS 199 101 8 11 319 275 YDS 562 616 117 48 14 0 1357 987 20-29 11/11 11/11 8/9	19.1 IN 39 39 26 AVG 9.5 6.3 2.7 7.4 8.1 AVG 23.4 29.3 16.0 14.0 24.7 26.0 30-39 8/9 8/9 8/8 G) (26/	66 LG 60 65 LG 35 20 10 9 35 32 LG 39 103t 26 20 14 40-49 7/8 7/80 7/10 G, 25G)	0 BLK 0 0 0 0 TD 0 0 0 TD 0 0 1 0 0 0 50+ 0/1 0/1 2/3 (41G,
Total NET YAR Avg. Sack Gross Att./C Comm Had I PUNTS/A NET PUN PENALTI FUMBLE: TOUCHD Rush Passi Retur SCORE E RAVENS Opponen SCORINC Cundiff Boldin Mason McGahee Rice Heap Houshmar Dickson Flacco Landry	Rusi DS F Per (ed/Ya somp pletic Interactives ITINO ES/YY ing ing rns BAY PI	PASSI Game License Lic	OST DS 1 61 51 RU 0 0 0 5 5 0 0 0 0 1	132 73 PA 0 7 7 1 1 5 3 1 0 0	33 200 40/2 36 491/5 6 81/4 81/3 90/6 22 81/4 0 0 0 0 0 0 0	835 8.4 1994 1994 1908 1908 10	80 19 FG	558 8 8 8 111 OT 9 3 S 0 0 0 0 0 0 0 0 0 0 0 0 0 0 0 0 0 0	3599 224.9 227/190 27/190 37/89 66/349 58.6 19 9/43.5 9/39.1 117/984 24/8 27 5 22 0 PTS 357 270 PTS 42 42 36 36 36 36 30 18 6 6	Opponents PUNTING Koch RAVENS Opponents PUNT RETUF Webb Zbikowski Carr E. Reed RAVENS Opponents KICKOFF RE Parmele D. Reed Wilson Zbikowski Carr Nakamura RAVENS Opponents FIELD GOAL Cundiff RAVENS Opponents Cundiff: (256 48G, 38G) (26	81 81 89 RNS TURNS	3530 3530 3875	43.6 43.5 RET 21 166 3 3 43 343 34	10 NETT 39.2.39.1 39.2.39.1 12 8 0 6 6 26 22 NO 24 21 6 6 3 3 1 1 0 0 555 38 1 -19 0 0 0 0 0 2 /2 2 SN, 33 3 () () (2	191 TB 4 4 4 4 4 YDS 199 101 8 11 319 275 YDS 562 616 117 48 14 0 1357 987 20-29 11/11 11/11 8/9	19.1 IN 39 39 26 AVG 9.5 6.3 2.7 7.4 8.1 AVG 23.4 29.3 16.0 14.0 24.7 26.0 30-39 8/9 8/9 8/8 G) (26/	66 LG 60 65 LG 35 20 10 9 35 32 LG 39 103t 26 20 14 40-49 7/8 7/80 7/10 G, 25G)	0 BLK 0 0 0 0 TD 0 0 0 TD 0 0 1 0 0 0 50+ 0/1 0/1 2/3 (41G,
Total NET YAR Avg. Sack Gross Att./C Comm Had I PUNTS/A NET PUN PENALTI FUMBLE: TOUCHD Rush Pass Retur SCORE E RAVENS Opponen SCORINC Cundiff Boldin Mason McGahee Rice Heap Houshman Dickson Flacco Landry Lewis	Rusi DS F Per (ed/Ya somp pletic Interactives ITINO ES/YY ing ing rns BAY PI	PASSI Gamee Aards L dds obletion on Pct AAGE G AVC (ARD: ALL L NS ERIO 0 7 7 6 6 6 5 5 deh 3 1 1 1 1	DS 1 61 51 RU 0 0 0 5 5 0 0 0 0 1 0 0 0 0 0 0 0 0 0 0	132 73 PA 0 7 7 1 1 5 3 1 0 0	33 200 40/2 36 491/5 6. 81/4 81/3 90/6 22 24 RT 0 0 0 0 0 0 0 0 0 0 0 1 1	835 8.4 1994 1994 1908 1908 10	80 19 FG	558 8 8 8 111	3599 224.9 224.9 27/190 3789 36/349 58.6 19 9/43.5 9/39.1 117/984 24/8 27 5 22 0 PTS 357 270 PTS 117 42 42 42 42 36 36 36 318 66 66 66	Opponents PUNTING Koch RAVENS Opponents PUNT RETUF Webb Zbikowski Carr E. Reed RAVENS Opponents KICKOFF RE Parmele D. Reed Wilson Zbikowski Carr Nakamura RAVENS Opponents FIELD GOAL Cundiff RAVENS Opponents Cundiff: (250 48G, 38G) (26 () (33G, 32G,	81 81 89 RNS TURNS	3530 3530 3875 (51N, 4 , 37N, 2 7G, 40G	43.6 43.5 RET 21 166 3 3 43 343 34 60G, 24G 6) (25G,	10 NETT 39.2.239.1 39.2.39.1 12 8 0 6 6 26 22 2 NO 24 21 1 0 0 0 0 0 0 0 0 0 0 0 0 0 0 0 0 0	191 TB 4 4 4 4 4 YDS 199 101 8 11 319 275 YDS 562 616 117 48 14 0 1357 987 20-29 11/11 11/11 8/9 G) (37 32G, 33	19.1 IN 39 39 26 AVG 9.5 6.3 3.7 7.4 8.1 AVG 23.4 24.7 26.0 30-39 8/9 8/9 8/8 8/8 6/8 6/8 6/8 6/8 6/8 6/8	66 LG 60 65 LG 35 20 10 9 35 32 LG 39 103t 26 20 114 103t 64 40-49 7/8 7/8 7/10 G, 25G)	0 BLK 0 0 0 TD 0 0 0 TD 0 0 1 0 0 50+ 0/1 2/3 (41G, (24G)
Total NET YAR Avg. Sack Gross Att./C Comm Had I PUNTS/A NET PUN PENALTI FUMBLE: TOUCHD Rush Pass Retur SCORE E RAVENS Opponen SCORINC Cundiff Boldin Mason McGahee Rice Heap Houshman Dickson Flacco Landry Lewis D. Reed	Rusi DS F Per (ed/Ya somp pletic Interactives ITINO ES/YY ing ing rns BAY PI	PASSI Game dards L dds oletion on Pot cepter AARD AARD TD 0 7 7 6 6 5 3 deh3 1 1 1 1	DS 1 61 51 RU 0 0 0 5 5 0 0 0 0 1 0 0 0 0 0 0 0 0 0 0	132 73 PA 0 7 7 1 1 5 3 1 0 0 0 0	33 200 40/2 36 491/3 6 81/4 81/3 90/6 22 81 7 7 2 2 8 8 10 0 0 0 0 0 0 0 0 1 1 1 1 1	835 8.4 1994 1994 1908 1908 10	80 19 FG	558 8 8 8 8 117 9 3 3 S 0 0 0 0 0 0 0 0 0 0 0 0 0 0 0 0 0	3599 224.9 227/190 3789 3789 36/349 58.6 19 9/43.5 9/39.1 117/984 24/8 27 5 20 PTS 357 270 PTS 366 36 36 36 36 66 66 66	Opponents PUNTING Koch RAVENS Opponents PUNT RETUF Webb Zbikowski Carr E. Reed RAVENS Opponents KICKOFF RE Parmele D. Reed Wilson Zbikowski Carr Nakamura RAVENS Opponents FIELD GOAL Cundiff RAVENS Opponents Cundiff: (256 486, 386) (26) () (33G, 326; (Opponents: 1	81 81 89 RNS TURNS S (3) (38G) 6G, 39G, 27G) (27G) (27G), 27G) (27G), 28G, 28G, 27G)	3530 3530 3875 (51N, 4 , 37N, 2 7G, 40G	43.6 43.5 RET 21 166 3 3 43 343 34 40 6,240 6) (46 00, 240 6) (256, 5)	10 NETT 39.23 39.23 39.11 FC 12 8 8 0 6 6 6 26 22 NO 244 21 1 6 6 3 1 1 0 0 0 0 0 0 2 0 0 0 0 0 0 0 0 0 0 0	191 TB 4 4 4 4 4 YDS 199 101 319 275 YDS 562 616 616 117 48 144 0 1357 987 20-29 11/11 11/11 8/9 G) (373 66, 38	19.1 IN 39 39 26 AVG 9.5 6.3 3.7 7.4 8.1 AVG 23.4 29.3 31.9 5 16.0 14.0 24.7 26.0 30-39 8/9 8/8 (G) (26/G), 490 GG, 250 GG	66 LG 60 65 LG 35 20 10 9 35 32 LG 39 103t 64 40-49 7/8 7/8 7/10 G, 25G) G) (38G)	0 BLK 0 0 0 0 TD 0 0 0 0 TD 0 1 0 0 1 0 50+ 0/1 2/3 (41G, (24G) (49N,
Total NET YAR Avg. Sack Gross Att./C Comp. Had I PUNTS/A NET PUN PENALTI FUMBLE: TOUCHD Rush Pass Retur SCORE E RAVENS Opponen SCORING Cundiff Boldin Mason McGahee Rice Heap Houshman Dickson Flacco Landry Lewis D. Reed Wilson	Rusi DS F Per (Comp pletic Interview Interview	PASSI Gamee Aards L dds oletion on Pct Accepted AAGE G AVC AALL L NS TD 0 7 7 6 6 5 5 4 8 1 1 1 1 1 1 1	OST DS 1 61 51 RU 0 0 0 5 5 0 0 0 0 0 0 0 0 0 0 0 0 0 0	132 73 PA 0 7 7 1 1 5 3 1 0 0 0 0	33 200 40/2 36 491/5 6 81/4 81/3 90/6 22 81/4 0 0 0 0 0 0 0 0 0 0 0 1 1 1 1	335 8.4 4 1 1 K/PAT 39/39	80 19 FG 26/29	558 8 8 8 8 117 9 3 3 S 0 0 0 0 0 0 0 0 0 0 0 0 0 0 0 0 0	3599 224.9 227/190 3789 3789 36/349 58.6 19 9/43.5 9/39.1 17/984 24/8 27 5 22 0 PTS 357 270 PTS 117 42 42 36 36 36 30 18 66 66 66 66	Opponents PUNTING Koch RAVENS Opponents PUNT RETUF Webb Zbikowski Carr E. Reed RAVENS Opponents KICKOFF RE Parmele D. Reed Wilson Zbikowski Carr Nakamura RAVENS Opponents FIELD GOAL Cundiff RAVENS Opponents Cundiff: (250 48G, 38G) (26 () (33G, 32G,	81 81 89 RNS TURNS S (3) (38G) 6G, 39G, 27G) (27G) (27G), 27G) (27G), 28G, 28G, 27G)	3530 3530 3875 (51N, 4 , 37N, 2 7G, 40G	43.6 43.5 RET 21 166 3 3 43 343 34 40 6,240 6) (46 00, 240 6) (256, 5)	10 NETT 39.23 39.23 39.11 FC 12 8 8 0 6 6 6 26 22 NO 244 21 1 6 6 3 1 1 0 0 0 0 0 0 2 0 0 0 0 0 0 0 0 0 0 0	191 TB 4 4 4 4 4 YDS 199 101 319 275 YDS 562 616 616 117 48 144 0 1357 987 20-29 11/11 11/11 8/9 G) (373 66, 38	19.1 IN 39 39 26 AVG 9.5 6.3 3.7 7.4 8.1 AVG 23.4 29.3 31.9 5 16.0 14.0 24.7 26.0 30-39 8/9 8/8 (G) (26/G), 490 GG, 250 GG	66 LG 60 65 LG 35 20 10 9 35 32 LG 39 103t 64 40-49 7/8 7/8 7/10 G, 25G) G) (38G)	0 BLK 0 0 0 0 TD 0 0 0 0 TD 0 1 0 0 1 0 50+ 0/1 2/3 (41G, (24G) (49N,
Total NET YAR Avg. Sack Gross Att./C Comm Had I PUNTS/A NET PUN PENALTI FUMBLE: TOUCHD Rush Pass Retur SCORE E RAVENS Opponen SCORINC Cundiff Boldin Mason McGahee Rice Heap Houshman Dickson Flacco Landry Lewis D. Reed	Rusi DS F Per (de de d	PASSI Game dards L dds oletion on Pot cepter AARD AARD TD 0 7 7 6 6 5 3 deh3 1 1 1 1	DS 1 61 51 RU 0 0 0 5 5 0 0 0 0 1 0 0 0 0 0 0 0 0 0 0	132 73 PA 0 7 7 1 1 5 3 1 0 0 0 0	33 200 40/2 36 491/3 6 81/4 81/3 90/6 22 81 7 7 2 2 8 8 10 0 0 0 0 0 0 0 0 1 1 1 1 1	335 8.4 1 1 1 1 2 2 5 4 1 1 1 1 2 1 3 3 9/39 3 3 9/39	80 19 FG	558 8 8 8 111 9 3 3 S 0 0 0 0 0 0 0 0 0 0 0 0 0 0 0 0 0	3599 224.9 227/190 3789 3789 36/349 58.6 19 9/43.5 9/39.1 117/984 24/8 27 5 20 PTS 357 270 PTS 366 36 36 36 36 66 66 66	Opponents PUNTING Koch RAVENS Opponents PUNT RETUF Webb Zbikowski Carr E. Reed RAVENS Opponents KICKOFF RE Parmele D. Reed Wilson Zbikowski Carr Nakamura RAVENS Opponents FIELD GOAL Cundiff RAVENS Opponents Cundiff: (256 486, 386) (26) () (33G, 326; (Opponents: 1	81 81 89 RNS TURNS S (3) (38G) 6G, 39G, 27G) (21 (23G, 28	3530 3530 3875 (51N, 4 , 37N, 2 7G, 40G (6, 48G)	43.6 43.5 RET 21 166 3 3 43 343 34 34 39 (46 06, 240 8) (256, 1) (256, 1) (266, 1) (266, 1) (216, 5) (216, 5)	10 NETT 39.2.39.1 39.2.39.1 FC 12 8 0 6 6 22 26 20 24 21 6 3 3 1 0 0/0 0/0 2/2 SN, 33 8) () (2 47G) 0/0 (3 47G) 0/	191 TB 4 4 4 4 4 YDS 199 101 8 11 319 275 YDS 562 616 117 48 14 0 1357 987 20-29 111/11 18/9 G) (37 26, 36 66, 38	19.1 IN 39 39 26 AVG 9.5 6.3 2.7 7.4 8.1 1 AVG 23.4 29.3 19.5 16.0 30-39 8/9 8/8 (G) (26/6) (G, 49C 3G, 25/6)) (28	66 LG 60 65 LG 35 20 10 9 35 32 LG 39 103t 26 20 14 103t 64 40-49 7/8 7/10 G, 25G) G, (38G) G, 51G)	0 BLK 0 0 0 0 TD 0 0 0 0 TD 0 1 0 0 1 0 50+ 0/1 2/3 (41G, (24G) (49N,

2-PT. CONVERSIONS: RAVENS 0-0, Opponents 1-2

SACKS: Suggs 11, Ngata 5.5, Redding 3, Lewis 2, Johnson 1.5, Ellerbe 1, Kruger 1, Landry 1, J. McClain 1, RAVENS 27, Opponents 40

FUM/LOST: Flacco 9/4, McGahee 2/2, E. Reed 2/0, Webb 2/1, Boldin 1/1, Heap 1/0, Houshmandzadeh 1/0, Koch 1/0, Parmele 1/0, Stallworth 1/1, Wilson 1/1

PASSING	ATT	COMP	YARDS	COMP%	YDS/ATT	TD	TD%	INT	INT%	LG	SACK/LOST	RATING
Flacco	489	306	3622	62.6	7.41	25	5.1	10	2.0	67	40/294	93.6
Boldin	1	1	-6	100.0	-6.00	0	0.0	0	0.0	-6	0/0	79.2
Koch	1	1	13	100.0	13.00	0	0.0	0	0.0	13	0/0	118.8
RAVENS	491	308	3629	62.7	7.39	25	5.1	10	2.0	67	40/294	93.6
Opponents	596	349	3789	58.6	6.36	22	3.7	19	3.2	88t	27/190	76.4

DEFENSIVE

FROM COACHES VIDEO											
					YDS		RET.				PLA
PLAYER	TT	SOLO	AS	SACKS	LOST	INT	YDS	PD	FF	FR	Burge
Lewis, Ray	145	103	42	2	8	2	26	4	2	3	Naka
Landry, Dawan	111	83	28	1	10	0	23	3	1	1	Parm
McClain, Jameel	91	58	33	1	3	0	0	2	0	1	
Johnson, Jarret	77	50	27	1.5	10	0	0	2	2	0	Reed
Carr, Chris	67	56	11	0	0	2	13	8	3	0	Ellert
Ngata, Haloti	65	48	17	5.5	43	0	0	5	0	1	McCl
Webb, Lardarius	60	56	4	0	0	2	32	11	0	1	Philli
Suggs, Terrell	58	38	20	11	73	0	0	2	2	0	Willia
Gregg, Kelly	39	22	17	0	0	0	0	0	0	0	Land
Reed, Ed	39	29	10	0	0	8	183	16	1	0	Smith
Redding, Cory	38	29	9	3	21	1	0	4	0	0	Ayan
Wilson, Josh	36	35	1	0	0	3	12	15	0	0	Dicks
Washington, Fabian	31	27	4	0	0	0	0	8	0	0	
Ellerbe, Dannell	29	22	7	1	13	0	0	1	0	0	Good
Nakamura, Haruki	16	12	4	0	0	0	0	1	0	0	Cox,
Zbikowski, Tom	16	11	5	0	0	0	0	1	0	0	Cund
Gooden, Tavares	14	11	3	0	0	0	0	0	0	0	Jone
Cody, Terrence	13	5	8	0	0	0	0	0	0	0	Wilso
McKinney, Brandon	9	5	4	0	0	0	0	0	0	0	Ham
Hamlin, Ken	3	2	1	0	0	1	0	1	0	0	Koch
Ayanbadejo, Brendor		2	0	0	0	0	0	0	1	0	
Burgess, Prescott	2	0	2	0	0	0	0	0	0	0	Pitta,
Pryce, Trevor	1	0	1	0	0	0	0	0	0	0	Stally
Kruger, Paul	1	1	0	1	9	0	0	2	0	0	Wash
Totals	963	705	258	27	190	19	289	86	12	7	Total

SPECIAL TEAMS

FROM COACHES VIDEO									
	PLAYER	TT	SOLO	AS	FF	FR	BK		
	Burgess, Prescott	15	13	2	0	0	0		
	Nakamura, Haruki	13	13	0	0	0	0		
	Parmele, Jalen	12	10	2	1	0	0		
	Reed, David	11	10	1	1	0	0		
	Ellerbe, Dannell	6	3	3	0	0	0		
	McClain, Jameel	6	3	3	0	0	0		
	Phillips, Jason	6	4	2	1	0	0		
	Williams, Cary	6	6	0	0	0	0		
	Landry, Dawan	5	3	2	0	0	0		
	Smith, Marcus	5	4	1	0	0	0		
	Ayanbadejo, Brendon	4	2	2	0	0	0		
	Dickson, Ed	3	3	0	0	0	0		
	Gooden, Tavares	3	2	1	0	0	0		
	Cox, Morgan	2	1	1	0	0	0		
	Cundiff, Billy	2	2	0	0	0	0		
	Jones, Edgar	2	2	0	1	0	0		
	Wilson, Josh	2	2	0	0	1	0		
	Hamlin, Ken	1	0	1	0	1	0		
	Koch, Sam	1	1	0	0	0	0		
	Pitta, Dennis	1	1	0	0	0	0		
	Stallworth, Donte	1	1	0	0	0	0		
	Washington, Fabian	1	1	0	0	0	0		
	Totals	108	87	21	4	2	0		

USUAL STARTERS

	OF	FENSE		DE	FENSE
WR	85	Derrick Mason	DT	92	Haloti Ngata
LT	74	Michael Oher	NT	97	Kelly Gregg
LG	66	Ben Grubbs	DE	93	Cory Redding
С	77	Matt Birk	SAM	95	Jarret Johnson
RG	65	Chris Chester	MIKE	52	Ray Lewis
RT	73	Marshal Yanda	WILL	53	Jameel McClain
TE	86	Todd Heap	RUSH	55	Terrell Suggs
WR	81	Anquan Boldin	LCB	25	Chris Carr
QB	5	Joe Flacco	RCB	37	Josh Wilson
RB	27	Ray Rice	SS	26	Dawan Landry
FB	33	Le'Ron McClain	FS	20	Ed Reed

COACHES

John Harbaugh, Head Coach; Jerry Rosburg, Asst. Head Coach/
Special Teams Coordinator; Cam Cameron, Offensive Coordinator;
Greg Mattison, Defensive Coordinator; Roy Anderson, Defensive
Asst./Secondary; Clarence Brooks, Defensive Line; Jason Brooks,
Asst. to the Offense; John Dunn, Asst. Strength and Conditioning; Wade
Harman, Tight Ends; Jim Hostler, Wide Receivers; Marwan Maalouf,
Asst. Special Teams; John Matsko, Offensive Line; Andy Moeller,
Asst. Offensive Line; Ted Monachino, Outside Linebackers; Wilbert
Montgomery, Running Backs; Chuck Pagano, Secondary; Dean Pees,
Linebackers; Bob Rogucki, Strength and Conditioning; Al Saunders,
Senior Offensive Asst.; Craig Ver Steeg, Offensive Asst.; Matt Weiss,
Head Coach's Asst.; Jim Zorn, Quarterbacks

RAVENS HONOR ROLL

AP All-Pro:

LB Ray Lewis (1st Team), FB Le'Ron McClain (2nd Team) DT Haloti Ngata (2nd Team), S Ed Reed (2nd Team) RB Ray Rice (2nd Team)

Pro Bowl:

K Billy Cundiff (starter), LB Ray Lewis (starter), DT Haloti Ngata (starter), S Ed Reed (starter), LB Terrell Suggs

Pro Bowl Alternate:

G Ben Grubbs (first), P Sam Koch (first)

Pro Football Weekly/PFWA's All-NFL Team:

K Billy Cundiff, DT Haloti Ngata, S Ed Reed

Pro Football Weekly Golden Toe: K Billy Cundiff

USA Today's All-Joe Team: DE Cory Redding

NFL Players of the Week:

WR Anquan Boldin (Week 4) - Offense DT Haloti Ngata (Week 9) - Defense WR/RS David Reed (Week 14) - Special Teams RB Ray Rice (Week 15) - Offense S Ed Reed (Week 16) - Defense

NFL Players of the Month:

S Ed Reed (Defense, December) LB Terrell Suggs (Defense, November)

Ed Block Courage Award: WR Donte' Stallworth

Ravens Roost Unsung Hero: K Billy Cundiff

Ravens Roost Extra Effort: LB Terrell Suggs

Reg.	Post.
Record	1-1
vs. AFC North	0-1
vs. AFC	1-1
vs. NFC	0-0
Home	0-0
Away5-3	1-1
On Grass	1-1
Artificial Turf	0-0
Outdoors	1-1
Indoors	0-0
Leading at Halftime	1-1
Trailing at Halftime	0-0
Tied at Halftime	0-0
Tied After 3 Quarters	0-1
Leading After 3 Quarters	1-0
Trailing After 3 Quarters	
Decided by 7 Points or less 8-4	
Decided by 3 Points or less	

	Reg.	Post
When Scoring First	7-2 .	1-0
When Not Scoring First	5-2 .	0-1
Positive or even Turnover Ratio	91-21.	1-0
Negative Turnover Ratio	3-2 .	0-1
Winning Penalty Ratio	. 18-2 .	1-1
Losing Penalty Ratio	3-1 .	0-0
Overtime		
With a 100-Yard Rusher	2-0 .	0-0
With a 100-Yard Receiver	2-2 .	1-0
Without a 100-yard Rusher	. 10-4 .	1-1
Without a 100-yard Receiver	. 10-2 .	0-1
When Allowing a 100-Yard Rusher		
When Not Allowing a 100-Yard Rusher		
When Allowing a 100-Yard Receiver		
When Not Allowing a 100-Yard Receiver		
With a 300-Yard Passer		
Without a 300-Yard Passer		
When Allowing a 300-Yard Passer		
When Not Allowing a 300-Yard Passer		

2010 POSTSEASON STATISTICS

RESULTS AND ATTENDANC WON 1, LOST 1 01/09 W 30-7 01/15 L 24-31	at Kansas City at Pittsburgh	72,190 64,879	RUSHING Rice McGahee Flacco	NO YDS 29 89 14 48 9 25	3.1 14t 3 3.4 25t	TD 1 1 0
TEAM STATISTICS TOTAL FIRST DOWNS Rushing Passing	RAVENS 28 6 27	OPPONENT 37 13 13	Parmele L. McClain Stallworth RAVENS	4 13 1 1 1 1 58 177	3 3.3 6 1.0 1 1.0 1 7 3.1 25t	0 0 0 2
Penalty 3rd Down: Made/Att	5 14/29	3 8/22	OPPONENTS RECEIVING	50 179 NO YDS	S AVG LG	3 TD
3rd Down Pct. 4th Down: Made/Att 4th Down Pct. POSSESSION AVG.	48.3 1/2 50.0 33:38	36.4 1/3 33.3 26:22	Heap Rice Boldin	13 151 12 74 6 62	6.2 11 2 10.3 27	1 1 1
TOTAL NET YARDS Avg. Per Game Total Plays	51.6 258.0 131	424 212.0 109	Houshmandzadeh McGahee Mason Dickson	4 66 4 24 1 11 1 2	6.0 10 11.0 11	0 0 0
Avg. Per Play NET YARDS RUSHING Avg. Per Game	3.9 177 88.5	3.9 179 89.5	RAVENS OPPONENTS	41 390 28 296	9.5 28 6 10.6 58	3 2
Total Rushes NET YARDS PASSING Avg. Per Game Sacked/Yards Lost	58 339 169.5 9/51	50 245 122.5 9/51	INTERCEPTIONS Landry Nakamura Wilson	NO YDS 1 9 1 3	9.0 9 3 3.0 3	TD 0 0 0
Gross Yards Att./Completions Completion Pct.	390 64/41 64.1	296 50/28 56.0	RAVENS OPPONENTS PUNTING NO YDS AVG	3 12 1 17 NET TB	2 4.0 9 7 17.0 17	0 0 BLK
Had Intercepted PUNTS/AVERAGE NET PUNTING AVG. PENALTIES/YARDS	1 6/46.2 6/39.2 8/94	3 7/49.6 7/35.7 14/133	Koch 6 277 46.2 RAVENS 6 277 46.2 Opponents 7 347 49.6	39.2 1 39.2 1 35.7 3	4 61 4 61	0 0 0
FUMBLES/BALL LOST TOUCHDOWNS Rushing Passing Returns	5/4 6 2 3	4/4 5 3 2 0	PUNT RETURNS RET Webb 2 RAVENS 2 Opponents 3	FC YDS 1 37 1 37 1 22	6 AVG LG 7 18.5 36 7 18.5 36	TD 0 0
SCORE BY PERIODS 1 RAVENS 7 OPPONENTS 14	2 3 4 14 13 10 0 14 10	OT PTS 0 54 0 38	KICKOFF RETURNS Parmele L. McClain Webb	NO YDS 3 65 2 22 2 59	5 21.7 29 2 11.0 12	TD 0 0 0
SCORING TD RU Cundiff 0 0	PA RT K/PAT 0 0 6/6	FG S PTS 4/4 0 18	RAVENS Opponents	7 146 9 184		0 0
Rice 2 1 Boldin 1 0 Heap 1 0 McGahee 1 1 Redding 1 0 RAVENS 6 2	1 0 1 0 1 0 0 0 0 1 3 1 6/6	0 12 0 6 0 6 0 6 0 6 4/4 0 54	FIELD GOALS Cundiff RAVENS OPPONENTS	1-19 20-29 1/1 3/3 1/1 3/3 0/0 0/0	3 0/0 0/0 3 0/0 0/0	50+ 0/0 0/0 0/0
OPPONENTS 5 3 2-PT. CONVERSIONS: RAVE	2 0 5/5 NS 0-1, Opponents 0-0	1/2 0 38	Cundiff: (19G,29G,29G)(24G) OPPONENTS: ()(43N,35G)			
SACKS: Suggs 5, Lewis 1, Na 0.5, Redding 0.5, RAVENS 9,		ndry 0.5, Ngata				
FUM/LOST: Flacco 3/2, Nakar	mura 1/1, Rice 1/1					
PASSING ATT CON Flacco 64 64 RAVENS 64 64 OPPONENTS 50 64	MP YARDS COMP 41 390 64 41 390 64 28 296 56	.1 6.09 .1 6.09	TD TD% INT INT% 3 4.7 1 1.6 3 4.7 1 1.6 2 4.0 3 6.0	LG SAC 28 28 58	9/51 9/51 9/51 9/51	90.0 90.0 61.8

DEFENSIVE

SPECIAL TEAMS FROM PRESS BOX STATS

PLAYER	TTS	OLO	AS	SACKS	YDS LOST	INT	RET. YDS		FF	FR	PLAYER
Landry, Dawan	14	7	7	0.5	2	1	9	2	0	0	Ayandadejo, Brend
Lewis, Ray	13	9	4	1	10	0	0	0	1	0	Burgess, Prescott
Suggs, Terrell	10	9	1	5	25	0	0	0	1	0	Ellerbe, Dannell
McClain, Jameel	9	4	5	0	0	0	0	0	0	0	Gooden, Tavares
Carr, Chris	8	7	1	0	0	0	0	0	0	1	McClain, Jameel
Ellerbe, Dannell	7	5	2	0	0	0	0	0	1	0	Parmele, Jalen
Reed, Ed	7	6	1	0	0	0	0	0	0	1	Cundiff, Billy
Webb, Lardarius	5	5	0	0	0	0	0	0	0	0	Dickson, Ed
Gregg, Kelly	4	0	4	0	0	0	0	0	0	0	Landry, Dawan
Johnson, Jarret	4	2	2	0	0	0	0	0	0	0	Nakamura, Haruki
Ngata, Haloti	4	3	1	0.5	2	0	0	1	0	0	Smith, Marcus
Wilson, Josh	4	4	0	0	0	1	0	3	0	0	Totals
McKinney, Brandon	3	2	1	0	0	0	0	1	0	1	
Cody, Terrence	2	1	1	0	0	0	0	0	1	0	
Nakamura, Haruki	2	2	0	1	3	1	3	1	0	0	
Redding, Cory	2	0	2	0.5	4.5	0	0	0	0	1	
Kruger, Paul	1	0	1	0.5	4.5	0	0	0	0	0	
Totals	99	66	33	9	51	3	12	8	4	4	

PLAYER	TT	SOLO	AS	FF	FR	вк
Ayandadejo, Brendan	4	1	3	0	0	0
Burgess, Prescott	3	2	1	0	0	0
Ellerbe, Dannell	2	1	1	0	0	0
Gooden, Tavares	2	2	0	0	0	0
McClain, Jameel	2	2	0	0	0	0
Parmele, Jalen	2	1	1	0	0	0
Cundiff, Billy	1	1	0	0	0	0
Dickson, Ed	1	0	1	0	0	0
Landry, Dawan	1	1	0	0	0	0
Nakamura, Haruki	1	0	1	0	0	0
Smith, Marcus	1	0	1	0	0	0
Totals	20	11	9	0	0	0

RESULTS AND ATTENDANCE WON 12, LOST 4 (AFC NORTH CHAFC CHAMPIONSHIP GAME 09/11 W 35-7 09/18 L 13-26 09/25 W 37-7 10/02 W 34-17 10/16 W 29-14 10/24 L 7-12 10/30 W 30-27 11/06 W 23-20 11/13 L 17-22	Pittsburgh 71,4 at Tennessee 69,1 at St. Louis 56,2 New York Jets 71,2 Houston 71,1 at Jacksonville 62,5 Arizona 71,0 at Pittsburgh 64,6 at Seattle 66,5	43 T. Smith 89 Leach 47 D. Reed 54 Allen 76 Taylor 22 RAVENS 51 Opponents	NO 291 108 39 4 12 1 3 1 459 419	YDS AVG 1364 4.7 444 4.1 88 2.3 39 9.8 35 2.9 16 16.0 8 2.7 2 2.0 1996 4.3 1482 3.5	LG TD 70t 12 28 2 33 1 16 0 6 0 16 0 3 0 2 0 70t 15 25t 10
11/20 W 31-24 11/24 W 16-6 12/04 W 24-10 12/11 W 24-10 12/18 L 14-34 12/24 W 20-14 01/01 W 24-16 TEAM STATISTICS TOTAL FIRST DOWNS Rushing Passing Penalty 3rd Down: Made/Att 3rd Down Pct.	Cincinnati 71,3 San Francisco 71,5 at Cleveland 63,6 Indianapolis 71,1 at San Diego 67,2 Cleveland 71,0 at Cincinnati 63,4 RAVENS OPPONE 312 98	20 RECEIVING 45 Rice 48 Boldin 49 Dickson 41 T. Smith 49 Pitta 40 Leach 40 NT R. Williams 40 Evans 41 L. Williams 42 AVENS 43 PAVENS 44 RAVENS 45 POpponents	NO 76 57 54 50 40 15 13 4 1 314 288	YDS AVG 704 9.3 887 15.6 528 841 16.8 405 10.1 69 4.6 83 6.4 74 18.5 46 11.5 -8.0 3629 11.6 3430 11.9	LG TD 52 3 56 3 25 5 74t 7 39 3 11 0 18 0 32 0 15 0 -8 0 74t 21 66 11
4th Down: Made/Att 4th Down Pct. POSSESSION AVG. TOTAL NET YARDS Avg. Per Game Total Plays Avg. Per Play NET YARDS RUSHING Avg. Per Game Total Rushes NET YARDS PASSING	4/7 10, 57.1% 47. 10, 57.1% 47. 30:35 29: 5419 46 338.7 28: 1036 10. 5.2 1996 14: 24.8 9: 459 459 3423 31	21 INTERCEPTIONS 22 Webb 22 E. Reed 3.9 J. Smith 02 Suggs 4.6 McClain 4.6 Lewis 2.6 Pollard 1.9 RAVENS 40 Opponents	NO 5 3 2 2 1 1 1 1 15 12	YDS AVG 81 16.2 25 8.3 48 24.0 9 4.5 8 8.0 4 4.0 0 0.0 175 11.7 159 13.3	LG TD 73t 1 16 0 32 0 9 0 8 0 4 0 0 0 73t 1 45 1
Avg. Per Game Sacked/Yards Lost Gross Yards Attempts/Completions Completion Pct.	544/314 535/2 57.7% 53.8	90 PUNTING NO YDS AVG 30 Koch 73 3393 46.5 88 RAVENS 73 3393 46.5 8% Opponents 86 3746 43.6	NET 38.6 38.6 38.4	TB IN 9 21 9 21 5 25	LG BLK 63 0 63 0 65 0
Had Intercepted PUNTS/AVERAGE NET PUNTING AVG. PENALTIES/YARDS FUMBLES/BALL LOST TOUCHDOWNS Rushing Passing Returns	12 73/46.5 86/4 38.6 3i 92/742 103/10 24/12 27 41 15 21 5	3.4 Webb 30 32 E. Reed 3	FC 20 5 2 0 27 11	YDS AVG 301 10.0 29 9.7 15 7.5 0 0.0 345 9.6 392 11.9	LG TD 68t 1 16 0 8 0 0 0 68t 1 84t 2
SCORE BY PERIODS 1 RAVENS 95 95 Opponents 43 SCORING TD RU Cundiff 0 0 Rice 15 12 T. Smith 7 0 Dickson 5 0 Boldin 3 0 Pitta 3 0 Webb 2 0 R. Williams 2 2 Graham 0 0 Tlacco 1 1 Tracks Tracks	110	TS KICKOFF RETURNS 78 D. Reed 66 Zbikowski L. Williams Leach 90 McCann 42 Carr 30 E. Jones Nakamura 17. Smith Mattison RAVENS 6 Opponents	NO 18 9 5 2 2 2 1 1 1 1 0 42 36	YDS	LG TD 77 0 30 0 37 0 15 0 27 0 37 0 20 0 0 0 8 0 24 0 2 0 77 0 107t 1
Johnson 1 0 McClain 1 0 Ngata 1 0 Koch 0 0 RAVENS 41 15 Opponents 26 10	0 1 0/0 0/0 0 0 1 0/0 0/0 0 0 1 0/0 0/0 0 0 1 0/0 0/0 0 0 0 0/0 0/0 0 21 5 40/40 30/39 0 3 11 5 26/26 28/31 0 2	6 FIELD GOALS 6 Cundiff 2 Graham 78 RAVENS 0pponents	1-19 1/1 0/0 1/1 0/0	20-29 30-39 9/9 10/12 0/0 0/0 9/9 10/12 8/8 9/12	40-49 50+ 7/9 1/6 2/2 0/0 9/11 1/6 7/7 4/4

2-PT. CONVERSIONS: Koch 1, RAVENS 1-1, Opponents 0-0

SACKS: Suggs 14, McPhee 6, Kruger 5.5, Ngata 5, Redding 4.5, Johnson 2.5, Lewis 2, Pollard 2, Ayanbadejo 1.5, Carr 1, McClain 1, E. Reed 1, Webb 1, Zbikowski 1, RAVENS 48, Opponents 33

 $\mbox{\bf FUM/LOST:}$ Flacco 11/6, D. Reed 3/2, Rice 2/2, Webb 2/0, R. Williams 2/2, L. Williams 2/0, J. Smith 1/0, T. Smith 1/0

 $\begin{array}{l} \textbf{Cundiff:} \ (29\text{G},30\text{G}) \ (41\text{G},29\text{G}) \ (51\text{N},51\text{N},21\text{G},31\text{G},38\text{G}) \ (38\text{G},38\text{G}) \ (43\text{G},48\text{G},25\text{G},33\text{G},40\text{G}) \ (52\text{N}) \ (26\text{G},47\text{G},25\text{G}) \ (18\text{G},40\text{N},43\text{G},51\text{G}) \ (50\text{N},52\text{N},35\text{G}) \ (22\text{G}) \ (39\text{G},23\text{G},39\text{G}) \ (34\text{N},41\text{N},21\text{G}) \ (36\text{G}) \ (36\text{N}) \ () \ (42\text{G}) \ \\ \textbf{Graham:} \ ()()()()()()()()()()()()()()()(48\text{G},43\text{G})() \ \\ \textbf{Opponents:} \ () \ (34\text{N},25\text{G},43\text{G},39\text{G},33\text{G}) \ () \ (40\text{G}) \ () \ (54\text{G},54\text{G},22\text{G},51\text{G}) \ (32\text{G},45\text{G}) \ (36\text{G},30\text{G}) \ (22\text{G},38\text{G},39\text{G},35\text{G},30\text{G}) \ (27\text{G}) \ (45\text{G},52\text{G}) \ (21\text{G}) \ (22\text{G}) \ (45\text{G},37\text{N},28\text{G}) \ () \ (46\text{G},36\text{N},46\text{G},23\text{G}) \ \end{array}$

PASSING	ATT	COMP	YARDS	COMP%	YDS/ATT	TD	TD%	INT	INT%	LG	SACK/LOST	RATING
Flacco	542	312	3610	57.6%	6.7	20	3.7%	12	2.2%	74t	31/203	80.9
Rice	1	1	1	100.0%	1.0	1	100.0%	0	0.0%	1t	0/0	118.8
Taylor	1	1	18	100.0%	18.0	0	0.0%	0	0.0%	18	2/3	118.8
RÁVENS	544	314	3629	57.7%	6.7	21	3.9%	12	2.2%	74t	33/206	81.7
Opponents	535	288	3430	53.8%	6.4	11	2.1%	15	2.8%	66	48/290	68.8

DEFENSIVE STATISTICS										
					YDS		RET.			
PLAYER	TT	SOLO	AS	SACKS	LOST	INT	YDS	PD	FF	FR
Lewis, Ray	95	72	23	2	16	1	4	7	2	0
McClain, Jameel	81	47	34	1	4	1	8	5	0	2
Williams, Cary	77	61	16	0	0	0	0	18	2	0
Pollard, Bernard	75	55	20	2	14	1	0	13	3	1
Suggs, Terrell	70	50	20	14	91	2	9	6	7	0
Webb, Lardarius	68	55	13	1	5.5	5	81	20	1	0
Ngata, Haloti	65	37	28	5	21	0	0	5	2	3
Johnson, Jarret	56	40	16	2.5	20.5	0	0	3	1	1
Reed, Ed	52	44	8	1	4	3	25	8	1	0
Redding, Cory	43	29	14	4.5	25	0	0	2	0	1
Cody, Terrence	34	21	13	. 0	0	0	0	1	0	0
Ayanbadejo, Brendon	27	23	4	1.5	9	0	0	2	0	1
McPhee, Pernell	23	16	7	6	31	0	0	2	1	1
Carr, Chris	19	16	3	1	9	0	0	3	0	0
Jones, Arthur	18	12	6	0	0	0	0	0	0	0
Smith, Jimmy	18	18	0	0	0	2	48	8	0	0
Ellerbe, Dannell	17	13	4	0	0	0	0	0	0	0
Zbikowski, Tom	16	14	2	_ 1	1	0	0	0	0	0
Kruger, Paul	15	12	3	5.5	39	0	0	2	0	2
McKinney, Brandon	14	8	6	0	0	0	0	0	1	0
McClellan, Albert	7	5	2	0	0	0	0	0	0	0
Brown, Chykie	3	3	0	0	0	0	0	1	0	0
Gorrer, Danny	3	3 2	0	0	0	0	0	4	0	0
Nakamura, Haruki	2	1	1	0	0	0	0	_	0	0
Foxworth, Domonique	1	0	- 1	0	0	0	0	0	0	0
Burgess, Prescott Totals	902	657	245	48	290	15	175	112	21	12

100	SPECIAL	TEAMS	STATIS	TICS		
PLAYER	TT	SOLO	AS	FF	FR	BK
McClellan, Albert	12	10	2	0	0	0
Ayanbadejo, Bren	don 9	9	0	0	1	0
Nakamura, Haruk	i 9	8	1	0	0	0
Zbikowski, Tom	7	7	0	0	0	0
Reed, David	4	3	1	0	0	0
Williams, LaQuan	4	3	1	0	0	0
Wilson, Kris	4	4	0	0	0	0
Jones, Edgar	3	3	0	0	0	0
Burgess, Prescott	2	2	0	0	0	0
Cook, Emanuel	2	2	0	0	0	0
Gorrer, Danny	2	2	0	0	0	0
McClain, Jameel	2	2	0	0	0	0
Pitta, Dennis	2	1	1	0	0	0
Smith, Jimmy	2	2	0	0	0	0
Williams, Chavis	2	1	1	0	0	0
Brown, Chykie	1	1	0	0	0	0
Ellerbe, Dannell	1	1	0	0	0	0
Jones, Arthur	1	1	0	0	0	0
Koch, Sam	1	1	0	0	0	0
McCann, Bryan	1	0	1	0	0	0
Totals	71	63	8	0	1	0

Defensive and special teams statistics reflect press box stats.

USUAL STARTING LINEUPS

OFFENSE			ENSE		DEFENSE			
	WR	81	Anquan Boldin	DT	92	Haloti Ngata		
	LT	78	Bryant McKinnie	NT	62	Terrence Cody		
	LG	66	Ben Grubbs	DE	93	Cory Redding		
	С	77	Matt Birk	SAM	95	Jarret Johnson		
	RG	73	Marshal Yanda	MIKE	52	Ray Lewis		
	RT	74	Michael Oher	WILL	53	Jameel McClain		
	TE	84	Ed Dickson	RUSH	55	Terrell Suggs		
	WR	82	Torrey Smith	LCB	21	Lardarius Webb		
	QB	5	Joe Flacco	RCB	29	Cary Williams		
	RB	27	Ray Rice	SS	31	Bernard Pollard		
	FB	44	Vonta Leach	FS	20	Ed Reed		

RAVENS COACHES

John Harbaugh, Head Coach; Jerry Rosburg, Assistant Head Coach/Special Teams Coordinator; Cam Cameron, Offensive Coordinator; Chuck Pagano, Defensive Coordinator; Roy Anderson, Defensive Assistant/Secondary; Teryl Austin, Secondary; Clarence Brooks, Defensive Line; Jason Brooks, Offensive Quality Control; Randy Brown, Kicking Consultant; John Dunn, Assistant Strength and Conditioning; Wade Harman, Tight Ends; Jim Hostler, Wide Receivers; Marwan Maalouf, Assistant Special Teams; Andy Moeller, Offensive Line; Ted Monachino, Outside Linebackers; Wilbert Montgomery, Running Backs; Dean Pees, Linebackers; Bob Rogucki, Strength and Conditioning; Craig Ver Steeg, Offensive Assistant/Quarterbacks; Todd Washington, Assistant Offensive Line; Matt Weiss, Head Coach's Assistant

RAVENS HONOR ROLL

Def. Player of the Year (AP): OLB Terrell Suggs Def. Player of the Year (PFW/PFWA): OLB Terrell Suggs Def. Player of the Year (KC NFL 101): OLB Terrell Suggs

AP All-Pro: OLB Terrell Suggs (1st Team), DT Haloti Ngata (1st Team), S Ed Reed (2nd Team), RB Ray Rice (2nd Team)

Pro Bowl: G Ben Grubbs, FB Vonta Leach (starter), LB Ray Lewis (starter), DT Haloti Ngata (starter), S Ed Reed (starter), RB Ray Rice (starter), OLB Terrell Suggs (starter), G Marshal Yanda

Pro Football Weekly/PFWA's All-NFL Team: DT Haloti Ngata, OLB Terrell Suggs

AFC Players of the Week:

OLB Terrell Suggs (Week 1) - Defense LB Ray Lewis (Week 3) - Defense OLB Jarret Johnson (Week 4) - Defense WR Torrey Smith (Week 11) - Offense OLB Terrell Suggs (Week 12) - Defense RB Ray Rice (Week 13) - Offense OLB Terrell Suggs (Week 14) - Defense RB Ray Rice (Week 17) - Offense

AFC Player of the Month:

OLB Terrell Suggs (Defense, December/January)

Walter Payton NFL Man of the Year: C Matt Birk

Ed Block Courage Award: LS Morgan Cox

Ravens Roost Unsung Hero: G Marshal Yanda

Ravens Roost Extra Effort: WR Torrey Smith

RAVENS SEASON TRENDS

	Reg.	Pos
Record	12-4	1-
vs. AFC North	6-0	0-
vs. AFC	9-3	1-
vs. NFC	3-1	0-
Home	8-0	1-
Away	4-4	0-
On Grass	2-3	0-
Artificial Turf	10-1	1-
Outdoors	11-4	1-
Indoors	1-0	0-
Leading at Halftime	11-0	1-
Trailing at Halftime		
Tied at Halftime	0-1	0-
Tied After 3 Quarters	1-0	0-
Leading After 3 Quarters	10-0	1-1
Trailing After 3 Quarters	1-4	0-
Decided by 7 Points or less	3-2	1-1
Decided by 3 Points or less	2-0	0-

		Post.
When Scoring First		
When Not Scoring First	2-4	1-1
Positive or even Turnover Ratio	9-0	1-1
Negative Turnover Ratio	3-4	0-0
Winning Penalty Ratio	6-1	1-0
Losing Penalty Ratio	4-2	0-1
Overtime	0-0	0-0
With a 100-Yard Rusher	6-0	0-0
Without a 100-yard Rusher	6-4	1-1
With a 100-Yard Receiver	4-0	0-1
Without a 100-yard Receiver	8-4	1-0
With a 300-Yard Passer	4-0	0-1
Without a 300-Yard Passer	8-4	1-0
When Allowing a 100-Yard Rusher	1-2	1-0
When Not Allowing a 100-Yard Rusher	11-2	0-1
When Allowing a 100-Yard Receiver		
When Not Allowing a 100-Yard Receiver		
When Allowing a 300-Yard Passer		
When Not Allowing a 300-Yard Passer		

2011 POSTSEASON STATISTICS

RESULTS AND ATTEND WON 1, LOST 1 01/15 W 01/22 L TEAM STATISTICS	20-13 20-23		ouston (I New En	ıgland (A	NFC Cham	ıp.) (71,547 68,756 DNENT	RUSH Rice R. Will Flacco Leach RAVE	iams				NO 42 12 6 2 62	YDS 127 49 26 1	AVG 3.0 4.1 4.3 0.5 3.3	LG 12 9 14 1	TD 0 0 0 0 0 0 0
TOTAL FIRST DOWNS Rushing Passing Penalty 3rd Down: Made/Att 3rd Down Pct. 4th Down: Made/Att 4th Down Pct. POSSESSION AVG. TOTAL NET YARDS Avg. Per Game Total Plays Avg. Per Play NET YARDS RUSHING Avg. Per Game			13/ 39 ((32: 6 312 1	9.4 0/2 0.0 26 25			41 13 26 2 10/26 38.5 1/2 50.0 27:34 645 322.5 131 4.9 227 113.5	Oppoor RECE Boldin Pitta Rice T. Smi Evans Dickso Leach Wilson RAVE Oppoor Dickson RAVE Oppoor Dickson RAVE Oppoor RAVE Oppoor RAVE Oppoor RAVE Oppoor RAVE Oppoor RAVE Oppoor RAVE Dickson RAVE Oppoor RAVE Oppoor RAVE Oppoor RAVE Dickson RAVE Oppoor RAVE OPPO	nents IVING th on NS				59 NO 10 7 5 4 4 3 2 1 36 39	227 YDS 174 70 31 91 69 37 9 1 482 423	3.8 AVG 17.4 10.0 6.2 22.8 17.3 12.3 4.5 1.0 13.4 10.8	28 LG 37 16 20 42 30 16 6 1t 42 23	3 TD 1 1 0 0 0 0 0 1 4
Total Rushes NET YARDS PASSING Avg. Per Game Sacked/Yards Lost Gross Yards Att./Completions Completion Pct.			4 21 8/ 4 63/	62 22 1.0 60 82			59 418 209.0 1/5 423 71/39 54.9	INTER Webb J. Smi E. Ree RAVE Oppo	ed NS	NS			NO 3 1 1 5	YDS 1 39 0 40 19	AVG 0.3 39.0 0.0 8.0 19.0	LG 1 39 0 39 19	TD 0 0 0 0
Had Intercepted PUNTS/AVERAGE NET PUNTING AVG. PENALTIES/YARDS FUMBLES/BALL LOST TOUCHDOWNS			6/	1 7.6 3.7 /33 4/0 4			5 7/42.4 39.0 4/25 5/2 3	PUNT Koch RAVE Oppo	NS	NO 13 13 7	YDS 619 619 297	AVG 47.6 47.6 42.4	NET 43.7 43.7 39.0	TB 2 2 1	IN 2 2 0	LG 64 64 53	0 0 0
Rushing Passing Returns SCORE BY PERIODS	1	2	3	0 4 0	ОТ		3 0 0	PUNT Webb RAVE Oppo		IS		RET 1 1 9	FC 4 4	YDS 4 4 11	4.0 4.0 4.0 1.2	LG 4 4 10	TD 0 0 0
RAVENS Opponents SCORING TE	17 6 2 RU 0 0	10 20 PA 0 1	10 3 RT 0 0	3 7 K/PAT 4/4 0	0 0 0 FG 4/5	S 0	40 36 PTS 16 6	KICKO Webb Zbikov RAVE Oppo	NS	JRNS			NO 1 1 2 7	YDS 25 20 45 234	AVG 25.0 20.0 22.5 33.4	LG 25 20 25 60	TD 0 0 0
Pitta T. Smith Wilson RAVENS	1 0	1 1 1 4 0	0 0 0 0	0 0 0 4/4 3/3	4/5 5/6	0	6 6 40 36	FIELD Cundi RAVE Oppo	NS				1-19 0/0 0/0 0/0 0/0	20-29 1/1 1/1 2/2	30-39 1/2 1/2 2/2	40-49 2/2 2/2 1/1	50+ 0/0 0/0 0/1
2-PT. CONVERSIONS: F SACKS: Kruger 1, RAVE FUM/LOST: Boldin 1/0, F	NS 1, Opp	onents 8	3						ff: (48G,4 nents: (40				24G)				
PASSING Flacco RAVENS Opponents	ATT C 63 63 71	36 36 39	4	DS C 182 182 123	57.1 57.1 54.9	YD	7.65 7.65 5.96	TD 4 4 0	TD% 6.3 6.3 0.0	INT 1 1 5	1	% .6 .6 .0	42 42 42 23	SAC	8/60 8/60 1/5	RA	96.1 96.1 96.1 43.3

	DEFENSIVE STATISTICS										
					YDS		RET.				
PLAYER	TT	SOLO	AS	SACKS	LOST	INT	YDS	PD	FF	FR	
Lewis, Ray	20	12	8	0	0	0	0	1	0	0	
Pollard, Bernard	17	10	7	0	0	0	0	1	0	0	
Suggs, Terrell	11	7	4	0	0	0	0	1	0	0	
Reed, Ed	10	9	1	0	0	1	0	6	0	0	
Webb, Lardarius	10	8	2	0	0	3	1	5	0	0	
Williams, Cary	10	5	5	0	0	0	0	0	0	0	
Cody, Terrence	8	3	5	0	0	0	0	0	0	0	
Ellerbe, Dannell	6	3	3	0	0	0	0	0	0	0	
Johnson, Jarret	6	3	3	0	0	0	0	0	0	0	
Ngata, Haloti	6	2	4	0	0	0	0	1	1	0	
Redding, Cory	5	3	2	0	0	0	0	1	0	0	
Kruger, Paul	3	2	1	1	5	0	0	0	0	0	
McClain, Jameel	3	2	1	0	0	0	0	0	0	0	
McKinney, Brandon	3	1	2	0	0	0	0	0	0	0	
Smith, Jimmy	3	1	2	0	0	1	39	1	0	0	
Ayanbadejo, Brendon	2	0	2	0	0	0	0	0	0	0	
Nakamura, Haruki	1	0	1	0	0	0	0	0	0	0	
Jones, Art	1	0	1	0	0	0	0	0	0	0	
McPhee, Pernell	0	0	0	0	0	0	0	1	0	0	
Totals	125	71	54	1	5	5	40	18	1	0	

SPECIAL TEAMS STATISTICS									
PLAYER	TT	SOLO	AS	FF	FR	вк			
Nakamura, Haruki	11	SOLO	AS	FF	rn 0	DK 0			
	4	2	2	0	1	0			
Cook, Emanuel	2	2	U	U		U			
Jones, Edgar	2	2	0	0	0	0			
McClellan, Albert	2	2	0	0	1	0			
Zbikowski, Tom	2	1	1	0	0	0			
Ayanbadejo, Brendon	1	1	0	0	0	0			
Gorrer, Danny	1	1	0	0	0	0			
McClain, Jameel	1	0	1	0	0	0			
Williams, Cary	1	1	0	1	0	0			
Williams, LaQuan	1	1	0	1	0	0			
Smith, Jimmy	0	0	0	0	1	0			
Totals	17	13	4	2	3	0			

Defensive and special teams statistics reflect press box stats.

RESULTS AND AT WON 10, LOST 6 (SUPER BOWL XL	AFC NOR	TH CH	3				_	
09/10 W 09/16 L 09/23 W 09/27 W 10/07 W 10/14 W 10/21 L 11/04 W 11/11 W	23- 31- 23- 31- 13- 25- 55-	-13 -24 -30 -16 9-6 -29 -43 -15	at Ne Clo at Da at at Oa	ncinnat Philade ew Engl eveland Kansas Illas Housto Clevela akland	elphia and I S City In		6 7 7 6 7 7 6	1,064 69,144 11,269 70,944 88,803 11,384 11,708 55,449 11,339
11/18 W 11/25 W 12/02 L 12/09 L 12/16 L 12/23 W 12/30 L	16-13 20- 28-31 17- 33-	-23	at Pit at De Ne	Pittsbu San Di tsburgh Washir enver ew York Cincinr	ego n ngton Giants		7 8 7 7	3,446 57,882 1,442 1,178 1,317 1,470 1,565
TEAM STATISTICS TOTAL FIRST DON Rushing Passing Penalty 3rd Down: Made 3rd Down Pct. 4th Down: Made 4th Down Pct. POSSESION AV TOTAL NET YARD Avg. Per Game Total Plays Avg. Per Play NET YARDS RUSH Avg. Per Game Total Rushes NET YARDS PASS Avg. Per Game Sacked/Yards Li	WNS 9/Att 9/Att G. S HING			180/2 33 66 44 28 3 56 355 10 19 11	114 98 82 34 217 6.9 109 140 2.5 5.4 1001 8.8 8.8 139	C	8 3	NENT 326 105 187 34 3/232 35.8 6/12 50.0 31:51 5615 350.9 1086 5.2 1965 122.8 492 3650 228.1 7/250
Gross Yards Att./Completions Completion Pct. Had Intercepted PUNTS/AVERAGE NET PUNTING AV PENALTIES/YARD FUMBLES/BALL I TOUCHDOWNS Rushing Passing Returns	G. OS			560/3 83/4 83/4 121/11	9.6 11 7.1 0.8		89 89 10	3900 7/335 60.1 13 9/46.2 9/41.2 7/929 23/12 33 15 15
SCORE BY PERIO RAVENS Opponents	DS	1 88 70	108 103	98 86	4 101 82	OT 3 3		PTS 398 344
SCORING Tucker Rice T. Smith Pitta Boldin J. Jones Flacco Allen Doss Koch Leach Pierce E. Reed Taylor	TD 0 10 8 7 4 4 3 1 1 1 1	RU 0 9 0 0 0 0 3 1 0 1 1 1 1 0 1 1 0 1 1 0 1 1 0 1	PA 0 1 8 7 4 1 0 0 0 1 0 0 0 0 0 0 0 0 0 0 0 0 0 0	RT 0 0 0 0 0 0 0 0 0 0 0 0 1 0 1	K/PAT 42/42	FG 30/33	S 0 0 0 0 0 0 0 0 0 0 0 0 0 0 0 0 0 0 0	PTS 132 60 48 42 26 24 18 6 6 6 6 6 6 6
C. Williams RAVENS Opponents 2-PT. CONVERSIO	1 44 33 ONS: Boldi	0 17 15 n, RA \	0 22 15 VENS 1-	1 5 3 2, Opp	42/42 31/31 onents 1	30/33 37/39 -2	0 0 1	6 398 344

2-PT. CONVERSIONS: Boldin, RAVENS 1-2, Opponents 1-2

SACKS: Kruger 9, Ngata 5, Ellerbe 4.5, A. Jones 4.5, Pollard 2, Suggs 2, McPhee 1.5, Upshaw 1.5, Ayanbadejo 1, O. Brown 1, Ihedigbo 1, Kemoeatu 1, Lewis 1, McClellan 1, C. Williams 1, **RAVENS 37, Opponents 38**

FUM/LOST: Flacco 9/4, J. Jones 2/0, Gradkowski 1/0, Rice 1/0, D. Thompson 1/1

RUSHING Rice Pierce Taylor Allen Leach Flacco Koch T. Smith J. Jones Boldin Considine RAVENS Opponents	3	7 1143 8 532 4 73 6 61 9 32 2 22 17 3 9 1 6 1 3 1 3 4 1901	AVG 4.4 4.9 5.2 3.8 3.6 0.7 8.5 3.0 6.0 3.0 4.3 4.0	LG 46 78 28 20 6 16 10 13 6 3 78 31t	TD 9 1 1 1 1 3 1 0 0 0 0 17 15
RECEIVING Boldin Pitta Rice T. Smith J. Jones Dickson Leach Doss Pierce D. Reed D. Thompson Allen RAVENS Opponents		55 921 1 669 1 478 9 855 0 406 1 225 1 143 7 123 7 47 6 6 5 51 12 12 4 3996	AVG 14.2 11.0 7.8 17.4 13.5 10.7 6.8 17.6 6.7 13.2 10.2 6.0 12.0	LG 43 61t 43 54 47 40 18 39 11 23 25 7 61t 59	TD 4 7 1 8 1 0 0 0 1 0 0 0 0 22 15
INTERCEPTIONS C. Williams E. Reed Graham Webb Kruger Pollard RAVENS Opponents		4 90 4 78 2 20 1 8 1 0 1 0 3 196	AVG 22.5 19.5 10.0 8.0 0.0 0.0 15.1 21.0	LG 63t 34t 20 8 0 0 63t 98t	TD 1 1 0 0 0 0 2 3
PUNTING NO YE Koch 83 39 RAVENS 83 39 Opponents 89 41	1 47.1 40. 1 47.1 40.	8 7 8 7	IN 28 28 32	LG 60 60 63	0 0 0
PUNT RETURNS J. Jones Doss E. Reed Webb RAVENS Opponents	1	6 341 4 53 1 1 5 9 6 404	9.2 13.3 1.0 9.0 9.4 7.8	LG 63t 40 1 9 63t 64	TD 1 0 0 0 1 0
KICKOFF RETURNS J. Jones D. Thompson Allen Gradkowski Graham Pitta L. Williams RAVENS Opponents		8 1167 5 389 3 56 1 12 1 7 1 0 1 5 0 1636	AVG 30.7 25.9 18.7 12.0 7.0 0.0 5.0 27.3 23.2	LG 108t 49 20 12 7 0 5 108t 42	TD 2 0 0 0 0 0 0 0 0 0 0 0 0 0 0 0 0 0 0
FIELD GOALS Tucker RAVENS Opponents	1-1 0/ 0/ 1/	0 8/8 0 8/8	8/8	40-49 10/13 10/13 12/13	50+ 4/4 4/4 3/4

 $\begin{array}{l} \textbf{Tucker:} \ (46\text{G},40\text{G},39\text{G}) (56\text{G},51\text{G},48\text{G}) (27\text{G}) (45\text{G},47\text{N}) (28\text{G},26\text{G},39\text{G}) (38\text{G}) \\ (51\text{G},54\text{G}) (43\text{G}) (48\text{G},34\text{G}) (26\text{G},41\text{N},39\text{G}) (43\text{G},38\text{G},38\text{G}) (45\text{G},23\text{G}) () (45\text{G}) \\ (23\text{G},21\text{G},30\text{G},29\text{G}) (45\text{N},49\text{G}) \end{array}$

Opponents: (34G,19G)(23G)(37G,49G,20G)(51G,50G,52G)(30G,31G) (42G,43G,34G,51N)(33G,29G)(32G,28G,29G,33G,41G)(32G,47G)(22G) (47G,30G)(46G,41G,42G)(48G,49G,34G)(27G,36G,45N)()(47G,32G,38G)

PASSING	ATT	COMP	YARDS	COMP%	YDS/ATT	TD	TD%	INT	INT%	LG	SACK/LOST	RATING
Flacco	531	317	3817	59.7%	7.19	22	4.1%	10	1.9%	61t	35/227	87.7
Taylor	29	17	179	58.6%	6.17	0	0.0%	1	3.4%	25	3/30	62.3
RAVENS	560	334	3996	59.6%	7.14	22	3.9%	11	2.0%	61t	38/257	86.4
Opponents	557	335	3900	60.1%	7.00	15	2.7%	13	2.3%	59	37/250	80.6

DEFENSIVE STATISTICS										
					YDS		RET.			
PLAYER	TT	SOLO	AS	SACKS		INT	YDS	PD		FR
Pollard, Bernard	98	71	27	2	14	1	0	6	0	0
Ellerbe, Dannell	89	66	23	4.5	29.5	0	0	2	0	0
McClain, Jameel	79	57	22	0	0	0	0	3	0	0
Williams, Cary	75	67	8	1	9	4	90	17	0	0
Reed, Ed	58	49	9	0	0	4	78	15	0	3
Lewis, Ray	57	44	13	1	0	0	0	1	1	1
Upshaw, Courtney	55	34	21	1.5	10	0	0	2	0	2
Graham, Corey	54	36	18	0	0	2	20	8	0	0
Ngata, Haloti	51	33	18	. 5	50	0	0	1	0	0
Jones, Arthur	47	27	20	4.5	29.5	0	0	0	1	0
Kruger, Paul	42	30	12	9	46	1	0	6	1	1
McClellan, Albert	42	29	13	1	11	0	0	2	0	2
Bynes, Josh	31	18	13	0	0	0	0	2	0	0
Smith, Jimmy	31	27	4	0	0	0	0	3	0	0
Ayanbadejo, Brendon	30	16	14	1	7	0	0	1	0	0
Kemoeatu, Ma'ake	29	15	14	1	1	0	0	2	1	0
Cody, Terrence	25	12	13	0	0	0	0	1	0	0
Webb, Lardarius	25	24	1	0	0	1	8	6	1	1
Suggs, Terrell	22	17	5	2	15	0	0	4	0	0
McPhee, Pernell	21	18	3	1.5	12	0	0	0	0	0
Ihedigbo, James	19	12	7	1	7	0	0	1	0	0
Brown, Chykie	14	12	2	0	0	0	0	6	0	0
Tyson, DeAngelo	11	3 7	8	0	0	0	0	2	0	0
Johnson, Chris	7	2	0	0 1	0 9	0	0	0	1 0	0
Brown, Omar	3	_	2	•	-	-	-	-	-	-
Hall, Bryan	2	1	1	0	0	0	0	0	0	0
Considine, Sean	1	1	0	0	0	0	0	0	0	0
Kindle, Sergio Totals	1021	729	292	37	250	13	196	91	6	10
เบเลเจ	1021	129	232	31	230	13	130	<i>3</i> I	0	10

		SPECIAL	TEAMS	STATIS	TICS		
ı	PLAYER	TT	SOLO	AS	FF	FR	ВК
	Ayanbadejo, Brendo	on 14	12	2	0	1	0
	Allen, Anthony	12	11	1	0	0	0
	Brown, Chykie	11	9	2	0	0	0
	Considine, Sean	7	6	1	0	0	0
	McCellan, Albert	7	7	0	1	0	0
	Graham, Corey	6	6	0	0	0	0
	Ihedigbo, James	6	6	0	0	0	0
	Upshaw, Courtney	5	4	1	1	0	0
	Williams, LaQuan	5	4	1	0	0	0
	Reed, David	4	3	1	0	0	0
	Bynes, Josh	3	1	2	0	0	0
	Ellerbe, Dannell	3	3	0	1	0	0
	Koch, Sam	3	2	1	0	0	0
	Smith, Jimmy	3	3	0	0	0	0
	Cox, Morgan	2	1	1	0	0	0
	Dickson, Ed	1	1	0	0	0	0
	Hamilton, Adrian	1	1	0	0	0	0
	Jackson, Asa	1	1	0	0	0	0
	Levine, Anthony	1	1	0	0	0	0
	Tucker, Justin	1	1	0	0	0	0
	Brown, Omar	0	0	0	0	1	0
	McClain, Jameel	0	0	0	0	1	0
	Totals	96	83	13	3	3	0

Defensive and special teams statistics reflect press box stats.

RAVENS COACHES

John Harbaugh, Head Coach; Jerry Rosburg, Assistant Head Coach/Special Teams Coordinator; Jim Caldwell, Offensive Coordinator; Dean Pees, Defensive Coordinator; Teryl Austin, Secondary; Juney Barnett, Assistant Strength and Conditioning; Clarence Brooks, Defensive Line; Jason Brooks, Offensive Quality Control; Randy Brown, Kicking Consultant; Juan Castillo, Special Consultant; Wade Harman, Tight Ends; Chris Hewitt, Assistant Special Teams; Jim Hostler, Wide Receivers; Don Martindale, Inside Linebackers; Andy Moeller, Offensive Line; Ted Monachino, Linebackers; Wilbert Montgomery, Running Backs; Bob Rogucki, Strength and Conditioning; Craig Ver Steeg, Senior Offensive Assistant; Todd Washington, Assistant Offensive Line; Matt Weiss, Defensive Quality Control

RAVENS HONOR ROLL

AP All-Pro: WR/RS Jacoby Jones (1st Team), FB Vonta Leach (1st Team), DT Haloti Ngata (2nd Team), G Marshal Yanda (2nd Team)

Pro Bowl: WR/RS Jacoby Jones (starter), FB Vonta Leach (starter), DT Haloti Ngata, S Ed Reed (starter), RB Ray Rice, G Marshal Yanda (starter)

Super Bowl XVLII MVP: QB Joe Flacco

Pro Football Weekly/PFWA's All-NFL Team:

WR/RS Jacoby Jones, G Marshal Yanda

AFC Players of the Week:

QB Joe Flacco (Week 1) - Offense WR/RS Jacoby Jones (Week 6) - Special Teams RB Ray Rice (Week 16) - Offense

AFC Player of the Month:

WR/RS Jacoby Jones (Special Teams, November)

NFL Play of the Year:

RB Ray Rice's 4th-and-29 conversion at SD

USA Today All-Joe Team:

QB Joe Flacco, S Bernard Pollard, K Justin Tucker

Ed Block Courage Award: OLB Terrell Suggs

Ravens Roost Unsung Hero: K Justin Tucker

Ravens Roost Extra Effort: CB Corey Graham

	USUAL STARTING LINEUPS										
Offense:	WR A. Boldin	LT M. Oher	LG J. Reid	C M. Birk	RG M. Yanda	RT K. Osemel	TE e E. Dickson	WR T. Smith	QB J. Flacco	RB R. Rice	FB V. Leach
Dofonoo	DT H. Nanto	DE A Janea	NT M. Komoostu	SAM A McClellen	MIKE	WILL D. Ellerbe	RUSH	RCB C. Williams	LCB C. Grobom	SS P. Pollard	FS Bood

RAVENS	SEA.	SON TRENOS		
Reg.	Post.		Reg.	Post.
Record10-6	4-0	When Scoring First	7-2	2-0
vs. AFC North4-2	0-0	When Not Scoring First		
vs. AFC8-4	3-0	Positive or even Turnover Ratio	9-2	4-0
vs. NFC2-2	1-0	Negative Turnover Ratio	1-4	0-0
Home6-2	1-0	Winning Penalty Ratio		
Away4-4		Losing Penalty Ratio	6-2	2-0
On Grass4-3		Overtime		
Artificial Turf6-3		With a 100-Yard Rusher		
Outdoors		Without a 100-yard Rusher	7-5	2-0
Indoors0-1		With a 100-Yard Receiver		
Leading at Halftime7-3		Without a 100-yard Receiver		
Tied at Halftime1-1		With a 300-Yard Passer		
Trailing at Halftime2-2		Without a 300-Yard Passer		
Leading After 3 Quarters8-2		When Allowing a 100-Yard Rusher		
Tied After 3 Quarters0-1		When Not Allowing a 100-Yard Rusher		
Trailing After 3 Quarters 2-3		When Allowing a 100-Yard Receiver		
Decided by 7 Points or less6-4		When Not Allowing a 100-Yard Receiver		
		When Allowing a 300-Yard Passer		
Decided by 3 Points or less5-3	2-0	When Not Allowing a 300-Yard Passer	/-5	2-0

2012 POSTSEASON STATISTICS

01/12 W 38-35 01/20 W 28	OWL XLVII CH 24-9 In 2OT at 3-13 at	IAMPIONS) Idianapolis It Denver It New England Is. San Francisco RAVENS 85 25 53	76 68	1,379 5,732 3,756 1,024 NENT 106 30 63	RUSHING Rice Pierce Flacco Leach Tucker T. Smith Koch RAVENS Opponents			NO 84 39 8 5 1 1 1 139 128	YDS 306 202 16 15 8 0 -8 539 567	AVG 3.6 5.2 2.0 3.0 8.0 0.0 -8.0 3.9 4.4	LG 32 43 14 5 8 0 -8 43 33	TD 2 0 0 1 0 0 0 0 3 2
Penalty 3rd Down: Made/Att 3rd Down Pct. 4th Down: Made/Att 4th Down Pct. POSSESSION AVG. TOTAL NET YARDS Avg. Per Game Total Plays Avg. Per Play NET YARDS RUSHING Avg. Per Game		7 25/55 45.5 0/3 0.0 28:39 1641 410.3 271 6.1 539 134.8	3	13 25/60 41.7 2/6 33.3 31:21 1713 428.3 316 5.4 567	RECEIVING Boldin Pitta T. Smith Rice Dickson Leach J. Jones Pierce RAVENS Opponents			NO 22 14 11 8 6 6 5 1 73 101	YDS 380 163 233 88 90 31 147 8 1140 1200	AVG 17.3 11.6 21.2 11.0 15.0 5.2 29.4 8.0 15.6 11.9	LG 50 24 59t 47 24 17 70t 8 70t 36	TD 4 3 2 0 0 0 0 2 0 11 5
Total Rushes NET YARDS PASSING Avg. Per Game Sacked/Yards Lost Gross Yards Att./Completions Completion Pct. Had Intercepted PUNTS/AVERAGE		139 1102 275.5 6/38 1140 126/73 57.9 0	179	128 1146 286.5 9/54 1200 9/101 56.4 6	INTERCEPTION C. Williams Graham E. Reed Ellerbe RAVENS Opponents	NS		NO 2 2 1 1 6 0	YDS 41 39 6 2 88 0	AVG 20.5 19.5 6.0 2.0 14.7	LG 41 39t 6 2 41	TD 0 1 0 0 1 0
NET PUNTING AVG. PENALTIES/YARDS FUMBLES/BALL LOST TOUCHDOWNS Rushing		22/34.3 24/206 6/4 16	17	7/37.5 4/197 5/4 9	PUNTING Koch RAVENS Opponents	22 1 22 1	YDS AVG 1013 46.0 1013 46.0 776 45.6	34.3 34.3	TB 4 4 1	IN 8 8 7	LG 60 60 59	0 0 0
Passing Returns SCORE BY PERIODS RAVENS Opponents	1 2 21 38 20 26	11 2 3 4 28 34 27 15	OT 2OT 0 3 0 0	5 2 PTS 124 88	PUNT RETURN J. Jones Doss E. Reed RAVENS Opponents	IS	RE1 8 1 1 10 8	2 0 3 5	YDS 110 8 0 118 178	AVG 13.8 8.0 0.0 11.8 22.3	LG 34 8 0 34 90t	TD 0 0 0 0
SCORING TD Tucker 0 Boldin 4 J. Jones 3 Pitta 3	RU PA 0 0 0 4 0 2 0 3	RT K/PAT 0 16/16 0 0 1 0 0 0	FG S 4/4 0	PTS 28 24 18 18	KICKOFF RETU J. Jones RAVENS Opponents	JRNS	c	NO 14 14 12	YDS 362 362 366	AVG 25.9 25.9 30.5	LG 108t 108t 104t	TD 1 1 1 1
Rice 2 T. Smith 2 Graham 1 Leach 1 RAVENS 16 Opponents 9	2 0 0 2 0 0 1 0 3 11 2 5	0 0 0 1 0 0 0 0 0 0 0 0 0 0 0 0 0 0 0 0	4/4 0 8/10 1	12 12 6 6 1 24 88	FIELD GOALS Tucker RAVENS Opponents Tucker: (23G)(4			1-19 1/1 1/1 0/0	20-29 1/1 1/1 3/3	30-39 1/1 1/1 3/3	40-49 1/1 1/1 1/2	50+ 0/0 0/0 1/2
2-PT. CONVERSIONS: RAVE SACKS: Kruger 4.5, Suggs 2, A.			ENS 9, Oppone	ents 6	Opponents: (4' FUM/LOST: Rice		. , ,	, .	, ,	7G,34G)		
PASSING ATT Flacco 126 RAVENS 126 Opponents 179	COMP 73 73		MP% YDS 57.9 9 57.9 9	5/ATT 9.05% 9.05% 6.70%	TD TD% 11 8.7% 11 8.7% 5 2.8%	INT 0 0 6	INT% 0.0% 0.0% 3.4%	LG 70t 70t 36		6/38 6/38 6/38 9/54	RA	117.2 117.2 117.2 72.4

	UEFE	NSIV	E	IAII	5 I I L	כ
LAYER	тт	SOLO	AS	SACKS	YDS LOST	IN

					YDS		REI.			
PLAYER	TT	SOLO	AS	SACKS	LOST	INT	YDS	PD	FF	FR
Lewis, Ray	51	29	22	0	0	0	0	1	0	0
Ellerbe, Dannell	32	25	7	0	0	1	2	2	0	0
Graham, Corey	32	20	12	0.5	3	2	39	7	0	0
Williams, Cary	25	19	6	0	0	2	41	6	0	0
Suggs, Terrell	21	13	8	2	8	0	0	1	1	0
Pollard, Bernard	17	11	6	0	0	0	0	4	1	0
Reed, Ed	15	14	1	0	0	1	6	3	0	0
Kruger, Paul	14	9	5	4.5	28	0	0	1	1	1
Ngata, Haloti	13	10	3	0	0	0	0	1	0	0
Kemoeatu, Ma'ake	10	5	5	0	0	0	0	0	0	0
Brown, Chykie	9	7	2	0	0	0	0	2	0	0
Jones, Arthur	9	5	4	1	6	0	0	0	0	2
Upshaw, Courtney	9	7	2	0	0	0	0	0	1	0
Tyson, DeAngelo	5	2	3	0	0	0	0	0	0	0
McPhee, Pernell	4	2	2	1	9	0	0	2	1	1
Cody, Terrence	3	2	1	0	0	0	0	0	0	0
Smith, Jimmy	3	3	0	0	0	0	0	2	0	0
Ayanbadejo, Brendon	2	2	0	0	0	0	0	0	0	0
Ihedigbo, James	1	1	0	0	0	0	0	0	0	0
McClellan, Albert	1	1	0	0	0	0	0	0	0	0
Totals	276	187	89	9	54	6	88	32	5	4

SPECIAL TEAMS STATISTICS

PLAYER	TT	SOLO	AS	FF	FR	вк
Considine, Sean	4	3	1	0	0	0
Allen, Anthony	3	3	0	0	0	0
Brown, Chykie	2	1	1	0	0	0
Bynes, Josh	2	2	0	0	0	0
McCellan, Albert	2	2	0	0	0	0
Ihedigbo, James	1	1	0	0	0	0
Koch, Sam	1	1	0	0	0	0
Reed, David	1	1	0	0	0	0
Smith, Jimmy	1	1	0	0	0	0
Totals	17	15	2	0	0	0

Defensive and special teams statistics reflect press box stats.

RESULTS AND ATTEND	DANCE							RUSHING				NO	YDS
WON 8, LOST 8	07.40	-4	D = == : =	_		_	70 077	Rice				214	660
09/05 L 09/15 W	27-49 14-6		Denve eveland				76,977 71,098	Pierce Flacco				152 27	436 131
09/22 W	30-9		uston	-			71,168	Taylor				8	64
09/29 L	20-23	at	Buffalo)			88,296	Leach				11	23
10/06 W	26-23		Miami				8,342		.G			4	14
10/13 L 10/20 L	17-19 16-19		een Ba Pittsbu				71,319 32,295		ГМ			4	14
11/03 L	18-24		Clevela				71,513	Draughn J. Jones				4 2	2
)-17 OT		ncinnat				70,992	M. Brown				1	-2
)-23 OT		Chicag				32,367	TEAM				423	1328
11/24 W 11/28 W	19-3 22-20		w York				71,148	OPPONENTS	3			440	1687
11/28 W 12/08 W	29-26		tsburgl nnesot				71,005 70,921	RECEIVING				NO	YDS
12/16 W	18-16		Detroit				64,742	T. Smith				65	1128
12/22 L	7-41		w Eng				71,433	Rice				58	321
12/29 L	17-34	at	Cincin	nati		6	52,406	M. Brown J. Jones				49 37	524 455
TEAM STATISTICS			RAVE		C	PPO	NENT	Clark				31	343
TOTAL FIRST DOWNS			2	295			284 79	Dickson				25	273
Rushing Passing				68 189			79 176	Pitta				20	169
Penalty				38			29	Pierce				20	104
3rd Down: Made/Att			92/2	253		7	78/233	Doss				19 13	305 115
3rd Down Pct.				6.4			33.5	Stokley Leach				11	47
4th Down: Made/Att 4th Down Pct.				/16 37.5			8/14 57.1	D. Thompson				10	96
POSSESSION AVG.				:51			30:09	Bajema				2	18
TOTAL NET YARDS				918			5368		_G			2	10
Avg. Per Game)7.4			335.5		ГМ			2 1	10
Total Plays Avg. Per Play				090 4.5			1032 5.2	Taylor RAVENS				363	6 3914
NET YARDS RUSHING				4.5 328			5.∠ 1687	Opponents				314	3938
Avg. Per Game				3.0			105.4	INTERCEPTI	ONS			NO	YDS
Total Rushes				123			440	Graham	ONS			4	28
NET YARDS PASSING				590			3681	Ihedigbo				3	54
Avg. Per Game Sacked/Yards Lost			48/3	4.4		4	230.1 10/257	D. Smith				3	41
Gross Yards				914		7	3938	Webb				2	19
Att./Completions			619/3			55	52/314	J. Smith Elam				2 1	0 18
Completion Pct.			5	8.6			56.9	Tyson				i	0
Had Intercepted PUNTS/AVERAGE			91/4	23 5.5		q	16 8/45.8	RAVENS				16	160
NET PUNTING AVG.			91/3				8/37.5	Opponents				23	219
PENALTIES/YARDS			112/9			126	6/1196	PUNTING	NO	YDS	AVG	NET	TB
FUMBLES/BALL LOST			1	5/6			21/8	Koch	90	4138	46.0	38.9	9
TOUCHDOWNS Rushing				29 7			37 7	RAVENS	91 98	4138	45.5	38.9	9
Passing				19			25	Opponents		4484	45.8	37.5	10
Returns				3			5	PUNT RETUI	RNS		RET	FC	YDS
SCORE BY PERIODS	1	2	3	4	ОТ		PTS	Doss J. Jones			23 19	7 2	359 237
RAVENS	59	79	64	115	3		320	Webb			1	7	13
OPPONENTS	63	89	63	134	3		352	RAVENS			43	16	609
SCORING TD		PA	RT	K/PAT	FG	S	PTS	Opponents			46	14	419
Tucker		0	0	26/26	38/41	0	140	KICKOFF RE	TURNS			NO	YDS
M. Brown 7 Rice 4		7 0	0			0	44 26	J. Jones				31	892
T. Smith		4	0			0	26	D. Thompson				7	201
Clark 3	3 0	3	0			0	18	Draughn Juszczyk				2	53 17
J. Jones 3		2	1			0	18	Dickson				1	0
Pierce 2 Dickson 1		0 1	0			0	12 6	Leach				1	Ö
Doss 1	-	0	1			0	6	RAVENS				44	1163
Flacco 1	1	ő	0			0	6	Opponents				38	873
Leach 1		1	0			0	6	FIELD GOAL	.S			1-19	20-29
Pitta 1 D. Smith 1	-	1 0	0 1			0	6 6	Tucker				0/0	10/10
RAVENS 29	-	19	3	26/26	38/41	0	320	RAVENS Opponents				0/0 0/0	10/10 11/11
Opponents 37		25	5	34/34	32/35	ŏ	352		2001/5	001 44011	200 45		
2-PT. CONVERSIONS: N	И. Brown,	Rice, T. S	mith, F	RAVENS	3-3, Opp	onen	ts 0-3	Tucker: (25G (23G)(46G,					

SACKS: Suggs 10, Dumervil 9.5, D. Smith 5, A. Jones 4, Canty 2, McPhee 2, Tyson 2, Ngata 1.5, Upshaw 1.5, Graham 1, B. Williams 1, A. Brown 0.5, RAVENS 40. **Opponents** 48

FUM/LOST: Flacco 8/2, Gradkowski 2/1, Rice 2/2, Doss 1/1, Leach 1/0, T. Smith 1/0

,24G)(42G,50G,25G,44G) G)(36G,46G)(52G,21G)(30G,26G,33G,53G) (43G,34G,38G,45G,48G)()(29G,24G,32G,49G,53G,61G)(37N)(38G,22G,34G)

AVG

3.1

2.9

4.9

8.0

2.1

3.5 3.5

0.5

0.0

-2.0

3.1

3.8

AVG

17.4

5.5

10.7

12.3

11.1

10.9

8.5

5.2

16.1

8.8 4.3

9.6

9.0

5.0

5.0

6.0

10.8

12.5

AVG

18.0

13.7

9.5

0.0

18.0

0.0

10.0

9.5

IN

27

27

34

AVG

15.6

12.5

13.0

14.2

9.1

AVG

28.8

28.7

26.5

8.5

0.0

0.0

26.4

23.0

30-39

12/13

12/13

10/10

7.0

LG

47

28

22 25

9

3

43

LG

74

22

59

66t

45

43

18

15

63 18

12

33

18

8

6

74

79t

LG

28

37

37t

19

0

18

37t

74t

LG

69

69

67

LG

82t

37

13

82T

27

LG

77t

47

31

0

0

77t

44

40-49

10/11

10/11

9/11

TD

4

2

0

0

0

0

0

0

7

TD

4 0 7

2

1

0

0

Ō

0

0

0

0

0

19

25

TD

0

0

0

0

0

4

0

TD

0

0

1

0

TD

0

0

0

0

0

0

50+

6/7

6/7

2/3

BLK

Opponents: ()(21G,51G)(27G,29G,47G)(27G,27G,22G)(37G,25G,48G,57N) (45G,44N,31G,50G,31G)(34G,28G,38G,42G)(22G)(42N,32G)(20G,46G,38G) (27G)()(39G,40G)(40G)(45G,42G)(39G,38G)

PASSING	ATT	COMP	YARDS	COMP%	YDS/ATT	TD	TD%	INT	INT%	LG	SACK/LOST	RATING
Flacco	614	362	3912	59.0	6.37	19	3.1	22	3.6	74	48/324	73.1
Taylor	5	1	2	20.0	0.40	0	0.0	1	20.0	2	0/0	0.0
RÁVENS	619	363	3914	58.6	6.32	19	3.1	23	3.7	74	48/324	72.0
Opponents	552	314	3938	56.9	7.13	25	4.5	16	2.9	79t	40/257	82.2

	DEFE	NSIL	/E !	STATI	STIC	5						SPECIAL	TEAMS	STATIS	TICS
					YDS		RET.				PLAYER	TT	SOLO	AS	FF
PLAYER	TT	SOLO	AS	SACKS		INT			FF	FR	McClellan, Albert	12	12	0	0
Smith, Daryl	123	57	66	5	43.5	3*	41	19	2	0	Levine, Anthony	11	10	1	0
Ihedigbo, James	99	62	37	0	0	3	54	11	2	1	Brown, Chykie	8	7	1	Ô
Suggs, Terrell	80	47	33	10	48	0	0	0	0	1	Miles, Jeromy	8	, 8	Ò	0
Elam, Matt	76	53	23	0	0	1	18	3	0	2	Trawick, Brynden	8	8	0	0
Webb, Lardarius	74	63	11	0	0	2	19	22	0	0	Graham, Corey	5	4	1	0
Graham, Corey	68	51	17	1	0	4	28	12	1	0	Juszcyk, Kyle	5	2	1	0
Smith, Jimmy	58	49	9	0	0	2	0	16	2	0		3	3	_	0
Jones, Arthur	53	28	25	4	27	0	0	0	0	0	Bynes, Josh	4	3	1	0
Ngata, Haloti	52	23	29	1.5	12	0	0	3	0	0	Simon, John	4	4	0	0
McClain, Jameel	50	27	23	0	0	0	0	0	1	0	Brown, Arthur	3	3	0	0
Bynes, Josh	41	19	22	0	0	0	0	3	0	0	Dickson, Ed	3	2	1	0
Dumervil, Elvis	31	18	13	9.5	64	0	0	3	2	0	Bajema, Billy	2	2	0	0
Canty, Chris	30	20	10	2	22	0	0	4	2	0	Cox, Morgan	2	2	0	0
Upshaw, Courtney	29	18	11	1.5	13	0	0	2	0	0	Huff, Michael	2	2	0	0
McPhee, Pernell	21	13	8	2	13	0	0	1	1	0	Ihedigbo, James	2	1	1	0
Cody, Terrence	15	7	8	0	0	0	0	0	0	0	McClain, Jameel	2	2	0	0
Brown, Arthur	12	8	4	0.5	4.5	0	0	0	1	0	Doss, Tandon	1	1	0	0
Spears, Marcus	10	5	5	0	0	0	0	0	0	0	Elam, Matt	1	1	0	0
Tyson, DeAngelo	10	9	1	2	5	1	0	1	0	0	Koch, Sam	1	1	Ô	ñ
Williams, Brandon	6	3	3	1	5	0	0	0	0	1	Upshaw, Courtney	, 1	1	Õ	0
Huff, Michael	4	3	1	0	0	0	0	0	0	0	Totals	85	77		n
Brown, Chykie	2	1	1	0	0	0	0	1	0	0	TOLAIS	00	11	0	U
Miles, Jeromy	1	1	0	0	0	0	0	0	0	0	Defensive and spec	ial taama atatiati	ac raflaat nrac	e hav etate	
Totals	945	585	360	40	257	16	160	101	14	5	Detellisive allu spet	iai ivailis sialisti	es renect pres	S DUX SIAIS.	

RAVENS COACHES

John Harbaugh, Head Coach; Jerry Rosburg, Assistant Head Coach/Special Teams Coordinator; Jim Caldwell, Offensive Coordinator; Dean Pees, Defensive Coordinator; Teryl Austin, Secondary; Juney Barnett, Assistant Strength and Conditioning; Clarence Brooks, Defensive Line; Randy Brown, Kicking Consultant; Juan Castillo, Run Game Coordinator; Jay Harbaugh, Offensive Quality Control; Wade Harman, Tight Ends; Chris Hewitt, Assistant Special Teams; Jim Hostler, Wide Receivers; Don Martindale, Inside Linebackers; Andy Moeller, Offensive Line; Ted Monachino, Linebackers; Wilbert Montgomery, Running Backs; Bob Rogucki, Strength and Conditioning; Steve Spagnuolo, Senior Defensive Assistant; Craig Ver Steeg, Senior Offensive Assistant; Todd Washington, Assistant Offensive Line; Matt Weiss, Defensive Quality Control

RAVENS HONOR ROLL

AP All-Pro: K Justin Tucker (1st Team)

PFWA All-Pro:

K Justin Tucker (1st Team)

Sporting News All-Pro:

K Justin Tucker, G Marshal Yanda (1st Teams)

Pro Bowl: DT Haloti Ngata, OLB Terrell Suggs, K Justin

*Daryl Smith returned an INT 37 yards for a TD vs. Hou. (9/22)

Tucker, G Marshal Yanda USA Today All-Joe Team:

CB Lardarius Webb

AFC Players of the Week:

K Justin Tucker (Week 10) - Special Teams K Justin Tucker (Week 12) - Special Teams K Justin Tucker (Week 15) - Special Teams

AFC Player of the Month:

K Justin Tucker (Special Teams, November)

Pepsi NEXT Rookie of the Week (Week 14):

WR Marlon Brown

GMC Never Say Never Moment (Week 14):

GMC Never Say Never Moment of the Week (Week 15): K Justin Tucker

FR

0

0

0

0

0

0

0

0

0

0

Ō

0

0

Ō

BK

0

0

0

0 0

0

0

0

0

0

0

0

0 1 0

0

0

0

0

0

Ed Block Courage Award:

LB Jameel McClain

Ravens Roost Unsung Hero:

S James Ihedigbo

Ravens Roost Extra Effort:

WR Marlon Brown

USUAL STARTING LINEUPS

WR Offense: J. Jones/M. Brown	E. Monroe	LG A. Shipley	C G. Gradkowski	RG M. Yanda	RT M. Oher	TE E. Dickson	WR T. Smith	QB J. Flacco	RB R. Rice	FB V. Leach
DT	DE	NT	SAM	MIKE	WILL	RUSH	RCB	LCB	SS	FS
Defense: A. Jones	C. Canty	H. Ngata	C. Upshaw	D Smith	J. McClain	T. Suggs	J. Smith	L. Webb	J. Ihedigbo	M. Elam

Record

RAVENS SEASON TRENDS

Record	8-8
vs. AFC North	3-3
vs. AFC	6-6
vs. NFC	
Home	
Away	
On Grass	
Artificial Turf	
Outdoors	
Indoors	
Leading at Halftime	
Tied at Halftime	
Trailing at Halftime	
Leading After 3 Quarters	
Tied After 3 Quarters	
Trailing After 3 Quarters	
Decided by 7 Points or less	
Decided by 3 Points or less	
When Scoring First	
When Not Scoring First	
WITETI INOLOGOTHING I HOL	4-0

D. W	Record
Positive or Even Turnover Ratio	
Negative Turnover Ratio	
Winning Penalty Ratio	
Losing Penalty Ratio	
Overtime	1-1
With a 100-Yard Rusher	0-1
Without a 100-yard Rusher	8-7
With a 100-Yard Receiver	2-1
Without a 100-yard Receiver	6-7
With a 300-Yard Passer	
Without a 300-Yard Passer	
When Allowing a 100-Yard Rusher	0-1
When Not Allowing a 100-Yard Rusher	
When Allowing a 100-Yard Receiver	
When Not Allowing a 100-Yard Receiver	
When Allowing a 300-Yard Passer	
When Not Allowing a 300-Yard Passer	
When Recording 3 or more sacks	
When Holding an Opponent Under 250 Net Yards	
When Holding an Opponent Under 21 Points	
When Holding an Opponent Under 15 Points	
when holding an Opponent Under 15 Folins	4-0

10.19	RESULTS AN WON 10, LOS WILD CARD/A	T 6			ME						RUSHING Forsett Pierce				NO 235 93	YDS 1266 366	AVG 5.4 3.9	LG 52 28	TD 8 2
09261 W 23-21 of Carolina 71-216 of 1928 W 38-10 Carolina 71-216 of 1928 W 28-17 of 1928 W 28-18 of 1928 W 28-											Taliaferro				68	292	4.3	31	4
09/28 W 38-10											Flacco				39	70	1.8	15	2
1005							and				J. Jones				3	16	5.3	11	0
10/12 W 48-17 at Tampa Bay 60.041 71.070 70.071 71.084 70.071 71.084 70.071 71.084 70.071 71.084 70.071 71.084 70.071 70											Toussaint				6	12	2.0	12	0
10/19 W 29-7											T. Taylor				4	-3	-0.8	0	0
10/26 L 224-27 at Olicolomati 55,711 10/90 W 21-7 Tennessee 70,914 S. Smith S. 79 1065 33.5 801 11/20 W 24-27 Tennessee 70,914 S. Smith S. 79 1065 35.5 801 11/20 W 24-12 at New Orleans 70,944 S. Smith S. 79 1065 35.5 801 12/20 W 29-13 at Mismi 70,244 Mismi 70,24							вау				RAVENS				448	2019	4.5	52	16
11/102							noti				OPPONENTS				390	1412	3.6	67	8
11/109 W											RECEIVING				NO	YDS	ΔVG	I G	TD
11/24 W 34-27 al New Orleans 73.373 T. Smith 49 767 15.7 53 12/07 W 29-13 al Milami 70.244 Forsett 44 263 6.0 26 12/14 W 20-12 Jacksorwille 71.070 M. Brown 24 257 10.0 39 12/14 M. Brown 24 257 10.6 22 Jacksorwille 71.070 M. Brown 24 257 10.6 22 Jacksorwille 71.070 M. Brown 24 257 10.6 26 Jacksorwille 71.070 M. Brown 24 257 10.6 22 Jacksorwille 71.070 M. Brown 24 257 28 Jacksorwille 71.070 M. Brown 25 27 10.5 29 Jacksorwille 71.070 M. Brown 25 27 10.070 M. Jacksorwille 71.070 M. Jacksorwille 71.																			6
11/30																			11
12914 W 20-12 Jacksonville 70,801 1292 L 13-25 at Houston 71,771 1292 L 13-25 at Houston 71,771 1292 W 20-10 Cloveland 71,771 71,770																			4
1222	12/07 W	1	28	3-13	at	t Miami			-	70,244	Forsett				44	263	6.0	26	0
1228 W											Aiken				24	267	11.1	24	3
Passing										,	M. Brown				24	255	10.6		0
TOTAL FIRST DOWNS 345 311 Gillmore 10 121 12.1 22 13 Passing 194 205 Tailafero 8 114 14.3 31 Passing 194 205 Tailafero 8 114 14.3 32 31 31 37 38 31 31 37 32 33 31 32 32 32 32 32			20)-10	C	ieveiano	1												1
Pushing								C	PPO										0
Passing		DOWNS																	1
Penally 38																			0
3rd Down MadelAlt																			0 1
3rd Down Pct		Made/Att				84/2			8										0
Ath Down: Made/Att 9/18 5/14 7th Down Pct. 50.0 39.7 Ath Down Pct. 50.0 39.7 Ath Down: Made/Att 4th Down: Made/At																			0
POSSESSION AVG. 29:40 30:20 TOTAL NETY YARDS 5838 5391 Say Por Game 364.9 336.9 336.9 Avg. Per Game 1022 1034 Avg. Per Game 1022 1034 Avg. Per Game 1022 1034 Avg. Per Game 126.2 88.3 Avg. Per Game 126.2 Avg. Per Game																			Ō
TOTAL NET YARDS 5838 5391 Avg. Per Game 364.9 336.9 Mosley 2 23 11.5 18 Avg. Per Play 5.7 5.2 NET YARDS RUSHING 2019 1412 Hill 1 44 44.0 441 Avg. Per Game 126.2 88.3 J. Smith 1 31 31.0 31 31 31.0 31 31 31.0 31 31 31.0 31 31 31.0 31 31 31.0 31 31 31.0 31 31 31.0 31 31 31.0 31 31.0 31 31 31.0 31 31 31.0 31 31 31.0 31.0											RAVENS				344	3986	11.6	80t	27
Avg. Per Game S64.9 S36.9 NTERCEPTIONS NO VPS AVG LG Total Plays T											Opponents				382	4341	11.4	77t	22
Total Plays											INTERCEPTIO	NS			NO	YDS	AVG	LG	TD
Avg. Per Play 5.7 5.2 Ngata 2 16 8.0 13 NET YARDS RUSHING 2019 1412 Hill 1 44 444		arrie																	0
NETYARDS PASSING		av														16	8.0	13	0
Total Rushes 448						20	019			1412	Hill				1	44	44.0	44t	1
NET VARDS PASSING 3819 3979 Avg. Per Game 238.7 24															•				0
Aug. Per Game 238.7 248.7 Sacked/Yards Lost 19/167 49/362 Stewart 1 0 0 0.0 0 0 0 0 0 0 0 0 0 0 0 0 0 0 0															1				0
Sacked/Yards 19/167 49/362 3986 4341 474 43.3 415 441 42.5 45 45 45 45 45 45 45															1				0
Gross Yards									_										0
Att/Completions Completion Pct.																			0
Completion Pct. Had Intercepted	Att./Comple	etions							59										1
Punts/Auerace						6													0
NET PUNTING AVG. 60/43.3 76/40.5 110/1007 100						2011			_			NO	VDC	AVG				1.6	BLK
PENALTIES/WARDS 1111/870 110/1007 11																			0
FUMBLES/BALL LOST 16/8 22/11 Opponents 76 3489 45.9 40.5 6 18 69																			0
TOUCHDOWNS Rushing Passing Passing Returns 1			-						• • • • • • • • • • • • • • • • • • • •										1
Hushing Passing Passing Returns 16	TOUCHDOWN	NS										NS		RFT	EC	VDS	AVG	LG	TD
Passing Returns												110							0
New No.																			0
RAVENS OPPONENTS 63 79 60 100 0 302 SCORING TD RU PA RT K/PAT FG S PTS Tucker 0 0 0 0 42/42 29/34 0 129 S.Smith 11 0 11 0 0 0 6 6 0 0 0 36 RAVENS 0/0 10/10 11/11 4/4 4/5 Opponents 23 14 166 7.2 45 Opponents 24 14 166 7.2 45 Opponents 25 14 166 7.2 41 14 166 7.2 45 Opponents 25 14 166 7.2 41 14 166 7.2 45 Opponents 25																			0
OPPONENTS 63 79 60 100 0 302 KICKOFF RETURNS NO YDS AVG LG T SCORING TD RU PA RT K/PAT FG S PTS KICKOFF RETURNS NO YDS AVG LG T Tucker 0 0 0 42/42 29/34 0 129 Jones 32 978 30.6 108t T. Smith 11 0 11 0 66 66 66 70 66 70 66 70 66 70 66 70 66 70<		ERIODS																	0
SCORING TD RU PA RT K/PAT FG S PTS KICKOFF RETURNS NO YDS AVG LG TUcker TUcker 0 0 0 42/42 29/34 0 129 J. Jones 32 978 30.6 108t								-			Opponents			23	14	166	7.2	45	0
SCORING ID RU PA RI K/PAI FG S PIS Tucker 0 0 0 42/42 29/34 0 129 T. Smith 11 0 11 0 66 0 66 Forsett 8 8 0 0 0 50 S. Smith Sr. 6 0 6 0 0 36 Alken 4 0 3 1 0 24 Daniels 4 0 4 0 0 24 Taliaferro 4 4 0 0 0 24 Flacco 2 2 0 0 0 12 Pierce 2 2 0 0 0 12 Campanaro 1 0 1 0 0 6 J. Jones 1 0 0 1 0 6 J. Jones 1 </td <td></td> <td></td> <td>_</td> <td></td> <td></td> <td></td> <td></td> <td></td> <td>_</td> <td></td> <td>KICKOFF RET</td> <td>URNS</td> <td></td> <td></td> <td>NO</td> <td>YDS</td> <td>AVG</td> <td>LG</td> <td>TD</td>			_						_		KICKOFF RET	URNS			NO	YDS	AVG	LG	TD
T. Smith																978	30.6	108t	1
Forsett 8 8 8 0 0 0 50 50 50 50 50 50 50 50 50 50 50							42/42	29/34			,						14.0		0
S. Smith Sr. 6 0 6 0 0 0 36 dilmore 1 15 15.0																			0
Aiken 4 0 3 1 0 24 Ballerro 1 15 15.0 15 Daniels 4 0 4 0 0 0 24 Taliaferro 4 4 0 0 0 0 24 Flacco 2 2 2 0 0 0 0 12 Pierce 2 2 2 0 0 0 0 12 Campanaro 1 0 1 0 0 6 Gillmore 1 0 1 0 0 0 6 Hill 1 0 0 0 1 0 0 6 J. Jones 1 0 0 0 1 0 0 6 J. Jones 1 0 0 0 0 0 0 0 0 0 0 0 0 0 0 0 0 0 0																			0
Daties 4 0 4 0 0 24 Opponents 26 601 23.1 36 Flacco 2 2 0 0 0 12 FIELD GOALS 1-19 20-29 30-39 40-49 5 Pierce 2 2 0 0 0 12 Tucker 0/0 10/10 11/11 4/4 4 Gampanaro 1 0 1 0 6 6 RAVENS 0/0 10/10 11/11 4/4 4 Gillmore 1 0 1 0 6 6 6 7/7 13/14 7/10 3 J. Jones 1 0 0 1 0 6 6 7/2	Aiken		4			1			0	24									0
Flacco 2 2 2 0 0 0 12 FIELD GOALS 1-19 20-29 30-39 40-49 5 Pierce 2 2 2 0 0 0 12 Tucker 0/0 10/10 11/11 4/4 2 Campanaro 1 0 1 0 0 6 Gillmore 1 0 1 0 0 6 Hill 1 0 0 0 1 0 6 J. Jones 1 0 0 0 1 0 6 Juszczyk 1 0 1 0 0 0 6 Suggs 0 0 0 0 0 0 0 0 0 0 0 0 0 0 0 0 0 0																			1 0
Pierce 2 2 0 0 0 12 Tucker 0/0 10/10 11/11 4/4 2 0 0 6 Gillmore 1 0 1 0 0 6 Hill 1 0 0 0 6 J. Jones 1 0 0 0 0 0 0 0 0 0 0 0 0 0 0 0 0 0 0											''								
Campanaro 1 0 1 0 0 6 RAVENS 0/0 10/10 11/11 4/4 4/4 4/4 A/4 A/4 <td></td> <td></td> <td>2</td> <td></td> <td></td> <td></td> <td></td> <td></td> <td></td> <td></td> <td></td> <td>•</td> <td></td> <td></td> <td></td> <td></td> <td></td> <td></td> <td>50+</td>			2									•							50+
Gillmore 1 0 1 0 0 6 Opponents 0/0 7/7 13/14 7/10 3 Hill 1 0 0 1 0 6 J. Jones 1 0 0 1 0 6 J. Jones 1 0 0 6 J. Suggs 0 0 0 0 0 0 0 0 0 0 0 0 0 0 0 0 0 0																			4/9
Hill 1 0 0 1 0 6 J. Jones 1 0 0 1 0 6 Juszczyk 1 0 1 0 0 6 Suggs 0 0 0 0 0 0 0 0 0 0 0 0 0 0 0 0 0 0																			4/9 3/5
Juszczyk 1 0 1 0 0 6 (46G,64B,49G)(38G,38G)(45G,50G,53G)(46G)()(31G,55G)(33G,21G,29G,31G) Suggs 0 0 0 0 1 2 (22G,54N,54N,33G)()(25G,28G)	Hill		1	0		1			0	6			0.5						
Suggs 0 0 0 0 1 2 (22G,54N,54N,33G)()(25G,28G)										6									
DAVENS 46 16 27 2 42/42 20/24 1 400	_ ,		-											ouG,53G)(46G)()	(31G,55	പ)(33G,21	G,29G,3	31G)()
	Suggs RAVENS			16	2 7	3	42/42	29/34	1	4 09	· .		•						·
Opponents 30 8 22 0 28/28 30/36 0 302 Opponents: (49G,22G,28G,46G,38G,45B)(25G,43G)(50N,36B)(37G) (38G,34G)(45N,47G)(57N)(32G,33G)()()(20G,34G)(52G,26G)(46G,34G) (52G,26G)(46G,34G) (52G,26G)(46G,34G) (52G,26G)(46G,34G) (52G,26G)(46G,34G) (52G,26G)(46G,34G) (52G,26G)(46G,34G) (52G,26G) (62G,26G)																			

2-PT. CONVERSIONS: Forsett RAVENS 1-4, Opponents 2-2

SACKS: Dumervil 17, Suggs 12, McPhee 7.5, Jernigan 4, Mosley 3, Ngata 2, D. Smith 1, Tyson 1, Walker LG 1, Canty 0.5, Elam 0.5, B. Williams 0.5 RAVENS 49, Opponents 19

PASSING	ATT	COMP	YARDS	COMP%	YDS/ATT
Flacco	554	344	3986	62.1	7.18
RAVENS	554	344	3986	62.1	7.18
Opponents	595	382	4341	64.2	7.30

(38G,34G)(45N,47G)(57N)(32G,33G)()()(20G,34G)(52G,26G)(46G,34G) (53G,45G,53G,42N,45G)(35G, 25G,30G,20G,39G,33G)(38G)

FUM/LOST: Flacco 5/0, J. Jones 4/2, Juszczyk 2/2, Forsett 1/0, Gradkowski 1/1, Pierce 1/1, S. Smith 1/1, Taliaferro 1/1

TD	TD%	INT	INT%	LG	SACK/LOST	RATING
27	4.9	12	2.2	80t	19/167	91.0
27	4.9	12	2.2	80t	19/167	91.0
22	3.7	11	1.8	77t	49/362	90.6



A 50 8 8 8	DEFE	NSIL	E!	STATI	ISTIC	S				
					YDS		RET.			
PLAYER	TT	SOLO	AS		S LOST	INT	YDS	PD	FF	FR
Mosley, C.J.	129	85	44	3	16	2	23	8	1	1
Smith, Daryl	127	67	60	1	7	1	0	9	2	1
Suggs, Terrell	61	36	25	12	87	0	0	1	0	1
Stewart, Darian	53	37	16	0	0	1	0	4	1	0
Williams, Brandon	48	25	23	0.5	4.5	0	0	0	2	1
Elam, Matt	47	29	18	0.5	3	0	0	5	1	0
Webb, Lardarius	46	36	10	0	0	1	0	8	0	0
Upshaw, Courtney	42	25	17	0	0	0	0	1	0	0
Hill, Will	39	27	12	0	0	1*	44	4	0	0
Dumervil, Elvis	35	24	11	17	127.5	0	0	1	2	1
Canty, Chris	33	13	20	0.5	3	0	0	2	1	0
Ngata, Haloti	32	19	13	2	28	2	16	7	2	0
Smith, Jimmy	28	22	6	0	0	1	31	8	0	0
Jackson, Asa	27	22	5	0	0	0	0	3	0	0
McPhee, Pernell	27	17	10	7.5	50	0	0	4	1	0
Jernigan, Timmy	23	11	12	4	27	0	0	0	0	0
Levine, Anthony	23	16	7	0	0	0	0	4	0	0
Miles, Jeromy	23	14	9	0	0	1	6	1	0	1
Tyson, DeAngelo	21	7	14	1	9	0	0	0	0	2
Brooks, Terrence	19	16	3	0	0	0	0	2	0	1
Melvin, Rashaan	17	13	4	0	0	0	0	1	1	0
Gorrer, Danny	16	16	0	0	0	1	15	1	0	0
Guy, Lawrence	16	2	14	0	0	0	0	1	0	1
Franks, Dominique	13	12	1	0	0	0	0	5	0	0
Brown, Chykie	9	8	1	0	0	0	0	0	0	0
McClellan, Albert	4	1	3	0	0	0	0	0	0	0
Bilukidi, Christo	3	0	3	0	0	0	0	0	0	0
Trawick, Brynden	3	2	1	0	0	0	0	0	0	0
Walker, Casey	1	0	1	0	0	0	0	0	0	0
Orr, Zachary Totals	1 966	0 602	1 364	0 49	0 362	0 11	0 135	0 80	0 14	0 10
IUIAIS	900	002	304	49	302	11	133	00	14	10

^{*}Will Hill returned an INT 44 yards for a TD at NO (11/24)

	SPECIAL	TEAMS	STATIS	STICS		
PLAYER	TT	SOLO	AS	FF	FR	вк
McClellan, Albert	13	11	2	1	1	0
Orr, Zachary	7	6	1	0	0	0
Levine, Anthony	6	5	1	0	0	0
Miles, Jeromy	5	5	0	1	0	1
Aiken, Kamar	4	2	2	0	0	0
Mosley, C.J.	4	3	1	0	0	0
Taliaferro, Lorenzo) 4	3	1	0	0	0
Trawick, Brynden	4	3	1	0	0	0
Juszczyk, Kyle	3	3	0	0	0	0
Elam, Matt	2	2	0	0	0	0
Hill, Will	2	2	0	0	0	0
Brown, Marlon	1	1	0	0	0	0
Gorrer, Danny	1	1	0	0	0	0
Jackson, Asa	1	0	1	0	0	1
Urschel, John	1	1	0	0	0	0
Webb, Lardarius	1	0	1	0	0	0
Stewart, Darian	0	0	0	0	0	1
Totals	59	48	11	2	1	3

Defensive and special teams statistics reflect press box stats.

RAVENS COACHES

John Harbaugh, Head Coach; Jerry Rosburg, Special Teams Coordinator/Associate Head Coach; Gary Kubiak, Offensive Coordinator; Dean Pees, Defensive Coordinator; Juney Barnett, Assistant Strength and Conditioning; Clarence Brooks, Defensive Line; Randy Brown, Kicking Consultant; Juan Castillo, Offensive Line; Billy DeLorbe, Cross Training Specialist; Rick Dennison, Quarterbacks; Bobby Engram, Wide Receivers; Thomas Hammock, Running Backs; Jay Harbaugh, Offensive Quality Control; Chris Hewitt, Assistant Secondary Coach; Don Martindale, Inside Linebackers; Ted Monachino, Linebackers; Brian Pariani, Tight Ends; Bob Rogucki, Strength and Conditioning; Steve Spagnuolo, Secondary/Assitant Head Coach; Craig Ver Steeg, Senior Offensive Assistant; Todd Washington, Assistant Offensive Line; Matt Weiss, Defensive Quality Control/Linebackers Assistant

RAVENS HONOR ROLL

OLB Elvis Dumervil (1st Team), LB C.J. Mosley (2nd Team), DT Haloti Ngata (2nd Team), G/T Marshal Yanda (1st Team)

PFWA Awards:

RB Justin Forsett (All-AFC), DT Timmy Jernigan (All-Rookie), LB C.J. Mosley (All-AFC, All-Rookie), G/T Marshal Yanda (All-NFL, All-AFC)

Sporting News All-Pro:

WR/RS Jacoby Jones (1st Team) G/T Marshal Yanda (1st Team)

Pro Bowl: OLB Elvis Dumervil, RB Justin Forsett, LB C.J. Mosley, G/T Marshal Yanda

AFC Players of the Week:

OLB Elvis Dumervil (Week 14) - Defense QB Joe Flacco (Week 6) - Offense RB Justin Forsett (Week 10, Week 12) - Offense K Justin Tucker (Week 3) - Special Teams

AFC Player of the Month:K Justin Tucker (November) - Special Teams

FedEx Air NFL Player of the Week: QB Joe Flacco (Week 6, Week 17)

NFL Defensive Rookie of the Month:

LB C.J. Mosley (October, December)

Ed Block Courage Award: CB/RS Lardarius Webb

Ravens Roost Unsung Hero: RB Justin Forsett

Ravens Roost Extra Effort:

DT Brandon Williams

USUAL STARTING LINEUPS

Offense:	WR	LT	LG	C	RG	RT	TE	WR	QB	RB	FB
	S. Smith	E. Monroe	K. Osemele	J. Zuttah	M. Yanda	R. Wagner	O. Daniels	T. Smith	J. Flacco	J. Forsett	K. Juszczyk
Defense:	DT H Ngata	DE C. Canty	NT B Williams	SAM C. Upshaw	MIKE D. Smith	WILL C. Mosley	RUSH T Suggs	RCB	LCB L. Webb	SS M Flam	FS D. Stewart

Record

RAVENS SEASON TRENDS

Record	10-6
vs. AFC North	3-3
vs. AFC	6-6
vs. NFC	4-0
Home	
Away	
On Grass	
Artificial Turf	
Outdoors	9-5
Indoors	1 -1
Leading at Halftime	5-1
Tied at Halftime	2-0
Trailing at Halftime	
Leading After 3 Quarters	8-1
Tied After 3 Quarters	
Trailing After 3 Quarters	2-5
Decided by 7 Points or less	
Decided by 3 Points or less	
When Scoring First	
When Not Scoring First	

Positive or Even Turnover Ratio	Record
Negative Turnover Ratio	
Winning Penalty Ratio	
Losing Penalty Ratio	
Overtime	
With a 100-Yard Rusher	
Without a 100-yard Rusher	
With a 100-Yard Receiver	
Without a 100-yard Receiver	7-5
With a 300-Yard Passer	3-2
Without a 300-Yard Passer	7-4
When Allowing a 100-Yard Rusher	0-0
When Not Allowing a 100-Yard Rusher	10-6
When Allowing a 100-Yard Receiver	
When Not Allowing a 100-Yard Receiver	9-2
When Allowing a 300-Yard Passer	2-4
When Not Allowing a 300-Yard Passer	8-2
When Recording 3 or more sacks	7-1
When Holding an Opponent Under 250 Net Yards	
When Holding an Opponent Under 21 Points	
When Holding an Opponent Under 15 Points	7-0

2014 POSTSEASON STATISTICS

RESULTS AND A WON 1 LOST 1 01/03 W 01/10 L	3	ICE 30-17 31-35		Pittsbu New Er				2,780 8,756	Forse Flaco Piero
TEAM STATISTIC TOTAL FIRST DO Rushing Passing Penalty				RAVE	NS 47 15 27	C	PPO	NENT 51 9 37 5	Tous: Camp RAVI
3rd Down: Ma 3rd Down Pct. 4th Down: Ma 4th Down Pct. POSSESSION A TOTAL NET YAR Avg. Per Gam Total Plays	de/Att VG.			25. 100. 28 7	/20 0% 4/4 0%		4 6	11/27 -0.7% -2/3 -6.7% 31:19 809 404.5	REC S. Sn Danie M. Br Juszo T. Sm Camp
Avg. Per Play NET YARDS RUS Avg. Per Gam Total Rushes NET YARDS PAS Avg. Per Gam Sacked/Yards Gross Yards	e SSING e			1 9 5 26 1	5.7 1 89 4.5 53 538 9.0 /13		;	5.9 82 41.0 32 727 363.5 7/47 774	Forse Gillm Aiker J. Jon Touse RAVI Oppo
Attempts/Com Completion Pot Had Intercepte PUNTS/AVERAG NET PUNTING A PENALTIES/YAF FUMBLES/BALL TOUCHDOWNS	et. ed SE VG. RDS			62. 6/4 6/3 9	2 1.7		8	99/67 57.7% 3 3/38.0 5/34.9 5/174 4/1 6	Sugg D. Sn Stew RAVI Oppo
Rushing Passing Returns					1 6 0			1 5 0	Koch RAVI Oppe
SCORE BY PERI RAVENS Opponents	ODS	1 14 10	2 17 13	3 17 14	4 13 15	OT 0 0		PTS 61 52	PUN J. Jor Caso
SCORING Tucker Aiken Daniels Forsett Gillmore Pierce T. Smith	TD 0 1 1 1 1 1 1 1 1 1 1 1 1 1 1 1 1 1 1	RU 0 0 0 0 0	PA 0 1 1 1 1 0 1 1 1 1 1 1 1 1 1 1 1 1 1	RT 0 0 0 0 0 0 0 0 0 0 0 0 0 0 0 0 0 0 0	K/PAT 7/7	FG 4/4	S 0 0 0 0 0 0 0 0	PTS 19 6 6 6 6 6	Cam RAVI Oppo KICK J.Jon RAVI Oppo
S. Smith Sr. RAVENS Opponents	1 7 6	0 1 1	1 6 5	0 0	7/7 5/5	4/4 3/3	0 0 1	6 61 52	FIEL Tucke RAVI

2-PT. CONVERSIONS: RAVENS 0-0, Opponents 0-1

SACKS: Dumervil 2, Jernigan 1, Ngata 1, Upshaw 1, B. Williams 1, McPhee 0.5, Suggs 0.5, **RAVENS 7, Opponents 1**

FUM/LOST: Flacco 1/0, Forsett 1/1, Juszczyk 1/0

PASSING	ATT	COMP	YARDS	COMP%	YDS/ATT
Flacco	74	46	551	62.2%	7.45
RAVENS	74	46	551	62.2%	7.45
Opponents	99	67	774	67.7%	7.82

	DEFE	NSIV	'E 5	STATI	STIC	5				
PLAYER Mosley, C.J.	TT 19	SOLO 12	AS 7	SACKS 0	YDS LOST 0	INT 0	RET. YDS 0	PD 0	FF 1	FR 0
Melvin, Rashaan Smith, Daryl Webb, Lardarius	18 16 9	15 13 8	3 3 1	0 0 0	0 0 0	0 1 0	0 0 0	0 1 0	0 2 0	0
Suggs, Terrell Williams, Brandon Hill, Will	8 7 6	3 5 5	5 2 1	0.5 1 0	2 9 0	1 0 0	3 0 0	1 0 2	0 0 0	0 0 0
McPhee, Pernell Upshaw, Courtney Dumervil, Elvis	4 4 3	0 3 3	4 1 0	0.5 1 2	2 7 18	0	0 0 0	0	0	0
Levine, Anthony Miles, Jeromy Ngata, Haloti	3 3 3	3 2 1	0 1 2	0 0 1	0 0 3	0	0 0 0	0 0 1	0	0
Stewart, Darian Canty, Chris Jernigan, Timmy Cason, Antoine	3 2 2	3 2 2	0 0 0	0 0 1	0 0 6 0	0 0 0	0 0 0	2 0 0	0 0 0	0
Elam, Matt Guy, Lawrence Totals	1 1 113	1 0 82	0 1 31	0 0 7	0 0 47	0 0 3	0 0 3	0 0 7	0 0 3	0 0 1

RUSHING Forsett Flacco Pierce Toussaint Campanaro RAVENS Opponents				NO 40 8 2 2 1 53 32	YDS 169 8 7 5 0 189 82	AVG 4.2 1.0 3.5 2.5 0.0 3.6 2.6	LG 19 9 5t 3 0 19	TD 0 0 1 0 0 1 1
RECEIVING S. Smith Sr. Daniels M. Brown Juszczyk T. Smith Campanaro Forsett Gillmore Aiken J. Jones Toussaint RAVENS Opponents				NO 8 8 6 6 5 4 3 2 2 1 1 4 6	YDS 145 111 48 45 90 39 24 30 23 3 -7 551 774	AVG 18.1 13.9 8.0 7.5 18.0 9.8 8.0 15.0 11.5 3.0 -7.0 12.0 11.6	LG 40 23 13 11 35 16 16t 21t 19t 3 -7 40 51t	TD 1 1 0 0 1 1 1 0 0 1 1 1 0 6 5
INTERCEPTION Suggs D. Smith Stewart RAVENS Opponents	ONS			NO 1 1 1 3 2	YDS 3 0 0 3 0	3.0 0.0 0.0 1.0 0.0	LG 3 0 0 3 0	TD 0 0 0 0 0
PUNTING Koch RAVENS Opponents	NO 5 6 8	YDS 250 250 304	AVG 50.0 41.7 38.0	NET 34.2 34.2 34.9	TB 0 0	IN 0 0 3	LG 53 53 49	BLK 1 1 0
PUNT RETURNIAN J. Jones Cason Campanaro RAVENS Opponents	RNS		3 1 0 4 3	FC 1 0 1 2 0	YDS 20 5 0 25 45	AVG 6.7 5.0 6.3 15.0	LG 9 5 9 19	TD 0 0 0 0
KICKOFF RE J.Jones RAVENS Opponents	TURNS			NO 11 11 9	YDS 265 265 203	AVG 24.1 24.1 22.6	LG 29 29 28	TD 0 0 0
FIELD GOAL Tucker RAVENS Opponents	S			1-19 0/0 0/0 0/0	20-29 2/2 2/2 1/1	30-39 0/0 0/0 0/0	40-49 1/1 1/1 2/2	50+ 1/1 1/1 0/0

Tucker: (28G,45G,52G) (25G) **Opponents:** (45G, 22G, 47G) ()

TD	TD%	INT	INT%	LG	SACK/LOST	RATING
6	8.1%	2	2.7%	40	1/13	100.7
6	8.1%	2	2.7%	40	1/13	100.7
5	5.1%	3	3.0%	51t	7/47	95.3

	SPECIAL	TEAMS	STATI	STICS		
PLAYER	TT	SOLO	AS	FF	FR	вк
Juszczyk, Kyle	4	0	4	0	0	0
Aiken, Kamar	3	2	1	0	0	0
Miles, Jeromy	3	2	1	1	0	0
Orr, Zachary	3	1	2	0	0	0
Brown, Marlon	2	1	1	0	0	0
McClellan, Albert	2	1	1	0	0	0
Elam, Matt	1	1	0	0	0	0
Totals	18	8	10	1	0	0

HISTORY

Defensive and special teams statistics reflect press box stats.

ANCE							RUSHING Forsett				NO 151	YDS 641	AVG 42	LG	TD 2
13-19 33-37 24-28 23-20 OT 30-33 OT 20-25 18-26 29-26 20-22 16-13 33-27 13-15 6-35 14-34 20-17	at O Cinc at P Clev at S at A San Jacl St. I at C at M Sea Kan Pitts	lakland cinnati ittsburgh reland ian Franci: rizona Diego ksonville Louis leveland diami ttle sas City sburgh				71,046 70,799 64,722 70,829 70,837 71,105 64,380 64,519 71,179 70,791 71,261	Allen West West Taliaferro Clausen Clausen Flacco Givens Givens Campanaro Mallett Schaub Koch Magee Juszczyk	LG TM LG TM LG TM LG			137 62 46 13 11 6 13 4 3 2 5 1 4 1 2 2	514 231 180 47 36 28 23 18 -6 17 15 4 10 7 5 3	3.8 3.7 3.6 3.3 4.7 1.8 4.2 8.5 7.0 2.5 7.0 2.5 1.5	44 17 17 7t 11 8 16 24 2 9t 6t 4 7 7	1 0 0 1 0 0 3 0 0 0 0 0 0 0 0 0 0 0 0 0
16-24	at C	RAVENS 323 88 21-1 25 85/22(37.6 12/22 50.0 29:56 574 359.3 1083 5.3 1477 92.4 383 427 266.3 24/178 4444 676/42(6 63.0 274/46.1 74/42.9 132/1153 13/3 33	3 99 13 66 64 99 33 33 8 44 31 98 99 60 11 7 93 73 81		OPP	0NENT 311 80 189 42 86/216 39.8 4/9 44.4 30:02 5398 337.4 1000 5.4 1661 103.8 418 377 233.6 37/220 37/220 64.2 6 81/45,9 81/45,9 81/45,9	Levine Sr. Ross RAVENS Opponents RECEIVING Aiken S. Smith Sr. Allen Juszczyk Gillmore M. Williams Butler Forsett Givens Givens Boyle M. Brown Matthews Moss D. Brown Campanaro Taliaterro West Waller Magee RAVENS Opponents PUNTING Koch RAVENS Opponents PUNT RETURNS	LG TM LG TM	YDS 3454 3454 3715	AVG 46.7 46.7 45.9 RET	1 383 418 NO 75 445 41 33 31 20 19 18 14 14 13 9 9 6 5 5 4 2 1 426 350 NET 42.9 39.1 FC	1478 1661 YDS 944 670 353 321 412 268 363 353 346 153 353 3153 112 151 18 29 21 18 29 21 18 29 21 18 55 55 55 55	3.0 2.0 3.9 4.0 12.6 12.6 17.8 12.5 8.4 11.7 4.9 17.7 18.2 8.5 8.0 11.6 9.8 10.7 7.0 2.0 10.4 11.3 1N.2 29 24 AVG	24 462 LG 48tt 50tt 39 468 411 322 488 252 221 118 117 250tt 80t LG 677 70 LG	0 0 8 10 TD 5 3 2 4 4 1 0 0 0 1 1 0 0 0 0 0 0 21 30 K 0 0 1 TD 1
1 64 80	2 88 124 PA	3 58 91 RT	4 115 103 K/PAT	0T 3 3 FG	s	PTS 328 401 PTS	Ross Campanaro S. Smith Sr. Webb			10 3 2 2	3 1 3	109 49 32 16	10.0 10.9 16.3 16.0 8.0	42 21 22 9	0 0 0
0 0 0 0 0 0 0 0 0 0 0 0 0 0 0 0 0 0 0	0 5 4 4 2 0 3 0 0 0 1 0 0 1 0 0 0 0 1	0 0 0 0 0 0 0 0 0 0 1 0 1 0 0 0 0 0 0 0	29/29 29/29	33/40 33/40	0 0 0 0 0 0 0 0 0 0 0 0 0 0 0 0 0 0 0	128 30 24 28 18 18 18 12 6 6 6 6 6 6 6 6 6 6 2 328	RAVENS Opponents KICKOFF RETURN Clay ROSS Mostert Campanaro Boyle Juszczyk Z. Smith M. Williams RAVENS Opponents FIELD GOALS Tucker RAVENS Opponents Tucker: (52G,44G)((226,216		40 35 (50N,21G	15 12 NO 15 7 5 3 1 1 1 1 34 9 0/0 0/0 0/0 0/0 0/0 0/40G,42i	450 176 YDS 371 205 164 79 10 7 15 6 857 229 20-29 10/10 6/7 3,52G)(51N	11.3 5.0 AVG 24.7 29.3 32.8 26.3 10.0 7.0 15.0 6.0 25.2 25.4 30-39 9/9 9/9 8/8 1,23G)(22G	82t 29 LG 39 46 50 29 10 7 15 6 50 40 40-49 10/11 10/12 ,36G,45N)	10 TD 00 00 00 00 00 00 00 00 00 00 00 00 00
	13-19 33-37 24-28 23-20 OT 30-33 OT 20-25 18-26 29-26 20-22 16-13 33-27 13-15 6-35 14-34 20-17 16-24 TD RU 0 0 0 0 0 0 0 0 0 0 0 0 0 0 0 0 0 0 0	13-19 33-37 24-28 Cint 23-20 OT 30-33 OT Clev 20-25 18-26 29-26 San 20-22 Jacc 16-13 33-27 13-15 6-35 Sea 14-34 20-17 Pitt 16-24 at 0 5 0 0 5 0 0 5 0 0 1 0 0 1 0 1 0 1 0 1	13-19 at Denver 33-37 at Oakland 24-28 Cincinnati 23-20 OT at Pittsburgh 30-33 OT Cleveland 20-25 at San Franci 18-26 San Diego 20-22 Jacksonville 16-13 St. Louis 33-27 at Cleveland 13-15 at Miami 6-35 Seattle 14-34 Kansas City 20-17 Pittsburgh 16-24 at Cincinnati 12-2 85/22 37. 12/2 85/22 37. 12/2 85/22 37. 12/2 266. 29:5 574 466 63. 24/17. 444 676/42 63. 38 427 266. 24/17. 444 676/42 63. 38 427 21 39 30 30 30 30 30 30 30 30 30 30 30 30 30	13-19 at Denver 33-37 at Oakland 24-28 Cincinnati 23-20 OT at Pittsburgh 20-25 at San Francisco 18-26 San Diego 20-22 Jacksonville 16-13 St. Louis 33-27 at Cleveland 13-15 at Miami 6-35 Seattle 14-34 Kansas City 20-17 Pittsburgh 16-24 at Cincinnati 889 211 223 89 211 23 89 211 23 85/226 37.6 12/24 50.0 29:58 5749 3593 3593 1083 5.3 1478 92.4 383 4271 266.9 24/178 4449 676/426 63.0 21 74/46.7 74/42.9 122/1153 13/7 33 8 113/7 33 8 21 4 1 2 3 4 1 2 3 4 1 2 3 4 1 2 3 4 1 3 3 3 1 3 3 3 1 4 478 1 4 449 676/426 63.0 21 74/42.9 122/1153 13/7 33 8 21 4 1 0 0 0 0 0 29:29 5 0 5 0 0 1 1 0 0 1 10 1 0 0 1 1 0 1 0 0 1 1 0 1 0 0 1 1 0 1 0 0 1 1 0 1 0 0 0 1 1 1 0 0 0 1 1 0 0 0 1 1 0 0 0 1 1 0 0 0 1 1 0 0 0 1 1 0 0 0 1 1 0 0 0 0	13-19 at Denver 33-37 at Oakland 24-28 Cincinnati 223-20 OT at Pittsburgh 30-33 OT Cleveland 20-25 at San Francisco 18-26 San Diego 20-22 Jacksonville 16-13 St. Louis 33-27 at Cleveland 13-15 seattle 14-34 Kansas City 20-17 Pittsburgh 16-24 at Cincinnati RAVENS 323 89 211 23 85/226 37.6 12/24 50.0 29:58 5749 3359.3 1083 5.3 1478 92.4 383 4271 266.9 24/178 4449 676/426 683.0 21 74/46.7 74/42.9 122/1153 13/7 333 8 8 21 449 676/426 63.0 21 74/46.7 74/42.9 122/1153 13/7 333 8 8 21 4 4 4 4 5 6 6 6 6 6 6 6 6 6 6 6 6 6 6 6	13-19	13-19 at Denver 76,798 33-37 at Oakland 53,500 24-28 Cincinnati 70,970 23-20 OT at Pittsburgh 63,929 30-33 OT Cleveland 71,046 20-25 at San Francisco 70,799 18-26 at Arizona 64,722 29-26 San Diego 70,829 20-22 Jacksonville 70,837 16-13 St. Louis 71,105 33-27 at Cleveland 64,380 13-15 at Miami 64,519 6-35 Seattle 71,179 14-34 Kansas City 70,791 14-34 Kansas City 70,791 16-24 at Cincinnati 71,261 89 80 211 189 23 42 85/226 86/216 6-35 86/216 71,179 71,261 89 80 211 189 23 42 85/226 86/216 86/216 83-8 12/24 4/9 50.0 44.4 29:58 30:02 5749 5398 359.3 337.4 1083 1000 5.3 5.4 1478 1661 92.4 103.8 3383 418 4271 3737 266.9 233.6 24/178 37/220 4449 3957 676/426 545/350 63.0 64.2 21 30 440 40 429/29 33/40 50 50 50 40 40 0 40 40 0 40 40	13-19	13-19	13-19 at Denver 76,788 33-37 at Oakland 53,500 West TM TM TM TM TM TM TM T	13-19 at Denver 76,788 Allen 24-28 Allen 24-28 Allen 24-28 Allen Allen	13-19	13-19	13-19	Stant

2-PT. CONVERSIONS: Boyle RAVENS 1-4, Opponents 2-5

FUM/L0ST: Flacco 5/2, Allen 2/2, Ross 2/2, West (LG) 2/2, Aiken 1/1, Butler 1/0, Clausen (LG) 1/0, Levine 1/0, M. Williams 1/0

PASSING Flacco Mallett Mallett Clausen Clausen Schaub Koch RAVENS	LG TM LG TM	ATT 413 244 97 125 85 80 1	COMP 266 136 58 72 49 52 1	YARDS 2791 1336 566 739 555 540 -3 4449	COMP% 64.4 55.7 59.8 57.6 65.0 100.0 63.0	YDS/ATT 6.76 5.48 5.84 5.91 6.53 6.75 -3.00 6.58
Opponents		545	350	3957	64.2	7.26

 $\begin{array}{l} \textbf{Opponents:} \ (576,566,436,336)(236,466,486)()(456,366,49N,41N)(436,436,376,326)\\ (536,316,266,426)(55N,216,216)(42G,496)(21G,456,26B,53G)(52N)(31G,21G,)()()\\ (536,32G)(34G)(52G) \end{array}$

(000,0	24)(044)(02	-u)				
TD	TD%	INT	INT%	LG	SACK/LOST	RATING
14	3.4	12	2.9	50t	16/124	83.1
5	2.0	6	2.5	48	6/32	67.9
2	2.1	2	2.1	39	2/19	74.5
2	1.6	4	3.2	48t	7/38	66.7
2	2.4	3	3.5	48t	3/8	70.5
3	3.8	4	5.0	48	3/27	76.0
Ō	0.0	Ó	0.0	-3	0/0	79.2
21	3.1	21	3.1	50t	24/178	79.4
30	5.5	6	1.1	80t	37/220	99.6

	DEFE	NSIV	/E 5	TATI	STIC	5				
PLAYER Smith, Daryl Mosley, C.J. Hill III, Will Lewis, Kendrick Webb, Lardarius Smith, Jimmy Williams, Brandon Upshaw, Courtney Dumervil, Elvis Guy, Lawrence Jernigan, Timmy Wright, Shareece Smith, Za'Darius Arrington, Kyle Canty, Chris Orr, Zachary Davis, Carl McClellan, Albert Urban, Brent Brooks, Terrence Trawick, Brynden Lewis-Moore, Kapron Davis, Will Levine Sr., Anthony Melvin, Rashaan Rolle, Jumal Walker, Tray Team Totals	TT 121 115 64 62 56 54 51 48 46 37 35 32 28 20 17 7 11 11 10 7 7 3 1 1 1 1 1 1 1 1 1 1 1 1 1 1 1 1 1	\$0L0 72 75 48 40 48 48 36 27 29 18 31 20 22 11 14 4 7 5 6 4 3 1 1 1 1 603	AS 49 40 16 22 8 6 18 24 19 17 19 4 12 6 9 3 3 7 7 4 5 5 1 3 0 0 0 0 0 0 0 0 0 0 0 0 0 0 0 0 0 0	SACKS 3 4 1 0 0 1 2 2 6 4.5 4 0 5.5 0 1 1 0 0 0 0 0 0 0 0 0 0 0 0 0 0 0 0	YDS LOST 19.5 18 8 0 0 0 19 13 33 20.5 36.5 0 24.5 0 8 8 8 0 0 0 0 0 0 0 0 0 0 0 0 0 0 0	INT 1 0 1 1 0 1 3 * 0 0 0 0 0 0 0 0 0 0 0 0 0 0 0 0 0 0	RET. YDS -1 0 255 0 0 3 244 0 0 0 0 0 0 0 0 0 0 0 0 0 0 0 0 0 0	PD 3 7 7 6 11 10 2 3 1 1 1 0 4 1 3 1 1 1 0 0 1 1 0 0 0 0 0 0 0 67	FF 0 1 0 1 0 0 0 1 2 1 0 0 0 0 0 0 0 0 0 0	FR 0 1 0 0 0 0 0 0 0 0 0 0 0 0 0 0 0 0 0
*Jimmy Smith returned an II					220	٠	٠.	01	•	•
INTERCEPTIONS J. Smith Hill III Webb D. Smith RAVENS Opponents SACKS: Dumervil 6, Z. S Williams 2, Canty 1, Hill 1	Smith 5.5,	Guy 4.5	i, Jern	NO 3 1 1 6 21	YDS 24 25 3 -1 51 340 Mosley 4	1 , D. S	AVG 8.0 25.0 3.0 -1.0 8.5 16.2 mith 3,	24t 25 3 -1 25 90t Upsha	aw 2	TD 1 0 0 0 1 4

100	SPECIAL	TEAMS	STATIS	TICS		
PLAYER	тт	SOLO	AS	FF	FR	BK
Trawick, Brynden	9	9	0	0	0	0
Levine Sr., Anthony	6	6	0	1	0	0
McClellan, Albert	6	6	0	0	0	0
Orr, Zachary	5	5	0	0	0	0
Waller, Darren	3	3	0	0	0	0
Brown, Arthur	2	2	0	0	0	0
Brooks, Terrence	1	1	0	0	0	0
Brown, Marlon	1	1	0	0	0	0
Jackson, Asa	1	1	0	0	0	2
Juszczyk, Kyle	1	1	0	0	0	0
Koch, Sam	1	1	0	0	0	0
Lewis, Kendrick	1	1	0	0	0	0
Matthews, Chris	1	1	0	0	0	0
Mosley, C.J.	1	1	0	0	0	0
Mostert, Raheem	1	1	0	0	0	0
Ross, Jeremy	1	1	0	0	0	0
Taliaferro, Lorenzo	1	1	0	0	0	0
Tucker, Justin	1	1	0	0	0	0
Walker, Tray	1	1	0	0	0	0
Guy, Lawrence	0	0	0	0	0	1
Smith, Za'Darius	0	0	0	0	0	1
Urban, Brent	0	0	0	0	0	1
Totals	44	44	0	1	0	5

RAVENS COACHES

Defensive and special teams statistics reflect press box stats.

John Harbaugh, Head Coach; Jerry Rosburg, Special Teams Coordinator/Associate Head Coach; Dean Pees, Defensive Coordinator; Marc Trestman, Offensive Coordinator; Richard Angulo, Tight Ends; Juney Barnett, Asst. Strength and Conditioning; Andy Bischoff, Offensive Quality Control; Clarence Brooks, Defensive Line; Randy Brown, Kicking Consultant; Juan Castillo, Offensive Line; Scott Cohen, Coaching Consultant; John Egorugwu, Staff Assistant - Defense; Bobby Engram, Wide Receivers; Thomas Hammock, Running Backs; Chris Hewitt, Defensive Backs; Chris Horton, Staff Asst. – Special Teams; Mike Macdonald, Defensive Asst.; Don Martindale, Inside Linebackers; Megan McLaughlin, Football Information Mgr.; Ted Monachino, Linebackers; Marty Mornhinweg, Quarterbacks; Torrey Myers, Staff Asst. – Offense; Dan Parsons, Asst. to the Head Coach; Bob Rogucki, Strength and Conditioning; Eugene Shen, Director of Coaching Analytics; Martin Streight, Staff Asst. – Strength and Conditioning; Lonnie Teasley, Staff Asst. – Offense/Strength and Conditioning; Craig Ver Steeg, Senior Offensive Asst.; Todd Washington, Asst. Offensive Line; Matt Weiss, Cornerbacks; Drew Wilkins, Defensive Coaching Asst.

RAVENS HONOR ROLL

AP All-Pro: P Sam Koch (2nd Team), G/T Marshal Yanda (1st Team)

PFWA Awards:

P Sam Koch (All-AFC). G/T Marshal Yanda (All-NFL, All-AFC)

Sporting News All-Pro:

G/T Marshal Yanda

Pro Bowl:

LS Morgan Cox, LB Elvis Dumervil, P Sam Koch, G Marshal Yanda

AFC Players of the Week:

S Will Hill III (Week 12) - Special Teams K Justin Tucker (Week 4, Week 8) - Special Teams

AFC Player of the Month:

K Justin Tucker (November) - Special Teams

Ed Block Courage Award:

TE Dennis Pitta

Ravens Roost Unsung Hero & Extra Effort:

P Sam Koch

Team MVP (Baltimore Media):

G/T Marshal Yanda

USUAL STARTING LINEUPS

Offense:	WR S. Smith	LT E. Monroe/J. Hurst	LG K. Osemele	C J. Zuttah	RG M. Yanda	RT R. Wagner	TE C. Gillmore	WR K. Aiken	QB J. Flacco	RB J. Forsett	FB K. Juszczyk
	DT	DE	NT	SAM	MIKE	WILL	RUSH	RCB	LCB	SS	FS
Detense:	T. Jernigan	C. Canty	B. Williams	C. Upshaw	D. Smith	C. Mosley	E. Dumervil	J. Smith	L. Webb	W. Hill III	K. Lewis

RAVENS SEASON TRENDS Record Leading at Halftime Tied at Halftime Trailing at Halftime..... Leading After 3 Quarters Tied After 3 Quarters..... Trailing After 3 Quarters..... Decided by 7 Points or less..... Decided by 3 Points or less..... When Scoring First ..

	Record
Positive or Even Turnover Ratio	3-2
Negative Turnover Ratio	2-9
Winning Penalty Ratio	1-4
Losing Penalty Ratio	3-6
Overtime	
With a 100-Yard Rusher	
Without a 100-yard Rusher	
With a 100-Yard Receiver	
Without a 100-yard Receiver	
With a 300-Yard Passer	
Without a 300-Yard Passer	
When Allowing a 100-Yard Rusher	2-2
When Not Allowing a 100-Yard Rusher	
When Allowing a 100-Yard Receiver	
When Not Allowing a 100-Yard Receiver	
When Allowing a 300-Yard Passer	
When Not Allowing a 300-Yard Passer	
When Recording 3 or more sacks	
When Holding an Opponent Under 250 Net Yards	
When Holding an Opponent Under 21 Points	
When Holding an Opponent Under 15 Points	1-1

When Not Scoring First.....

RESULTS AND ATTEND WON 8, LOST 8	ANCE							
09/11 W 09/18 W 09/25 W 10/02 L 10/09 L 10/16 L 10/23 L 11/06 W 11/10 W 11/20 L 11/27 W 12/04 W 12/12 L 12/18 W 12/25 L 01/01 L	25- 19- 27- 10- 23- 16- 21- 28 17- 19-	17 228 116 227 224 114 1-7 214 1-6 30 226 31		71,104 67,431 60,127 71,152 71,318 78,487 78,160 71,286 70,921 93,056 70,903 70,916 66,829 71,223 66,276 54,944				
TEAM STATISTICS TOTAL FIRST DOWNS				RAVE 3	NS 16		OPPO	NENT 294
Rushing Passing Passing Penalty 3rd Down: Made/Att 3rd Down: Made/Att 3rd Down: Made/Att 4th Down Pct. 4th Down Pct. POSSESSION AVG. TOTAL NET YARDS Avg. Per Game Total Plays Avg. Per Play NET YARDS RUSHING Avg. Per Game Total Rushes NET YARDS PASSING Avg. Per Game Sacked/Yards Lost Gross Yards Att./Completions Completion Pct. Had Intercepted PUNTS/AVERAGE NET PUNTING AVG. PENALTIES/YARDS TUUCHDOWNS Rushing Passing Returns				286/28 86/23 30: 555 34: 14 9: 14 25: 33/2 43: 679/4 80/39 125/11	79 705 705 707 708 709 719 719 719 719 719 719 719 719 719 71		3 57 9: 9:	74 190 35.0 11/16 629:14 35.0 11/16 829:14 5154 322.1 993 5.2 1430 89.4 3724 232.8 81/223 88/369 63.8 1/44.9 1/40.5 15/900 26/10 28 10 28
SCORE BY PERIODS RAVENS		1 93	2 82	3 62	4 106	OT 0		PTS 343
Opponents SCORING Tucker West S. Smith Wallace Dixon Perriman Flacco Moore Pitta Waller Aiken Gillmore Juszczyk Young RAVENS Opponents 2-PT. CONVERSIONS: S.	TD 0 6 5 4 3 3 2 2 2 1 1 1 0 32 39 9 9 9 1 1 1 0 1 1 1 1 1 1 1 1 1 1 1 1	73 RU 0 5 0 0 2 0 2 0 0 0 0 1 0 0 1 0 0 0 0 0 0 0	79 PA 0 1 5 4 1 3 0 0 2 2 1 1 0 20 28	60 RT 0 0 0 0 0 0 0 0 0 0 0 0 0 0 0 0 0 0	109 K/PAT 27/27 27/27 27/27 33/36	0 FG 38/39 38/39 16/22	\$0000000000000000000000000000000000000	321 PTS 141 36 34 26 18 18 12 12 12 12 6 6 6 2 343 321

2-PT. CONVERSIONS: S. Smith 2, Juszczyk, Wallace RAVENS 4-5, Opponents 1-3

FUM/LOST: Flacco 5/3, Hester 5/1, West 2/0, Cox 1/0, Dixon 1/0, Jernigan 1/1, Moore 1/0, Mosley 1/1, Pitta 1/1, Wallace 1/0

SACKS: Suggs 8, Jernigan 5, Judon 4, Dumervil 3, Pierce 2, Urban 2, Guy 1, McClellan 1, Powers 1, Z. Smith 1, Webb 1, Weddle 1, B. Williams 1, TEAM 31, Opponents 33

PASSING	ATT	COMP	YARDS	COMP%	YDS/ATT
Flacco	672	436	4317	64.9	6.42
Mallett	6	3	26	50.0	4.33
Tucker	1	0	0	0.0	0.00
RAVENS	679	439	4343	64.7	6.40
Opponents	578	369	3947	63.8	6.83

RUSHING West Dixon Forsett Campanaro Flacco Allen Wallace Juszczyk Moore Perriman Taliaferro Mallett Koch RAVENS Opponents	TM			NO 193 88 31 3 21 9 5 5 3 1 1 1 5 2 367 384	YDS 774 382 98 72 58 34 31 22 19 6 -6 -23 1463	AVG 4.0 4.3 3.2 24.0 2.8 6.2 4.4 6.3 2.0 0.0 -1.2 -11.5 4.0 3.7	LG 411 200 111 399 166 77 130 10t 10 2 0 -1 1 0 41	TD 5 2 0 0 0 2 0 0 0 0 0 0 0 0 0 0 10 10 10
PECEIVING Pitta Wallace S.Smith Juszczyk West Perriman Dixon Aiken Forsett Waller Gillmore Moore Boyle Allen Taliaferro D. Brown Campanaro Taliaferro RAVENS Opponents	TM			NO 866 722 70 337 343 330 29 111 10 8 7 6 3 3 3 6 5 5 4 39 36 9	YDS 729 1017 799 266 236 499 162 328 36 85 711 46 44 15 10 64 35 22 4343 3947	AVG 8.5 14.1 11.4 7.2 6.9 15.1 11.3 3.3 8.9 6.6 7.3 3.3 10.7 7.0 5.8 9.9 10.7	LG 30 95t 52t 40 17 53t 16 29 10 15 22 13 20 8 8 8 31 11 11 95t 79t	TD 2 4 5 5 0 0 1 3 3 1 1 0 0 2 2 1 0 0 0 0 0 0 0 0 0 0 0 0 20 28
INTERCEPTIONS Weddle Mosley Orr Young Powers Lewis-Harris W. Davis Jernigan Webb RAVENS Opponents	LG			NO 4 4 3 2 2 1 1 1 1 1 18 16	YDS 92 40 23 22 1 11 0 0 178 169	AVG 23.0 10.0 7.7 11.0 0.5 11.0 0.0 0.0 9.9	LG 53 28 14 16 1 11 0 0 53 51	TD 0 0 0 0 0 0 0 0 0
PUNTING Koch RAVENS	NO 80 80	YDS 3665 3665	AVG 45.8 45.8	NET 39.9 39.9	TB 5 5	IN 37 37	LG 68 68	BLK 0 0
Opponents PUNT RETURNS Hester Campanaro Webb RAVENS Opponents	91	4089	44.9 RET 25 5 2 32 33	40.5 FC 15 3 21 14	YDS 180 63 3 246 375	31 AVG 7.2 12.6 1.5 7.7 11.4	63 LG 28 17 3 28 85t	1 TD 0 0 0
KICKOFF RETURNS Hester Moore Webb Boyle RAVENS Opponents	S			NO 19 7 1 1 28 27	YDS 466 162 8 0 636 559	AVG 24.5 23.1 8.0 0.0 22.7 20.7	LG 60 34 8 0 60 45	TD 0 0 0 0 0 0
FIELD GOALS Tucker RAVENS Opponents				1-19 0/0 0/0 0/0	20-29 4/4 4/4 9/9	30-39 10/11 10/11 5/5	40-49 14/ 14	50+ 10/ 10 10/ 10 0/ 4

 $\begin{array}{l} \textbf{Tucker:} \ (506, 376) (526, 496, 416) (436, 426, 376, 536) (246, 436) (316) (236, 396, 356) \\ (506, 496, 446) (496, 426) (256, 406) (466) (526, 576, 546, 366) (556) (348, 506, 386, 376) \\ (536, 476) (416, 386, 466, 236) (306) \end{array}$

Opponents: (49N)(52N)(49G.52B)()(56N,27G)(21G,31G)(22G,51B)()()(30G,21G)(23G,36G) (46N)()(45G,34G,27G,29G)(36G)(23G,24G)

TD	TD%	INT	INT%	LG	SACK/LOST	RATING
20	3.0	15	2.2	95t	33/243	83.5
0	0.0	1	16.7	12	0/0	22.2
0	0.0	0	0.0	0	0/0	39.6
20	2.9	16	2.4	95t	33/243	82.6
28	4.8	18	3.1	79t	31/223	86.9

	NEE	ENSI	/F 9	TATI	STIC	S	100			
31.65	ULI.			HAIII	YDS		RET.			
PLAYER	TT		AS	SACKS	LOST	INT	YDS	PD	FF	FR
Orr, Zach	130		41	0	0	3	23	5	1	2
Mosley, C.J.	92		36	0	0	4	40	8	1	0
Weddle, Eric	89		41	1	5	4	92	13	1	0
Webb, Lardarius McClellan, Albert	73 52		14 21	1 1	10 2	1	0	5 0	0	0
Williams, Brandon	51		17	i	3	0	0	1	0	0
Wright, Shareece	50		8	Ó	0	0	0	6	0	0
Young, Tavon	50		9	Ö	Õ	2	22	8	Õ	1
Pierce, Michael	35	19	16	2	9	0	0	1	Ō	0
Suggs, Terrell	35		7	8	62	0	0	4	3	0
Powers, Jerraud	33		7	1	11	2	1	5	0	0
Smith, Jimmy	32		3	0	0	0	0	4	0	0
Jernigan, Timmy	31		15	5	36	1	0	3	0	1
Guy, Lawrence	28		14	1	9	0	0	0	1	1
Judon, Matthew	27 20		15 10	4 1	34 9	0	0	2	0	1 0
Smith, Za'Darius Dumervil, Elvis	11		2	3	24	0	0	0	2	1
Onwuasor, Patrick	10		9	0	0	0	0	0	0	Ó
Urban, Brent	10		3	2	9	Ő	ő	2	0	Ő
Levine Sr., Anthony	7		3	Ō	Ŏ	Ŏ	Ŏ	ī	Ŏ	Ŏ
Davis, Will	4		3	0	0	1	0	1	0	0
Beyer, Brennen	3	2	1	0	0	0	0	0	0	0
Correa, Kamalei	3		1	0	0	0	0	1	1	0
Lewis-Harris, Chris	1		1	0	0	0	0	0	0	0
Lewis, Kendrick	1		0	0	0	0	0	0	0	0
Elam, Matt	1		0	0	0 0	0	0	0	0	0 *1
Moore, Chris Totals	879		297	31	223	18	178	71	11	8
*Chris Moore recovere						10	170	"	•••	Ü
INTERCEPTIONS				NO	YDS		AVG	L	G	TD
Weddle				4	92		23.0	5		0
Mosley				4	40		10.0	2		0
Orr				3 2 2 1	23		7.7	1.		0
Young				2	22		11.0	1		0
Powers				2	_ 1		0.5		1	0
Lewis-Harris W. Davis	LG			1	11		11.0	1] N	0

	SPELIAL	IEAMS	SIAII	BIILD		
PLAYER	TT	SOLO	AS	FF	FR	BK
Onwuasor, Patrick	10	8	2	1	0	0
Waller, Darren	6	6	0	0	0	0
Lewis, Kendrick	5	5	0	1	0	0
Juszczyk, Kyle	4	3	1	0	0	0
Levine Sr., Anthony	4	3	1	0	0	0
Moore, Chris	4	3	1	0	1	0
Elam, Matt	3	3	0	0	0	0
Huff, Marqueston	3	3	0	0	1	0
McClellan, Albert	3	3	0	0	0	0
Orr, Zach	3 3 2 2 2 2	3	0	0	0	0
Young, Tavon	3	3	0	0	0	0
Aiken, Kamar	2	2	0	0	0	0
Boyle, Nick	2	2	0	0	0	0
Canady, Maurice	2	2	0	0	0	0
Carter, Chris	2	2	0	0	0	0
Wright, Shareece	2	2	0	0	1	0
Correa, Kamalei	1	1	0	0	0	0
Cox, Morgan	1	1	0	0	0	0
Hester Sr., Devin	1	1	0	0	0	0
Koch, Sam	1	1	0	0	0	0
Williams, Maxx	1	1	0	0	0	0
Allen, Javorius	0	0	0	0	0	1
Guy, Lawrence	0	0	0	0	0	1
Urban, Brent	0	0	0	0	0	1
Williams, Brandon	0	_0	0	0	0	1
Totals	63	58	5	2	3	4
Defense and special t	eams statistics refle	ect press box sta	ts.			

CDECIAL TEAMS STATISTICS

RAVENS COACHES

John Harbaugh, Head Coach; Jerry Rosburg, Special Teams Coordinator/Associate Head Coach; Marty Mornhinweg, Offensive Coordinator; Dean Pees, Defensive Coordinator; Richard Angulo, Tight Ends; Juney Barnett, Assistant Strength & Conditioning; Andy Bischoff, Offensive Assistant; Randy Brown, Kicking Consultant; Juan Castillo, Offensive Line; Scott Cohen, Coaching Consultant; John Egorugwu, Staff Assistant-Defense; Joe Cullen, Defensive Line; Bobby Engram, Wide Receivers; Leslie Frazier, Secondary; Thomas Hammock, Running Backs; Chris Hewitt, Defensive Backs; Chris Horton, Assistant Special Teams; Mike Macdonald, Defensive Assistant; Don Martindale, Linebackers; Megan McLaughlin, Executive Assistant/ Football Information Manager; Torrey Myers, Staff Assistant-Offense; Dan Parsons, Assistant to the Head Coach; Bob Rogucki, Strength and Conditioning; Eugene Shen, Director of Coaching Analytics; Steve Saunders, Director of Performance & Recovery; Martin Streight, Staff Assistant-Strength and Conditioning; Lonnie Teasley, Staff Assistant-Offense/Strength and Conditioning; Craig Ver Steeg, Senior Offensive Assistant; Todd Washington, Assistant Offensive Line; Matt Weiss, Offensive Assistant; Drew Wilkins, Defensive Coaching Assistant

RAVENS HONOR ROLL

AP All-Pro:

Opponents

W. Davis

Jernigan

Wehh RAVENS

K Justin Tucker (1st Team) ILB Zachary Orr (2nd Team) G Marshal Yanda (2nd Team)

PFWA Awards:

K Justin Tucker (All-NFL)

Sporting News All-Pro:

G Marshal Yanda; K Justin Tucker

LS Morgan Cox, FB Kyle Juszczyk, ILB C.J. Mosley, K Justin

0 0

0 0 0

17**8**

18 16

Tucker, S Eric Weddle, G Marshal Yanda, C Jeremy Zuttah

AFC Players of the Week:

0.0 0.0 0.0

9.9

DE Lawrence Guy (Week 2) - Special Teams K Justin Tucker (Week 12) - Special Teams

AFC Player of the Month:

K Justin Tucker (September) - Special Teams

FedEx Air Player of the Week: QB Joe Flacco Ed Block Courage Award: S Matt Elam Ravens Roost Unsung Hero: LB Zachary Orr Ravens Roost Extra Effort: K Justin Tucker Team MVP (Baltimore Media): K Justin Tucker

USUAL STARTING LINEUPS WR C QB RB D. Pitta RUSH J. Zuttah SAM R. Wagner WILL S. Smith Sr. **RCB** Offense: Wallace Stanley M. Yanda V. Ducasse J. Flacco T. West K. Juszczyk DE MIKE LCB SS Defense: T. Jernigan L. Guy B. Williams A. McClellan C. Mosley C. Mosley T. Suggs J. Smith T. Young E. Weddle L. Webb

Positive or Even Turnover Ratio	Record
Negative Turnover Ratio	
Winning Penalty Ratio.	
Losing Penalty Ratio	
Overtime	0-0
With a 100-Yard Rusher	0-1
Without a 100-yard Rusher	
With a 100-Yard Receiver	
Without a 100-yard Receiver	
With a 300-Yard Passer	
Without a 300-Yard Passer	
When Allowing a 100-Yard Rusher	
When Not Allowing a 100-Yard Rusher	
When Allowing a 100-Yard Receiver	
When Not Allowing a 100-Yard Receiver	
When Allowing a 300-Yard Passer	
When Recording 3 or more sacks	
When Holding an Opponent Under 250 Net Yards	4-1 2 0
When Holding an Opponent Under 21 Points	7 ₋ 1
When Holding an Opponent Under 15 Points	
which flouring an opponent order to rounts	

HISTORY

RESULTS AND ATTENI WON 9, LOST 7 09/10 W 09/17 W 09/17 W 09/24 L 10/01 L 10/08 W 10/15 L 10/22 L 10/26 W 11/05 L 11/19 W 11/27 W 12/03 W 12/10 L 12/17 W 12/23 W 12/31 L TEAM STATISTICS TOTAL FIRST DOWNS Rushing Penalty 3rd Down: Made/At 3rd Down: Made/At 3rd Down Pct. 4th Down Pct. 4th Down Pct. 4th Down Pct. 70 SSESSION AVG. TOTAL NET YARDS AVg. Per Game Total Plays Total Plays AVg. Per Game Total Plays AVg. Per Game Total Rushes NET YARDS PASSING AVg. Per Game Sacked/Yards Lost Gross Yards Att./Completions Completion Pct. Had Intercepted PUNTS/AVERAGE NET PUNTING AVG. PENALTIES/YARDS FUMBLES/BALL LOST TOUCHDOWNS Rushing Passing	20- 24-1 7-4 9-2 30-1 24-27 0' 16-2: 40- 20-2: 23- 23-1 44-2: 38-3; 27-1 23-1 27-3	7 7 7 1 4 9 9 9	Cleve at Ja Pittsl at Oa Chica at Mi Mian at Te at Gr Hous Detro at Pit at Cle	cksonv burgh nnessot in nnesse een Ba ton bit tstsburg svelanch napolis nnatolis natolis 76/22 34 10/ 62 33:3:3 48:3 48:3 48:3 49:3	rille (Lond :a ee y h i s 111 168 32 23 1.16 6.2 5 6.0 6.0 6.0 6.0 6.0 6.0 6.0 6.0 6.0 6.0	lon)	OPP	55,254 70,605 54,980 71,126 54,980 76,616 66,751 70,408 67,325 70,357 70,500 60,634 70,590 70,507 ONENT 296 87 179 82/222 36.9 6/16 325.1 1045 5.0 1780 111,380 41/280 41/280 3701 69/333 58.5 22 77/44.6 77/740.2 96/807 22/12 18	RUSHING Collins Allen West Woodhead Flacco Campanaro M. Williams Wallace Mayle Rainey Mallett Moore RAVENS Opponents RECEIVING Watson Wallace Allen Maclin Woodhead Boyle Collins Campanaro Moore M. Williams Perriman Rainey Whalen Ricard Matthews West RAVENS Opponents INTERCEPTIONS Weddle Carr J. Smith Mosley Humphrey Webb Bowser Jefferson Levine Sr. RAVENS Opponents PUNTING Koch RAVENS Opponents	NO 84 85 77	YDS 3765 3765 3438	AVG 44.8 44.3 44.6	NO 21533142552112142 460435 NO 6126440338323198150544432222111112213 NET3340.32	YDS 973 591 138 56 54 42 6 4 22 -3 -9 1856 1780 YDS 522 748 250 2440 200 203 187 173 248 86 77 188 86 77 188 323 3235 3701 YDS 85 57 58 94 33 10 27 13 8 8 385 340 TB 33 31	AVG 4.6 3.9 3.5 4.0 2.8 4.0 1.0 2.8 4.0 4.1 4.1 4.1 4.1 4.1 4.1 4.1 4.1 4.1 4.1	LG 50 37 13 10 25 19 4 4 21 20 -4 -4 -4 559 LG 48t 22 13 66 57 14 45 17 14 14 12 15 16 16 17 14 14 15 16 16 16 16 16 16 16 16 16 16	TD 4 2 0 1 0 0 0 1 1 1 0 0 0 1 1 1 0 0 0 1 1 1 0 0 0 0 1 1 1 1 1 1 1 1 1 1 1 1 1
Returns SCORE BY PERIODS		1	2	3	8 4	ОТ		2 PTS	PUNT RETURNS Campanaro		0.00	RET 27	FC 18	YDS 291	AVG 10.8	LG 77t	TD
RAVENS Opponents		46 '	148 108	66 69	135 73	0		395 303	Rainey Webb			2 2	0	22 7	11.0 3.5	13 7	0
SCORING Tucker	TD F	RU 0	PA 0	RT 0	K/PAT 39/39	FG 34/37	S 0	PTS 141	Whalen RAVENS Opponents			1 32 34	1 27 18	2 322 277	2.0 10.1	2 77t	0 1 0
Allen Collins	6 6	4 6	2 0	0	55,00	0 1/01	0	36 36	Opponents KICKOFF RETURNS	S		34	18 NO	277 YDS	8.1 AVG	46 L <u>G</u>	TD
Moore Wallace	4	0	3 4	1			0	24 24	Moore Rainey				13 11	346 338	26.6 30.7	87 96t	0 1 0
Watson Maclin	4 3	0	4	0			0	24 18	Campanaro Collins Mayle				6 2 2	159 50 43	26.5 25.0 21.5	40 27 29	0
Campanaro Ricard J. Smith	2 2	0 0 0	1 2 0	1 0 2			0 0 0	12 12 12	RAVENS Opponents				34 33	936 615	27.5 18.6	96t 37	1 0
West Flacco	2	2	0	0			0	12	FIELD GOALS Tucker				1-19 0/0	20-29 7/7	30-39 11/11	40-49 11/12	50+ 5/7
Mayle Mosley	i 1	1 0	0	0 1			0	6 6	RAVENS Opponents				0/0 0/0	7/7 5/5	11/11 10/11	11/12 10/12	5/7 3/5
Rainey Weddle	1	0	0	1			0	6 6	Tucker: (25G, 25G) (55G, 48G, 46B) (300	G, 49G)(G)()(62N, (32G, 396	42G)(220 6, 23G)(53	G, 21G, 4 G, 31G,	14G)(27G, 49G)(38G,	31G, 50G)(46G, 51G)(48G, 57G 47G)(31G	, 47G) , 43G)
B. Williams M. Williams Boyle	1 1 0	0 0 0	0 1 0	1 0 0			0 0 0	6 6 2	(30G, 39G, 36G)(460 Opponents: ()(38G)(23G, 45							
RAVENS Opponents	42	14 12	20 18	8 2	39/39 27/30	34/37 28/33	0	395 303	34G, 32G)(50N)(48G 30G)(32G)	3)()(25G	, 36G, 37	G)(43N)(5	2G, 43G,	24G, 46G)(45G)(38B,	60N, 48G	i, 38G,
2-PT. CONVERSIONS: Bo						-,	-										

Mosley 1, Onwuasor 1, Pierce 1, Weddle 1, Davis 0.5, RAVENS 41, Opponents 27 TD% 3.3 12.5 0.0 3.5 3.2 2.4 0.0 0.0 2.3 **PASSING** COMP **YARDS** YDS/ATT 18 2 0 **20** 13 0 0 13 22 **LG** 66 12 22 **66** SACK/LOST **RATING** 5.72 3.50 19.00 **5.71** 64.1 56.3 100.0 80.4 103.1 118.8 **81.4** Flacco 549 3141 27/205 16 2 **567** 56 38 Mallett 9 0/0 0/0 Koch RAVENS 363 3235 27/205 Opponents 3701

West 1/1, M. Williams 1/1

FUM/LOST: Flacco 6/0, Campanaro 4/0, Collins 4/2, Jensen 1/0, Mallett 1/0, Watson 1/0,

SACKS: Suggs 11, Judon 8, Henry 3.5, Z. Smith 3.5, Bowser 3, Levine 3, Jefferson 2.5, Webb 2,

DEFENSIVE STATISTICS											
					YDS		RET.				
PLAYER	TT	SOLO	AS	SACKS	LOST	INT	YDS	PD	FF	FR	
Mosley, C.J.	132	96	36	1	13	2	94	7	3	3	
Onwuasor, Patrick	88	65	23	1	1	0	0	2	1	1	
Jefferson, Tony	79	56	23	2.5	13.5	1	13	2	1	0	
Weddle, Eric	63	49	14	1	7	6	85	8	2	1	
Judon, Matthew	58	50	8	8	70	0	0	3	2	1	
Carr, Brandon	56	50	6	0	0	4	57	12	0	0	
Pierce, Michael	49	32	17	1	5	0	0	0	0	2	
Suggs, Terrell	49	37	12	11	71.5	0	0	4	4	0	
Webb, Lardarius	37	35	2	2	13	2	10	4	1	0	
Humphrey, Marlon	34	30	4	0	0	2	33	11	0	0	
Henry, Willie	32	23	9	3.5	23	0	0	5	0	1	
Williams, Brandon	30	18	12	0	0	0	0	2	0	1	
Smith, Jimmy	28	26	2	0	0	3	58	9	0	1	
Canady, Maurice	24	19	5	0	0	0	0	1	0	0	
Smith, Za'Darius	24	15	9	3.5	22	0	0	1	1	0	
Levine Sr., Anthony	20	18	2	3	21	1	8	3	0	1	
Davis, Carl	19	12	7	0.5	7	0	0	1	0	0	
Bowser, Tyus	9	7	2	3	13	1	27	3	0	0	
Correa, Kamalei	8	6	2	0	0	0	0	1	0	0	
Williams, Tim	6	5	1	0	0	0	0	0	0	0	
Clark, Chuck	5	5	0	0	0	0	0	2	0	0	
Ricard, Patrick	5	3	2	0	0	0	0	0	0	0	
Wormley, Chris	5	5	0	0	0	0	0	0	0	0	
Kaufusi, Bronson	4	1	3	0	0	0	0	0	0	0	
Urban, Brent	4 1	3 1	1 0	0	0	0	0	1	0	0	
Hill, Jaylen			•	0	0	0	0	1	0	0	
Totals	869	667	202	41	280	22	385	83	15	12	

100	SPECIAL	TEAMS	STATI	STICS		
PLAYER	TT	SOLO	AS	FF	FR	BK
Levine Sr., Anthony	9	5	4	0	0	0
Allen, Javorius	8	7	1	0	0	0
Clark, Chuck	8	7	1	0	0	0
Mayle, Vince	8	8	0	0	0	0
Correa, Kamalei	7	4	3	0	0	0
Johnson, Steven	5	4	1	0	0	0
Matthews, Chris	4	4	0	0	0	0
Canady, Maurice	3	3	0	0	0	0
Judon, Matthew	3	1	2	0	0	0
Tucker, Justin	3	3	0	0	0	0
Bowser, Tyus	2	2	0	0	0	0
Freeny, Jonathan	2	2	0	0	0	0
Hill, Jaylen	2	1	1	0	0	0
Onwuasor, Patrick	2	2	0	0	0	0
Webb, Lardarius	2	2	0	0	0	0
Cox, Morgan	1	1	0	0	0	0
Henry, Willie	1	1	0	0	0	0
Jean-Baptiste, Stanle	ey 1	1	0	0	0	0
Kaufusi, Bronson	1	1	0	0	0	0
McRae, Tony	1	1	0	0	0	0
Moore, Chris	1	1	0	0	0	0
Jefferson, Tony	0	0	0	0	0	1
Totals	74	61	13	0	0	1

Defense and special teams statistics reflect press box stats.

RAVENS COACHES

John Harbaugh, Head Coach; Jerry Rosburg, Special Teams Coordinator/Associate Head Coach; Marty Mornhinweg, Offensive Coordinator; Dean Pees, Defensive Coordinator; Richard Angulo, John Narbaugh, Head Coach; Jerry Nosurg, Special Teams Coordinator; Near News, Conditional Place Coach; Mary Worminiweg, Oriensive Coordinator; Dean Pees, Defensive Coordinator; Defensive Coordinat Performance; Travis Switzer, Admin. Assistant-Performance; Craig Ver Steeg, Offensive Assistant/Quarterbacks; Matt Weiss, Offensive Assistant; Drew Wilkins, Asst. Defensive Line

					USUAL	. STARTIN	G LINEU	PS .			
Offense:	WR	LT	LG	C	RG	RT	TE	WR	QB	RB	OTHER
	J. Maclin	R. Stanley	J. Hurst	R. Jensen	M. Skura	A. Howard	B. Watson	M. Wallace	J. Flacco	A. Collins	M. Williams (TE)
Defense:	DT	DE	NT	SAM	MIKE	WILL	RUSH	RCB	LCB	SS	FS
	B. Williams	C. Davis	M. Pierce	M. Judon	C. Mosley	P. Onwuasor	T. Suggs	J. Smith	B. Carr	T. Jefferson	E. Weddle

RAVENS HONOR ROLL

AP All-Pro:

ILB C.J. Mosley (2nd Team) K Justin Tucker (2nd Team)

PFWA Awards:

WR/RS Michael Campanaro (All-AFC, punt returner), G/T Jermaine Eluemunor (All-Rookie Team), LB C.J. Mosley (All-AFC), K Justin Tucker (All-AFC), S Eric Weddle (All-AFC)

Pro Bowl:

ILB C.J. Mosley, OLB Terrell Suggs, S Eric Weddle

AFC Players of the Week:

P Sam Koch (Week 12 & 15) - Special Teams OLB Matthew Judon (Week 11) - Defense

AFC Player of the Month:

K Justin Tucker (November) - Special Teams

NFL Walter Payton Man of the Year Finalist: TE Benjamin Watson

Bart Starr NFL Award Winner: TE Benjamin Watson

Pepsi Rookie of the Week: OLB Tyus Bowser (Week 2)

Team MVP (Baltimore Media): OLB Terrell Suggs Media Good Guy (Baltimore Media): S Eric Weddle Ed Block Courage Award: TE Benjamin Watson Ravens Roost Unsung Hero: OLB Matthew Judon Ravens Roost Extra Effort: GM Ozzie Newsome

RAVENS SEASON TRENDS

	Record
Record	9-7
vs. AFC North	3-3
vs. AFC	7-5
vs. NFC	2-2
Home	5-3
Away	4-4
On Grass	8-6
Artificial Turf	1-1
Outdoors	9-6
Indoors	0-1
Leading at Halftime	9-0
Trailing at Halftime	0-7
Tied at Halftime	
Tied After 3 Quarters	0-0
Leading After 3 Quarters	9-1
Trailing After 3 Quarters	0-6
Decided by 7 Points or Less	2-4
Decided by 3 Points or Less	
When Scoring First	8-1
When Not Scoring First	1-6

Desition on Francisco Debia	Record
Positive or Even Turnover Ratio	
Negative Turnover Ratio	
Winning Penalty Ratio	
Losing Penalty Ratio	4-3
Overtime	
With a 100-Yard Rusher	1-1
Without a 100-Yard Rusher	8-6
With a 100-Yard Receiver	2-0
Without a 100-Yard Receiver	
With a 300-Yard Passer	0-0
Without a 300-Yard Passer	9-7
When Allowing a 100-Yard Rusher	
When Not Allowing a 100-Yard Rusher	9-4
When Allowing a 100-Yard Receiver	3-1
When Not Allowing a 100-Yard Receiver	6-6
When Allowing a 300-Yard Passer	0-1
When Not Allowing a 300-yard Passer	9-6
When Recording 3 or More Sacks	6-3
When Holding an Opponent Under 250 Net Yards	3-0
When Holding an Opponent Under 21 Points	
When Holding an Opponent Under 15 Points	5.0

482

RESULTS AND ATTEND WON 10, LOST 6, AFC 09/09 W 09/13 L 09/23 W 10/07 L 10/14 W 10/21 L 10/28 L 11/04 L 11/04 L 11/18 W 11/25 W 12/02 W 12/09 L 12/16 W 12/22 W 12/30 W TEAM STATISTICS TOTAL FIRST DOWNS Rushing Passing Passing Penalty 3rd Down: Made/Att 3rd Down Pct. 4th Down: Made/Att 3rd Down Pct. 4th Down Pc	9-1 22 22 24-2 24-2 22	CHAMP 47-3 3-34 7-14 2 0T 21-0 3-24 1-36 6-23 4-21 4-17 6-16 7 0-12 2-10 6-24	Bu at De at at Ne at Pit Cir Oa at Tar	104/2 4: 13, 5, 32: 5,9 37: 1,1 2,4 15: 3,5 22: 32/1 3,7, 556/3	city rgers NS 767 884 830 15.5 3 14.1 6.5 6.6 8.3 14.1 6.9 6.9 6.9 8.8 14.0 14.0 14.0 14.0 14.0 14.0 14.0 14.0		OPPOI	70,591 50,018 70,158 70,158 70,158 70,158 70,639 73,843 70,977 70,035 72,262 70,035 72,262 70,031 25,571 10/20 27:43 4,687 974 4,836 1,327 4,687 974 4,836 1,327 82,923 3,651 1,77,337 58,2 1,77,337 58,2 1,77,337 15,5 33 11 21 1
SCORE BY PERIODS RAVENS Opponents		1 88 66	2 108 104	3 106 53	4 87 58	OT 0 6		PTS 389 287
SCORING Tucker Collins Allen J. Brown L. Jackson Andrews Crabtree Edwards Dixon T. Young H. Hurst C. Jones Montgomery LG C. Moore Snead IV Suggs M. Williams RAVENS Opponents	TD 0 8 5 5 5 5 3 3 2 2 2 2 1 1 1 1 1 1 1 1 1 1 1 1 1 1	RU 0773055000222000011000001100001111	PA 0 1 2 5 5 0 3 3 3 0 0 0 1 1 0 0 1 1 18 21	RT 00 00 00 00 00 00 00 00 00 00 00 00 00	K/PAT 36/37 36/37 27/29	FG 35/39 35/39 20/26	\$000000000000000000 00	PTS 141 48 30 30 30 18 18 14 12 6 6 6 6 389 287

2-PT. CONVERSIONS: RAVENS 1-4, Opponents 1-4; FUM/LOST: L. Jackson 12/4, Collins 3/3, Flacco 3/1, Dixon 2/1, Grant 2/0, Montgomery (LG) 2/1, Allen 1/1, C. Jones 1/1, White 1/0 SACKS: Z. Smith 8.5, Judon 7, Suggs 7, Onwuasor 5.5, K. Young 2.5, T. Williams 2, T. Young 2, Henry 1, Jefferson 1, Levine Sr. 1, Weddle 1, B. Williams 1, Wormley 1, Team 1, Bowser 0.5, Mosley 0.5, Urban 0.5, RAVENS 43, Opponents 32

RUSHING Edwards L. Jackson Collins Dixon Montgomery LG Montgomery TM Allen Flacco C. Moore Snead IV M. Williams J. Brown Turner H. Hurst RAVENS Opponents	NO 137 147 114 60 41 15 41 19 5 1 3 3 1 1 5 47 354	YDS 718 695 411 333 188 83 110 45 17 13 8 4 4 0 2.441 1,327	AVG 5.2 4.7 3.6 5.6 4.6 5.5 2.7 2.4 13.0 2.7 1.3 4.0 0.0 4.5 3.7	LG 43 39 19 37 16 15 17 13 9 13 7 3 4 0 43 35t	TD 25 7 2 1 0 3 0 0 0 0 0 0 19 11
RECEIVING Snead IV Crabtree J. Brown Allen Andrews Montgomery Boyle C. Moore M. Williams Collins H. Hurst Dixon Edwards Turner White RAVENS Opponents INTERCEPTIONS Carr J. Smith Humphrey Onwuasor Levine Sr. Jefferson Clark Mosley T. Young RAVENS Opponents	NO 624 422 354 325 10 23 16 15 13 334 337 NO 2 2 2 1 1 1 1 1 1 1 1 1 1 1 1 1 1 1 1	YDS 651 607 715 196 552 235 65 213 196 143 105 163 51 20 17 14 4 3,708 3,651 YDS 26 4 0 0 33 16 15 55 20 33 19 65 20 33 65 20 33 65 65 65 65 65 65 65 65 65 65 65 65 65	AVG 10.5 11.2 17.0 5.6 16.2 9.4 6.5 9.3 10.3 8.9 7.0 12.5 8.5 14.0 11.1 10.8 AVG 13.0 2.0 0.3 16.0 15.0 0.0 0.0 8.3 4.3	28 27 71 74 43 14 25 25 24 32 21 13 10 4 64 64 64 64 15 5 0 0 0 3 3 3 3 3 3 3 3 3 3 3 3 3 3 3	TD 1 3 5 5 2 2 3 3 0 0 0 0 1 1 1 1 1 1 0 0 0 0 1 1 8 2 1 TD 0 0 0 0 0 0 0 0 0 0 0 0 0 0 0 0 0 0
PUNTING NO YDS AVG Koch 60 2,842 47.4 RAVENS 61 2,842 46.6 Opponents 88 3,849 43.7	NET 39.8 39.8 38.2	TB 5 5 4	IN 27 27 30	LG 65 65 64	BLK 1 1 0
PUNT RETURNS	FC 20 19 6 4 0 29 10	YDS 304 259 75 52 18 404 315	AVG 13.2 14.4 8.3 7.4 18.0 11.5 10.2	LG 70t 70t 14 51 18 70t 38	TD 1 1 0 0 0 1
KICKOFF RETURNS C. Moore Montgomery LG White Grant Snead IV C. Jones RAVENS Opponents	NO 22 10 6 2 1 1 32 32	YDS 491 210 135 56 13 12 707 745	AVG 22.3 21.0 22.5 28.0 13.0 12.0 22.1 23.3	LG 39 27 37 32 13 12 39 49	TD 0 0 0 0 0 0 0 0 0 0 0 0 0 0 0 0 0 0 0
FIELD GOALS Tucker RAVENS Opponents	1-19 0/0 0/0 0/0 0/0	20-29 12/12 12/12 5/5	30-39 9/9 9/9 10/10	40-49 9/11 9/11 4/6	50+ 5/7 5/7 1/5

Tucker: (41G,39G)(55G)(52G,43B,52G)(47G,49G,28G,31G)(44G,48B,25G,32G))(31G)()(23G,23G,37G) (28G,56G,24G)(47G,28G)(41G,21G,45G,47G)(28G)(24G,35G)(24G,53N,35G,65N,56G) (38G,35G,44G,23G)

Opponents: (52N,35G)(28G,40G)()(34G,39G)(35G,55N,37G)()(39G)(54G,44G,30G)(29G)(52N) (42G)(44G)(51N,24G,43N,35G)(21G,28G)(38G)(46N,35G)

	DEFE	NSIV	/E 5	TATI	STIC	5				
					YDS		RET.			
PLAYER	TT	SOLO	AS	SACKS	LOST	INT	YDS	PD	FF	FR
Mosley, C.J.	105	70	35	0.5	0.5	1	0	5	0	0
Jefferson, Tony	74	53	21	1	7	1	15	6	1	1
Weddle, Eric	68	54	14	1	9	0	0	3	0	0
Onwuasor, Patrick	54	35	19	5.5	43.5	1	33	3	2	0
Young, Kenny	47	37	10	2.5	5.5	0	0	1	1	0
Carr, Brandon	45	39	6	0	0	2	26	11	0	0
Smith, Za'Darius	45	26	19	8.5	61	0	0	2	1	0
Smith, Jimmy	45	34	11	0	0	2	4	9	0	0
Judon, Matthew	44	29	15	7	41	0	0	3	1	0
Humphrey, Marlon	37	31	6	0	0	2	0	15	1	0
Young, Tavon	36	34	2	2	7	1	0	5	0	2^!
Suggs, Terrell	34	25	9	7	51	0	0	6	1	1*
Williams, Brandon	34	21	13	1	8	0	0	1	0	0
Pierce, Michael	32	20	12	0	0	0	0	1	0	1
Urban, Brent	27	17	10	0.5	3.5	0	0	2	0	0
Levine Sr., Anthony	21	18	3	1	2	1	16	8	0	0
Wormley, Chris	16	13	3	1	6	0	0	5	0	0
Clark, Chuck	13	10	3	0	0	1	5	1	0	0
Williams, Tim	8	5	3	2	21	0	0	0	0	0
Bowser, Tyus	5	2	3	0.5	2	0	0	0	0	0
Ricard, Patrick	4	2	2	0	0	0	0	0	0	0
Averett, Anthony	3	3	0	0	0	0	0	2	0	0
Henry, Willie	3	2	1	1	11	0	0	0	0	0
Canady, Maurice	2	2	0	0	0	0	0	0	0	0
Jones, Cyrus	1	0	1	0	0	0	0	0	0	0
McClellan, Albert	1	1	0	0	0	0	0	0	0	0
Sieler, Zach	1	1	0	0	0	0	0	0	0	0
Team	0	0	0	1	12	0	0	0	0	0
Totals	805	584	221	43	291	12	99	89	8	5

1. 1. 1. 1.	SPECIAL	TEAMS	STATI	STICS		
PLAYER	TT	SOLO	AS	FF	FR	BK
Board, Chris	12	8	4	0	0	0
Clark, Chuck	8	6	2	0	0	0
Levine Sr., Anthony	7	5	2	0	0	0
Bowser, Tyus	6	4	2	0	0	0
Jones, Cyrus	6	5	1	0	0	0
Onwuasor, Patrick	5	2	3	0	0	0
Allen, Javorius	4	3	1	0	0	0
Moore, Chris	4	3	1	0	0	0
Young, Kenny	4	3	1	0	1	0
Canady, Maurice	3	3	0	0	0	0
Turner, De'Lance	3	2	1	0	0	0
Williams, Maxx	3	3	0	0	0	0
Averett, Anthony	2	2	0	0	0	0
McClellan, Albert	2	2	0	0	0	0
Williams, Tim	2	1	1	0	0	0
Boyle, Nick	1	1	0	0	0	0
Cox, Morgan	1	1	0	0	0	0
Koch, Sam	1	1	0	0	0	0
Montgomery, Ty	1	0	1	0	0	0
Young, Tavon	1	1	0	0	1	0
Totals	76	56	20	0	2	0

Defense and special teams statistics reflect press box stats.

*Returned 43 yards for a TD vs. Oak. (11/25)
^Returned 12 yards for a TD at Atl. (12/2)
!Returned 62 yards for a TD at LAC (12/22)

RAVENS COACHES

John Harbaugh, Head Coach; Jerry Rosburg, Special Teams Coordinator/Associate Head Coach; Don Martindale, Defensive Coordinator; Marty Mornhinweg, Offensive Coordinator; Greg Roman, Assistant Head Coach/Tight Ends; Richard Angulo, Assistant Offensive Line; Juney Barnett, Assistant Strength & Conditioning; Andy Bischoff, Offensive Assistant/TE; Randy Brown, Specialists; Joe Cullen, Defensive Line; Joe D'Alessandris, Offensive Line; Bobby Engram, Wide Receivers; Thomas Hammock, Running Backs; Chris Hewitt, Secondary; Chris Horton, Assistant Special Teams; Sterling Lucas, Quality Control-Defense; Mike Macdonald, Linebackers; Steve Saunders, Head Strength & Conditioning; James Urban, Quarterbacks; Craig Ver Steeg, Senior Offensive Assistant; Matt Weiss, Football Strategy Coordinator/WRs; Drew Wilkins, Asst. Defensive Line/OLBs

	2018 USUAL STARTING LINEUPS											
	WR	LT	LG	C	RG	RT	TE	WR	QB	RB	OTHER	
Offense:	M. Crabtree	R. Stanley	A. Lewis/J. Hurst	M. Skura	M. Yanda	O. Brown Jr.	N. Boyle	J. Brown	J. Flacco/L. Jackson	A. Collins	W. Snead IV (WR)	
	DT	DE	DT	SAM	MIKE	WILL	RUSH	RCB	LCB	SS	FS OTHER	
Defense:	B. Williams	B. Urban	C. Wormley	Z. Smith/M. Judor	n C. Mosley	P. Onwuasor	T. Suggs	M. Humphrey	B. Carr	T. Jefferson	E. Weddle T. Young (CB)	

RAVENS HONOR ROLL

AP All-Pro:

K Justin Tucker (1st Team)

LB C.J. Mosley (2nd Team), RG Marshal Yanda (2nd Team)

PFWA Awards:

LB C.J. Mosley (All-AFC), K Justin Tucker (All-NFL, All-AFC), RG Marshal Yanda (All-AFC)

Pro Bowl:

LB C.J. Mosley, DT Brandon Williams, S Eric Weddle, RG Marshal Yanda

AFC Players of the Week:

CB/RS Cyrus Jones (Week 12) - Special Teams ILB Patrick Onwuasor (Week 16) - Defense OLB Za'Darius Smith (Week 6) - Defense K Justin Tucker (Week 3 & Week 17) - Special Teams

AFC Player of the Month:

K Justin Tucker (September & November) - Special Teams

NFL Rookie of the Month: QB Lamar Jackson (December)

Ravens Walter Payton Man of the Year: CB Brandon Carr Team MVP (Baltimore Media): CB Marlon Humphrey

Media Good Guy (Baltimore Media): CB Brandon Carr

Ed Block Courage Award: RG Marshal Yanda Ravens Roost Unsung Hero: DT Michael Pierce

Ravens Roost Extra Effort: LS Morgan Cox

SEASON TRENDS

	Record
Record	10-6
vs. AFC North	3-3
vs. AFC	
vs. NFC	
Home	6-2
Away	
On Grass	
Artificial Turf	
Outdoors	
Indoors	
Leading at Halftime	
Trailing at Halftime	
Tied at Halftime	
Tied After 3 Quarters	
Leading After 3 Quarters	
Trailing After 3 Quarters	
Decided by 7 Points or Less	
Decided by 3 Points or Less	
When Scoring First	
When Not Scoring First	

INCHES	
	Record
Positive or Even Turnover Ratio	6-3
Negative Turnover Ratio	4-3
Winning Penalty Ratio	
Losing Penalty Ratio	
Overtime	
With a 100-Yard Rusher	
Without a 100-Yard Rusher	
With a 100-Yard Receiver	
Without a 100-Yard Receiver	
With a 300-Yard Passer	
Without a 300-Yard Passer	
When Allowing a 100-Yard Rusher	
When Not Allowing a 100-Yard Rusher.	10-5
When Allowing a 100-Yard Receiver	
When Not Allowing a 100-Yard Receiver	
When Allowing a 300-Yard Passer	
When Not Allowing a 300-yard Passer	
When Recording 3 or More Sacks	
When Holding an Opponent Under 250 Net Yards	
When Holding an Opponent Under 21 Points	
When Holding an Opponent Under 15 Points	6-1

2018 POSTSEASON STATISTICS

RESULTS AND ATTENDANCE WON 0, LOST 1 01/06 L	17-23	L.A	Chargers	S			70,432							NO 9 8 6	YDS 54 23 13	AVG 6.0 2.9 2.2	LG 17 5 4	TD 0 0 0
TEAM STATISTICS Total first downs			RAVEN 1			0PP	ONENT 14	RAVI	ENS onents					23 33	90 89	3.9 2.7	17 14	0
Rushing Passing Penalty 3rd Down: Made/Att 3rd Down Pct. 4th Down Pct. POSSESSION AVG. TOTAL NET YARDS Avg. Per Game			5/1 33. 2/ 100. 26:2 22	4 7 0 5 3 2 0 0 9 0			3 6/17 35.3 1/1 100.0 33:40 243 243.0	RECI Dixo Snea Andr Crab J. Br M. W	EIVING n id rews tree rown Villiams					NO 3 3 3 2 2 1 14 22	YDS 53 50 31 38 14 8 194 160	AVG 17.7 16.7 10.3 19.0 7.0 8.0 13.9 7.3	LG 39 29 13 31t 9 8 39 28	TD 0 0 0 0 2 0 0 0 2 0 0
Total Plays Avg. Per Play NET YARDS RUSHING Avg. Per Game			3. 9 90.	.0 .0			66 3.7 89 89.0	RAV	RCEPTIO ENS onents	NS				NO 0 1	YDS 0 0	AVG 0.0	LG 0	TD 0 0
Total Rushes NET YARDS PASSING Avg. Per Game Sacked/Yards Lost Gross Yards			2 13 139. 7/5 19	9 0 5 4			33 154 154.0 1/6 160	Koch RAV			NO 6 6 5	YDS 268 268 177	AVG 44.7 44.7 35.4	NET 37.0 37.0 31.4	TB 0 0 1	IN 1 1 0	LG 59 59 45	BLK 0 0 0
Att./Completions Completion Pct. Had Intercepted			29/1 48.	4 3 1			32/22 68.8 0		T RETURI	NS			RET 4	FC 1	YDS 46	AVG 11.5	LG 33	TD 0
PUNTS/AVERAGE NET PUNTING AVG. PENALTIES/YARDS FUMBLES/BALL LOST TOUCHDOWNS			6/44. 6/37. 7/4 4/	0 1 /2 2			5/35.4 5/31.4 5/35 1/1 1	Mon RAV	(OFF RET tgomery ENS onents	URNS				NO 6 6 2	YDS 106 106 78	AVG 17.7 17.7 39.0	LG 24 24 72	TD 0 0 0
Rushing Passing Returns				0 2 0			1 0 0	Tuck RAV						1-19 0/0 0/0 0/0 0/0	20-29 0/0 0/0 1/1	30-39 1/1 1/1 1/1	40-49 0/0 0/0 2/3	50+ 0/1 0/1 1/1
SCORE BY PERIODS RAVENS Opponents	1 0 6	2 0 6	3 3 0	4 14 11	OT 0 0		PTS 17 23	Tuck	er: (33G, ENS: (33G onents: (2	G.50N) 3G,40G,	34G,41E	3,47G)	0/0	1/1	1/1	2/3	1/1
SCORING TD Crabtree 2 Tucker 0 RAVENS 2 Opponents 1	RU 0 0 0 1	PA 2 0 2 0	RT 0 0 0 0	K/PAT 2/2 2/2 2/2 0/0	1/2 1/2 5/6	S 0 0 O O	PTS 12 5 17 23											
2-PT. CONVERSIONS: RAVEN SACKS: Onwuasor 1, RAVENS FUM/LOST: L. Jackson 3/1, D	3 1, Oppo		1															
L. Jackson RAVENS	TT 29 29 32	COMP 14 14 22	YARD 19 19 16)4)4	48.3 48.3 68.8	Y	DS/ATT 6.69 6.69 5.00	TD 2 2 0	TD% 6.9 6.0))	INT 1 1 0	INT ⁹ 3. 3. 0.	4 4	LG 39 39 28	SAC	7/55 7/55 7/55 1/6	R	78.8 78.8 78.8 80.2

N. St. 118	DEFE	NSIV	E 5	TATI	STIC	5				
PLAYER Mosley, C.J. Jefferson, Tony Onwasor, Patrick Smith, Jimmy Weddle, Eric Carr, Brandon Judon, Matthew Pierce, Michael Urban, Brent Williams, Brandon Wormley, Chris Young, Kenny Board, Chris Humphrey, Marlon Smith, Za'Darius	TT 12 8 7 7 7 5 4 2 2 2 2 1 1 1 1 1	NSIV SOLO 6 5 6 7 7 4 3 1 1 1 2 2 1 1 1	AS 6 3 1 0 0 1 1 1 1 1 0 0 0 0 0 0 0 0 0 0 0	SACKS 0 1 0 0 0 0 0 0 0 0 0 0 0 0 0 0 0 0 0	YDS LOST 0 0 0 0 0 0 0 0 0 0 0 0 0 0 0 0 0 0 0	INT 0 0 0 0 0 0 0 0 0 0 0 0 0 0 0 0 0 0 0	RET. YDS 0 0 0 0 0 0 0 0 0 0 0 0 0 0 0 0 0 0 0	PD 0 0 0 0 0 0 0 0 0 0 0 0 0 0 0 0 0 0 0	FF 0 0 1 0 0 0 0 0 0 0 0 0 0 0 0 0 0 0 0	FR 1 0 0 0 0 0 0 0 0 0 0 0 0 0 0 0 0 0 0
Suggs, Terrell Totals	1 64	1 49	0 15	0 1	0 6	0 0	0 0	0 1	0 1	0 1

	SPECIAL	TEAMS	STATIS	TICS		
PLAYER	тт	SOLO	AS	FF	FR	ВК
Moore, Chris	2	2	0	0	0	0
Averett, Anthony	1	1	0	0	0	0
Canady, Maurice	1	1	0	0	0	0
Levine Sr., Anthony	1	0	1	0	0	0
Koch, Sam	1	0	1	0	0	0
Smith, Za'Darius	0	0	0	0	0	1
Totals	6	4	2	Π	n	1

Defensive and special teams statistics reflect press box stats.

10/06 W 10/13 W			23-1		Ći	Pittsbur ncinnati	gh	70	1,037),051
10/20 W 11/03 W			30-1 37-2			Seattle w Engla	nd),012 1,157
11/10 W 11/17 W			49-1 41-7	-	at	Cincinna ouston		45	5,918),731
11/25 W			45-6 20-1	5	at	L.A. Ran n Franci		72	,409
12/08 W			24-1	17	at	Buffalo	500	69	,029),134
12/12 W 12/22 W			42-2 31-1			Y. Jets Clevelar	nd),545 7,431
12/29 W Team Statistics			28-1	10	Pit	tsburgh	BAL	70	0,695 OPP .
FIRST DOWNS							386		276
Rushing Passing							188 171		74 163
Penalty Third Down-Made/Att						88/	27 187	7	39 72/194
Third Down Efficiency						47	7.1%	,	37.1%
Fourth Down-Made/Att Fourth Down Efficiency						70	7/24).8%		6/18 33.3%
TOTAL NET YARDS Avg. Per Game							521 07.6		4,809 300.6
Total Plays Avg. Per Play						1,	064 6.1		921 5.2
NET YARDS RUSHING							296 06.0		1,494 93.4
Avg. Per Game Total Rushes						20	596		340
Avg. Per Rush NET YARDS PASSING						3,	5.5 225		4.4 3,315
Avg. Per Game Sacked/Yards Lost							01.6 125	9	207.2
Gross Yards						3,	350		3,583
Attempts/Completions Pct. of Completion						440/ 65	5.7%	54	14/318 58.5%
Had Intercepted PUNTS/AVERAGE						40/4	8 16.4	64	13 4/46.7
Net Punting Average PUNT RETURN/AVG.							39.8 /8.2		42.3 15/9.5
KICKOFF RETURN/AVG.	•					27/1	8.3		8/21.5
INTERCEPTION RETURN/AVO PENALTIES/YARDS	J.					13/1 109/	867	9	8/3.9 7/795
FUMBLES/BALL LOST Touchdowns						1	18/7 64		22/12 29
Rushing Passing							21 37		12 15
Returns						-	6		2
	TT.						7/59 2/5		21/24 3/5
TWO POINT CONVERSION/A							3/29 1:37		27/31 25:23
EXTRA POINTS/ATTEMPTS TWO POINT CONVERSION/A' FIELD GOALS/ATTEMPTS AVG. TIME OF POSSESSION					00	0.4		OT 3	PTS 531
TWO POINT CONVERSION/A FIELD GOALS/ATTEMPTS AVG. TIME OF POSSESSION * SCORE BY PERIODS		Q1	Q2		106	Q4 138		J	001
TWO POINT CONVERSION/A FIELD GOALS/ATTEMPTS AVG. TIME OF POSSESSION * SCORE BY PERIODS TEAM OPPONENTS		128 31	156 123		106 50	138 78		0	
TWO POINT CONVERSION/A FIELD GOALS/ATTEMPTS AVG. TIME OF POSSESSION * SCORE BY PERIODS TEAM OPPONENTS SCORING	TD	128	156 123 PA	RT 0	106 50 K-PAT	138 78 FG	2PT 0	0 S 0	PTS
TWO POINT CONVERSION/A FIELD GOALS/ATTEMPTS AVG. TIME OF POSSESSION SCORE BY PERIODS TEAM DPPONENTS SCORING J. Tucker M. Ingram II	0 15	128 31 RU 0 10	156 123 PA 0 5	0 0	106 50 K-PAT 57/59 0/0	138 78 FG 28/29 0/0	0 2	S 0 0	PTS 141 94
TWO POINT CONVERSION/A FIELD GOALS/ATTEMPTS AVG. TIME OF POSSESSION * SCORE BY PERIODS TEAM OPPONENTS SCORING J. Tucker M. Ingram II M. Andrews M. Brown	0 15 10 7	128 31 RU 0 10 0	156 123 PA 0 5 10 7	0 0 0 0	106 50 K-PAT 57/59 0/0 0/0	138 78 FG 28/29 0/0 0/0 0/0	0 2 0 0	0 0 0 0	PTS 141 94 60 42
TWO POINT CONVERSION/A FIELD GOALS/ATTEMPTS AVG. TIME OF POSSESSION * SCORE BY PERIODS FEAM DPPONENTS SCORING J. Tucker M. Ingram II M. Andrews M. Brown L. Jackson W. Snead IV	0 15 10 7 7 5	128 31 0 10 0 7 0	156 123 PA 0 5 10 7 0 5	0 0 0 0 0	106 50 K-PAT 57/59 0/0 0/0 0/0 0/0	138 78 FG 28/29 0/0 0/0 0/0 0/0 0/0	0 2 0 0 0 0	0 0 0 0 0	PTS 141 94 60 42 42
TWO POINT CONVERSION/A FIELD GOALS/ATTEMPTS AVG. TIME OF POSSESSION * SCORE BY PERIODS TEAM DPPONENTS SCORING J. Tucker M. Ingram II M. Andrews M. Brown L. Jackson W. Snead IV M. Boykin	0 15 10 7 7	128 31 RU 0 10 0 0 7	156 123 PA 0 5 10 7	0 0 0 0	106 50 K-PAT 57/59 0/0 0/0 0/0	138 78 FG 28/29 0/0 0/0 0/0 0/0	0 2 0 0 0	0 0 0 0 0	PTS 141 94 60 42 42 30 18
TWO POINT CONVERSION/A FIELD GOALS/ATTEMPTS AVG. TIME OF POSSESSION * SCORE BY PERIODS FEAM OPPONENTS SCORING J. Tucker M. Ingram II M. Andrews M. Brown L. Jackson W. Snead IV M. Boykin N. Boyle G. Edwards	0 15 10 7 7 5 3 2	128 31 RU 0 10 0 7 0 0 0	156 123 PA 0 5 10 7 0 5 3 2	0 0 0 0 0 0	106 50 K-PAT 57/59 0/0 0/0 0/0 0/0 0/0 0/0 0/0	138 78 FG 28/29 0/0 0/0 0/0 0/0 0/0 0/0 0/0	0 2 0 0 0 0 0 0	S 0 0 0 0 0 0	PTS 141 94 60 42 42 30 18 12
TWO POINT CONVERSION/A FILE GOALS/ATTEMPTS AVG. TIME OF POSSESSION SCORE BY PERIODS TEAM OPPONENTS SCORING J. Tucker M. Ingram II M. Andrews M. Brown L. Jackson W. Snead IV M. Boyle S. Edwards J. Hill M. Humphrey	0 15 10 7 7 5 3 2 2 2	128 31 RU 0 10 0 0 7 0 0 0 0 2 2	156 123 PA 0 5 10 7 0 5 3 2 0 0	0 0 0 0 0 0 0 0	106 50 K-PAT 57/59 0/0 0/0 0/0 0/0 0/0 0/0 0/0 0/0	138 78 FG 28/29 0/0 0/0 0/0 0/0 0/0 0/0 0/0 0/0 0/0	0 2 0 0 0 0 0 0	S 0 0 0 0 0 0 0	PTS 141 94 60 42 42 30 18 12 12
TWO POINT CONVERSION/A FIELD GOALS/ATTEMPTS AVG. TIME OF POSSESSION SCORE BY PERIODS TEAM DPPONENTS SCORING J. Tucker M. Ingram II M. Andrews M. Brown L. Jackson W. Snead IV M. Boykin N. Boyle G. Edwards J. Hill M. Humphrey H. Hurst	0 15 10 7 5 3 2 2 2 2 2	128 31 RU 0 10 0 0 7 0 0 0	156 123 PA 0 5 10 7 0 5 3 2 0 0	0 0 0 0 0 0	106 50 K-PAT 57/59 0/0 0/0 0/0 0/0 0/0 0/0 0/0	138 78 FG 28/29 0/0 0/0 0/0 0/0 0/0 0/0 0/0 0/0	0 2 0 0 0 0 0	S 0 0 0 0 0 0	PTS 141 94 60 42 30 18 12 12 12
TWO POINT CONVERSION/A FILE GOALS/ATTEMPTS AVG. TIME OF POSSESSION * SCORE BY PERIODS TEAM OPPONENTS SCORING J. Tucker M. Ingram II M. Andrews M. Brown L. Jackson W. Snead IV M. Boykin N. Boyle G. Edwards J. Hill M. Humphrey H. Hurst M. Peters S. Roberts	0 15 10 7 5 3 2 2 2 2 2 2 2	128 31 0 10 0 7 0 0 2 2 2 0 0	156 123 PA 0 5 10 7 0 5 3 2 0 0 0 0 2	0 0 0 0 0 0 0 0 0 2 0 2	106 50 K-PAT 57/59 0/0 0/0 0/0 0/0 0/0 0/0 0/0 0/0 0/0	138 78 FG 28/29 0/0 0/0 0/0 0/0 0/0 0/0 0/0 0/0 0/0 0/	0 2 0 0 0 0 0 0 0 0	S 0 0 0 0 0 0 0 0 0	PTS 141 94 60 42 42 30 18 12 12 12 12 12
TWO POINT CONVERSION/A FIELD GOALS/ATTEMPTS AVG. TIME OF POSSESSION * SCORE BY PERIODS TEAM OPPONENTS SCORING J. Tucker M. Ingram II	0 15 10 7 5 3 2 2 2 2 2	128 31 0 10 0 7 0 0 2 2 0 0	156 123 PA 0 5 10 7 0 5 3 2 0 0 0 2	0 0 0 0 0 0 0 0 0	106 50 K-PAT 57/59 0/0 0/0 0/0 0/0 0/0 0/0 0/0 0/0 0/0	138 78 FG 28/29 0/0 0/0 0/0 0/0 0/0 0/0 0/0 0/0 0/0 0/	0 2 0 0 0 0 0 0 0	S 0 0 0 0 0 0 0 0 0	282 PTS 141 94 60 42 30 18 12 12 12 12 12 66

* RUSHING	NO.	YDS		AVG	LONG	TD
L. Jackson	176	1,206		6.9	47t	7
M. Ingram II	202	1,018		5.0	53	10
G. Edwards	133	711		5.3	63t	2
J. Hill	58	225		3.9	18t	2
R. Griffin III	20	70		3.5	16	0
A. Levine Sr.	2	62		31.0	60	0
W. Snead IV	2	2		1.0	2	0
D. Thomas	1	1		1.0	1	0
T. McSorley	1	1		1.0	1	0
C. Moore	1	2 206		0.0	0	0
TEAM OPPONENTS	596 340	3,296 1,494		5.5 4.4	63t 88t	21 12
* RECEIVING	TAR	NO.	YDS	AVG	LONG	TD
M. Andrews	98	64	852	13.3	51	10
M. Brown	71	46	584	12.7	83t	7
N. Boyle	43	31	321	10.4	35	2
W. Snead IV	46	31	339	10.9	50t	5
H. Hurst	39	30	349	11.6	61t	5 2 5 2 3
M. Ingram II	29	26	247	9.5	25t	5
S. Roberts	35	21	271	12.9	33t	2
M. Boykin	22 15	13	198	15.2	50 14	
J. Hill P. Ricard	11	8 8	70 47	8.8 5.9	14	0 1
G. Edwards	7	o 7	47	6.4	10	0
C. Moore	5	3	21	7.0	13	0
J. Scott	3	1	6	6.0	6	0
TEAM	424		3,350	11.6	83t	37
OPPONENTS	515	318	3,583	11.3	83t	15
* INTERCEPTIONS	NO.	YDS		AVG	LONG	TD
M. Peters	3	178		59.3	89t	2
M. Humphrey E. Thomas III	3 2	14 38		4.7 19.0	14 24	0
	2	7		3.5	6	0
J. Bynes C. Clark	1	12		12.0	12	0
J. Smith	1	7		7.0	7	0
M. Canady	i	3		3.0	3	0
TEAM	13	259		19.9	89t	2
OPPONENTS	8	31		3.9	20	0
* OFFENSIVE FUMBLES	8	FUM	L	LST	REC	TD
* OFFENSIVE FUMBLES L. Jackson	8	FUM 9	l	LST 2	REC 4	TD 0
* OFFENSIVE FUMBLES L. Jackson M. Ingram II	8	FUM 9 2	I	2 2	REC 4 2	TD 0 0
* OFFENSIVE FUMBLES L. Jackson M. Ingram II G. Edwards	8	FUM 9 2 2	ı	2 2 1	REC 4 2 1	TD 0 0
* OFFENSIVE FUMBLES L. Jackson M. Ingram II G. Edwards C. Jones	8	FUM 9 2 2 1	l	2 2 1 1	REC 4 2 1 0	0 0 0 0
* OFFENSIVE FUMBLES L. Jackson M. Ingram II G. Edwards C. Jones M. Andrews	8	FUM 9 2 2 1 2	<u>l</u>	2 2 1 1	REC 4 2 1 0 1	0 0 0 0
*OFFENSIVE FUMBLES L. Jackson M. Ingram II G. Edwards C. Jones M. Andrews D. Thomas	8	FUM 9 2 2 1 2	I	2 2 1 1 1 0	REC 4 2 1 0 1 1 1	TD 0 0 0 0 0
* OFFENSIVE FUMBLES L. Jackson M. Ingram II G. Edwards C. Jones M. Andrews D. Thomas M. Skura	8	FUM 9 2 2 1 2 1 1	I	2 2 1 1 1 0 0	REC 4 2 1 0 1 1 0	TD 0 0 0 0 0
* OFFENSIVE FUMBLES L. Jackson M. Ingram II G. Edwards C. Jones M. Andrews D. Thomas M. Skura M. Yanda	8	FUM 9 2 2 1 2 1 0	I	2 2 1 1 1 0 0	REC 4 2 1 0 1 1 1 1 1 1 1 1 1 1 1 1 1 1 1 1 1	TD 0 0 0 0 0 0
* OFFENSIVE FUMBLES L. Jackson M. Ingram II G. Edwards C. Jones M. Andrews D. Thomas M. Skura	8	FUM 9 2 2 1 2 1 1	ı	2 2 1 1 1 0 0	REC 4 2 1 0 1 1 0	TD 0 0 0 0 0
* OFFENSIVE FUMBLES L. Jackson M. Ingram II G. Edwards C. Jones M. Andrews D. Thomas M. Skura M. Yanda TEAM	NO. YDS	FUM 9 2 2 1 2 1 1 0 18	NET	2 2 1 1 1 1 0 0 0	REC 4 2 1 0 1 1 1 10	TD 0 0 0 0 0 0 0 0
* OFFENSIVE FUMBLES L. Jackson M. Ingram II G. Edwards C. Jones M. Andrews D. Thomas M. Skura M. Yanda TEAM OPPONENTS * PUNTING S. Koch	NO. YDS 40 1,855	FUM 9 2 2 1 1 2 1 1 0 18 22 AVG 46.4	NET 39.8	2 2 2 1 1 1 0 0 0 7 12 TB 4	REC 4 2 1 0 1 1 0 1 1 1 5 IN LG 21 62	TD 00 00 00 00 00 00 00 00 00 00 00 00 00
* OFFENSIVE FUMBLES L. Jackson M. Ingram II G. Edwards C. Jones M. Andrews D. Thomas M. Skura M. Yanda TEAM OPPONENTS * PUNTING S. Koch TEAM	NO. YDS 40 1,855 40 1,855	FUM 9 2 2 1 1 0 18 22 AVG 46.4	NET 39.8 39.8	2 2 2 1 1 1 0 0 0 7 12 TB 4	REC 4 2 1 0 1 1 1 0 1 1 5 IN LG 21 62 21 62	TD 00 00 00 00 00 00 00 00 00 00 00 00 00
* OFFENSIVE FUMBLES L. Jackson M. Ingram II G. Edwards C. Jones M. Andrews D. Thomas M. Skura M. Yanda TEAM OPPONENTS * PUNTING S. Koch TEAM OPPONENTS	NO. YDS 40 1,855 40 2,990	FUM 9 2 2 1 1 2 1 1 0 18 22 AVG 46.4 46.7	NET 39.8 39.8 42.3	2 2 1 1 1 1 0 0 0 7 12 TB 4 4	REC 4 2 1 0 1 1 1 0 1 1 5 IN LG 21 62 21 62 22 67	TD 00 00 00 00 00 00 00 00 00 00 00 11 10
* OFFENSIVE FUMBLES L. Jackson M. Ingram II G. Edwards C. Jones M. Andrews D. Thomas M. Skura M. Yanda TEAM OPPONENTS * PUNTING S. Koch TEAM OPPONENTS * PUNT RETURNS	NO. YDS 40 1,855 40 1,855 64 2,990 RET	FUM 9 2 2 1 1 2 1 1 0 18 22 AVG 46.4 46.7 FC	NET 39.8 39.8 42.3 YDS	2 2 1 1 1 1 0 0 0 0 7 12 TB 4 4 4 AVG	REC 4 2 1 0 1 1 1 1 0 5 IN LG 21 62 21 62 22 67 LONG	TD 00 00 00 00 00 00 00 00 00 00 TD
* OFFENSIVE FUMBLES L. Jackson M. Ingram II G. Edwards C. Jones M. Andrews D. Thomas M. Skura M. Yanda TEAM OPPONENTS * PUNTING S. Koch TEAM OPPONENTS * YENTING S. KOCH TEAM OPPONENTS * YENTING C. JONES	NO. YDS 40 1,855 40 2,990	FUM 9 2 2 1 1 2 1 1 0 18 22 AVG 46.4 46.7	NET 39.8 39.8 42.3	2 2 2 1 1 1 0 0 0 0 7 12 TB 4 4 4 4 4 4 9.4	REC 4 2 1 0 1 1 1 0 1 1 5 IN LG 21 62 21 62 22 67	TD 00 00 00 00 00 00 00 00 00 00 00 11 10
* OFFENSIVE FUMBLES L. Jackson M. Ingram II G. Edwards C. Jones M. Andrews D. Thomas M. Skura M. Yanda TEAM OPPONENTS * PUNTING S. Koch TEAM OPPONENTS * PUNT RETURNS C. Jones D. Thomas TEAM TEAM TEAM TEAM TEAM TEAM TEAM TEAM	NO. YDS 40 1,855 40 1,855 64 2,990 RET 12	FUM 9 2 1 1 2 1 1 0 18 22 AVG 46.4 46.7 FC	NET 39.8 39.8 42.3 YDS	2 2 1 1 1 1 0 0 0 0 7 12 TB 4 4 4 4 4 7.2 8.2	REC 4 2 1 0 1 1 1 0 1 1 5 IN LG 21 62 22 66 22 22 67 LONG	TD 00 00 00 00 00 00 00 00 00 00 TD 00
* OFFENSIVE FUMBLES L. Jackson M. Ingram II G. Edwards C. Jones M. Andrews D. Thomas M. Skura M. Yanda TEAM OPPONENTS * PUNTING S. Koch TEAM OPPONENTS * PUNT RETURNS C. Jones D. Thomas	NO. YDS 40 1,855 40 1,855 64 2,990 RET 12 13	FUM 9 2 2 1 1 2 1 1 0 18 22 AVG 46.4 46.7 FC 10 7	NET 39.8 39.8 42.3 YDS 113 93	2 2 2 1 1 1 1 1 0 0 0 0 7 12 TB 4 4 4 4 4 4 7.2	REC 4 2 1 0 1 1 0 1 1 5 IN LG 21 62 21 62 22 67 LONG 25 20	TD 00 00 00 00 00 00 00 00 00 00 00 00 00
* OFFENSIVE FUMBLES L. Jackson M. Ingram II G. Edwards C. Jones M. Andrews D. Thomas M. Skura M. Yanda TEAM OPPONENTS * PUNTING S. Koch TEAM OPPONENTS * PUNTINS C. Jones D. Thomas TEAM OPPONENTS * KOCH TEAM OPPONENTS	NO. YDS 40 1,855 40 1,855 64 2,990 RET 12 13 25 15 NO.	FUM 9 2 1 1 2 1 1 0 18 22 AVG 46.4 46.7 FC 10 7 17 10 YDS	NET 39.8 39.8 42.3 YDS 113 93 206	2 2 1 1 1 0 0 7 12 TB 4 4 4 7.2 8.2 9.4 7.2	REC 4 2 1 0 1 1 0 1 1 5 IN LG 21 62 21 62 22 67 LONG 25 20 25 21 LONG	TD T
* OFFENSIVE FUMBLES L. Jackson M. Ingram II G. Edwards C. Jones M. Andrews D. Thomas M. Skura M. Yanda TEAM OPPONENTS * PUNTING S. Koch TEAM OPPONENTS * PUNT RETURNS C. Jones D. Thomas TEAM OPPONENTS * KUCKOFF RETURNS J. Hill	NO. YDS 40 1,855 40 1,855 64 2,990 RET 12 13 25 15 NO.	FUM 9 2 1 1 2 1 1 0 18 22 AVG 46.4 46.7 FC 10 7 17 10 YDS 227	NET 39.8 39.8 42.3 YDS 113 93 206	2 2 1 1 1 1 0 0 0 0 7 12 TB 4 4 4 4 AVG 9.4 7.2 8.2 9.5 AVG 18.9	REC 4 2 1 0 1 1 0 1 1 1 0 5 IN LG 21 62 22 67 LONG 25 20 25 46	TD 0 0 0 0 0 0 0 0 0 0 0 0 0 0 0 0 0 0 0
* OFFENSIVE FUMBLES L. Jackson M. Ingram II G. Edwards C. Jones M. Andrews D. Thomas M. Skura M. Yanda TEAM OPPONENTS * PUNTING S. Koch TEAM OPPONENTS * PUNT RETURNS C. Jones D. Thomas TEAM OPPONENTS * KICKOFF RETURNS J. Hill D. Thomas	NO. YDS 40 1,855 40 1,855 64 2,990 RET 12 13 25 15 NO. 12 10	FUM 9 2 2 1 1 2 1 1 0 18 22 AVG 46.4 46.7 FC 10 7 17 10 YDS 227 166	NET 39.8 39.8 42.3 YDS 113 93 206	2 2 2 1 1 1 1 1 0 0 0 0 7 7 12 TB 4 4 4 4 AVG 9.4 7.2 8.2 9.5 AVG 18.9 16.6	REC 4 2 1 0 1 1 1 0 1 1 5 IN LG 21 62 21 62 22 67 LONG 25 21 LONG 46 31	TD 0 0 0 0 0 0 0 0 0 0 0 0 0 0 0 0 0 0 0
* OFFENSIVE FUMBLES L. Jackson M. Ingram II G. Edwards C. Jones M. Andrews D. Thomas M. Skura M. Yanda TEAM OPPONENTS * PUNTING S. Koch TEAM OPPONENTS * PUNT RETURNS C. Jones D. Thomas TEAM OPPONENTS * KICKOFF RETURNS J. Hill D. Thomas C. Moore	NO. YDS 40 1,855 40 1,855 64 2,990 RET 12 13 25 15 NO. 12 10 4	FUM 9 2 1 1 2 1 1 0 18 22 AVG 46.4 46.7 FC 10 7 17 10 YDS 227 1666 81	NET 39.8 39.8 42.3 YDS 113 93 206	2 2 2 1 1 1 1 0 0 0 0 7 12 TB 4 4 4 4 AVG 9.4 7.2 9.5 AVG 18.9 16.6 20.3	REC 4 2 1 0 1 1 10 5 IN LG 21 62 21 62 22 67 LONG 25 21 LONG 46 31 26	TD 00 00 00 00 00 00 00 00 00 00 00 00 00
*OFFENSIVE FUMBLES L. Jackson M. Ingram II G. Edwards C. Jones M. Andrews D. Thomas M. Skura M. Yanda TEAM OPPONENTS *PUNTING S. Koch TEAM OPPONENTS *PUNTRETURNS C. Jones D. Thomas TEAM OPPONENTS *VINT RETURNS C. Jones D. Thomas TEAM OPPONENTS *KICKOFF RETURNS J. Hill D. Thomas C. Moore W. Snead IV	NO. YDS 40 1,855 40 1,855 64 2,990 RET 12 13 25 15 NO. 12 10 4 1	FUM 9 2 1 1 2 1 1 0 18 8 22 AVG 46.4 46.7 FC 10 7 17 10 YDS 227 166 811 19	NET 39.8 39.8 42.3 YDS 113 93 206	2 2 2 1 1 1 1 0 0 0 0 7 12 TB 4 4 4 4 4 7.2 8.2 9.5 AVG 18.9 16.6 20.3 19.0	REC	TD 0 0 0 0 0 0 0 0 0 0 0 0 0 0 0 0 0 0 0
* OFFENSIVE FUMBLES L. Jackson M. Ingram II G. Edwards C. Jones M. Andrews D. Thomas M. Skura M. Yanda TEAM OPPONENTS * PUNTING S. Koch TEAM OPPONENTS * PUNT RETURNS C. Jones D. Thomas TEAM OPPONENTS * KICKOFF RETURNS J. Hill D. Thomas C. Moore	NO. YDS 40 1,855 40 1,855 64 2,990 RET 12 13 25 15 NO. 12 10 4 1	FUM 9 2 1 1 2 1 1 0 18 22 AVG 46.4 46.7 FC 10 7 17 10 YDS 227 1666 81 19 493	NET 39.8 39.8 42.3 YDS 113 93 206	2 2 2 1 1 1 1 1 0 0 0 0 7 12 TB 4 4 4 4 AVG 9.4 7.2 8.2 9.5 AVG 18.9 16.6 20.3 19.0 18.3	REC 4 2 1 0 1 1 1 0 1 1 10 5 IN	TD 0 0 0 0 0 0 0 0 0 0 0 0 0 0 0 0 0 0 0
* OFFENSIVE FUMBLES L. Jackson M. Ingram II G. Edwards C. Jones M. Andrews D. Thomas M. Skura M. Yanda TEAM OPPONENTS * PUNTING S. Koch TEAM OPPONENTS * PUNT RETURNS C. Jones D. Thomas TEAM OPPONENTS * HOME SET OF THE SE	NO. YDS 40 1,855 40 1,855 64 2,990 RET 12 13 25 15 NO. 12 10 4 1	FUM 9 2 1 1 2 1 1 0 18 8 22 AVG 46.4 46.7 FC 10 7 17 10 YDS 227 166 811 19	NET 39.8 39.8 42.3 YDS 113 93 206 143	2 2 2 1 1 1 1 0 0 0 0 7 12 TB 4 4 4 4 4 7.2 8.2 9.5 AVG 18.9 16.6 20.3 19.0	REC	TD 0 0 0 0 0 0 0 0 0 0 0 0 0 0 0 0 0 0 0
* OFFENSIVE FUMBLES L. Jackson M. Ingram II G. Edwards C. Jones M. Andrews D. Thomas M. Skura M. Yanda TEAM OPPONENTS * PUNTING S. Koch TEAM OPPONENTS * PUNT RETURNS C. Jones D. Thomas TEAM OPPONENTS * KICKOFF RETURNS J. Hill D. Thomas C. Moore W. Snead IV TEAM OPPONENTS * FIELD GOALS J. Tucker	NO. YDS 40 1,855 40 1,855 64 2,990 RET 12 13 25 15 NO. 12 10 4 1 27 48 1-19 0/0	FUM 9 2 1 1 2 1 1 0 18 82 AVG 46.4 46.7 FC 10 7 17 10 YDS 227 166 81 19 493 1,030 20-29 8/8	NET 39.8 39.8 42.3 YDS 113 93 206 143	2 2 2 1 1 1 1 1 0 0 0 0 0 7 12 TB 4 4 4 4 4 7.2 8.2 9.5 AVG 18.9 16.6 20.3 19.0 18.3 21.5 30-39 9/9	REC 4 2 1 0 1 1 0 1 1 1 0 5 IN	TD 00 00 00 00 00 00 00 00 00 00 00 00 00
* OFFENSIVE FUMBLES L. Jackson M. Ingram II G. Edwards C. Jones M. Andrews D. Thomas M. Skura M. Yanda TEAM OPPONENTS * PUNTING S. Koch TEAM OPPONENTS * PUNT RETURNS C. Jones D. Thomas TEAM OPPONENTS * HILL * FUNT RETURNS C. Jones D. Thomas TEAM OPPONENTS * KICKOFF RETURNS J. Hill D. Thomas C. Moore W. Snead IV TEAM OPPONENTS * FIELD GOALS J. Tucker TEAM	NO. YDS 40 1,855 40 1,855 64 2,990 RET 12 13 25 15 NO. 12 10 4 1 27 48 1-19 0/0 0/0	FUM 9 2 1 1 2 1 1 0 18 22 AVG 46.4 46.4 46.7 FC 10 7 17 10 YDS 227 166 81 19 493 1,030 20-29 8/8 8/8	NET 39.8 39.8 42.3 YDS 113 93 206 143	2 2 2 1 1 1 1 1 0 0 0 0 0 7 12 TB 4 4 4 4 7.2 8.2 9.5 AVG 18.9 16.6 20.3 19.0 18.3 21.5 30-39 9/9 9/9	REC 4 2 1 0 1 1 1 0 1 1 1 0 5 IN	TD 00 00 00 00 00 00 00 00 00 00 00 00 00
* OFFENSIVE FUMBLES L. Jackson M. Ingram II G. Edwards C. Jones M. Andrews D. Thomas M. Skura M. Yanda TEAM OPPONENTS * PUNTING S. Koch TEAM OPPONENTS * PUNT RETURNS C. Jones D. Thomas TEAM OPPONENTS * KICKOFF RETURNS J. Hill D. Thomas C. Moore W. Snead IV TEAM OPPONENTS * FIELD GOALS J. Tucker	NO. YDS 40 1,855 40 1,855 64 2,990 RET 12 13 25 15 NO. 12 10 4 1 27 48 1-19 0/0 0/0 1/1	FUM 9 2 1 1 2 1 1 0 18 22 AVG 46.4 46.7 FC 10 7 17 10 YDS 227 166 81 19 493 1,030 20-29 8/8 8/8 8/8	NET 39.8 39.8 42.3 YDS 206 143	2 2 2 1 1 1 1 1 0 0 0 0 0 7 12 TB 4 4 4 4 4 7.2 8.2 9.5 AVG 18.9 16.6 6 20.3 19.0 18.3 21.5 30-39 9/9 9/9 9/9	REC 4 2 1 0 1 1 1 0 1 1 10 5 IN	TD 0 0 0 0 0 0 0 0 0 0 0 0 0 0 0 0 0 0 0

J. Tucker: (34G) (33G, 28G, 51G) (39G) (41G) (27G, 26G, 48G, 46G) (40G, 49G, 21G) (25G, 28G, 22G) (39G) (-) (43RU, 34G, 46G) (34G) (30G, 49G) (36G) (-) (31G) (45G, 22G, 42G, 47G) OPP: (54G) (22E, 21G, 21G) (42G, 36G) (24G, 43G) (41G, 29G, 33G) (22G) (34G, 31G, 53WR, 35G) (22G, 19G) (42G, 39G) (43WR) (32G, 46G) (51B, 32G) (36G, 47G, 48G) (49B) (47G) (26G)

2-Pt Conv: M. Ingram II 2, L. Jackson 0, **TM** 2-5, **OPP** 3-5

SACKS: M. Judon 9.5. T. Bowser 5.0, P. McPhee 3.0, P. Onwuasor 3.0, J. Ferguson 2.5, B. Carr 2.0, E. Thomas III 2.0, L. Fort 2.0, C. Wormley 1.5, J. Smith 1.0, J. Bynes 1.0, J. Ward 1.0, P. Ricard 1.0, C. Clark 1.0, B. Williams 1.0, M. Pierce 0.5, TM 37.0, OPP 28.0

* PASSING	ATT	CMP	YDS	CMP%	YDS/ATT	TD	TD%	INT	INT%	LONG	SACK/LOST	RATING
L. Jackson	401	265	3,127	66.1	7.8	36	9.0	6	1.5	83t	23/106	113.3
R. Griffin III	38	23	225	60.5	5.9	1	2.6	2	5.3	39	5/19	64.0
S. Koch	1	1	-2	100.0	-2.0	0	0.0	0	0.0	-2	0/0	79.2
TEAM	440	289	3,350	65.7	7.6	37	8.4	8	1.8	83t	28/125	109.0
OPPONENTS	544	318	3,583	58.5	6.6	15	2.8	13	2.4	83t	37/268	77.5

				(THROUGH V						
PLAYER	TOTAL	TKL.	ASST	TFL	SACKS/YDS.	QBH	FR	FF	INT./YDS.	PD
Clark, Chuck	68	43	25	2	1.0/8.0	3	0	2	1/12	9
Humphrey, Marlon	65	53	12	4	0.0/0.0	1	3	2	3/14	14
Onwuasor, Patrick	61	45	16	5	3.0/23.0	6	0	1	0/0	1
Judon, Matthew	54	43	11	14	9.5/85.5	33	0	4	0/0	0
Carr, Brandon	49	41	8	4	2.0/14.0	7	0	0	0/0	6
Thomas III, Earl	49	32	17	2	2.0/12.0	6	1	1	2/38	4
Bynes, Josh	45	22	23	6	1.0/0.0	2	0	0	2/7	4
Peters, Marcus	39	31	8	0	0.0/0.0	0	0	0	3/178	10
Pierce, Michael	35	19	16	2	0.5/3.5	3	1	0	0/0	0
Williams, Brandon	34	13	21	2	1.0/6.0	5	1	0	0/0	0
Wormley, Chris	33	17	16	2	1.5/7.0	6	0	0	0/0	2
Ferguson, Jaylon	31	20	11	6	2.5/18.0	9	1	0	0/0	1
Smith, Jimmy	30	28	2	1	1.0/8.0	1	0	0	1/7	6
Fort, L.J.	26	14	12	4	2.0/12.0	2	0	0	0/0	1
Canady, Maurice	21	19	2	0	0.0/0.0	0	0	1	1/3	3
Jefferson, Tony	21	11	10	0	0.0/0.0	0	0	0	0/0	3
Bowser, Tyus	20	16	4	3	5.0/35.0	10	1	1	0/0	2
McPhee, Pernell	19	17	2	7	3.0/18.0	6	0	0	0/0	1
Averett, Anthony	14	13	1	1	0.0/0.0	0	0	0	0/0	2
Peko Sr., Domata	14	7	7	0	0.0/0.0	0	0	0	0/0	0
Young, Kenny	13	11	2	3	0.0/0.0	2	0	1	0/0	0
Ricard, Patrick	9	8	1	1	1.0/10.0	2	0	1	0/0	1
Levine Sr., Anthony	8	7	1	1	0.0/0.0	3	0	0	0/0	0
Ward, Jihad	7	3	4	1	1.0/8.0	4	2	0	0/0	0
Ellis, Justin	6	2	4	0	0.0/0.0	0	0	0	0/0	0
Board, Chris	5	3	2	1	0.0/0.0	0	0	1	0/0	0
Elliott, DeShon	3	3	0	0	0.0/0.0	0	0	0	0/0	1
Sieler, Zach	3	2	1	0	0.0/0.0	0	0	0	0/0	0
Jackson, Bennett	2	1	1	0	0.0/0.0	0	0	0	0/0	0
Jones, Cyrus	2	2	0	0	0.0/0.0	0	0	0	0/0	0
Williams, Tim	2	2	0	0	0.0/0.0	0	0	0	0/0	0
Bethel, Justin	1	1	0	0	0.0/0.0	0	0	0	0/0	0
Trawick, Brynden	1	1	0	0	0.0/0.0	0	0	0	0/0	0
Richards, Jordan	0	0	0	0	0.0/0.0	0	1	0	0/0	0
TOTALS	790	550	240	72	37.0/268.0	111	11	15	13/259	71

 $ASST=Assist, TFL=Tackle \ for \ a \ Loss, Int.=Interception, FR=Fumble \ Recovery, FF=Forced \ Fumble, PD=Pass \ Defense$

2019 RAV	ENS SPEC	IAL TEAMS	
PLAYER	TTL.	SOLO	ASST.
Fort, L.J.	9	7	2
Levine Sr., Anthony	6	5	1
Bethel, Justin	5	3	2
Board, Chris	5	3	2
Clark, Chuck	5	2	3
Richards, Jordan	5	4	1
Thomas, De'Anthony	5	5	0
Trawick, Brynden	5	4	1
Bowser, Tyus	4	4	0
Moore, Chris	4	2	2
Elliott, DeShon	3	3	0
Jackson, Bennett	3	1	2
Onwuasor, Patrick	3	3	0
Edwards, Gus	2	2	0
Jones, Cyrus	2	1	1
Averett, Anthony	1	1	0
Bynes, Josh	1	1	0
Koch, Sam	1	1	0
Marshall, Iman	1	1	0
TOTALS	70	53	17

				DEFENSIVE STATS					
SACKS		INTERCEPTI	ONS	TACKLES FOR	LOSS	PASSES DEFE	NSED	QBH	
PLAYER	NO.	PLAYER	NO.	PLAYER	NO.	PLAYER	NO.	PLAYER	NO.
Judon, Matthew	9.5	Humphrey, Marlon	3	Judon, Matthew	14	Humphrey, Marlon	14	Judon, Matthew	33
Bowser, Tyus	5.0	Peters, Marcus	3	McPhee, Pernell	7	Peters, Marcus	10	Bowser, Tyus	10
McPhee, Pernell	3.0	Bynes, Josh	2	Bynes, Josh	6	Clark, Chuck	9	Ferguson, Jaylon	9
Onwuasor, Patrick	3.0	Thomas III, Earl	2	Ferguson, Jaylon	6	Carr, Brandon	6	Carr, Brandon	7
Ferguson, Jaylon	2.5	Canady, Maurice	1	Onwuasor, Patrick	5	Smith, Jimmy	6	McPhee, Pernell	6
Carr, Brandon	2.0	Clark, Chuck	1	Carr, Brandon	4	Bynes, Josh	4	Onwuasor, Patrick	6
Fort, L.J.	2.0	Smith, Jimmy	1	Fort, L.J.	4	Thomas III, Earl	4	Thomas III, Earl	6
Thomas III, Earl	2.0			Humphrey, Marlon	4	Canady, Maurice	3	Wormley, Chris	6
Wormley, Chris	1.5			Bowser, Tyus	3	Jefferson, Tony	3	Williams, Brandon	5
Bynes, Josh	1.0			Young, Kenny	3	Averett, Anthony	2	Ward, Jihad	4
Clark, Chuck	1.0			Clark, Chuck	2	Bowser, Tyus	2	Clark, Chuck	3
Ricard, Patrick	1.0			Pierce, Michael	2	Wormley, Chris	2	Levine Sr., Anthony	3
Smith, Jimmy	1.0			Thomas III, Earl	2	Elliott, DeShon	1	Pierce, Michael	3
Ward, Jihad	1.0			Williams, Brandon	2	Ferguson, Jaylon	1	Bynes, Josh	2
Williams, Brandon	1.0			Wormley, Chris	2	Fort, L.J.	1	Fort, L.J.	2
Pierce, Michael	0.5			Averett, Anthony	1	McPhee, Pernell	1	Ricard, Patrick	2
				Board, Chris	1	Onwuasor, Patrick	1	Young, Kenny	2
				Levine Sr., Anthony	1	Ricard, Patrick	1	Humphrey, Marlon	1
				Ricard, Patrick	1			Smith, Jimmy	1
				Smith, Jimmy	1				
				Ward, Jihad	1				

FOROER FURA	DI EO	FUMBLE	
FORCED FUM	<u>BLES</u>	RECOVERI	ES
PLAYER	NO.	PLAYER	NO.
Judon, Matthew	4	Humphrey, Marlon	3
Clark, Chuck	2	Ward, Jihad	2
Humphrey, Marlon	2	Bowser, Tyus	1
Board, Chris	1	Ferguson, Jaylon	1
Bowser, Tyus	1	Pierce, Michael	1
Canady, Maurice	1	Richards, Jordan	1
Onwuasor, Patrick	1	Thomas III, Earl	1
Ricard, Patrick	1	Williams, Brandon	1
Thomas III, Earl	1		
Young, Kenny	1		

2019 POSTSEASON STATISTICS

WON 0, LOST 1						AD COAC	H: JOH	N HAI	RBAUGH
01/11	L	AF 12-28	C Wild (Card Pla Tennes	yoff Game see		7	1,254	
TEAM STATISTICS							BAL		OPP.
FIRST DOWNS							29		15
Rushing							10		9
Passing							18		5
Penalty							1		7 (10
Third Down-Ma							11/18		7/13
Third Down Eff							61.1% 0/4		53.8%
Fourth Down-M Fourth Down Ef							0.0%		0.0%
TOTAL NET YARDS	пстепс	у					530		300
Avg. Per Game							530.0		300.0
Total Plays							92		53
Avg. Per Play							5.8		5.7
NET YARDS RUSHIN	G						185		217
Avg. Per Game	•						185.0		217.0
Total Rushes							29		37
Avg. Per Rush							6.4		5.9
NET YAŘDS PASSIN	G						345		83
Avg. Per Game							345.0		83.0
Sacked/Yards I	ost						4/20		1/8
Gross Yards							365		91
Attempts/Com		S					59/31		15/8
Pct. of Comple							52.5%		53.3%
Had Intercepte	d						2		0
PUNTS/AVERAGE						1	/44.0		6/52.5
Net Punting Av							44.0		39.2
PUNT RETURN/AVG							0/0		0/0
KICKOFF RETURN/A		vo				3	3/23.7		2/13.5
INTERCEPTION RET PENALTIES/YARDS	UKN/A	VG.					0/0.0 7/56		2/17.0 5/20
FUMBLES/BALL LOS	т						1/1		0/0
TOUCHDOWNS) [1/1		4
Rushina							0		1
Passing							1		3
Returns							0		0
EXTRA POINTS/ATT	EMPTS	S					0/0		4/4
TWO POINT CONVE							0/1		0/0
FIELD GOALS/ATTE	MPTS						2/2		0/0
AVG. TIME OF POSS	ESSIO	N					32:06		27:54
* SCORE BY PERIOD	S	Q	1	Q2	03	04		OT	PTS
TEAM			0	6	0	6		0	12
OPPONENTS			7	7	14	0		0	28
SCORING	TD	RU	PA	RT	K-PAT	FG	2PT	S	PTS
							^	•	,
	1	0	1	0	0/0	0/0	0	0	
J. Tucker	1 0	0	0	0	0/0	2/2	0	0	6
H. Hurst J. Tucker TEAM OPPONENTS	1								12 28

* RUSHING	NO.		YDS		AVG	LONG		TD
L. Jackson	20	1	143		7.2	30		0
M. Ingram II	6		22		3.7	7		0
G. Edwards	3		20		6.7	19		0
TEAM	29		185		6.4	30		0
OPPONENTS	37	'	217		5.9	66		1
* RECEIVING	TAR	NO.		YDS	AVG	LO		TD
M. Brown	11	7		126	18.0		38	0
W. Snead IV	8	6		56	9.3		26	0
M. Andrews	7	4		39	9.8		16	0
J. Hill	5	4		26	6.5		14	0
H. Hurst	6	4		53	13.3		18	1
M. Boykin	7	3		26	8.7		13	0
S. Roberts	4	2		30	15.0		26	0
M. Ingram II	2	1		9	9.0		9	0
TEAM	50	31		365	11.8		38	1
OPPONENTS	12	8		91	11.4	4	45t	3
* INTERCEPTIONS	NO.		YDS		AVG	LONG	;	TD
TEAM	0		0		0.0	0		0
OPPONENTS	2		34		17.0	31		0
* FUMBLES		FUM		LS ⁻	Ţ	REC		TD
L. Jackson		1			1	(0
TEAM		1			1	(0
OPPONENTS		0			0	()	0
* PUNTING	NO.	YDS	AVG	NE	т тв	IN	LG	В
S. Koch	1	44	44.0	44.		0	44	0
TEAM	1	44	44.0	44.		0	44	0
OPPONENTS	6	315	52.5	39.	2 4	1	63	0
* PUNT RETURNS	RET	FC	,	YDS	AVG	LO	NG	TD
TEAM	0	0		0	0.0		0	0
OPPONENTS	0	1		0	0.0		0	0
* KICKOFF RETURNS	NO.		YDS		AVG	LONG	;	TD
D. Thomas	3		71		23.7	27		0
TEAM	3		71		23.7	27		0
OPPONENTS	2		27		13.5	20		0
* FIELD GOALS	1-19		0-29	3	0-39	40-49)	50+
J. Tucker	0/0		1/1		0/0	1/1		0/0
TEAM	0/0		1/1		0/0	1/1		0/0
OPPONENTS	0/0		0/0		0/0	0/0)	0/0
J. Tucker: (49G, 22G)								

J. Tucker: (49G, 22G) **OPP:** ()

2-Pt Conv: TM 0-1 **OPP** 0-0

SACKS: E. Thomas III 1.0, TM 1.0, OPP 4.0

* PASSING	ATT	CMP Y	DS CM	P%	YDS/ATT	TD	TD%	INT	INT%	LONG SA	ACK/LOST	RATING
L. Jackson	59	31 3	365 5	2.5	6.2	1	1.7	2	3.4	38	4/20	63.2
TEAM	59	31 3	365 5	2.5	6.2	1	1.7	2	3.4	38	4/20	63.2
OPPONENTS	15	8	91 5	3.3	6.1	3	20.0	0	0.0	45t	1/8	111.4

	2019 POSTSEASON BALTIMORE RAVENS DEFENSIVE STATS (THROUGH WEEK 2)									
PLAYER	TOTAL	SOLO	ASST.	TFL	SACKS/YDS.	OBH	FR	FF	INT./YDS.	PD
Thomas III, Earl	7	6	1	1	1.0/8.0	1	0	0	0/0	0
Bynes, Josh	6	2	4	0	0.0/0.0	0	0	0	0/0	0
Williams, Brandon	6	5	1	1	0.0/0.0	0	0	0	0/0	0
Pierce, Michael	5	2	3	0	0.0/0.0	0	0	0	0/0	0
Onwuasor, Patrick	4	3	1	0	0.0/0.0	0	0	0	0/0	0
Judon, Matthew	3	1	2	0	0.0/0.0	0	0	0	0/0	0
Wormley, Chris	3	2	1	0	0.0/0.0	0	0	0	0/0	0
Clark, Chuck	2	1	1	0	0.0/0.0	0	0	0	0/0	0
Fort, L.J.	2	2	0	0	0.0/0.0	0	0	0	0/0	1
Humphrey, Marlon	2	2	0	0	0.0/0.0	0	0	0	0/0	0
Peters, Marcus	2	2	0	1	0.0/0.0	0	0	0	0/0	1
Ward, Jihad	2	2	0	0	0.0/0.0	2	0	0	0/0	0
Ellis, Justin	1	1	0	0	0.0/0.0	0	0	0	0/0	0
Ferguson, Jaylon	1	1	0	0	0.0/0.0	1	0	0	0/0	0
Peko Sr., Domata	1	1	0	0	0.0/0.0	0	0	0	0/0	0
Bowser, Tyus	0	0	0	0	0.0/0.0	0	0	0	0/0	1
Smith, Jimmy	0	0	0	0	0.0/0.0	0	0	0	0/0	1
TOTALS	47	33	14	3	1.0/8.0	4	0	0	0/0	4

ASST.=Assist, TFL=Tackle for a Loss, INT.=Interception, FR=Fumble Recovery, FF=Forced Fumble, PD=Pass Defense

2	019 RAVENS SPE	CIAL TEA	MS			
PLAYER	TTL.	SOLO	ASST.	FF	FR	BL
Levine Sr., Anthony	2	1	1	0	0	0
Moore, Chris	1	0	1	0	0	0
TOTALS	3	1	2	0	0	0

DEFENSIVE STATS BY RANK									
SACKS		INTERCEP	TIONS	TACKLES FOR LO	SS	PASSES DEFEN	SED	QBH	
PLAYER	NO.	PLAYER	NO.	PLAYER	NO.	PLAYER	NO.	PLAYER	NO.
Thomas III, Earl	1.0			Peters, Marcus	1	Bowser, Tyus	1	Ward, Jihad	2
				Thomas III, Earl	1	Fort, L.J.	1	Ferguson, Jaylon	1
				Williams, Brandon	1	Peters, Marcus	1	Thomas III, Earl	1
						Smith, Jimmy	1		



&T Bank Stadium is where NFL excitement begins any given gameday. And that's because Baltimore Ravens home games and M&T Bank Stadium have become synonymous with winning.

Since earning their first Super Bowl title in 2000, the Ravens have posted an impressive home record of 123-45, the NFL's second-best winning percentage (.732), entering 2021.

Located at the south point of Camden Yards, M&T Bank Stadium stands as a premier NFL sports facility. Fans proud of their Baltimore heritage enjoy the latest technology, including stunning 4K ultra-high definition displays on the RavensVision video boards, a high-density Wi-Fi network, state-of-the-art concourse designs

and new LED Sports Lights. Combined with these exclusive amenities, the game's excitement gives fans, friends and families an opportunity to enjoy the day together. With a capacity of 70,745, this impressive structure draws its distinctive design from the best of Baltimore's architecture.



Completed in 1998 at a cost of \$220 million, the stadium has 133 suites and 8,196 club seats. HOK architects designed both Oriole Park at Camden Yards and the Ravens' home. The latter was completed in less than two years and funded through a combination of proceeds generated from debt service paid by lottery proceeds, the sale of tax-exempt revenue bonds and the Ravens.

PREMIER EVENTS HELD AT M&T BANK STADIUM










- Maryland vs. Georgia Tech Football 1998
- Maryland vs. Navy Football 2005, 2010
- Morgan State Football 1998-2000
- Navy vs. Notre Dame Football 2002, 2006, 2008
- Maryland vs. West Virginia Football 2013
- Navy vs. Ohio State Football 2014
- Maryland vs. Penn State Football 2015
- Salisbury vs. Frostburg Football 1999
- Baltimore Bayhawks Lacrosse 2002 Season
- ACC Lacrosse Tournaments 2005-06
- Day of Rivals Lacrosse Classic 2009-10
- Inside Lacrosse Faceoff Classic 2007-13
- NCAA Lacrosse Championships '03, '04, '07, '10, '11, '14
- Calvert Hall-Loyola & City-Poly Football
- MPSSAA* State HS FB Champ. 2002-15
- Chelsea vs. AC Milan International Soccer 2009



- Man City vs. Inter Milan International Soccer 2010
- Tottenham vs. Liverpool International Soccer 2012
- CONCACAF Gold Cup 2013, 2015
- Dew Tour 2007-08
- Monster Jam 2011-13
- HFStival 1999 (Red Hot Chili Peppers), 2005 (Foo Fighters)
- Metallica "Summer Sanitarium Tour" 2000
- Kenny Chesney Concert 2008
- U2 360° Tour Concert 2011
- Jay-Z/Justin Timberlake "Legends of The Summer" 2013
- Jay-Z & Beyonce "On The Run" 2014
- Billy Joel in Concert 2015
- One Direction "On The Road Again" 2015
- Beyonce "The Formation World Tour" 2016
- Metallica "WorldWired Tour" 2017
- * Maryland Public Secondary Schools Athletic Association





M&T BANK STADIUM ENHANCEMENTS

In 2019, the Ravens completed a three-year, approximately \$120 million self-funded investment that enhanced the fan experience at M&T Bank Stadium. Demonstrating a continued commitment to create an exceptional gameday atmosphere, the improvements included new 4K ultra-high definition video displays, escalators and elevators to the upper deck, a new sound system, upgraded kitchen facilities, a redesigned club level, updated suites and LED Sports Lights.

"Not only do these improvements keep the stadium fresh, but they enrich our gameday experience by delivering added convenience, entertainment and excitement," Ravens president Dick Cass stated. "We constantly strive to create a 'wow' factor for our fans."

The stadium, which originally cost \$220 million to build, opened in 1998. Since then, the Ravens have spent approximately \$100 million on past enhancements, including a \$45 million investment from 2013-15 to install Wi-Fi capabilities, advanced LED video displays, redesigned concession stands and upgraded concourses.

PHASE ONE

Phase One of the three-year project was completed prior to the 2017 season and was highlighted by two dramatic, 4K ultra-high definition video displays (see photo above), which doubled the width of the stadium's previous standard HD boards. The boards, measuring approximately 200 feet wide and 36 feet high, equal the highest resolution and clearest picture of any stadium video display in the U.S.

The Ravens also expanded the audio/video control room and installed 4K cameras, lenses and control equipment. An investment was also made in 11 manned cameras and additional robotic cameras, which provide fans with more angles of live action, statistics and replays than ever before.

New LED ribbon displays were also installed around the seating bowl's suite level. In total, the Ravens installed more than 28,000 square feet of video displays.

PHASES TWO & THREE

Phases Two and Three of the M&T Bank Stadium enhancements project continued following the 2018 season and continued into the spring/summer of 2019. These improvements included the following:

Escalators & Elevators:

Escalators and elevators to the 500 level were installed to improve crowd flow and ensure convenience for fans accessing seats in the stadium's upper level. (The first escalator to the upper concourse opened in November of the 2018 season.)

"Corner Notch" Suites & Video Boards:

New suites were built into each open notch of the stadium's upper bowl. Large 4K ultra-high definition video boards (see photo below), measuring approximately 33 feet wide and 44 feet high, were installed atop each of the four suites, providing fans with additional in-game content, NFL highlights/scores, statistics and fantasy information.

Club Level:


All concessions stands and bar/lounge areas on the stadium's club level received upgrades. These developments enhanced the area's general design/comfort, audio/visual capabilities, quality of service and food options.

Improved Kitchen Facilities:

The stadium underwent kitchen renovations to include new equipment improving the quality of food and providing more options at concessions stands throughout the entire venue.

Sound System:

A new sound system in the seating bowl was installed prior to the start of the 2018 NFL season.



VIDEO SCREENS, WI-FI AND NEW LED SPORTS LIGHTS

• In 2017, the Ravens made an investment to create a more immersive gameday experience for their fans. Designed and bv Prismview. created Samsung Electronics Company, the updated and enhanced RavensVision ultra-HD 4K video screens each measure 36 feet high and 201 feet wide. Each display is the equivalent of a 2,448-inch flat panel television. It would take over 1,000 40-inch flat screen TVs to equal one of these giant LED (light emitting diode) displays. Each display has extreme contrast face plastics combined with over 6 million individual LED pixels providing



brilliant images in bright sunlight and during night events.

- The high definition resolution allows for some of the best graphics and game action video in the league, live game highlights from around the NFL, instant replays, scores, statistics, plus player updates and features.
- The two giant screens are made up of modular LED panels 13 inches wide by 6.5 inches tall. Each of these premium LED modules contain 512 pixels, spaced only 10mm 0.39" apart. Due to the massive size of these displays, these panels were assembled from 50 sections. Each display weighs in at an amazing 76,500 pounds.
- In a historic launch of in-venue video technology, in 2017, the Ravens became the first team to have a permanently installed SkyCam. Typically reserved for the NFL's largest broadcasts, including the Super Bowl and other primetime games, SkyCam delivers its immersive and signature "Quarterback View" for every home game. Its nearly invisible support cables can withstand over 800 pounds each, while the camera system can reach speeds over 25 miles per hour.
- In addition to the main video boards, in 2018, the Ravens installed four new corner displays to add to the fan viewing experience. Each of the four LED video displays measure over 34 feet wide by 44 feet high a bonus of over 6,081 square feet of screens.
- In cooperation with WJHW, VPC and the Ravens' production team, BeckTV, a leader in broadcast design and installation, created a leading-edge production facility for M&T Bank Stadium. The control room includes state-of-theart systems for 4K/HD replay, graphics and cameras to help produce world class programming. In addition to 11 manned cameras, the Ravens have 15 robotic cameras contributing to the gameday production.

- The 2017 addition of four LED ribbon boards on the Club Level and Suite Level fascia further elevate the in-stadium atmosphere. These dynamic displays measure a combined 2,373 feet with almost three times the pixel resolution over the previous ribbon boards, providing amazing clarity throughout the stadium. This improvement adds excitement and aims to increase fan engagement.
- With over 28,000 square feet of total display area, the RavensVison displays, corner displays and LED ribbons combine over 20 million pixels to create one of the most captivating experiences in the NFL.
- Two high definition video boards measuring 8 feet high and 30 feet wide were installed at the concourse entrances of Gates A and D in 2013. (Approximately 60 percent of fans enter Gate A for all stadium events.)
- Prior to the 2015 season, the Ravens invested \$5 million in a project to install Wi-Fi access for fans at M&T Bank Stadium. From 2015-17, the throughput capability was 2 gigabits per second (GBPS). In 2018, the stadium boasted a throughput capability of 10 GBPS, or an increase in capability that is five times greater than the previous three seasons.
- Additionally, in 2015, the Ravens installed the capability to show 360-degree replays with a newly-implemented and upgraded Intel freeD system. By using 38 cameras placed around the stadium, fans can view angles of action previously impossible to see. The Ravens were the first NFL franchise capable of providing 360-degree shots, and the technology won a Sports Emmy Award for best in Technical Achievement from Super Bowl 50.
- Lastly, in 2019, the top of the stadium was furnished with new LED Sports Lights. These lights provide more energy efficiency and the capability to instantly switch on and off. In all, Musco Sports Lighting installed 416 new light fixtures atop the stadium that produce a brighter light with less glare and the ability to create dynamic light shows.

SIGHTLINES

• Front row seating in the lower level is 6 feet above the grass playing field, high enough to eliminate any issue with obstructed views. In addition, the front row is only a short distance of 50 feet from the playing field sidelines and 20 feet from the back of the end zones.

SEATING

- With a seating capacity of 70,745, the stadium is substantially larger than its sister baseball park to the north. At 1.6 million square feet, it is nearly double Oriole Park at Camden Yards' size. ADA seating is located on every level.
- The 8,196 club seats at M&T Bank Stadium offer extra-wide comfort, plus VIP parking, access to the club lounges serving specialty foods, fully-staffed bars, concierge services and scenic views of downtown Baltimore.
- Each of the stadium's 133 suites are between 20-24 ticketed premier areas. Each features upscale lounge furniture, a private kitchen, high-definition TVs, Wi-Fi, a private restroom, VIP parking and personal catering. Many other exclusive amenities and events are also available to suite owners.

AMENITIES/DESIGN

- As part of a two-year, \$35 million investment in 2013, the Ravens enhanced the fan experience with improvements to video boards, concessions stands and all concourses.
- All 16 lower concourse concessions stands were upgraded, with these enhancements improving the speed of service, and also the freshness and quality of food, much of which is prepared directly in front of fans.
- Additional concession stand improvements included digital menu boards and full upgrades to all condiment counters.
 Renovations to the 24 upper concourse concessions stands were completed prior to the 2014 NFL season.
- Additionally, in 2013 and 2014, all concourses were redesigned with a "Ravenized" theme, influenced by the brick and steel look of M&T Bank Stadium's exterior and buildings on the Camden Yards complex. These features include support columns wrapped in brick, purple accent lighting and enhanced directional signage throughout each of the venue's concourses.
- Extra-wide concourses (44-64 ft.) allow easier fan movement. Eight public elevators, numerous ramps and two escalators (to club level) assist the fan traffic. Two additional escalators (to upper concourse) opened in 2018 and 2019, respectively, to provide guests with easier accessibility to the upper level of the stadium.
- There are 44 concessions stands, including 601 total points of sale, in the upper, lower and club levels with gameday fare, including Baltimore's signature favorites, such as crab cakes.
- Club level decor features a historical perspective of football in Baltimore highlighting great games, teams and players from the area's rich football history.

TRANSPORTATION AND STADIUM SITE

- Located at 1101 Russell Street, M&T Bank Stadium is surrounded on all sides by the following elevated roadways: I-95 and the Hamburg St. bridge to the north; I-95 and I-395 (plus Light Rail line) to the east; the Ostend St. bridge to the south; and the Russell St. viaduct to the west.
- Fans can easily access the stadium using mass transit. The Light Rail has a drop-off point located directly outside Gate B and the transit system has stops within walking distance.
- Parking in stadium lots is limited to permit holders, but downtown garages are available for gameday parking, just a short walk away. Parking in offsite lots can be reserved in advance with Parking Panda at www.baltimoreravens.com/ stadium/directions-parking.
- For a safe and convenient ride, fans may take advantage of two Lyft pick up zones. If exiting near Gate A, walk up Ravens Walk, cross Lee Street and meet a Lyft driver at Home Plate Plaza. If exiting near Gate D, head down Warner Street and meet a driver at the Horseshoe Casino pickup lane.
- Tailgating is welcomed in select lots at M&T Bank Stadium. For complete Tailgate Lot information, call the Ravens' Ticket Office at (410) 261-7283.



• In October 2002, after the passing of iconic QB Johnny Unitas, the Ravens erected a statue (left) of the Colts' legend outside Gate A. The piece was sculpted by local artist Frederick Kail, who was commissioned by a grassroots group that included donations from the Steve Bisciotti family, the Art Modell family, the

Baltimore Orioles and numerous others. One of the signature elements of the bronze work is the famous black high tops — John's favorite football shoe. Many Ravens fans touch the left shoe of the statue for good luck prior to every game.



492

• In 2014, the Ravens unveiled in this plaza area a second statue (left) — one of former LB Ray Lewis, another Baltimore icon and perhaps the greatest defender in NFL history. Original PSL season ticket holders also have the opportunity to locate their names etched in one of two PSL Walls of Honor. These

names are a tribute to the great Ravens football fans who have supported the team that has brought Baltimore and Maryland two Super Bowl Championships (2000 and 2012).

IN-GAME ENTERTAINMENT



MASCOT POE

The gameday experience at M&T Bank Stadium is designed to offer Ravens fans a festive and colorful atmosphere by providing a variety of entertainment and excitement. And it wouldn't be complete without the Ravens' fun-loving mascot, Poe. If you would like to book Poe to fly to your next function, please visit: www.baltimoreravens.com/fans/mascots.



BALTIMORE'S MARCHING RAVENS

Over 150 musicians and crew members comprise Baltimore's Marching Ravens. John Ziemann directed the Colts' Marching Band, which evolved into the Ravens' current musical ensemble. BMR is deeply involved in the Baltimore community, appearing at several parades and events throughout the year. For information on scheduling these dynamic performers, visit: www.baltimoreravens.com/fans/marching-ravens.



RAVENS CHEERLEADERS

The Ravens' cheerleading squad has 17 members on the dance team and 38 members on the stunt team. The cheerleading squad was the first NFL team with both a dance and co-ed stunt team. Cheerleaders also spend time in our community helping raise funds for charities and foundations in the Baltimore area. To schedule an appearance, visit: www.baltimoreravens.com/cheerleaders.



LIVE RAVENS

The Ravens' live mascots, Rise and Conquer, live at the Maryland Zoo in Baltimore and can be visited by fans. Fans also have an opportunity to see the birds appear at home games and a number of different Ravens events throughout the calendar year. For more information, visit: www.baltimoreravens.com/fans/mascots.

MST BANK STADIUM PLAYING SURFACE



In May of 2016, the Ravens switched from artificial turf to natural grass at M&T Bank Stadium. As team president Dick Cass stated, "The players really wanted to play on grass, and that was a key consideration." Baltimore had natural grass in the stadium when it first opened in 1998, but the Ravens changed to an artificial turf from Sportexe Momentum Turf for the 2003 season, and then replaced that with a newer Shaw Momentum 51 turf prior to the start of 2010. The Ravens now play on this new strain of grass, developed on a sod farm in North Carolina, that is a mixture of Bermuda and some rye. Officials believe it is more robust than what was previously played on in the stadium. The Ravens also use special artificial lights/lamps to keep grass growing where the field is shaded, particularly during the winter months.



On May 21, 2014, M&T Bank and the Baltimore Ravens announced a 10-year, \$60 million extension of their partnership, which includes the continuation of naming rights to M&T Bank Stadium and an array of community-focused programs, including a new initiative focused on helping at-risk children in Baltimore.

The partnership, which began as a 15-year agreement in 2003 and was extended through 2027, has proven to reach far beyond the stadium and into the community through a range of joint initiatives.

"M&T Bank's partnership with the Ravens isn't about a name on a building – it's about combining the strengths of our two teams to build a better, stronger Baltimore," said the late M&T Bank president and COO Mark Czarnecki.

M&T Bank is a multi-state community-focused bank serving New York, Maryland, New Jersey, Pennsylvania, Delaware, Connecticut, Virginia, West Virginia and Washington, D.C. Founded in 1856, M&T Bank and its affiliates provide banking, investment, insurance and mortgage financial services to consumer, business and government clients in over 750 branches and 1,800 ATMs.

"Our partnership with M&T is based on shared values and has produced impact on both companies and this community," said Ravens owner Steve Bisciotti. "This agreement is a natural extension of our strong relationship and mutual

commitment to pursuing excellence and strengthening this region. We look forward to continuing to work with M&T and helping those in need."

A component of the partnership was the initiative to establish a Judith P. Hoyer Early Child Care and Family Education Center (Judy Center), which provides comprehensive services to increase school readiness for at-risk children under age five and their families. The Judy Center is located at Arundel Elementary/Middle School in the Cherry Hill section of Baltimore City and is being organized through the Baltimore Community Foundation (BCF). The Ravens and M&T provided a total of \$600,000 in funding for the project.



M&T BANK HONOR ROWS

Since 2003, M&T Bank and the Baltimore Ravens have honored over 14,000 young people from a range of organizations, including Big Brothers Big Sisters of the Greater Chesapeake, recognizing their outstanding volunteer work. For each Ravens home game, 125 young people receive tickets,

Honor Rows t-shirts, a pre-game on-field visit and official in-game recognition on the RavensVision HD video screens.

MST BANK TOUCHDOWN FOR TEACHERS

The Touchdown for Teachers program recognizes local teachers for outstanding service to their schools and communities. Three finalists are chosen annually based

on their involvement in the school or community, degree of positive impact and their demonstrated commitment to education. The 2021 grand prize was awarded to Muhammad "Mr. Moo" Benyameen (pictured at right), who is a physical education and health education teacher at Hampden Elementary/Middle School (HEMS) in Baltimore. The three finalists each received a personalized Ravens jersey, Bose headphones, a Dunkin' gift card. The runners-up were also awarded \$1,000 in grant funds, while HEMS was surprised with a check for \$4,000 in grant funds in Mr. Benyameen's name. Additionally, "Mr. Moo" will receive a classroom visit by a Ravens player, accompanied by Ravens mascot Poe and cheerleaders, during the 2021-22 school year, as long as it is safe to do so.

RAVENS FOUNDATION PARTNER

Since the inception of the partnership with M&T Bank in 2003, more than \$1 million has been allocated from M&T to the Ravens Foundation, Inc. to support a range of community initiatives.

Each year, M&T Bank employees volunteer to help at Ravens community events, including food drives, Habitat for Humanity builds, playground builds, back-to-school supply distributions and Earth Day clean-ups.



In June 2021, the Ravens and Heart of America joined forces to transform two Baltimore city public schools into a COVID-friendly learning environment so classes can be held outdoors. In addition, peace and meditation rooms were installed to support students' mental health and wellness. The day-long project was aided by over 100 Ravens staff members and executives, including team president Dick Cass.

PARTNERSHIP FACTS

On gameday, M&T Bank is featured on an array of interior and exterior stadium signage and branding, seen by 70,745 fans and millions more on TV. As the Ravens' official bank, M&T Bank provides banking services through nine ATMs located throughout the stadium and an M&T booth on RavensWalk.

The partnership is based on shared values and reaches far beyond the stadium and into the community through a range of joint initiatives combining the strengths of the two organizations to build a better, stronger Baltimore.

THE MST ADVANTAGE


(NFL Rankings)							
Time Period (Milestone)	Record	NFL Rank					
Since 2010 (Past 11 Seasons)	65-23	3					
Since 2008 (John Harbaugh Arrival)	77-27	3					
Since 2000 (First Super Bowl Season)	123-45	2					
Since 1998 (M&T Bank Stadium Opened)	131-53	3					
Since 1996 (Team's Inception)	138-61-1	4					

NFL's BEST REGULAR SEASON HOME RECORDS (John Harbaugh Era / 2008-20)

Rk.	Team	Record	Pct.
1.	New England Patriots	87-17	.837
2.	Green Bay Packers	78-24-2	.760
3.	Baltimore Ravens	77-27	.740
4.	Pittsburgh Steelers	75-29	.721
5.	New Orleans Saints	73-31	.702



MST BANK STADIUM: THE GOLD STANDARD



In 2013, the Ravens, in partnership with the Maryland Stadium Authority (MSA), earned a LEED-certified Gold designation for M&T Bank Stadium from the U.S. Green Building Council (USGBC). The venue then received LEED Gold re-certification in 2019.

LEED (Leadership in Energy and Environmental Design) strives to deliver energy- and water-efficient, healthy, environmentally-friendly, cost-savings buildings, homes and communities.

M&T Bank Stadium became the first existing outdoor professional sports facility in the United States – including all NFL and Major League Baseball stadiums – to receive USGBC's Gold rating. A LEED certification is recognized across the globe as the premier mark of achievement in green building.

DHS SAFETY ACT DESIGNATION

In March 2020, the Ravens announced that M&T Bank Stadium had been recognized by the United States Department of Homeland Security (DHS) with a SAFETY Act Designation, acknowledging excellence in gameday security practices.

The Ravens received the SAFETY Act Designation for the M&T Bank Stadium Security Program, a comprehensive program that includes the screening of visitors and packages, emergency plans, threat assessments, physical and electronic security equipment, and trained personnel. The security program applies to the entire stadium property, including the seating bowl and suites, gates, loading dock, inner and secondary perimeters, field, locker rooms, utility and mechanical systems, and command center.



"Understanding the very high level of scrutiny the stadium and the security program have been put through throughout the SAFETY Act review process, this is an achievement to be extremely proud of. The work that the team at M&T Bank Stadium does is of the highest caliber, and this achievement is a deserved recognition of that work."

- NFL Chief Security Officer Cathy Lanier

SUSTAINABILITY FACTS FOR M&T BANK STADIUM

- All construction associated with M&T Bank Stadium's \$120 million improvement project from 2017-19 was designed using LEED standards.
- The 2019 change from metal halide sports lights to LED sports lights reduces energy consumption by 50%.
- The stadium's efficient irrigation system and adaptive vegetation reduces 30% of its potable water for outside irrigation.
- Electricity at the stadium was reduced from 15,952,984 kilowatt hours in 2005 to 10,881,579 in 2012.
- The electricity savings of 5,071,405 kilowatt hours can heat about 440 homes for a year.
- Installation of waterless urinals & water-efficient restroom fixtures saves over 3 million gallons of water per year.
- There is a 43% water reduction in the stadium with the installation of over 400 waterless urinals.
- 38% of M&T Bank Stadium staff use alternative transportation to work, contributing to the stadium's carbon footprint reduction of 123,070 metric tons of greenhouse gas emissions per year.
- 71% of regularly-occupied spaces have access to outdoor views of Baltimore.
- The stadium is 27% above the national average in energy efficiency.
- The stadium recycles 31% of its regular waste.



Ravens president Dick Cass (left) and former Maryland governor Martin O'Malley (right) accept the LEED-certified Gold designation from Jason Hartke (center) of the U.S. Green Building Council.

M&T BANK STADIUM MAP



GAMEDAY BROADCAST TEAM











Pictured above is the Ravens' 2021 radio team featuring Gerry Sandusky (left) and former Ravens FB Femi Ayanbadejo (right). Sandusky, WBAL-TV 11's sports director, delivers the play-by-play for the broadcast team, while Ayanbadejo will serve as a color analyst. The duo brings a wealth of football knowledge and experience to game broadcasts on WBAL Radio 1090 AM/101.5 FM and 98Rock WIYY FM (and streamed live on baltimoreravens.com).

All Ravens games can be heard on 98Rock WIYY (97.9 FM), WBAL 1090 AM/101.5 FM, baltimoreravens.com and in the Ravens mobile app (when fans are in Baltimore). This network broadcasts each game with affiliates spanning five states — Maryland, Delaware, Kentucky, Pennsylvania and West Virginia — and Washington, D.C.

In 2021, the Ravens' three preseason games will be called by Sandusky, the "Voice of the Ravens," with CBS Sports' Evan Washburn (seen right with Sandusky) handling sideline reporting duties. (The crew's booth analysis role will be announced in late-July.)

The Emmy Award-winning preseason broadcasts and pre-game shows are produced by Ravens Productions, led by coordinating producer Matt Brevet, producer Andy Bock and director Dan Reagan. They air on WBAL-TV, WJLA



(Washington, D.C.), WGAL (York/Lancaster/Harrisburg, Pa.), WWCW (Roanoke, Va.), WUPV (Richmond, Va.), WTVZ-TV (Norfolk, Va.), and WMDT (Delmarva area). Broadcasts are also simulcast on all radio affiliates.

RAVENS RADIO AFFILIATES

MARYLAND Annapolis

WNAV • 1430 AM 99.9 FM

Baltimore

WBAL • 101.5 FM 1090 AM

WIYY • 97.9 FM

Cambridge WCEM • 106.3 FM 1240 AM

Chestertown WCTR • 106.9 FM 96.1 FM / 1530 AM

Cumberland WCMD • 102.1 FM 1230 AM

Frederick W292FR • 106.3 FM Hagerstown WARK • 1490 AM

98.9 FM

Hancock WWEG • 106.9 FM

Pocomoke City WBBX • 106.1 FM

Rehoboth Beach/ Ocean City WGMD • 92.7 FM

Salisbury WTGM • 960 AM

Westminster WTTR • 1470 AM 102.3 FM

DELAWAREWilmington
WWTX • 1290 AM

KENTUCKY

Louisville The Ville • 93.9 FM

WEST VIRGINIA

Keyser WKLP • 1390 AM

Martinsburg WWEG • 106.9 FM

PENNSYLVANIAWilliamsport

WYLC • 1050 AM 92.7 FM

York WSBA • 910 AM 93.9 FM

WASHINGTON, D.C. WONK • 104.7 FM 101.1's HD-2 La Nueva • 87.7 FM (Spanish radio)



RAVENS RADIO LOCKER ROOM SHOW runs 30 minutes after each Ravens game throughout the season. This gameday wrap-up features the live post-game press conferences of head coach John Harbaugh (pictured above with play-by-play announcer Gerry Sandusky) and is followed by several player interviews.



AVAILABLE ANYWHERE
YOU GET YOUR PODCASTS

ITUNES | SPOTIFY | TUNEIN
STITCHER | SOUNDCLOUD
PLAYERFM | GOOGLE PLAY

BALTIMORERAVENS.COM/PODCAST



PLAYER INTERVIEWS, SPECIAL GUESTS, RIDICULOUS TOPICS. JOIN RYAN MINK AND GARRETT DOWNING EVERY WEEK IN "THE LOUNGE"



JOHN EISENBERG EXPLORES THE POST-FOOTBALL LIFE OF VARIOUS FORMER RAVENS

COMING SOON!

BLACK IN THE NFL
A NEW PODCAST BY CLIFTON BROWN

TURN ON. TUNE IN. TEAM UP WITH THE RAUENS



Ravens Report is the Emmy Award winning flagship program of the Baltimore Ravens that showcases life in the NFL. This magazine-style show features behind-the-scenes access to players and coaches as they prepare for each week's opponent.

SATURDAYS 7:00 PM AND AFTER SATURDAY NIGHT LIVE



RAVENS REPORT ALSO AIRS ON:

WGAL (HARRISBURG, PA) • NBC SPORTS WASHINGTON • WJLA (WASHINGTON, DC) • WMDT (DELMARVA AREA) • WWCW (ROANOKE, VA)
WUPV (RICHMOND, VA) • WTVZ (NORFOLK, VA) • WHVL (STATE COLLEGE, PA)



INDEX

A-L

Abato, Theresa79	Dobbins, J.K	145
Adeoye, Aaron96	Dorsey, Khalil1	148
Alaka, Otaro98	Downs, Brad	.74
All Community Team91	Draft Choices, 2021	301
All-Time Coaches55	All-Time	401
All-Time Rankings, Defense411	College	104
All-Time Rankings, Offense	Dubé, Jon	.72
All-Time Results415	Duvernay, Devin	
All-Time Win/Loss	Edwards, Gus1	
Andres, Michelle74	Eller, Bob.	
Andrews, Mark	Elliott, DeShon	
Angulo, Richard	Ellis, Justin	
Attendance, All-Time405	Engram, Bobby	
Attendance Records414	Etheridge, Brandon	
Attenoukon, Houegnon "Q"69	Facility, Under Armour Performance Center	
Averett, Anthony	Ferguson, Jaylon	
Azevedo, Mark	Firsts, M&T Bank Stadium	
Baltimore Colts History		
Baltimore Ravens History	Firsts, Ravens Franchise	
Band, Marching Ravens493	Foundation, Ravens	
Bateman, Rashod	Fort, L.J	
Berning, Brandon	Frazier, Corey	
Bisciotti, Steve	Game-by-Game Defense, 2020	
Blackburn, David	Game-by-Game Offense, 2020	
Board, Chris	Game-by-Game Summaries, 2020	
Bowser, Tyus	Gleason, Patrick	
Boykin, Miles	Goering, Jeff	
Boyle, Nick	Harbaugh, John	
Bozeman, Bradley	Harris, Davontae	
Bredeson, Ben	Harrison, Malik1	
Brigance, O.J	Hayes, Daelin3	
Broadcast Team	Hewitt, Chris	.36
	Hill, Justice1	173
Brooks, Jason29 Brown, Marguise126	Hines, Kenico	.73
· ·	Honor Rows	194
Brown, Randy	Honors, Ravens, All-Time	386
Byrne, Kevin82	Honors, Ravens, 2020	
Cain, Deon	Hortiz, Joe	
Campbell, Calais	Horton, Chris	
Cass, Dick	How the 2020 Ravens Were Built	
Cheerleaders	Humphrey, Marlon	
Clark, Chuck	Huntley, Tyler	
Cleary, Joey	Jackson, Lamar1	
Cleveland, Ben	James, Ja'Wuan	
Cline, Aaron	Johnny Unitas Statue	
Coaches, All-Time55	Kasabula, Kate.	
Cohen, Scott	Kinra, Asheesh	
Coller, Jim		
Colon, Trystan141	Koch, Sam	
Comeback Victories	Kokinis, George	
Community	Koppelman, Baker	
Crawford, Aaron	LEED Environmental Award	
D'Alessandris, Joe32	Levine Sr., Anthony	
Darney, Heather80	Lewis, Ray (Ravens Legend & Hall of Famer)	
DeCosta, Eric	Lewis, Ray (Statue)	
Defensive TDs, All-Time165	Lynn, D'Anton	.38

INDEX


M-S

M&T Bank Stadium	Player Honors, 2020	330
Amenities	Player Honors, All-Time	386
Coldest Home Games407	Player Participation, 2020	331
Enhancements	Player Personnel Staff Headshots	.70
Entertainment	Podcast Network, Ravens4	499
Events	Powers, Ben	225
Johnny Unitas Statue	Preseason Results, All-Time4	413
LEED Designation496	Primetime Ravens	406
M&T Bank/Ravens Partnership	Pro Bowl Ravens, 2020	330
Playing Surface	Pro Bowl Ravens, All-Time	388
Ravens Vision Video Screens/WiFi	Proche II, James	
Ray Lewis Statue	Queen, Patrick	
Seating	Radio Affiliates	
Seating Chart/Map497	Rankings, Ravens, All-Time4	
Tailgating492	Rankings, Ravens Year-by-Year Totals	
The M&T Advantage495	Raphael, Andrew	
Transportation	Ravens Foundation, Inc	
Madubuike, Justin201	Ravens History	
Man of the Year, Ravens	Ravens Radio Network/Affiliates	
Mancz, Greg	Ray Lewis Statue	
Marshall, Iman	Reed, Ed (Ravens Legend & Hall of Famer)	
Martin, Tee	Results, All-Time	
Martindale, Don	Ricard, Patrick	
Mascot	Richards, Jordan	
Mason, Ben315	Ring of Honor	
Matteo, Nick	Rivers, Chauncey	
McClain, Jameel	Rochlitz, Kevin	
McDonald, David	Roman, Greg	
McDonough, Patrick	Roster, All-Time	
McLaughlin, Megan53	Rosters, 2021	
McPhee, Pernell	Ryan, Rob	
McSorley, Trace	Sanders, Darren	
Mearman, Elizabeth	Saunders, Steve	
Medical Team90	Schedule & Team Information, 2021	
Medlin, Ron	Schofield, Michael	
Mekari, Patrick	Seating Chart, M&T Bank Stadium	
Moore, Nick	Shutouts, All-Time	
Moriarty, Pat59	Smith, Andre	
Newsome, Ozzie	Smith, Jimmy	
Newsome, Vincent	Snyder, Sarah	
NFL Rankings, 2020	Sommerhof, Roy	
NFL Standings, 2020	Stadium	
O'Brien, Jay	Staff Directory	
Ogden, Jonathan (Ravens Legend & Hall of Famer)	Staff Photos	
	Stallard, Chas.	
Oliver, Josh	Stanley, Ronnie	
Overtime Games, All-Time	Starters, Game-by-Game, 2020	
Oweh, Odafe	Statistics, Cumulative, 1996-2019	
Parsons, Dan	Statistics, Defensive/Special Teams, 2020	
Peters, Marcus	Statistics, Postseason, 2020	
Peterson, Jay	Statistics, Regular Season, 2020	
Phillips, Tyre	Steele, Chad	
Players, 202195	Stephens, Brandon	
Draft Choices	Stone, Geno	
First-Year Players	Super Bowl XXXV	
Undrafted Rookie Free Agents	Super Bowl XLVII	
Veterans	Switzer, Travis	.53

INDEX

T-Z

Television Programming, Ravens	Washington, Broderick	273
Tomlinson, Eric	Watkins, Sammy	
Touchdown For Teachers	Weaver, Anthony	
Townsend, Johnny	Weidl, Kevin	
Trades, All-Time	Weist, T.J	
Tucker, Andrew	Welch, Kristian	279
Tucker, Justin	Westry, Chris	281
Under Armour Performance Center	Wilkins, Drew	50
Unitas, Johnny (Statue)	Williams, Brandon	282
Urban, James	Williams, Keith	52
Vega, Bobby	Williams, Ty'Son	287
Ver Steeg, Craig	Wolfe, Derek	288
Villanueva, Alejandro	Young, Tavon	292
Wade, Shaun	Zeitler, Kevin	295
Wallace, Tylan		







JUSTIN, SCOTT & SPIEGEL WEEKDAYS 5-10AM

NEWSRADIO 1090 AM 101.5 FM

EXPECT MORE

A COMMUNITY OF





Ready for another exciting season, Ravens Flock?

This community of fans just keeps getting bigger and better, and we couldn't be prouder to be your official bank. We're looking forward to seeing you back in M&T Bank Stadium real soon. Let's go!

Learn more at mtb.com/ravens or join our community of fans at **1**/MyRavensCard.

