

CALL DELTA FOR NONSTOPS FROM ATLANTA TO BOTH FRANKFURT AND LONDON

You fly between Atlanta and Frankfurt or London in Delta's Wide-Ride L-1011 TriStars with "living room" cabins and superjet luxury from nose to tail.

In both Frankfurt and London, you can make easy connections for all of Europe, the Middle East and Africa. For instance, it's just a short flight from Frankfurt to Milan, Copenhagen, Berlin, Vienna, Geneva and Zurich.

With these routes, Delta makes travel from the Southeast to Europe easier than ever before. And Atlanta gains stature as an international city. For information and reservations, call Delta at 765-5000 or see your friendly Travel Agent.

& DELTA







DELTA IS READY WHEN YOUARE*

The Official Airline of the Atlanta Falcons.

1979 SCHEDULE Preseason Aug. 4 Sat. NEW FNGLAND 7:00 p.m. Aug. 9 Thur. at St. Louis 7:30 p.m. 7:00 p.m. Aug. 18 Sat. WASHINGTON Aug. 25 Sat. at Green Bay (Milw). 8:00 p.m. Regular Season Sept. 2 Sun. at New Orleans 1:00 p.m. Sept. 10 Mon. at Philadelphia 9:00 p.m. DENVER Sept. 16 Sun. 1:00 p.m. Sept. 23 Sun. at Detroit 1:00 p.m. WASHINGTON 1:00 p.m. Sept. 30 Sun. GREEN BAY 1:00 p.m. Oct. Sun. Oct. 14 Sun. at Oakland 1:00 p.m. 1:00 p.m. Oct. 21 Sun. at San Francisco Oct. 29 Mon. SEATTLE 9:00 p.m. TAMPA BAY Nov. 4 Sun. 1:00 p.m. Nov. 11 Sun. at New York Giants 4:00 p.m. Nov. 19 Mon. at Los Angeles 6:00 p.m. Nov. 25 Sun. **NEW ORLEANS** 1:00 p.m. Dec. 2 Sun. at San Diego 1:00 p.m. Dec. 9 Sun. LOS ANGELES 1:00 p.m. SAN FRANCISCO Dec. 16 Sun. 1:00 p.m. Home Games in capital letters. All times are local time.

TICKET INFORMATION

For details on Falcon game tickets, call (404) 325-2667. Tickets to all Atlanta games are \$7 and \$9. The Falcon ticket office is located at 1739 Life of Georgia Tower.

CONTENTS
Club Directory 2
Front Office 3
Coaching Staff 6
How The Falcons Were
Built 12
Players
Veterans 14
Draft Choices 45
Drafting History 50
Rosters 56
Falcon Honors 58
The Opponents 60
Series Results Vs.
'79 Opponents 67
1978
In Review 70
Statistics 79
History
13 Year Roster 82
Year by Year Leaders 84
All Time Leaders 86
Records 89
Year by Year Results 105
Preseason Results 107
Chronological
History108
Miscellaneous
Stadium Information 53
New Training Site 54
1979 Schedules 110
1978 Standings 112
Falcon Radio Network,
Inside Back Cover
MAN,

DIRECTORY Chairman of the Board . . Rankin M. Smith, Sr. Stockholders . R. Howard Dobbs, Jr., Lindsey Hopkins, Jr., W. Barrett Howell, M. E. Kilpatrick, Eddie LeBaron, I. M. Sheffield, III, Rankin Smith, Jr., Taylor Smith President Rankin M. Smith, Jr. General Manager Eddie LeBaron Financial Vice President & Treasurer Frank E. Wall Assistant General Manager and Director of Administration . . . Curt Mosher Director of Player Personnel.... Tom Braatz Pro Scout..... Bill Jobko College Scouts Bob Riggle, Jon Jelacic, Bill Striegel, Bob Cygalsky Director of Public Relations . . Charlie Dayton (Home 475-4889) Administrative Assistant Taylor Smith Ticket Manager..... Bill Brokaw Assistant Ticket Manager Ken Grantham Trainer Jerry Rhea Assistant Trainer Jay Shoop Equipment Manager. Whitey Zimmerman Assistant Equipment Manager Horace Daniel Entertainment Director John Demos Cheerleader Director..... Cynthia Hicks Photography Bob Verlin, Bill Mount

COACHING STAFF

Head Coach	Leeman Bennett
Defensive Line	
Defensive Co-ordinator .	
Offensive Backs	John North
Receivers	Ted Plumb
Linebackers	
Offensive Line	Bill Walsh
Quarterbacks	Dick Wood
Film and Strength Coach	Mike McDonnell

Ticket Offices 17th Floor, Life Of Georgia Tower (404) 325-2667 Administrative Offices (404) 588-1111 Preseason Training Camp..... (404) 588-1111

RANKIN M. SMITH, Chairman of the Board

No one has played a more significant role in the upward swing of Atlanta Falcon fortunes than Rankin Smith. He has spared no expense in securing the best people and then providing them with facilities that are second to none in the National Football League.

He found the people two years ago when he hired Eddie LeBaron as general manager and Leeman Bennett as head coach.

Prior to the 1978 season, Smith gave his support to the construction of the Atlanta Falcon Training Complex in Suwanee, Ga. Construction on the year-round complex began in April, and the club moved into the facility following the preseason training camp.

"We owe it to our fans to play winning football, and hopefully, give them a championship," says Smith. "No fans in football deserve that more. That knowledge is now—and will continue to be—foremost in the minds of everyone connected with our organization."



Certainly, Smith is also deserving of a championship as well. While his role in the Falcon organization is not as active as in past years, Smith has stood behind his employees while earning a reputation throughout the organization for fairness.

Smith has also exhibited a strong penchant for perseverance. He refused to break during the not-so-good early years of the club. It is the same perseverance that has spelled success in all of his endeavors, beginning as a debit agent in Hot Springs, Ark., for the Life Insurance Company of Georgia. He eventually moved all the way to the presidency of the company, which his grandfather had co-founded.

His football interests reach back to his childhood, and he played the game at Bolles Academy in Jacksonville, Fla., before going to the University of Georgia. World War II interrupted any thoughts of playing for the Bulldogs, and he spent the war years as an Air Force combat pilot in the Western Pacific.

On June 30, 1965, Smith became owner of the Falcons when he was awarded the National Football League franchise for \$8.5 million. The corporate name of the Falcons—The Five Smiths, Inc.—is in honor of his children: Rankin, Jr., 31, President of the Falcons; Mrs. Donald (Carroll Christine) Walraven, 30; Mrs. John O. (Dorothy Ann) Knox, 27; Taylor, 26, Administrative Assistant with the Falcons; and Nancy Karen, 21. There is also a new generation of which Smith is very proud, and that's his four grand-children, John O. and Bryan Knox, ages 8 and 6, respectively, Caroline Smith, one year, and Ryan Smith, six months. Smith is married to the former Charlotte Topping.

3

RANKIN M. SMITH, JR., President



Rankin Smith, Jr. is entering his third year as President of the Atlanta Falcons, and it is not coincidence that the Falcons have enjoyed their greatest success during that period.

He has been in professional football almost his entire life, beginning as a teenager at the club's inception in 1966.

Since that time Smith worked in almost every capacity for the Falcons in preparation for his move to the team's top position.

When the vacancy for the general manager position was open, it was Smith, along with Director of Player Personnel Tom Braatz, who supplied a list of available candidates, headed by Eddie LeBaron.

Since Smith assumed the presidency of the club, the Falcons have moved into a year-round training facility in Suwanee, Ga., and made the NFL playoffs for the first time in the club history.

"I feel that I know about football and the National Football League after spending nearly fifteen years in one capacity or another," says the 31 year old Smith.

Not only has he experienced football from the front office side, Smith also had a taste of the game as a player during high school when he played on two state championship finalist teams while at Lovett High School. He has not forgotten the lessons he learned.

"We were small and disciplined and very well coached," recalls Smith, who has played a significant role in instilling that same discipline in the Atlanta front office.

"It's got to start at the top," he continues. "If the players have confidence in what is happening in the front office, it is reflected in their performance on the field."

In addition to his preparation from the football side, Smith majored in business at the University of Georgia, and gained added experience while employed by Life of Georgia Insurance. For the Falcons, his duties included directing the program advertising sales, assisting in the bookkeeping and finance operation, working in the ticket office, and handling team travel.

"The challenge before us was big two years ago and that has not changed," says Smith. "We have made progress, but our ultimate goal is a championship. Our fans have been tremendous over the years, and I hope we can reward them with a franchise that is a winner.

Smith is married to the former Rebecca Robinson and they reside in Atlanta. The Smiths are the proud parents of a daughter, Caroline, one year.

EDDIE LEBARON, General Manager

It has not taken Eddie LeBaron long to show why he was referred to as "The Little Magician" during his NFL quarterback career. In only two years, he has inspired the Atlanta Falcons to new levels of accomplishment in the National Football League.

As always, LeBaron has gone about his work in a most quiet, professional manner. In recognition of his achievements with the Falcons, the Georgia State Hall of Fame has selected LeBaron as its "Sportsman of the Year" in 1977 and 1978. Yet, success is something Eddie LeBaron has learned to live with quite comfortably in a lifetime of beating the odds.

At 5-5, he was regarded as too small to play major college football, but eventually ended his college career by quarterbacking the College All-Stars to an upset victory over the Philadelphia Eagles. At 5-9, all the scouts said he was too small to be effective as a professional

quarterback, but when he retired in 1962, LeBaron had amassed 13,330 yards passing in an eleven-year career. Those figures would have been even more impressive if he had not missed several years in order to serve in the Korean Conflict. Even there he was exceptional, winning several medals for bravery.

LeBaron started his career as a 135-pound high school tailback. He attended the College of Pacific, playing his freshman year under the legendary Alonzo Stagg. Selected as a Little All-American three times and guiding Pacific to an unbeaten 1948 season, LeBaron capped his college career with the All-Stars' upset of the Eagles. Most of his professional career was spent with Washington, but he's also remembered as the man Tom Landry picked as his first quarterback for the expansion Dallas Cowboys. During his career, LeBaron never stopped working on his law degree and eventually opened up a practice in Reno, Nev., at the conclusion of his playing days.

Later he moved to Las Vegas, but during his 14 years as a lawyer, he always kept a hand in football, either serving as a part-time coach at the University of Nevada at Las Vegas or color analyst for television.

Now, he is playing for higher stakes, but that's not the reason for his return to football on a full-time basis. "The pay is good, but it wasn't that significant in my decision," says LeBaron. "Primarily, I wanted to get back to something I love—football."

LeBaron and his wife, Doralee have three sons, Edward Wayne III, 24, William, 23, and Richard, 12.



LEEMAN BENNETT, Head Coach



By his own admission, Falcon head coach is still learning every day he is in the National Football League. However, his accomplishments in Atlanta are impressive for a man who has been a head coach only two years.

In that time, he has molded the Falcons into a spirited, competitive aggregation. As a result, the Falcons have compiled a 17-15 overall record under his tenure while making the first playoff appearance in the club's history during 1978.

Two years ago, the Falcons established a new modern day record for fewest points allowed in a single season when they limited their opponents to just 129 points.

In 1977, he was recognized as National Football Conference Coach of the Year by United Press International as well as the Kansas City 101 Club. Last year, The Football News selected Bennett as its NFC Coach of the Year.

Yet, the philosophy of Leeman Bennett never waivers.

"The consistent winners in this league are the teams which have remained consistent in leadership through good times and bad," says Bennett. A coach has to be consistent in the way he treats his players and the way he reacts to things."

And while Bennett knows the Falcons were narrow winners in many of their 1978 victories, he sees another side as well.

"Those are the kind of games good teams win, and we worked hard to instill an attitude of winning," says Bennett. "As I have said in the past, people play the game, not X's and O's."

Bennett's theories and philosophy were developed over 14 years as an assistant coach, both on the college level and in the NFL. He played college football at Kentucky, but was never an outstanding athlete by his own admission. Starting in 1960 as a graduate assistant under Blanton Collier, Bennett has worked under some of the top coaches in America, during his apprenticeship. The only break in that training was a two-year Army stint in 1963-64.

His college stops include a year at Kentucky, a season at Pittsburgh (1966), two years at Cincinnati (1967-68), and a year at the U.S. Naval Academy.

Bennett's professional coaching career began at St. Louis in 1970 and he remained with the Cardinals throughout the following season. In 1972, he joined the Detroit Lions, but moved to Los Angeles when Chuck Knox, another Ram assistant, was named head coach. Bennett served as the Los Angeles receiver coach for four years.

Bennett is married to the former Patricia Parrott and they have two sons, Paul, 13, and Greg, 10.







Glanville

Assistant Coaches

Jim Champion, Defensive Line

It is no accident that the Falcons have established new records for quarterback sacks during each of Jim Champion's first two years as defensive line coach. Nor is it by chance that the rushing average of Falcon foes dropped from 4.5 an attempt two years ago to less than 3.6 per try the last two seasons. Champion has a wealth of coaching experience, beginning at Greenwood, Miss., High School in 1953. In 1957, he went to his alma mater. Mississippi State, and served with the Bulldogs until 1961. In 1962, Champion moved to Vancouver of the Canadian Football League, but switched to the NFL as a member of the St. Louis Cardinal staff in 1966. He returned to Vancouver a year later, as head coach, and remained there until 1970 before going back to the NFL to stay. During the last nine years, Champion has worked for the New Orleans Saints ('71-'72), St. Louis Cardinals ('74-'75), New York Jets (1976) as well as the Falcons ('77-'79). Champion played for the New York Yankees and Dallas Texans professionally. Jim and his wife, Sara Jane, have three sons, Greg. 26, Keith, 25, and Joseph, 15.

Jerry Glanville, Defensive Coordinator and Secondary

Glanville enters his first season as defensive coordinator after handling the Falcon secondary the past two years. Once again he will also be in charge of the secondary, which has earned the reputation as one of the hardest hitting units in the NFL under Glanville. Two years ago, the Falcons established a record for most passes intercepted in a season while limiting opponents to less than 100 yards per game passing. His first college coaching assignment came at his alma mater of Northern Michigan. Other college stops included a year's stay at Western Kentucky (1967) and six years at Georgia Tech (1968-73). While he was at Georgia Tech, the Rambling Wreck made three bowl appearances. He moved to the professional ranks as a member of the Detroit Lions' staff, and remained there until joining the Falcons in '77. Glanville is married, and he and his wife, Brenda, reside in North Atlanta.









Shively

John North, Offensive Backfield

Veteran coach John North is beginning his 15th year as a National Football League coach. He came into the NFL as an assistant with the Detroit Lions in 1965, and remained there until joining New Orleans in 1973. North spent three years as head coach of the Saints. Prior to his professional experience. John coached at three colleges, Tennessee Tech (1953-56), Kentucky (1956-62), and Louisiana State (1962-64). While serving at Kentucky under Blanton Collier, two of North's players were Leeman Bennett and Doug Shively, linebacker coach of the Falcons, Following his graduation from Vanderbilt, North had a three-year professional career with Baltimore. He and his wife. Dell, have two children.

Ted Plumb, Receivers

Plumb came to the Falcons from the New York Giants. His coaching career started in 1963 at Raymonville High School and he worked his way up the coaching ladder step by step. His next stop was Lubbock High School and then came two years at Cerritos Jr. College. Plumb moved to the major college level when he went to Texas Christian in 1969 and played a role in developing Norm Buliach and Ross Montgomery during his three seasons with the Horned Frogs. Other college assignments were Tulsa (1971) and Kansas (1972-73) before reaching the professional level. He may have reached that level as a player 15 years earlier had it not been for an injury during a tryout with the Buffalo Bills. He had earned that chance with an outstanding career as a receiver at Baylor, playing in the Gator and Gotham Bowls. He and his wife, Marianna, have three children, Loyal Thomas 17, John Alan, 16 and Molly, 10,

Doug Shively, Linebackers

Shively has handled the linebackers in the Falcons defense the past two years and will once again have the same responsibility in 1979. A former college roommate of head coach Leeman Bennett, Shively is regarded as one of the top young assistant coaches in professional football. The son of former Kentucky Director of Athletics, Bernie Shively, Doug's first professional assignment was with the New Orleans Saints (1974-76), Prior to pro-





Walsh

Wood

fessional coaching, he spent 14 years as a college assistant, beginning at Virginia Tech in 1960. From there he returned to his alma mater, Kentucky, for three years, and then coached at Clemson (1970-72). After spending one season at North Carolina, Shively joined the Saints. When new Saints coach Hank Stram took over the club, Shively was the one coach he retained. He and his wife, Patsy, have three children, Chip, 17, David, 16, and Kelly, 13.

Bill Walsh, Offensive Line

Walsh is the overseer of the development of the young talent drafted along the offensive line. The Falcons feel there could not be a better man in charge of the responsibility. It was Walsh who constructed the offensive line of the 1970 Super Bowl Champion Kansas City Chiefs, and molded the careers of such stars as Ed Budde, Jim Tyrer and Jack Rudnay. Walsh served a total of 15 years for the Chiefs, and is beginning his fifth season in Atlanta. A native of Phillipsburg, N.J., Walsh attended Notre Dame and followed his college career as a member of the Pittsburgh Steelers for six seasons (1949-54), earning All-Pro honors on two occasions. Before going into professional coaching, he served as a college assistant at Notre Dame ('55-'58) and Kansas State (1959). He and his wife, Shirley, have six children: Mrs. Al (Sharon) Trivillini, 30; Patricia, 28; Cheryl 23; Mike, 21; Kelly, 18; and Christine, 13.

Dick Wood, Quarterbacks

The development of quarterback Steve Bartkowski can be closely traced to the arrival of Dick Wood last season. Wood has played a role in the careers of NFL quarterbacks such as Ken Stabler and Archie Manning, and his expertise was evident on Bartkowski. Wood is a native of Lanett, Ala., and played collegiately at Auburn University. Following his graduation in 1959, Wood played seven years of professional football. He was the understudy to Johnny Unitas for the Colts in 1960-61 and also played with San Diego, Denver, New York Jets, Oakland, and Miami. His coaching career has included stops at Georgia (1967-68) and Mississippi (1971-73) on the college level and Oakland (1969-70), Cleveland (1974), and New Orleans (1976-77) on the professional level. Dick and his wife, Peggy, have two children, Bart, 21, and Rhonda, 19.





McDonnell

Braatz

Mike McDonnell, Strength Coach

McDonnell is head coach Leeman Bennett's right hand man, and last winter assumed responsibility for the Falcon weight training program among his duties. Under McDonnell's guidance, nearly the entire Atlanta offensive line reached the 400 pound plateau in the bench press and the overall strength of the squad improved significantly. McDonnell also is in charge of the film exchange program with other NFL teams. Mike played linebacker for Drake University, graduating in 1974. The following season he worked as a graduate assistant at Ohio State University and recently received a masters degree in athletic administration from that school. In 1976 he served with the Los Angeles Rams in special assignments before coming to Atlanta in 1977.

Tom Braatz, Director of Player Personnel

Fifteen drafted players from the last two drafts were on the Atlanta roster at the end of last season, and that is further tribute to the watchful eye of Tom Braatz, Braatz has been with the Falcons since 1966, beginning as a personnel scout and assuming the director of player personnel duties two years later. His experience in the National Football League dates back to his playing days with Washington and Dallas. At both stops, he was a teammate of Falcon General Manager Eddie LeBaron, Upon retirement in 1961, Braatz worked as an arms demonstrator for the Ithica, N.Y. Gun Co. He and his wife, Jeri, have two sons, Tommy, 18, and Jon, 13,

Serving as scouts under Braatz are Bill Jobko, a former Falcon player, Jon. Jelacic, also a former Falcon, Bob Riggle, who is remembered by Falcon fans for a brilliant rookie season before a knee injury ended his career. Bill Striegel, who joined the Falcons from United Scouting Combine last year. and Bob Cygalsky, who came to the Falcons in the spring from San Francisco.





Rhea

Zimmerman

Jerry Rhea, Trainer

If there is one man in a football organization who is expected to have all of the answers, it is usually the trainer. It's a position that requires great patience and his competency can determine the success or failure of a season. The Falcons are fortunate to have one of the best in Jerry Rhea. The Texas A&M graduate is entering his ninth year with the club as head trainer, after serving his apprenticeship with the Los Angeles Rams. In addition to his regular season duties of looking after all Falcon injuries, Rhea oversees the team's off-season rehabilitation program. He was born Sept. 12, 1935, in Ennis Texas. He and his wife, Beverly, have one son, John, 20. Rhea is assisted by former Furman University head trainer Jay Shoop, 31. Shoop is in his fourth year with the Falcons and he and his wife Anne, have a daughter, Farrah, two, and a son, James Lynn, six months.

Whitey Zimmerman, Equipment Manager

His title is equipment manager, but he could also be regarded as the club historian since he has served with the team since its inception in 1966. He is the first person to the Falcon training complex everyday during the season, and more often than not, he's the last person to leave. His duties are extensive. In addition to maintaining all equipment and uniforms, his opinions are heavily weighed when it comes time to order new uniforms and he has the last say on all equipment orders. No one is more experienced or qualified to make those decisions than Whitey Zimmerman. Prior to coming to the Falcons, he was an equipment man for the football Cardinals. Zimmerman was born July 25, 1929, in St. Louis, Mo. He and his wife, Shelia, have five children: Jerry, 26; Terri 21; Larry 18; Gregg 14; and Scott 11. Almost as long as Zimmerman in his tenure is assistant Horace Daniel. The native Atlantan was born May 7, 1938. He and his wife, Shirley, have two children, Kim 12 and Kennon 10.

How The 1978 Falcons Were Built

Year	Draft	Trades	Free Agents
1968 (2-12)	LB Greg Brezina	(11)	
1969 (6-8)	C Jeff Van Note TE Jim Mitchell ((11) 4)	
1970 (4-8-2)			DT Mike Lewis
1971 (7-6-1)			
1972 (7-7)	DB Ray Easterlin	g (9)*	P John James
1973 (9-5)			DB Rolland Lawrence
1974 (3-11)	C Paul Ryczek (10) RB Haskel Stanb (from Cincinnati)	ack DB Rick Byas
1975 (4-10)	QB Steve Bartkov RB Mike Esposite T Brent Adams LB Fulton Kuyke DE Jeff Merrow (**	(from Buffalo) o (7) (8)* ndall (6)	ncis WR Alfred Jenkins*
1976 (4-10)	RB Bubba Bean (T Dave Scott (3) DB Frank Reed (8 T Phil McKinne	(from Cleveland)	QB Scott Hunter LB Dewey McClain DE Jeff Yeates %
1977 (7-7)	T Warren Bryan DT Wilson Faum G R. C. Thielem DE Edgar Fields WR Billy Ryckma	uina (1B) ann (2) (3)	QB June Jones DB Tom Moriarty LB Robert Pennywell LB Ron McCartney#
1978 (9-7)	T Mike Kenn (LB Steve Stewarl LB Brian Cabral (WR Dennis Pears WR Alfred Jackso TE James Wright DB Tom Pridemo RB Ricky Patton RB Ray Strong (1	1) DB Ernie Jackson (12) (from N.O.) 4)* on (5) in (7) t (7B) re (9) (10A)	

[%]Waivers from Buffalo #Waivers from Los Angeles *Injured reserve at conclusion of 1978 season





Brent Adams . 61

OFFENSIVE TACKLE • UT-CHATTANOOGA
HT: 6-5 • WT: 256 •

WT: 256 • BORN: 6/26/53

OBTAINED: Draft, 8th round, 1975

PRO: A preseason knee injury sidelined Adams for the entire 1978 season. Prior to his injury, Adams had started 28 consecutive games for the Falcons at left tackle (alternating on every play with Phil McKinnely in '77). "He's going to give you his best every play,"

says Bennett. Experience is a big plus. Only reserve center Paul Ryczek has more NFL experience along offensive line. Has earned his way in NFL with hard work and great desire. Games: 1975 (13), 1976 (14), 1977 (14), 1978 (0).

COLLEGE: Adams played collegiately at UT-Chattanooga, earning Most Valuable Player honors as a senior, and majoring in psychology.

PERSONAL: A native of Elberton, Ga., Adams is one of two NFL players from that town. The other is Clark Gaines of the New York Jets. Born: Elberton, Ga. Residence: Norcross, Ga. Married (Karen).



Jim Bailey • 72

DEFENSIVE TACKLE

KANSASWT: 260

10th YEAR BORN 6/9/48

4th YEAR

OBTAINED: Trade, Cleveland, 1976

PRO: Bailey has been one of the most unsung Falcons during the past two years. "His first responsibility is stopping the run, and he has done everything we have asked," says Bennett. Nevertheless, Bailey reaches the quarterback on occasions (2 sacks in '77, one in '78). "He's smart, tougn, and has experience,"

sions (2 sacks in '77, one in '78), "He's smart, tough, and has experience," concludes Bennett. It is ironic, Bailey is enjoying his greatest success late in his career. After coming into the NFL as a high draft choice in 1970, Jim moved from Baltimore to the New York Jets and then the Cleveland Browns before coming to Atlanta in 1976. Has started 30 consecutive games since missing the second half of the '76 season with a broken leg. Played with Baltimore's Super Bowl Champions in 1971. Games: 1970 (10), 1971 (13), 1972 (14), 1973 (14), 1974 (14), 1975 (14), 1976 (7), 1977 (14), 1978 (16).

COLLEGE: Jim was an All-Big Eight performer at the University of Kansas and was selected in the second round of the 1970 draft by Baltimore.

PERSONAL: Off the field, Bailey is one of the most successful Falcons. He maintains a sizeable personal farm and heads his own construction company. Born: Kansas City, Mo. Residence: Lawrence, Kansas. Married (Cindy), two children.

Steve Bartkowski • 10

 QUARTERBACK
 • CALIFORNIA
 • 5th YEAR

 HT: 6-4
 • WT: 210
 • BORN: 11/12/52

OBTAINED: Draft, 1st round, 1975

PRO: Injury-free season of '78 enabled Bartkowski to reach vast potential with extremely productive year. Benched for first two games before playing against Cleveland in third game. First start in fourth game vs. Tampa Bay, Finished season with Falcon season



records for most passes attempted (369), most yards (2,489), and most completions (187). Compiled a 9-5 record as Falcon starting QB. Had seven 200yard plus games (N.Y. Giants, San Francisco, New Orleans (twice), Chicago, St. Louis, and Philadelphia). Most brilliant performance was 15 of 20 day, 256 yards and a touchdown at San Francisco, Explosiveness reflected in 11 of 19 performance and 171 yard fourth quarter at New Orleans to lead "miracle" finish. "Bart matured greatly last season," says Bennett. "He has learned that a quarterback can decide a game quicker than any player on the field, and he is making the big play without making the big mistake. That comes only with experience, and now Bart has some." Entering last season, Bart had played only 21 of a possible 42 games during his first three years (missed three games with elbow injury as rookie, last nine games with knee in '76, first seven games with knee in '77). Maturity reflected in ability to take club length of field in closing seconds. Four times had game-winning or tying pass in final possession (at San Francisco, 59-yard TD pass to Ryckman; at New Orleans, 57 TD pass to Alfred Jackson; NO at home, one yard pass to Jim Mitchell; and vs. Philadelphia, 37 yard pass to Wallace Francis), vs. Saints at home, drove club 72 yards for game-winning score in 53 seconds with no timeouts. Passed for 1662 yards as rookie, earning Bert Bell Memorial Trophy as offensive rookie of the year as well as the Sporting News Rookie of the Year Award. Games: 1975 (11), 1976 (5), 1977 (8), 1978 (14).

COLLEGE: During final year at Cal, Bart compiled 182 of 325 passes for 2,580 yards and 12 touchdowns. Atlanta obtained the right to draft him first in 1975 by trading tackle George Kunz to Baltimore.

PERSONAL: A solid religious conviction provides basis for Bart's off-thefield activities. One of the quietest players on squad, Bart devotes efforts to helping children in the Atlanta area. Born: Des Moines, Iowa. Residence: Atlanta, Ga. Single.

			PAS	SING			Ava.			RU	SHING		
Year	Club	Att.	Comp.	Yds.	Pct.	Int.	gain	TD	Att.	Yds.	Avg.	Long	TD
1975	Atlanta	255	115	1662	45.1	15	6.5	13	14	15	1.1	5	2
1976	Atlanta	120	57	677	47.5	9	5.5	2	8	-10	-1.3	2	1
1977	Atlanta	136	64	796	47.1	13	5.8	5	18	13	0.7	8	0
1978	Atlanta	369	187	2489	50.7	18	6.7	10	33	57	1.7	8	2
TOTA	LS	880	423	5,624	48.0	55	6.4	30	73	75	1.0	8	5

BARTKOWSKI PLAYOFF RECORD

			PAS	SING						RU	SHING		
Year	Club	Att.	Comp.	Yds.	Pct.	Int.	AG	TD	Att.	Yds.	Avg.	Long	TD
1978	Atlanta							3	2	3	1.5	3	0

BART'S BEST DAYS

		Att.	Comp.	Yds.	TDs	Int.
1.	Dec. 14, 1975 vs. SF	37	19	305	2	0
2.	Dec. 7, 1975 vs. Wash	26	14	281	3	3
3.	Nov. 26, 1978 vs. N.O	43	23	266	1	2
4.	Dec. 17, 1978 at St. L	32	16	257	1	2
5.	Oct. 22, 1978 at S.F	20	15	256	1	0
6.	Dec. 24, 1978 vs. Phila	32	18	243	2	2
7.	Dec. 11, 1977 at L.A	28	15	230	1	1
8.	Oct. 1, 1978 vs. N.Y.G	26	14	226	1	0
9.	Dec. 21, 1975 vs. GB	34	13	219	1	2
10.	Nov. 12, 1978 at N.O	33	16	218	1	1
11.	Nov. 19, 1978 at Chicago	32	16	215	1	1
12.	Oct. 3, 1976 vs. Phil	32	18	212	1	2



Bubba Bean • 44

RUNNING BACK • TEXAS A&M • 3rd YEAR HT: 5-11 • WT: 195 • BORN: 1/26/54

OBTAINED: Draft, 1st round, 1976

PRO: With the confidence of a healthy season under his belt, Bean could have his finest year in 1979. Not that last year was bad. Bean's 707 yards rushing led the club, and he averaged 71 yards per game during the last four contests. "It wasn't until his final few

games that Bubba really regained his confidence," says Bennett. Bean's best day was a 93-yard performance in Atlanta against New Orleans, but it did not surpass his 98-yard day as a rookie (1976) against Detroit. During that rookie year, Bean gained 303 yards in his first five games, before being relegated to the bench after a coaching change. He missed the entire 1977 season with a knee injury before returning last year. Made sensational debut with club, taking a 50-yard touchdown pass in first professional game. Bean's 1,135 yards are good for seventh place on Falcon all-time rushing list. Games: 1976 (14), 1977 (0, Injured Reserve), 1978 (15).

COLLEGE: Bean earned his number one draft status with 2,846 yards rushing as a four-year starter at Texas A&M.

PERSONAL: One of the most private players on the squad, Bubba returns to his native Kirbyville in the offseason. Born: Kirbyville, Tex. Residence: Kirbyville, Tex. Married (Kathy), one child.

		RUSHING					PASS	RECEI	VING	
Year Club	Att.	Yds.	Avg.	Long	TD	No.	Yds.	Avg.		TD
1976 Atlanta		428	3.5	30	2	16	148	9.3	50	1
1977 Atlanta		Non		2.5				None		
1978 Atlanta	193	707	3.7	25	3	31	209	6.7	38	- 1
TOTALS	317	1135	3.6	30	5	47	357	7.6	50	2
				PASSIN	G					
Year Club	Att.	Comp.	Pct.	Yds.	TD	Lor	ng	Int.	Avg.	Gain
1976 Atlanta	1	1	100.0	49	1	49	1	0	49	0.0
1977 Atlanta	2112			Nor	ne					
1978 Atlanta	1	0	0.0	0	0	0		1	0	0.0

49

1

1

24.5

50.0

TOTALS

2

BEAN PLAYOFF RECORD

RUSHING

PASS RECEIVING No. Yds. Year Club Att. Yds. Ava. Long Avg. Long 1978 Atlanta 86 3.3 14 11.0

Greg Brezina 50

12th YEAR LINEBACKER HOUSTON HT: 6-1 WT: 215 BORN: 1/7/46

OBTAINED: Draft, 11th round, 1968

PRO: The only member of the Falcons to have played under every coach in the franchise's history. Brezina enjoyed his finest season in 1978. When most players are enjoying retirement. Brezing participated in over



1,000 plays, led the team in sacks with 10, and won the club's Most Valuable Player Award. "He was an inspiration in every sense of the word," says Bennett. And the fire is not waning, "The sensation, the enjoyment, the satisfaction of playing football are hard to describe," says Greg. Most of his career was spent in the shadow of defensive teammates Tommy Nobis and Claude Humphrey, but Brezina has had the spotlight the past two years. "He knows half the plays before they're even run," says linebacking mate Fulton Kuykendall. During the past two seasons, Brezina has recorded 151/2 sacks in the Falcon gambling defensive style of play. His best day came in a losing cause when he recorded three sacks against Cleveland plus causing a fumble. Despite his accomplishments, Brezina was overlooked by most of the post-season all-star squads. "A player becomes labeled early in his career, but I promise no linebacker in the league could have been more effective than Greg last season," says Bennett. Games: 1968 (11), 1969 (14), 1970 (0, Injured Reserve), 1971 (14), 1972 (14), 1973 (14), 1974 (14), 1975 (14), 1976 (11), 1977 (14), 1978 (16).

COLLEGE: No one would have ever predicted the course Brezina's career would take when he entered the University of Houston as a quarterback.

PERSONAL: Nearly every minute of Brezina's offseason time goes into his religious work. He completed work during the winter on a Christian retreat. plus keeping an ever-busy schedule as a speaker. "I used to live on the glory of fans, on ego, and pride," says Greg. "Now I play for the glory of Christ." His 1971 conversion was spurred by a pregame talk given by former Olympic weightlifter Russ Knipp, Born: Sinton, Tex. Residence: College Park, Ga. Married (Connie), three children.

		INTERC	EPTION	S						
Year	Club	No.	Yds.	Avg.	Long	TD		FUMB	LE REC.	
1968	Atlanta		No	ne			No.	Yds.	Long	TD
1969	Atlanta		2	2.0	2	0		N	one	
1970	Atlanta		Injured	, did not p	lay		5	0	0	0
1971	Atlanta	3	22	7.3	11	0	tr	njured, o	did not p	ay
1972	Atlanta		No	ne			3	8	8	0
1973	Atlanta	3	51	17.0	36	0		N	one	
1974	Atlanta	1	9	9.0	9	0		N	one	
1975	Atlanta	4	11	2.8	8		1	0	0	0
1976	Atlanta		No	ne				N	one	
1977	Atlanta		No	ne				N	lone	
TOTAL	LS	12	95	7.9	36	0	9	8	8	0



Warren Bryant • 66

OFFENSIVE TACKLE

• KENTUCKY WT: 270 • 3rd YEAR BORN 11/11/55

OBTAINED: Draft, 1A Round, 1977

PRO: A knee injury in the season's thirteenth week cut Bryant's season short, but his potential remains among the best in the NFL. "He's still learning, and has a chance to be among the best in the league," says Bennett. Bryant was voted NFL All-Rookie

honors after the 1977 season when he not only started every game, but did not miss a single play. Consistency continues to be the only thing standing between Bryant and stardom. "He's got to learn that every play is important," says Bennett. "When he learns that, he will be one of the very best." The Falcons were 8-5 at the time of Bryant's injury, and he played a large role in the development of Steve Bartkowski. Games: 1977 (14), 1978 (13).

COLLEGE: Bryant was a three-time all-Southeastern Conference selection as well as a consensus All-American.

PERSONAL: Warren's entire offseason was devoted to rehabilitation of his injured knee. Born: Miami, Fla. Residence: Roswell, Ga. Single.



Rick Byas • 38

CORNERBACK • WAYNE STATE • 6th YEAR HT: 5-10 • WT: 185 • BORN: 10/19/50

OBTAINED: Free Agent, 1974

PRO: After a three-year apprenticeship as a reserve and special teams player, Byas has been a two-year starter for the Falcons. Byas has intercepted five passes during his stay at the Falcon corner, the most spectacular was a 72-yard touchdown theft against

New Orleans in 1977 at the Superdome. However, his value does not end with the secondary. He had two blocked punts, one of which he recovered for a touchdown at San Francisco and the second set up a touchdown in the Falcons' crucial 20-17 victory over Washington. Special teams earned his way early in his career. "Special teams helped me." Games: 1974 (14), 1975 (14), 1976 (14), 1977 (14), 1978 (16).

COLLEGE: His coach at Wayne State sent the Falcons some footage of Rick, and he was signed as a free agent only a few days before the opening of training camp.

PERSONAL: The offseason finds Rick most successful as he runs his own construction company, and stays in shape running cross country. Born: Detroit, Mich. Residence: Detroit, Mich. Married (Schera), two children.

KICKOF	FRETII	RNS				INT	ERCEPTION	ONS	
Year Club	No.	Yds. 136	Avg. 27.2	TD	No.	Yds.	Avg. None	LG	TD
1974 Atlanta	5	94	18.8	0			None		
1976 Atlanta	12	270	22.5	0			None		
1977 Atlanta		No	one		3	132	44.0	72	1
1978 Atlanta		No	one		2	37	18.5	32	0
TOTALS	22	500	22.7	0	5	169	33.8	72	1

Brian Cabral • 55

LINEBACKER • COLORADO • 1st YEAR
HT: 6-0 • WT: 210 • BORN: 6/23/56

OBTAINED: Draft, 4th round, 1978

PRO: A preseason knee injury took Cabral out of the picture his rookie season, but he enters '79 fully recovered. Until his injury, Cabral had been most Impressive, and Bennett liked what he saw of him in May's mini-camp. "He could be a perfect linebacker

in our scheme," says Bennett. "He's mobile, tough, and is a hitter." Prior to his injury in the second preseason game, Cabral had already recorded two sacks. Games: 1978 (0, injured reserve).

COLLEGE: Cabral enjoyed an outstanding career at Colorado, where he earned all-Big Eight honors.

PERSONAL: Cabral devoted his offseason to work with the Georgia Special Olympics as well as rehabilitation of his injured knee. Born: Honolulu, Hawaii. Residence: Doraville, Ga. Married (Becky), one child.

Ray Easterling • 32

SAFETY • RICHMOND • 6th YEAR HT: 6-0 • WT: 190 • BORN: 9/3/49

OBTAINED: Draft, 9th round, 1972

PRO: The value of a player is sometimes not realized until he is gone. Such is the case of Ray Easterling. With Easterling as the defensive "quarterback" for the Falcons, the club established a team record 26 interceptions in 1977. Easterling sustained a dislocated

elbow in the second game of the season at Los Angeles. "We realized just how important he is when we didn't have him," says Bennett. In addition to his interceptions, Easterling blitzes, and is one of the hardest hitters in football. Consider a 1977 performance against Chicago when he made two interceptions, caused a fumble, and made five tackles when he was the final man between the ball carrier and the goal. Games: 1972 (8), 1973 (1), 1974 (14), 1975 (14), 1976 (14), 1977 (14), 1978 (2).

COLLEGE: Ray earned All-American honors at the University of Richmond after going to the school as a walk-on.

PERSONAL: Off season rehabilitation required much of Easterling's offseason time, but he also found time to maintain his heavy speaking schedule at Christian-oriented banquets and events. Born: Richmond, Va. Residence: Richmond, Va. Married (Mary Ann).

		INT	ERCEPTIONS			
Year	Club	No.	Yards	Avg.	Long	TD
1972-	74			-		
1975	Atlanta	3	32	10.7	15	0
1976	Atlanta	3	33	11.0	19	0
1977	Atlanta	4	46	11.5	36	0
1978	Atlanta	. 1	1	1.0	1	0
TOTA	LS	11	112	10.2	36	0





Mike Esposito • 26

RUNNING BACK

BOSTON COLLEGE
HT: 6-0

WT: 186

WT: 186

5th YEAR
 BORN: 2/24/53

OBTAINED: Draft, 7th round, 1975

PRO: Although used sparingly, Esposito always remained ready throughout 1978. "He gets the utmost out of his ability," says Bennett. That determination is now carrying Espo into his fifth NFL season, and his savvy has provided some important moments for

the Falcons. In 1976, he starred by scoring the winning touchdown and rushing 82 yards as the Falcons stunned heavily-favored Dallas 17-10. In 1977, his special teams interception turned around the momentum in the Falcons' 35-7 season ending triumph over New Orleans. Twice he has been waived, only to be called back, and contribute to the club. Games: 1975 (0, Injured Reserve), 1976 (10), 1977 (14), 1978 (16).

COLLEGE: Espo enjoyed an excellent career at Boston College where he rushed for 2,765 yards in just over three seasons.

PERSONAL: Mike opened a health club during the offseason and devotes his time to managing his new business venture. Born: Wilmington, Mass. Residence: Atkinson, N.H. Married (Lee), two children.

RUSHIN	G					REC	CEIVIN	1G	
Year Club Att.	Yds.	Avg.	Long	TD	No.	Yds.	Avg.	Long	TD
1975 Atlanta	None					1	Vone		
1976 Atlanta	317	5.3	36	2	17	88	5.2	13	0
1977 Atlanta	101	3.0	23	0	1	-1	-1.0	-1	0
1978 Atlanta 7	21	3.0	7	0	3	10	3.3	4	0
TOTALS 101	439	4.3	36	2	21	97	4.6	13	0

ESPOSITO PLAYOFF RECORD

RUSHING		- 1	PASS	RECEI	VING				
Year Club Att.	Yds.	Avg.	Long	TD	No.	Yds.	Avg.	Long	TD
1978 Atlanta	6	3.0	6	0	1	7	7.0	7	0



Wilson Faumuina • 74

DEFENSIVE TACKLE • SAN JOSE STATE • 3rd YEAR
HT: 6-5 • WT: 270 • BORN: 8/11/54

OBTAINED: Draft, Round 1B, 1977

PRO: For two seasons, Faumuina has played the "fifth man" role along the Falcon defensive line. His role has been to come in as the nose guard on passing situations and go for the quarterback. "Throwing the quarterback is like a running back going 100 yards

for a touchdown. It's sweet," says Faumuina. "It's my job to freak out the centers." His job could be expanded this season. Possibly the most talented athlete on the squad, Faumuina could move into a starting role and start reaching his vast potential. So far, he has logged $3\frac{1}{2}$ sacks in '77 and 3 in '78. "He's got enough talent to pass those totals by midseason," says Bennett. "He's got tremendous physical ability. It's just going to be a question of how badly he wants it." Games: 1977 (14), 1978 (16).

COLLEGE: He was named All-West Coast as a junior and senior and was a third team All-American as a senior.

PERSONAL: The son of a Samoan Chieftain, Faumuina came to the United States at age six with his mother, who died soon afterwards. "The one thing I have left from by Samoan heritage is pride," says Wilson. Born: Samoan Islands. Residence: Los Angeles, Calif. Single.

	INT	ERCEPTION	S			
Year Club	No.	Yds.	Avg.	Lg.	TD	
1977 Atlanta			None			
1978 Atlanta		7	7.0	7	0	
TOTALS	1	7	7.0	7	0	

Wallace Francis • 89

WIDE RECEIVER		ARKANSAS A	M&N	 7th YEAR 		
HT: 5-11		WT: 190	•	BO	RN: 11/7/51	

OBTAINED: Trade, Buffalo, 1975.

PRO: For four years, all Wallace Francis wanted was a chance. He has got it the past two years and responded with 71 catches, including 45 last season, tying the record for a Falcon wide receiver. And that doesn't count another 12 in the playoffs. No Falcon



wide receiver has enjoyed such a season. When the Falcons were 1-3, it was a seven-catch, 153-yard performance by Francis that keyed a 23-20 victory over the New York Giants. When the Falcons beat Washington 20-17, Francis showed six catches for 72 yards. In the playoff game against Philadelphia, he had six catches for 135 yards, including a 37-yard game winner with 1:42 remaining. However, success has not been sudden. He began his career with Buffalo when the Bills had such receivers as Ahmad Rashad and J. D. Hill. Francis was used only on special teams, but his 29.9 yard average as a rookie led the AFC in kickoff returns in 1973 and included a 101 yarder and two for touchdowns. Prior to 1975 he was traded to the Falcons, but played a backup role, catching only 13 passes, four of which were touchdowns. 1976 was spent as a reserve behind John Gilliam, but with first-year coach Leeman Bennett in '77, Francis got his chance. In first start, he caught five passes for 69 yards as the Falcons upset Los Angeles. 17-6. Only in his final game, when a first quarter spleen injury took him out. did Francis fail to catch at least one pass. He enters 1979 in sixth place on the all-time Falcon receiving chart, 18 catches behind Paul Flatley. Games: 1973 (12), 1974 (14), 1975 (14), 1976 (14), 1977 (14), 1978 (16).

COLLEGE: While obtaining his bachelor of science degree in recreation, Wallace was a standout in both football and track at Arkansas AM&N.

PERSONAL: Outgoing and unselfish with his time, Wallace devoted his offseason to the youth in the Atlanta area. Born: Franklin, La. Residence: Marietta, Ga. Married (Ruby), one child.

KICKOFF	KICKOFF RETURNS						RECEIVING			
Year Club	No.	Yds.	Avg.	Long	TD	No.	Yds.	Avg.	Long	TD
1973 Buffalo	23	687	29.9	101	2			None	9-1	
1974 Buffalo	37	947	25.6	78	0			None		
1975 Atlanta	14	265	18.9	32	0	13	270	20.8	67	4
1976 Atlanta	9	156	17.3	30	0	2	24	12.0	12	0
1977 Atlanta	1	22	22.0	22	0	26	390	15.0	32	1
1978 Atlanta			None			45	695	15,4	54	3
TOTALS	84	2077	24.7	101	2	86	1379	16.0	67	8

FRANCIS PLAYOFF RECORD

	ne	CEIVING			
Year Club	No.	Yds.	Avg.	Long	TD
1978 Atlanta	12	201	16.8	45	2



Edgar Fields • 77

DEFENSIVE TACKLE/END • TEXAS A&M • 3rd YEAR
HT: 6-2 • WT: 255 • BORN: 3/10/54

OBTAINED: Draft, 3rd round, 1977

PRO: Edgar was one of the most pleasant surprises of the 1978 season when he stepped into the starting lineup late in the year to replace the injured Jeff Merrow. This year, he will be battling for the starting job from the beginning. "He's proven that he can play in

the league, and we expect a great year from him," says Bennett. Fields' touchdown-saving tackle on a fake punt against Washington may have been the difference in the Falcons making the playoffs. However, he had already demonstrated a penchant for the big play as a rookie when he blocked a punt to set up Atlanta's only score in a 7-0 victory at San Francisco. He also blocked a punt in a near upset of New England in '77. Despite his limited play, Fields has shown an ability to reach the quarterback, recording three sacks in two years. Games: 1977 (14), 1978 (16).

COLLEGE: Fields split his college years between Navarro Junior College and Texas A&M, where he made several all-American teams.

PERSONAL: Edgar devoted his offseason to preparation for 1978, working daily in the Falcon training complex. Born: Austin, Tex. Residence: Roswell, Ga. Single.



George Franklin • 40

RUNNING BACK • TEXAS A&I • 2nd YEAR HT: 6-3 • WT: 226 • BORN: 7/5/54

OBTAINED: Waivers, 1978 (St. Louis).

PRO: Summer camp will more than likely determine role for the vastly talented Franklin. "He has the potential to be one of the best running backs in the National Football League," says Bennett. "We will have to find out in camp if we can help him reach

that potential." After being drafted in second round by St. Louis in 1977, he missed entire season due to preseason knee injury. Was tried as a tight end

in Cardinal preseason camp last year before being released. Claimed by Falcons and saw limited action until play off contest against Dallas when he carried 10 times for 30 yards. Games: 1977 (0, injured reserve), 1978 (14).

COLLEGE: During college, George played for three consecutive NAIA National Champions at Texas A&I and averaged 6.6 yards per carry as a senior.

PERSONAL: Franklin moved to the Atlanta area during the offseason, spending his time in preparation for '79 campaign. Born: Seguin, Tex. Residence: Atlanta, Ga. Married (Amaryllis).

Lewis Gilbert • 88

TIGHT END		FLORIDA	•	2nd YEAR
HT: 6-4	•	WT: 225		BORN: 5/24/56

OBTAINED: Free Agent, 1978

PRO: Gilbert spent the preseason with the Detroit Lions before being claimed as a free agent by the Falcons during the middle of last season. Saw limited action on short yardage situations and special teams. He will enter training camp as one of only three

He will enter training camp as one of only three veteran tight ends on club. "The preseason will tell the story for Lewis," says Bennett. "He worked hard during the offseason, but we cannot really evaluate him until going through preseason drills." Games: 1978 (4).

COLLEGE: Lewis went to college as a fullback before moving to tight end.

PERSONAL: Lewis was serving as a graduate assistant when he was called by the Falcons. He returned to Gainesville in the offseason to coach and resume work on his graduate degree. Born: Naples, Fla. Residence: Gainesville, Fla. Married (Claudia).

Bob Glazebrook • 36

DEFENSIVE BAC	K •	FRESNO ST.	 2nd YE 		
HT: 6-1	•	WT: 200		E	ORN: 3/7/56

OBTAINED: Free Agent, 1978

PRO: Another question mark until training camp. Spent the '78 preseason with Oakland before being released late in camp. Signed by Falcons during season and used primarily on special teams. "He showed us he had good hands and we know he's got excellent strength," says Bennett, Games: 1978 (8).



COLLEGE: Bob remained in his native city to attend Fresno State University.

PERSONAL: Conditioning received all of Glazebrook's offseason attention. One of strongest players on squad, bench pressing nearly 400 pounds. Born: Fresno, Calif. Residence: Buford, Ga. Married (Sharon).



Scott Hunter • 16

OUARTERBACK ALABAMA HT: 6-2

WT: 210

8th YEAR BORN: 11/19/47

Pct.

OBTAINED: Free Agent, 1976

PRO: For two years in a row, Scott Hunter answered the call. Last year, there was no call, but Hunter was prepared as always. "You have to get yourself prepared," says Hunter. "If you can't step right in and win, you have no business being here." With Steve

Bartkowski injured the first half of 1977, Hunter started seven games and won four times. The previous season he led the Falcons to a stirring 17-10 upset over Dallas. However, his most brilliant performance was when he came off the bench to complete 10 of 11 passes for 138 yards and rally the Falcons to a 23-20 victory over New Orleans. When pitted against the heavily-favored Rams and Joe Namath in the 1977 season opener, it was Hunter who emerged victorious as he completed 10 of 17 attempts. All of this coming after he spent the 1975 season out of football, running for county commissioner and managing his appliance store. Ironically, his most impressive day came in a losing cause as Hunter completed 16 of 33 passes for 269 yards in a 10-6 loss at Washington. During his first quarterback career, Hunter was also successful as he led Green Bay to its only division championship since the Lombardi era in 1972 after going to the Packers in '71 as a sixth round draft choice, Games: 1971 (13), 1972 (14), 1973 (8), 1974 (1), 1975 (DNP), 1976 (8), 1977 (7), 1978 (0),

COLLEGE: Hunter was brilliant during his career at Alabama, completing 56.8 per cent of his passing attempts (382 of 672), and he led the Crimson Tide to three consecutive bowl appearances. He still holds more passing records than any other Alabama quarterback.

PERSONAL: Interest in a political career as well as co-owning an appliance store keep Hunter busy in the offseason, but this year he also found time to run in marathons, Born: Mobile, Ala, Residence: Daphne, Ala, Married (Debbie), two children. PASSING

Year	Club	Att.	Come	Pct.	Yards	TD	1	1-4	last.
			Comp.			10	Long	Int.	Int.
1971	Green Bay		75	46.0	1210	- 1	177	17	7.42
1972	Green Bay		86	43.2	1252	6 2	49	9	6.29
1973	Green Bay	84	35	41.7	442	2	30	4	5.26
1974	Buffalo				None				
1975	************				DNP				
1976	Atlanta	110	51	46.4	633	5	34	5	4.5
1977	Atlanta	151	70	46.4	898	2	49	3	1.99
1978	Atlanta				None				
TOTA	LS	707	317	44.8	4435	22	177	38	5.4
				RUSHI	NG				
Year	Club		Att.		Yds.	Avg.	Long		TD
1971	Green Bay		21		50	2.4	16		4
1972	Green Bay				37	1.7	12		5
1973	Green Bay		8		13	1.6	1		1
1974	Buffalo					None			
1975						DNP			
1976	Atlanta				41	2.9	16		1
1977	Atlanta				70	2.5	18		1
1978	Atlanta					None			
TOTA	LS		93		211	2.3	18		12

Alfred Jackson • 85

WIDE RECEIVER • TEXAS • 2nd YEAR
HT: 5-11 • WT: 184 • BORN: 8/3/55

OBTAINED: Draft, 7A round, 1978

PRO: Auspicious rookie debut with average of better than 20 yards per catch for 26 receptions. Biggest moment was "miracle reception" of Big Ben Right vs. Saints at Superdome, good for 57 yards and gamewinning score. Finest overall performance came at



San Francisco, four catches good for 113 yards. Also had 102 yard performance on five catches against St. Louis, thus becoming first Falcon rookie to ever have two 100 yard games receiving. Twenty-two of 26 receptions came in final nine games of regular season. Games: 1978 (15).

COLLEGE: Finished as the leading pass receiver in Texas history with 70 receptions for 1,411 yards despite the fact that he entered college as a defensive back.

PERSONAL: Alfred returned to Texas to complete work on his degree. Born: Dallas, Tex. Residence: Austin, Tex. Single.

	REC	EIVIN	G					KICKO	OFF RET	URNS	
Year Club 1978 Atlanta		Yds. 526	Avg. 20.2	Lg. 71	TD 2		No. 11	Yds. 225	Avg. 20.5	Lg. 30	TD 0
TOTALS	26	526	20.2	71	2		11	225	20.5	30	0
			PL	INT RETU	RNS						
Year Club		No.	FC	Yds.		Avg.		Lg.		TD	
1978 Atlanta		. 11	6	89		8.1		32		0	
TOTALS		11	6	89		8.1		32		0	
			JACKSO	N PLAYO	FFRE	CORD					
Year Club			No.	Yds			Avg.	L	ong		T
1978 Atlanta			1		4		4.0		4		1

Ernie Jackson • 30

DEFENSIVE BACK • DUKE • 8th YEAR
HT: 5-10 • WT: 176 • BORN: 4/11/50

OBTAINED: Trade, New Orleans, 1978

PRO: Secured by Falcons prior to last season to provide depth at cornerback. Paid big dividends in Wildcard Playoff against Philadelphia with great defensive play in end zone to save touchdown in final minute. Played primarily on special team units.



"Ernie did what we wanted," says Bennett. Games: 1978 (16).

COLLEGE: He is the only player in Atlantic Coast Conference history to be honored as both offensive and defensive player of the week during the same season.

PERSONAL: When not playing football, Jackson sharpens his athletic skills with a top notch tennis game. Born: Hopkins, S.C. Residence: Fayetteville, Ga. Married: (Ora).

INTE	RCEPTION	IS		
Year Club	No.	Yds.	Avg.	TD
1972-77 New Orleans	15	187	12.5	
1978 Atlanta		None		



John James • 6

PUNTER • FLORIDA • 8th YEAR HT: 6-2 • WT: 205 • BORN: 1/21/49

OBTAINED: Free Agent, 1972

PRO: On the surface, it was a bad year—but only by John James standards. While his gross punting average dropped under 40 yards per kick for the first time, consider several other facts. His net average of 34.0 remained among the highest in the NFL. He

trapped the opposition inside its own 20-yard line 24 times, second in the NFC, and less than half of his punts (49.5%) were returned, and those only for 5.4 yard average (and a long of 21 yards). Indeed, an off-year for John James is excellent for many kickers. However, James is a perfectionist, His idea of a good game came in the season opener against Houston when he pinned the Oilers inside their 10-yard line four times while averaging 42.7 vards per kick. Or against Chicago in 1977 when his punting was so impressive that the Bears eventually declined a penalty against the Falcons after a James punt went out of bounds at the 12-yard line. In each of the last three seasons. James has punted over 100 times, and he has only had one of those kicks blocked. His 109 punts last season were the most anybody has ever kicked in a single season in the NFL. For three consecutive years (1975-1977) he was named the Pro Bowl punter for the NFC, and it wasn't just because he could kick the ball far. In the last two years, he has had 45 kicks inside the 20-yard line. The primary reason is his "Poocher" punt. "Good things can happen with the Pooch if you do it right," explains James. "Kick it to the corner and the guy can mishandle it. Or he can get hit right there. Or we can down it. That's a 75 per cent chance. About the worst thing is it can go into the end zone." Games: 1972 (14), 1973 (14), 1974 (14), 1975 (14), 1976 (14), 1977 (14), 1978 (16).

COLLEGE: In storybook fashion James walked out of the Florida student body and made the team as a junior after never playing high school football. However, there was precedent. His father is a former Gator grid hero.

PERSONAL: The offseason is no time for rest for James. He works with real estate in the Gainesville area, has his own pecan farm, and an excellent golf game. Born: Panama City, Fla. Residence: Gainesville, Fla. Married (Bunnie), three children.

			PUNTING			
Year	Club	No.	Yards	Avg.	Long	Blkd.
1972	Atlanta	61	2609	42.8	59	0
1973	Atlanta	63	2682	42.6	72	0
1974	Atlanta	96	3891	40.5	61	1
1975	Atlanta	89	3696	41.5	75	0
1976	Atlanta	101	4253	42.1	67	0
1977	Atlanta	105	4349	41.4	61	0
1978	Atlanta		4227	38.8	57	1
TOTA	LS	624	25707	41.2	75	2
		JA	MES PLAYOFF R	ECORD		
			PUNTING			
Year	Club	No.	Yards	Avg.	Long	Blkd.
1978	Atlanta	13	457	35.2	49	0

Alfred Jenkins • 84

WIDE RECEIVER • MORRIS BROWN • 4th YEAR
HT: 5-10 • WT: 170 • BORN: 1/25/52

OBTAINED: Free Agent, 1975

PRO: It took a broken collar bone to do what the NFL could not—stop Alfred Jenkins. However, even that could not break his consecutive game streak. The injury came in the season opener last year against Houston, however, Jenkins caught two passes before



being sidelined and entering the '79 season, he has caught passes in 41 consecutive games. Only once in his career in Atlanta, has he failed to catch at least one pass in a game. He is already the fourth leading receiver in Falcon history and needs only 18 more catches to tie Art Malone for third place. Only Ken Burrow has caught more balls at wide receiver. However, nobody in Falcon history has averaged better than Jenkins' 18.2 yards per catch average. The figures are even more impressive when one considers that Jenkins has never had the luxury of a healthy Steve Bartkowski. In fact, during his streak, Jenkins has caught passes from five different quarterbacks and has never had the same QB for more than seven consecutive games. Not bad for a guy who was supposed to be too small for the NFL. He was cut after an initial NFL tryout at Houston, but later caught on with Birmingham of the World Football League. He was the sensation of the league as the club won the first-and only-World Bowl championship in 1974. Seven times he has had more than 100 yards receiving in a single game. Games: 1975 (14), 1976 (14), 1977 (14), 1978 (1).

COLLEGE: Despite a brilliant career at Atlanta's Morris Brown, there were no calls for Jenkins during the 1972 draft. He won letters in four different sports.

PERSONAL: Offseason rehabilitation occupied most of Jenkins time, but he also worked as a television commentator for a local Atlanta station. Born: Hogansville, Ga. Residence: Atlanta, Ga. Married (Carolyn).

ALFR			

ALFREDS	IUU IAND	DAIS		
	No.	Yds.	Avg.	TD
Sept. 25, '77 at Washington	7	152	21.2	0
Dec. 14, '75 vs San Francisco	7	147	21.0	2
Nov. 30, '75 at Oakland	4	106	26.5	0
Nov. 23, '75 vs. Denver	6	106	17.7	2
Nov. 2, '75 at New Orleans	4	102	25.5	0
Nov. 28, '76 at Houston	5	102	20.4	1
Dec. 12, '76 vs Green Bay	6	101	16.8	0

				RECEIVING			KICKOFF RETURNS				
Year	Club	No.	Yds.	Avg.	Long	TD	No.	Yds.	Avg.	Long	TD
1975	Atlanta	. 38	767	20.2	68	6	1	24	24.0	24	0
1976	Atlanta	41	710	17.3	34	6			None		
1977	Atlanta	39	677	17.4	73	4			None		
1978	Atlanta	2	28	14.0	22	0			None		
TOTA	LS	120	2182	18.2	73	16	1	24	24.0	24	0



June Jones • 14

QUARTERBACK • PORTLAND STATE
HT: 6-4 • WT: 200 •

OBTAINED: Free Agent, 1977

PRO: Jones proved his worth last season, beating two of the best teams in the NFL in Houston and Los Angeles. He earned the starting job during preseason, guiding the Falcons to victories over the New York Jets and Washington. Stepped in after

3rd YEAR

BORN: 2/19/53

Bartkowski injured on Monday Night game against Los Angeles and led come-from-behind victory. Worked during offseason to improve strength in throwing arm. His savvy impresses Falcon coaches. "I'm not the fastest or strongest guy in the world," says Jones. "The main thing is, June doesn't make mistakes," says Bennett. His only touchdown pass of season was 38-yard completion to Bubba Bean that proved to be difference in 20-14 victory over Oilers. Was 7 for 11 and 87 yards in relief of Bartkowski against Rams. Also started games against Los Angeles (away) and Cleveland. The previous season, Jones' only action came in final series of downs in season finale against New Orleans. Was cut during the 1977 preseason, but resigned before opening game. Games: 1977 (1), 1978 (7).

COLLEGE: Jones stayed busy during college, attending Oregon, Hawaii before getting an opportunity to play at Portland State. When given the chance, he responded by throwing for 3,518 yards and 25 touchdowns during his senior season.

PERSONAL: Jones has a degree in business, but also expresses an interest in coaching. The low-keyed Jones also enjoys spending time on the golf course, where he has a five handicap. Born: Portland, Oregon. Residence: Portland, Oregon. Married (Diane), one child.

	PA	SSING						
Year Club	Att.	Comp.	Yds.	Pct.	Avg.	TD	Int.	LG
1977 Atlanta	1	1	-1	100.0	-1.00	0	0	-1
1978 Atlanta	79	34	394	43.0	5.0	- 1	4	38
TOTALS	80	35	393	43.7	4.9	1	4	38



Mike Kenn • 78

 OFFENSIVE TACKLE
 • MICHIGAN
 • 2nd YEAR

 HT: 6-6
 • WT: 257
 • BORN: 2/9/56

OBTAINED: Draft, 1st round, 1978

PRO: Kenn's first season was most successful in the eyes of Falcon coaching staff. Came in and started immediately at left tackle, never missing a starting assignment. "He showed a lot of poise for a first year player," says Bennett. "He's got the kind of frame

that will enable him to get stronger and stronger as he gets older without losing quickness." Gained national attention with strong performance against Cowboys' Harvey Martin in NFC playoffs. First year efforts earned Kenn a place on Football Writers 1978 All-NFL Rookie squad. Games: 1978 (16).

COLLEGE: Mike went to Michigan as a lean tight end before earning All-American honors as a senior at the left tackle position.

PERSONAL: Marriage highlighted Mike's offseason. He also spent time working out and dabbing in his father's business. Born: Evanston, III. Residence: Morton Grove, III. Married (Joanie).

Fulton Kuykendall • 54

LINEBACKER • UCLA • 5th YEAR
HT: 6-5 • WT: 225 • BORN: 6/10/53

OBTAINED: Draft, 6th round, 1975

PRO: Although he has not gained the recognition, the Falcon coaching staff does not feel there is a better linebacker in the National Football League. Was shunned in last year's Pro Bowl voting despite Leading Falcon defensive unit in tackles with 284 (98).



unassisted, 186 assists). Most outstanding performance came at New Orleans when he had 11 unassisted stops and 15 assists as well as causing two fumbles. Also enjoyed excellent game at Tampa Bay with 10 unassisted tackles and 10 more assists. His play also included four regular season sacks plus another against Dallas during playoffs. In NFC Wildcard playoff game, he recovered two fumbles and was credited with four caused fumbles during regular season. Reckless style of play on Falcon special teams earned him nickname of "Captain Crazy" and endeared him to Falcon fans in 1975. Next two seasons were cut short due to injuries. A back injury halted his season midway through 1977 and a broken arm in the fifth game of 1978 sent him to injured reserve. "We sincerely do not feel there is a better linebacker in the league," says Bennett. Games: 1975 (14), 1976 (7), 1977 (5), 1978 (16).

COLLEGE: Injuries also slowed down Kuykendall's collegiate career, but he served as captain during his senior season.

PERSONAL: Kuykendall completed work on his college degree in kinesiology during the offseason before returning to Atlanta to begin working out for the season. Born: Coronado, Calif. Residence: Los Angeles, Calif. Single.



Rolland Lawrence • 22

CORNERBACK • TABOR • 7th YEAR
HT: 5-10 • WT: 179 • BORN: 3/24/51

OBTAINED: Free Agent, 1973

PRO: For a man who had to talk his way into the NFL, Rolland Lawrence has had quite a career. Although he missed repeating as an All-NFC player last season, he still led the Falcons with six interceptions marking the fourth consecutive year he has led the

club. His career total of 30 is only one shy of Ray Brown's career record of 31. Lawrence saved his best for the biggest moment as he picked off two passes in Atlanta's Monday Night victory over Los Angeles. Three of his six interceptions came against the Rams. Lawrence also is the Falcon career holder in punt returns with 106 (only one in '78) and 745 yards, and 7.0 yard average rates third best in club history. Has also served as kickoff return man. His 24.8 yards average in 1976 is fourth best mark in team history. Was named All- NFC in 1977 when he intercepted seven passes for 19.7 average despite having three touchdown returns (two interceptions, one fumble recovery) nullified because of penalties. Excellent season came after his mother died two days before regular season opener and Lawrence dedicated year to her memory. Despite size, he has yet to miss a game during his career, playing in 86 consecutive regular season games and two playoff contests. Games: 1973 (14), 1974 (14), 1975 (14), 1976 (14), 1977 (14), 1978 (16).

COLLEGE: Lawrence played collegiately at tiny Tabor College (Hillsboro, Kansas) where he gained over 4,000 yards as a running back as well as playing in the secondary.

PERSONAL: Lawrence got an early feel for competition from a family that included 10 boys and four girls. His hobbies include golf, fast-pitch softball, and basketball. Born: Franklin, Pa. Residence: Franklin, Pa. Single.

	KICKOFF	RETURN	45				IN	LEHCEP	LIONS	
Year Club	No.	Yds.	Avg.	LG	TD		No.	Yds.	Avg.	LG
1973 Atlanta	3	71	23.7	28	0		1	81	81.0	B1
1974 Atlanta		N	one				1	0	0.0	0
1975 Atlanta	4	80	20.0	24	0		9	163	18.1	t87
1976 Atlanta	21	521	24.8	36	0		6	43	7.2	22
1977 Atlanta	1	13	13.0	13	0		7	138	19.7	36
1978 Atlanta		N	one				6	76	12.7	44
TOTALS	29	685	23.6	36	0		30	501	16.7	t87
			P	UNTF	RETURNS	3				
Year Club			No.		FC	Yds.		Avg.	LG	TD
1973 Atlanta				Non	ie			-7		
1974 Atlanta				Nor	ie					
1975 Atlanta				Nor	ie					
1976 Atlanta			54		5	376		7.0	24	0
1977 Atlanta			51		10	352		6.9	37	0
1978 Atlanta			1		1	17		17.0	17	0
TOTALS			106		16	745		7.0	37	0
		L	AWREN	CE PL	AYOFF	RECORD				
Year Club					No.	Yds		Avg.		LG
1978 Atlanta					. 1	0		0.0		0

Mike Lewis • 69

DEFENSIVE TACKLE • ARKANSAS AM&N HT: 6-4 • WT: 260 • 10th YEAR
 BORN: 7/14/49

OBTAINED: Free Agent, 1970

PRO: A mainstay along the Falcon defensive line for years, Lewis has enjoyed great success in past two years. "He's not a headline guy, but he's there play after play," says Bennett. Although not a headliner, Lewis has now been in the NFL for 10 years, plugging



gaps all the while. Since 1971 season, he has missed only two games of a possible 82. During the past two years, he has alternated with Wilson Faumuina, depending on whether it is passing or running situation. Looking back, it has been a remarkable performance for a man who came in as an unheralded free agent. "The first year is the toughest," says Mike. "That's when you've got to make the team and to make it you've got to have a good camp." However, it was the second year of his career that saw him temporarily leave the NFL when he was waived. "A couple of players got hurt and instead of letting me go, the Falcons recalled me and I got another reprieve. You have to have those kind of breaks at the beginning if you are a free agent. After that, you make it on your own." Games: 1970 (14), 1971 (9), 1972 (14), 1973 (14), 1974 (14), 1975 (14), 1976 (12), 1977 (14), 1978 (16).

COLLEGE: Mike had an outstanding career as a linebacker in college and recalls his early impressions of the "nutcracker" drill. "I was strong enough to hold off the blocker, and I was plenty fast then," says Mike. "They had a hard time stopping me."

PERSONAL: Backgammon (I'd be number one seed if we had a tournament), movie going, and basketball give Mike plenty to do during the winter months. Born: Houston, Tex. Residence: Atlanta, Ga. Married (Darlene), one child.

Ron McCartney • 56

LINEBACKER • TENNESSEE • 4th YEAR
HT: 6-1 • WT: 223 • BORN: 7/29/54

OBTAINED: Waivers, 1977 from Los Angeles

PRO: Ron played primarily on Falcon special teams last season after rejoining the team in the season's second week. Although his play has been limited during his two years in Atlanta, he has displayed a nose for the ball, recovering three fumbles in 1977 and



another last season. Was originally a third round draft choice by Los Angeles, but missed his entire rookie year in '76 due to injuries. Games: 1976 (0), 1977 (14), 1978 (15).

COLLEGE: Ron played defensive end for Volunteers, and was chosen the outstanding defensive player in the Liberty Bowl as a junior.

PERSONAL: McCartney spent the offseason completing work on his degree at Tennessee. Born: Charleston, W. Va. Residence: Knoxville, Tenn. Single.



Tim Mazzetti • 4

PLACEKICKER • PENNSYLVANIA HT: 6-1 • WT: 175 • 2rd YEAR BORN: 2/1/56

OBTAINED: Free Agent, 1978

PRO: Mazzetti's story may have been the most dramatic of the entire 1978 NFL season as he moved from obscurity to the hero of Walter Mittys' throughout the country. Joined the Falcons in the season's seventh week (Atlanta. 2-4 at time) and

played large role in club's playoff drive. His points proved to be difference in five regular season victories as well as Wild Card decision over Philadelphia. Regular season field goal percentage of 81.3 (13 of 16) was best in the NFC (third best in NFL). Also added two more field goals in playoffs to finish 15 of 19 for year. Converted 18 extra points without a miss. In addition, his touchback rate of 10.5% on kickoffs was the sixth-best rate in the NFC. His 57 points led club in scoring. Records included most consecutive field goals without a miss, nine, best field goal percentage for season, and most field goals in a single game, five (tied club mark). His five field goals came before Monday Night TV audience to provide all points in Atlanta's 15-7 decision over Los Angeles. He twice hit field goals on final play of game to win (29 yard field goal with :01 remaining at San Francisco and 32 yard field with :00 remaining against Washington). His points were also difference in both victories over New Orleans (20-17 each time). Prior to coming to Falcons. Mazzetti had kicked for Eagles during the preseason and had tryouts with New Orleans and Dallas. His greatest admirer may be his holder, John James, "He's a cool one. Nothing seems to bother him. He has ice water in his veins," Games: 1978 (10).

COLLEGE: Mazzetti proved accurate when given the opportunity at Penn. plus setting a school record with a 53-yard field goal. Also played for nationally ranked Quaker soccer team.

PERSONAL; A native American, Mazzetti moved to Brazil at the age of three and lived there until going to Penn at age of 18. Born: Greenwich, Conn. Residence: Atlanta, Ga. Single.

			SCORING				
Year	Club	XP.	XPA	FG	FGA	Points	
1978	Atlanta	18	18	13	16	57	
TOTA	LS	18	18	13	16	57	

		MAZZETTI	PLAYOFF R	ECORD		
		5	CORING			
Year	Club	XP	XPA	FG	FGA	Points
1978	Atlanta	4	4	2	3	10

Dewey McClain • 52

LINEBACKER • E. CENTRAL UNIVERSITY • 4th YEAR
HT: 6-3 • WT: 230 • BORN: 4/24/54

OBTAINED: Free Agent, 1976

PRO: The big play is Dewey's game, and last year he had plenty of them. Despite playing only in passing situations, there were 7½ sacks (two in the opening win against Houston), two fumble recoveries, and three caused fumbles. "That's the kind of athlete

Dewey is," says Bennett. "He can make things happen." Came to Atlanta as a free agent, but role has grown larger each season. Is the biggest member of the Falcon linebacking corps. Games: 1976 (14), 1977 (13), 1978 (16).

COLLEGE: McClain played both football and basketball in college and earned his degree in history.

PERSONAL: Dewey devotes his offseason to helping the youth of his native town. "I want to take time to help them just as people took time to help me," says Dewey. Born: Okmulgee, Okla. Residence: Okmulgee, Okla. Married (Linda), two children.

Phil McKinnely • 73

OFFENSIVE TACKLE • UCLA • 4th YEAR HT: 6-4 • WT: 250 • BORN: 6/8/54

OBTAINED: Draft, 9th round, 1976

PRO: A forgotten man until late in the season, McKinnely was invaluable to Falcons during club's playoff drive. His opportunity came in the season's 12th week when starting right tackle Warren Bryant suspense.

tained a knee injury. McKinnely started remaining games as well as playoff contests against Philadelphia and Dallas. "His performance under pressure was super," says Bennett. Prior to last year, formance under pressure was super," says Bennett. Prior to last year, McKinnely had alternated at left tackle every play with Brent Adams during '77 season after serving as backup during rookie year. Games: 1976 (14), 1977 (14), 1978 (14).

COLLEGE: McKinnely turned down numerous college basketball offers to play football for Bruins of UCLA.

PERSONAL: Phil returned to his native Oakland for the offseason Born; Oakland, Calif. Residence: Oakland, Calif. Single.



Jeff Merrow • 75

DEFENSIVE END HT: 6-4 WEST VIRGINIA WT: 250 5th YEAR
 BORN: 7/11/53

OBTAINED: Draft, 11th round, 1975

PRO: Spirit and competitiveness blend perfectly with Falcon defensive scheme. "He's a street fighter," says Bennett. "He's probably got more tenacity than any athlete we have." Defensive line coach Jim Champion puts it another way, "He likes this life, and

he's not going to let any one beat him out of it." Was thrown to the fire early in career when then-starter Claude Humphrey went down with knee injury in 1975. Merrow moved in as rookie starter. A year later he also received late notice of starting position when Falcons sent John Zook to St. Louis in a trade. Enjoyed great season in 1977 when he tied with Humphrey for club lead in sacks with 10. Last year, injuries slowed Merrow down considerably, but he still enjoyed fine season as he started all but two games. Games: 1975 (12), 1976 (14), 1977 (14), 1978 (14).

COLLEGE: The memory of his 11th round selection still lingers with Merrow. "I was offended," he recalls. "I was also perturbed, disappointed, and disgusted. What's ability? I see people with tons of ability and they can't play worth a flip." Actually Merrow probably would have gone much higher had it not been for nagging injuries during junior and senior seasons.

PERSONAL: The purchase of a boat led Jeff to Atlanta's nearby lakes daily during the offseason. Born: Akron, Ohio. Residence: Douglasville, Ga. Single.



Mary Montgomery • 71

OFFENSIVE TACKLE

SOUTHERN CAL WT: 255 9th YEAR
 BORN: 2/8/48

OBTAINED: Free Agent, 1978

PRO: Signed as late season addition when Warren Bryant suffered knee injury. A former number one selection by Denver in 1971, and has also played with New Orleans. Games: 1971 (12), 1972 (14), 1973 (10), 1974 (3), 1975 (14), 1976 (12), 1978 (1).

COLLEGE: Marv made several All-American squads after transferring to USC from Los Angeles Valley Junior College.

PERSONAL: Montgomery returned to Colorado for the offseason. Born: Tor rence, Calif. Residence: Aurora, Colo. Single.

Jim Mitchell . 86

TIGHT END • PRAIRIE VIEW • 11th YEAR
HT: 6-1 • WT: 235 • BORN: 10/19/47

OBTAINED: Draft, 4th round, 1969

PRO: This durable veteran enjoyed a comeback last season when he caught 32 passes and broke a two-year drought in touchdown receptions. The total was nearly as many as he had caught during the past two seasons combined, but two were the biggest. His



catch of a one-yard pass from Steve Bartkowski defeated New Orleans in Atlanta, and his grab of a 19-yard pass against Philadelphia put the Falcons in position to win. In the process, Mitchell surpassed the 4,000-yard mark in career receiving yards and should pass another milestone this year, needing only 11 catches to reach the 300 catch plateau. Many of his Falcon records will not be touched for years. During his career he has missed only three of a possible 144 games, holding the club record for most games played. His 289 career catches for 4,230 yards and 26 touchdowns are all easily team records. His touchdown total of 27 (26 pass receiving, one rushing) is another club record. He was voted Player of the Year in 1970 after catching 44 passes for 650 yards and six touchdowns. Enjoyed his best day in three seasons in a losing cause against Chicago when he caught five passes for 65 yards and a touchdown. Also had four catches vs. New Orleans in Atlanta. Games: 1969 (14), 1970 (14), 1971 (13), 1972 (14), 1973 (14), 1975 (14), 1976 (14), 1977 (12), 1978 (16).

COLLEGE: Mitchell was a four letter winner in both football and baseball at Prairie View.

PERSONAL: Jim remained in Atlanta during the offseason and played with the Falcon basketball team. Born: Shelbyville, Tenn. Residence: Atlanta, Ga. Married (Marjorie), two children.

		RECE	IVING					F	USHING		
Year	Club	No.	Yds.	Avg.	LG	TD	Att.	Yds.	Avg.	LG	TD
1969	Atlanta	22	339	15.4	142	4	5	77	15.4	40	0
1970	Atlanta	44	650	14.8	t51	6	5	23	4.6	112	1
1971	Atlanta	33	593	18.0	43	5	4	25	6.3	24	0
1972	Atlanta	28	460	16.4	140	4	2	19	9.5	18	0
1973	Atlanta	32	420	13.1	50	0	5	34	6.8	13	0
1974	Atlanta	30	479	16.0	52	1	3	21	7.0	15	0
1975	Atlanta	34	536	15.8	32	4			None		
1976	Atlanta	17	209	12.3	39	0	1	-6	- 6.0	-6	0
1977	Atlanta	17	178	10.5	17	0	1	-6	- 6.0	-6	0
1978	Atlanta	32	366	11.4	24	2			None		
TOTA	LS	289	4230	14.6	52	26	26	187	7.2	40	1

MITCHELL PLAYOFF RECORD

	H	ECEIVING			
Year Club	No.	Yds.	Avg.	Long	TD
1978 Atlanta	3	35	11.7	19	1



Tom Moriarty • 45

DEFENSIVE BACK HT: 6-0 BOWLING GREEN WT: 185 3rd YEAR
 BORN: 4/7/53

OBTAINED: Free Agent, 1977

PRO: Although he has played sparingly in Falcons secondary, Moriarty's special teams play has been spectacular during the past two seasons. His recovery of a blocked punt against Houston in season opener proved to be the difference in a 20-14

Atlanta victory. His coverage is also a large reason the Falcon's have ranked among league's net punting leaders. "He is the best special teams player I've ever seen," says punter John James. "Just the fact that he's there breeds confidence." "Special teams are a part of the game where you can make things happen in a split second and change the trend of the game," says Tom. "It's like a bowling ball hitting tenpins." While not being doubled and tripled team in his special team efforts, Moriarty serves as the Falcon backup at strong safety. Games: 1977(14), 1978 (14).

COLLEGE: Moriarty's all-out hustle at Bowling Green earned him a tryout with the Dallas Cowboys in 1976, but proved unsuccessfull.

PERSONAL: A devoted family man, Tom spends his offseasons working in his hometown of South Euclid, Ohio. Born: South Euclid, Ohio. Residence: South Euclid, Ohio. Married (Cindy). One child.



36

Robert Pennywell • 59

LINEBACKER • GRAMBLING • 3rd YEAR
HT: 6-1 • WT: 222 • BORN: 11/6/54

OBTAINED: Free Agent, 1977

PRO: Steady play at middle linebacker played large role in 1978 Falcon success. Was slated for a backup role until beating out incumbent Ralph Ortega in preseason and started every regular season contest. Had 6½ sacks for season, all coming in final ten

games. Had a sack and fumble recovery in key matchup against Washington and also had a sack and caused a fumble in Wild Card game against the Eagles. Two years ago, he was also slated for second line position, but gained starting job when Fulton Kuykendall was injured and played very well (three sacks, two pass interceptions, and a fumble recovery). Not a bad two years for a man who had quit the game in '76. "At the time, I thought it was the best thing to do," recalls Robert. "I wasn't mentally prepared for the game any more." Was originally a sixth round draft choice of the San Francisco 49ers. Game: 1977 (14), 1978 (16).

COLLEGE: Pennywell was the leading tackler at Grambling as a senior.

PERSONAL: Robert is one of several Pennywells to play for Grambling. His cousin, Carlos, is a Grambling graduate and is currently playing for New England. Born: Shreveport, La. Residence: Norcross, Ga. Married (Debra). One child.

	11.	LILACLE	10143			
Year	Club	No.	Yds.	Avg.	Lg.	TD
1977	Atlanta	2	30	15.0	20	1
	Atlanta		None			
TOTA	LS	2	30	15.0	20	1

Ricky Patton • 33

RUNNING BACK • JACKSON ST. • 2nd YEAR
HT: 5-11 • WT: 185 • BORN: 4/6/54

OBTAINED: Draft, 10th round, 1978

PRO: Ricky surprised many people when he made the team as a late round draft selection, and spent most of the season in a backup role. "He's got outstanding speed, and should improve with the experience he gained last season." says Bennett, Patton's biggest

gained last season," says Bennett. Patton's biggest day came at home against San Francisco when he rushed 10 times for 33

yards. Games: 1978 (16).

COLLEGE: As a senior, Ricky rushed for 640 yards and had a 5.6 yards per carry average, but most impressive was the style in which he scored his seven touchdowns. Five of the runs were better than 40 yards.

PERSONAL: Ricky spent the offseason in Atlanta in preparation for 1979. Born: Flint, Mich. Residence: Gautiar, Miss. Single.

Dennis Pearson • 81

WIDE RECEIVER • SAN DIEGO STATE • 2nd YEAR
HT: 5-11 • WT: 177 • BORN: 2/9/55

OBTAINED: Draft, 5th round, 1978

PRO: Dennis Pearson established himself as the best kickoff return man in the history of the Falcons during his rookie year. His 26.7 yard average was second in the NFC and the best ever for a Falcon while his 100 yard kickoff return against St. Louis also set a

team mark. His play at wide receiver was primarily as a back up man, but he managed five receptions. Is again expected to play a key role in special teams, serving as punt returner as well as kickoff return specialist. Game: 1978 (16).

COLLEGE: Enjoyed excellent senior season after transferring to San Diego State from Washington State. He caught 49 passes for 964 yards and had five touchdown grabs.

PERSONAL: Dennis spent the offseason in Washington, but returned to Atlanta in May to acclimatize to the Southern climate. Born: Seaside, Calif. Residence: Seattle. Single.

		RECE	IVING				KICKOFF RETURNS				
Year 1978	Club Atlanta	No. 5	Yds.	Avg. 14.2	Long 17	TD 0	No. 25	Yds. 662	Avg. 26.7	Long 100	TD 1
TOTA	LS	5	71	14.2	17	0	25	662	26.7	100	1
				RU	SHING						
Year	Club			N	lo.	Yards	Avg.		Long		TD
1978	Atlanta				1	1	1.0		1		0
TOTA	LS				1	1	1.0		1.1		0
			PEAR	SONP	LAYOFF	RECOR	D				
				CICKO	F RETL	IRNS					
Year	Club				No.	Yds.	Avg.		Lg.		TD
1978	Atlanta				4	107	26.8		36		0





Tom Pridemore • 27

FREE SAFETY HT: 5-10 WEST VIRGINIA WT: 186 • 2nd YEAR BORN: 4/29/56

OBTAINED: Draft, 9th round, 1978

PRO: Pridemore's year as an understudy suddenly turned into a year of on-the-job training last season when an injury to Ray Easterling thrust him into the starting lineup in the season's third week. It was a tough indoctrination, but he responded by leading

the entire secondary in tackles. His biggest day came in a 14-0 whitewash of Detroit when he made a fourth-down tackle at the Atlanta goal and then recorded a sack on a fourth down play at the Falcon 12-yard line. "For a rookie, he did a remarkable job under extremely difficult circumstances," says Bennett. "He's smart, tough, and not afraid to hit you." When the year began, he was slated for special teams duty. His blocked punt was recovered for the game-winning score in victory over Houston. Games: 1978 (16).

COLLEGE: Pridemore finished his career at West Virginia as the fifth alltime leader in NCAA interception return yardage.

PERSONAL: In a most unusual offseason occupation, Pridemore worked as a page in the West Virginia legislature. Born: Ansted, W. Va. Residence: Ansted, W. Va. Single.

	IN	TERC	EPTIONS	5		KICKOFF RETURNS							
	Club Atlanta	No.	Yds.		Long	TD 0	No.	Yds.	Avg. 17.8	Long 20			
TOTA	LS	1	0	0.0	0	0	4	71	17,8	20	0		

PRIDEMORE PLAYOFF RECORD KICKOFF RETURNS

Year	Club	No.	Yards	Avg.	Long	TD
1978	Atlanta	2	36	18.0	20	0



Frank Reed • 28

STRONG SAFETY • WASHINGTON • 4th YEAR
HT: 5-11 • WT: 193 • BORN: 5/13/54

OBTAINED: Draft, 8th round, 1976

PRO: Rebounded from sophomore slump of '77 with excellent season last year. Won starting job at safety during preseason after playing corner first two years. Five fumble recoveries tied club record set by Greg Brezina in '69 and Ralph Ortega in '77. Enjoyed big-

gest game of season against LA on Monday Night when he recorded two sacks. Only interception of year came at home against San Francisco. Special teams ability reflected in blocked punt last season against Tampa Bay. Also blocked punt at New Orleans during '77. Was starter as rookie in '76 but beaten out by Rick Byas after third game of '77 season. Started every game last season. Games: 1976 (14), 1977 (14), 1978 (16).

COLLEGE: Frank spent three years as a starter in the Huskie secondary after going to Washington as a receiver.

PERSONAL: One of eleven children, Frank had two brothers that also played professional football, and four children in the family played collegiately. Born: Seattle, Wash. Residence: Decatur, Ga. Single.

	INTE	RCEPTIO	NS		
Year	Club	No.	Yds.	Avg.	TD
1976	Atlanta	3	48	16.0	0
1977	Atlanta			None	
	Atlanta		38	38.0	0
TOTA	IS	4	86	21.5	n

Billy Ryckman • 82

WIDE RECEIVER • LOUISIANA TECH • 3rd YEAR HT: 5-11 • WT: 172 • BORN: 2/28/55

OBTAINED: Draft, 10th round, 1977

PRO: "The best hands I've ever seen," says Falcon GM Eddie LeBaron. Many agree after remarkable '78 season in which he caught 45 passes. Was given starting opportunity when Alfred Jenkins sustained a broken collar bone in season opener. Failed to catch



a pass in only one game (LA in Atlanta), and had high of eight catches (one shy of club record) for 107 yards vs. Chicago. Made diving reception with seconds remaining to set up game-winning field goal against Washington. Also caught 59-yard game-tying touchdown pass with less than a minute remaining to set up Falcon victory at San Francisco. Caught three or more passes in seven different games. Had 24-yard touchdown catch for first score in 14-0 win over Detroit. Also served as punt return specialist, returning 28 kicks for 227 yards. "I'm so slow that it fools all those guys after chasing people like Rick Upchurch," deadpans Ryckman. Games: 1977 (14), 1978 (16).

COLLEGE: Ryckman spent most of his career on the bench behind such notables as Roger Carr (Baltimore) and Pat Tilley (St. Louis) before getting a chance to play as a senior. He then caught 77 passes for 1,382 yards to lead the nation in receiving.

PERSONAL: One of the most colorful Falcons with boyish features and impish grin. "A girl will come up to me and ask me what I do. I tell them," says Billy. "They don't believe me. So nine of ten times, I tell 'em I'm a fireman." Offseason activities included an abbreviated trip to Europe. Born: LaFayette, La. Residence: Norcross, Ga. Single.

		R	ECEIVIN	G				KICK	OFF RET	URNS	
Year	Club	No.	Yds.	Avg.	LG	TD	No.	Yds.	Avg.	LG	TD
1977	Atlanta	1	5	5.0	5	1	1	0	0.0	0	0
1978	Atlanta	45	679	15.1	59	2			None		
TOTA	ALS	46	684	14.8	59	3	1	0	0.0	0	0
				PU	NT RETUR	INS					
Year	Club			No.	FC	Yds.		Avg.	L	G	TD
1977	Atlanta			7	2	40		5.7	2	20	0
1978	Atlanta			28	17	227		8.1	3	88	0
TOTA	LS			35	19	267		7.6	3	38	0

			TUKMA	NPLATO	FFRE	CORL	,				
		ECEIVIN	G					PUN	NT RETU	RNS	
Year	Club	No.	Yds.	Avg.	LG	TD	No.	Yds.	Avg.	Long	TE
1978	Atlanta	2	27	13.5	22	0	5	14	28	13	0



Paul Ryczek • 53

CENTER • VIRGINIA • 6th YEAR HT: 6-2 • WT: 239 • BORN: 6/25/52

OBTAINED: Draft, 1974, 10th round.

PRO: Again slated for snapping duty on Falcon special team units unless he unseats incumbent Jeff Van Note. Excellent snapper, who never failed under pressure of 1978. Also ranks as one of top down-field coverage men on special teams. Only starting assign-

ment came in final four games of 1976 when Van Note was injured. Played key role in Atlanta's 17-10 upset of Dallas Cowboys. Games: 1974 (14), 1975 (14), 1976 (14), 1977 (14), 1978 (16).

COLLEGE: Paul attended Virginia where he was All-Atlantic Coast Conference.

PERSONAL: Brother, Dan, is special teams center for Rams. Captains Falcon basketball team during offseason, and other interests include marathon running and racquetball. Born: Mentor, Ohio. Residence: Roswell, Ga. Married (Carol), two children.



Dave Scott • 70

 OFFENSIVE TACKLE
 • KANSAS
 • 4th YEAR

 HT: 6-4
 • WT: 275
 • BORN: 12/26/53

OBTAINED: Draft, 3rd round, 1976

PRO: Consistency is the only thing separating Scott from stardom in the NFL, and Bennett feels he saw much progress in that area last season. "He's got great ability," says Bennett. "He's just got to utilize it on every play." His best day may have come in the

final game of the season against the Cowboys when he was matched against Randy White of Dallas. Dave has started every game at left guard for past two seasons. Other than consistency, Scott's greatest obstacle is a constant battle with his weight, but a vigorous offseason training program is helping him win that battle also. Games: 1976 (13), 1977 (14), 1978 (16).

COLLEGE: Despite his size, Scott was one of the fatest offensive linemen in the country, earning All-American honors at Kansas.

PERSONAL: Working, going to school, speaking, and offseason training did not leave Scott much time for leisure during the offseason. Born: Hackensack, N.J. Residence: Decatur, Ga. Married (Clarice).

Haskel Stanback • 24

RUNNING BACK • TENNESSEE • 6th YEAR HT: 6-0 • WT: 210 • BORN: 3/19/52

OBTAINED: Trade, 1974

PRO: Consistency and durability have lifted him to near the top of every Falcon rushing category. Twenty rushing touchdowns is club record while 692 attempts and 2,460 yards rushing rank only behind career record holder Dave Hampton. His 85 recep-



tions also rank among club career leaders in 7th place. Enjoyed best season in '77 with 873 yards rushing and 30 receptions for 261 yards. Last season, Stanback's biggest day was a 112-yard performance against rugged Tampa Bay defense. Other highlights included nine-yard game winning touchdown run with 1:52 remaining against the New York Giants. One-yard touchdown run at New Orleans put Falcons in position to win on "Miracle Reception." His 129-yard performance in season finale against Saints in '77 is third highest single game total for any Falcon back. "I'm not the fastest guy around, but it took me all season to learn to run as a halfback in 1977," says Haskel, who has also started at fullback during his career with Falcons. "He's a true workman," says Bennett. "Nothing flashy, but he'll get the job done for you." Stanback was originally drafted in the fifth round of the 1974 draft by Cincinnati, but came to the Falcons in a preseason trade. Games: 1974 (13), 1975 (14), 1976 (14), 1977 (14), 1978 (15).

COLLEGE: Stanback accounted for 1,730 yards while at Tennessee scoring 20 touchdowns. His biggest day was a 133-yard performance against Alabama.

PERSONAL: Haskel spent the offseason working in car sales and working out for the 1979 season. Born: Kannapolis, N. C. Residence: Marietta, Ga. Married (Doris).

		RUS	HING					REC	EIVING		
Year	Club	Att.	Yds.	Avg.	LG	TD	No.	Yds.	Avg.	Long	TD
1974	Atlanta	57	235	4.1	23	1	8	39	4.9	18	0
1975	Atlanta	105	440	4.2	26	5	14	115	8.2	14	0
1976	Atlanta	95	324	3.4	30	3	21	174	8.3	28	1
1977	Atlanta	247	873	3.4	35	6	30	261	8.7	36	0
1978	Atlanta	188	588	3.1	26	5	12	108	9.0	20	0
TOTA	LS	692	2460	3.5	35	20	85	697	8.2	36	1

STANBACK PLAYOFF RECORD

			EIVING								
Year	Club	Att.	Yds.	Avg.	LG	TD	No.	Yds.	Avg.	Long	TD
1978	Atlanta	25	120	4.8	14	0	2	7	3.5	7	0



Steve Stewart • 58

LINEBACKER • MINNESOTA • 2ND YEAR ht: 6-2 • Wt: 217 • Born: 5/1/56

OBTAINED: Draft, 2nd round, 1978

PRO: Steve's rookie year was spent in an apprenticeship role in the Falcons' deep linebacking corps. "He's got the ability," says Bennett. "It's a matter of him making up his mind to be a good NFL linebacker." Biggest play of season was eight yard sack

against Cardinals in season finale. Offseason knee operation is expected improve mobility and strength in upcoming season. Games: 1978 (12).

COLLEGE: Stewart had the distinction of being selected as Most Valuable Player on a Gopher defensive unit that had three linebackers chosen in the second round of the 1978 draft.

PERSONAL: Steve spent the offseason rehabilitating in Minnesota. Born: Richfield, Minn. Residence: Eden Prairie, Minn. Single.



Ray Strong • 25

FULLBACK • NEVADA-LAS VEGAS • 2nd YEAR ht: 5-9 • Wt: 184 • Born: 5/7/56

OBTAINED: Draft, Round 10B, 1978

PRO: A late-round selection who earned his way on squad and played contributing role in 1978 success. Finished as team's fourth leading rusher with 99 yards, and caught seven passes for 56 yards. Best day was 24-yard performance at Chicago on six car-

ries. "He's as tough as they come and never stops coming at you," says Bennett. Games: 1978 (14).

COLLEGE: Strong was a two-way threat at Las Vegas, gaining 843 yards rushing as a senior (5.9 yard average) and 416 yards pass receiving.

PERSONAL: Off season rehabilitation dominated Strong's winter activities, as he dedicated himself to coming back from a knee injury sustained in the NFC Wildcard playoff game against Philadelphia. Born: Berkeley, Calif. Residence: Norcross, Ga. Married (Janine) two children.

		RUS	SHING					RECEIVING					
Year	Club	Att.	Yds.	Avg.	LG	TD	No.	Yds.	Avg.	Long	TD		
1978	Atlanta	. 30	99	3.2	14	2	7	56	8.0	21	0		
TOTA	LS	30	99	3.2	14	2	7	56	8.0	21	0		
			K	ICKOR	FRETUR	NS							
Year (Club		No	. 1	ds.	Avg.		Lg.		TD			
1978	Atlanta			3	50	16.7		23		0			
TOTAL	LS		2	3	50	16.7		23		0			

R. C. Thielemann • 68

GUARD • ARKANSAS • 3rd YEAR
HT: 6-4 • WT: 250 • BORN: 8/12/55

OBTAINED: Draft, 2nd round, 1977

PRO: Thielemann begins his third year with the club and appears to be destined to be one of the best linemen in Falcon history. "He never stops working," says Bennett. R. C. enjoyed another excellent season last year after earning NFL All-Rookie honors in 1977



when he did not miss a single play the entire season. A knee injury forced him to miss part of the game at Cincinnati last year, but he has yet to miss an entire game. Possesses excellent strength and balance. The strength has come through an exhaustive weightlifting program that now finds R. C. bench pressing over 425 pounds. "He has the good balance and that is something you can't teach," says line coach Bill Walsh. "It's endowed." Games: 1977 (14), 1978 (16).

COLLEGE: It wasn't unusual that Thielemann was a two-time All-SWC selection while at Arkansas, but he made it as a guard during his junior year and then as a center as a senior.

PERSONAL: Weightlifting and training consumed Thielemann's offseason time. Born: Houston, Tex. Residence: Norcross, Ga. Single.

James Wright • 83

TIGHT END • TEXAS CHRISTIAN • 2nd YEAR HT: 6-3 • WT: 240 • BORN: 9/1/56

OBTAINED: Draft, Round 7B, 1978

PRO: An early season ankle injury prevented Wright from ever showing his full ability during his rookie season, but the Falcon coaches were encouraged by what they saw. "We were impressed, but it will be training camp before we can fully evaluate him," says



Bennett. Wright injured his ankle in the season opener against Houston and missed the next month of the season. He returned as an understudy to veteran Jim Mitchell, but played sparingly, catching only two passes for 26 yards. Games: 1978 (13).

COLLEGE: Wright played primarily a blocking role while at TCU, but still caught 27 passes in two years after attending junior college.

PERSONAL: A religious man, Wright devotes most of his free time to social work and youth development. Born: Fort Hood, Tex. Residence: Brenham, Tex.

RECEIVING						KICKOFF RETURNS					
Year	Club	No.	Yds.	Avg.	Long	TD	No.	Yds.	Avg.	Long	TD
1978	Atlanta	2	26	13.0	18	0	2	31	15.5	31	0
TOTA	LS	2	26	13.0	18	0	2	31	15.5	31	0



Jeff Van Note • 57

CENTER • KENTUCKY HT: 6-2 • WT: 247 11th YEAR BORN: 2/7/46

OBTAINED: Draft, 11th round, 1969

PRO: Although he did not make All-Pro as he did 1974 and '75, it would be hard to convince Falcon coaches Van Note played any better in his career than last season. "He was a great inspiration for our young offensive line," says Bennett. However, Van Note's

contribution was more than inspirational. "He played the best I had ever seen him play," says offensive line coach Bill Walsh. Once again, Van Note started every game and missed few plays. "There isn't much glory there," says Van Note of the line. "We have to stick together and take our pride in getting a 1,000 yard back. After all, it all starts up front." For ten years, that has meant Van Note. He has missed only four games during the past 10 years. "What little he may have lost in quickness, he more than adequately makes up with experience" says Walsh. Games: 1969 (1), 1970 (14), 1971 (14), 1972 (14), 1973 (14), 1974 (14), 1975 (14), 1976 (10), 1977 (14), 1978 (16).

COLLEGE: Ironically, Van Note never played offensive line at Kentucky where he went as a running back and played four years as a linebacker.

PERSONAL: Van Note has spent his off seasons selling frozen food containers in preparation for after his playing days are complete. It's been a thorough process, learning to run a tool and dye machine for three years, working on the production line for two years, and most recently in sales. Born: South Orange, N.J. Residence: Louisville, Ky. Married (Dee). Four children.



Jeff Yeates • 79

DEFENSIVE END • N

BOSTON COLLEGE WT: 248 8th YEAR BORN: 8/3/51

OBTAINED: Waivers, Buffalo, 1976

PRO: The man who replaced Claude Humphrey proved that he could stand on his own last season. Yeates was thrust into the starting role with the retirement of Humphrey four games into the season, and the results were outstanding. "He's as tough of a

competitor in the league," says Bennett. "He did everything we asked of him." Yeates certainly displayed the ability to make the big play. Twice against New Orleans it was his clutch tackles that enabled the Falcons to get the football back for game-winning drives. He was an unlikely hero after being claimed on waivers from Buffalo two years ago. Originally, Yeates was a fourth-round draft choice by Buffalo in 1973. Games: 1973 (0, injured reserve), 1974 (10), 1975 (13), 1976 (5—3 Buffalo, 2 Atlanta), 1977 (14), 1978 (16).

COLLEGE: Yeates earned All-East honors while playing in the middle of the defensive line at Boston College.

PERSONAL: Jeff returned to Buffalo for the offseason. Born: Buffalo, N.Y. Residence: Roswell, Ga. Married (Sue). One child.







Smith

Howell

1979 Draft Choices

Don Sr	nith	•	DE	•	Miami (Fla.)
HT: 6-5	•	WT: 250		Born: 5/9/57		D1

Combines speed with strength to give Falcons strong pass rusher . . . never missed a game in three years at Miami, recording 17 quarterback sacks . . . "Sporting News" 1st team All-American . . . American Football Coaches 1st Team All American . . . "Playboy" Preseason All-American . . . All-South Independent Football team . . . participated in Blue-Gray Classic, Hula Bowl, and Senior Bowl ... selected Miami's 1977 MVP over All-American Don Latimer (Broncos) ... one in long line of Hurricane pass rushers (Rubin Carter, Ted Hendricks, Eddie Edwards) ... comes from athletic family, father played football for Navy and later a member of the baseball Orioles ... outstanding high school basketball player, once scoring 46 points in a game ... enjoys water skiing and trap shooting ... majored in physical education.

Pat Howell		•	OG	•	Sou. Cal.	
HT: 6-5	•	WT: 255		Born: 3/12/57		D2

A surprise selection for Falcons . . . expected by many to go in first round affer outstanding career at Southern California . . . named 1st team AP All-American . . . Walter Camp 1st team A-A . . . American Football Coaches 1st Team ... Football Writers 1st Team ... "College and Pro Football Newsweekly" 1st Team ... "Playboy" Preseason All-American ... UPI 1st Team All-West Coast . . . 1st Team All-PAC 10 . . . participated in 1979 Hula Bowl ... played most minutes of any USC offensive lineman in 1978 ... regarded as excellent pass blocker and pulling guard . . . "We really had not intended to take an offensive lineman real high, but we felt that Howell was simply too good to overlook," says Bennett.







Andrews



Cain

James Mayberry

RB

Colorado

HT: 5-11 • WT: 212 • Born: 11/5/57 • D3A

Could be the key to success of 1979 draft . . . has potential to be outstanding NFL runner . . . enjoyed excellent junior season . . . rushed for 100 yards or more seven times, including 250 yard effort vs. Oklahoma . . . gained 1,299 yards as junior and 920 as a senior . . . durable, holds Colorado record of most carries in one game (40 vs. Kansas State in 1977) . . . scored 22 touchdowns during final two years (nine as junior, 13 as a senior) . . . AP honorable mention All-American as senior . . . participated in East-West Shrine game and Senior Bowl . . . third on all-time Colorado rushing list . . . "There are many scouts who feel that Mayberry has first round potential, and we hope that he will come to camp and play to that potential," says Bennett.

William Andrews	•	RB	•	Auburn

HT: 6-0 • WT: 200 • Born: 12/25/55 • D3B

Senior season was severely hampered by injuries . . . value is not reflected in rushing statistics, but devastating blocking ability . . . best season was junior year when he gained 635 yards while averaging 4.6 yards per carry . . enjoyed outstanding 1977 performance against Georgia with 142 yards in 25 attempts . . . effort earned him UPI Offensive Player of the Week . . selected Auburn's "Most Outstanding Offensive Player" as a junior . . . hampered by shoulder injury . . . averaged 5.1 yards per carry as a senior, but only carried ball 72 times . . . nicknamed "Juice" by teammates for his number 32 and running ability . . . before injury plagued college career, he enjoyed brilliant high school career at Thomasville, Ga., where he rushed for 4,339 yards and scored 61 touchdowns . . "We see a lot we like in him," says Bennett. "He had an unfortunate time with injuries in college, but has the raw potential to help our football team."







Zele



Moroski

Lynn Cain •

FB

Sou. Cal.

HT: 6-1

WT: 205

Born: 10/16/55

D4A

Has power and quickness to be effective as both fullback and halfback . . . gained 887 yards while averaging 5.1 yards per attempt as a senior . . . that yardage total was the highest ever by a Southern Cal fullback . . . was also used as a punt returner and kickoff return man by Trojans . . . enjoyed good Rose Bowl with 90 yards in 14 attempts against Michigan . . . was the California Junior College Player of the Year in 1974 before going to USC . . averaged 5.6 yards per carry while gaining 1,666 yards and scoring 19 touchdowns during final year of JC ball . . . attended East Los Angeles Junior College . . . "He's a versatile player with great running instincts," says Bennett. "He could surprise a lot of people."

Charles Johnson

DB

Grambling

HT: 5-10

WT: 180

Born: 5/5/56

D4B

Will be one of the fastest players in Falcon training camp with reported 4.4 speed in 40... will get strong look at cornerback... intercepted 11 passes in final two seasons (seven as junior, four as senior) while earning Mutual Black Radio All-American honors... was also a "Sporting News" honorable mention All-American... excelled as a punt returner during '78... returned nine kicks for 131 yards and a 15.2 yard average (one touchdown)... has great ability on pass coverage.

Mike Zele

DT

Kent State

HT: 6-3

WT: 250

Born: 7/3/56

D5

Battled back from bout with ulcerative colitis to earn All-MAC honors for second year in row . . . lost more than 50 pounds during illness, and played '78 season at lean 230 pounds . . . led the MAC in tackles-for-losses with 19 (65 yards) and finished career with 55 tackles-for-losses . . . outstanding quickness and strength . . . was named MAC player of the week two consecutive weeks for play against Ohio University (13 solo tackles, 6 assists) and Western Michigan (16 solo tackles and 7 assists) . . . extremely intelligent . . . "Due to his illness, he was not at full strength last year, and we were still very impressed," says Bennett.







Miller



Parkin

Mike Moroski

QB

• 0

Cal-Davis

HT: 6-3

WT: 195

Born: 9/4/57

• D6

Highly regarded Division II quarterback with impressive credentials . . . completed 58.0 per cent of passing attempts as senior and 54.9 per cent for career . . . had 17 touchdown passes in '78 while throwing only nine interceptions . . most impressive statistic was his 8.2 yards per attempt . . . was Associated Press honorable mention college division All-American . . . 1st team All-Far Western Conference . . . 2nd team academic All-American . . . played in 1979 East-West Shrine Game . . . co-winner of Northern California Player of the Year (College Division) . . . also stars for Cal-Davis baseball team.

Roger Westlund

OT

Washington

HT: 6-4

WT: 246

Born: 2/2/57

D7

Regarded by scouts as outstanding athlete with great quickness and agility for a big man ... very intelligent player ... shows fine balance on pass blocking, but still needs improvement since Huskies played primarily a running game ... scouts feel he has strong drive blocking ability ... played tackle in college, but has the mobility to be an offensive guard ... staunch fishing and hunting enthusiast ... majored in Fisheries.

Keith Miller

LB

Northeast Okla.

HT: 6-1

WT: 220

Born: 8/30/57

D8

Hard hitting linebacker from Oklahoma Intercollegiate Conference, the same league that produced current Falcon linebacker Dewey McClain ... was a four-year starter at Northeast Oklahoma ... started first two seasons as a defensive tackle and nose guard before moving to linebacker ... was named conference defensive player of the year in 1977 and 1978 ... selected National NAIA player of the week for play against Central State ... holds school single season record with 101 unassisted tackles ... played prep football at Valdosta.







Beekley

eer Walker

Dave Parkin		• DR	DB	•	Utah State		
HT: 6-0	•	WT: 190		Born: 1/7/56		D9	

Caught the eye of Falcon scouts in the Blue-Gray game with his hard-hitting, aggressive style of play . . . excellent hitter and tireless worker . . . excellent against the run . . . was leading tackler in Utah State secondary with 98 stops . . . also had three interceptions . . . majored in Commercial Art and is a talented illustrator.

Bruce	Beekl	еу	•	LB	•	Or	egon
HT: 6-1	•	WT: 227		Bor	n: 12/15/56	•	D10

Came on strong at end of season...described by scouts as a "one hundred per center"... style of play could fit in well with Falcon defensive system... good speed for size...led Oregon in tackles with 100 unassisted stops and 90 assists... also had two pass interceptions... best performance came against Southern Cal when he recorded 15 unassisted tackles... also had great game against California with 14 solo tackles and 11 assists... recorded 170 tackles as junior... very active linebacking style makes him good candidate.

Bill Leer		•	С	•	Colorac	olorado St.	
HT: 6-4		WT: 256	•	Born: 5/21/57		D11	

Described as stable, steady performer by Falcon scouts . . . played center as senior, but can also play guard . . . excellent long snapper (.8) . . . can also pull and runs well . . . might have gone earlier, but played senior season on weakened leg that was broken in spring . . . very bright . . . was business major at Colorado State.

Stuart Walker		•	LB	•	Colorado	
HT: 6-2	•	WT: 200	•	Born: 1/9/57		D12

Rugged and tough performer...has excellent quickness...made 24 stops behind the line of scrimmage during college career...has mobility to play strong safety as well as linebacker... was a defensive end in college... played on a high school team that never lost a game (39-0)... majored in communications.

Falcon Draft Choices

1. TOMMY NOBIS, Ib		1966		1968
RANDY JOHNSON, qb. Texas A&I 2. Nick Rassas, s. Notre Dame Jerry Jones, t. Bowling Green 3. Mike Dennis, rb. Mississippi Phil Sheridan, te. Notre Dame 4. Ken Reaves, cb. Norfolk State Bill Wolski, rb. Notre Dame Martin Kahn, t. No. Texas State 6. Charlie Casey, wr. Florida 7. Bill Johnson, rb. Suwanee 8. Bill Goss, lb. Tulane 9. Bob Sanders, c. No. Texas State 10. Mike Bender, g. Arkansas 11. Steve Sloan, qb. Alabama 12. Ken Hollister, t. Indiana 13. Bob Collins, t. South Carolina 14. Steve Ecker, p. Shippensburg State 15. Tommy Tolleson, wr. Alabama 16. Jim Vining, g. Rice 17. Lurley Archambeau, c. Toledo 18. Doug Korver, c. State Col. of Iowa 19. Walt Mainer, cb-s. Xavier 20. Bob Riggle, s. Penn. State 21. Jimmy Jordan, rb. Florida 22. Choice traded to San Francisco 23. Leo Carroll, de. San Diego State 24. Jimmy Jordan, rb. Florida 25. Choice traded to San Francisco 26. Leo Carroll, de. San Diego State 27. Choice traded to Cleveland 28. Bill Delaney, te. Amer. Internat'l Randy Matson, de. Texas A&M (from San Francisco) 29. Corey Colehour, qb. North Dakota 20. Choice traded to Washington 29. Henry Holland, c. No. Texas State 21. Bill Harris, rb. Colorado State 22. Elo Carroll, de. San Diego State 23. Choice traded to Minnesota 24. Tom Bryan, rb. Auburn 25. Choice traded to Minnesota 26. Choice traded to Cleveland 27. Choice traded to Cleveland 28. Ray Jeffords, te. Georgia 29. Henry Holland, c. No. Texas State 20. Bob Riggle, s. Penn. State 20. Bob Riggle, s. Penn. State 21. Jim Schmidt, cb-s. San Francisco 22. Leo Carroll, de. San Diego State 23. Choice traded to Minnesota 24. Jone Baltimore 25. Choice traded to Minnesota 26. Choice traded to San Francisco 27. Choice traded to Minnesota 28. Ray Jeffords, te. Georgia 29. Henry Holland, c. No. Texas State 20. Bill Harris, rb. Colorado 20. Leo Carroll, de. San Diego State 21. Jim Schmidt, cb-s. San Francisco 22. Leo Carroll, de. San Diego State 23. Jim Mitchell, te. Prairie View 24. Jim Mitchell, te. Prairie View 25. Choice traded to Minnesota 26. Choice traded	1.	TOMMY NOBIS, Ib Texas	1.	CLAUDE HUMPHREY, de Tenn. St.
2. Nick Rassas, s. Notre Dame Jerry Jones, t. Bowling Green 3. Mike Dennis, rb. Mississippi Phil Sheridan, te. Notre Dame 4. Ken Reaves, cb. Norfolk State Bill Asbury, rb. Kent State 5. Bill Wolski, rb. Notre Dame Martin Kahn, t. No. Texas State 6. Charlie Casey, wr. Florida 7. Bill Johnson, rb. Suwanee 8. Bill Goss, lb. Tulane 9. Bob Sanders, c. No. Texas State 10. Mike Bender, g. Arkansas 13. Steve Sloan, qb. Alabama 12. Ken Hollister, t. Indiana 13. Bob Collins, t. South Carolina 13. Bob Collins, t. South Carolina 13. Bob Collins, t. South Carolina 14. Steve Ecker, p. Shippensburg State 15. Tommy Tolleson, wr. Alabama 16. Jim Vinling, g. Rice 17. Lurley Archambeau, c. Toledo 18. Doug Korver, c. State Col. of lowa 19. Walt Mainer, cb-s. Xavier 20. Bob Riggle, s. Penn. State 21. Jim Schmidt, cb-s. San Francisco 21. Leo Carroll, de. San Diego State 31. Jimmy Jordan, rb. Florida 41. Choice traded to Cleveland 51. Bill Delaney, te. Amer. Internatif Randy Matson, de. Texas A&M (from Baltimore) 7. Corey Colehour, qb. North Dakota 8. Cholice traded to Washington 9. Bob Moten, wr. Bishop, Tex. 10. Dick Schafroth, t. lowa 11. John Walker, lb. Jackson State 12. Bill Gentry, lb. North Carolina State 13. Sandor Szabo, k. Ithaca 14. Tom Bryan, rb. Auburn 15. Al Nicholas, rb. Sacramento State 14. Billy Hunt, cb-s. Kansas 14			2.	Carlton Dabney, dt Morgan State
Jerry Jones, 1. Bowling Green 3. Mike Dennis, rb Mississipip Phil Sheridan, te Notre Dame 4. Ken Reaves, cb Norfolk State Bill Wolski, rb Notre Dame Martin Kahn, t No. Texas State 6. Charife Casey, wr Florida 7. Bill Johnson, rb Suwanee 8. Bill Goss, lb Tulane 9. Bob Sanders, c No. Texas State 10. Mike Bender, g Arkansas 11. Steve Sloan, qb Alabama 12. Ken Hollister, t Indiana 13. Bob Collins, t South Carolina 14. Steve Ecker, p Shippensburg State 15. Tormmy Tolleson, wr Alabama 16. Jim Vining, g Rice 17. Lurley Archambeau, c Toledo 18. Doug Korver, c State Col. of Iowa 19. Walt Mainer, cb-s Xavier 20. Bob Riggle, s Penn. State 1967 1. Choice traded to San Francisco 2. Leo Carroll, de San Diego State 3. Jimmy Jordan, rb Florida 4. Choice traded to Cleveland 5. Bill Delaney, te Amer. Internat'l Randy Matson, de Texas A&M (from San Francisco) 6. Choice traded to Baltimore Gene Snipes, wr Elizabeth City (from Los Angeles) Martine Bercher, cb-s Arkansas (from Baltimore) 7. Corey Colehour, qb. North Dakota 8. Choice traded to Washington 9. Bob Moten, wr Bishop, Tex. 10. Dick Schafroth, t lowa 11. John Walker, lb Jackson State 12. Bill Gentry, lb. North Carolina State 13. Sandor Szabo, k Ithaca 14. Tom Bryan, rb Auburn 15. Al Nicholas, rb Sacramento State 16. Larry Chester, cb-s Allen 16. Larry Chester, cb-s Allen 17. Lurley Archambeau, c Toeldo 18. Dick Ended to Minnesota 1967 19. Corey Colehour, qb. North Dakota 19. Corey Colehour, qb. North Dak	2.			John Wright, wr Illinois
3. Mike Dennis, rb Mississippi Phil Sheridan, te Norte Dame 4. Ken Reaves, cb Norfolk State 5. Bill Wolski, rb Notre Dame Martin Kahn, t No. Texas State 6. Charlie Casey, wr Florida 7. Bill Johnson, rb Suwanee 8. Bill Goss, lb Tulane 9. Bob Sanders, c No. Texas State 10. Mike Bender, g Arkansas 11. Steve Sloan, qb Alabama 12. Ken Hollister, t Indiana 13. Bob Collins, t South Carolina 14. Steve Ecker, p. Shippensburg State 15. Tommy Tolleson, wr Alabama 16. Jim Vilning, g Rice 17. Lurley Archambeau, c Toledo 18. Doug Korver, c State Col. of Iowa 19. Walt Mainer, cb-s Xavier 20. Bob Riggle, s Penn. State 21. Leo Carroll, de San Diego State 3. Jimmy Jordan, rb Florida 4. Choice traded to Baltimore Gene Snipes, wr Elizabeth City (from Los Angeles) Martine Bercher, cb-s Arkansas (from Baltimore) 7. Corey Colehour, qb North Dakota 8. Choice traded to Washington 9. Bob Moten, wr Bishop, Tex. 10. Dick Schafroth, t Jowa 11. John Walker, lb Jackson State 12. Bill Gentry, lb North Carolina State 13. Sandor Szabo, k Ithaca 14. Tom Bryan, rb Auburn 15. Al Nicholas, rb Sacaramento State 16. Larry Chester, cb-s Allen 17. Al Porton Sacaramento State 18. Harry Carpenter, g. Tennessee State 19. Hill Harris, rb Colorado 19. Henry Holland, c. No. Texas State 10. Mike Tomasini, dt Colorado State 11. Greg Brezina, lb Houston 12. A. J. Vaughan, rb Loivingstone, N. C. 15. Don Bean, wr Houston 16. George Scape, wr Elizabeth City (from San Francisco) 27. Corey Colehour, qb North Dakota 28. Georgia 29. Henry Holland, c. No. Texas State 29. Mill Harris, rb Colorado 21. John Walker, lb Jowa 29. John Michell, te Prarie View 29. Dick Enderle, g Minnesota 29. George Scape, de Texas ABM (from Dalroit) 20. Coloce traded to Washington 21. John Walker, lb Jackson State 22. Bill Gentry, lb North Carolina State 23. Sandor Szabo, k Island			(
4. Ken Reaves, cb. Norfolk State Bill Asbury, rb Kent State Bill Asbury, rb Kent State 5. Bill Wolski, rb Notre Dame Martin Kahn, t. No. Texas State 6. Charlie Casey, wr Florida 7. Bill Johnson, rb Suwanee 8. Bill Goss, lb Tulane 9. Bob Sanders, c. No. Texas State 10. Mike Bender, g. Arkansas 11. Steve Sloan, qb. Alabama 12. Ken Hollister, t. Indiana 13. Bob Collins, t. South Carolina 13. Bob Collins, t. South Carolina 14. Steve Ecker, p. Shippensburg State 15. Tormy Tolleson, wr Alabama 16. Jim Vining, g. Rice 17. Lurley Archambeau, c. Toledo 17. Lurley Archambeau, c. Toledo 18. Doug Korver, c. State Col. of Iowa 19. Walt Mainer, cb-s Xavier 20. Bob Riggle, s. Penn. State 3. Jimmy Jordan, rb Forida 4. Choice traded to San Francisco 2. Leo Carroll, de San Diego State 3. Jimmy Jordan, rb Forida 4. Choice traded to Baltimore Gene Snipes, wr. Elizabeth City (from San Francisco 2. Leo Carroll, qb North Dakota 8. Choice traded to Washington 6. Jim Hagle, rb So. Methodist Joe Wynns, cb-s So. Carolina State 10. Mike Tomash, cb-s So. Carolina State 10. Mike Bender, g. Suawanee (from Baltimore) 10. Mike Tomashi, cb-s So. Carolina State 10. Mike Bender, g. Suawanee (from Baltimore) 11. Greg Brezina, lb Henry Holland, c. No. Texas State 11. Greg Brezina, lb Houston 12. A. J. Vaughan, rb Wayne State 13. Bill Harris, rb Colorado 14. Joe Polk, rb Livingstone, N.C. 15. Don Bean, wr. Houston 16. Roy Hall, t. San Jose State 17. Jim Schmidt, cb-s San Francisco 1969 11. Jim Mitchell, te Prairie View Dicky Lyons, rb Kentucky 1969 11. Jim Mitchell, te Prairie View Dicky Lyons, rb Kentucky 1969 11. Jim Mitchell, te Prairie View Dicky Lyons, rb Kentucky 1969 11. Jim Mitchell, te Prairie View 1969 11. Jim Mitchell, te Pr	3.		3.	Choice traded to Chicago
4. Ken Reaves, cb. Norfolk State Bill Asbury, rb Kent State 5. Bill Wolski, rb Notre Dame Martin Kahn, t. No. Texas State 6. Charlie Casey, wr Florida 7. Bill Johnson, rb Suwanee 8. Bill Goss, lb Tulane 9. Bob Sanders, c. No. Texas State 10. Mike Bender, g. Arkansas 11. Steve Sloan, qb. Alabama 12. Ken Hollister, t. Indiana 13. Bob Collins, t. South Carolina 13. Bob Collins, t. South Carolina 14. Steve Ecker, p. Shippensburg State 15. Tommy Tolleson, wr Alabama 16. Jim Vining, g. Rice 17. Lurley Archambeau, c. Toledo 18. Doug Korver, c. State Col. of Iowa 19. Walt Mainer, cb-s. Xavier 20. Bob Riggle, s. Penn. State 21. Jimmy Jordan, rb Florida 4. Choice traded to San Francisco 2. Leo Carroll, de San Diego State 3. Jimmy Jordan, rb Florida 4. Choice traded to Baltimore Gene Snipes, wr. Elizabeth City (from Los Angeles) Martine Bercher, cb-s. Arkansas (from Baltimore) 7. Corey Colehour, qb North Dakta 8. Choice traded to Washington 9. Bob Moten, wr. Bishop, Tex. 10. Dick Schafroth, t. Jowa 11. John Walker, lb Jackson State 12. Bill Gentry, lb North Carolina State 12. Sandor Szabo, k Ithaca 14. Tom Bryan, rb Auburn 15. Al Nicholas, rb . Sacramento State 16. Larry Chester, cb-s. Allen 16. Larry Carpenter, g Tennessee State 16. Larry Chester, cb-s. Allen 16. Larry Carpenter, g Tennessee State 17. Larry Chester, cb-s.			4.	Choice traded to St. Louis
Bill Asbury, rb. Kent State 5. Bill Wolski, rb. Notre Dame Martin Kahn, t. No. Texas State 6. Charlie Casey, wr Florida 7. Bill Johnson, rb. Suwanee 8. Bill Goss, lb. Tulane 9. Bob Sanders, c. No. Texas State 10. Mike Bender, g. Arkansas 11. Steve Sloan, qb. Alabama 12. Ken Hollister, t. Indiana 13. Bob Collins, t. South Carolina 14. Steve Ecker, p. Shippensburg State 15. Tommy Tolleson, wr Alabama 16. Jim Vining, g. Rice 16. Lurtey Archambeau, c. Toledo 18. Doug Korver, c. State Col. of Iowa 19. Walt Mainer, cb-s. Xavier 20. Bob Riggle, s. Penn. State 1 Jim Jordan, rb. Florida 1 Choice traded to San Francisco 2 Leo Carroll, de. San Diego State 3 Jimmy Jordan, rb. Florida 4 Choice traded to Cleveland 5 Bill Delaney, te. Amer. Internat' Randy Matson, de. Texas A&M (from San Francisco) 6 Choice traded to Baltimore Gene Snipes, wr. Elizabeth City (from Los Angeles) Martine Bercher, cb-s. Arkansas (from Baltimore) 7. Corey Colehour, qb. North Dakota 8. Choice traded to Washington 9. Bob Moten, wr. Elizabeth City (from Dal Baltimore) 11. John Walker, lb. Jackson State 12. Bill Gentry, lb. North Carolina State 13. Sandor Szabo, k. Ithaca 14. Steve Sloan, qb. Alabama 15. Steve Sloan, qb. Alabama 16. Jim Hagle, rb. So. Carolina State (from Pittsburgh) 10. Mike Bender, g. Tulsa 10. Mike Bender, g. Arkansas 10. Mike Bender, g. Arkansas 11. Mike Tomasini, dt. Colorado State 12. A. J. Vaughan, rb. Wayne State 13. Bill Harris, rb. Colorado 14. Joe Polk, rb. Livingstone, N.C. 15. Don Bean, wr. Houston 16. Joe Polk, rb. Livingstone, N.C. 16. Don Bean, wr. Houston 16. Joe Polk, rb. Livingstone, N.C. 16. Don Bean, wr. Houston 16. Joe Polk, rb. Livingstone, N.C. 16. Don Bean, wr. Houston 16. Joe Polk, rb. Livingstone, N.C. 16. Don Bean, wr. Houston 16. Joe Polk, rb. Livingstone, N.C. 16. Don Bean, wr. Houston 16. Joe Polk, rb. Livingstone, N.C. 16. Don Bean, wr. Houston 16. Joe Polk, rb. Livingstone, N.C. 16. Don Bean, wr. Houston 16. Joe Polk, rb. Livingstone, N.C. 16. Colorado State 17. Jim Kaller, lb. Joe Polk, rb. Livingston	4.		5.	Choice traded to Washington
5. Bill Wolski, rb. No. Texas State Ch. Charlie Casey, wr Florida 7. Bill Johnson, rb. Suwanee 8. Bill Goss, lb. Tulane 9. Bob Sanders, c. No. Texas State 10. Mike Bender, g. Arkansas 11. Steve Sloan, qb. Alabama 12. Ken Hollister, t. Indiana 13. Bob Collins, t. South Carolina 13. Bob Collins, t. South Carolina 14. Steve Ecker, p. Shippensburg State 15. Tommy Tolleson, wr Alabama 16. Jim Vining, g. Rice 16. Jim Vining, g. Rice 17. Lurley Archambeau, c. Toledo 18. Doug Korver, c. State Col. of Iowa 19. Walt Mainer, cb-s. Xavier 20. Bob Riggle, s. Penn. State 3. Jimmy Jordan, rb. Florida 4. Choice traded to San Francisco 2. Leo Carroll, de San Diego State 3. Jimmy Jordan, rb. Florida 4. Choice traded to Cleveland 5. Bill Delaney, te. Amer. Internat'l Randy Matson, de Texas A&M (from San Francisco) 6. Choice traded to Baltimore Gene Snipes, wr. Elizabeth City (from Los Angeles) Martine Bercher, cb-s. Arkansas (from Baltimore) 7. Corey Colehour, qb. North Dakota 8. Choice traded to Washington 9. Bob Moten, wr. Bishop, Tex. 10. Dick Schafroth, t. lowa 11. John Walker, lb. Jackson State 12. Bill Gentry, lb. North Carolina State 13. Sandor Szabo, k. lithaca 14. Jeff Van Note, c. Kentucky 14. Tom Bryan, rb. Auburn 15. Al Nicholas, rb. Sacramento State 16. Larry Chester, cb-s. Allen 14. Billy Hunt, cb-s. Kansase 15. Suda Choice traded to San Francisco 15. Tommy Tolleson, wr. Allem 14. Serve Gergia Battimore) 15. Choice traded to Baltimore 16. Jim Winterlander 17. Jim Schmidt, cb-s. So. Carolina State (from Pittsburgh) 15. Choice traded to Minnesota 15. Choice traded to Minnesota 16. Jim Winnesota			6.	Jim Hagle, rb So. Methodist
Martin Kahn, t. No. Texas State 6. Charlie Casey, wr Florida 7. Bill Johnson, rb Suwanee 8. Bill Goss, lb Tulane 9. Bob Sanders, c. No. Texas State 10. Mike Bender, g. Arkansas 11. Steve Sloan, qb. Alabama 12. Ken Hollister, t. Indiana 13. Bob Collins, t. South Carolina 14. Steve Ecker, p. Shippensburg State 15. Tommy Tolleson, wr Alabama 16. Jim Vining, g. Rice 17. Lurley Archambeau, c. Toledo 18. Doug Korver, c. State Col. of lowa 19. Walt Mainer, cb-s. Avaier 20. Bob Riggle, s. Penn. State 10. Mike Tomasini, dt. Colorado State 11. Greg Brezina, lb. Houston 12. A. J Vaughan, rb. Wayne State 13. Bill Harris, rb. Colorado 14. Joe Polk, rb. Livingstone, N.C. 15. Don Bean, wr. Houston 16. Roy Hall, t. San Jose State 17. Jim Schmidt, cb-s. San Francisco 21. Leo Carroll, de. San Diego State 32. Jimmy Jordan, rb. Florida 34. Choice traded to San Francisco 35. Leo Carroll, de. San Diego State 36. Choice traded to Baltimore 37. GEORGE KUNZ, t. Notre Dame 38. Bob Riggle, s. Penn. State 39. Henry Holland, c. No. Texas State 10. Mike Tomasini, dt. Colorado State 11. Greg Brezina, lb. Houston 12. A. J Vaughan, rb. Wayne State 13. Bill Harris, rb. Colorado 14. Joe Polk, rb. Livingstone, N.C. 15. Don Bean, wr. Houston 16. Roy Hall, t. San Jose State 17. Jim Schmidt, cb-s. San Francisco 18. GEORGE KUNZ, t. Notre Dame 19. Paul Gipson, rb. Houston 19. Malcolm Snider, g. Stanford 19. John Walker, lb. Jackson State 17. Jim Schmidt, cb-s. Louisville 18. Jim Mitchell, te. Prairie View 19. Dick Lyons, rb. Kentucky 19. Choice traded to Los Angeles 19. Minesota 19. Mike Tomasini, dt. Colorado State 10. Mike Tomasini, dt. Colorado 11. Greg Brezina, lb. Houston 12. A. J Vaughan, rb. Wayne State 13. Bill Harris, rb. Colorado 14. Joe Polk, rb. Livingstone, N.C. 15. Don Bean, wr. Houston 16. Roy Hall, t. San Jose State 17. Jim Schmidt, cb-s. San Francisco 19. GEORGE KUNZ, t. Notre Dame 22. Paul Gipson, rb. Houston 23. Malcolm Snider, g. Stanford 24. Choice traded to Minnesota 25. Choice traded to Minnesota 26. Choice traded to Washington	5.	Bill Wolski, rb Notre Dame		
6. Charlie Casey, wr Florida 7. Bill Johnson, rb. Suwanee 8. Bill Goss, lb. Tulane 9. Bob Sanders, c. No. Texas State 10. Mike Bender, g. Arkansas 11. Steve Sloan, qb. Alabama 12. Ken Hollister, t. Indiana 13. Bob Collins, t. South Carolina 14. Steve Ecker, p. Shippensburg State 15. Tormmy Tolleson, wr Alabama 16. Jim Vining, g. Rice 17. Lurley Archambeau, c. Toledo 18. Doug Korver, c. State Col. of Iowa 19. Walt Mainer, cb-s. Xavier 20. Bob Riggle, s. Penn. State 20. Bob Riggle, s. Penn. State 21. Choice traded to San Francisco 22. Leo Carroll, de. San Diego State 23. Jimmy Jordan, rb. Florida 24. Choice traded to Cleveland 25. Bill Delaney, te. Amer. Internat'l Randy Matson, de. Texas A&M (from San Francisco) 26. Choice traded to Baltimore 27. Corey Colehour, qb. North Dakota 28. Ray Jeffords, te. Georgia 29. Henry Holland, c. No. Texas State 20. Mike Tomasini, dt. Colorado State 21. Jim Vining, g. Rice 21. Joe Polk, rb. Livingstone, N.C. 22. Don Bean, wr. Houston 23. Bill Harris, rb. Colorado 24. Joe Polk, rb. Livingstone, N.C. 25. Don Bean, wr. Houston 26. Choice traded to Cleveland 27. Choice traded to Sate 28. Ray Jeffords, te. Georgia 29. Henry Holland, c. No. Texas State 20. Mike Tomasini, dt. Colorado State 21. Greg Brezina, lb. Houston 21. Joe Polk, rb. Livingstone, N.C. 21. Don Bean, wr. Houston 22. Paul Gipson, rb. Houston 23. Bill Carley Archambeau, c. Toledo 24. Joe Polk, rb. Livingstone, N.C. 25. Don Bean, wr. Houston 26. Choice traded to Cleveland 27. Jim Schmidt, cb-s. San Francisco 28. Bob Riggle, s. Penn. State 29. Bob Riggle, s. Penn. State 39. Henry Holland, c. No. Texas State 31. Bill Harris, rb. Colorado 31. Bill Harris, rb. Colorado 31. Bill Carley Archambeau, c. Toledo 31. Jim Schmidt, cb-s. San Francisco 31. Jim Schmidt, cb-s. San Francisco 32. Leo Carroll, de. San Diego State 33. Jimmy Jordan, rb. Florida 44. Choice traded to Cleveland 45. Bill Delaney, te. Amer. Internat'l Randy Matson, de. Texas A&M (from Baltimore) 47. Choice traded to Minnesota 48. Tom Bryan, rb. Auburn 49. Choice				(from Pittsburgh)
7. Bill Johnson, rb	6.			Rick Eber, wr Tulsa
8. Bill Goss, Ib. Tulane 9. Bob Sanders, c. No. Texas State 10. Mike Bender, g. Arkansas 11. Steve Sloan, qb. Alabama 12. Ken Hollister, t. Indiana 13. Bob Collins, t. South Carolina 14. Steve Ecker, p. Shippensburg State 15. Tommy Tolleson, wr Alabama 16. Jim Vining, g. Rice 17. Lurley Archambeau, c. Toledo 18. Doug Korver, c. State Col. of Iowa 19. Walt Mainer, cb-s. Xavier 20. Bob Riggle, s. Penn. State 20. Leo Carroll, de San Diego State 3. Jimmy Jordan, rb. Florida 4. Choice traded to San Francisco 2. Leo Carroll, de San Diego State 3. Jimmy Jordan, rb. Florida 4. Choice traded to Cleveland 5. Bill Delaney, te Amer. Internat'l Randy Matson, de Texas A&M (from San Francisco) 6. Choice traded to Baltimore Gene Snipes, wr. Elizabeth City (from Baltimore) 7. Corey Colehour, qb. North Dakota 8. Ray Jeffords, te. Georgia 9. Henry Holland, c. No. Texas State 10. Mike Tomasini, dt. Colorado State 11. Greg Brezina, lb. Houston 12. A. J. Vaughan, rb. Wayne State 13. Bill Harris, rb. Colorado 14. Joe Polk, rb. Livingstone, N.C. 15. Don Bean, wr. Houston 16. Jim Schmidt, cb-s. San Francisco 17. GEORGE KUNZ, t. Notre Dame 18. Bill Genson, rb. Houston 19. Walt Mainer, cb-s. Arkansas (from N.Y. Giants thru Los Angeles) 1969 10. GEORGE KUNZ, t. Notre Dame 1969 11. GEORGE KUNZ, t. Notre Dame 1970 12. A. J. Vaughan, rb. Wayne State 13. Bill Harris, rb. Colorado 14. Joe Polk, rb. Livingstone, N.C. 15. Don Bean, wr. Houston 16. Jim Schmidt, cb-s. San Francisco 17. Jim Schmidt, cb-s. San Francisco 18. Ray Jeffords, te. Georgia 19. Henry Holland, c. No. Texas State 10. Mike Tomasini, dt. Colorado State 11. Greg Brezina, lb. Houston 12. A. J. Vaughan, rb. Wayne State 13. Bill Harris, rb. Colorado 14. Joe Polk, rb. Livingstone, N.C. 15. Don Bean, wr. Houston 16. Jim Schmidt, cb-s. San Francisco 17. Jim Schmidt, cb-s. San Francisco 18. Ray Jeffords, te. Golorado 19. Houston 19. Mike Tomasini, dt. Colorado 19. Houston 10. Allouston 10. Allouston 11. Joe Polk, rb. Livingstone, N.C. 15. Don Bean, wr. Houston 17. Jim Schmidt, cb-s. Sa	7.	Bill Johnson, rb Suwanee		(from Baltimore)
9. Bob Sanders, c. No. Texas State 10. Mike Bender, g. Arkansas 11. Steve Sloan, qb. Alabama 12. Ken Hollister, t. Indiana 13. Bob Collins, t. South Carolina 14. Steve Ecker, p. Shippensburg State 15. Tommy Tolleson, wr. Alabama 16. Jim Vining, g. Rice 17. Lurley Archambeau, c. Toledo 18. Doug Korver, c. State Col. of Iowa 19. Walt Mainer, cb-s. Xavier 20. Bob Riggle, s. Penn. State 21. Jimmy Jordan, rb. Florida 22. Leo Carroll, de. San Diego State 23. Jimmy Jordan, rb. Florida 24. Choice traded to San Francisco 25. Leo Carroll, de. San Diego State 26. Choice traded to Cleveland 27. Limey Archambeau, c. Toledo 28. Jimmy Jordan, rb. Florida 29. Henry Holland, c. No. Texas State 11. Greg Brezina, lb. Houston 12. A. J. Vaughan, rb. Wayne State 13. Bill Harris, rb. Colorado 14. Joe Polk, rb. Livingstone, N.C. 15. Don Bean, wr. Houston 16. Roy Hall, t. San Jose State 17. Jim Schmidt, cb-s. San Francisco 1968 18. Ray Jeffords, te. Georgia 9. Henry Holland, c. No. Texas State 11. Greg Brezina, lb. Houston 12. A. J. Vaughan, rb. Wayne State 13. Bill Harris, rb. Colorado 14. Joe Polk, rb. Livingstone, N.C. 15. Don Bean, wr. Houston 16. Roy Hall, t. San Jose State 17. Jim Schmidt, cb-s. San Francisco 1969 19. GEORGE KUNZ, t. Notre Dame 21. John Walker, lb. Jackson State 17. Jim Mitchell, te. Prairie View Dicky Lyons, rb. Kentucky 18. Jim Mitchell, te. Prairie View Dicky Lyons, rb. Kentucky 19. Jim Mitchell, te. Prairie View Dicky Lyons, rb. Kentucky 19. Choice traded to Minnesota 1969 19. GEORGE KUNZ, t. Notre Dame 19. Jim Mitchell, te. Prairie View Dicky Lyons, rb. Kentucky 19. Jim Mitchell, te. Prairie View Dicky Lyons, rb. Louisville (from Dalas through Baltimore) 19. Choice traded to Los Angeles 19. Jim Mitchell, te. Prairie View Dicky Lyons, rb. Livingstone, N.C. 1969 19. GEORGE KUNZ, t. Notre Dame 19. GEORGE KUNZ, t. Notre Dame 19. Jim Mitchell, te. Prairie View Dicky Lyons, rb. Kentucky 19. Jim Mitchell, te. Prairie View Dicky Lyons, rb. Kentucky 19. Jim Mitchell, te. Prairie View Dicky Lyons, rb. Kentucky 19. Jim	8.	Bill Goss, lb Tulane	7.	
11. Steve Sloan, qb Alabama 12. Ken Hollister, t Indiana 13. Bob Collins, t South Carolina 14. Steve Ecker, p . Shippensburg State 15. Tommy Tolleson, wr Alabama 16. Jim Vining, g Rice 17. Lurley Archambeau, c Toledo 18. Doug Korver, c State Col. of Iowa 19. Walt Mainer, cb-s Xavier 20. Bob Riggle, s Penn. State 20. Bob Riggle, s Penn. State 21. Greg Brezina, Ib Houston 22. Lerley Archambeau, c Toledo 23. Jim Vining, g Rice 24. Choice traded to San Francisco 25. Leo Carroll, de San Diego State 26. Jimmy Jordan, rb Florida 27. Choice traded to San Francisco 28. Leo Carroll, de San Diego State 29. Jimmy Jordan, rb Florida 29. George Kunz, t Notre Dame 29. Paul Gipson, rb Houston 20. Jim Mitchell, te Prairie View 20. Dick Graded to Baltimore 21. Bill Delaney, te Amer. Internatill 28. Randy Matson, de Texas A&M 29. (from Los Angeles) 29. Martine Bercher, cb-s Arkansas 20. Corey Colehour, qb North Dakota 20. Corey Colehour, qb North Dakota 21. Choice traded to Baltimore 22. Paul Gipson, rb Houston 23. Malcolm Snider, g Stanford 24. Jon Sandstrom, g Oregon State 25. Choice traded to Minnesota 26. Choice traded to Baltimore 27. Corey Colehour, qb North Dakota 28. Choice traded to Washington 29. Bob Moten, wr Bishop, Tex. 29. Dick Enderle, g Minnesota 29. Choice traded to Los Angeles 29. Martine Bercher, cb-s Arkansas 29. Grogon State 29. Choice traded to Minnesota 29. Choice traded to Los Angeles 29. Choice traded to Los Angeles 29. Jim Mitchell, te Prairie View 29. Choice traded to Los Angeles 29. Jim Mitchell, te Prairie View 29. Choice traded to Los Angeles 29. Jim Mitchell, te Prairie View 29. Choice traded to Los Angeles 29. Jim Mitchell, te Prairie View 29. Choice traded to Los Angeles 29. Jim Mitchell, te Prairie View 29. Choice traded to Los Angeles 29. Jim Mitchell, te Prairie View 29. Choice traded to Los Angeles 29. Jim Mitchell, te Prairie View 20. Jim	9.	Bob Sanders, c No. Texas State	8.	Ray Jeffords, te Georgia
12. Ken Hollister, t	10.	Mike Bender, g Arkansas	9.	Henry Holland, c No. Texas State
13. Bob Collins, f South Carolina 14. Steve Ecker, p Shippensburg State 15. Tommy Tolleson, wr Alabama 16. Jim Vining, g Rice 17. Lurley Archambeau, c Toledo 18. Doug Korver, c State Col. of Iowa 19. Walt Mainer, cb-s	11.	Steve Sloan, qb Alabama	10.	Mike Tomasini, dt Colorado State
13. Bob Collins, t	12.	Ken Hollister, t Indiana	11.	Greg Brezina, lb Houston
15. Tommy Tolleson, wr Alabama 16. Jim Vining, g Rice 17. Lurley Archambeau, c Toledo 18. Doug Korver, c State Col. of Iowa 19. Walt Mainer, cb-s Xavier 20. Bob Riggle, s Penn. State 1967 1. Choice traded to San Francisco 2. Leo Carroll, de San Diego State 3. Jimmy Jordan, rb Florida 4. Choice traded to Cleveland 5. Bill Delaney, te Amer. Internat'l Randy Matson, de Texas A&M (from Los Angeles) Martine Bercher, cb-s Arkansas (from Baltimore) 7. Corey Colehour, qb North Dakota 8. Choice traded to Washington 9. Bob Moten, wr Bishop, Tex. 10. Dick Schafroth, t Iowa 11. John Walker, Ib Jackson State 12. Bill Gentry, Ib North Carolina State 13. Sandor Szabo, k Ithaca 14. Joe Polk, rb Livingstone, N.C. 15. Don Bean, wr Houston 16. Roy Hall, t San Jose State 17. Jim Schmidt, cb-s San Jose State 17. Jim Schmidt, cb-s San Jose State 18. Roy Hall, t San Jose State 19. Bon Bean, wr Houston 19. Walt Mainer, cb-s San Francisco 19. Jim Schmidt, cb-s San Jose State 19. Bon Bean, wr Houston 16. Roy Hall, t San Jose State 17. Jim Schmidt, cb-s San Jose State 17. Jim Schmidt, cb-s San Jose State 17. Jim Schmidt, cb-s San Jose State 18. Roy Hall, t San Jose State 19. Bon Bean, wr Houston 16. Roy Hall, t San Jose State 17. Jim Schmidt, cb-s San Jose State 17. Jim Schmidt, cb-s San Jose State 18. Roy Hall, t San Jose State 19. Jim Schmidt, cb-s San Jose Jose San Callen 19. Choice traded to Los Angeles 19.			12.	A. J. Vaughan, rb Wayne State
15. Tommy Tolleson, wr Alabama 16. Jim Vining, g Rice 17. Lurley Archambeau, c Toledo 18. Doug Korver, c State Col. of Iowa 19. Walt Mainer, cb-s Xavier 20. Bob Riggle, s Penn. State 1967 1. Choice traded to San Francisco 2. Leo Carroll, de San Diego State 3. Jimmy Jordan, rb Florida 4. Choice traded to Cleveland 5. Bill Delaney, te Amer. Internat'l Randy Matson, de Texas A&M (from Los Angeles) Martine Bercher, cb-s Arkansas (from Baltimore) 7. Corey Colehour, qb North Dakota 8. Choice traded to Washington 9. Bob Moten, wr Bishop, Tex. 10. Dick Schafroth, t Iowa 11. John Walker, Ib Jackson State 12. Bill Gentry, Ib North Carolina State 13. Sandor Szabo, k Ithaca 14. Joe Polk, rb Livingstone, N.C. 15. Don Bean, wr Houston 16. Roy Hall, t San Jose State 17. Jim Schmidt, cb-s San Jose State 17. Jim Schmidt, cb-s San Jose State 18. Roy Hall, t San Jose State 19. Bon Bean, wr Houston 19. Walt Mainer, cb-s San Francisco 19. Jim Schmidt, cb-s San Jose State 19. Bon Bean, wr Houston 16. Roy Hall, t San Jose State 17. Jim Schmidt, cb-s San Jose State 17. Jim Schmidt, cb-s San Jose State 17. Jim Schmidt, cb-s San Jose State 18. Roy Hall, t San Jose State 19. Bon Bean, wr Houston 16. Roy Hall, t San Jose State 17. Jim Schmidt, cb-s San Jose State 17. Jim Schmidt, cb-s San Jose State 18. Roy Hall, t San Jose State 19. Jim Schmidt, cb-s San Jose Jose San Callen 19. Choice traded to Los Angeles 19.	14.	Steve Ecker, p Shippensburg State	13.	Bill Harris, rb Colorado
17. Lurley Archambeau, c Toledo 18. Doug Korver, c State Col. of lowa 19. Walt Mainer, cb-s			14.	Joe Polk, rb Livingstone, N.C.
18. Doug Korver, c State Col. of lowa 19. Walt Mainer, cb-s Xavier 20. Bob Riggle, s Penn. State 1967 1. Choice traded to San Francisco 2. Leo Carroll, de San Diego State 3. Jimmy Jordan, rb Florida 4. Choice traded to Cleveland 5. Bill Delaney, te Amer. Internat'l Randy Matson, de Texas A&M (from San Francisco) 6. Choice traded to Baltimore Gene Snipes, wr Elizabeth City (from Los Angeles) Martine Bercher, cb-s Arkansas (from Baltimore) 7. Corey Colehour, qb North Dakota 8. Choice traded to Washington 9. Bob Moten, wr Bishop, Tex. 10. Dick Schafroth, t lowa 11. John Walker, lb Jackson State 12. Bill Gentry, lb. North Carolina State 13. Sandor Szabo, k Ithaca 14. Tom Bryan, rb Auburn 15. Al Nicholas, rb Sacramento State 16. Larry Chester, cb-s Allen 17. Jim Schmidt, cb-s San Francisco 1969 1. GEORGE KUNZ, t Notre Dame 2. Paul Gipson, rb Houston 3. Malcolm Snider, g Stanford 3. Malcolm Snider, g Stanford 4. Choice traded to Cleveland 5. Mill Delaney, te Amer. Internat'l 6. Choice traded to Baltimore 9. Choice traded to Minnesota 10. Tom Daltas through Baltimore) 12. Choice traded to Los Angeles) 13. Jim Milchell, te Prairie View 14. Dicky Lyons, rb Kentucky 15. Choice traded to Minnesota 16. Choice traded to Washington 17. Jim Schmidt, cb-s San Francisco 1969 12. GEORGE KUNZ, t Notre Dame 22. Paul Gipson, rb Houston 3. Malcolm Snider, g Stanford 4. Choice traded to Cleveland 5. Jim Milchell, te Prairie View 16. Choice traded to Minnesota 17. Jim Schmidt, cb-s San Francisco 18. GEORGE KUNZ, t Notre Dame 18. Daul Gipson, rb Houston 1969 1. GEORGE KUNZ, t Notre Dame 2. Paul Gipson, rb Houston 3. Malcolm Snider, g Stanford 19. Choice traded to Minnesota 11. John Walker, lb Jackson State 18. Jim Callahan, wr Temple 19. Choice traded to Los Angeles 19. William Milchell, te Prairie View 19. Dicky Lyons, rb Kentucky 19. Choice traded to Minnesota 19. Choice traded to Los Angeles 19. William Milchell,	16.	Jim Vining, g	15.	Don Bean, wr Houston
18. Doug Korver, c State Col. of lowa 19. Walt Mainer, cb-s Xavier 20. Bob Riggle, s Penn. State 1967 1. Choice traded to San Francisco 2. Leo Carroll, de San Diego State 3. Jimmy Jordan, rb Florida 4. Choice traded to Cleveland 5. Bill Delaney, te Amer. Internat'l Randy Matson, de Texas A&M (from San Francisco) 6. Choice traded to Baltimore Gene Snipes, wr Elizabeth City (from Los Angeles) Martine Bercher, cb-s Arkansas (from Baltimore) 7. Corey Colehour, qb North Dakota 8. Choice traded to Washington 9. Bob Moten, wr Bishop, Tex. 10. Dick Schafroth, t lowa 11. John Walker, lb Jackson State 12. Bill Gentry, lb. North Carolina State 13. Sandor Szabo, k Ithaca 14. Tom Bryan, rb Auburn 15. Al Nicholas, rb Sacramento State 16. Larry Chester, cb-s Allen 17. Jim Schmidt, cb-s San Francisco 1969 1. GEORGE KUNZ, t Notre Dame 2. Paul Gipson, rb Houston 3. Malcolm Snider, g Stanford 3. Malcolm Snider, g Stanford 4. Choice traded to Cleveland 5. Mill Delaney, te Amer. Internat'l 6. Choice traded to Baltimore 9. Choice traded to Minnesota 10. Tom Daltas through Baltimore) 12. Choice traded to Los Angeles) 13. Jim Milchell, te Prairie View 14. Dicky Lyons, rb Kentucky 15. Choice traded to Minnesota 16. Choice traded to Washington 17. Jim Schmidt, cb-s San Francisco 1969 12. GEORGE KUNZ, t Notre Dame 22. Paul Gipson, rb Houston 3. Malcolm Snider, g Stanford 4. Choice traded to Cleveland 5. Jim Milchell, te Prairie View 16. Choice traded to Minnesota 17. Jim Schmidt, cb-s San Francisco 18. GEORGE KUNZ, t Notre Dame 18. Daul Gipson, rb Houston 1969 1. GEORGE KUNZ, t Notre Dame 2. Paul Gipson, rb Houston 3. Malcolm Snider, g Stanford 19. Choice traded to Minnesota 11. John Walker, lb Jackson State 18. Jim Callahan, wr Temple 19. Choice traded to Los Angeles 19. William Milchell, te Prairie View 19. Dicky Lyons, rb Kentucky 19. Choice traded to Minnesota 19. Choice traded to Los Angeles 19. William Milchell,	17.	Lurley Archambeau, c Toledo	16.	Roy Hall, t San Jose State
19. Walt Mainer, cb-s	18.	Doug Korver, c State Col. of Iowa		
1. Choice traded to San Francisco 2. Leo Carroll, de San Diego State 3. Jimmy Jordan, rb Florida 4. Choice traded to Cleveland 5. Bill Delaney, te Amer. Internat'l Randy Matson, de Texas A&M (from San Francisco) 6. Choice traded to Baltimore Gene Snipes, wr Elizabeth City (from Los Angeles) Martine Bercher, cb-s Arkansas (from Baltimore) 7. Corey Colehour, qb North Dakota 8. Choice traded to Washington 9. Bob Moten, wr Bishop, Tex. 10. Dick Schafroth, t lowa 11. John Walker, lb Jackson State 12. Bill Gentry, lb . North Carolina State 13. Sandor Szabo, k Ithaca 14. Tom Bryan, rb Sacramento State 16. Larry Chester, cb-s Allen 15. Al Nicholas, rb Sacramento State 16. Larry Chester, cc-s Allen 17. GEORGE KUNZ, t Notre Dame 27. Paul Gipson, rb Houston 38. Malcolm Snider, g Stanford Jon Sandstrom, g Oregon State (from N.Y. Giants thru Los Angeles) Will Chell, te Prairie View Dicky Lyons, rb Kentucky (from Baltimore) Choice traded to Los Angeles Wally Oyler, cb-s Louisville (from Detroit) 7. Dick Enderle, g Minnesota Ted Cottrell, lb Delaware Valley (from Detroit) 8. Jim Callahan, wr Temple 9. Choice traded to Baltimore 10. Jeff Stanciel, rb Miss. Valley 11. Jeff Van Note, c Kentucky 12. Denver Samples, de Exas-El Paso 13. Malcolm Snider, g Stanford Jon Sandstrom, g Oregon State (from N.Y. Giants thru Los Angeles) (from Daltimore) (from Daltimore) (from Daltimore) (from Detroit) 7. Dick Enderle, g Minnesota Ted Cottrell, lb Delaware Valley (from Detroit) 7. Dick Enderle, g Minnesota Ted Cottrell, lb Delaware Valley (from Detroit) 8. Jim Callahan, wr Temple 9. Choice traded to Baltimore 10. Jeff Stanciel, rb Miss. Valley 11. Jeff Van Note, c Kentucky 12. Denver Samples, de Elzabeth 13. Harry Carpenter, g Tennessee State 14. Billy Hunt, cb-s Kansas				1969
1. Choice traded to San Francisco 2. Leo Carroll, de San Diego State 3. Jimmy Jordan, rb Florida 4. Choice traded to Cleveland 5. Bill Delaney, te Amer. Internat'l Randy Matson, de Texas A&M (from San Francisco) 6. Choice traded to Baltimore 6. Gene Snipes, wr Elizabeth City (from Los Angeles) 6. Martine Bercher, cb-s Arkansas (from Baltimore) 7. Corey Colehour, qb North Dakota 8. Choice traded to Washington 9. Bob Moten, wr Bishop, Tex. 10. Dick Schafroth, t lowa 11. John Walker, lb Jackson State 12. Bill Gentry, lb . North Carolina State 13. Sandor Szabo, k Ithaca 14. Tom Bryan, rb Auburn 15. Al Nicholas, rb Sacramento State 16. Larry Chester, cb-s Allen 17. All Nicholas, rb Sacramento State 18. Jim Callahan, wr Temple 9. Choice traded to Baltimore 19. Paul Gipson, rb Houston 3. Malcolm Snider, g Stanford Jon Sandstrom, g Oregon State (from N.Y. Giants thru Los Angeles) Will Mitchell, te Prairie View Dicky Lyons, rb Kentucky (from Baltimore) Choice traded to Los Angeles Wally Oyler, cb-s Louisville (from Detroit) 7. Dick Enderle, g Minnesota Ted Cottrell, lb Delaware Valley (from Detroit) 8. Jim Callahan, wr Temple 9. Choice traded to Baltimore 10. Jeff Stanciel, rb Miss. Valley 11. Jeff Van Note, c Kentucky 12. Denver Samples, de Evas-El Paso 13. Malcolm Snider, g Stanford Jon Sandstrom, g Oregon State (from N.Y. Giants thru Los Angeles) Kentucky (from Baltimore) Choice traded to Los Angeles Wally Oyler, cb-s Louisville (from Detroit) 8. Jim Callahan, wr Temple 9. Choice traded to Baltimore 10. Jeff Stanciel, rb Miss. Valley 11. Jeff Van Note, c Kentucky 12. Denver Samples, de Elzase El Paso 13. Harry Carpenter, g Tensesee State 14. Billy Hunt, cb-s Kansas	20.	Bob Riggle, s Penn. State	1	
1. Choice traded to San Francisco 2. Leo Carroll, de San Diego State 3. Jimmy Jordan, rb Florida 4. Choice traded to Cleveland 5. Bill Delaney, te Amer. Internat'l Randy Matson, de Texas A&M (from San Francisco) 6. Choice traded to Baltimore Gene Snipes, wr Elizabeth City (from Los Angeles) Martine Bercher, cb-s Arkansas (from Baltimore) 7. Corey Colehour, qb North Dakota 8. Choice traded to Washington 9. Bob Moten, wr Bishop, Tex. 10. Dick Schafroth, t lowa 11. John Walker, lb Jackson State 12. Bill Gentry, lb North Carolina State 13. Sandor Szabo, k Ithaca 14. Tom Bryan, rb Auburn 15. Al Nicholas, rb Sacramento State 16. Larry Chester, cb-s Allen 17. All Nicholas, rb Sacramento State 18. Billy Hunt, cb-s Kansase 19. Malcolm Snider, g Stanford Jon Sandstrom, g Oregon State (from N.Y. Giants thru Los Angeles) (from Baltimore) 5. Choice traded to Minnesota Tony Pleviak, dt Illinois (from Daltas through Baltimore) 6. Choice traded to Los Angeles Wally Oyler, cb-s Louisville (from Detroit) 7. Dick Enderle, g Minnesota Ted Cottrell, lb Delaware Valley 9. Choice traded to Baltimore 10. Jeff Stanciel, rb Miss. Valley 11. Jeff Van Note, c Kentucky 12. Denver Samples, de Texas-El Paso 13. Malcolm Snider, g Oregon State (from N.Y. Giants thru Los Angeles) (from Detroite) 15. Choice traded to Minnesota 16. Choice traded to Minnesota 17. Dick Enderle, g Minnesota 18. Jim Callahan, wr Temple 9. Choice traded to Baltimore 19. Jeff Stanciel, rb Miss. Valley 11. Jeff Van Note, c Kentucky 12. Denver Samples, de Texas-El Paso 13. Harry Carpenter, g Tennessee State		1967		
2. Leo Carroll, de San Diego State 3. Jimmy Jordan, rb Florida 4. Choice traded to Cleveland 5. Bill Delaney, te Amer. Internat'l Randy Matson, de Texas A&M	4			
3. Jimmy Jordan, rb Florida 4. Choice traded to Cleveland 5. Bill Delaney, te Amer. Internat'l Randy Matson, de Texas A&M (from San Francisco) 6. Choice traded to Baltimore Gene Snipes, wr Elizabeth City (from Baltimore) 6. Choice traded to Baltimore Gene Snipes, wr Elizabeth City (from Baltimore) 7. Corey Colehour, qb North Dakota 8. Choice traded to Washington 9. Bob Moten, wr Bishop, Tex. 10. Dick Schafroth, t lowa 11. John Walker, lb Jackson State 12. Bill Gentry, lb . North Carolina State 13. Sandor Szabo, k			O.	
4. Choice traded to Cleveland 5. Bill Delaney, te Amer. Internat'l Randy Matson, de Texas A&M (from San Francisco) 6. Choice traded to Baltimore Gene Snipes, wr Elizabeth City (from Los Angeles) Martine Bercher, cb-s Arkansas (from Baltimore) 7. Corey Colehour, qb North Dakota 8. Choice traded to Washington 9. Bob Moten, wr Bishop, Tex. 10. Dick Schafroth, t lowa 11. John Walker, lb Jackson State 12. Bill Gentry, lb . North Carolina State 13. Sandor Szabo, k Ithaca 14. Tom Bryan, rb Auburn 15. Al Nicholas, rb Sacramento State 16. Larry Chester, cb-s Allen 14. Billy Hunt, cb-s Kansas (from Baltimore) (from Datroit) (from Detroit) 7. Dick Enderle, g Minnesota Ted Cottrell, lb Delaware Valley (from Detroit) 8. Jim Callahan, wr Temple 9. Choice traded to Baltimore 10. Jeff Stanciel, rb Miss. Valley 11. Jeff Van Note, c Kentucky 12. Denver Samples, de Texas-El Paso 13. Harry Carpenter, g Tennessee State 14. Billy Hunt, cb-s Kansas (from Baltimore) (from Datroit) 7. Dick Enderle, g Minnesota Tony Pleviak, dt Illinois (from Dallas through Baltimore) (from Dallas through Baltimore) (from Detroit) 7. Dick Enderle, g Minnesota Ted Cottrell, lb Delaware Valley 19. Delaware Valle				
5. Bill Delaney, te Amer. Internat'l Randy Matson, de Texas A&M (from San Francisco) 6. Choice traded to Baltimore Gene Snipes, wr Elizabeth City (from Los Angeles) Martine Bercher, cb-s Arkansas (from Baltimore) 7. Corey Colehour, qb North Dakota 8. Choice traded to Washington 9. Bob Moten, wr Bishop, Tex. 10. Dick Schafroth, t lowa 11. John Walker, lb Jackson State 12. Bill Gentry, lb North Carolina State 13. Sandor Szabo, k Ithaca 14. Tom Bryan, rb Sacramento State 16. Larry Chester, cb-s Allen 14. Billy Hunt, cb-s Kentucky (from Baltimore) (from Daltas through Baltimore) (from Daltas through Baltimore) (from Detroit) (from Detroit) 2. Dick Enderle, g Minnesota 2. Tony Pleviak, dt Illinois (from Dallas through Baltimore) (from Detroit) 2. Dick Enderle, g Minnesota 2. Tony Pleviak, dt Illinois (from Dallas through Baltimore) (from Detroit) 2. Dick Enderle, g Temple 3. Jim Callahan, wr Temple 3. Jim Callahan, wr Temple 3. Laff Van Note, c Kentucky (from Baltimore) (from Daltroit) 2. Dick Enderle, g			4	
Randy Matson, de Texas A&M			-	
(from San Francisco) 6. Choice traded to Baltimore Gene Snipes, wr Elizabeth City (from Los Angeles) Martine Bercher, cb-s Arkansas (from Baltimore) 7. Corey Colehour, qb North Dakota 8. Choice traded to Washington 9. Bob Moten, wr Bishop, Tex. 10. Dick Schafroth, t lowa 11. John Walker, lb Jackson State 12. Bill Gentry, lb North Carolina State 13. Sandor Szabo, k Ithaca 14. Tom Bryan, rb Auburn 15. Al Nicholas, rb Sacramento State 16. Larry Chester, cb-s Allen 17. Choice traded to Minnesota 17. Choice traded to Los Angeles (from Dallas through Baltimore) (from Dallas through Baltimore) (from Dallas through Baltimore) (from Dallas through Baltimore) (from Detroit) 7. Dick Enderle, g Minnesota 17. Dick Enderle, g Minnesota 18. Jim Callahan, wr Temple 9. Choice traded to Minnesota 19. Tony Pleviak, dt Illinois (from Dallas through Baltimore) (from Detroit) 19. Dick Enderle, g Minnesota 19. Dick Enderle, g	٥.			
6. Choice traded to Baltimore Gene Snipes, wr Elizabeth City (from Los Angeles) Martine Bercher, cb-s Arkansas (from Baltimore) 7. Corey Colehour, qb North Dakota 8. Choice traded to Washington 9. Bob Moten, wr Bishop, Tex. 10. Dick Schafroth, t lowa 11. John Walker, lb Jackson State 12. Bill Gentry, lb . North Carolina State 13. Sandor Szabo, k Ithaca 14. Tom Bryan, rb Sacramento State 15. Al Nicholas, rb Sacramento State 16. Larry Chester, cb-s Allen 17. Illinois (from Dallas through Baltimore) (from Detroit) 7. Dick Enderle, g Minnesota Ted Cottrell, lb Delaware Valley (from Detroit) 8. Jim Callahan, wr Temple 9. Choice traded to Baltimore 10. Jeff Stanciel, rb Miss. Valley 11. Jeff Van Note, c Kentucky 12. Denver Samples, de Texas-El Paso 13. Harry Carpenter, g Tennessee State			5	
Gene Snipes, wr Elizabeth City (from Los Angeles) Martine Bercher, cb-s Arkansas (from Baltimore) 7. Corey Colehour, qb North Dakota 8. Choice traded to Washington 9. Bob Moten, wr Bishop, Tex. 10. Dick Schafroth, t lowa 11. John Walker, lb Jackson State 12. Bill Gentry, lb . North Carolina State 13. Sandor Szabo, k	6		0.	
(from Los Angeles) Martine Bercher, cb-s	٥.			(from Dallas through Baltimore)
Martine Bercher, cb-s Arkansas (from Baltimore) 7. Corey Colehour, qb North Dakota 8. Choice traded to Washington 9. Bob Moten, wr Bishop, Tex. 10. Dick Schafroth, t Iowa 11. John Walker, Ib Jackson State 12. Bill Gentry, Ib North Carolina State 13. Sandor Szabo, k Ithaca 14. Tom Bryan, rb Auburn 15. Al Nicholas, rb Sacramento State 16. Larry Chester, cb-s Allen 14. Billy Hunt, cb-s Louisville (from Detroit) 7. Dick Enderle, g Minnesota Ted Cottrell, Ib Delaware Valley (from Detroit) 8. Jim Callahan, wr Temple 9. Choice traded to Baltimore 10. Jeff Stanciel, rb Miss. Valley 11. Jeff Van Note, c Kentucky 12. Denver Samples, de Texas-El Paso 13. Harry Carpenter, g Tennessee State 14. Billy Hunt, cb-s Kansas			6	Choice traded to Los Angeles
(from Baltimore) 7. Corey Colehour, qb North Dakota 8. Choice traded to Washington 9. Bob Moten, wr Bishop, Tex. 10. Dick Schafroth, t lowa 11. John Walker, lb Jackson State 12. Bill Gentry, lb North Carolina State 13. Sandor Szabo, k Ithaca 14. Tom Bryan, rb Auburn 15. Al Nicholas, rb Sacramento State 16. Larry Chester, cb-s Allen (from Detroit) 7. Dick Enderle, g Minnesota Ted Cottrell, lb Delaware Valley (from Detroit) 8. Jim Callahan, wr Temple 9. Choice traded to Baltimore 10. Jeff Stanciel, rb Miss. Valley 11. Jeff Van Note, c Kentucky 12. Denver Samples, de Texas-El Paso 13. Harry Carpenter, g Tennessee State				
7. Corey Colehour, qb North Dakota 8. Choice traded to Washington 9. Bob Moten, wr Bishop, Tex. 10. Dick Schafroth, t lowa 11. John Walker, lb Jackson State 12. Bill Gentry, lb North Carolina State 13. Sandor Szabo, k Ithaca 14. Tom Bryan, rb Auburn 15. Al Nicholas, rb Sacramento State 16. Larry Chester, cb-s Allen 17. Dick Enderle, g Minnesota Ted Cottrell, lb Delaware Valley 8. Jim Callahan, wr Temple 9. Choice traded to Baltimore 10. Jeff Stanciel, rb Miss. Valley 11. Jeff Van Note, c Kentucky 12. Denver Samples, de Texas-El Paso 13. Harry Carpenter, g Tennessee State 14. Billy Hunt, cb-s Kansas				
8. Choice traded to Washington 9. Bob Moten, wr Bishop, Tex. 10. Dick Schafroth, t Iowa 11. John Walker, Ib Jackson State 12. Bill Gentry, Ib. North Carolina State 13. Sandor Szabo, k Ithaca 14. Tom Bryan, rb Auburn 15. Al Nicholas, rb Sacramento State 16. Larry Chester, cb-s Allen 17. All Ottrell, Ib Delaware Valley (from Detroit) 8. Jim Callahan, wr Temple 9. Choice traded to Baltimore 10. Jeff Stanciel, rb Miss. Valley 11. Jeff Van Note, c Kentucky 12. Denver Samples, de. Texas-El Paso 13. Harry Carpenter, g. Tennessee State 14. Billy Hunt, cb-s Kansas	7.		7.	
9. Bob Moten, wr Bishop, Tex. 10. Dick Schafroth, t lowa 11. John Walker, Ib Jackson State 12. Bill Gentry, Ib . North Carolina State 13. Sandor Szabo, k Ithaca 14. Tom Bryan, rb Auburn 15. Al Nicholas, rb Sacramento State 16. Larry Chester, cb-s Allen 17. Allen 18. Jim Callahan, wr Temple 9. Choice traded to Baltimore 10. Jeff Stanciel, rb Miss. Valley 11. Jeff Van Note, c Kentucky 12. Denver Samples, de Texas-El Paso 13. Harry Carpenter, g Tennessee State 14. Billy Hunt, cb-s Kansas				
10. Dick Schafroth, t				
11. John Walker, Ib Jackson State 9. Choice traded to Baltimore 12. Bill Gentry, Ib North Carolina State 10. Jeff Stanciel, rb Miss. Valley 13. Sandor Szabo, k			8.	
12. Bill Gentry, Ib. North Carolina State 13. Sandor Szabo, k Ithaca 14. Tom Bryan, rb Auburn 15. Al Nicholas, rb Sacramento State 16. Larry Chester, cb-s Allen 17. Jeff Stanciel, rb Miss. Valley 18. Jeff Van Note, c Kentucky 19. Denver Samples, de Texas-El Paso 19. Jeff Stanciel, rb Miss. Valley 19. Jeff Van Note, c Kentucky 1				
13. Sandor Szabo, k				
14. Tom Bryan, rb				
15. Al Nicholas, rb Sacramento State 13. Harry Carpenter, g. Tennessee State 14. Billy Hunt, cb-s Kansas				
16. Larry Chester, cb-s Allen 14. Billy Hunt, cb-s Kansas			13.	Harry Carpenter, g . Tennessee State
			14.	Billy Hunt, cb-s Kansas
	17.	Bill Buckner, qb Delta State	15.	Jim Weatherford, s Tennessee

16. Ed Hughes, rb Texas Southern 17. Paul Williams, wr California	 Lindsey James, rb-te San Diego St. Willie Martin, rb Johnson C. Smith
	1972
1970	1. CLARENCE ELLIS, s Notre Dame
1. JOHN SMALL, Ib Citadel	2. Pat Sullivan, qb Auburn
2. Art Malone, rb Arizona State	(from Philadelphia thru Detroit)
3. Andy Maurer, g Oregon	Steve Okoniewski, t Montana
Todd Snyder, wr Ohio U.	(from Detroit)
(from N.Y. Giants)	Roosevelt Manning, dt N.E. Okla.
4 Paul Reed, t Johnson C. Smith	3. Les Goodman, rb Yankton, S. D.
(from Philadelphia)	4. Andy Howard, dt Grambling
Choice traded to St. Louis	5. Bill Taylor, rb Michigan
5. Bruce Van Ness, rb Rutgers	(from Buffalo)
(from Philadelphia thru N.Y. Giants)	Ralph Cindrich, Ib Pittsburgh
Ken Mendenhall, c Oklahoma	6. Mike Perfetti, p-s Minnesota
6. Mack Herron, rb Kansas State	(from New England thru N.Y. Giants)
Jade Butcher, wr Indiana	Fred Riley, wrIdaho
(from Washington)	(choice reacquired from New Orleans)
Randy Marshall, de Linfield	7. Lance Moon, rb Wisconsin
(from Los Angeles)	8. Hank Brandon, rb Southern U.
7. Choice traded to Los Angeles	9. Ray Easterling, s Richmond
Gary Orcutt, wr So. California	9. Hay Easterning, S Michinoria
(from N.Y. Giants)	10. Choice traded to St. Louis 11. Jack Phillips, wr Grambling
8. Larry Brewer, te Louisiana Tech	
(from N.Y. Giants)	12. Larry Mialik, te Wisconsin
Seth Miller, s Arizona State	13. Henry Sovio, te
9. Roy Robinson, cb-s Montana	14. Tom Chandler, Ib Willies Via
10. Jim Hatcher, cb-s Kansas	15. Oscar Jenkins, cb Virginia Union
11. Mike Brunson, wr-rb Arizona State	16. Larry Butler, Ib Stanford
12. Lonnie Holton, rb Northern Michigan	17. Bill Holland, rb So. California
13. Rick Stepanek, dtlowa	1973
14. Chuck Wald, wr No. Dakota State	Choice traded to Houston
15. Keith Mauney, cb-s Princeton	2. Greg Marx, dt Notre Dame
16. Steve Parnell, wr Massachusetts	3. Choice traded to San Diego through
17. Bill Bell, k Kansas	Oakland
	4. Thomas Geredine, wr. N.E. Mo. State
1971	5. Choice traded to Washington
1. JOE PROFIT, rb N.E. Louisiana	6. Nick Bebout, t Wyoming
2. Ken Burrow, wr San Diego State	George Campbell, cb lowa St.
3. Leo Hart, qb Duke	8. Tom Reed, g Arkansas
4. Mike Potchad, dt Pittsburgh State	9. Russ Ingram, c Tex. Tech
5. Ray Jarvis, wr Norfolk State	10. Nick Mike-Mayer, k Temple
6. Tom Hayes, cb San Diego State	11. Byron Buelow, db LaCrosse, Wis.
Ray Brown, s West Texas State	12. Mike Samples, dt Drake
(from N.Y. Giants)	13. Chris Stecher, t Claremont-Mudd
7. Wes Chesson, wr Duke	14. John Madeya, qb Louisville
8. Dennis Havig, g Colorado	15. Tom Gage, db Lamar Tech
9. Alvin Griffin, wr Tuskegee	16. Rufus Ferguson, rb Wisconsin
10. Faddie Tillman, de Boise State	17. Jim Hodge, wr Arkansas
11. Larry Shears, cb-s Lincoln, Mo.	1974
12. Ronny Lowe, wr Fort Valley State	
13. Dan Crooks, cb-s Wisconsin	Traded choice and quarterback Bob Berry to Minnesota for veterans Bob
14. Deryl Comer, te Texas	Lee, a quarterback, and linebacker
15. Wallace Clark, rb Auburn	Lee, a quarterback, and interacker

	Lonnie Warwick.	13	Mike Williams, t Florida
2	Gerald Tinker, wr Kent State		Mark Husfloen, de Washington State
	Kim McQuilken, qb Lehigh		Ron Olson, db Washington
0.	Maurice Spencer, db N. Carolina		
	Central		Pat Curto, Ib Ohio State
1	Vince Kendrick, rb Florida	11.	Tony Green, db Texas Tech
			1977
٥.	Henry Childs, te Kansas State	1.	WARREN BYRANT, ot Kentucky
	Monroe Eley, rb Ariz. State		Wilson Faumuina, dt. San Jose State
	Doyle Orange, rb Southern Miss.	2.	R. C. Thielemann, og-c Arkansas
	James Coode, t Michigan		Edgar Fields, dt-de Texas A&M
8.	Choice to Green Bay through New		Allan Leavitt, ks Georgia
•	Orleans		Shelton Diggs,
	Larry Bailey, dt Pacific	-	wr Southern California
10.	Paul Ryczek, c Virginia	6	Keith Jenkins, db Cincinnati
	Eddie Wilson, wr Albany State		No selection.
	Vic Koegel, Ib Ohio State		Walter Packer, wr Mississippi State
	Ralph Powell, rb Nebraska		John Maxwell, ot Boston College
	John Givens, g Villanova	٥.	Robert Speer, de Arkansas State
15.	Willie Jones, wrlowa State	10	
	Sylvester McGee, rb Rhode Island		Billy Ryckman, wr Louisiana Tech
17.	Al Davis, g-t Boise State		Dave Farmer, rb . Southern California
	1975	12.	Don Parrish, de Pittsburgh
4	STEVE BARTKOWSKI, qb. California		1978
	Ralph Ortega, Ib Florida	1.	MIKE KENN, ot Michigan
	Woody Thompson, rb Miami	2.	Steve Stewart, Ib Minnesota
	John Nessel, g Penn. State		Stan Waldemore, og Nebraska
	Greg McCrary, te		Brian Cabral, Ib Colorado
			Dennis Pearson, wr San Diego St.
0.	Fulton Kuykendall, Ib UCLA		Rodney Parker, wr Tennessee St.
7	Doug Payton, g Colorado		Alfred Jackson, wr Texas
	Mike Esposito, rb Boston College		James Wright, te Texas Christian
	Brent Adams, t . Univ. Tenn./C'nooga	8.	David Adkins, Ib Ohio St.
	Brad Davis, rbLSU	(2)	David Williams, db Tennessee-Martin
	Marshall Mills, wr West Virginia	9.	Tom Pridemore, db West Virginia
	Jeff Merrow, dt West Virginia		Ricky Patton, rb Jackson St.
	Alonza Pickett, t Texas Southern	,	Ray Strong, rb Nevada-Las Vegas
	Carl Russ, Ib Michigan	11.	Milton "Scooter" Reed, db Baylor
	Steve Robinson, dt Tuskegee		Daria Butler, Ib Oklahoma St.
	Jimmy Robinson, wr Georgia Tech	7.20	1979
	Steve Knutson, g Southern Cal.		Sand the sand of t
17.	Mitch Anderson, qb Northwestern		DON SMITH, de Miami
	1976		Pat Howell, og Southern California
1.	BUBBA BEAN, rb Texas A&M	3.	James Mayberry, rb Colorado
	Sonny Collins, rb Kentucky	14	William Andrews, rb Auburn
	Dave Scott, t Kansas	4,	Lynn Cain, rb Southern California
	Walt Brett, de Montana	1.2	Charles Johnson, db Grambling
	Traded to Minnesota		Mike Zele, dt Kent State
	Stan Varner, dt Brigham Young		Mike Moroski, qb Cal-Davis
	Karl Farmer, wr Pittsburgh		Roger Westlund, ot Washington
	Frank Reed, db Washington		Keith Miller, Ib NE Oklahoma
	Phil McKinnely, t UCLA		Dave Parkin, db Utah State
	Selection		Bruce Beekley, Ib Oregon
	Chuck Brislin, t Mississippi State		Bill Leer, c Colorado St.
	Pat Bolton, k Montana State	12.	Stuart Walker, Ib Colorado
	The state of the s		

Atlanta Fulton County Stadium



Ground Breaking: April 15, 1964
Approximate Cost: \$14,250,000
Access: Located adjacent to
Interstate 75-85 North-South

and I-20 East-West.

Capacity: 60,763

Lower Level: 25,623 Club Level: 2,796 Upper Level: 25,800 Field Level: 4,942 Ground Level: 1,602

Parking Capacity: 4,000 Parking

Spaces

Construction: Lower level consists of poured in place concrete. Club and Upper levels are basic steel construction with pre-cast concrete in seating areas.

Turf: Bermuda Grass Field Concession Facilities: 33 concession stands (20 lineal

feet per stand).

Rest Room Facilities: 46

Lighting: Over 200 foot candles

over most of the field.

Training Complex

The Atlanta Falcons made a permanent move to the Atlanta Metro Area in August of 1978 with the completion of a permanent training complex in Suwanee, Ga. The training facility is the year round home of the Falcons, housing both the administrative and football operations of the team.

Construction of the facility, began April 3, 1978 and the permanent move was made in August. The facility includes three practice fields, locker room facilities, weight room as well as housing all of the administrative offices.

Equipping the weight room is a full set of Nautilas equipment, and a players lounge is included in the locker area.

Prior to coming to Atlanta, the Falcons trained at Furman University for eight years and previously used East Tennessee State University in Johnson City, Tenn., and Black Mountain, N.C., as preseason training sites.

"Our search for a site took a good deal of time because we had to find a unique setting which included an area for a practice facility as well as a motel that could house our players in preseason training," says General Manager Eddie LeBaron.









Atlanta Falcons Veteran Roster

				Birth-		NFL
No.	Name Pos.	Ht.	Wt.	date	College	Exp.
61	*Adams, Brent T	6-5	256	6/2/52	UT/C'nooga	5
72	Bailey, Jim DE	6-5	260	6/9/48	Kansas	10
10	Bartkowski, Steve QB	6-4	213	11/12/52	California	5
44	Bean, Bubba	5-11	195	1/26/54	Texas A&M	5 3 12 3 6
50	Brezina, Greg LB	6-1	221	1/7/46	Houston	12
	*Bryant, WarrenT	6-6	270	11/11/55	Kentucky	3
38	Byas, RickDB	5-9	180	10/19/50	Wayne St.	6
	*Cabral, BrianLB	6-0	209	6/23/56	Colorado	
32	*Enterling Dov	6-0	192	9/3/49	Richmond	
26	*Easterling, Ray S	6-0	183	4/24/53		
74	Esposito, Mike RB				Boston College	4
	Faumuina, Wilson DT	6-5	275	8/11/54	San Jose St.	3
77	Fields, Edgar DT-DE	6-2	255	3/10/54	Texas A&M	3
89	Francis, Wallace WR	5-11	190	11/7/51	Arkansas AM&N	1
40	Franklin, George RB	6-3	226	7/5/54	Texas A&I	2
88	Gilbert, Lewis TE	6-4	225	5/24/56	Florida	2
36	Glazebrook, Bob DB	6-1	200	3/7/56	Fresno St.	2
16	Hunter, Scott QB	6-2	205	11/19/47	Alabama	9
85	Jackson, Alfred WR	5-11	176	8/3/55	Texas	2
30	Jackson, Ernie CB	5-10	176	4/11/50	Duke	8
6	James, John P	6-3	200	1/21/49	Florida	8
84	*Jenkins, Alfred WR	5-10	172	1/25/52	Morris Brown	5
14	Jones, June QB	6-4	200	2/19/53	Portland St.	3
78	Kenn, MikeT	6-6	257	2/9/56	Michigan	2
54	Kuykendall, Fulton LB	6-5	225	6/10/53	UCLA	5
22	Lawrence, Rolland CB	5-10	179	3/24/51	Tabor	1843372229288532579234
69	Lewis, MikeDT	6-4	261	7/14/49	Arkansas AM&N	ó
4	Mazzetti, TimK	6-1	175	2/1/56	Pennsylvania	2
56	McCartney, RonLB	6-1	220	7/29/54	Tennessee	2
52	McClain, Dewey LB	6-3	236	4/25/54	E. Central Univ.	4
73	McKinnely, PhilT	6-4	248	7/8/54	UCLA	4
75	Merrow, Jeff DE	6-4	230	7/11/53		5
86	Mitchell, Jim TE	6-1	236	10/19/47	West Virginia Prairie View	- 11
71						11
45	Montgomery, Mary T	6-6	255	2/8/48	USC	9
33	Moriarty, Tom S	6-0	185	4/7/53	Bowling Green	3
	Patton, Ricky RB	5-11	185	4/6/54	Jackson St.	2
81	Pearson, Dennis WR	5-11	177	2/9/55	San Diego St.	2
59	Pennywell, Robert LB	6-1	222	11/6/54	Grambling	3
27	Pridemore, TomS	5-10	186	4/29/56	West Virginia	2
28	Reed, Frank DB	5-11	193	5/13/54	Washington	4
82	Ryckman, Billy WR	5-11	172	2/28/55	Louisiana Tech	3
53	Ryczek, Paul C	6-2	230	6/25/52	Virginia	6
70	Scott, Dave	6-4	285	12/26/53	Kansas	4
24	Stanback, Haskel RB	6-0	210	3/19/52	Tennessee	6
58	Stewart, Steve LB	6-2	217	5/1/56	Minnesota	2
25	Strong, RayRB	5-9	184	5/7/56	Nevada/Las Vegas	11932232436462231128
68	Thielemann, R. C G-C	6-4	247	8/12/55	Arkansas	3
57	Van Note, Jeff	6-2	247	2/7/46	Kentucky	11
83	Wright, James TE	6-3	240	9/1/56	Texas Christian	2
79	Yeates, JeffDT	6-3	248	8/3/51	Boston College	8
*Inj	ured Reserve at conclusion of	1978.				

Rookie Roster

				Birth-		NFL
No.	Name Pos	. Ht.	Wt.	date	College	Exp.
31	Andrews, William RB	6-0	200	12/25/55	Auburn	D3B
94	Arnett Scott TE	6-4	225	11/9/57	Indiana	FA

No.	Name	Pos.	Ht.	Wt.	Birth- date	College	How Acq.
91	Barr, Calvin	LB	6-2	228	5/2/55	Minnesota/Duluth	FA
98	Beekley, Bruce		6-1	227	12/15/56	Oregon	D10
96	Bess, William		6-2	230	9/12/57	Missouri	FA
87	Beyer, Ron		6-4	233	4/10/57	Arizona	FA
3	Black, William		5-8	164	3/11/57	Carson-Newman	FA
94	Boskey, Tom		6-2	225	6/26/57	Iowa State	FA
37	Bradley, Henry		6-2	200	12/14/55	VIP	FA
43	Brooks, Randy		6-0	192	10/2/53	Texas A&I	FA
80	Bryant, Jimmy		5-10	178	1/31/57	Mt. San Jacinto	FA
42	Bryant, Ken		6-1	200	12/10/55	Oregon	FA
37	Butler, William		6-2	212	9/15/50	Bridgeport	FA
21	Cain, Lynn		6-1	205	10/16/55	USC	D4A
41	Calabrese, Russell .		6-1	185	12/16/56	Missouri	FA
48	Choate, Putt		6-0	230	12/11/56	SMU	FA
47			6-0	188	12/3/56	Iowa State	FA
49	Clemons, Mike Crossen, David		6-2	215	3/22/57	Wisconsin/Madison	FA
95	Diehl, Bud		6-2	230	7/2/55	Kentucky	FA
71	Donahue, Johnnie	DT	6-4	260	10/3/55	Texas A&M	FA
20			5-11	191	3/2/57	Texas/El Paso	FA
33	Duncan, Bobby Freeman Clifford		6-0	178	1/13/55	Grambling	FA
21	Gaffney, Warren		6-1	198	9/7/56	Florida	FA
			6-0	200	6/5/57	Arizona	FA
8	Garcia, Frank		6-4	223	2/26/57		FA
91	Gaustad, Stephen		-	260	6/25/57	Pittsburgh	FA
98	Guest, Mack		6-4 6-5	243	3/29/57	Georgia	FA
73	Heath, Eddie			240	7/4/57	Texas A&M	FA
92	Hobbs, Darrell		6-5			lowa	FA
95	Holm, Allen		6-5	238	12/27/56	Concordia Coll.	D2
64	Howell, Pat		6-5	253	3/12/57	USC	FA.
31	Hunt, Kevin		5-11	175	12/7/55	SE Missouri St.	FA
62	Janes, Kit		6-4	240 182	11/13/56	S. Utah St.	D4B
29	Johnson, Charles		6-1		5/ /56	Grambling	
11	Jones, Spike		6-2	190	7/9/47	Georgia	FA
93	Keune, Arden		6-5	245	4/2/57	Northwestern	
63	Krug, Mark		6-4	260	11/17/55	TCU	FA
97	Lee, Jeffrey		6-0	210 256	9/8/57 5/21/57	Colorado	D11
99	Leer, Bill		6-4			Colorado St.	FA
97	Lukas, Don		5-11	181	12/17/56	Michigan Tech	D3A
39	Mayberry, James	KB	5-11	210	11/5/57	Colorado	
92	Mikeska, Russell		6-3	225	9/10/55	Texas A&M	FA D8
55	Miller, Keith		6-1 5-9	189	8/30/57 1/3/57	NE Oklahoma	FA
34	Miller, William					Ouachita Baptist	D6
15	Moroski, Mike		6-4	200	9/4/57	Cal-Davis	FA
39	Murry, Dedrick		5-10	192	4/29/57	Arkansas/Pine Bluff	
35	Parkin, Dave		5-11	191	1/7/56	Utah St.	D9
34	Patterson, Don	CB	5-11	175	10/31/57	Georgia Tech	FA
23	Reed, Scotter		5-9	174	10/30/55	Baylor	FA
96	Siljendahl, Jack		6-2	195	7/16/56	Minnesota/Morris	FA
65	Smith, Don		6-5	248	5/9/57	Miami	D1
67	Sullivan, Mark		6-4	235	7/20/57	Ohio State	FA
90	Turner, Godfrey	WH	5-11	186	3/14/56	Texas Tech	FA
17	Walker, Jerry		6-1	185	10/8/56	Texas/El Paso	FA
77	Walker, Leonard		6-2	265	5/2/56	Virginia Tech	FA
93	Walker, Stuart		6-1	227	1/9/57	Colorado	D12
62	Washington, Willie .		6-3	250	11/25/54	Northwestern St.	FA
67	Westlund, Roger		6-4	246	2/2/57	Washington	D7
46 63	Young, Charles Zele, Mike		6-1	215 236	10/13/52 7/3/56	North Carolina St. Kent State	FA D5

Falcons Honors

FALCON PLAYER OF THE YEAR

1966—Tommy Nobis, linebacker. 1967—Junior Coffey, running back. 1968—Tommy Nobis. 1969—Jim Butler, running back. 1970—Jim Mitchell, tight end. 1971—Don Hansen, linebacker. 1972—Dave Hampton, running back. 1973—Bob Lee, quarterback. 1974—Ray Brown, Safety. 1975—Dave Hampton. 1976—Claude Humphrey. 1977—Rolland Lawrence. 1978—Greg Brezina.

ALL-PRO


1967—Tommy Nobis, linebacker, Associated Press first team. 1971—Claude Humphrey, defensive end, Newspaper Enterpirse Association, first team. 1972—Humphrey, Associated Press, Pro Football Weekly, Football News, Newspaper Enterprise Association, Football Digest, Professional Football Writers Association, first teams. George Kunz, tackle, Newspaper Enterprise Association, first team. 1973—Humphrey, Associated Press, Pro Football Weekly, Professional Football Writers Association, Football News, Computer Kick-Off, first teams. Nick Mike-Mayer, Pro Football Weekly, first team. Mike Tilleman, defensive tackle, National Star News Service, first team. 1974—Humphrey, Newspaper Enterprise Association. Rolland Lawrence, Associated Press, Pro Football Writers Association.

ALL-NATIONAL CONFERENCE

1970—Claude Humphrey, defensive end, United Press International, first team. 1971—Humphrey, UPI, first team. 1972—Humphrey, UPI, Associated Press, The Sporting News, Football Digest, Football News, first teams. John James, punter, All-NFC Rookie Team, Pro Football Weekly, Football Digest, first teams. Dennis Havig, guard, UPI, Football Digest All-Rookie team, first team. Willie Germany, safety, All-Rookie team, Football Digest, first team. 1973—Humphrey, Pro Football Weekly, UPI, The Sporting News, Associated Press, UPI, first teams. Kunz, Pro Football Weekly, UPI, first team. Nick Mike-Mayer, kicker, Pro Football Weekly, The Sporting News, Associated Press, first teams. 1977—John James, The Sporting News, Rolland Lawrence, UPI, The Sporting News.

PRO BOWL

Jan. 22, 1967—Tommy Nobis, linebacker. Jan. 21, 1968—Tommy Nobis. Jan. 19, 1969—Tommy Nobis. Jan. 18, 1970—Jim Butler, running back. Added to West squad: Bob Berry, quarterback; Greg Brezina, linebacker; Bob Etter, kicker; George Kunz, tackle; Jim Mitchell, tight end; Ken Reaves, cornerback. Jan. 24, 1971—Claude Humphrey, defensive end; Kunz, Mitchell, Nobis. Jan. 20, 1974—John Zook, defensive end; Nick Mike-Mayer, kicker; Kunz, Humphrey. Jan. 20, 1975—Jeff Van Note, center; Humphrey. Jan. 26, 1976—Van Note, John James, punter. Jan. 17, 1977—John James, punter. Jan. 23, 1978—John James, punter; Claude Humphrey, defensive end; Rolland Lawrence, defensive back.



Games 1 & 13

NEW ORLEANS SAINTS

Sept. 2 - 1:00 PM — Louisiana Superdome Nov. 25 - 1:00 PM — Atlanta-Fulton County Stadium

President: John W. Mecom, Jr. Executive Vice President: Eddie Jones

Office Telephone: (504) 733-0255 Director of Public Relations:

Jerry Wynn

Assistant: Greg Suit, Home: (504) 283-4637

Stadium: Louisiana Superdome (71,330) Astro Turf

Team Colors: Old Gold, Black and White

Dick Nolan 2nd Year: 7-9-0

1978 Results (7-9) Finish: Third, NFC West

		٠.	•	•	•	•	•	•	•	~	•		•	~	•	•					
31	Minnesota	. (4		į.			į	4		í				į			,			į	24
17	at Green Bay.			,		,	Ç.	Ų		,	4		,	,			Ļ	Ĺ			28
17	Philadelphia		1	Ç.	ě	i	ì	í		2			ī		ı	ī		j	ı		24
20	at Cincinnati .			Ü	Û	Q	į.	ĺ,	ü	Ü	į.	Q	Û	i	U	Ų	į.	ij	Q	í	18
20	Los Angeles .		ı	Ĺ	Ī	Ī	ĺ		ij	Ç	ì	ē		į	ì	0	ì	3	į	į	26
	Cleveland																				
	at San Francisc																				
10	at Los Angeles		É	è		9	ĺ	3	1	ê	2	9	ê		ē	Ĝ	ě	ŝ	Ē		3
28	New York Gian	ts			Ü	Ü	í	Ü			ľ	Û	0	ľ	0	Q	ũ	Ū	Ü	0	17
14	at Pittsburgh.		ĺ	ı	ì	6	è	Ĵ	ì	Ş	ì	1	ì	ì	3	3	ò	3	Ī	3	20
	ATLANTA																				
	at Dallas																				
17	at ATLANTA			0		î	9	1		2				0					1	1	20
	San Francisco																				
12	Houston		í	Ü	î	î	ė	î	î	Ě	í	ì	â	ľ	ï	ŝ	ì	ï	ŝ	ĺ	17
	at Tampa Bay																				
	at rumpa bay				•		•		1	-	•	1	-		Ī				ſ,		
281																				2	98
					-							-		-	0						

1978 TEAM LEADERS

Rushing

	,,,,,	Simily			
	Att	Yds	Avg	TD	
Galbreath	186	635	3.4	5	
Muncie	160	575	3.6	7	
	Pa	ssing			
	Att	Comp	Yds	TD	Int
Manning	471	291	3416	17	16
Scott	5	3	36	0	0
	Red	eiving	1		
	No	Yds	Avg	TD	

582

7.9

16.4

2

4

74

53 869

Galbreath....

Childs

60

Game 2

PHILADELPHIA EAGLES

Sept. 10 - 9:00 PM - Veterans Stadium

President: Leonard H. Tose General Manager: Jim Murray Office Telephone: (215) 463-5500 Director of Public Relations: Jim Gallagher, Home: (215) 279-7989 Assistant: Chick McElrone, Home: (215) 544-9226 Stadium: Philadelphia Veterans Stadium (66,052) Astro Turf Team Colors: Kelly Green, Silver

and White

2

Dick Vermeil 4th Year: 18-26-0 1978 Results (9-7-0)

14	Los Angeles	ĺ,						-	Ů.	ŀ	,	á		ú			i.		į.	16
	at Washington. ,																			
	at New Orleans .																			
	Miami																			
	at Baltimore																			
	at New England.																			
17	Washington	í	ì		Ġ	ì		î		Ü		Ġ	ì	ì	ŝ	ì	ì	ì		10
7	at Dallas	Ü		ì		ĺ,	Ĺ	ű		0		C	0	ĺ	Ü	0	ĺ	Ü	Ü	14
10	St. Louis					-					ì	ì	0	ŝ	ě	ē	è	ì		16
	Green Bay																			
	New York Jets .																			
	at New York Gian																			
14	at St. Louis							Q			ì	ú		ĺ.	Ů.					10
	at Minnesota																			
13	Dallas			Ŀ						į,	į,	Ų.	d	į,	Ų,			Ú,		31
20	New York Giants	×		ź	į		â	X		100				÷	ě		ć	í		3
70																			2	50
	1978 TE	A	N	٨	ı	į	E	A	N	D	E	E	3	S						

	Ru	shing		
	Att	Yds	Avg	TD
Montgomery.	259	1220	4.7	g
Hogan	145	607	4.2	4
	Pa	ssing		
	Att	Comp	Yds	TD

	Att	Comp	Yds	TD	Int
Jaworski	398	206	2487	16	16
Engles	1	1	-2	0	0
	Dor	nivina			

	Rec	eiving		
	No	Yds	Avg	TD
Carmichael .	55	1072	19.5	8
Montgomery.	34	195	5.7	1

DENVER BRONCOS

Sept. 16 - 1:00 PM—Atlanta-Fulton County Stadium

President: Allan R. Phipps General Manager: Fred Gehrke Office Telephone: (303) 623-8778 Director of Public Relations:

Bob Peck, Home: (303) 986-0772 Assistant: Jim Saccomano, Home: (303) 288-1182

Stadium: Mile High Stadium (75,086) Natural Grass

Team Colors: Orange, Blue and White

> Robert (Red) Miller 3rd Year: 22-8-0 1978 Results (10-6)

	Finish:																			
14	Oakland			×	į.									Ų		Ļ	ú			6
9	at Minnesota			ĺ,												ļ				12
27	San Diego	*		ì	,															14
23	at Kansas City.		,	ķ			ķ				4	·	ý			Ü				17
28	Seattle				î,		ì									ì			9	7
23	at San Diego													ļ,		i.	i	14.		0
16	Chicago					d	Y	8	4	4	13	ı,			v.	×	ú			7
6	at Baltimore			è		4					4		è	į.						7
20	at Seattle			÷				Ġ.					į.		6					17
28	New York Jets	6		ě							à					5			,	31
19	at Cleveland														×				,	6
16	Green Bay			,			,													3
14	at Detroit			è				4	į.			į.	ú			ĺ,				17
21	at Oakland			í		ŝ			i	ě		i		Ġ.						6
24	Kansas City			À		Į,		4					,	,		,	Ų,	Ų,	÷	2
17	Pittsburgh			9	į		,				Á					,				21
282																			7	98

Game 4

DETROIT LIONS

Sept. 23 - 1:00 PM - Pontiac Silverdome

President: William Clay Ford Executive Vice President and General Manager: Russ Thomas Office Telephone: (313) 335-4131 Director of Public Relations: Don Kremer.

Home: (313) 625-4035 Assistant: Brian Muir, Home: (313) 852-8274

Stadium: Pontiac Silverdome (80.638) Astro Turf

Team Colors: Honolulu Blue & Silver

Monte Clark 2nd Year: 7-9-0 1978 Results (7-9) Finish: Third NFC Cen

	Finish: I	ľ	11	Г	a	r	V.	۲	C	,	C	í	91	1	I	έ	11				
7	Green Bay																	G			13
15	at Tampa Bay								,					į.		ļ			į,		7
0	Chicago																				
16	at Seattle									ì								ĺ,	į.		28
	at Green Bay.																				
19	Washington							Ĭ.	í					į	į.			į			21
0	at ATLANTA										į			į	Ü	į		į.	Ü,		14
31	San Diego	g									Ü	į.	4		2	ì	3	ı	į.	S	14
	at Chicago																				
7	at Minnesota.								9		į.								0		17
34	Tampa Bay																				
17	at Oakland							ì	v			Q		·		í	Û		ú		29
	at St. Louis																				
	Minnesota																				
33	San Francisco												į,	Š	į	į			į		14
290																				_	00

1978 TEAM LEADERS

1978 TEAM LEADERS

	Ru	shing					Ru	shing			
	Att	Yds	Avg	TD			Att	Yds	Avg	TD	
Perrin	108	455	4.2	4		Bussey	225	924	4.1	5	
Keyworth	112	444	4.0	3		King	155	660	4.3	4	
	Pa	ssing					Pa	ssing			
	Att	Comp	Yds	TD	Int		Att	Comp	Yds	TD	Int
Morton	267	146	1802	11	8	Danielson	351	199	2294	18	17
Weese	87	55	723	4	5	Landry	77	48	452	1	1
	Re	ceiving	1				Red	eiving	1		
	No	Yds	Avg	TD			No	Yds	Avg	TD	
Odoms	54	829	15.4	6		Hill, D	53	633	11.9	4	
Moses	37	744	20.2	5		King	48	396	8.3	2	

WASHINGTON EDSKINS

Sept. 30 - 1:00 PM - Atlanta-Fulton County Stadium

President: Edward Bennett Williams General Manager: Bobby Beathard Office Telephone: (703) 471-9100 Director of Public Relations: Joe Blair, Home: (301) 589-6883 Assistant: Charlie Taylor. Home: (703) 476-4677 Stadium: Robert F. Kennedy Memorial (55.031) Natural Grass

> Jack Pardee 2nd Year: 8-8-0 1978 Results (8-8) Finish: Third NFC E

16 at New England 35 Philadelphia 28 at St. Louis. 23 New York Jets 9 Dallas Cowboys..... 10 at Philadelphia..... 6 at New York Giants 38 San Francisco..... 16 New York Giants 17 St. Louis 10 Dallas 0 Miami 17 at ATLANTA......

Team Colors: Burgundy and Gold

PACKERS Oct. 7 - 1:00 PM - Atlanta-Fulton County Stadium Vice President:

GREEN BAY

Game 6

President: Dominic Olejniczak Richard Bourguignon Office Telephone: (414) 494-2351 Director of Public Relations: Chuck Lane, Home: (414) 866-2545 Publicity Director: Lee Remmel. Home: (414) 432-0609 Stadium: Lambeau Field (56,267) Natural Grass

> **Bart Starr** 5th Year: 21-36-1 1978 Reculte (8.7.1)

Team Colors: Green and Gold

101011030113 (0-1-1)
Finish: Tied First NFC Central
13 at Detroit
28 New Orleans (Milw.)
3 Oakland
24 at San Diego
35 Detroit (Milw.)
24 Chicago
45 Seattle (Milw.)
7 at Minnesota
9 Tampa Bay
3 at Philadelphia
14 Dallas (Milw.)
3 at Denver
10 Minnesota
17 at Tampa Bay
0 at Chicago
14 at Los Angeles
249 269
1070 TEAM LEADEDS

1978 TEAM L Duching

	Hu	sning				
	Att	Yds	Avg	TD		
Riggins	248	1014	4.1	5		
Thomas	160	534	3.3	3		
	Pa	ssing				
	Att	Comp	Yds	TD	Int	
Theismann.	395	187	2593	13	18	1
Kilmer	46	23	3.6	4	3	
	Red	ceiving				
	No	Yds	Avg	TD		
Buggs	36	575	16.0	2		
Thomas	35	387	11.1	2		3

1978	TEA	И	LEA	DE	RS
	-				

	Ru	shing			
	Att	Yds	Avg	TD	
Middleton	284	1116	3.9	11	
Smith	154	567	3.7	4	
	Pa	ssing			
	Att	Comp	Yds	TD	Int
Whitehurst	328	168	2093	10	17
Sproul	13	5	87	0	0
	Red	ceiving	1		
	No	Yds	Avg	TD	
Lofton	46	818	17.7	6	

6.9

Smith 37 256

273

Game 7						Games 8 & 16										
OAKL	AN	D				SANF	RA	NCI	SCC)						
RAIDE	RS					FORTY										
Oct. 14 - 1:00 P			mada C	sunty		Oct. 21 - 1:00 PM	4-Car	ndlestick	Park							
Coliseum		Maria Aic	inieda Ci	Junty		Dec. 16 - 1:00 PI	M-Atl	anta-Ful	ton Coun	ty						
Managing (Gene	ral Pari	ner:			Stadium President:	dwa	rd I D	Parto	lo Ir						
Al Davis Executive	Acoio	lant. A	11.000	1-		President: Edward J. DeBartolo, Jr. Vice President/Administration:										
Office Tele	nhon	e: (415)	562-5	ann		John Ralston										
Director of	Publi	c Rela	tions:	000		Office Tele	ohone	B: (415)	365-34	20						
John He	rrera,	Home	(415)			Director of	Publi	c Rela	tions:	/4001						
829-2381		tentes				George H 725-0859	edali	eston,	Home:	(408)						
Assistant: Home: (4			2			Assistant: E	Brian	Billick								
Stadium: O	aklar	d-Alan	neda C	ount	v	Home: (4	15) 59	5-5956	3							
Coliseun	n (54,	615) Na	atural C	aras	S	Stadium: Ca	andle	stick F	ark							
Team Colo				((61,246) A Team Color	stro	l'urt	ar Cal	d and						
		Flores				Scarlet	S. FU	ty Min	er Goid	and						
10		seaso esults (Walsh								
Finish:				ern				Seaso								
	3335					1978 Results (2-14)										
6 at Denver 21 at San Die	00		****	* 4 * 11	14	Finish: Fourth in NFC West 7 at Cleveland										
28 at Green B	ay		*****		3	13 Chicago										
14 New Engla	nd	*****			21	19 at Houston										
25 at Chicago 21 Houston	* 1 * 1	819919	,		17	10 at New York Giants										
28 Kansas Cit	V				6	10 at Los Ang	eles	******		27						
7 at Seattle . 23 San Diego.		3.11.00	10500		27	7 New Orlean	S			14						
20 at Kansas	City	******			10	17 ATLANTA. 20 at Washing										
34 at Cincinna	ati	613424			21	10 at ATLANT	A			21						
29 Detroit 16 Seattle	1000	*****		1700	17	10 St. Louis . 28 Los Angele		2. C 1. C 1. E	CESTIVE.	16						
6 Denver					21	7 Pittsburgh.										
6 at Miami 27 Minnesota	0001	STREET			23	13 at New Orle	ans			24						
311	1001	71.7.5.4	****	-	283	16 Tampa Bay 14 at Detroit										
	RTEA	MLEA	DEDE		203	219				349						
137		shing	DENS				TEA	MLEA	DERS							
	Att	Yds	Avg	TD				shing								
Van Eeghen .	270	1080	4.0	9			Att	Yds	Avg	TD						
Whittington .	172	661	3.8	7		Simpson	161	593	3.7	1						
	Pa	ssing				Ferrell	125	471	3.8	1						
	Att	Comp	Yds	TD	Int		Pa	ssing								
Stabler	406	237	2944	16		212.00	Att	Comp	Yds	TD Int						
Humm	26	14	151	0	1	DeBerg	302	137	1570	8 22						
	Red	eiving				Bull	121	48	651	1 11						
	No	Yds	Avg	TD				eiving	0.1							
Casper	62	852	13.7	9		Colomos	No	Yds	Avg	TD						
Branch	49	709	14.5	1		Solomon MacAfee	31	458 205	14.8	2						
						WINDCAIGE	22	203	9.5	1						

SEATTLE

Oct. 29 - 9:00 PM - Atlanta-Fulton County Stadium

Managing General Partner: Herman Sarkowsky

General Manager: John Thompson Office Telephone: (206) 827-9777 Director of Public Relations:

Don Andersen, Home:

(206) 641-3807

Public Director: Gary Wright, Home: (206) 821-6091

Stadium: Kingdom (64,752)

Astro Turf

Team Colors: Bule, Green and Silver

Jack Patera 4th Year: 16-28-0

1978 Results (9-7)

F	inish: Tied Second AFC West
20	San Diego
10	at Pittsburgh
24	at New York Jets
28	Detroit
7	at Denver
29	Minnesota
28	at Green Bay (Milw.)
27	Dakland
17	Denver
31	at Chicago
	Baltimore
	at Kansas City
17	at Oakland
47	Cleveland
10	at San Diego
00	V 0:1

Game 10

TAMPA BAY BUCCANEERS

Nov. 4 - 1:00 PM - Atlanta-Fulton County Stadium

President: Hugh F. Culverhouse Director of Administration: Dick Beam

Office Telephone: (831) 870-2700 Director of Public Relations:

Bob Best, Home: (813) 961-2827

Assistant: Rick Odioso. Home: (813) 971-5605 Stadium: Tampa Stadium

(72,112) Natural Grass

Team Colors: Florida Orange, White with Red Trim

> John McKay 4th Year: 7-37-0 1978 Results (5-11)

13	New York Giants
7	Detroit
16	at Minnesota
14	ATLANTA
7	Minnesota
30	at Kansas City
	at New York Giants
	Chicago
7	at Green Bay
23	at Los Angeles
	at Detroit
31	Buffalo
3	at Chicago
7	Green Bay
3	at San Francisco
10	New Orleans
241	2

1978 TEAM LEADERS

1978 TEAM LEADERS

	Ru	shing				Rushing								
	Att	Yds	Avg	TD			Att	Yds	Avg	TD				
Smith	165	805	4.9	6		Bell	185	679	3.7	6				
Sims	174	752	4.3	14		Davis	97	370	3.8	3				
	Pa	ssing					Pa	ssing						
	Att	Comp	Yds	TD	Int		Att	Comp	Yds	TD	Int			
Zorn	443	248	3283	15	20	Williams	194	73	1170	7	8			
Myer	22	11	94	0	2	Rae	118	57	705	4	7			
	Red	ceiving	1				Red	eiving						
	No	Yds	Avg	TD			No	Yds	Avg	TD				
Largent	71	1168	16.5	8		Owens	32	640	20.0	5				
McCullum	37	525	14.2	3		Giles	23	324	14.1	2				

358

345

Game 11						Games 12 & 15									
NEW Y	OR	K				LOS AI	VG	FIF	S						
GIANT						DAMS									
Nov. 11 - 4:00 PM	-	nte Stad	ium			Nov. 19 - 6:00 PM	1-105	Angeles	Memori	al					
1404. 11-4.00 11	n-Gia	into Otau	uiii			Coliseum									
President: V	Vellin	aton T	Mara			Dec. 9 - 1:00 PM - Stadium	-Atlar	ita-Fulto	n County						
Vice Preside						President: Steve Rosenbloom									
Treasurer						Executive V			nt and						
Office Telep Director of I				11		General N									
Ed Croke				631		Office Telep			277-47	00					
Director of I					,	Director of F	ublic	Relat	ions:						
Home: (20						Jerry Wild									
Stadium: Gi			m			Director of F				Geye	er,				
(76,891) A Team Color			and M	hite		Home: (21 Stadium: Lo	3) 82	2-2519	Anmori	al					
realii Cului				inte		Coliseum	(71.4	14) Na	tural G	rass	3				
		Perkin: Seaso				Coliseum (71,414) Natural Grass Team Colors: Royal Blue, Gold and									
10		sults (White									
		th NF				Ray Malavasi									
19 at Tampa E					. 13	2nd Year: 12-4-0 1978 Results (12-4)									
24 Dallas								st NFC							
26 Kansas Cit 27 San Franci						16 at Philadelphia									
20 at ATLANT	A	TELLER	cours.		. 23	10 ATLANTA									
3 at Dallas 17 Tampa Bay															
17 Washingto						26 at New Orleans									
17 at New Orle						27 San Francisco									
10 at St. Louis						3 New Orlean									
17 Philadelphi	a				. 19	7 at ATLANT									
17 at Buffalo . 17 Los Angele						26 Tampa Bay 10 Pittsburgh.									
17 St. Louis .		101011	022512		. 0	31 at San Fran	cisco .				. 28				
3 at Philadel	phia				. 20	19 at Clevelan 20 at New Yor									
264					298	19 Cincinnati.									
1978		M LEA	DERS			31 Green Bay	+ + + + A		*****		_				
		shing				316	TEA		DEDC	. 1	245				
Votes	Att 149	Yds 625	Avg 4.2	TD 1		1976		shing	DERS						
Kotar	131	554	4.2	1			Att	Yds	Avq	TD					
nammonu		ssing	4.6			Bryant	178	658	3.7	7					
	Att	Comp	Yds	TD	Int	Cappelletti	174	604	3.5	3					
Pisarcik	301	143	2096	17.75	23		Pa	ssing							
Dean.	39	19	188	1	3		Att	Comp	Yds	TD	Int				
4-5-3-0-1	Red	eiving	14 1			Haden	444	229	2995	13	19				
	No	Yds	Avg	TD		Ferragamo	20	7	114	0	2				
Robinson	32	620	19.4	2			195.5	eiving	1						
Perkins	32	514	16.1	3		Miller	No	Yds	Avg	TD					
							50	767	15.3	5					
						Jessie	49	752	15.3	4					

SAN DIEGO CHARGERS

Dec. 2 - 1:00 PM - San Diego Stadium

President: Eugene V. Klein General Manager: John R. Sanders Office Telephone: (714) 280-2111 Director of Public Relations: Rick Smith, Home: (714) 566-9252 Assistant: Rick Schloss, Home: (714) 280-7550 Stadium: San Diego Stadium (52,552) Natural Grass Team Colors: Blue, Gold and White

Don Coryell 1st Full Year: 8-4-0 1978 Results (9-7)

Finish: Tied Second AFC West

		-	_	~	-		•	•	•	•	•	-	-	•	•	~	٠,	•	
24	at Seattle														į	+			20
20	Oakland																		21
14	at Denver																		
3	Green Bay																		
23	at New England																		
23	Denver																		
21	Miami																		
14	at Detroit																		
27	at Oakland																		
22	Cincinnati																		
29	Kansas City																		
13	at Minnesota																		
0	at Kansas City.																		
40	Chicago					ĺ,													7
37	Seattle																		
	at Houston																		
355																		_	309

1978 TEAM LEADERS Rushing

	ritt	Iua	rivy	10	
Mitchell	214	820	3.8	3	
Woods	151	514	3.4	3	
	Pa	ssing			
	Att	Comp	Yds	TD	Int
Fouts	381	224	2999	24	20
Harris	88	42	518	2	9
	Red	ceiving	1		
	No	Yds	Avg	TD	
Mitchell	57	500	8.8	2	

56 1001 17.9 13




Jefferson. . .

Series Results vs. '79 Opponents

	Series P	1.5	Its vs. Rams 9-2)				Series F		ults vs. 49'ers -14-0)			
1966	Atlanta	*	LOS ANGELES	19	н	1066	Atlanta	100	SAN FRANCISCO	44	и	
	Atlanta	3	LOS ANGELES	31		1967	1 11 11 11 11 11 11		SAN FRANCISCO	38		
0.22	Atlanta	3	LOS ANGELES	20		1967	1 - 11-011		SAN FRANCISCO	34	0.00	
1000000	Atlanta	14	LOS ANGELES	27			Atlanta		SAN FRANCISCO	28	0.0	
100000	Altanta	10	LOS ANGELES	17	0.0		Atlanta		SAN FRANCISCO		H	
	Atlanta	7	LOS ANGELES	17			ATLANTA	1.00	San Francisco	1000	Н	
100000	Atlanta	6	LOS ANGELES	38		1969	2.5.0		San Francisco	-	A	
10000	Atlanta	10	Los Angeles	10	A	10000			San Francisco	20	15.5	
	Atlanta	7	LOS ANGELES	17	Н		Atlanta	-	SAN FRANCISCO	24	-	
	Atlanta	20	Los Angeles	20	A	1971		1	San Francisco	17		
	Atlanta	16	LOS ANGELES	24		1971	Atlanta		SAN FRANCISCO	24	A	
0.000	ATLANTA	31	Los Angeles		H	407.00	Atlanta		SAN FRANCISCO	49	100	
	Atlanta	7	LOS ANGELES	20		2545	Atlanta		SAN FRANCISCO	20		
	Atlanta	Ó	LOS ANGELES	31	Ä	0.70.75	Atlanta		SAN FRANCISCO	13		
	ATLANTA	15	Los Angeles	13	H	2.0464.74	A 14 1 1 2 1 1 1 1 1 1 1 1 1 1 1 1 1 1 1		San Francisco		A	
J. (20)	Atlanta	0	LOS ANGELES	21	A		Atlanta		SAN FRANCISCO	16	255	
	Atlanta	7	LOS ANGELES	30			Atlanta	10.00	SAN FRANCISCO	27	3.5	
	Atlanta	7	LOS ANGELES	22					San Francisco	3	A	
1000	Atlanta	7	LOS ANGELES	16	Н			0.0	San Francisco	-	H	
	Atlanta	14	LOS ANGELES	30			Atlanta				A	
	Atlanta	0	LOS ANGELES	59					SAN FRANCISCO	A 70		
		17	Los Angeles	6		1977			San Francisco	16		
	Atlanta	7		23		P(55)397			San Francisco	0	A	
	Atlanta	Ó	LOS ANGELES	10	A		Atlanta	_	SAN FRANCISCO	10		
	ATLANTA	15	Los Angeles		H			-	San Francisco San Francisco	4.5	A	
1970	AILANIA	13	Los Angeles		u	19/0	AILANIA	21	San Francisco	10	н	
1	Series Re	2.200	s vs. Redskin	s			Series I	0.00	ults vs. Lions			
	2.6		5-1)			12.22	4.00000		2-9-0)			
	Atlanta	20	WASHINGTON	33			Atlanta	1		28		
10.757.2	Atlanta	20	Washington	20		1967	Atlanta		3 DETROIT	24		
5.73.73	Atlanta	20	WASHINGTON	27		1968	7.7.13-1-1-1-1		7 DETROIT	24		
	Atlanta	13	WASHINGTON	24		0.77	Atlanta	2		27	Α	
1975	Atlanta	27	WASHINGTON	30		1971	Atlanta	3	2 (5.77.1)	41	A	
	C. C. S. S. C. C. C.	6	WASHINGTON	10	A	1972	3.02.000	2		26	450	
1978	ATLANTA	20	Washington	17	H	0.000.00	Atlanta		5 DETROIT	31	A	
	Spring !	200	ults vs. Giant	_		1975		1		17	H	
	361165			5		1976	10.130	11		24	9.4	
		3	1-0)			1977	ATLANTA	17		6	H	
	ATLANTA	27	New York	16		1978	ATLANTA	1	4 Detroit	0	Н	
	ATLANTA	24	New York	21			2					
1971	Atlanta	17	NEW YORK	21	Н		Series F	7.7	ults vs. Saints			
	ATLANTA	14	New York	7	A				4-6-0)	Car.	3.	
1977		17	New York	3	Н	112.00	Atlanta	24		-	300	
1978	ATLANTA	23	New York	20	Н	1969	ATLANTA	4	5 New Orleans	17	H	

1970	ATLANTA	14	New Orleans	3	A	1969	ATLANTA	27	Philadelphia	3	A	
1970	ATLANTA	32	New Orleans	14	H	1970	Atlanta	13	Philadelphia	13	A	
1971	ATLANTA	28	New Orleans	6	H	1973	ATLANTA	44	Philadelphia	27	A	
1971	ATLANTA	24	New Orleans	20	A	1976	Atlanta	13	PHILADELPHIA	14	H	
1972	ATLANTA	21	New Orleans	14	A							
1972	ATLANTA	36	New Orleans	20	H		Cor		Results vs. Ra	ida		
1973	ATLANTA	62	New Orleans	7	A		361			ide	15	
1973	ATLANTA	14	New Orleans	10	Н			100	1-0)	3.2		
1974	Atlanta	13	NEW ORLEANS	14	Α		ATLANTA	24		13	27	
1974	Atlanta	3	NEW ORLEANS	13	H	19/5	Atlanta	34	OAKLAND	37	Α	
1975	ATLANTA	14	New Orleans	7	H							
1975	Atlanta	7	NEW ORLEANS	23	Α							
1976	Atlanta	0	NEW ORLEANS	30	Α		Series R	esu	Its vs. Packers	5		
1976	ATLANTA	23	New Orleans	20	H			(3	-7-0)			
1977	Atlanta	20	NEW ORLEANS	21	A	1966	Atlanta	3	GREEN BAY	56	A	
1977	ATLANTA	35	New Orleans	7	H	1967	Atlanta	0	GREEN BAY	23	A	
1978	ATLANTA	20	New Orleans	17	H	1968	Atlanta	7	GREEN BAY	38	H	
1978	ATLANTA	20	New Orleans	17	H	1969	Atlanta	10	GREEN BAY	28	A	
	orios Pos	ulte	vs. Buccane	re		1970	Atlanta	24	GREEN BAY	27	A	
3	elles nes		1-0)	113		1971	ATLANTA	28	Green Bay	21	H	
1077	ATLANTA		The state of the s	0	Α	1972	ATLANTA	10	Green Bay	9	A	
	Atlanta	9	TAMPA BAY	14		1974	ATLANTA	10	Green Bay	3	H	
1970	Allalla	9	TAMIFA DAT	14	A	1975	Atlanta	13	GREEN BAY	22	A	
	Series Re	sult	s vs. Broncos	5		1976	Atlanta	20	GREEN BAY	24	H	
		(2-	1-0)									
1970	Atlanta	10	DENVER	24	A		Series Re	sul	ts vs. Charger	s		
1972	ATLANTA	23	Denver	20	H				-0-0)	7		
1975	ATLANTA	35	Denver	21	H	1973	ATLANTA	7	San Diego	0	A	
	Series R	esul	ts vs. Eagles									
		(2.	3-1)			5	Series Re	sult	s vs. Seahawl	S		
1966	Atlanta	20	PHILADELPHIA	23	A			(0	-1-0)			
1967	Atlanta	7	PHILADELPHIA	38	Н	1976	Atlanta	13	SEATTLE	30	A	



Game 1 Atlanta 20, Houston 14

Atlanta-Fulton County Stadium, 57,328

Special teams proved to be the difference as the Falcons won their second consecutive season opener under head coach Leeman Bennett. After surprise quarterback starter June Jones had overcome a dazzling 73-yard run by Earl Campbell with a 38-yard TD toss to Bubba Bean, the Falcon special team units took charge. Late in the second quarter rookie Tom Pridemore blocked an Oiler punt and teammate Tom Moriarty fell on the football in the end zone for a touchdown. Early in the second half the Oilers tied the score, but Atlanta countered with two field goals (30 and 48 yards) by Fred Steinfort to take a 20-14 decision. In addition to the blocked punt for a score and two field goals, the Falcons special teams downed three punts inside the 10-yard to leave Houston with miserable field position throughout the afternoon. Punter John James averaged 42.7 yards per kick on nine punts, including four In-20 kicks.

Atlanta	0	14	3	3-20
Houston	7	0	7	0-14

Hou. - Campbell 73 run (Fritsch kick)

Atl. – Bean 38 pass from Jones (Steinfort kick) Atl. – Moriarty recovered blocked punt in end

zone (Steinfort kick) Hou. - Caster 8 pass from Pastorini (Fritsch

kick) Atl. – FG Steinfort 30

Atl. - FG Steinfort 48

	Falcons	Oilers
First downs	11	13
Net yards gained	171	261
Rushing yardage	100	156
Passing yardage	71	105
Passes - Comp had int.	23-10-0	36-19-2
Punts	9-42.7	10-33.4
Fumbles - lost	3-1	4-2
Penalties	8-75	7.52

Rushing

Falcons – Bean 14 for 55; Stanback 17 for 31; Patton 2 for 10; Strong 1 for 5; Jones 1 for – 1. Ollers – Campbell 15 for 137; Wilson 6 for 19.

Passing

Falcons – Jones 10 of 23 for 104, 1 TD. Oilers – Pastorini 19 of 36 for 136, 1 TD.

Receiving

Falcons – Bean 3 for 37, Jenkins 2 for 28, Francis 2 for 17, Ryckman 1 for 12, Mitchell 1 for 6, Jackson 1 for 4,

Oilers – Burrough 6 for 56, Caster 5 for 44, Coleman 4 for 45, Campbell 2 for – 8, Renfro 1 for 3, Carpenter 1 for 4.

Game 2

Los Angeles 10, Atlanta 0 Los Angeles Coliseum, 46,201

In a close and costly game, the Falcons failed to manage enough offense to take advantage of a superlative defensive effort in losing to the Rams. Once again, June Jones opened at quarterback, but the Falcons offense could muster only 71 yards under his direction. Nevertheless, Atlanta trailed only 3-0 until late in the fourth quarter when the Rams scored their only touchdown of the day. Despite the optimism generated by Atlanta's season opening victory over Houston, the loss in Los Angeles still left the Falcons winless in the city. Even more costly than the defeat was the loss of free safety Ray Easterling for the season. The premier defensive back was lost for the year when he sustained a disclocated elbow. The prior week, the Falcons had lost their outstanding wide receiver, Alfred Jenkins, with a broken collarbone.

Los Angeles	0	3	0	7-10
Atlanta		0	0	0-0

L.A. - FG Corral 19 LA. - Bryant 1 run (Corral kick)

	Falcons	Rams
First downs	7	23
Net yards gained	71	358
Rushing yardage	70	142
Passing yardage	1	216
Passes - Comp had int.	15-5-1	36-19-2
Punts	10-38.8	7-29.9
Fumbles - lost	5-2	3-2
Penalties	10-76	9-78

Rushing

Falcons - Patton 13 for 24, Bean 8 for 19, Jones 4 for 18, Strong 3 for 9.

Rams - Cappelletti 17 for 57, Bryant 15 for 45, Jodat 5 for 13, Phillips 4 for 11, Tyler 4 for 9, Haden 1 for 7.

Passing

Falcons – Jones 5 of 15 for 38, 0 TD Rams – Haden 19 of 36 for 237, 0 TD.

Receiving

Falcons - Patton 3 for 19, Ryckman 1 for 15, Strong 1 for 4.

Rams – Jessie 6 for 61, Miller 4 for 88, Waddy 3 for 45, Cappelletti 3 for 8, Nelson 2 for 32, Jodat 1 for 3.

Cleveland 24, Atlanta 16

Atlanta-Fulton County Stadium, 56,648

A missed extra point proved to be crucial in the Falcons' only home loss of the season, spoiling a dramatic return to action by quarterback Steve Bartkowski. Cleveland led 17-10 in the fourth quarter when Bartkowski made his first appearance of the season, and he promptly drove the Falcons for a touchdown to close the gap to 17-16. However, Atlanta got no closer when Fred Steinfort missed the extra point, and the Falcons could not regroup to stop another Cleveland score. Bart finished his first appearance with a 7 for 15, 126 yard performance, giving Atlanta much hope for the future despite the loss.

Cleveland	0	17	0	7-24
Atlanta	7	7	0	6-16

Atl. - FG Steinfort 24

Cle. - FG Cockroft 43

Cle. - Newsome 2 pass from Sipe (Cockroft

Atl. - Stanback 15 run (Steinfort kick)

Cle. – Rucker 27 pass from Sipe (Cockroft kick) Atl. – Strong 2 run (kick failed)

Cle. - Sipe 2 run (Cockroft kick)

Falcons	Browns
17	17
234	308
87	110
147	198
28-11-4	35-20-0
7-43.7	8-38.3
3-0	5-3
14-113	13-133
	17 234 87 147 28-11-4 7-43.7 3-0

Rushing

Falcons – Stanback 7 for 31, Patton 7 for 23, Strong 5 for 19, Bean 10 for 14, Bartkowski 1 for 0.

Browns – Pruitt 15 for 65, Miller 7 for 24, Rucker 1 for 9, Collins 5 for 7, Newsome 1 for 6, Sullivan 3 for 2, Sipe 2 for – 3.

Passing

Falcons - Jones 4 of 13 for 62, 0 TD, Bartkowski 7 of 15 for 126, 0 TD.

Browns - Sipe 20 of 35 for 219, 2 TD

Receiving

Falcons – Ryckman 3 for 48, Mitchell 3 for 42, Francis 2 for 61, Pearson 1 for 17, Jackson 1 for 13, Patton 1 for 7.

Browns – Logan 5 for 63, Rucker 4 for 60, Newsome 4 for 19, Feacher 3 for 57, Miller 2 for 13, Parris 1 for 4, Pruitt 1 for 3.

Game 4

Tampa Bay 14, Atlanta 9 Tampa Stadium, 58,073

A lightning storm that delayed the start of the game proved to be a bad omen for the Falcons. who suffered their third consecutive defeat. The game was played in a driving rainstorm, and the kicking game proved to be the undoing of the Falcons. Tampa Bay scored its first touchdown when the Buccaneers returned a blocked field goal for a touchdown. Atlanta came back in the second half behind the passing of Bartkowski to reclaim the lead, but a fourth quarter score by the Bucs spelled defeat for Atlanta. About the only bright spot on the otherwise dreary afternoon was the running of Haskel Stanback, who gained 112 yards on the slippery turf to become the only back to gain 100 yards against the Buc defense during the 1978 season.

Tampa Bay	7	0	0	7-14
Atlanta	2	0	7	0- 9

Atl. - Team safety, blocked punt

T.B. – Washington 79 return, blocked FG (O'Donoghue kick)

Att. – Jackson 5 pass from Bartkowski (Steinfort kick)

T.B. - Obradovich 15 pass from Williams (O'Donoghue kick)

	Falcons	Buccaneers
First downs	13	10
Net yards gained	217	176
Rushing yardage	148	94
Passing yardage	69	82
Passes - Comp had int.	24-12-3	25-7-0
Punts	8-42.8	10-38.9
Fumbles - lost	1-0	2-1
Penalties	6-55	9-73

Rushing

Falcons – Stanback 23 for 112, Bean 10 for 29, Patton 3 for 6, Bartkowski 4 for 1.

Buccaneers – Bell 18 for 50, Dubose 11 for 50, Davis 1 for 2, Williams 4 for – 8.

Passing

Falcons – Bartkowski 12 of 24 for 81, 1 TD. Buccaneers – Williams 6 of 24 for 74, 1 TD, Carter 1 of 1 for 21, 0 TD.

Receiving

Falcons – Ryckman 4 for 23, Bean 4 for 23, Jackson 2 for 19, Stanback 1 for 13, Esposito 1 for 3.

Buccaneers - Hagins 4 for 45, Obradovich 2 for 36, McKay 1 for 14.

Atlanta 23, New York Giants 20

Atlanta-Fulton County Stadium, 47,765

The retirement of the veteran Humphrey had stunned the Falcons early in the week, and then they fumbled the opening kickoff to set up a Giant score. Minutes later, the Giants returned a blocked field goal for a touchdown. Yet, the Falcons fought back to score on a Bartkowski to Wallace Francis TD pass and closed the game to 14-9 with a safety. Atlanta finally took the lead with a one-yard Bartkowski run, but the Giants came right back to reclaim the lead with a field goal. Facing the moment of truth on their final possession Bartkowski drove Atlanta 77 yards for a game winning touchdown. The scoring play was nine yard TD run by Haskel Stanback with 1:52 remaining. The 153 yards receiving by Francis was the third highest total ever by a Falcon receiver.

Atlanta	0	9	7	7-23
New York 14	4	0	0	6-20

N.Y. - Csonka 6 run (Danelo kick)

N.Y. – Martin 11 run w/blocked kick after lateral from Kelley; tolal play 83 yds. (Danelo kick) Atl. – Francis 54 pass from Bartkowski (Steinfort kick)

Atl. - McClain tackled Pisarcik in end zone for safety

Atl. - Bartkowski 1 run (Steinfort kick)

N.Y. - FG Danelo 23

N.Y. - FG Danelo 46

Atl. - Stanback 9 run (Steinfort kick)

	Falcons	Giants
First downs	22	8
Net yards gained	350	135
Rushing yardage	152	76
Passing yardage	198	59
Passes - Comp had int.	26-14-0	21-7-0
Punts	3-31.3	5-42.6
Fumbles - lost	3-3	3-1
Penalties	8-68	10-63

Rushing

Falcons – Stanback 19 for 51, Bean 11 for 50, Patton 7 for 29, Esposito 5 for 16, Bartkowski 8 for 12, Francis 1 for – 6.

Glants – Doornink 8 for 55, Hammond 4 for 22, Csonka 4 for 17, Taylor 7 for – 9, Spencer 2 for – 9.

Passing

Falcons – Bartkowski 14 of 26 for 226, 1 TD. Giants – Pisarcik 7 of 21 for 86, 0 TD.

Receiving

Falcons – Francis 7 for 153, Mitchell 3 for 54, Bean 2 for 1, Ryckman 1 for 15, Patton 1 for 3. Giants – Dixon 2 for 45, Perkins 2 for 19, Csonka 1 for 8, Doornink 1 for 8, Taylor 1 for 6.

Pittsburgh 31, Atlanta 7

Three Rivers Stadium, 48,202

The Steelers ruled the day as they jumped to a 31-0 lead before the Falcons could finally get on the board late in the fourth quarter. Pittsburgh dominated while amassing 387 yards, but the Falcons might have made it closer had it not been for a couple of quandered field goal opportunities. The misses of 31 and 34 yards proved to be the end for erratic placekicker Fred Steinfort, who was released the next day. There were few bright spots for Atlanta, which fell to 2-4 and appeared completely out of the playoff picture.

Pittsburgh	3	14	7	7-31
Atlanta	0	0	0	7- 7

Ptsbg. - FG Gerela 21

fort kick)

Ptsbg. - Bleier 8 run (Gerela kick)

Ptsbg. - Bradshaw 6 run (Gerela kick)

Ptsbg. – Bleier 2 run (Gerela kick)
Ptsbg. – Stallworth 11 pass from Bradshaw

(Gerela kick)
Atl. - Francis 11 pass from Bartkowski (Stein-

	Falcons	Steelers
First downs	20	28
Net yards gained	257	387
Rushing yardage	113	181
Passing yardage	144	206
Passes - Comp had int.	33-17-2	18-13-0
Punts	3-34	2-35.5
Fumbles - lost	3-2	4-3
Penalties	4-38	8.74

Rushing

Falcons – Bean 17 for 48, Stanback 12 for 38, Patton 3 for 20, Bartkowski 2 for 7.

Steelers – Harris 20 for 104, Bleier 13 for 46, Thornton 8 for 30, Bradshaw 2 for 3, Maxson 1 for – 2.

Passing

Falcons – Bartkowski 17 of 33 for 188, 1 TD. Steelers – Bradshaw 13 of 18 for 231, 1 TD.

Receiving

Falcons – Ryckman 5 for 88, Francis 4 for 58, Bean 3 for 11, Esposito 2 for 7, Pearson 1 for 12, Mitchell 1 for 7, Patton 1 for 5.

Steelers – Stallworth 6 for 114, Swann 3 for 64, Cunningham 2 for 28, Grossman 1 for 16, Thornton 1 for 9.

Atlanta 14, Detroit 0

Atlanta-Fulton County Stadium, 51,172

The Falcons completely shut down the Detroit rushing game while recording their first shutout ever in Atlanta-Fulton County Stadium. The Falcon defensive unit limited the Lions to just 22 yards on the ground, but the game was not decided until late in the fourth quarter on a daring safety blitz by rookie Tom Pridemore. On a fourth down situation at the Falcon 12-yard Pridemore sacked quarterback Gary Danielson while causing a fumble. The Falcons then put the game away as they marched down field to score on a 25-yard run by Bubba Bean. After losing the first nine games against the Lions, the Falcons recorded their second consecutive victory over Detroit. Going unnoticed in the game, was the debut of placekicker Tim Mazzetti, who converted two extra point attempts.

Atlanta	0	7	0	7-14
Detroit	0	0	0	0- 0

Atl. – Ryckman 24 pass from Bartkowski (Mazzetti kick) Atl. – Bean 25 run (Mazzetti kick)

	Falcons	Lions
First downs	15	13
Net yards gained	248	169
Rushing yardage	126	22
Passing yardage	122	147
Passes - Comp had int.	17-11-0	29-14-2
Punts	8-40.3	6-48.1
Fumbles - lost	0-0	3-1
Penalties	10-72	10-80

Rushina

Falcons – Bean 15 for 78, Stanback 10 for 25, Patton 5 for 23, Bartkowski 4 for 5, Francis 1 for – 5

Lions - King 11 for 20; Danielson 1 for 2, Bussey 14 for 0.

Passing

Falcons – Bartkowski 11 of 17 for 162, 1 TD. Lions – Danielson 14 of 29 for 195, 0 TD.

Receiving

Falcons – Ryckman 3 for 41, Francis 3 for 36, Bean 2 for 15, Patton 1 for 32, Pearson 1 for 23, Stanback 1 for 15.

Lions – Scott 4 for 76, Thompson 3 for 42, Hill 2 for 27, Bussey 2 for 24, King 2 for 22, Blue 1 for 4.

Game 8

Atlanta 20, San Francisco 17

Candlestick Park, 34,133

The Falcons exploded for 17 points in the final minutes, including a game winning field goal by Tim Mazzetti with :01 remaining. The Falcons played catch up throughout the day. and appeared to be dead when they took over possession at their own 20 yard line with only five minutes remaining in the game. A 71 yard pass from Bartkowski to Alfred Jackson ignited the comeback as Mazzetti kicked a 21-vard field goal to close the gap to 17-10. When the Falcons regained possession. Bartkowski drove the club 80 yards, capping the drive with a 59 yard scoring pass to Billy Ryckman. Again the Atlanta defense held to give the Falcons ball possession once more. This time it was Mazzetti's turn as he kicked a 29-yard field goal in only his second professional game. Bartkowski was brilliant as he finished the game 15 of 20 for 256 yards and a touchdown.

Atlanta	7	0	0	13-20
San Francisco	7	7	0	3-17

S.F. - Simpson 13 run (Wersching kick)

Atl. - Byas 2 run blocked punt (Mazzetti kick) S.F. - Bull 15 run (Wersching kick)

S.F. - FG Wersching 35

Atl. - FG Mazzetti 21

Atl. - Ryckman 59 pass from Bartkowski

(Mazzetti kick) Atl. – FG Mazzetti 29

	Falcons	Forty-Niners
First downs	16	21
Net yards gained	330	259
Rushing yardage	114	206
Passing yardage	216	53
Passes - Comp had int.	20-15-0	22-8-0
Punts	7-38.7	7-31.4
Fumbles - lost	5-2	3-2
Penalties	8-79	5-40

Rushing

Falcons – Stanback 14 for 65, Bean 12 for 35, Bartkowski 2 for 5, Strong 2 for 5, Patton 4 for 4, 49ers – Simpson 18 for 96, Ferrell 18 for 90, Bull 2 for 13, DeBerg 3 for 7, Boykin 3 for 0.

Passing

Falcons – Bartkowski 15 of 20 for 256, 1 TD. 49ers – DeBerg 8 of 22 for 79, 0 TD.

Receiving

Falcons – Jackson 4 for 113, Mitchell 3 for 37, Francis 3 for 24, Ryckman 2 for 66, Bean 2 for 15, Stanback 1 for 1.

49ers - Solomon 5 for 46, Boyd 2 for 25, MacAfee 1 for 8.

Atlanta 15, Los Angeles 7

Atlanta-Fulton County Stadium, 57,250

It was the Falcons' first Monday Night appearance in four years and it may never be forgotten in Atlanta. The game started innocently enough as the Rams moved down field in the opening quarter to take a 7-0 lead. The Falcons then unknowingly set the tone for the evening by completing a drive with a 21-yard field goal by Tim Mazzetti. A separated shoulder to quarterback Steve Bartkowski in the second quarter appeared to dim Atlanta hopes of an upset, but June Jones came off the bench to guide the Falcons to another three-pointer just before the half. Atlanta did not score again until the fourth quarter-again on a Mazzetti field goal. The next score was also a Mazzetti FG. And the next. Meanwhile the Falcon Defensive unit showed the nation why it was referred to as the "Gritz Blitz" while holding the Rams scoreless. When it was over, Mazzetti had tied a club record with five field goals and the Falcons had upset the Rams 15-7.

Atlanta	0	6	0	9-15
Los Angeles		7	0	0- 7

L.A. - Jessie 10 pass from Haden (Corral kick)

Atl. - FG Mazzetti 21 Atl. - FG Mazzetti 37

Atl. – FG Mazzetti 37 Atl. – FG Mazzetti 30

Atl. - FG Mazzetti 26 Atl. - FG Mazzetti 37

Falcons	Rams
9	14
187	234
100	94
87	140
17-8-1	27-15-3
7-40.3	5-31.2
4-1	4-2
5-42	2-10
	9 187 100 87 17-8-1 7-40.3 4-1

Rushing

Falcons – Stanback 21 for 51; Bean 15 for 44, Bartkowski 1 for 7, Jones 2 for – 2.

Rams – McCutcheon 12 for 50, Bryant 6 for 17, Ferragamo 1 for 12, Haden 2 for 7, Cappelletti 10 for 6, Phillips 2 for 2.

Passing

Falcons - Bartkowski 1 of 6 for 16, 0 TD; Jones 7 of 11 for 87, 0 TD.

Rams - Haden 13 of 23 for 130, 1 TD; Ferragamo 2 of 4 for 50, 0 TD.

Receiving

Falcons – Jackson 2 for 40, Bean 2 for 19, Mitchell 2 for 16, Stanback 1 for 16, Francis 1 for 12. Rams – Jessie 4 for 44, Waddy 3 for 50, Miller

Rams – Jessie 4 for 44, Waddy 3 for 50, Miller 3 for 46, Scales 2 for 34, Nelson 2 for 12, McCutcheon 1 for – 6.

Game 10

Atlanta 21, San Francisco 10

Atlanta-Fulton County Stadium, 55,468

Quarterback Steve Bartkowski returned from his shoulder injury to lead the Falcons to a 21-10 decision over the stubborn 49ers. Aside from the Atlanta victory, the game may be most remembered for the barrage of penalty flags-a record 17 against the Falcons for 125 yards. The Falcons sputtered most the day, leading 7-3 at halftime, before assuming command with two second half touchdowns. The big play of the day was a 37 yard touchdown pass from Bartkowski to Francis when Atlanta was facing a 3rd and one situation. The victory was the third in a row for the Falcons, their longest winning streak under head coach Leeman Bennett, and lifted the club over the 500 mark for the first time since the opening week.

Atlanta	0	7	7	7-21
San Francisco	3	0	0	7-10

S.F. - FG Wersching 19

Atl. – Bartkowski 1 run (Mazzetti kick)

Atl. – Francis 37 pass for Bartkowski (Mazzetti kick)

Atl. - Bean 1 run (Mazzetti kick)

S.F. - Hofer 1 run (Wersching kick)

	Falcons	49ers
First downs	16	13
Net yards gained	246	168
Rushing yardage	62	118
Passing yardage	184	50
Passes - Comp had int.	29-16-1	21-6-1
Punts	8-37.0	10-38.9
Fumbles - lost	3-2	3-2
Penalties	17-125	7-66

Rushing

Falcons – Patton 10 for 33, Stanback 8 for 28, Bean 5 for 7, Bartkowski 2 for 7, Strong 3 for 6, Esposito 2 for 5, Franklin 1 for – 8, Jones 3 for – 16.

49ers - Ferrell 18 for 63, Hoter 11 for 34, Simpson 5 for 15, DeBerg 4 for 4, Boykin 1 for 2.

Passing

Falcons - Bartkowski 14 of 26 for 164, 1 TD; Jones 2 of 3 for 46, 0 TD.

49ers - DeBerg 6 of 20 for 75, 0 TD; Solomon 0 of 1 for 0 TD.

Receiving

Falcons – Francis 4 for 75, Ryckman 3 for 59, Mitchell 3 for 24, Bean 3 for 11, Jackson 2 for 22, Franklin 1 for 19.

49ers – Harrison 2 for 63, Solomon 2 for 13, Seal 1 for 6, Boyd 1 for – 7.

Atlanta 20, New Orleans 17 Louisiana Superdome, 70,323

The Falcons simply call the play "Big Ben Right." Others have referred to it as a miracle, but it was The Play of the 1978 season. Trailing 17-13 with 19 seconds remaining, Bartkowski hurled a bomb into a cluster of intended receivers and defenders. Wallace Francis deflected the pass and it landed in the hands of Alfred Jackson who stepped into the end zone to give Atlanta an astonishing victory. With 2:23 remaining, Atlanta trailed 17-6 and had the ball on its own 20 yard line. Under the guidance of Bartkowski, the Falcons marched 80 yards to score with only 59 seconds on the clock. The defense held and Bartkowski, Francis, and Jackson did the rest. For Bartkowski, it was an amazing fourth quarter as he completed 11 of 19 passes for 171 yards.

Atlanta	0	3	3	14-20
New Orleans	3	14	0	0-17

N.O. – FG Mike-Mayer 21 Atl. – FG Mazzetti 22

N.O. - Galbreath 1 run (Mike-Mayer kick)

N.O. - Childs 14 pass from Manning

(Mike-Mayer kick) Atl. – FG Mazzetti 32

Atl. - Stanback 1 run (Mazzetti kick)

Atl. – Jackson 57 pass from Bartkowski (Mazzetti kick)

	Falcons	Saints
First downs	16	22
Net yards gained	279	347
Rushing yardage	74	166
Passing yardage	210	181
Passes - Comp had int.	33-16-1	31-17-0
Punts	6-36.3	4-43.2
Fumbles - lost	2-0	4-2
Penalties	6-44	7-72

Rushing

Falcons – Bean 8 for 45, Stanback 13 for 29, Bartkowski 1 for 0.

Saints – Muncie 18 for 67, Galbreath 17 for 54, Strachan 8 for 28, Manning 3 for 16, Jones 1 for 1, Scott 1 for 0.

Passing

Falcons – Bartkowski 16 of 33 for 218, 1 TD. Saints – Manning 14 of 25 for 169, 1 TD; Muncie 0 of 1 for 0, 0 TD; Scott 3 of 5 for 36, 0 TD.

Receiving

Falcons – Ryckman 4 for 68, Bean 3 for 6, Strong 2 for 28, Mitchell 2 for 24, Francis 2 for 23, Jackson 1 for 57, Wright 1 for 8, Stanback 1 for 4.

Saints - Chandler 7 for 117, Harris 4 for 46, Childs 2 for 27, Galbreath 2 for 6, Muncle 1 for 5, Jones 1 for 4.

Game 12

Chicago 13, Atlanta 7 Soldier Field, 46,022

It was the only time in 1978 that the Falcon comeback script failed to succeed as the Falcons drove the length of the field in the final minutes, only to stall at the Chicago seven yard line. It started well enough for Atlanta as the Falcons grabbed a 7-0 on a touchdown pass from Bartkowski to Jim Mitchell. However, two Bear field goals cut the margin to one, and a blocked punt set up the only Chicago touchdown of the day. Ironically, it was the first time punter John James had sufferred a blocked punt in five years, but it was costly since Chicago recovered on the Atlanta 11-yard line. The Falcons gained 341 yards compared to just 183 for Chicago, but could never get into the end zone for the winning score. Enjoying a brilliant day was wide receiver Billy Ryckman, who had eight catches for 107 yards.

Chicago	0	3	10	0-13
Atlanta	0	7	0	0- 7

Atl. - Mitchell 7 pass from Bartkowski (Mazzetti kick)

Chi. - FG Thomas 32

Chi. - Payton 2 run (Thomas kick)

Chi. - FG Thomas 37

	Falcons	Bears
First downs	21	13
Net yards gained	341	183
Rushing yardage	146	111
Passing yardage	195	72
Passes - Comp had int.	32-16-1	14-7-0
Punts	5-23.6	7-29.1
Fumbles - lost	3-1	0-0
Penalties	8-74	3-30

Rushing

Falcons – Bean 17 for 61, Stanback 15 for 39, Strong 4 for 24, Patton 4 for 17, Bartkowski 2 for 5.

Bears - Harper 11 for 43, Payton 20 for 34, Evans 3 for 17, Phipps 4 for 10, Avellini 4 for 7.

Passing

Falcons – Bartkowski 16 of 32 for 215, 1 TD. Bears – Phipps 4 of 8 for 38, 0 TD; Avellini 3 of 6 for 57, 0 TD; Evans 0 of 0 for 0, 0 TD.

Receiving

Falcons - Ryckman 8 for 107, Mitchell 5 for 65, Jackson 1 for 18, Bean 1 for 17, Francis 1 for 8.

Bears - Richards 3 for 30, Payton 2 for 40, Harper 1 for 19, Scott 1 for 6.

Atlanta 20, New Orleans 17 Atlanta-Fulton County Stadium, 55,121

In some respects, it may have been Steve Bartkowski's finest hour as a professional. The Falcons trailed 17-13 with only 53 seconds remaining when Atlanta took over at its own 28 yard line. Bartkowski took charge and when it was over, the Falcons had won 20-17, thanks to a one-yard pass to Jim Mitchell with only :05 remaining. Atlanta marched the length of the field on its first possession to score. Then came an interception and a Mazzetti field goal attempt. However, he sustained his first miss in ten tries and the Saints came charging back. Just when it appeared the Saints had revenge for the "Miracle" at New Orleans, lightning struck again in the form of Bartkowski, who finished the day with 266 yards passing and one big touchdown.

Atlanta	7	3	0	10-20
New Orleans	7	7	3	0-17

Atl. - Stanback 3 run (Mazzetti kick)

N.O. – Hardy 71 pass from Manning (Mike-Mayer kick)

Atl. - FG Mazzetti 39

N.O. - Muncie 28 run (Mike-Mayer kick)

N.O. - FG Mike-Mayer 18

Atl. - FG Mazzetti 28

Atl. - Mitchell 1 pass from Bartkowski (Mazzetti kick)

	Falcons	Saints
First downs	25	13
Net yards gained	385	339
Rushing yardage	130	134
Passing yardage	255	205
Passes - Comp had int.	44-23-3	24-13-1
Punts	5-42.0	6-41.2
Fumbles - lost	2-1	3-1
Penalties	6-45	6-74

Rushing

Falcons - Bean 19 for 93, Stanback 11 for 27, Patton 3 for 7, Bartkowski 1 for 2, Pearson 1 for

Saints – Muncie 17 for 67, Galbreath 13 for 46, Harris 1 for 22, Blanchard 1 for 0, Manning 1 for – 1.

Passing

Falcons - Bartkowski 23 of 43 for 266, 1 TD; Bean 0 of 1 for 0, 0 TD.

Saints - Manning 13 of 24 for 241, 1 TD.

Receiving

Falcons – Ryckman 4 for 69, Jackson 4 for 55, Francis 4 for 53, Mitchell 4 for 24, Bean 3 for 35, Stanback 3 for 18, Pearson 1 for 12.

Saints - Chandler 4 for 31, Owens 4 for 16, Childs 3 for 100, Hardy 1 for 71, Harris 1 for 23.

Game 14

Cincinnati 37, Atlanta 7

Riverfront Stadium, 25,336

Playoff talk was alive in Atlanta, but the new experience threw the Falcons as the slumbering Bengals finally awakened. The result was a 37-7 thrashing by the Bengals, who had won just one of their previous 13 games. As in Tampa, the game was played in a driving rainstorm that hampered the pass oriented Falcons. Quarterback Steve Bartkowski suffered through his worst day of the season, as he had two passes intercepted and returned for touchdowns. However, the defeat could not be blamed on Bart. Cincinnati churned out 223 yards on the ground and had 360 yards total offense. The only bright spot in the long afternoon was the punting of John James, who averaged 47 yards on five punts.

Cincinnati	3	7	13	14-37
Atlanta	0	7	0	0- 7

Cin. - FG Bahr 32

Atl. - Patton 1 run (Mazzetti kick)

Cin. - Johnson 3 run (Bahr kick)

Cin. - Perry 39 interception return (kick failed)

Cin. - Jauron 24 interception return (Bahr kick)

Cin. - Johnson 50 run (Bhar kick)

Cin. - T. Davis 32 (Bhar kick)

40	
10	20
174	360
83	223
91	137
29-10-3	30-14-0
8-46.5	5-47
0-0	2-0
8-85	8-68
	174 83 91 29-10-3 8-46.5 0-0

Rushing

Falcons - Bean 15 for 71, Patton 6 for 11, Stanback 1 for 1.

Bengals – Griffin, 16 for 87, Johnson 9 for 74, Davis 5 for 21, Dinker 1 for 20, Elliott 3 for 16, Anderson 2 for 5, Turner 1 for 4, Bass 1 for – 4.

Passing

Falcons - Bartkowski 9 of 25 for 124, 0 TD; Jones 1 of 4 for 2, 0 TD.

Bengals – Anderson 7 of 17 for 77, 0 TD; Griffin 1 of 1 for 18, 0 TD; Reaves 6 of 12 for 58, 0 TD.

Receiving

Falcons – Francis 3 for 23, Jackson 2 for 70, Patton 1 for 16, Pearson 1 for 7, Ryckman 1 for 6, Bean 1 for 2, Strong 1 for 2.

Bengals – McInally 4 for 32, Bass 3 for 40, Brooks 2 for 40, Griffin 2 for 10, Corbett 1 for 18, Curtis 1 for 15, Johnson 1 for 2 – 2.

Atlanta 20, Washington 17 Atlanta-Fulton County Stadium, 54,178

Once again the Falcons went for a Hollywood script as they almost guaranteed their first ever playoff appearance with thrilling 20-17 victory over the Redskins. It had been a remarkable turn of events for the two clubs since Washington had started the season 6-0 while Atlanta was 2-4. Again, it was placekicker Tim Mazzetti, given a reprieve when a blocked field goal was nullified by a penalty, who proved to be the hero as he kicked a 32 yard field with no time remaining on the clock for the Atlanta victory. However, Mazzetti's heroics would not have been possible had it not been for a diving catch by Billy Ryckman seconds earlier to set up the field goal try.

Atlanta	7	3	7	3-20
Washington	0	10	0	7-17

Atl. – Stanback 1 run (Mazzetti kick) Wash. – Riggins 1 run (Moseley kick) Wash. – FG Moseley 21 Atl. – FG Mazzetti 21

Atl. - Bean 1 run (Mazzetti kick) Wash. - Thomas 1 run (Moseley kick)

Atl. - FG Mazzetti 32

	Falcons	Redskins
First downs	17	15
Net yards gained	253	311
Rushing yardage	113	146
Passing yardage	140	165
Passes - Comp had int.	37-16-0	34-13-0
Punts	12-31.8	10-29.5
Fumbles - lost	1-0	2-2
Penalties	7-65	6-52

Rushing

Falcons – Bean 17 for 58, Stanback 11 for 45, Bartkowski 5 for 6, Strong 1 for 4.

Redskins – Riggins 18 for 64, Malone 8 for 56, Theismann 4 for 26, Thomas 4 for 0.

Passing

Falcons – Bartkowski 16 of 37 for 190, 0 TD. Redskins – Theismann 12 of 33 for 144, 0 TD; Bragg 1 of 1 for 56, 0 TD.

Receiving

Falcons – Francis 6 for 72, Stanback 3 for 32, Ryckman 2 for 33, Mitchell 2 for 23, Bean 2 for 17, Jackson 1 for 13.

Redskins – Buggs 6 for 67, McDaniel 3 for 46, Anderson 1 for 56, Riggins 1 for 21, Fugett 1 for 17, Thomas 1 for – 7.

Game 16

St. Louis 42, Atlanta 21 Busch Memorial Stadium, 40,022

The suspense of the final weekend was erased early when the Redskins lost on Saturday to insure the Falcons their first playoff berth in the history of the club. The only thing left to be decided was whether Atlanta would host the NFC Wildcard game. That was decided when Green Bay lost to Los Angeles, and that was the only good news for Atlanta that day. Otherwise, the Falcons took a 42-21 beating from the loose Cardinals. There were few reasons for optimism. Kick returner Dennis Pearson established a club record when he returned a kickoff 100 yards for a score, and another rookle, wide receiver Alfred Jackson, caught five passes for 102 yards.

St. Louis	0	28	7	7-42
Atlanta	7	7	7	0-21

Atl. - Strong 1 run (Mazzetti kick)

St. L. – Stief 37 pass from Hart (Bakken kick)
St. L. – Chandler 12 pass from Hart (Bakken kick)

Atl. - Pearson 100 ko return (Mazzetti kick)

St. L. - Tilley 26 pass from Hart (Bakken kick)

St. L. - Hart 2 run (Bakken kick)

St. L. - Jones 3 run (Bakken kick)

Atl. - Patton 8 pass from Bartkowski (Mazzetti kick)

St. L. - Hart 9 run (Bakken kick)

	Falcons	Cardinals
First downs	18	24
Net yards gained	311	427
Rushing yardage	41	79
Passing yardage	270	348
Passes - Comp had int.	42-21-3	42-23-1
Punts	4-34.8	6-38.0
Fumbles - lost	3-3	1-1
Penalties	5-27	6-45

Rushing

Falcons – Strong 11 for 27, Stanback 6 for 15, Patton 1 for – 1.

Cardinals – Otis 13 for 27, Bell 7 for 23, Harrell 7 for 12, Hart 2 for 11, Jones 6 for 9, Pisarkiewicz 1 for – 3.

Passing

Falcons – Bartkowski 16 of 32 for 257, 1 TD; Jones 5 of 10 for 55, 0 TD.

Cardinals - Hart 22 of 40 for 333, 3 TD; Wood 1 of 1 for 29, 0 TD; Pisarkiewicz 0 of 1 for 0, 0 TD.

Receiving

Falcons – Jackson 5 for 102, Francis 3 for 80, Mitchell 3 for 44, Ryckman 3 for 29, Strong 3 for 22, Palton 2 for 8, Wright 1 for 18, Stanback 1 for 9.

Cardinals - Stief 9 for 183, Tilley 7 for 105, Chandler 4 for 48, Jones 2 for 17, Bell 1 for 9.

NFC WILD CARD PLAYOFF GAME

Atlanta 14, Philadelphia 13

Atlanta-Fulton County Stadium, 49,447

In their playoff debut, the Falcons again used a dramatic come back script to rally for a 14-13 victory over the Philadelphia Eagles. With less than eight minutes remaining, Atlanta trailing 13-0 in a contest that was played in a driving rainstorm. The Falcon rally was ignited when Bartkowski hit Wallace Francis on a 49 yard pass, and minutes later he found tight end Jim Mitchell on a 19-yard touchdown pass to make it 13-7. The Atlanta defense held, and the Falcons regained control. Bartkowski took his club downfield until he climaxed the drive with a 37yard TD pass to Francis with 1:42 remaining. Only this time the game was not over, Philadelphia. behind quarterback Ron Jaworski, marched until the Eagles were in field goal range. A 34 yard attempt sailed no more than a foot wide and the Falcons sailed in to the second round of the NFC playoffs against Dallas.

Atlanta	0	0	0	14-14
Philadelphia	6	0	7	0-13

Phl. – Carmichael 13 pass from Jaworski (kick failed)

Phl. - Montgomery 1 run (Michel kick) Atl. - Mitchell 20 pass from Bartkowski

(Mazzetti kick)

Atl. - Francis 37 pass from Bartkowski (Mazzetti kick)

	Falcons	Eagles
First downs	14	15
Net yards gained	298	217
Rushing yardage	75	53
Passing yardage	223	164
Passes - Comp had int.	32-18-2	35-19-0
Punts	7-33.1	9-33.7
Fumbles - lost	3-3	3-2
Penalties	6-63	5-60

Rushing

Falcons - Stanback 16 for 58, Bean 9 for 14, Bartkowski 2 for 3.

Eagles – Hogan 14 for 31, Montgomery 16 for 19, Jaworski 1 for 3, Campfield 1 for 0.

Passing

Falcons – Bartkowski 18 of 32 for 243, 2 TD. Eagles – Jaworski 19 of 35 for 190, 1 TD.

Receiving

Falcons – Francis 6 for 135, Bean 4 for 44, Mitchell 3 for 35, Stanback 2 for 7, Pearson 1 for 13, Jackson 1 for 4, Ryckman 1 for 5.

Eagles – Smith 7 for 108, Carmichael 5 for 45, Osborne 3 for 15, Middlebrook 1 for 11, Pane 1 for 10, Hogan 1 for 6, Montgomery 1 for – 5.

NFC DIVISIONAL PLAYOFF GAME

Dallas 27, Atlanta 20

Texas Stadium, 60,338

The Falcons entered the game as a 14-point underdog, but controlled play in the first half before eventually bowing to the Super Bowl bound Cowboys, It was Bubba Bean who got Atlanta rolling with a 14 yard touchdown run and Bartkowski found Francis for a touchdown. Yet, the most important play came when Cowboy quarterback Roger Staubach was knocked unconscious and had to leave the contest. Danny White, his replacement brought the Pokes back to within 20-13 at the half. The Dallas Cowbovs got two second half scores to take the lead in the fourth quarter. The Falcons made one last effort. Bartkowski drove Atlanta to the Cowboy 32 yard line where Atlanta faced a fourth-andone as George Franklin was stopped short of a first down and Dallas regained the ball and the

Dallas	10	3	7	7-27
Atlanta	7	13	0	0-20

Dal. - FG Septien 34

Atl. - Bean 14 run (Mazzetti kick)

Dal. - Laidlaw 13 run (Septien kick)

Atl. - FG Mazzetti 42

Dal. - FG Septien 48

Atl. – Francis 17 pass from Bartkowski (Mazzetti kick)

Atl. - FG Mazzetti 22

Dal. - Smith 2 pass from White (Septien kick)

Dal. - Laidlaw 1 run (Septien kick)

	Falcons	Cowboys
First downs	16	26
Net yards gained	216	369
Rushing yardage	164	148
Passing yardage	52	221
Passes - Comp had int.	23-8-3	37-17-1
Punts	6-37.5	3-36.0
Fumbles - lost	0-0	6-3
Penalties	7-69	7-65

Rushing

Falcons - Bean 17 for 72, Stanback 9 for 62, Franklin 8 for 24, Esposito 2 for 6.

Cowboys – Laidlaw 17 for 66, Dorsett 14 for 65, DuPree 1 for 20, Staubach 1 for 3, Pearson 1 for – 2, White 3 for – 4.

Passing

Falcons – Bartkowski 8 of 23 for 95, 1 TD. Cowboys – White 10 of 20 for 127, 1 TD; Staubach 7 of 17 for 105, 0 TD.

Receiving

Falcons - 6 For 66, Ryckman 1 for 22, Esposito 1 for 7.

Cowboys - DuPree 5 for 59, Pearson 4 for 75, Smith 3 for 38, Hill 3 for 36, Laidlaw 1 for 15, Dorsett 1 for 9.

1978 Team Statistics

	RESULTS (9-7-	-0)			TOTAL NET YARD	S	4059	4431
FALCO	NS		OPP	ONENTS	Avg. Per Game			276.9
(W) 20	HOUSTON	14	H	*57,328	Total Plays			1069
(L) 0	LOS ANGELES	10	A	46,201	Avg. Per Play		3.9	4.1
(L) 16	CLEVELAND	24	H	*56,648	NET YARDS RUSH	ING	1659	2067
(L) 9	TAMPA BAY	14	A	58,072	Avg. Per Game .			129.2
(W) 23	NY GIANTS	20	H	47,765	Total Rushes		533	578
(L) 7	PITTSBURGH	31	A	*48,202	NET YARDS PASS			2364
(W) 14	DETROIT	0	H	51,172	Avg. Per Game .			147.8
(W) 20	SAN FRANCISCO	17	A	34,133	Tackled/Yards L			47/425
(W) 15	LOS ANGELES	7	H	*57,250	Gross Yards			2789
(W) 21	SAN FRANCISCO	10	H	*55,468	Attempts/Comp			444/215
(W) 20	NEW ORLEANS	17	A	*70,323	Pct. of Completi			48.4
(L) 7	CHICAGO	13	A	*46,022	Had Intercepted			12
(W) 20	NEW ORLEANS	17	H	*55,121	PUNTS/AVERAGE			107/37.0
(L) 7	CINCINNATI	37	A	25,601	NET PUNTING AVI			32.1
(W) 20	WASHINGTON	17	H	*54,178	PENALTIES/YARD			116/1010
(L) 21	ST. LOUIS	42	A	40,022	FUMBLES/BALLS			45/25
*Sellou	it				TOUCHDOWNS			36
					Rushing			21
					Passing			11
					Returns			4
		1	ATL	OPP	TOTAL POINTS			290
TOTAL	FIRST DOWNS		253	267				1505
Rush	ing		90	117				
Pass	ing		133	113				
	Ity		31	37	SCOR	E BY QUA	RTERS	
Third	-down Made/Att	78/	238	89/259	ATLANTA	33 BO	41 86	- 240
Third	down Efficiency	2	32.8	34.4	OPP	54 117	47 62	- 290

1978 Individual Statistics

R	USHI	NG				A. Jackson	26	526	20.2	71	2
Player	No.	Yds.	Avg.	Long	TD	Stanback	12	108	9.0	20	0
Bean	193	707	3.7	25	3	Patton	10	90	9.0	32	1
Stanback	188	588	3.1	26	5	Pearson		71	14.2	17	0
Patton	68	206	3.0	15	1	Strong		56	8.0	21	0
Strong		99	3.2	14	2	Esposito	3	10	3.3	4	0
Bartkowski		57	1.7	8	2	Franklin		19	19.0	19	0
Esposito	7	21	3.0	7	0	Jenkins	2	28	14.0	22	0
Pearson		1	1.0	1	0	Wright		26	13.0	18	0
Jones	10	-1	-0.1	17	0	Atlanta Total		2883	13.0	71	11
Franklin	1	-8	-8.0	-8	0	Opp. Total	215	2789	13.0	71	11
Francis		-11	-5.5	-5	0						
Atl. Total		1659	3.2	26	13	INTE	RCEP	TIONS	3		
Opp. Total	12.000	2067	3.6	73	21	Player	No.	Yds.	Avg.	Long	TD
орр. / оп						Lawrence	6	76	12.7	44	0
						Byas	2	37	18.5	32	0
RE	CEIV	ING				Reed	1	38	38.0	38	0
Player	No.	Yds.	Avg.	Long	TD	Faumuina		7	7.0	7	0
Francis	45	695	15.4	54	3	Easterling*	1	1	1.0	1	1
Ryckman	45	679	15.1	59	2	Pridemore	1	0	0.0	0	0
Mitchell	32	366	11.4	24	2	Atlanta Total	12	159	13.3	44	0
Bean ,	31	209	6.7	38	1	Opp. Total	23	252	11.0	46	2

1978 Individual Statistics (con't)

221 2883

215 2789

0

449

444

0.0

49.2

48.4

0.0

6.4 11

0.0

2.4

2.5

23

12

100.0

5.1

2.7

0

71

71

0/0

56/481

47/425

KICKOFF RETURNS


NICK	UF	LUE	LUNN	3							300	DIE	G				
Player	1	Vo.	Yds.	Avg.	Long	TD	Pla	yer		Td	r Tdp	Tdr	Pat	F	G S	af	TP
Pearson		25	662	26.7	100	1	Ma	zzett		_ 0	0	0	18	1.	3 (00	57
A. Jackson		11	225	20.5	30	0	Sta	nbac	k.	5	0	0	00	3 1)	0 1	00	30
Franklin		11	258	23.5	33	0	Be	an		3	1	0	0	- 0	0 1	00	24
Pridemore		4	71	17.8	20	0	Fra	incis		0	3	0	0		0 1	00	18
Strong		3	50	16.7	23	0	Ste	infor		0	0	0	8		3	0	17
Mitchell		1	14	14.0	14	0	Mit	chell		0	2	0	O		0	0	12
Wright,		2	31	15.5	31	0	Ba	rtkow	SKI	2	0	0	O.		0	0	12
Fields		2	21	10.5	21	0	A .	lacks	on	0	2	0	0	10	0	0	12
Atlanta Total	1.0	52	1138	21.9	00	0	Ry	ckma	n	0	2	0	0	- 1	0	0	12
Opp. Total	8	46	1062	23.1	60	0	Str	ong		2	0	0	0		0	0	12
							Pa	ton		1	1	0	0	- 1	0	0	12
			URNS				Mo	riarty	-	0	0	1	0	- 0	0	0	6
	0.				Long		Per	arson		0	0	1	0		0	0	6
	28	17	227	8.1	38	2.5	By	as		0	0	- 1	0		0	0	6
A. Jackson	11	6	89	8.1	32		Mo	Clain		0	0	18	0		0	1	2
Byas	2	0	12	6.0	12			eam		0	0	0	Q		0	1	2
Lawrence	1	1	17	17.0	17	757	1	All To	otal	10	3 11	3	26	1		2	240
Glazebrook	0	1	0	0.0	0		4	Opp '	Total	2	1 31	4	35	1	2	0	290
Downed	1	0	0	0.0	0												
Atlanta Total	43	25	345	8.0	38												
Opp. Total	56	19	305	5.4	21	0					Dit	NTIN	10				
							21-1				Yds.			Th	In 20	1.	Blk.
			DALS			-	Playe	31		NO.	Tus.	Avg		10	111 20	-A	DIK.
1-19					50+		la ma			109	4227	38.	0	9	25	57	1
Steinfort 0-0		1.2	1.5	1-3	0-0	3-10	Jame		4	110	4227	38		9	25	57	
Mazzetti0-0		8-9	5-7	0.0		13-16		Tota p. To		107	3958	37.		9	22	63	
Opp3-3		4-5	4-6	2.9	0-0	13-23	Op	p. 10	ldl	107	3930	31.	U	9	CL	.00	J
						P	ASSIN	IG									
							Avg.		Pct			P	ct				Lost
Player	-	Att.	Comp	Yds	. F	ct.	Att.	TD	TD		Int.		Int.		LG		Att.
Bartkowski		369	187	2489	5	0.7	6.7	10	2	.7	18		4.9		71		39/349
Jones		79	34	394	4	3.0	5.0	1	1	.3	4		5.1		38		17/132

SCORING

Bean.

Atl. Total.

Opp. Total



13 YEAR ROSTER

Absher, Dick (LB), Maryland	1967-68	Fields, Edgar (DT), Texas A&M	1977-78
Acks, Ron (LB), Illinois	1968-71	Fitzgerald, Mike (CB-S), Iowa State	1967
Adams, Bob (TE), Pacific	1976	Flatley, Paul (WR), Northwestern	1968-69
Adams, Brent (T), UT at C'nooga	1075.78	Francis, Wallace (WR)	1975.78
Adams, Bremt (1), OT at C mooga.	1060.72	Franklin, George (RB), Texas A&I	
Allen, Grady (LB), Texas A&M	1000.07		
Anderson, Taz (TE), Georgia Tech	1900-07	Freeman, Mike (CB-S), Fresno St.	
Auer, Joe (RB), Georgia Tech.	111111111111111111111111111111111111111	Fritsch, Ted (C), St. Norbert	
Bailey, Jim (DT), Kansas	1976-78	Gallagher, Frank (G), N. Carolina	
Bailey, Larry (DT), Pacific		Garcia, Jim (DE), Purdue	
Barnes, Gary (WR), Clemson	1966-67	George, Steve (DT), Houston	1976
Bartkowski, Steve (QB), California	1975-78	Geredine, Thomas (WR), NE Missouri St.	1973-74
Bean, Bubba (RB), Texas A&M	1976-78	Germany, Willie (S), Morgan St.	1972
Bebout, Nick (T), Wyoming	1973-75	Gilbert, Lewis (TE), Florida.	
Bell, Bill (PK), Kansas	1071.72	Gilliam, John (WR), South Carolina St.	
Dell, Dill (FK), Kallsds	1071.72	Cinese Paul (PR) Houston	1000 70
Belton, Willie (RB), Maryland St	1971-72	Gipson, Paul (RB), Houston	1969-70
Benson, Duane (LB), Hamline.	1972-73	Glass, Glenn (WR), Tennessee	1966
Berry, Bob (QB), Oregon	1968-72	Glazebrook, Bob (DB), Fresno St.	1978
Bleick, Tom (S), Georgia Tech	1967	Gotshalk, Len (T), Humboldt St.	1972-76
Bosley, Bruce (G), W. Virginia	1969	Goodwin, Doug (RB), Maryland St.	1968
Bowling, Andy (LB), Virginia Tech	1967	Grimm, Dan (G-C), Colorado	1966-68
Bramlett John (I R) Memphis St	1971	Halverson, Dena (LB), Washington	1970
Bramlett, John (LB), Memphis St. Breitenstein, Bob (G-T), Tulsa	1969.70	Hampton Dave (RR) Wyoming	1972.75
Breitenstein, Bob (G-1), Tuisa.	1076	Hampton, Dave (RB), Wyoming. Hansen, Don (LB), Illinois	1000 75
Brett, Walt (G), Montana	1000 00 71 70	Hansen, Don (LB), Illinois Harmon, Tom (G), Gus, Adolphus	1909-75
Brezina, Greg (LB), Houston.	1968-69, 71-76	Harmon, Tom (G), Gus. Adolphus	1967
Brown, Ray (S), W. Texas State	19/1-/8	Harris, Bill (RB), Colorado	1900
Brunson, Mike (WR-RB), Arizona St	1970	Hart, Leo (QB), Duke Hawkins, Alex (WR), South Carolina	1971
Bryant, Charles (RB), Allen	1969	Hawkins, Alex (WR), South Carolina	1966-67
Bryant, Warren (T), Kentucky		Havig, Dennis (G), Colorado	1972-75
Burke, Vern (WR), Oregon St		Hayes, Tom (CB), San Diego St.	1971-75
Burrow, Ken (WR), San Diego St.	1971-75	Heck, Ralph (LB), Colorado	1966-68
Burson, Jimmy (CB-S), Auburn	1968	Herron Mack (RR) Kansas St	1975
Butler, Jim (RB), Edward Waters	1968.71	Herron, Mack (RB), Kansas St., Hettema, Dave (T), New Mexico.	1970
Butler, Jim (AB), Edward Waters	1074.79	Hilton, Roy (DE), Jackson St.	1076
Byas, Rick (DB), Wayne St.	1000	Hillon, Roy (DE), Jackson St.	1975
Cahill, Dave (DT), Northern Arizona.	1969	Holmes, Rudy (DE), Drake	
Calland, Lee (CB), Louisville	1966-68	Hudlow, Floyd (CB-S), Arizona	1967-68
Campbell, Sonny (RB), North Arizona	1970-71	Hughes, Bob (DE), Jackson St.	
Cash, Rick (DE), N. E. Missouri	1968	Humphrey, Claude (DE), Tenn. St 196	
Cavness, Grady (CB), Texas-El Paso	1970	Hunter, Scott (QB), Alabama	1976-78
Cerne Joe (C) Northwestern	1968	Hutchinson, Tom (WR), Kentucky	1966
Childs, Henry (TE), Kansas St. Chesson, Wes (WR), Duke.	1974	Jackson, Alfred (WR), Texas	1978
Chesson Wes (WR) Duke	1971-73	Jackson, Ernie (CB), Duke Jackson, Larron (G), Missouri James, John (P), Florida	1978
Claridge, Dennis (QB), Nebraska	1966	Jackson Larron (G) Missouri	1975-76
Coffee Innies (BB) Weshington	1066.67.60	James John (D) Florida	1972-78
Coffey, Junior (RB), Washington Cogdill, Gail (WR), Washingoth St. Coia, Angelo (WR), USC	1000 70	James, John (F), Florida	1070
Cogdill, Gail (WH), Washingoth St.	1969-70	Jenke, Noel (LB), Minnesota Jenkins, Alfred (WR), Morris Brown	1972
Cola, Angelo (WH), USC	1900	Jenkins, Alfred (WH), Morris Brown	1975-78
Collins, Sonny (RB), Kentucky.	1976	Jarvis, Ray (WR), Norfolk St.	19/1-/2
Condren, Glen (DT), Oklahoma Cook, Ed (G), Notre Dame	1969-72	Jobko, Bill (LB), Ohio St	1966
Cook, Ed (G), Notre Dame	1966-67	Johnson, Randy (QB), Texas A&1	1966-70
Cope. Jim (LB). Ohio.	1976	Jobko, Bill (LB), Ohio St. Johnson, Randy (QB), Texas A&I Johnson, Rudy (RB), Nebraska	1966
Cordill, Olie (WR), Memphis St. Cottrell, Ted (LB), Delaware Valley	1968	Jones, Bob (WR), San Diego St. Jones, Bob (DB), Virginia Union	1969
Cottrell Ted (LR) Delaware Valley	1969-70	Jones, Bob (DB), Virginia Union	1975-76
Crowe, Larry (DB), Tex. Southern.	1975	Jones Jerry (DT) Rowling Green	1966
Dabney, Carlton (DT), Morgan St.	1968	Jones, Jerry (DT), Bowling Green Jones, June (OB), Portland St, Kay, Rick (LB), Colorado. Kendrick, Vince (RB), Florida Kenn, Mike (T), Michigan	1977-78
Dabley, Canton (DT), Morgan St.	1975	Vay Bick (I B) Colorado	1077
Davis, Brad (RB), LSU		Kay, Nick (EB), Colorado	1071.75
Dodd, Al (WR), N.W. Louisiana St.	19/3-/4	Kendrick, Vince (RB), Florida	19/4-/5
Donohoe, Mike (1 E),		Kenn, Mike (1), Michigan	1978
Donohoe, Mike (TE), San Francisco	1968, 1970-71	Kindle,Gregg (G), Tennessee St. Kirouac, Lou (G-K), Boston College	1976
Duich, Steve (G), San Diego St.	1968	Kirouac, Lou (G-K), Boston College	1966-67
Dunaway, Dave (WR), Duke	1968	Koeper, Rich (T), Oregon State	1966
Dunaway, Dave (WR), Duke Dunn, Perry Lee (RB), Mississippi	1966-68	Koeper, Rich (T), Oregon State Kuechenberg, Rudy (LB), Indiana Kunz, George (T), Notre Dame Kupp, Jake (G), Washington.	1971
Fast Ron (DT) Montana St	19/6	Kunz, George (T), Notre Dame	1969-74
Fasterling Ray (S) Richmond	19/2-/8	Kupp, Jake (G), Washington Kuykendall, Fulton (LB), UCLA Lamb, Ron (RB), S. Carolina	1967
Eber, Rick (WR), Tulsa	1968	Kuykendall, Fulton (LB), UCLA	1975-78
Clay Magrae (PR) Arizona St	1975.79	Lamb Ron (RR) S. Carolina	1972
Eley, Monroe (RB), Arizona St. Ellis, Clarence (CB), Notre Dame	1073.74	Lamb, Ron (RB), S. Carolina Lavan, AI (S), Colorado St. U. Lawrence, Kent (WR), Georgia	1060 70
Ellis, Clarence (CB), Notre Dame	1000.71	Lavan, At (3), Colorado St. U.	1909-70
Enderie, Dick (G), Minnesota	1303-7-1	Lawrence, Kent (WH), Georgia	1970
Esposito, Mike (RB), Boston College	1976-78	Lawrence, Rolland (DB), Tabor	19/3-/6
Etter, Bob (K), Georgia.	1968-69	Ledbetter, Monte (WR), N.W. Louisiana	1969
Farmer, Karl (WR), Pittsburgh	1976-77	Lee, Bob (WR), Minnesota	1969
Faumuina, Wilson (DT), San Jose St	1977-78	Lee, Bob (QB), Pacific	1973-74
Ferauson, Jim (C), USC		Lee, Dwight (RB), Michigan St.	1968
Charles of the state of the sta			

Lemmerman, Bruce (QB),			
San Fernando Valley	1968-69	Roberts, Guy (LB), Maryland	1976
Lens, Greg (DT), Trinity, Texas	1970-71	Rubke, Karl (DT), USC	1966-67
Lewis, Mike (DT), Arkansas AM&N	1971-78	Hushing, Marion (LB), So. Illinois	1966-68
Linden, Errol (T), Houston	1966-68	Russ, Carl (LB), Michigan	1975
Long, Bob (WR), Wichita St.	1968	Ryckman, Billy (WR), Louisiana Tech	1977-78
Lothridge, Billy (P-S), Georgia Tech	1966-71	Ryczek, Paul (C), Virginia	1974-78
Mabra, Ron (DB), Howard	1975-76	Sabatino, Bill (DT), Colorado	1969
Mack, Red (WR), Notre Dame.	1966	Sandeman, Bill (T), Pacific	1967-73
Mallory, John (S), W. Virginia Malone, Art (RB), Arizona St	1967	Sanders, Bob (LB), N. Texas St.	1967
Mankins, Jim (RB), Florida St.	19/0-/4	Scales, Chartie (RB), Indiana Schmidt, Roy (G-T), Long Beach St.	
Manning, Rosie (T), N.E.Oklahoma.	1972.75	Scott, Dave (T), Kansas	1976.78
Marchlewski, Frank (C), Minnesota	1966-68	Shay, Jerry (DT), Purdue	1968.69
Marshall, Randy (DE), Linfield.	1970-71	Shears, Larry (CB), Lincoln, Mo.	1971
Marshall, Rich (DT), Stephen F. Austin	1966	Sherlag, Bob (WR), Memphis St.	1966
Martin, Billy (TE), Georgia Tech	1966-67	Shiner, Dick (QB), Maryland	1971-73
Marx, Greg (DT), Notre Dame Matlock, John (C), Miami	1973	Sidle, Jimmy (TE-RB), Auburn	1966
Matlock, John (C), Miami	1970-71	Sieminski, Chuck (DT), Penn State.	1966-67
Matthews, Henry (RB), Michigan St.	1973	Silvestri, Carl (CB-S), Wisconsin	1966
Maurer, Andy (G), Oregon Mazzetti, Tim (K), Pennsylvania	1970-73	Simmons, Jerry (WR), Bethune Cookman Simon, Jim (G-T), Miami	1967-69
Mazzetti, Tim (K), Pennsylvania	1978	Simon, Jim (G-T), Miami	1966-68
McCarthy, Brendan (RB), Boston College	1968	Sloan, Steve (OB), Alabama. Small, John (DT), Citadel. Smith, Raiph (TE), Mississippi Smith, Ron (CB-WR), Wisconsin	1966-67
McCartney, Ron (LB), Tennessee	1977-78	Small, John (DT), Citadel	1970-72
McCauley, Tom (S-WR), Wisconsin	1969-71	Smith, Haiph (TE), Mississippi	1969
McClain, Dewey (LB), E. Central Univ. McCrary, Greg (TE), Clark	1976-78	Smith, Hon (CB-WH), Wisconsin	1966-67
McCrary, Greg (1E), Clark	19/5-//	Simili, Hoyce (d), Georgia	13/4-10
McDermott, Gary (RB), Tulsa McDonald, Tommy (WR), Oklahoma	1969	Snider, Malcolm (G), Stanford Snyder, Todd (WR), Ohio U	1909-71
McGee, Molly (RB), Rhode Island	1974	Sobocinski, Phil (C), Wisconsin	1970-72
McInnis, Hugh (TE), So. Mississippi	1066	Spiller, Phil (S), Cal. State-L.A.	
McIntyre, Secedrick (RB), Auburn	1977	Spiva, Andy (LB), Tennessee	1977
McKinnely, Phil (T), UCLA	1976-78	Stanback, Haskel (RB), Tennessee	1974-78
McQuilken, Kim (QB), Lehigh	1974-77	Stanciel, Jeff (RB), Miss. Valley	
Merrow, Jeff (DE), W. Virginia		Steinfort, Fred (PK), Boston College	
Mialik, Larry (TE), Wisconsin		Stewart, Steve (LB), Minnesota	
Mike-Mayer, Nick (K), Temple	1973-77	Strahan, Art (DT), Tex. Southern	1968
Miller, Jim (G), lowa		Strong, Ray (RB), Nevada/Las Vegas.	1978
Mitchell Ken (LR) Nevada Las Venas	1973.74	Suchy, Larry (CB), Mississippi College.	
Mitchell, Jim (TE), Prairie View	1969-78	Sullivan, Jim (DE), Lincoln, Mo.	1970
Montgomery Mary (T) USC	1978	Sullivan, Pat (QB), Auburn	1972-75
Moore, Tom (RB), Vanderbilt	1967	Szczecko, Joe (DT), Auburn	1966-68
Moriarty, Tom (S), Bowling Green.	1977-78	Talbert, Don (T), Texas	1966-68
Morris, Larry (LB), Georgia Tech	1966	Ten Napel, Garth (LB), Texas A&M	1978
Neal, Louis (WR), Prairie View	1973-74	Thielemann, R. C. (G-C), Arkansas	
Nobis, Tommy (LB), Texas Nofsinger, Terry (QB), Utah	1966-76	Thompson, Woody (RB), Miami	1975-77
Norton, Jim (DT-DE), Washington	1967	Tilleman, Mike (DT), Montana	1973-76
Orden Bay (TE) Alabama	1067-00	Tinker, Gerald (WR), Kent State Tolleson, Tommy (WR), Alabama	1974-75
Ortega Rainh (I R) Florida	1975.78	Traynham, Wade (K), Frederick	1966.67
Ogden, Ray (TE), Alabama Ortega, Ralph (LB), Florida Palmer, Dick (LB), Kentucky	1974	Van Note, Jeff (C), Kentucky	1969-78
Patton, Ricky (RB), Jackson St.	1978	Vinyard Kenny (K) Texas Tech	1970
Pearson, Dennis (WR), San Diego St.	1978	Vinyard, Kenny (K), Texas Tech Wages, Harmon (RB), Florida	1968-71, 73
Pennywell, Robert (LB), Grambling	1977-78	Walker, Chuck (DT), Duke	1972-75
Piper, Scott (WR), Arizona	1976	Walker, Cleo (LB), Louisville	1971
Plummer, Tony (S), Pacific	1971-73	Warwick, Lonnie (LB), Tenn. Tech	1973-74
Poage, Ray (TE), Texas	1971	Washington, Joe (RB), Illinois St	1973
Pridemore, Tom (S), West Virginia.	1978	Waskiewicz, Jim (C), Wichita St.	1969
Pritchett, Billy Ray (RB), W. Texas St.	1976-77	Weatherford, Jim (S), Tennessee	1969
Profit, Joe (RB), N.E. Louisiana	1971-73	Weatherley, Jim (C), None . Wheelwright, Ernie (RB), So. Illinois	1976
Rassas, Nick (S), Notre Dame		Wheelwright, Ernie (RB), So. Illinois	1966-67
Ray, Eddie (RB), LSU	1972-74	Whitlow, Bob (C), Arizona	1966
Reaves, Ken (CB), Norfolk St.	1966-73	Williams, Sam (DE), Michigan St	1966-67
Rector, Ron (RB), Northwestern	1966-67	Wilson, Jim (C), Georgia	1967
Redmond, Rudy (CB), Pacific	1076.78	Windauer, Bill (DT), Iowa Winkler, Randy (G), Tarleton St	
Reed, Frank (DB), Washington Reed, Oscar (RB), Colorado State U	1976-78	Wolski, Rill (RR), Notre Dame	1968
Reese, Guy (DT), SMU	1966	Wolski, Bill (RB), Notre Dame Wood, Bo (DE), N. Carolina	1967
Richards, Bobby (DE), LSU	1966-67	Wright James (TE), Texas Christian	1978
Richardson, Jerry (CB-S), W. Texas St	1966-67	Wright, John (WR), Illinois	1968
Ridlehuber, Preston (RB), Georgia	1966	Wright, James (TE), Texas Christian Wright, John (WR), Illinois Wright, Nate (S), San Diego St.	1969
Riggle, Bob (S), Penn State	1966-67	Yeates, Jeff (DT), Boston College	1976-78
Roberts, Gary (G), Purdue	1970	Zook, John (DE), Kansas	1969-75

Year-By-Year Leaders

		SCOR	ING			
Year	Player TD	XP	XPA	FG	FGA	TP
1966	Lou Kirouac 0	19	24	9	18	46
1967	Wade Traynham 0	22	22	7	18	43
1968	Bob Etter 0	17	19	11	21	50
1969	Bob Etter 0	33	33	15	30	78
1970	Kenny Vinyard 0	23	26	9	25	50
1971	Bill Bell 0	29	33	13	21	68
1972	Bill Bell 0	31	31	16	30	79
1973		34	34		38	
	Nick Mike-Mayer0			26		112
1974	Nick Mike-Mayer 0	12	12	9	16	39
1975	Nick Mike-Mayer 0	30	33	4	10	42
1976	Nick Mike-Mayer 0	19	19	10	21	49
1977	Haskel Stanback 6	00	00	00	00	36
1978	Tim Mazzetti 0	18	18	13	16	57
	The second secon	PASS		1057	22	
Year	Player Att.	Comp.	Pct.	Yds.	TD	Int.
1966	Randy Johnson 295	129	43.7	1,795	12	21
1967	Randy Johnson 288	142	49.3	1,620	10	21
1968	Bob Berry	81	52.9	1,433	7	13
1969	Bob Berry	71	57.3	1,087	10	2
1970	Bob Berry 269	156	58.0	1,806	16	13
1971	Bob Berry	136	60.2	2.005	11	16
1972	Bob Berry	154	55.6	2,158	13	12
1973	Bob Lee	120	52.2	1.786	10	8
1974	Bob Lee	78	45.3	852	3	14
1975	Steve Bartkowski 255	115	45.1	1.662	13	15
1976	Steve Bartkowski 120	57	47.5	677	2	9
1977	Scott Hunter	70	46.4	898	2	3
1978	Steve Bartkowski 369	187	50.7	2,489	10	18
		RUSH				
Year	Player	Att.	Yards	Avg.	LG	TD
1966	Junior Coffey	. 199	722	3.6	37	4
					+ 20	4
1967	Junior Coffey	. 180	722	4.0	+ 20	4
	Junior Coffey		722 365	3.9		
1967 1968 1969	Jim Butler	. 94	365	3.9	+60	2
1968	Jim Butler	. 94	365 655	3.9 4.0	+ 60 39	2
1968 1969 1970	Jim Butler Jim Butler Jim Butler	. 163 . 166	365 655 636	3.9 4.0 3.8	+ 60 39 33	3 0
1968 1969 1970 1971	Jim Butler Jim Butler Jim Butler Jim Butler	. 94 . 163 . 166 . 186	365 655 636 594	3.9 4.0 3.8 3.2	+ 60 39 33 19	2 3 0 2
1968 1969 1970 1971 1972	Jim Butler Jim Butler Jim Butler Jim Butler Dave Hampton	. 94 . 163 . 166 . 186 . 230	365 655 636 594 995	3.9 4.0 3.8 3.2 4.3	+ 60 39 33 19 + 56	2 3 0 2 6
1968 1969 1970 1971 1972 1973	Jim Butler Jim Butler Jim Butler Jim Butler Dim Butler Dave Hampton Dave Hampton	. 163 . 166 . 186 . 230 . 263	365 655 636 594 995 997	3.9 4.0 3.8 3.2 4.3 3.8	+ 60 39 33 19 + 56 25	2 3 0 2 6 3
1968 1969 1970 1971 1972 1973 1974	Jim Butler Jim Butler Jim Butler Jim Butler Jim Butler Dave Hampton Dave Hampton Dave Hampton	. 94 . 163 . 166 . 186 . 230 . 263 . 127	365 655 636 594 995 997 464	3.9 4.0 3.8 3.2 4.3 3.8 3.7	+ 60 39 33 19 + 56 25 34	2 3 0 2 6 3
1968 1969 1970 1971 1972 1973 1974 1975	Jim Butler Jim Butler Jim Butler Jim Butler Jim Butler Dave Hampton Dave Hampton Dave Hampton Dave Hampton	. 94 . 163 . 166 . 186 . 230 . 263 . 127	365 655 636 594 995 997 464 1002	3.9 4.0 3.8 3.2 4.3 3.8 3.7 4.0	+ 60 39 33 19 + 56 25 34 22	2 3 0 2 6 3 2 5
1968 1969 1970 1971 1972 1973 1974 1975 1976	Jim Butler Jim Butler Jim Butler Jim Butler Dave Hampton Dave Hampton Dave Hampton Dave Hampton Buba Bean	. 94 . 163 . 166 . 186 . 230 . 263 . 127 . 250	365 655 636 594 995 997 464 1002 428	3.9 4.0 3.8 3.2 4.3 3.8 3.7 4.0 3.5	+ 60 39 33 19 + 56 25 34 22 30	2 3 0 2 6 3 2 5 2
1968 1969 1970 1971 1972 1973 1974 1975 1976	Jim Butler Jim Butler Jim Butler Jim Butler Jim Butler Dave Hampton Dave Hampton Dave Hampton Dave Hampton Bubba Bean Haskel Stanback	. 94 . 163 . 166 . 186 . 230 . 263 . 127 . 250 . 124 . 247	365 655 636 594 995 997 464 1002 428 873	3.9 4.0 3.8 3.2 4.3 3.8 3.7 4.0 3.5 3.4	+ 60 39 33 19 + 56 25 34 22 30 35	2 3 0 2 6 3 2 5 2
1968 1969 1970 1971 1972 1973 1974 1975 1976	Jim Butler Jim Butler Jim Butler Jim Butler Dave Hampton Dave Hampton Dave Hampton Dave Hampton Buba Bean	. 94 . 163 . 166 . 186 . 230 . 263 . 127 . 250 . 124 . 247 . 193	365 655 636 594 995 997 464 1002 428 873 707	3.9 4.0 3.8 3.2 4.3 3.8 3.7 4.0 3.5	+ 60 39 33 19 + 56 25 34 22 30	2 3 0 2 6 3 2 5 2
1968 1969 1970 1971 1972 1973 1974 1975 1976 1977	Jim Butler Jim Butler Jim Butler Jim Butler Jim Butler Dave Hampton Dave Hampton Dave Hampton Dave Hampton Bubba Bean Haskel Stanback Bubba Bean	. 94 . 163 . 166 . 186 . 230 . 263 . 127 . 250 . 124 . 247 . 193 . RECEL	365 655 636 594 995 997 464 1002 428 873 707	3.9 4.0 3.8 3.2 4.3 3.8 3.7 4.0 3.5 3.4 3.7	+ 60 39 33 19 + 56 25 34 22 30 35 25	2 3 0 2 6 3 2 5 2 6 3
1968 1969 1970 1971 1972 1973 1974 1975 1976 1977 1978 Year	Jim Butler Jim Butler Jim Butler Jim Butler Jim Butler Dave Hampton Dave Hampton Dave Hampton Dave Hampton Bubba Bean Haskel Stanback Bubba Bean	. 94 . 163 . 166 . 186 . 230 . 263 . 127 . 250 . 124 . 247 . 193 . RECEI'No.	365 655 636 594 995 997 464 1002 428 873 707 VING	3.9 4.0 3.8 3.2 4.3 3.8 3.7 4.0 3.5 3.4 3.7	+ 60 39 33 19 + 56 25 34 22 30 35 25	2 3 0 2 6 3 2 5 2 6 3 7
1968 1969 1970 1971 1972 1973 1974 1975 1976 1977 1978 Year 1966	Jim Butler Jim Butler Jim Butler Jim Butler Jim Butler Dave Hampton Dave Hampton Dave Hampton Bubba Bean Haskel Stanback Bubba Bean Player Alex Hawkins	. 94 . 163 . 166 . 186 . 230 . 263 . 127 . 250 . 124 . 247 . 193 . RECE! No.	365 655 636 594 995 997 464 1002 428 873 707 VING Yards 661	3.9 4.0 3.8 3.2 4.3 3.8 3.7 4.0 3.5 3.4 3.7	+ 60 39 33 19 + 56 25 34 22 30 35 25	2 3 0 2 6 3 2 5 2 6 3 7 7 7 7
1968 1969 1970 1971 1972 1973 1974 1975 1976 1977 1978 Year 1966 1967	Jim Butler Jim Butler Jim Butler Jim Butler Jim Butler Dave Hampton Dave Hampton Dave Hampton Bubba Bean Haskel Stanback Bubba Bean Player Alex Hawkins Tommy McDonald	. 94 . 163 . 166 . 186 . 230 . 263 . 127 . 250 . 124 . 247 . 193 . RECEI'No. . 44 . 33	365 655 636 594 995 997 464 1002 428 873 707 VING Yards 661 436	3.9 4.0 3.8 3.2 4.3 3.8 3.7 4.0 3.5 3.4 3.7	+ 60 39 33 19 + 56 25 34 22 30 35 25 LG 42 + 75	2 3 0 2 6 3 2 5 2 6 3 3 7 7 7 7 7 7 7 7 7 7 7 7 7 7 7 7 7
1968 1969 1970 1971 1972 1973 1974 1975 1976 1977 1978 Year 1966 1967 1968	Jim Butler Jim Butler Jim Butler Jim Butler Jim Butler Jim Butler Dave Hampton Dave Hampton Dave Hampton Bubba Bean Haskel Stanback Bubba Bean Player Alex Hawkins Tommy McDonald Jerry Simmons	. 94 . 163 . 166 . 186 . 230 . 263 . 127 . 250 . 124 . 247 . 193 . RECE! No. . 44 . 33 . 28	365 655 636 594 995 997 464 1002 428 873 707 VING Yards 661 436 479	3.9 4.0 3.8 3.2 4.3 3.8 3.7 4.0 3.5 3.4 3.7 Avg. 15.0 13.2 17.1	+ 60 39 33 19 + 56 25 34 22 30 35 25 LG 42 + 75 61	2 3 0 2 6 3 2 5 2 6 3 TD 2 4 0
1968 1969 1970 1971 1972 1973 1974 1975 1976 1977 1978 Year 1966 1967 1968 1969	Jim Butler Jim Butler Jim Butler Jim Butler Jim Butler Dave Hampton Dave Hampton Dave Hampton Bubba Bean Haskel Stanback Bubba Bean Player Alex Hawkins Tommy McDonald Jerry Simmons Paul Flatley	. 94 . 163 . 166 . 230 . 263 . 127 . 250 . 124 . 247 . 193 . RECE! No. . 44 . 33 . 28 . 45	365 655 636 594 995 997 464 1002 428 873 707 VING Yards 661 436 479 834	3.9 4.0 3.8 3.2 4.3 3.7 4.0 3.5 3.4 3.7 Avg. 15.0 13.2 17.1 18.5	+ 60 39 33 19 + 56 25 34 22 30 35 25 LG 42 + 75 61 + 71	2 3 0 2 6 6 3 2 2 6 6 3 TD 2 4 4 0 6
1968 1969 1970 1971 1972 1973 1974 1975 1976 1977 1978 Year 1966 1967 1968 1969 1970	Jim Butler Jim Butler Jim Butler Jim Butler Jim Butler Jim Butler Dave Hampton Dave Hampton Dave Hampton Bubba Bean Haskel Stanback Bubba Bean Player Alex Hawkins Tommy McDonald Jerry Simmons Paul Flatley Jim Mitchell	. 94 .163 .166 .186 .230 .263 .127 .250 .124 .247 .193 .RECE! No. .44 .33 .28 .45 .44	365 655 636 594 995 997 464 1002 428 873 707 VING Yards 661 436 479 834 650	3.9 4.0 3.8 3.2 4.3 3.7 4.0 3.5 3.4 3.7 Avg. 15.0 13.2 17.1 18.5 14.8	+ 60 39 33 19 + 56 25 34 22 30 35 25 LG 42 + 75 61 + 71	2 3 0 0 2 6 5 3 2 5 5 2 6 5 3 TD 2 4 4 0 6 6 6
1968 1969 1970 1971 1972 1973 1974 1975 1976 1977 1968 1967 1968 1969 1970	Jim Butler Jim Butler Jim Butler Jim Butler Jim Butler Dave Hampton Dave Hampton Dave Hampton Bubba Bean Haskel Stanback Bubba Bean Player Alex Hawkins Tommy McDonald Jerry Simmons Paul Flatley Jim Mitchell Art Malone	. 94 . 163 . 166 . 186 . 230 . 263 . 127 . 250 . 124 . 247 . 193 . RECE! No. . 44 . 33 . 28 . 45 . 44 . 34	365 655 636 594 995 997 464 1002 428 873 707 VING Yards 661 436 479 834 650 380	3.9 4.0 3.8 3.2 4.3 3.7 4.0 3.5 3.4 3.7 Avg . 15.0 13.2 17.1 18.5 14.8 11.2	+ 60 39 33 19 + 56 25 34 22 30 35 25 LG 42 + 75 61 + 71 + 46	2 3 0 2 6 6 3 2 5 5 2 6 3 3 TD 2 4 4 0 6 6 6 2
1968 1969 1970 1971 1972 1973 1974 1976 1977 1978 Year 1966 1967 1968 1969 1970 1971	Jim Butler Jim Butler Jim Butler Jim Butler Jim Butler Jim Butler Dave Hampton Dave Hampton Dave Hampton Bubba Bean Haskel Stanback Bubba Bean Player Alex Hawkins Tommy McDonald Jerry Simmons Paul Flatley Jim Mitchell Art Malone Art Malone	. 94 . 163 . 166 . 186 . 230 . 263 . 127 . 250 . 124 . 247 . 193 . RECE! No. . 44 . 33 . 28 . 45 . 44 . 34 . 50	365 655 636 594 995 997 464 1002 428 873 707 VING Yards 661 436 479 834 650 380 585	3.9 4.0 3.8 3.2 4.3 3.7 4.0 3.5 3.4 3.7 Avg. 15.0 13.2 17.1 18.5 14.8 11.2 11.7	+ 60 39 33 19 + 56 25 34 22 30 35 25 LG 42 + 75 61 + 71 51 + 46 + 57	2 3 0 0 2 6 6 3 2 5 5 2 6 6 3 TD 2 4 4 0 6 6 6 2 2
1968 1969 1970 1971 1972 1973 1974 1975 1976 1977 1968 1967 1968 1969 1970	Jim Butler Jim Butler Jim Butler Jim Butler Jim Butler Dave Hampton Dave Hampton Dave Hampton Bubba Bean Haskel Stanback Bubba Bean Player Alex Hawkins Tommy McDonald Jerry Simmons Paul Flatley Jim Mitchell Art Malone	. 94 . 163 . 166 . 186 . 230 . 263 . 127 . 250 . 124 . 247 . 193 . RECE! No. . 44 . 33 . 28 . 45 . 44 . 34 . 50	365 655 636 594 995 997 464 1002 428 873 707 VING Yards 661 436 479 834 650 380	3.9 4.0 3.8 3.2 4.3 3.7 4.0 3.5 3.4 3.7 Avg . 15.0 13.2 17.1 18.5 14.8 11.2	+ 60 39 33 19 + 56 25 34 22 30 35 25 LG 42 + 75 61 + 71 + 46	2 3 0 2 6 6 3 2 5 5 2 6 3 3 TD 2 4 4 0 6 6 6 2
1968 1969 1970 1971 1972 1973 1974 1976 1977 1978 Year 1966 1967 1968 1969 1970 1971	Jim Butler Jim Butler Jim Butler Jim Butler Jim Butler Jim Butler Dave Hampton Dave Hampton Dave Hampton Bubba Bean Haskel Stanback Bubba Bean Player Alex Hawkins Tommy McDonald Jerry Simmons Paul Flatley Jim Mitchell Art Malone Art Malone	. 94 . 163 . 166 . 186 . 230 . 263 . 127 . 250 . 124 . 247 . 193 . RECE! No. . 44 . 33 . 28 . 45 . 44 . 34 . 50 . 32	365 655 636 594 995 997 464 1002 428 873 707 VING Yards 661 436 479 834 650 380 585	3.9 4.0 3.8 3.2 4.3 3.7 4.0 3.5 3.4 3.7 Avg. 15.0 13.2 17.1 18.5 14.8 11.2 11.7	+ 60 39 33 19 + 56 25 34 22 30 35 25 LG 42 + 75 61 + 71 51 + 46 + 57	2 3 0 0 2 6 6 3 2 5 5 2 6 6 3 TD 2 4 4 0 6 6 6 2 2
1968 1969 1970 1971 1972 1973 1974 1975 1976 1977 1966 1967 1969 1970 1971 1972	Jim Butler Jim Butler Jim Butler Jim Butler Jim Butler Jim Butler Dave Hampton Dave Hampton Dave Hampton Bubba Bean Haskel Stanback Bubba Bean Player Alex Hawkins Tommy McDonald Jerry Simmons Paul Flatley Jim Mitchell Art Malone Art Malone Jim Mitchell	94 163 166 186 230 263 127 250 124 247 193 RECEI No. 44 33 28 45 44 50 32 34	365 655 636 594 995 997 464 1002 428 873 707 VING Yards 661 436 479 834 650 380 585 420	3.9 4.0 3.8 3.2 4.3 3.7 4.0 3.5 3.4 3.7 Avg. 15.0 13.2 17.1 18.5 14.8 11.2 11.7	+ 60 39 33 19 + 56 25 34 22 30 35 25 LG 42 + 75 61 + 71 51 + 46 + 57 50	2 3 0 0 2 6 5 3 2 5 5 2 6 5 3 TD 2 4 4 0 6 6 6 2 2 0
1968 1969 1970 1971 1972 1973 1974 1976 1977 1978 Year 1966 1967 1968 1969 1970 1971 1972 1973	Jim Butler Jim Butler Jim Butler Jim Butler Jim Butler Jim Butler Dave Hampton Dave Hampton Dave Hampton Bubba Bean Haskel Stanback Bubba Bean Player Alex Hawkins Tommy McDonald Jerry Simmons Paul Flatley Jim Mitchell Art Malone Art Malone Jim Mitchell Ken Burrow Alfred Jenkins	. 94 . 163 . 166 . 186 . 230 . 263 . 127 . 250 . 124 . 247 . 193 . RECEI No. . 44 . 33 . 28 . 45 . 44 . 34 . 50 . 32 . 34 . 38	365 655 636 594 995 997 464 1002 428 873 707 VING Yards 661 436 479 834 650 380 585 420 545	3.9 4.0 3.8 3.2 4.3 3.7 4.0 3.5 3.4 3.7 4.0 15.0 13.2 17.1 18.5 14.8 11.2 11.7 13.1 16.0	+ 60 39 33 19 + 56 25 34 22 30 35 25 LG 42 + 75 61 + 71 51 + 46 + 57 50 48	2 3 3 0 2 6 6 3 2 5 5 2 6 5 3 TD 2 4 0 6 6 6 2 2 0 0 1
1968 1969 1970 1971 1972 1973 1974 1975 1976 1977 1966 1967 1968 1969 1970 1971 1972 1973 1974	Jim Butler Jim Butler Jim Butler Jim Butler Jim Butler Jim Butler Dave Hampton Dave Hampton Dave Hampton Bubba Bean Haskel Stanback Bubba Bean Player Alex Hawkins Tommy McDonald Jerry Simmons Paul Flatley Jim Mitchell Art Malone Jim Mitchell Ken Burrow Alfred Jenkins Alfred Jenkins	94 163 166 186 230 263 127 250 124 247 193 RECEI No. 44 33 28 45 44 34 34 35 32 34 38 41	365 655 636 594 995 997 464 1002 428 873 707 VING Yards 661 436 479 834 650 380 585 420 545 767	3.9 4.0 3.8 3.2 4.3 3.8 3.7 4.0 3.5 3.4 3.7 Avg. 15.0 13.2 17.1 18.5 14.8 11.7 13.1 16.0 20.2	+ 60 39 33 19 + 56 25 34 22 30 35 25 LG 42 + 75 61 + 71 51 + 46 + 57 50 48 68	2 3 0 0 2 6 5 3 2 5 2 6 5 3 TD 2 4 4 0 6 6 6 2 2 0 1 1 6
1968 1969 1970 1971 1972 1973 1974 1975 1976 1977 1966 1967 1968 1969 1970 1971 1972 1973 1974 1975	Jim Butler Jim Butler Jim Butler Jim Butler Jim Butler Jim Butler Dave Hampton Dave Hampton Dave Hampton Bubba Bean Haskel Stanback Bubba Bean Player Alex Hawkins Tommy McDonald Jerry Simmons Paul Flatley Jim Mitchell Art Malone Art Malone Jim Mitchell Ken Burrow Alfred Jenkins Alfred Jenkins Alfred Jenkins	94 163 166 186 230 263 127 250 124 247 193 RECE! No. 44 33 28 45 44 34 36 50 32 34 38 41 39	365 655 636 594 995 997 464 1002 428 873 707 VING Yards 661 436 479 834 650 380 585 420 545 767	3.9 4.0 3.8 3.2 4.3 3.7 4.0 3.5 3.4 3.7 4.0 15.0 13.2 17.1 18.5 14.8 11.2 11.7 13.1 16.0 20.2 17.3 17.4	+ 60 39 33 19 + 56 25 34 22 30 35 25 LG 42 + 75 61 + 71 51 + 46 + 57 50 48 68 34 73	2 3 0 2 6 3 2 5 2 6 3 TD 2 4 0 6 6 6 2 2 0 1 6 6 6 4
1968 1969 1970 1971 1972 1973 1974 1975 1976 1977 1968 1969 1970 1971 1972 1973 1974 1975 1976	Jim Butler Jim Butler Jim Butler Jim Butler Jim Butler Jim Butler Dave Hampton Dave Hampton Dave Hampton Bubba Bean Haskel Stanback Bubba Bean Player Alex Hawkins Tommy McDonald Jerry Simmons Paul Flatley Jim Mitchell Art Malone Jim Mitchell Ken Burrow Alfred Jenkins Alfred Jenkins	. 94 . 163 . 166 . 186 . 230 . 263 . 127 . 250 . 124 . 247 . 193 . RECEI' No	365 655 636 594 995 997 464 1002 428 873 707 VING Yards 661 436 479 834 650 380 585 420 545 767 710 677	3.9 4.0 3.8 3.2 4.3 3.7 4.0 3.5 3.4 3.7 Avg. 15.0 13.2 17.1 18.5 14.8 11.2 11.7 13.1 16.0 20.2 17.3	+ 60 39 33 19 + 56 25 34 22 30 35 25 LG 42 + 75 61 + 71 51 + 46 + 57 50 48 68 34	2 3 0 0 2 6 3 2 5 5 2 6 3 TD 2 4 4 0 6 6 6 2 2 0 1 1 6 6

V		CEPTIONS	Aven	10	70
Year	Player No.	Yards	Avg.	LG	TD
1966	Jerry Richardson 5	68	13.6	20	(
1967	Ken Reaves 7	153	21.9	42	(
1968	Jim Burson 4	100	25.0	+73	1
1969	Rudy Redmond 5	50	10.0	32	0
1970	Ken Reaves 6	44	7.3	28	C
1971	Ken Reaves 6	43	7.2	31	C
1972	Tom Hayes 5	10	2.0	8	0
1973	Ray Brown	99	16.5	24	Č
1974	Ray Brown 8	164	20.5	+59	1
1975	Rolland Lawrence9	163	18.1	+ 87	- 4
200		43			Ċ
1976	Rolland Lawrence		7.2	22	
1977	Rolland Lawrence 7	138	19.7	36	0
1978	Rolland Lawrence	76	12.7	44	C
	PL	INTING			
Year	Player No.	Yards	Avg.	LG	Blkd
1966	Billy Lothridge	2968	40.7	60	0
1967	Billy Lothridge	3801	43.7	62	0
1968		3324	44.3	70	Č
	Billy Lothridge				
1969	Billy Lothridge	2846	41.2	57	0
1970	Billy Lothridge 76	2944	38.7	59	C
1971	Billy Lothridge 44	1639	37.3	58	1
1972	John James	2609	42.8	59	(
1973	John James	2682	42.6	72	(
1974	John James 96	3891	40.5	61	1
1975	John James	3696	41.5	75	
1976	John James	4253	42.1	67	(
1977	John James	4349	41.4	61	C
1978	John James	4227	38.8	57	- 1
			77,8	-	
		RETURNS			
Year	Player No.	Yards	Avg.	LG	TO
1966	Ron Smith	80	7.3	23	(
1967	Ron Smith 20	92	4.6	26	(
1968	Jim Burson	56	5.1	17	(
1969	John Mallory	42	3.2	15	(
1970	John Mallory 17	203	11.9	+75	-
1971	Willie Belton 30	163	5.4	32	(
1972	Willie Belton 17	110	6.5	34	Č
1973	Ray Brown	360	9.0	57	(
1974		344	12.7	57	
1975	Mack Herron 10	94	9.4	24	(
1976	Rolland Lawrence 54	376	7.0	24	(
1977	Rolland Lawrence 51	352	6.9	37	(
1978	Billy Ryckman 28	227	8.1	38	(
	KICKOF	FRETURNS			
Year	Player No.	Yards	Avg.	LG	TE
1966	Ron Smith	1013	23.6	80	(
1967	Ron Smith	976	25.0	+99	
1968	Jim Butler	799	21.6	42	
1969	Charlie Bryant	407	19.4	39	(
1970		284	20.3	29	(
37.5	Jim Butler 14				
1971	Willie Belton 28	706	25.2	58	(
1972	Dave Hampton	535	21.0	52	(
1973	Joe Washington 20	432	21.6	30	(
1974	Gerald Tinker	704	24.3	59	(
1975	Gerald Tinker	307	23.6	33	(
	Rolland Lawrence 21	521	24.8	36	(
1976		466	20.3	30	(
1976 1977	Karl Farmer	400			
		662	26.7	100	
1977					85

Falcons Statistical History

Greatest Falcon Performances

RUSHING YARDAGE

- 161—Dave Hampton vs. Los Angeles, Oct. 1, 1972, 29 attempts (AS)
- 135-Dave Hampton vs. St. Louis, Sept. 21, 1975, 23 attempts
- 129-Haskel Stanback vs. New Orleans, Dec. 18, 1977, 22 attempts (AS)
- 127-Jim Butler vs. San Francisco, Oct. 4, 1970, 17 attempts (AS)
- 123-Woody Thompson vs. New Orleans, Nov. 20, 1977, 24 attempts
- 117—Junior Coffey vs. Cleveland, Oct. 30, 1966, 17 attempts (AS)
- 114-Jim Butler vs. New Orleans, Oct. 24, 1971, 20 attempts (AS)
- 112—Haskel Stanback vs. Tampa Bay, Sept. 24, 1978, 23 attempts
- 107—Sonny Collins vs. San Francisco, Nov. 14, 1976, 31 attempts (AS)
- 106-Dave Hampton vs. Denver, Nov. 23, 1975, 26 attempts (AS)
- 103—Art Malone vs. Los Angeles, Oct. 1, 1972, 18 attempts (AS)
- 101-Dave Hampton vs. New Orleans, Oct. 5, 1975, 25 attempts (AS)
- 100-Sonny Collins vs. Seattle, Nov. 7, 1976, 17 attempts

PASSING YARDAGE

- 309—Bob Berry vs. Detroit, Oct. 3, 1971, 13 of 23
- 305—Steve Bartkowski vs. San Francisco, Dec. 14, 1975, 19 of 37 (AS)
- 302-Bob Berry vs. Green Bay, Sept. 27, 1970, 28 of 44
- 301-Bob Berry vs. Los Angeles, Sept. 26, 1971, 15 of 22
- 282-Bob Berry vs. Pittsburgh, Nov. 3, 1968, 15 of 26 (AS)
- 281-Steve Bartkowski vs. Washington, Dec. 7, 1975, 14 of 26 (AS)
- 269-Bob Berry vs. New Orleans, Dec. 19, 1971, 18 of 27
- 269-Scott Hunter vs. Washington, Sept. 25, 1977, 16 of 33
- 266—Steve Bartkowski vs. New Orleans, Nov. 26, 1978, 23 of 43 (AS)
- 263-Randy Johnson vs. San Francisco, Dec. 10, 1967, 14 of 34 (AS)
- 257—Steve Bartkowski vs. St. Louis, Dec. 19, 1978, 16 of 32
- 256—Steve Bartkowski vs. San Francisco, Oct. 22, 1978, 15 of 20

RECEIVING YARDAGE

- 190-Ken Burrow vs. Detroit, Oct. 3, 1971, 6 receptions
- 190—Ken Burrow vs. New Orleans, Dec. 19, 1971, 8 receptions
- 153-Wallace Francis vs. New York Giants, Oct. 1, 1978, 7 receptions

- 152-Alfred Jenkins, vs. Washington, Sept. 25, 1977, 7 receptions
- 147—Alfred Jenkins vs. San Francisco, Dec. 14, 1975, 7 receptions (AS)
- 144—Alex Hawkins vs. Philadelphia, Sept. 18, 1966, 9 receptions
- 143—Jim Mitchell vs. Los Angeles, Sept. 26, 1971, 4 receptions
- 120-Wes Chesson vs. Los Angeles, Nov. 5, 1972, 7 receptions
- 120-Paul Flatley vs. Philadelphia, Dec. 14, 1969, 4 receptions
- 113-Alfred Jackson vs. San Francisco, Oct. 22, 1978, 4 receptions
- 113-Paul Flatley vs. Los Angeles, Sept. 28, 1969, 6 receptions
- 110—Paul Gipson vs. Los Angeles, Nov. 22, 1970, 5 receptions (AS)
- 109-Jim Mitchell vs. Los Angeles, Dec. 1, 1974, 7 receptions (AS)
- 108-Billy Ryckman vs. Chicago, Nov. 19, 1978, 8 receptions
- 106-Alfred Jenkins vs. Oakland, Nov. 30, 1975, 4 receptions
- 106-Alfred Jenkins vs. Denver, Nov. 23, 1975, 6 receptions (AS)
- 105-Harmon Wages vs. New Orleans, Dec. 7, 1969, 3 receptions (AS)
- 102-Alfred Jenkins vs. New Orleans, Nov. 2, 1975, 4 receptions
- 102-Alfred Jenkins vs. Houston, Nov. 28, 1976, 5 receptions
- 102-Alfred Jackson vs. St. Louis, Dec. 17, 1978, 5 receptions
- 101-Paul Flatley vs. Baltimore, Oct. 5, 1969, 3 receptions
- 101-Alfred Jenkins vs. Green Bay, Dec. 12, 1976, 6 receptions (AS)

Longest Falcon Plays

LONG RUNS FROM SCRIMMAGE (50 yards or more)

- t66-Harmon Wages vs. New Orleans, Dec. 7, 1969 (AS)
 - 65-Ernie Wheelwright vs. Los Angeles, Sept. 11, 1966 (AS)
 - t60-Jim Butler vs. Detroit, Dec. 8, 1968 (AS)
 - 56-Dave Hampton vs. Los Angeles, Oct. 1, 1972 (AS)

LONG PASS COMPLETIONS (75 yards or more)

- t88-Bob Berry to Harmon Wages vs. New Orleans, Dec. 7, 1969 (AS)
- 84-Bob Berry to Ken Burrow vs. New Orleans, Dec. 19, 1971
- t82—Randy Johnson to Ray Ogden vs. San Francisco, Dec. 10, 1967 (AS)
- t75—Tom Moore to Tommy McDonald vs. Baltimore, Nov. 12, 1967 (AS)

LONG PUNTS (60 yards or more)

- 75-John James vs. Oakland, Nov. 30, 1975
- 72—John James vs. New Orleans, Sept. 16, 1973

- 70-Billy Lothridge vs. Cleveland, Oct. 27, 1968
- 67-John James vs. New Orleans, Oct. 31, 1976 (AS)
- 62-John James vs. Los Angeles, Sept. 12, 1976 (AS)
- 62-John James vs. Los Angeles, Dec. 4, 1976
- 62-Billy Lothridge vs. Baltimore, Sept. 17, 1967
- 62-Billy Lothridge vs. Green Bay, Oct. 6, 1968 (AS)

LONG FIELD GOALS (45 yards or more)

- 52-Nick Mike-Mayer vs. San Francisco, Oct. 28, 1973
- 49-Nick Mike-Mayer vs. Minnesota, Nov. 19, 1973 (AS)
- 49-Kenny Vinyard vs. New Orleans, Oct. 25, 1971 (AS)
- 48-Nick Mike-Mayer vs. Detroit, Oct. 1, 1973
- 48-Wade Traynham vs. Baltimore, Sept. 17, 1967
- 47-Nick Mike-Mayer vs. New Orleans, Oct. 20, 1974 (AS)
- 47-Nick Mike-Mayer vs. Green Bay, Dec. 15, 1974 (AS)
- 47-Lou Kirouac vs. Washington, Oct. 9, 1966
- 47-Lou Kirouac vs. St. Louis, Dec. 11, 1966 (AS)
- 46-Nick Mike-Mayer vs. San Francisco, Oct. 7, 1973 (AS)
- 46-Nick Mike-Mayer vs. Philadelphia, Oct. 3, 1976 (AS)
- 45-Nick Mike-Mayer vs. Philadelphia, Nov. 11, 1973
- 45-Wade Traynham vs. Los Angeles, Dec. 3, 1967
- 45-Nick Mike-Mayer vs. Chicago, Sept. 26, 1976

LONG INTERCEPTION RETURNS (60 yards or more)

- t90—Ken Reaves vs. Los Angeles, Oct. 20, 1968
- t87-Rolland Lawrence vs. Oakland, Nov. 30, 1975
- 81-Rolland Lawrence vs. San Diego, Oct. 21, 1973
- t77-Lee Calland vs. Baltimore, Sept. 17, 1967
- t73-Jimmy Burson vs. San Francisco, Dec. 15, 1968 (AS)
- t72—Rick Byas vs. New Orleans, Nov. 20, 1977
- t65-Tom Hayes vs. New Orleans, Sept. 16, 1973
- t62-Bob Riggle vs. Minnesota, Dec. 4, 1966

LONG PUNT RETURNS (50 yards or more)

- t77-Tom McCauley vs. New Orleans, Oct. 25, 1970 (AS)
- t75-John Mallory vs. Minnesota, Dec. 20, 1970 (AS)
- t72—Gerald Tinker vs. New Orleans, Sept. 29, 1974

- 57-Ray Brown vs. Philadelphia, Nov. 11, 1973
- 57-Al Dodd vs. Chicago, Oct. 13, 1974 (AS)

LONG KICKOFF RETURNS (50 yards or more)

- t100-Dennis Pearson, vs. St. Louis, Dec. 17, 1978
- t99-Ron Smith vs. Baltimore, Sept. 17, 1967
- 82-Jim Butler vs. Green Bay, Nov. 22, 1971 (AS)
- 80-Ron Smith vs. Chicago, Nov. 27, 1966
- 61-Jim Butler vs. Washington, Nov. 23, 1969
- 59-Gerald Tinker vs. San Francisco, Sept. 22, 1974 (AS)
- 58-Willie Belton vs. Cleveland, Oct. 31, 1971

LONG FUMBLE RETURNS (50 yards or more)

- t74-Jim Weatherford vs. San Francisco, Oct. 19, 1969
- t60-Tom Hayes vs. Oakland, Dec. 5, 1971 (AS)
- t50-Jim Mitchell vs. New Orleans, Oct. 5, 1975 (AS)

Single Game Individual Records

Scoring

Most Points	Tim Mazzetti vs. Los Angeles 10/30/78
15	Nick Mike-Mayer vs. Los Angeles 11/4/73
vs. Falcons	Dan Reeves, Dallas, 11/5/67 (4 TD) Roy Jefferson, Pittsburgh, 11/3/68 (4 TD) (AS)
Most Touchdowns 2	39 Times. Last time, Haskel Stanback vs. New Orleans 12/18/77 (AS)
vs. Falcons 4	Dan Reeves, Dallas, 11/5/67 (4 TD) Roy Jefferson, Pittsburgh, 11/3/68 (4 TD) (AS)
Most Points After Touchdown	, o o = , , c = ,
Attempted8	Nick Mike-Mayer vs. New Orleans 9/16/73
vs. Falcons	Don Chandler, Green Bay, 10/23/66 Tom Dempsey, Los Angeles, 12/4/76
Most Points After Touchdown 8	Nick Mike-Mayer vs. New Orleans 9/16/73
vs. Falcons 8 Most Field Goals Attempted 5	Don Chandler, Green Bay, 10/23/66 Nick Mike-Mayer vs. Los Angeles 11/4/73 (AS)
5	Nick Mike-Mayer vs. Chicago 9/26/76

5	Nick Mike-Mayer vs. Chicago 10/23/77
5	Tim Mazzetti vs. Los Angeles 10/30/78
vs. Falcons	Jim Bakken, St. Louis, 12/11/66 (AS)
7	Jim Bakken, St. Louis, 12/9/73 (AS)
Most Field Goals 5	Nick Mike-Mayer vs. Los Angeles 11/4/73 (AS)
5	Tim Mazzetti vs. Los Angeles 10/30/78
vs. Falcons 7	Jim Bakken, St. Louis 12/9/73 (AS)
RUSI	HING
Most Touchdowns Rushing 2	16 Times. Last time Haskel Stanback vs. New Orleans 12/18/77 (AS)
vs. Falcons 3	Don Nottingham, Miami, 11/3/74
3	Don Nottingham, Miami, 11/3/74 Chuck Foreman, Minnesota, 11/9/75
3	Lawrence McCutcheon,
	Los Angeles, 12/4/76
Most Attempts31	Sonny Collins vs. San Francisco 11/14/76 (107 yds) (AS)
vs. Falcons	Lydell Mitchell, Baltimore, 11/17/74 (151 yds)
Most Yards Gained 161	Dave Hampton vs. Los Angeles 10/1/72 (29 att) (AS)
vs. Falcons 191	Greg Pruitt, Cleveland, 10/17/76 (26 att) (AS)
Highest Average Gain 9.10	Art Malone vs. San Francisco 12/10/72 (10-91)
vs. Falcons 10.4	Delvin Williams, San Francisco, 12/14/75 (10-104) (AS)
PASSING AND P	ASS RECEIVING
Most Passes Attempted 44	Bob Berry vs. Green Bay 9/27/70 (28 comp)
vs. Falcons 41	Sonny Jurgensen, Washington, 10/15/67 (28 comp) (AS)
Most Passes Completed28	Bob Berry vs. Green Bay, 9/27/70 (44 Att)
vs. Falcons 28	Sonny Jurgensen, Washington, 10/15/67 (41 Att) (AS)
Highest Pass Percentage	
(20 Att.)	Bob Berry vs. San Francisco 9/19/71 (21-16) (AS)
76.2	Bob Berry vs. Green Bay 11/22/71 (21-16) (AS)
vs. Falcons 85.0	John Unitas, Baltimore 11/12/67 (20-17) (AS)
85.0	John Brodie, San Francisco 9/29/60
Most Yards Gained 309	Bob Berry vs. Detroit, 10/3/71 (23-13)
vs. Falcons 401	John Unitas, Baltimore, 9/17/67 (32-22)

Most Touchdown Passes 4	Randy Johnson vs. Chicago 11/16/69 (AS)
vs. Falcons 4	Frank Ryan, Cleveland, ? 1966 (AS) John Unitas, Baltimore, 11/12/67 (AS)
Most Passes Had Intercepted 5	Ken Stabler, Oakland, 11/30/75 (AS) Kim McQuilken vs. Minnesota 11/9/75
vs. Falcons	Bob Berry, Minnesota 12/4/66 Archie Manning, New Orleans, 9/16/73
RECE	IVING
Most Yards Gained	Ken Burrow vs. Detroit 10/3/71 (6) Ken Burrow vs. New Orleans 12/19/71 (8)
vs. Falcons 199	Roy Jefferson, Pittsburgh, 11/3/68 (11) (AS)
Most Touchdown Passes 2	18 Times. Last time, Alfred Jenkins vs. San Francisco 11/14/76 (AS)
vs. Falcons 4	Roy Jefferson, Pittsburgh, 11/3/68 (AS)
Most Pass Receptions 9	Alex Hawkins vs. Philadelphia 9/18/66 (144 vds)
9	Harmon Wages vs. Baltimore 12/1/68 (56 vds)
9	Paul Flatley vs. Los Angeles 11/22/70 (92 yds) (AS) Dick Witcher, San Francisco
vs. Falcons	12/10/67 (186 vds) (AS)
11	Roy Jefferson, Pittsburgh 11/3/68 (199 yds) (AS)
11	Alvin Maxson, New Orleans 10/5/75 (71 yds) (AS)
INTERC	EPTIONS
Most Interceptions 2	26 Times. Last time, Ray Easterling vs. Chicago, 10/10/77
Most Yards Gained Interceptions 90	Ken Reaves vs. Los Angeles 10/20/68 (1 Int)
Most Touchdown Interceptions 1	15 times. Last time, Rick Byas vs. New Orleans 11/20/77
PUNTING AND I	PUNT RETURNS
Most Punts11	John James vs. Washington 12/10/78 (AS)
vs. Falcons 10	Eight Times. Last Time, Mike Bragg, Washington, 12/10/78 (AS)
Highest Punting Average	
(4 punts)50.0	Billy Lothridge vs. Baltimore 9/17/67) (4)

10 Lot 10	Same Street, and a mark to the
vs. Falcons50.8	Dave Chapple, Los Angeles, 11/4/73 (5)
Most Punt Returns8	Rolland Lawrence vs. San Francisco 10/9/77
vs. Falcons9	Ralph McGill, San Francisco, 10/29/72 (AS)
Most Fair Catches 3	Billy Ryckman vs. Los Angeles 10/30/78 (AS)
3 3	Billy Ryckman vs. Chicago 11/19/78 Jimmy Burson vs. Los Angeles 10/20/68
3	Jimmy Burson vs. San Francisco 12/15/68 (AS)
3 3	Ray Brown vs. Houston 12/3/72 (AS) Ray Brown vs. New Orleans 12/16/73 (AS)
Most Yards Gained Punt	(1.5)
Returns	Al Dodd vs. Chicago 10/13/74 (6 ret) Ralph McGill, San Francisco 10/29/72 (AS)
Highest Average (3 returns) 26.0	Ray Brown vs. Philadelphia 11/11/73 (4)
vs. Falcons 24.33	Chuck Latourette, St. Louis, 11/24/68
Most Punt Returns for	
Touchdowns1	Tom McCauley vs. New Orleans 10/25/70 (AS)
1	John Mallory vs. Minnesota 12/20/70 (AS)
14	Gerald Tinker vs. New Orleans 9/29/74
vs. Falcons1	Donny Anderson, Green Bay, 10/23/66
1	Manfred Moore, San Francisco, 11/24/74
Most Kickoff Returns	Ron Smith vs. Green Bay 10/23/66 Ron Smith vs. Baltimore 11/12/67 (AS)

Team Single Game

SCORING

Fewest Points 0	13 Times. Last time vs. Buffalo, October 16, 1977 (3-0)
vs. Falcons0	5 Times. Last time vs. Detroit, October 15, 1978 (14-0) (AS)
Most Points	vs. New Orleans, Sept. 16, 1973 Los Angeles, Dec. 4, 1976
Most Points, Both Teams 90	Atlanta (33) vs. Pittsburgh (57), Dec. 18, 1966 (AS)

Fewest Points, Both Teams 3	Atlanta (0) vs. Buffalo (3),
Largest Margin of Victory 55	Oct. 16, 1977 (3-0) vs. New Orleans,
	Sept. 16, 1973 (62-7)
vs. Falcons 59	vs. Los Angeles, Dec. 4, 1976 (59-0)
Smallest Point Margin in Victory 1	vs. Minnesota,
	Oct. 29, 1967 (21-20) (AS)
1	vs. San Francisco,
	Oct. 4, 1970 (21-20) (AS)
1	vs. Green Bay, Oct. 22, 1972 (10-9) New England, Sept. 24, 1972 (21-20)
vs. Falcons	New England, Sept. 24, 1972 (21-20)
1	Philadelphia, Oct. 3, 1976 (14-13) (AS)
1	New Orleans, Nov. 20, 1977 (21-20)
Most Points, First Half	vs. Chicago, Sept. 17, 1972
Most Points, Second Half 38	vs. New Orleans, Sept. 16, 1973
Most Points, One Quarter 24	vs. Chicago, Sept. 17, 1972
24	vs New Orleans, Sept. 16, 1973
24	vs. Philadelphia, Nov. 11, 1973
vs. Falcons	Minnesota, Sept. 14, 1968
Most Points, Both Teams, One	minisoria, copt. 11, 1000
Quarter	Atlanta (14) vs. Pittsburgh (21),
dantor	Dec. 18, 1966 (3Q) (AS)
Most Points, Each Quarter 1st: 14	4 Times. Last time vs.
most romas, Euch quarter 131. 14	Cleveland, Oct. 31, 1971
2nd: 24	vs. New Orleans Sept. 16, 1973
3rd: 21	vs. New Orleans, Sept. 16, 1973
21	vs. Chicago, Oct. 14, 1973 (AS)
4th: 24	vs. Philadelphia, Nov. 11, 1973
vs. Falcons 1st: 24	Philadelphia, Oct. 8, 1967 (AS)
2nd: 28	Minnesota, Sept. 14, 1968
2nd: 28	St. Louis, Dec. 17, 1978
3rd: 21	Pittsburgh, Dec. 18, 1966 (AS)
21	Green Bay, Oct. 6, 1968 (AS)
21	Miami, Nov. 3, 1974
4th: 24	Los Angeles, Nov. 19, 1967 (AS)
Most Points, Both Teams,	203 Aligeles, 1404. 13, 1307 (AS)
Each Quarter 1st: 34	Atlanta (13) vs. Oakland (21),
Lacir Guarter	Nov. 30, 1975
2nd: 35	Atlanta (7) vs. St. Louis (28),
2110. 55	Dec. 17, 1978
3rd: 35	Atlanta (14) vs. Pittsburgh (21),
51d. 55	Dec. 18, 1966 (AS)
4th: 31	Atlanta (24) vs. Philadelphia (7),
401. 01	Nov. 11, 1973
Most Touchdowns8	vs. New Orleans, Sept. 16, 1973
vs. Falcons8	Green Bay, Oct. 23, 1966
8	Los Angeles, Dec. 4, 1976
Most Touchdowns, Both Teams . 12	Atlanta (5) vs. Pittsburgh (7),
most rouchdowns, both reality . 12	Dec. 18, 1966 (AS)
Most PATS8	vs. New Orleans, Sept. 16, 1973
vs. Falcons8	Green Bay, Oct. 23, 1966
10.1 0.00110	510011 Day, 001. 20, 1000

Most PATS, Both Teams10	Atlanta (6) vs. Chicago (4),
10	Nov. 16, 1969 (AS) Atlanta (5) vs. Detroit (5).
	Oct. 3, 1971
Most FGs Attempted6	vs. San Francisco, Oct. 7, 1973 (AS)
vs. Falcons7	St. Louis, Dec. 11, 1966 (AS)
VS. Falcons	St. Louis, Dec. 9, 1973 (AS)
Mant CCs Attampted Dath	St. Louis, Dec. 9, 1973 (AS)
Most FGs Attempted, Both	Att1- (0) Ot 1 - 1- (7)
Teams10	Atlanta (3) vs. St. Louis (7),
WG 1.21V0	Dec. 11, 1966 (AS)
Most FGs	vs. Los Angeles, Nov. 4, 1973 (AS)
	vs. Los Angeles, Oct. 30, 1978
vs. Falcons 6	St. Louis, Dec. 9, 1973 (AS)
Most FGs, Both Teams 7	Atlanta (5) vs. Los Angeles (2),
	Nov. 4, 1973 (AS)
	11011.4, 1010 (110)
FIRST	OWNE
FINST	DOWNS
Most First Downs	vs. New Orleans, Sept. 16, 1973
vs. Falcons	Oakland, Nov. 30, 1975
Fewest First Downs 2	vs. Los Angeles, Sept. 23, 1973
vs. Falcons7	Green Bay, Nov. 22, 1971 (AS)
Most First Downs, Both Teams 53	Atlanta (20) va. Oakland (22)
Wost First Downs, both Teams 55	Atlanta (20) vs. Oakland (33),
	Nov. 30, 1975
Fewest First Downs, Both Teams 14	Atlanta (5) vs. Minnesota (9),
	Dec. 21, 1969 (AS)
Most First Downs, Rushing 19	vs. New Orleans, Oct. 24, 1971 (AS)
vs. Falcons	Oakland, Nov. 30, 1975
19	Los Angeles, Dec. 4, 1976
Fewest First Downs, Rushing 0	vs. Los Angeles, Dec. 1, 1974 (AS)
vs. Falcons 1	Los Angeles, Sept. 18, 1977 (AS)
Most First Downs, Passing 16	vs. San Francisco,
most i not bonno, i assing io	Dec. 14, 1975 (AS)
16	New Orleans, Nov. 26, 1978 (AS)
vs. Falcons	
Former First Davis President	Washington, Dec. 7, 1975 (AS)
Fewest First Downs, Passing 0	vs. Los Angeles, Sept. 23, 1973
vs. Falcons 1	New Orleans, Oct. 15, 1972
1	St. Louis, Dec. 9, 1973
Most First Downs, Penalty 4	7 Times. Last time vs.
	New Orleans, Oct. 10, 1976
vs. Falcons 6	San Francisco, Dec. 6, 1970
NEW YARD	DS GAINED
Most Yards Gained 496	vs. New Orleans,
Wost raius Gained 490	VS. New Oriedits,
F-1	Sept. 16, 1973 (218-R, 278-P)
vs. Falcons 595	Baltimore, Nov. 12, 1967
	(169-R, 426-P) (AS)
Fewest Yards Gained 44	vs. San Francisco, Oct. 23, 1976
	(83-R, —39-P)
vs. Falcons	Tampa Bay, Nov. 27, 1977
	(62-R, 16-P)
Most Yards Gained, Both Teams 868	Atlanta (462) vs. San Francisco
A STATE OF THE STA	(406), Dec. 14, 1975 (AS)
	WASHINGTON AND AND AND AND AND AND AND AND AND AN

2 0 0 0 12 12 12 13 13 13	
Fewest Yards, Gained,	
Both Teams	Atlanta (155) vs. San Francisco (97) Nov. 6, 1977 (AS)
RUSI	HING
Most Attempts58	vs. Tampa Bay, Nov. 27, 1977
vs. Falcons 64	Minnesota, Nov. 9, 1975 vs. Dallas, Nov. 5, 1967
Fewest Rushing Attempts 14	vs. Dallas, Nov. 5, 1967
vs. Falcons	New Orleans, Oct. 24, 1971 (AS)
Most Rushing Attempts	11011 0110a115, 001. 24, 107 1 (10)
Most Rushing Attempts, Both Teams 105	Atlanta (43) vs. Oakland (62),
Dom round	Nov. 30, 1975
Fewest Rushing Attempts,	1,01,00,1010
Both Teams 49	Atlanta (18) vs. Denver (31),
	Oct. 18, 1970
Most Yards Gained 297	vs. Los Angeles, Oct. 1, 1972 (AS)
vs. Falcons	Chicago, Nov. 27, 1966
Fewest Yards Gained	vs. Los Angeles, Dec. 1, 1974 (AS)
vs Falcons 58	New Orleans, Oct. 24, 1971 (AS)
Most Yards Gained Rushing,	
Both Teams 436	Atlanta (150) vs. Oakland (286),
2011.104110	Nov. 30, 1975
Fewest Yards Gained,	
Both Teams	Atlanta (56) vs. Baltimore (108),
Don't round	Dec. 1, 1968
164	Atlanta (67) vs. New England (97),
107	Dec. 4, 1977
Most Touchdowns5	vs. San Diego, Oct. 21, 1973
vs. Falcons7	vs. San Diego, Oct. 21, 1973 Los Angeles, Dec. 4, 1976
Most Touchdowns Rushing,	200 Angeles, 200. 4, 1070
Both Teams7	Atlanta (0) vs. Los Angeles (7),
Dotti rodino como mario de la como de la com	Dec. 4, 1976
PAS	SING
Most Passes Attempted 44	vs. Green Bay, Sept. 27, 1970
moot. 2000 monpios	(28 comp)
44	vs. New Orleans, Nov 26, 1978 (23
	comp) (AS)
vs. Falcons 49	San Francisco, Dec. 14, 1975
	(21 comp) (AS)
Fewest Passes Attempted 9	vs Chicago Sept 17 1972
9	vs. Los Angeles, Oct. 1, 1972 (AS)
0	vs. Los Angeles, Sept. 23, 1973
vs. Falcons	Green Bay, Nov. 22, 1971 (AS)
Most Passes Attempted,	
Both Teams	Atlanta (39) vs. San Francisco (49),
2 53x 2 50x 2 10 0 0 0 0 0 0 0 0 0 0 0 0 0 0 0 0 0	Dec. 14, 1975 (AS)
Fewest Passes Attempted,	The state of the s
	Atlanta (9) vs. Chicago (12),
Both Teams	
Both Teams	Sept. 17, 1972
Most Passes Completed28	Sept. 17, 1972 vs. Green Bay, Sept. 27, 1970 (44-Att

Most Passes Completed, Both Teams 47	Atlanta (19) va Washington (20)
	Atlanta (18) vs. Washington (29), Oct. 15, 1967 (AS)
Fewest Passes Completed,	Contractor Various School
Both Teams 10	Atlanta (6) vs. Minnesota (4), Dec. 21, 1969 (AS)
10	Atlanta (6) vs. Chicago (4), Sept. 17, 1972
10	Atlanta (8) vs. St. Louis (2), Dec. 9, 1973 (AS)
Most Yards Gained	vs. San Francisco, Dec. 14, 1975 (AS) Baltimore, Nov. 12, 1967 (AS)
vs. Falcons	Baltimore, Nov. 12, 1967 (AS)
Both Teams 623	Atlanta (291) vs. Pittsburgh (332), Dec. 18, 1966 (AS)
Fewest Yards Gained39	vs. San Francisco, Oct. 23, 1976
vs. Falcons	St. Louis, Dec. 9, 1973 (AS)
Both Teams	Atlanta (—39) vs. San Francisco (76), Oct. 23, 1976
Attempting Passes	vs. St. Louis, Nov. 24, 1968
vs. Falcons 9	vs. New York Giants, Oct. 2, 1977
Most Times Tackled Attempting Passes.	istrict for signic, soliz, for
Both Teams	Atlanta (11) vs. St. Louis (2), Nov. 24, 1968
13	Atlanta (10) vs. Detroit (3), Dec. 8, 1968
Most Touchdown Passes, Game 4	vs. Pittsburgh, Dec. 18, 1966 (AS)
4	vs. Chicago, Nov. 16, 1969 (AS)
4	vs. New Orleans, Dec. 7, 1969 (AS)
4	vs. New Orleans, Sept. 16, 1973
vs. Falcons 6 Most Touchdown Passes,	Cleveland, Oct. 30, 1966 (AS)
Both Teams	Atlanta (1) vs. Cleveland (6), Oct. 30, 1966 (AS)
7	Atlanta (3) vs. Pittsburgh (4), Nov. 3, 1968 (AS)
Most Passes Had Intercepted 6	vs. Los Angeles, Oct. 1, 1972 (AS)
vs. Falcons 6 Most Passes Had Intercepted,	New Orleans, Sept. 16, 1973
Both Teams 8	Atlanta (3) vs. Denver (5), Nov. 23, 1975 (AS)
	1101.20, 1010 (10)
PUN	TING
Most Punts	vs. Washington, Dec. 10, 1978 (AS) 8 Times, Last Time, vs. Washington,
Fewest Punts1	Dec. 10, 1978 vs. Detroit, Oct. 3, 1971
vs. Falcons1	By many teams

PUNT RI	ETURNS
Most Punt Returns 8 vs. Falcons 9 Most Fair Catches 3 vs. Falcons 6 Most Yards Gained 137 vs. Falcons 118 Most Touchdowns 1 vs. Falcons 1 vs. Falcons 1	vs. Chicago, Oct. 13, 1974 (AS) vs. San Francisco, Oct. 23, 1976 San Francisco, Oct. 29, 1972 (AS) Five Times Minnesota, Nov. 28, 1971 vs. New Orleans, Sept. 29, 1974 San Francisco, Nov. 24, 1974 vs. New Orleans, Oct. 25, 1970 (AS) vs. Minnesota, Dec. 20, 1970 (AS) vs. New Orleans, Sept. 29, 1974 Green Bay, Oct. 23, 1966 San Francisco, Nov. 24, 1974
KICKOFF	RETURNS
Most Returns 10 vs. Falcons .8 8 8 Most Yards Gained 209 vs. Falcons 242	vs. Pittsburgh, Dec. 18, 1966 (AS) New Orleans, Sept. 16, 1973 San Diego, Oct. 21, 1973 vs. Pittsburgh, Dec. 18, 1966 (AS) San Diego, Oct. 21, 1973
FUM	BLES
Most Fumbles .7 vs. Falcons .5 Most Fumbles Lost .5	vs. Los Angeles, Sept. 28, 1969 Five teams vs. New Orleans, Oct. 15, 1972 vs. New Orleans, Oct. 10, 1976
PENA	LTIES
Most Penalties 17 vs. Falcons 13 Fewest Penalties 1 vs. Falcons 0 Most Yards 143	vs. San Francisco, Nov. 5, 1978 Cleveland, Sept. 17, 1978 Five times. Last time vs. Detroit, Sept. 19, 1976 Minnesota, Nov. 28, 1971 vs. Philadelphia, Nov. 15, 1970
vs. Falcons	(9 pen.) Los Angeles, Nov. 19, 1970 (11 pen) (AS)

Individual Season Records

SCORING

Most Points	Nick Mike-Mayer, 1973 (34 PATS, 26
	FG)
Most Touchdowns11	Eddie Ray, 1973 (9-r, 2-p)
Most Points After Touchdown	20010 (10), 1010 (01, 2 p)
Attempted	Nick Mike-Mayer, 1973
Most Points After Touchdown 34	Nick Mike-Mayer, 1973
Most Goals Attempted 38	Nick Mike-Mayer, 1973
Most Field Goals	Nick Mike-Mayer, 1973
Wost Field Goals 20	Nick Mike-Mayer, 1973

RUSHING

RUSH	ING
Most Attempts	Dave Hampton, 1973 Dave Hampton, 1975
(100 Attempts) 4.43 Most Touchdowns, Rushing 9	Art Malone, 1972 (180-798) Eddie Ray, 1973
PASS	SING
Most Passes Attempted 369	Steve Bartkowski, 1978 (187
Most Passes Completed 187	Completions) Steve Bartkowski, 1978 (369 Attempts)
Highest Pass Completion Percentage (140 Attempts) 60.2 Most Yards Gained Passing 2489 Most Touchdowns Passing 16 Fewest Passes Had Intercepted	Bob Berry, 1971 (226-136) Steve Bartkowski, 1978 Bob Berry, 1970
(140 Attempts)	Scott Hunter, 1977 (151 Attempts) Randy Johnson, 1966 Randy Johnson, 1967
PASS RE	CEIVING
Most Pass Receptions 50 Most Yards Gained Receiving 834 Highest Average Gain 22.5 Most Touchdown Passes 7	Art Malone, 1972 (585 yards) Paul Flatley, 1969 (45 receptions) Ken Burrow, 1971 Ken Burrow, 1973
INTERCE	EPTIONS
Most Interceptions 9 Most Yards Gained Intercepting 164 Most Interception Touchdowns 2	Rolland Lawrence, 1975 Ray Brown, 1974 Tom Hayes, 1973
PUN	TING
Most Punts	John James, 1978
Highest Punting Average (35 punts)44.32	Billy Lothridge, 1968 (75)
	ETURNS
Most Punt Returns	Rolland Lawrence, 1976 Billy Ryckman, 1978 Rolland Lawrence, 1976
(14 Returns)	Gerald Tinker, 1974 (14)
Touchdowns1	Tom McCauley, 1970 John Mallory, 1970 Gerald Tinker, 1974
KICKOFF	RETURNS
Most Kickoff Returns 43	Ron Smith, 1966

Most Yards Gained Kickoff Returns	Ron Smith, 1966 (43 Returns)
Returns	Dennis Pearson, 1978 (25 returns)
Most Kickoff Returns for Touchdowns	Ron Smith, 1967 Malcolm Snider, 1969 Dennis Pearson, 1978
Team S	Season
Most Games Won. Fewest Games Won. Most Games Without Defeat. Most Consecutive Games Without	
Defeat	7 (1973) 7 (1973)
scor	RING
Most Points. Most Touchdowns Most PATs. Most FGs Attempted Most FGs. Most Points Allowed Fewest Points Allowed Fewest Touchdowns Allowed Most Touchdowns Allowed.	34 (1971, 1973) 34 (1973) 26 (1973) 26 (1973) 437 (1966) 129 (1977) 15 (1977)
FIRST	OOWNS
Most First Downs Fewest First Downs, Rushing Fewest First Downs, Rushing Most First Downs, Passing Fewest First Downs, Passing Most First Downs, Penalty Fewest First Downs, Penalty Fewest First Downs Allowed Most First Downs Allowed Most First Downs Allowed Most First Downs Allowed Most First Downs Allowed	
Rushing	143 (1976)
Fewest First Downs Allowed, Passing	76 (1977)
Most First Downs, Allowed, Passing	157 (1968)
NEW YARD	
Most Yards Gained	4059 (1978)
Fewest Net Yards Allowed	3242 (1977) 5531 (1967)

RUSHING

Most Rushing Attempts 582 Fewest Rushing Attempts 344 Most Yards Gained 2092 Fewest Yards Gained 1303 Highest Avg. Gain 4.5 Most Touchdowns 18 Fewest Yards Allowed 1722 Most Yards Allowed 2579 Fewest Touchdowns Allowed 5 Most Touchdowns Allowed 22	(1977) (1967) (1972) (1967) (1969) (1973) (1970) (1976) (1977) (1976)
PASSING	
Most Passes Attempted	(1978)
Attempted	(1969) (1978) (449-Att)
Completed	(1977) (297-Att)
(Net)	(1978)
(Net)	(1974)
Most Times Tackled Attempting Passes70	(1968)
Fewest Times Tackled Attempting Passes	(1971)
Most Touchdown Passes	(1969) (1974)
Allowed	(1977) (1967) (1978)
Allowed	(1971, 1977)
Allowed	(1967)
INTERCEPTIONS	
Most Passes Intercepted 26 Fewest Passes Intercepted 12 Most Yards Gained 528 Most Touchdowns 2	(1977) (Opp. att 320) (1978) (Opp. att 444) (1973) (22 Int.) (1967, 1968, 1973, 1977)
PUNTING	
Most Punts 110 Fewest Punts 60 Highest Punting Avg. 44.32	(1978) (1971) (1968)
PUNT RETURNS	
Most Punt Returns	(1976) (1978)

Fewest Fair Catches Most Yards Gained Most Touchdowns	635	(1974) (1974) (1970)
KICKOFF	RETURNS	
Most Kickoff Returns. Most Yards Highest Avg. Most Touchdowns	82 1737 25.0	(1966) (1966) (1971) (1967, 1969)
FUME	BLES	
Most Fumbles Fewest Fumbles Most Fumbles Lost Fewest Fumbles Lost	42	(1972, 1978) (1967) (1974) (1977)
PENA	LTIES	
Most Penalties	63	(1978) (1083 Yards) (1968) (659 Yards) (1969) (601 Yards)
Most Yards Penalized Fewest Yards Penalized		(1978) (130 Penalties) (1973) (65 Penalties)
Consecuti	ve Strea	aks
Most Games Scoring 26	Bill Bell, 1	
Most Consecutive Game Scoring Touchdowns	Jim Mitch	
Most Consecutive Points After	Dave Hall	npton, 1975
Touchdown 47 Most Consecutive Game Field	Nick Mike	e-Mayer, 1973-75
Goals 8	Nick Mike	e-Mayer, 1973
Most Consecutive Field Goals. 9 Most Consecutive Games Rushing	Tim Mazz	etti, 1978
Touchdowns 2	11 Times. 1975	Last time Dave Hampton,
Most Consecutive Passes	Donde In	bassa Datasit (C)
Completed 10		hnson vs. Detroit (6), ; vs. Chicago (4) 11/16/69
vs. Falcons 12		as, Baltimore,
Most Consecutive Games TD Passes	Bob Berry	, 1970
Most Consecutive Passes Attempted, None Intercepted 113	Bob Berry	v, 1969
Most Consecutive Games Pass Receptions	Alfred Je	nkins, 1975-78
Touchdown Passes 6		ast time, Jenkins, 1976

Individual Career Records

SCORING

	300	ning
Most Points		Nick Mike-Mayer, 1973-77 Jim Mitchell, 1969-78 (26 Pass, 1 Run, 2 Rets)
Most Touchdowns		Bill Bell, 1971-72 (60 PATS, 29 FGS) Jim Mitchell, 1969-78 (1 Run, 26 Pass, 2 Rets)
2. 3.	24 21	Art Malone, 1970-74 (18 Run, 6 Pass) Ken Burrow, 1971-75 (21 Pass)
Most Points After Touchdown		The state of the s
Attempted		Nick Mike-Mayer, 1973-77
2.		Bill Bell, 1971-72
3.		Bob Etter, 1968-69
Most Points After	J.	BOD Etter, 1900-05
	102	Nick Mike-Mayer, 1973-77
		Dill Dall 1071 79
2. 3.	. 60	Bill Bell, 1971-72
		Bob Etter, 1968-69
Most Field Goals Attempted 1.	104	Nick Mike-Mayer, 1973-77
2.		Bill Bell, 1971-72
LUT-ULARIAN STATE	51	Bob Etter, 1968-69
Most Field Goals 1.		Nick Mike-Mayer, 1973-77
2.3.	. 29	Bill Bell, 1971-72
3.	. 26	Bob Etter, 1968-69
	RUSI	HING
Most Attempts 1	885	Dave Hampton, 1972-76
2	692	Haskel Stanback, 1974-
3.		Jim Butler, 1968-71
Most Yards Gained 1.	3400	
Wost raids Gained	2460	Dave Hampton, 1972-76
	. 2460	Haskel Stanback, 1974-
	. 2250	Jim Butler, 1968-71
Most Games Over 100	-	Committee of the commit
Yards	. 7	Dave Hampton, 1972-76
Highest Average Gain (100		
Attempts per season)1.		Art Malone, 1970-74 (532-2118)
2.	3.9	Dave Hampton, 1972-76 (885-3490)
3.	3.8	Junior Cofféy, 1966-67, 69 (428-1612)
Most Touchdowns		
Rushing1	. 20	Haskel Stanback, 1974-
2	. 18	Art Malone, 1970-74
2.3	17	Dave Hampton, 1972-76
•		ears trembiand is a re-

PASSING

Most Passes Attempted 1.	1049	Bob Berry, 1968-72 (598
2.	904	completions) Randy Johnson, 1966-70 (435
3.	880	completions) Steve Bartkowski, 1975- (423
Most Passes Completed 1. 2.	598 435	completions) Bob Berry, 1968-72 (1049 attempts) Randy Johnson, 1966-70 (904 attempts)
3.	423	Steve Bartkowski, 1975- (880 attempts)
Highest Passing Percentage		attemptoy
(140 Attempts per season) 1.	57.0	Bob Berry, 1968-72 (1049-598)
2.		Bob Lee, 1973-74 (402-198)
3.		Randy Johnson, 1966-70 (904-435)
		Bob Berry, 1968-72
		Steve Bartkowski, 1975-
	5624	
	5538	Randy Johnson, 1966-70
Most Games 300 Yards or		Data Barris 1000 70
More Passing1.	3	Bob Berry, 1968-72
Most Touchdown Passes 1.		Bob Berry, 1968-72
2.		Randy Johnson, 1966-70
3.	77	Steve Bartkowski 1975-
Fewest Passes had Intercepted		
(140 Attempts per season) 1. 2.	22 56	Bob Lee, 1973-74 (402 attempts) Bob Berry, 1968-72 (1049 attempts)
Most Passes Had		
Intercepted 1.	65	Randy Johnson, 1966-70
2.	56	Bob Berry, 1968-72
3.		Steve Bartkowski, 1975-
	PUN	TING
Maria Duinte	004	laba lamas 1070
Most Punts	624	
2.		
3.		
Highest Punting Average 1.		
2.		John James, 1972-
3.	36.1	Bill Bell, 1971-72
P	UNTR	ETURNS
Most Punt Returns 1.	106	Rolland Lawrence, 1973-
2.		Ray Brown, 1971-77
3.		Willie Belton, 1971-73
Most Yards Gained Punt	40	Wille Deltoll, 1971-73
	745	Polland Lawrence 1072
Returns		Rolland Lawrence, 1973-
2.	540	Ray Brown, 1971-77
U-b A B	413	Al Dodd, 1973-74
Highest Average Punt	110	ALD add 1072 74 (25)
Returns 1.		Al Dodd, 1973-74 (35)
2.		Ray Brown, 1971-77 (61)
3.	6.9	Rolland Lawrence (105)

Most Punt Returns for		#
Touchdowns 1.	1	Tom McCauley, 1969-70 John Mallory, 1969-70 Gerald Tinker, 1974
KIC	KOFF	RETURNS
Most Kickoff Returns 1. 2. 3.		Ron Smith, 1966-67 Jim Butler, 1968-71 Willie Belton, 1971-73
	1989 1860 1147	Ron Smith, 1966-67 (82 Returns) Jim Butler, 1968-71 (77 Returns) Willie Belton, 1971-73 (49 Returns)
Highest Average Kickoff Return		Time Bellen, for the (10 hateline)
(20 or more returns) 1. 2. 3.	24.3 24.2 24.1	Ron Smith, 1966-67 (82 Returns) Jim Butler, 1968-71 (77 Returns) Gerald Tinker, 1974-75 (42 Returns)
Most Touchdowns 1.	1 1 1	Ron Smith, 1966-67 Malcolm Snider, 1969-72 Dennis Pearson, 1978
PA	SSRE	CEIVING
Most Pass Receptions 1. 2. 3.	152 140	Ken Burrow, 1971-75 Art Malone, 1970-74
3.	2668 2182	Jim Mitchell, 1969- Ken Burrow, 1971-75 Alfred Jenkins, 1975-
Most Touchdown Passes 1. 2. 3.	26 21	Jim Mitchell, 1969- Ken Burrow, 1971-75
IN	TERC	EPTIONS
Most Interceptions 1, 2, 3,	30	Ray Brown, 1971-77 Rolland Lawrence, 1973- Ken Reaves, 1966-75
Most Yards Gained,		
Interceptions	574 501 439	Ray Brown, 1971-77 Rolland Lawrence, 1973- Ken Reaves, 1966-75
Most Touchdowns,	1	
Interceptions1.	2 2 2	Ray Brown, 1971-77 Tom Hayes, 1971-75 Tommy Nobis, 1966-76

Year-by-Year Scores

1967 (1-12-1)

1001.11	,			1000			
Fourth Place, Co	oastal Div	ision		Fourth Place, Co.	stal Div	islon	
Coach: Norb Hecker				Coach: Norm Van Brocklin	(2-9) No	rb Hec	ker (0-3)
Atl.	Opp.			Atl.	Opp.		7- 4
Baltimore	38	(A)	56,715	Minnesota 7	47	(A)	45,563
San Francisco 7	38	(A)	30,207	Baltimore 20	28	(H)	50,428
Green Bay 0	23	(A)	49,467	San Francisco 13	28	(A)	27,471
Philadelphia 7	38	(H)	53,868	Green Bay 7	38	(H)	58,850
Washington20	20	(H)	56,538	New York Giants 24	21	(H)	49,962
Detroit 3	24	(A)	50,601	Los Angeles 14	27	(A)	54,443
Minnesota21	20	(H)	52,859	Cleveland7	30	(A)	67,723
Dallas 7	37			Pittsburgh21	41	(H)	47,727
Baltimore 7	49	(A)	54,751	Los Angeles 10	17	(H)	53,979
Los Angeles 3	31	(H)	58,850		13	(A)	44,214
		(H)	56,871	Chicago 16 St. Louis 12	17	(A)	43,246
New Orleans 24	27	(A)	83,437	Baltimore 0	44		60,238
Los Angeles 3		(A)	40,395			(A)	
San Francisco 28	34	(H)	51,798	Detroit 7	24	(H)	49,437
Chicago 14	23	(H)	54,107	San Francisco 12	14	(H)	44,977
1969	(6-8)			1970 (4	8-2)		
Third Place, Co	astal Divi	slon		Third Place, NFC W	estem [ivisio	n
Coach: Norm Van Brockli				Coach: Norm Van Brocklin			
Atl.	Opp.			Atl.	Opp.		
San Francisco 24	12	(H)	45,940	New Orleans 14	3	(A)	77,042
Los Angeles, 7	17	(A)	58,031	Green Bay 24	27	(A)	56,263
Baltimore 14	21	(H)	57,806	San Francisco 21	20	(H)	58,850
Dallas	24	(H)	54,833	Dallas 0	13	(A)	53,611
San Francisco 21	7	(A)	28,684	Denver 10	24	(A)	50,705
Green Bay 10	28	(A)	50,861	New Orleans 32	14	(H)	58,850
Los Angeles 6	38	(H)	58,850	Chicago 14	23	(H)	58,850
Detroit 21	27	(A)	53,242	Los Angeles 10	10	(A)	67,232
Chicago 48	31	(H)	53,722	Philadelphia 13	13	(A)	55,425
Washington20	27	(A)	50,345	Los Angeles 7	17	(H)	58,850
Baltimore 6	13	(A)	60,238	Miami 7	20	(H)	54,036
New Orleans 45	17	(H)	51,021	San Francisco 20	24	(A)	41,387
Philadelphia 27	3	(A)	60,658	Pittsburgh 27	16	(H)	54,162
Minnesota 10	3	(H)	52,872	Minnesota 7	37	(H)	57,992
1971 (7-	6-1)			1972 (7-7)		
Third Place, NFC W	estem D	vision	i	Second Place, NFC	Western	Divisi	on
Coach: Norm Van Brocklin	1			Coach: Norm Van Brocklin	1		
Atl.	Opp.			Atl.	Opp.		
San Francisco 20	17	(H)	56,990	Chicago 37	21	(A)	55,701
Los Angeles 20	20	(A)	57,895	New England 20	21	(A)	60,999
Detroit 38	41	(A)	54,418	Los Angeles 31	3	(H)	58,850
St. Louis 9	26	(H)	58,850	Detroit 23	26	(H)	58,850
Los Angeles 16	24	(H)	58,850	New Orleans 21	14	(A)	66,294
New Orleans 28	6	(H)	58,850	Green Bay 10	9	(Mill)	47,967
Cleveland31	14	(A)	76,825	San Francisco 14	49	(H)	58,850
Cincinnati 9	6	(A)	59,604	Los Angeles, 7	20	(A)	75,018
New York Giants 17	21	(H)	58,850	New Orleans 36	20	(H)	58,850
Green Bay 28	21	(H)	58,850	Washington13	24	(A)	53,039
Minnesota 7	24	(A)	49,784	Denver	20	(H)	58,850
Oakland 24	13	(H)	58,850	Houston20	10	(H)	58,850
San Francisco 3	24	(A)	44,582	San Francisco 0	20	(A)	61,214
New Orleans 24	20	(A)	75,954	Kansas City 14	17	(H)	58.850

1973 (9-5)

Second Place, NFC Western Division

Coach: Norm Van Brocklin				
Atl.	Opp.			
New Orleans 62	7	(A)	66,428	
Los Angeles 0	31	(A)	64,528	
Detroit 6	31	(A)	45,519	
San Francisco 9	13	(H)	58,850	
Chicago	6	(H)	58,850	
San Diego 41	0	(A)	41,527	
San Francisco 17	3	(A)	56,825	
Los Angeles 15	13	(H)	58,850	
Philadelphia 44	27	(A)	63,114	

14

20

17

32

10

(H) 58,850

(A) 61,327

(H) 58,850

(H) 58,850

(H) 58.850

(H) 38,501

(A) 56,267

1975 (4-10)

Minnesota 20

New York Jets 28

Buffalo 6

St. Louis 10

New Orleans 14

San Francisco 31 Green Bay 13

New Orleans 35

Third Place, NFC Western Division

Coach: Marion Campbell Opp. St. Louis 20 23 (A) 42,172 17 (H) 45,218 Detroit 14 New Orleans 14 7 (H) 29,444 San Francisco 17 3 (A) 44.043 Los Angeles. 7 (A) 64,843 22 Cincinnati 14 21 (H) 45.811 New Orleans 7 23 (A) 49,342 (A) 43,751 Minnesota 0 38 Los Angeles, 7 16 (H) 44,595 21 (H) 28,686 37 (A) 50,860 Oakland 34 Washington 27 30 (H) 52,809

1977 (7-7)

9

7

(H) 36,895

22

Second Place, NFC Western Division

Coach: Leeman Bennett			
Atl.	Opp.		
Los Angeles, 17	6	(H)	55,956
Washington 6	10	(A)	55,031
New York Giants 17	3	(H)	46,374
San Francisco 7	0	(A)	38,009
Buffalo 0	3	(A)	27,348
Chicago 16	10	(A)	49,407
Minnesota 7	14	(H)	59,257
San Francisco 3	10	(H)	46,577
Detroit 17	6	(H)	47,451
New Orleans 20	21	(A)	43,135
Tampa Bay 17	0	(A)	43,592
New England 10	16	(H)	57,911
Los Angeles 7	23	(A)	52,574

1974 (3-11)

Fourth Place, NFC Western Division

Coach: Norm Van Brocklin (2-6) Marian Campbell (1 E)

Marion Campbell (1-5)			
Atl.	Opp.		
Dallas 0	24	(H)	57,322
San Francisco 10	16	(H)	47,686
New Orleans 13	14	(A)	62,273
New York Giants 14	7	(A)	50,415
Chicago 13	10	(H)	47,835
New Orleans 3	13	(H)	47,127
Pittsburgh 17	24	(A)	48,094
Miami 7	42	(A)	64,399
Los Angeles 0	21	(A)	70,056
Baltimore 7	17	(H)	41,278
San Francisco 0	27	(A)	45,435
Los Angeles 7	30	(H)	18,648
Minnesota 10	23	(A)	47,105
Green Bay 10	3	(H)	10,020

1976 (4-10)

Fourth Place, NFC Western Division

Marion Campbell (1-4)

Pat Peppler (3-6)			
Atl.	Opp.		
Los Angeles 14	30	(H)	53,607
Detroit	24	(A)	50,840
Chicago 10	0	(A)	41,029
Philadelphia 13	14	(H)	45,535
New Orleans 0	30	(A)	51,521
Cleveland 17	20	(H)	33,364
San Francisco 0	15	(A)	50,240
New Orleans 23	20	(A)	34,127
Seattle 13	30	(A)	57,985
San Francisco 21	16	(H)	20,058
Dallas 17	10	(H)	54,992
Houston14	20	(H)	25,838
Los Angeles 0	59	(A)	57,366
Green Bay 20	24	(H)	23,436

1978 (9-7)

Second Place, NFC Western Division

NFC Wildcard Team

Coach: Leeman Bennett			
Atl.	Opp.		
Houston	14	(H)	57,328
Los Angeles 0	10	(A)	46,201
Cleveland, 16	24	(H)	56,648
Tampa Bay 9	14	(A)	58,072
New York Glants 23	20	(H)	47,765
Pittsburgh 7	31	(A)	48,202
Detroit	0	(H)	51,172
San Francisco 20	17	(A)	34,133
Los Angeles 15	7	(H)	57,250
San Francisco 21	10	(H)	55,468
New Orleans 20	17	(A)	70,323
Chicago 7	13	(A)	46,022
New Orleans 20	17	(H)	55,121
Cincinnati 7	37	(A)	25,601
Washington 20	17	(H)	54,178
St. Louis	42	(A)	40,022

Preseason Records

1966 (1-4)	1972 (1-4)
Philadelphia at Atlanta (26,072)7-9	San Diego at San Diego (41,404) 7-30
St. Louis at St. Louis (34,303)	Pittsburgh at Atlanta (53,288) 17-31
N.Y. Giants at Nashville (20,945)	Miami at Miami (75,372)
Cleveland at Atlanta (48,548)	New York Jets at Atlanta (37,806) 3-9
San Francisco at Columbia (21,780) 24-17	Cincinnati at Cincinnati (55,804) 44-14
1967 (2-2-1)	222.50
N.Y. Giants at Ithaca (20,000)10-10	1973 (2-3)
Miami at Miami (50,822)	Baltimore at Atlanta (57,122)
Cleveland at Atlanta (52,240)	New England at Atlanta (56,238) 27-10
Minnesota at Cleveland (1st game	Cleveland at Knoxville, Tenn. (40,831) 17-20
of doubleheader) (84,236)	Cincinnati at Atlanta (55,863)
N.O. at New Orleans (67,486) 14-27	Atlanta at Pittsburgh (50,350) 0-19
	1074 (4.2)
1968 (1-4)	1974 (4-2) Philadelphia at Philadelphia (15,379) 23-7
Washington at Tampa (42,180) 14-16	
	Oakland at Berkeley (34,319) 16-28
N.Y. Giants at Nashville (14,455) 13-17	Cincinnati at Grant Field (44,127) 7-13
N.Y. Jets at Birmingham (27,406) 12-27	Houston at Houston (27,116) 10-6
N.O. at Atlanta (49,832)	Baltimore at Atlanta (50,085) 23-7
Miami at Miami (36,122)	Denver at Denver (43,253)20-14
	1975 (3-3)
1969 (2-4)	Washington Redskins at
Philadelphia at Portland (21,625)13-7	Washington (18,444)
Boston at Boston (24,084)	Baltimore at Lincoln, Neb. (43,097) 10-3
Washington at Atlanta (56,990)	Oakland at Atlanta (39,878)
N.O. at New Orleans (69,898) 17-21	N.Y. Jets at Atlanta (34,387)
K.C. at Kansas City (37,273)	Buffalo at Tampa, Fla. (41,212) 14-16
Green Bay at Canton (17,411)24-38	Philadelphia at Atlanta (28,675)
	1976 (2-4)
1970 (4-1)	Washington at Atlanta (38,808) 10-17
N.Y. Jets at Winston-Salem (19,700) 33-7	Cleveland at Stillwater, Okla. (24,227)7-31
Washington at Washington (35,186) 13-21	Tampa Bay at Jacksonville, Fla. (11,342) 3-17
Kansas City at Atlanta (56,990)	New England at Atlanta (23,495) 17-28
Buffalo at Buffalo (30,869) 10-7	Baltimore at Atlanta (24,986) 21-7
Miami at Miami (50,259) 20-17	Green Bay at Milwaukee, Wisc. (54,989) 26-7
	1977 (3-3)
1071 (2.2)	St. Louis at St. Louis (24,667)
1971 (3-2)	N.Y. Jets at Atlanta (28,954)
Kansas City at K.C. (37,403)	
Denver at Memphis (22,474)	Denver at Atlanta (21,239)
Buffalo at Atlanta (53,090)	Tampa Bay at Orlando (31,123)
New England at Foxboro (48,631) 45-35	Kansas City at Kansas City (22,748) 24-16
San Diego at San Diego (32,555) 14-21	New England at New England (41,346) 10-29
10	78 (2·2)
	fork (31,480) 20-17
	h (46,444)
	(51.306) 7-24

FALCON RED LETTER DATES

1964

April 15-Ground is broken for Atlanta-Fulton County Stadium.

1965

June 30—Rankin M. Smith, 41-year-old Executive Vice President of Life Insurance Company of Georgia, is awarded NFL franchise for approximately \$8.5 million. Aug. 20—"Five Smiths, Inc.," so named for Smith's five children, is registered as corporate name for team. Aug. 24—Stockholders are listed as Lindsey Hopkins, Jr., Howard Dobbs, Jr., Cody Laird, Jr., I. M. Sheffield, III, Dorothy Laird Williams, W. Barrett Howell, and M. E. Kilpatrick. Aug. 29—Miss Julia Elliott, Griffin, Ga., school teacher is notified that her suggested nickname of the "Falcons" has been chosen to name the team. Sept. 9—Bob Paremore of Florida A&M and Gary Barnes of Clemson are the first players signed. Nov. 27—Tommy Nobis, All-American linebacker from Univ. of Texas, and quarterback Randy Johnson of Texas A&I are co-first round choices. Dec. 24—When season ticket sales reach 45,000, ticket sales are stopped.

1966

Jan. 26—Norb Hecker, a member of Vince Lombardi's staff at Green Bay, is named head coach, Feb. 15—Expansion draft finds Falcons selecting 42 players, three each from the 14 established teams. March 26—YMCA camp near Asheville, N.C., Blue Ridge Assembly, is named site of Falcons' first training camp. June 8—The NFL-AFL Merger announced. June 14—Frank Wall is named Vice President & Treasurer. July 2—Training Camp opens. Aug. 1—Falcons lose 9-7 to Philadelphia in first preseason game. Sept. 11—Los Angeles defeats Falcons 19-14 in first regular season game. A 53-yard pass from quarterback Randy Johnson to wide receiver Gary Barnes nets Atlanta its first touchdown. Nov. 30.—Atlanta defeats New York Giants 27-16 for its first victory. Dec. 11—Falcons defeat St. Louis, 16-10, for first Atlanta Stadium victory.

1967

Jan. 31—Frank Wall elevated to role of General Manager, July 18—Training camp site shifts to Johnson City, Tenn., and campus of East Tennessee State Univ. Dec. 15—Tommy Nobis named All-Pro, thus becoming Atlanta's first player to be honored.

1968

Jan. 22—Tom Braatz is promoted from scout to Director of Player Personnel. May 13—Team emblem is replaced on sleeve of jersies by stripes. Oct. 1—Norm Van Brocklin is named head coach, replacing Norb Hecker.

1969

Sept. 21—Falcons win first seasonal opener, beating San Francisco, 21-7.
Oct. 29—Running back, Junior Coffey, last of the 42 original expansion draftees, is traded to N. Y. Giants. Dec. 21—Atlanta defeats Minnesota, 10-7, stopping Vikings 12-game winning streak and giving Falcons 6-8-1 record, best in club history.

1970

Jan. 6—Frank Wall raised to rank of team president, Rankin M. Smith to Chairman of the Board, and Van Brocklin adds title of General Manager. Sept. 12—Team concludes finest preseason (4-1) of its history with 20-17 conquest of Miami. Jan. 3— For first time in team history, ticket prices are raised. Most seats increase in price \$6.00 to \$7.50. July 19.—Furman University in Greenville, S.C., becomes the third home of Falcons' training camp. Oct. 25—Van Brocklin is given new multi-year contract. Dec. 19—Falcons post first winning season in history (7-6-1) after wide receiver Ken Burrow pulls in winning touchdown pass from quarterback Bob Berry in 24-20 victory over New Orleans.

1972

Oct. 1—Running back Dave Hampton scores two touchdowns and rushes for team record 161 yards as Falcons defeat Los Angeles, 31-3, for club's first victory ever over the Rams. Teammate Art Malone also rushes for 103 yards, marking first time in Atlanta's seven-year history that two backs have gained 100 yards or more rushing in one game.

1973

May 14—Falcons trade Bob Berry and a number one draft choice to Minnesota for veterans Bob Lee and Lonnie Warwick. Sept. 16—Smashing 35 team records, Falcons defeat New Orleans, 62-7, in season opener. Nov. 4—Nick Mike-Mayer kicks five field goals as Atlanta defeats Los Angeles, 15-13. Nov. 17—Falcon winning streak reaches a club record seven games with defeat of N.Y. Jets. 28-20.

1974

Nov. 5—Norm Van Brocklin fired as Head Coach/General Manager. Nov. 6—Marion Campbell, Atlanta's defensive coordinator, is named Head Coach.

1975

Jan. 9—Marion Campbell signed to new contract as head coach. Jan. 27—Falcons trade offensive tackle George Kunz and a draft choice to Baltimore for the number one pick in 1975 NFL draft. Atlanta also got Colts' sixth choice (used on Fulton Kuykendall). Jan. 28—Steve Bartkowski selected as No. 1 draft choice in the country. Feb. 26—Pat Peppler is named Falcon General Manager. Dec. 21.—Running back Dave Hampton becomes only Falcon to every gain 1,000 yards in season with 61 yards against Green Bay in final game of the year.

1976

Oct. 11—Marion Campbell is fired as head coach, and Pat Peppler named as interim head coach.

1977

Feb. 1.—Eddie LeBaron is named General Manager, while Rankin M. Smith, Jr., is named President of the Club. Feb. 3—Leeman Bennett named Falcon Head Coach. Nov. 27—Falcons limit Tampa Bay to only 78 yards in a 17-0 victory to establish a club record for fewest yards allowed in a single game. Dec.18—Falcons defeat New Orleans 35-7, thus limiting opponents to 129 points for the season, a modern-day record for a 14-game season.

1978

Apr. 3.—Ground broken for construction of new year-round training facility in Suwanee, Ga. Aug. 19—Falcons unveil new uniforms, which are currently worn by team. Oct. 15—Falcons record first ever shoutout in Atlanta-Fulton County Stadium with 14-0 defeat of Detroit. Oct. 30—Tim Mazzetti kicks five field goals to give Falcons 15-7 Monday Night victory over Los Angeles. Dec. 16—Falcons clinch first ever playoff berth when Chicago defeats Washington. Atlanta had beaten Redskins 20-17 previous week to move into playoff position. Dec. 24—Steve Bartkowski throws two touchdown passes in final eight minutes to spark 14-13 Atlanta victory over Philadelphia in NFC Wildcard Playoff Game. Dec. 30—Falcons lose closely-contested playoff contest 27-20 at Dallas after leading 20-13 at halftime.

1979 NFC Schedules

ATLANTA FALCONS

Sept 2-at New Oneans Sept. 10 - at Philadelphia (Mon.)

Sept 15-DENVER Sent 23 - at Detroit

Sept 30 - WASHINGTON Oct 7 - GREEN BAY Oct 14-at Oakland Oct 21-at San Francisco

Oct 29-SEATTLE (Mon) Nov 4-TAMPA BAY Nov 11-at New York Glants

Nov 19-at Los Angeles (Mon.) Nov 25 - NEW ORLEANS Dec. 2-at San Diego

Dec. 9-LOS ANGELES Dec 15- SAN FRANCISCO

CHICAGO BEARS

Sept Z-GREEN BAY Sept 9-MINNESOTA Sept 16-at Dallas Sept 23-at Miami Sept 30 - TAMPA BAY

Oct 7-at Buttalo Oct 14-NEW ENGLAND Oct 21-at Minnesota Oct 28-at San Francisco

Nov. 4 -- DETROIT Nov 11-LOS ANGELES Nov 18 - NEW YORK JETS Nov 22-at Detroit (Thanks.)

Dec 2-at Tampa Bay Dec 9-at Green Bay

Dec 16-ST LOUIS

DALLAS COWBOYS

Sept 2-at St. Louis Sept 9-at San Francisco Sept 16 - CHICAGO

Sept 24 - at Cleveland (Mon.) Sept 30 - CINCINNATI Oct 7- at Minnesota Oct 14-LOS ANGELES

Oct 21-ST LOUIS Oct 28 - at Pittsburgs Nov. 4 - at New York Grants Nov 12 - PHILADELPHIA (Mon.)

Nov 18 - at Washington Nov 22 - HOUSTON (Thanks) Dec 2-NEW YORK GIANTS

Dec. 8 - at Philadelphia (Sat.) Dec 16 - WASHINGTON

DETROIT LIONS

Sept 1-at Tampa Bay (Sat) Sept 9 - WASHINGTON Sept 16-at New York Jets Sept 23-ATLANTA

Sept 30 - MINNESOTA Oct. 7-at New England Oct 14-vs Green Bay (Milw) Oct. 21 - at New Orleans Oct 28-BUFFALO

Nov 4-at Chicago Nov 11-TAMPA BAY Nov 18 - at Minnesota Nov 22 - CHICAGO (Thanks) Dec. 2 - at Pteladelphia

Sept 2-ATLANTA

Dec 9-MIAMI Dec 15-GREEN BAY (Sat)

NEW ORLEANS SAINTS

Sept. 9-vs. Green Bay (Milw)

Sept 30 - NEW YORK GIANTS

Sept 16-PHILADELPHIA

Sept 23-al San Francisco

Oct 7-LOS ANGELES

Oct. 14 - at Tampa Bay

Oct 28 - at Washington

Nov 11-SAN FRANCISCO

Dec 3-OAKLAND (Mon.)

Oct 21-DETROIT

Nov 4-at Denver

Nov 18-at Seattle

Nov 25 - at Atlanta

Dec 9-SAN DIEGO

Dec. 16 -- at Los Angeles

GREEN BAY PACKERS

Sept 2-at Chicago Sept 9 - NEW ORLEANS (Milw.)

Sept. 16 - TAMPA BAY Sept 23- at Minnesota

Oct. 1-NEW ENGLAND (Mon.)

Oct 7-at Atlanta Oct 14 - DETROIT (Mile)

Oct 21-at Tampa Bay Oct 28 - at Marry

Nov 4-NEW YORK JETS Nov 11 - MINNESOTA (M/w)

Nov 18 - at Buffalo NOV 25 PHILADELPHIA Dec 2-at Washington

Dec 9-CHICAGO Dec. 15 - at Detroit (Sat)

NEW YORK GIANTS

Sept. 17 - at Wastungton (Mon.)

Sept 23-PHILADELPHIA

Sept. 30 - at New Orleans

Oct 14 - SAN FRANCISCO

Oct. 21 - at Kansas City

Oct. 28 - at Los Angeles

Sent 2 - at Phyladelphya

Sept 9-ST LOUIS

Oct. 7 - TAMPA BAY

Nov 4-DALLAS

Dec 2-at Dallas

Dec 9-at St Lovey

Dec 16-BALTIMORE

Nov 11-ATLANTA

Nov 16 - at Tampa Bay

Nov-25 - WASHINGTON

LOS ANGELES RAMS

Sept 2-OAKLAND Sept 6-at Denver (Thurs) Sept 16-SAN FRANCISCO

Sept 23-at Tampa Bay Sept 30-ST LOUIS Oct 7-at New Orleans Oct 14 - at Dallas

Oct 21-SAN DIEGO Oct 28-NEW YORK GIANTS Nov 4-at Seattle

Nov 11-at Chicago Nov 19 - ATLANTA (Mon.) Nov 25-at San Francisco

Dec. 2-MINNESOTA Dec 9-at Atlanta Dec. 16 - NEW ORLEANS

PHILADELPHIA EAGLES

Sept 2-NEW YORK GIANTS

Sept 10 - ATLANTA (Mon.)

Sept 23 - at New York Giants

Sept 16 - at New Orleans

Sept 30-PITTSBURGH

Oct. 21 - WASHINGTON

Nov. 12 - at Dallas (Mon.)

Oct. 7 - at Washington

Oct 14-at St Louis

Oct 28-at Cincinnati

Nov 4-CLEVELAND

Nov 18-ST LOUIS

Dec 2-DETROIT

New 25 - at Green Bay

Dec 8-DALLAS (Sat)

Dec 16-at Houston

MINNESOTA VIKINGS

Sept 2-SAN FRANCISCO Sept 9- at Chicago

Sept 16 - MIAMI Sept 23 - GREEN BAY Sept 30-at Detroit

Oct 7-DALLAS Oct 15-at New York Jets (Mon) Oct 21 - CHICAGO

Oct 28 - TAMPA BAY Nov 4 - at St Louis Nov 11 - vs. Green Bay (Milw.)

Nov 18-DETROIT Nov 25 - at Tampa Bay

Dec 9 - BUFFALO

Dec. 2 - at Los Angeles Dec 16-at New England

ST. LOUIS CARDINALS Sent 2-DALLAS Sept 9 - at New York Giants

Sent 16 - PITTSBURGH Sept 23 - WASHINGTON Sept 30-at Los Angeles Oct 7- at Houston

Oct 14-PHILADELPHIA Oct 21- at Dallas Oct 28 - CLEVELAND

Nov. 4 - MINNESOTA Nov 11 - at Washington Nov 18 - at Philadelphia

Nov. 25 - at Concessar. Dec 2 - SAN FRANCISCO Dec 9-NEW YORK GIANTS Dec. 16 - at Chicago

SAN FRANCISCO 49ers Sept 2-at Minnesota Sept 9-DALLAS

Sept 16-at Los Angeles Sept 23-NEW ORLEANS Sept 30-at San Diego Oct 7-SEATTLE

Oct 14-at New York Giants Oct. 21 - ATLANTA Oct 28-CHICAGO Nov. 4 - at Oakland Nov. 11 - at New Orleans Nov. 18 - DENVER

Nov 25-LOS ANGELES Dec 2-at St Louis Dec 9-TAMPA BAY Dec. 16-at Atlanta

TAMPA BAY BUCCANEERS WASHINGTON REDSKINS Sept 2-HOUSTON

Sept 1-DETROIT (Sat) Sept 9 - at Batimore

Sept. 16 - at Green Bay Sept. 23-LOS ANGELES Sent 30 - at Chicago

Oct. 7- at New York Giants Oct 14-NEW ORLEANS Oct 21 - GREEN BAY Oct. 28 - at Minnesota

Nov 4 - at Atlanta Nov 11-at Detroit Nov 18 - NEW YORK GIANTS

Dec 2-CHICAGO Dec. 9 - at San Francisco Dec 16-KANSAS CITY

Nov 25 - MINNESOTA

Sept 9- at Detroit

Sept 17-NEW YORK GIANTS (Mon.) Sept 23-at St. Louis

Sept 30 - at Atlanta Oct. 7-PHILADELPHIA

Oct 14 - at Cleveland Oct 21-at Philadelphia Oct 28-NEW ORLEANS Nov 4-at Pittsburgh

Nov 11-ST LOUIS Nov 18 - DALLAS Nov 25-at New York Guants Dec 2-GREEN BAY

Dec 9-CINCINNATI Dec 16-at Dallas



1979 AFC Schedules

BALTIMORE COLTS

Sept 2—at Kansas City Sept 9—TAMPA BAY Sept 15- at Cleveland Sept 23 - at Pittsburgh Sent 30 - BUFFALO

Oct 7-NEW YORK JETS Oct. 14-HOUSTON Oct. 21 - at Buffalo

Oct. 28-NEW ENGLAND Nov. 4 - CINCINNATI Nov 11-at Miami Nov 18-at New England

Nov 25-MIAMI Dec. 2-at New York Jets Dec 9 - KANSAS CITY Dec 16 - at New York Grants

DENVER BRONCOS

Sept. 2-CINCINNATI Sept 6-LOS ANGELES (Thurs) Sept 16-at Altanta Sept 23-SEATTLE Sept 30 - at Oakland

Oct 7 - SAN DIEGO Oct 14-at Kansas City Oct. 22 - at Pittsburgh (Mon.) Oct. 28-KANSAS CITY

Nov 4-NEW ORLEANS Nov. 11-NEW ENGLAND Nov 18 - at San Francisco Nov 25- OAKLAND

Dec. 2-at Buffalo Dec. 8 - at Seattle (Sat) Dec. 17 - at San Diego (Mon.)

BUFFALO BILLS Sept 2-MIAMI

Sept 9-CINCINNATI Sept 16-at San Diego Sept. 23-NEW YORK JETS

Sept. 30-at Baltimore Det 7-CHICAGO Oct 14-at Mami Oct. 21 - BALTIMORE Oct 28-at Detroit

Nov 4-NEW ENGLAND Nov 11-at New York Jets Nov 18-GREEN BAY Nov 25-at New England Dec 2-DENVER

Dec 9-at Minnesota Dec 16-at Pittsburgh

HOUSTON OILERS

Sept. 2-at Washington Sept. 9 - at Pittsburg! Sept 16-KANSAS CITY Sept. 23-at Cincinnati

Sept 30 - CLEVELAND Oct 7-ST LOUIS Oct 14-at Baltimore Oct. 21-at Seattle Oct 28-NEW YORK JETS

Nov. 5 - at Miami (Mon I Nov 11- OAKLAND Nov 18-CINCINNATI Nov 22-at Dallas (Thanks)

Dec 2-at Cleveland Dec 10-PITTSBURGH (Mon.) Dec. 16-PHILADELPHIA

Sept 3-PITTSBURGH (Mon) Sept. 9 - NEW YORK JETS Sept. 16- at Cincinnati Sept. 23 - SAN DIEGO Oct 1-at Green Bay (Mon.)

NEW ENGLAND PATRIOTS

Oct 7-DETROIT Oct 14 - at Chicago Oct. 21 - MIAMI Oct. 28 - at Baltimore

Nov. 4 - at Buffalo Nov. 11-at Denver Nov 18 - BALTIMORE Nov 25-BUFFALO

Nov 29- at Miami (Thurs) Dec. 9 - at New York Jets Dec 16-MINNESOTA

NEW YORK JETS

Sept 2-CLEVELAND Sept 9-at New England Sept 16-DETROIT Sept. 23-at Buffalo

Sept 30 - MIAMI Oct 7-at Baltimore Oct. 15 - MINNESOTA (Mon) Oct. 21-OAKLAND Oct 28-at Houston

Nov. 4-at Green Bay Nov. 11-BUFFALO Nov. 18 - at Chicago Nov 26-at Seattle (Mon.) Dec 2-BALTIMORE

Dec. 9-NEW ENGLAND Dec. 15-at Miami (Sat.)



CINCINNATI BENGALS

Sept 2-at Denver Sept. 9-at Buttalo Sept 16-NEW ENGLAND Sept 23-HOUSTON Sent 30 - # Dallas

Del 7-KANSAS CITY Oct 14-PITTSBURGH Oct. 21-at Cleveland Oct 28-PHILADELPHIA Nov 4-at Baltimore

Nov 11-SAN DIEGO Nov 18-at Houston Nov 25-ST LOUIS Dec. 2-at Pittsburgh

Dec. 9-at Washingt Dec 16-CLEVELAND

KANSAS CITY CHIEFS

Sept 2-BALTIMORE Sept. 9 -- CLEVELAND Sept 16-at Houston Sept 23-DAKLAND Sept 30-at Seattle Oct. 7- at Cincinnati Oct 14 - DENVER Oct 21-NEW YORK GIANTS Oct 28-at Denver Nov 4-SAN DIEGO Nov 11-PITTSBURGH Nov 18-at Oakland

Nov 25-at San Diego Dec 2-SEATTLE Dec 9-at Battimore Dec 16-at Tampa Bay

OAKLAND RAIDERS

Sept. 2-at Los Angeles Sept. 9 - al San Diego Sept 16-at Seattle Sept 23-at Kansas Cry Sept 30-DENVER Oct 6 - MIAMI (Mon.) Oct. 14-ATLANTA Oct 21-at New York Jets Oct 25-SAN DIEGO (Thurs.) Nov. 4 - SAN FRANCISCO Nov 11-al Houston Nov 18-KANSAS CITY Nov 25-at Denver Dec. 3-at New Orleans (Mon.) Dec 9-CLEVELAND Dec 16-SEATTLE

SAN DIEGO CHARGERS

Sept 2-at Seattle Sent 9-OAKLAND Sept 16-BUFFALO Sept 23-at New England Sept 30 - SAN FRANCISCO

Oct 7-at Denve Oct 14-SEATTLE Oct. 21 - at Los Angeles Oct 25-at Oakland (Thurs)

Nov 4-at Kansas City Nov. 11-at Cincinnati Nov 18-PITTSBURGH Nov 25-KANSAS CITY

Dec 2-ATLANTA Dec 9-at New Orleans Dec 17-DENVER (Mon.) CLEVELAND BROWNS

Sept 2-at New York Jets Sept 9-at Kansas City Sept 16-BALTIMORE Sept. 24 - DALLAS (Mon.) Sept 30-at Houston

Oct. 7-PITTSBURGH Oct 14-WASHINGTON Oct 21 - CINCINNATI Oct 28- at St. Louis Nov. 4-at Philadelphia Nov 11-SEATTLE Nov 18-MIAMI Nov 25 - at Pittsburgh

Dec 2-HOUSTON Dec 9-at Oakland Dec 16-at Cononnati

MIAMI DOLPHINS

Sept 2-at Buffalo Sept 9-SEATTLE Sept 16-at Minnesota Sept 23 - CHICAGO Sept 30-at New York Jets Oct. 8 - at Oakland (Mon.) Oct. 14 - BUFFALO Oct 21-at New England Oct. 28 - GREEN BAY Nov. 5-HOUSTON (Mon.) Nov 11-BALTIMORE Nov 18-at Cleveland Nov 25 - at Baltimore

Nov 29 - NEW ENGLAND (Thurs I Dec 9-at Detroit Dec 15-NEW YORK JETS (Sat.)

PITTSBURGH STEELERS Sept 3 - at New England (Mon.)

Sept 9-HOUSTON Sept 16-at St Louis Sept. 23 - BALTIMORE Sept. 30-at Philadephia Oct. 7 - at Cleveland Oct. 14 - at Cincinnati Oct 22-DENVER (Mon.)

Oct 28-DALLAS Nov. 4-WASHINGTON Nov. 11-at Kansas City Nov 18-at San Diego Nov. 25 -- CLEVELAND

Dec 2-CINCINNATI Dec. 10 - at Houston (Mon.) Dec 16-BUFFALO

SEATTLE SEAHAWKS

Sept 2-SAN DIEGO Sept. 9 - at Miami Sept 16-OAKLAND Sept 23-at Denver Sept 30 - KANSAS CITY Oct 7-at San Francisco Oct. 14 -- at San Diego Del 21-HOUSTON Oct 29-at Atlanta (Mon.) Nov 4-LOS ANGELES Nov. 11-at Cleveland Nov 18 - NEW ORLEANS Nov 26-NEW YORK JETS (Mon.)

Dec. 2-at Kansas City Dec 8-DENVER (Sat.) Dec. 15 - at Oakland

1978 NFL Standings

AMERICAN									NATIONAL						
	FOOTB	AL	LC	100	NFEF	REN	CE	FOOTBA	AL	LC	COL	NFEF	REN	CE	
					VISIO			EA	ST	ERM	I DI	VISION	1		
		W	L	T	Pct.	Pts.	OP		W	L	T	Pct.	Pts.	OP	
	New England	111	5	0	688	358	286	Dallas	12	4	0	750	384	208	
	Miami*	11	5	0	688	372	254	Philadelphia	. 9	7	0	563	270	250	
	N.Y. Jets	8	8	0	500	359	364	Washington	8	8	0	500	273	283	
	Buffalo	5	11	0	313	302	354	St. Louis	6	10	0	375	248	296	
	Baltimore	5	11	0	313	239	421	N Y Giants	6	10	0	375	264	298	
	CI	ENT	RAI	DI	VISIO			CE	NT	RAI	DI	VISION	1		
	-	w		T	Pct.	Pts.	OP		W	L	T	Pct.		OP	
	Pittsburgh	14	2	0	875	356	195	Minnesota	8	7	1	531	294	306	
	Houston*	10		0	625	283	298	Green Bay	8	7	1	531	249	269	
	Cleveland	8	8	0	500	334	356	Detroit	7	9	0	438	290	300	
	Cincinnati	4	12	0	.250	252	284	Chicago	7	9	0	438	253	274	
								Tampa Bay	5	11	0	313	241	259	
	w	EST	ERI	N DI	VISIO	N		WE	ST	ERI	N DI	VISIO	V		
		w	0.00	T	Pct.		OP		W	L	T	Pct.	Pts.	OP	
	Denver	10	6	0	625	282	198	Los Angeles	12	4	0	750	316	245	
	Oakland	9	7	0	563	311	283	Atlanta*	9	7	0	563	240	290	
	Seattle	9	7	0	563	345	358	New Orleans	7	9	0	438	281	298	
	San Diego	9	7	0	563	355	309	San Francisco	2	14	0	125	219	350	
	Kansas City		12	0	250	243	327								
*AFC Wild Card Qualifiers					*NFC Wild C	ard	Qu	alifie	ers						
	FIRST ROU	ND	PL	AYO	FFS										
	AFC							Houston 17, Miai	mi !	9. D	ece	mber 2	4 at N	Mami	
	NFC						Atl	anta 14, Philadelphia	13	. De	сеп	ber 24	at At	lanta	
	DIVISIONA	L PL	AY	OFF	S										
	AFC						Pitts	burgh 33, Denver 10	D	ecer	nbe	r 30 at	Pittsb	urgh	
						1	Houst	on 31, New England							
	NFC					ny		Dallas 27, Atlanta							
			_			Los A	ngele	34. Minnesota 10, E)ec	emt	er :	31 at Lo	os Ang	geles	
	CHAMPION	ISH	IP G	AM	ES		F	Pittsburgh 34, Housto	n s	j. Ja	nua	rv 7 at	Pittsb	urah	
								las 28. Los Angeles							
	SUPER BO		XIII			1		irgh (AFC) 35, Dallas	1)	FC)	31.	Janua	ry 21.	1979	
	AFC-NFC P	RO	во	WL		N	FC 13	AFC 7. January 29.				wl, Mia emorial			
								The second second					os Ang		

1979 Falcon Radio Network

For the fourth consecutive year, WGST will serve as the flagship station for the Atlanta Falcon Radio Network. This year's network is expected to be one of the largest in the history of the club, including more than 50 stations.

Doing the play-by-play will be announcer Bob Neal, and he will once again be assisted by former Falcon running back Harmon Wages for the

color commentary.

Below is a list of stations on the Falcons-WGST Radio Network for 1979. For information regarding the Falcon broadcasts in your area, consult your newspaper's listings or contact Arnold Katinsky, network coordinator, at (404) 231-0920.

1979 WGST/Atlanta Falcons Football Network

(as of July 15, 1979)

Market	Station Fre	equency	Market	Station Fre	equency
Atlanta	WGST	920	Moultrie	WMGA	1130
Albany	WALG	1590	Rome	WLAQ	1410
Americus	WISK	1319	Savannah	WTOC-AM	1290
Athens	WGAU	1340		WTOC-FM	94.1
	WNGC-FM	95.5	Springfield	WGEC-FM	103.9
Augusta	WGUS	1380	Sylvania	WSYL	1490
Bainbridge	WAZA	1360	Thomson	WTHO	1530
Blueridge	WPPL-FM	103.9	Toccoa	WNEG	630
Brunswick	WMOG	1490	Valdosta	WGAF	910
Carrollton	WBTR-FM	92.1	Vidalia	WTCQ-FM	97.7
Cartersville	WBHF	1450	Warner-Robins	WRBN-FM	101.7
Columbus	WRCG	1420	Waycross	WAYX	1230
Dalton	WTTI	1530	1000		
	WQMT-FM	99.3			
Eastman	WUFF	1260	Alabama		
Eatonton	WXPQ	1520	Birmingham	WCRT	1260
Ellijay	WLEJ	1560	Opelika	MJHO	1400
Fitzgerald	WBHB	1240	Florida		
Gainesville	WDUN	1240	Jacksonville	WJAX	930
Glennville	WKIG-FM	106.3	North Carolina		
Griffin	WKEU	1450	Charlotte	WSOC	930
Hawkinsville	WCEH-FM	103.9	South Carolina		
Jackson	WJGA-FM	92.1	Aiken	WLOW-AM	1300
Jesup	WLOP	1370		WLOW-FM	95.9
Louisville	WPEH	1420	Greenville	WMRB	1490
Macon	WMAZ-AM	940	Tennessee		
	WMAZ-FM	99.1	Chattanooga	WDXB	1490
Madison	WYTH	1250	Nashville	WSM	1260
Milledgeville	WMVG	1450			



Delta has the most nonstops to Los Angeles. Plus thru-jets to San Diego and nonstops to San Francisco.

Delta has the most Wide-Ride TriStars to Los Angeles. Also TriStars to San Diego and San Francisco.

Ask about big savings with Delta Night Coach and roundtrip Super Saver Fares.

See your friendly Travel Agent for full details on all Delta's fares and flight reservations. Or call Delta at 765-5000.

Delta is ready when you are[®]

The Official Airline of the Atlanta Falcons.