

# ADELTA HAS A LOT GOING FOR YOU TO LOS ANGELES & SAN FRANCISCO



Delta Nonstop to Los Angeles and San Francisco. Delta has nonstop flights to Los Angeles and San Francisco daily, plus a full schedule of other convenient flights to both cities throughout the day. And you can enjoy Wide-Ride comfort to Los Angeles and San Francisco aboard a luxurious Delta TriStar, with "living room" cabins eight feet high and nineteen feet wide. Delta has the most TriStars going to these California cities each day.

Fly Delta to the West.

Delta also flies to San Diego, Las Vegas, Phoenix, Reno, and other great Western cities. For flight information and reservations, call Delta at 765-5000 or see your Travel Agent. Delta and your Travel Agent accept American Express and other major general-purpose credit cards.



DELTA IS READY WHEN YOU ARE.®



## Preseason

| Aug. | 7  | Thur. | at Seattle   | 7:30 p.m. |
|------|----|-------|--------------|-----------|
| Aug. | 15 | Fri.  | PITTSBURGH   | 9:00 p.m. |
| Aug. | 23 | Sat.  | at San Diego | 6:00 p.m. |
| Aug. | 29 | Fri.  | BALTIMORE    | 8:30 p.m. |

## Regular Season

|       |    |      | negulai ocason   |            |
|-------|----|------|------------------|------------|
| Sept. | 7  | Sun. | at Minnesota     | 12:00 Noon |
| Sept. | 14 | Sun. | at New England   | 1:00 p.m.  |
| Sept. | 21 | Sun. | MIAMI            | 1:00 p.m.  |
| Sept. | 28 | Sun. | at San Francisco | 1:00 p.m.  |
| Oct.  | 5  | Sun. | DETROIT          | 1:00 p.m.  |
| Oct.  | 12 | Sun. | NEW YORK JETS    | 4:00 p.m.  |
| Oct.  | 19 | Sun. | at New Orleans   | 1:00 p.m.  |
| Oct.  | 26 | Sun. | LOS ANGELES      | 1:00 p.m.  |
| Nov.  | 2  | Sun. | at Buffalo       | 1:00 p.m.  |
| Nov.  | 9  | Sun. | at St. Louis     | 1:00 p.m.  |
| Nov.  | 16 | Sun. | NEW ORLEANS      | 1:00 p.m.  |
| Nov.  | 23 | Sun. | CHICAGO          | 1:00 p.m.  |
| Nov.  | 30 | Sun. | WASHINGTON       | 1:00 p.m.  |
| Dec.  | 7  | Sun. | at Philadelphia  | 1:00 p.m.  |
| Dec.  | 14 | Sun. | SAN FRANCISCO    | 1:00 p.m.  |
| Dec.  | 21 | Sun. | at Los Angeles   | 1:00 p.m.  |
|       |    |      |                  |            |

Home Games in capital letters. All times are local time.

## TICKET INFORMATION

For details on Falcon game tickets, call (404) 325-2667. Tickets to all Atlanta games are \$8 and \$12. The Falcon ticket office is located at 1739 Life of Georgia Tower.

## CONTENTS

| Club Directory<br>Front Office<br>Coaching Staff<br>How The Falcons Were | 3 6                                |
|--|------------------------------------|
| Built  | 12                                 |
| Players  |                                    |
| Veterans   | 14<br>48<br>53<br>58<br>60         |
| The Opponents  | 61                                 |
| Series Results Vs.<br>'80 Opponents                                      | 69                                 |
| 1979<br>In Review<br>Statistics  | 71<br>80                           |
|  | 84<br>86<br>89<br>91<br>106<br>109 |
| Miscellaneous Stadium Information New Training Site 1980 Schedules       | 54<br>114<br>116                   |
| 7-2  |                                    |



## DIRECTORY

| Chairman of the Board. Rankin M. Smith, Sr.   |
|---|
| President Rankin M. Smith, Jr.                |
| General Manager Eddie LeBaron                 |
| Treasurer Jim Hay                             |
| Assistant General Manager and                 |
| Director of Administration Curt Mosher        |
| Administrative Assistant Taylor Smith         |
| Director of Player Personnel Tom Braatz       |
| Pro Scout Bill Jobko                          |
| College Scouts Bob Riggle, Jon Jelacic,       |
| Bill Striegel, Bob Cegelski                   |
| Director of Public Relations . Charlie Dayton |
| (Home 475-4889)                               |
| Public Relations Carol Henderson              |
| Ticket Manager Bill Brokaw                    |
| Assistant Ticket Manager Ken Grantham         |
|   |
| Trainer Jerry Rhea                            |
| Assistant Trainer                             |
| Equipment Manager Whitey Zimmerman            |
| Assistant Equipment                           |
| Manager, Horace Daniel                        |
| Film Director                                 |
| Entertainment Director John Demos             |
| Cheerleader Director Cynthla Hicks            |
| COACHING STAFF                                |

## COACHING STAFF

| Head Coach Leeman Bennett              |
|--|
| Defensive Co-ordinator Jerry Glanville |
| Offensive Backs John North             |
| Receivers Jimmy Raye                   |
| Linebackers Doug Shively               |
| Defensive Line Jim Stanley             |
| Offensive Line Bill Walsh              |
| Quarterbacks Dick Wood                 |
| Administrative Assistant to Head       |
| Coach Mike McDonnell                   |

# RANKIN M. SMITH, Chairman of the Board

Rankin Smith has proven he wants Atlanta and the Southeast to have a football winner.

First, he found people that he could rely on such as General Manager Eddie LeBaron and Leeman Bennett.

Next, he gave them the tools in the form of the Falcon Training Complex, regarded by most observers as the finest practice facility in the entire National Football League.

His football interests extend back to his childhood when he played the game at Bolles Academy in Jacksonville, Fla., before going to the University of Georgia, where he was one of the Bulldogs' biggest boosters. However, any thoughts of playing football at Georgia were forgotten with World War II as Smith spent the war years as an Air Force combat pilot in the Western Pacific.

His business career began as a debit agent in Hot Springs, Ark., for the Life Insurance Company of Georgia, and he eventually moved all the way to the presidency of the company.



His dream of becoming a part of the National Football League became a reality on June 30, 1965 when he was awarded the Atlanta franchise for \$8.5 million. Since that time, the Falcons have been foremost in his interests although his active role in the organization is not what it once was.

Finally, Smith wants a championship for the people of Atlanta.

"We owe it to our fans to play winning football, and hopefully, give them a championship," says Smith. "No fans in football deserve that more. That knowledge is now—and will continue to be—foremost in the minds of everyone connected with our organization."

Just as Smith has strong feelings for his Falcons, he has equally strong feelings for his city.

"I love the City and the State of Georgia," says Smith "I have tried to do what I can to help the institutions of our area."

Smith has been most generous with gifts to Atlanta institutions such as the Atlanta Symphony Orchestra, Fernbank Science Center, and local institutions of higher learning.

His pride for his family is reflected in the corporate name of the Falcons—The Five Smiths, Inc.—is in honor of his children: Rankin, Jr., 32, President of the Falcons; Mrs. Donald (Carroll Christine) Walraven, 31; Mrs. John O. (Dorothy Ann) Knox, 28; Taylor, 27, Administrative Assistant with the Falcons; and Nancy Karen, 22. There is also a new generation of which Smith is very proud, and that's his four grandchildren, John O. and Bryan Knox, ages 9 and 7, respectively, Caroline Smith, two years old, and Ryan Smith, 18 months. Smith is married to the former Charlotte Topping.

# RANKIN M. SMITH, JR., President



The era of Rankin Smith, Jr. as President of the Atlanta Falcons has been one of progress and stability. Now in his fourth year as President, Smith has overseen dramatic physical improvements as well as some high water marks in the club's history.

Since he assumed leadership of the club, the team has moved from the city-county owned Fulton Stadium offices to a new year round training complex, described by many people as the finest in the National Football League. The Falcons have made their only playoff appearance during his tenure.

Most recently the club moved its entire film operation under the club's umbrella, a progressive move for NFL teams. "It is something that appears insignificant from the outside, but it's another tool which provides us with a better opportunity of winning," comments Smith.

For Smith, the progress made by the Falcons in recent years is a dream come true. He has

worked in almost every capacity in the organization since beginning as a teenager at the club's inception in 1966.

It was his recommendation, along with Director of Personnel Tom Braatz, that supplied a list of available candidates for the vacant General Manager position in 1977. The list was headed by the name of Eddie LeBaron.

It was the first of many positive moves implemented by Smith, whose early football experience included playing as well as the administrative side. His playing experience came during high school when he played on two state championship finalist teams while at Lovett High School.

"Comparatively speaking, it was not a large playing background," says Smith. "However, it helped me learn the significance of instilling discipline and coaching."

"Much of success comes from the top," he continues. "The players need to have confidence in what is happening in the front office."

Smith attended the University of Georgia where he majored in business. Upon graduation he was employed by the Life of Georgia Insurance company. For the Falcons, his duties have included directing the program advertising sales, assisting in the bookkeeping and finance operation, working in the ticket office, and handling team travel.

"I feel that I know about football and the National Football League after spending half of my life in various capacities," says the 32-year old Smith.

"Our challenge remains the same as it has always been," says Smith. "We want to bring a championship to Atlanta and the Southeast. Our fans have been tremendous over the years."

Smith is married to the former Rebecca Robinson and they reside in Atlanta. The Smiths are the proud parents of a daughter, Caroline, two years old.

# EDDIE LEBARON, General Manager

The experienced hand of General Manager Eddie LeBaron gives direction to the Falcon organization for the fourth consecutive year. Certainly, his reputation as a leader grows daily for the man who was dubbed "the Little General" during his playing days.

With little fanfare, LeBaron has excelled in every endeavor. His most recent honors include his selection into the Collegiate Football Hall of Fame last February and his appointment to the prestigious NFL Competition Committee. Through each honor, LeBaron has maintained his quiet, professional manner.

Challenges started early for the California native when he was rejected by most major colleges on account of his 5-5, 135 pound frame. However, LeBaron was given an opportunity at College of the Pacific and responded by earning Little All-American honors three consecutive years and guiding the Tigers to an unbeaten 1948 season. LeBaron capped his collegiate career by quarterbacking the College All-stars to an upset victory over the NFL Champion Philadelphia Eagles.



During his college career, the first season of which was spent under the legendary Alonzo Stagg, LeBaron guided Pacific to a three year record of 28-2-3. He will be inducted into the College Hall of Fame in December.

Once again, LeBaron was regarded as too small when it came time for professional football, but when he retired in 1962 LeBaron had amassed 13,330 yards passing in an eleven year career. Most of that time was spent with the Washington Redskins, who honored LeBaron as the club's alumnus of the year in 1979, but he's also remembered as the man Tom Landry picked as his first quarterback for the expansion Dallas Cowbovs franchise in 1960.

As impressive as his professional career developed, it could have been even more noteworthy had he not missed several years in order to serve in the Korean Conflict as a U.S. Marine officer. During the Korean Conflict LeBaron was honored on several occasions with medals for bravery.

While playing football, LeBaron continued to work on his law degree from George Washington University and opened a practice in Reno. Nev., at the conclusion of his career. Later he moved to Las Vegas, but during his 14 years as a lawyer, he always kept a hand in football.

Today he is playing for higher stakes, but the enthusiasm remains just as high as ever.

"It's hard to succeed in a job or profession if you lack enthusiasm," says LeBaron, "Successful people are doing what they enjoy, and I have always had a love for the game of football."

LeBaron and his wife, Doralee, have three sons, Edward Wayne III, 25, William, 24, and Richard, 13.

# LEEMAN BENNETT, Head Coach



Head Coach Leeman Bennett enters his fourth season with the Falcons with many accomplishments already to his credit. His first Falcon squad established a 14-game NFL record for fewest points allowed, limiting the opposition to just 129 points during the 1977 season.

During his second season, the Falcons compiled a 9-7 record and made the first playoff appearance in the club's history, advancing to the second round.

Last year was not so kind to Bennett or the Falcons as Atlanta slipped to a 6-10 mark, but the victories included wins over playoff bound Philadelphia, Tampa Bay, and San Diego.

Despite the disappointment, Bennett's enthusiasm and optimism has not wavered as the Falcons enter the 1980's.

Bennett's three year record is 22-24 in regular season play and 1-1 in post season competi-

tion, leaving him behind only Norm Van Brocklin's 37 coaching victories as head coach. During his head coaching career he has been recognized as the National Football Conference Coach of the Year by United Press International and the prestigious Kansas City 101 Club after guiding the Falcons to a 7-7 record in 1977. The 1978 season saw him selected the NFC Coach of the year by the Football News.

Prior to his first head coaching assignment, Bennett spent seven years as an assistant coach, beginning as offensive backfield coach in St. Louis in 1970. After two years with the Cardinals, he moved to Detroit in 1972 for a year, but left the Lions when close friend Chuck Knox was named head coach at Los Angeles.

Bennett spent four years as Rams receivers coach under Knox, and the Rams won the NFC Western Division during each of those seasons.

However, Knox is only one of the coaches who have influenced Bennett's coaching philosophy. His college coach, Blanton Collier, also helped mold his thinking during his years as a quarterback and defensive back for the Kentucky Wildcats from 1958-60. His coaching career began after graduation as a graduate assistant at Kentucky, but was interrupted temporarily by a two year Army stint in 1963-64.

Bennett returned to Kentucky as a full time assistant in 1965, moved to the University of Pittsburgh in 1966, spent two years at University of Cincinnati (1967-68), and completed his college apprenticeship at the U.S. Naval Academy in 1969 before joining the professional ranks.

"I have learned that the consistent winners in this league are the teams which have remained consistent in leadership." says Bennett. "A coach has to be consistent in the way he treats his players and the way he reacts to things."

Bennett is married to the former Patricia Parrott and they have two sons, Paul. 14, and Greg. 11.







North



Raye



Shively

# **Assistant Coaches**

Jerry Glanville, Defensive Coordinator and Secondary

Jerry Glanville enters his fourth season with the Falcons as the club's defensive secondary coach and his second year as defensive co-ordinator. During that time the Falcons have earned a reputation as one of the hardest hitting units in professional football while setting club and league records. The 1977 defensive unit limited opponents to a NFL record setting 129 points while setting a club record of 26 interceptions. A Detroit native, Glanville played guard and linebacker at Northern Michigan from 1961-63. His first college coaching assignment was also at Northern Michigan (1966) and the following year he moved to Western Kentucky (1967). In 1968, Glanville began a six year tenure at Georgia Tech in which the Yellow Jackets made three bowl appearances. He moved to professional football as a member of the Detroit Lions' staff and remained there until joining the Falcons. Glanville, 38, is married and he and his wife, Brenda, reside in North Atlanta.

# John North, Offensive Backfield

Veteran coach John North did an excellent job last season with the young corps of Falcon running backs and is beginning his 16th season of NFL coaching. A native of Gilliam, La., North attended Vanderbilt University, finishing in 1947. From there North moved to the professional ranks where he played three seasons with the Baltimore Colts (1947-50). He began his coaching career with Tennessee Tech (1954-55) and moved to Kentucky in 1956. During his six-year tenure with the Wildcats, North's players included current Falcon head coach Leeman Bennett and Atlanta assistant Doug Shively. North spent three years at Louisiana State (1962-64) before moving to the National Football League as an assistant at Detroit in 1965. In 1973 North moved to New Orleans as head coach of the Saints where he remained until 1975. After serving as a scout in 1976, North joined the Falcons in 1977. He and his wife Dell, have two children and two grandchildren.

Jimmy Raye, Receivers

Jimmy Raye begins his first year with the Falcons as receiver coach. The 34-year old Raye comes to Atlanta from Detroit, where he tutored the Lions' offensive backs for two seasons. He began his professional coaching career at San Francisco in 1977. Prior to pro coaching, Raye spent five seasons as







Walsh



Wood



McDonnell

a college assistant, first at his alma mater Michigan State and later at the University of Wyoming (1976). Raye began his coaching career after a successful playing career. While quarterback at Michigan State, the Fayetteville, N.C., native guided the Spartans to two Big Ten championships and national title. He was the Spartan quarterback in the widely heralded 10-10 tie with Notre Dame in 1966. Raye followed his college career with a professional stint as a defensive back for the Los Angeles Rams and Philadelphia Eagles before turning to coaching. Jimmy and his wife, Edwena, are the parents of two children, Robin, 13, and Jimmy III, 11.

# Doug Shively, Linebackers

The Falcon linebackers are once again in the capable hands of assistant coach Doug Shively, who is in his fourth year with the club. A Lexington, Ky., native, Shively is the son of former Kentucky Director of Athletics Bernie Shively and remained in his hometown to attend UK. While playing end for the Wildcats, Shively was a roommate and teammate of current Falcon head coach Leeman Bennett. After his playing career, Shively went to Virginia Tech in 1961 as an assistant coach and remained with the Gobblers until 1966. He returned to Kentucky in 1967 and remained with the Wildcats until 1970 when he joined head coach Hootie Ingram at Clemson. His last season as a college assistant was at North Carolina under Bill Dooley in 1973 before moving to the National Football League as a member of the New Orleans Saints staff under his former college coach John North. Shively remained with the Saints under Hank Stram before coming to Atlanta in 1977. He and wife, Patsy, have three children, Chip, 18, David, 17, and Kelly, 14.

# Jim Stanley, Defensive Line

Stanley comes to the Falcons this season after doing an excellent job with the New York Giant defensive line a year ago. Prior to the Giants, Stanley served six seasons as head coach at Oklahoma State University and led the Cowboys to their best record since joining Big Eight Conference two decades ago. Included in Stanley's accomplishments were two bowl victories, the 1974 Fiesta Bowl and the 1976 Tangerine Bowl. The 1976 team was co-champion of the Big Eight and compiled an overall 9-3 record. Stanley has served under capable head coaches throughout his career, beginning as a player under Paul "Bear" Bryant at Texas A&M 1955-57. He began his coaching career in 1959 at Amarillo High School and moved to Southern Methodist as an assistant in 1961. The next stop was Texas-El









Braatz

Jobko

Jelacic

Rigale

Paso in 1962 and the following season he began his association with Oklahoma State as Defensive Coordinator until 1968. In 1969 he moved to the Naval Academy as defensive coordinator. Then followed a one year stint with the Winnepeg Bombers of the CFL before returning of Oklahoma State in 1972. The Dunham, Ky., native is married to the former Sylvia Sullivan and they have four children, Rhonda, 23; Mark, 21; Starlyn, 18; and Matthew, 12.

## Bill Walsh, Offensive Line

Walsh is the veteran of the Falcon coaching staff, beginning his sixth season in Atlanta. The Philipsburg, N.J., native came to the Falcons as an assistant under Marion Campbell in 1975, and was the only former assistant retained when head coach Leeman Bennett assumed duties in 1977. In his 20 years as an NFL assistant coach, Walsh has worked for only one other team, the Kansas City Chiefs. While with the Chiefs Walsh worked with two Super Bowl teams, losing to the Green Bay Packers in 1967 and winning over the Minnesota Vikings in 1970. The heart of those championship Chief squads was the offensive line, headed by Ed Budde, Jim Tyrer, and Jack Rudnay, and molded by Walsh, Prior to joining the Chiefs, Walsh spent five years as a college assistant, first at his alma mater of Notre Dame (1955-58) and one other season at Kansas State (1959). Walsh enjoyed a successful playing career as an All-American college center at Notre Dame and a twotime All-Pro during his six year career with the Pittsburgh Steelers. Bill and his wife, Shirley, have six children: Mrs. Al (Sharon) Trivillinai, 31; Patricia, 29; Cheryl, 23; Mike, 22; Kelly, 19; and Christine, 14.

## Dick Wood, Quarterbacks

Steve Bartkowski, Ken Stabler and Archie Manning are just three of the quarterbacks that Dick Wood has effectively tutored during his decade in the National Football League. As Wood begins his third year with the Falcons, he possesses a wealth of quarterback experience, both as a player and coach. His playing career began at Auburn University where he guided the War Eagles to an undefeated season in 1957. Upon graduation in 1960, Wood was drafted by the Baltimore Colts and served two years as an understudy to John Unitas. His other professional playing stops were San Diego (1962), Denver (1962), the New York Jets (1963-64), Oakland (1965), and Miami (1966). After his playing days, the Lanett, Ala. native, moved to Georgia as an assistant and later to Mississippi (1971-73). On the professional level, Wood has coached at Oakland (1969-70), Cleveland (1974), and







Striegel

New Orleans (1976-77) as well as Atlanta. Dick and his wife, Peggy, have two children, Bart, 22, and Rhonda, 19.

## Mike McDonnell, Administrative Ass't to Head Coach

No member of the Falcon coaching staff knows or anticipates the needs of head coach Leeman Bennett better than his right hand man. Mike McDonnell. McDonnell worked with Bennett when the latter was an assistant with the Rams, and came to Atlanta with the Falcon head coach in 1977. In addition to helping Bennett with an array of administrative duties, McDonnell oversees the Falcons offseason weight training program. The Danville, III. native played college football at Drake University and later worked as a graduate assistant under Woody Hayes at Ohio State after graduating in 1974. While at Ohio State he received a Masters degree in athletic administration. In 1976 he joined the Rams to oversee special assignments for the club before moving to Atlanta in 1977.

# Tom Braatz, Director of Player Personnel

The drafting success of the Falcons in recent years can be traced to Director of Player Personnel Tom Braatz, whose watchful eye has resulted in excellent upper middle round selections such as William Andrews and Lynn Cain as well as solid number one choices as Don Smith and Mike Kenn. Given total freedom in recent years, Braatz has overseen several solid draft selections by the Falcons. Tom came to the Falcons in 1966, beginning as a personnel scout and assuming the director of player personnel duties two years later. Braatz also enjoyed an extensive playing career in the league after playing collegiately at Marquette University. He played with both the Washington Redskins and Dallas Cowboys and was a teammate of Falcon General Manager Eddie LeBaron at both stops. After a brief time as an arms demonstrator for the Ithica, N.Y. Gun Co. upon retirement in 1961, he returned to the NFL. He and his wife, Jeri, have two sons, Tommy, 18, and Jon, 13.

Serving as scouts under Braatz are Bill Jobko, a former Falcon player who oversees the club's pro scouting operation; Jon Jelacic, a former Oakland player and scout since 1968; Bob Riggle, whose Atlanta career was cut short by a knee injury and a scout since 1971; Bill Striegel, who joined the Falcons from United Scouting in 1978; and Bob Cegelski, who came to Atlanta in 1979.







Zimmerman

Daniel

Shoop

## Jerry Rhea, Trainer

The respect Jerry Rhea has among his peers was documented last year when he was selected as the Professional Trainer of the Year by the National Athletic Trainers Association. The well deserved award reflects the competent job that Rhea has done with the Falcons for the past 10 years since coming to Atlanta from Los Angeles, where he served as assistant trainer for the Rams. A native of Ennis, Texas, Rhea attended Texas A&M before beginning his career at Ennis High School in Ennis, Texas, During the past few years. Rhea has been an active lecturer at training seminars throughout the nation, and it was his efforts that spurred the drive for Licensure of all trainers in the state of Georgia. In addition to his regular season duties, Rhea oversees the team's off-season rehabilitation program. He and his wife, Beverly, have one son, John, 21. Rhea is assisted for the fifth consecutive season by former Furman University head trainer Jay Shoop, 32. Shoop attended East Tennessee State University, where he began his training career, and worked in summer camps of the Detroit Tigers as well as the Falcons before going to Furman. He and his wife, Anne, have a daughter, Farrah, three, and a son, James Lynn, one.

# Whitey Zimmerman, Equipment Manager

No member of the Falcon organization has seen more than equipment manager, Whitey Zimmerman, whose tenure is the longest of any club employee. Zimmerman has served with the Falcons since its inception in 1966, when he left his native St. Louis and the Football Cardinals. During his years with the Falcons he has overseen training camp, handled travel, as well as maintaining the club's heavy financial investment in equipment and uniforms. The responsibility leads to many long hours during the season for Zimmerman, who is often the first member to arrive at the Falcon complex each day and many times the last to leave. Zimmerman was born July 25, 1929 in St. Louis, Mo., and he and his wife, Shelia, have five children: Jerry, 27; Terri, 22; Larry, 19; Gregg, 15; and Scott, 12. Assisting Zimmerman for the 14th consecutive year is Horace Daniel. The native Atlantan was born May 7, 1938. He and his wife, Shirley, have two children, Kim 13, and Kennon 11.

# How The 1980 Falcons Were Built

| Year            |                            | Draft   | Trades                                  | Free Agents  |
|-----------------|----------------------------|---|---|--|
| 1969<br>(6-8)   | С                          | Jeff Van Note (11)  |   |  |
| 1970<br>(4-8-2) |                            |   |   | DT Mike Lewis  |
| 1971<br>(7-6-1) |                            |   |   |  |
| 1972<br>(7-7)   | DB                         | Ray Easterling (9)  |   | P John James   |
| 1973<br>(9-5)   |                            |   |   | DB Rolland Lawrence  |
| 1974<br>(3-11)  | C                          | Paul Ryczek (10)  | RB Haskel Stanback<br>(from Cincinnati) | DB Rick Byas   |
| 1975<br>(4-10)  | LB                         | Steve Bartkowski (1)<br>Fulton Kuykendall (6)<br>Jeff Merrow (11)*  | WR Wallace Francis<br>(from Buffalo)    | WR Alfred Jenkins  |
| 1976<br>(4-10)  | DB                         | Bubba Bean (1)<br>Dave Scott (3)<br>Frank Reed (8)*<br>Phil McKinnely (9)   |   | LB Dewey McClain<br>DE Jeff Yeates%  |
| 1977<br>(7-7)   | DT<br>G<br>DE              | Warren Bryant (1A)<br>Wilson Faumuina (1B)<br>R. C. Thielemann (2)<br>Edgar Fields (3)<br>Billy Ryckman (10)                                |   | OB June Jones<br>DB Tom Moriarty<br>LB Robert Pennywell<br>LB Ron McCartney #                                    |
| 1978<br>(9-7)   | LB<br>WR<br>WR<br>TE<br>DB | Mike Kenn (1)<br>Brian Cabral (4)<br>Dennis Pearson (5)<br>Alfred Jackson (7)<br>James Wright (7B)<br>Tom Pridemore (9)<br>Ray Strong (10B) |   | K Tim Mazzetti<br>DB Bob Glazebrook<br>TE Lewis Gilbert*   |
| 1979<br>(6-10)  | G<br>RB<br>RB<br>RB<br>DT  | Don Smith (1) Pat Howell (2) James Mayberry (3A) William Andrews (3B) Lynn Cain (4A)* Mike Zele (5) Mike Moroski (6)                        |   | C Chuck Correal<br>LB Tony Daykin'<br>QB Larry Fortner<br>CB Jerome King'<br>TE Russ Mikeska<br>LB Joel Williams |

<sup>\*</sup>Injured reserve at conclusion of 1979 season #Waivers from Los Angeles %Waivers from Buffalo





# William Andrews

**RUNNING BACK** HT: 6-0 WT: 200

2nd YEAR BORN: 12/25/55

OBTAINED: Draft, 3A round, 1979

PRO: Regarded by many observers as the drafting "coup" of last year, emerging from a third round draft selection to All-Rookie status. Had been chosen primarily for blocking ability, but powerful running style evident immediately in club record 167-yard

AUBURN

debut (3rd best debut in NFL history) against New Orleans. Became only third player in league history to gain 100 yards in first two games with 124yard effort against Philadelphia. Finished year with 1,023 yards to become Falcon single season rushing leader and only 12th player in NFL history to reach 1,000 yard plateau during rookie season. 4.3 yards per attempt narrowly missed club single season rushing record of 4.4 yards per try. Three 100 yard games tied another club mark (3) for most 100-yard games in single season. Accomplishments even more impressive with long run of 23 yards for the season (vs. New Orleans in season opener). Missed one game (Oakland) due to knee injury suffered against Green Bay, but still carried 239 times. Also exceeded expectations as a pass receiver, catching 38 passes after only catching seven passes during entire college career. "I feel like the guy who buys a Cadillac and discovers that he gets 25 miles a gallon," says Bennett of Andrews. "I came to camp just wanting to make the team," says Andrews "However, early in practice I realized that I was as good as the other guy." Games 1979 (15).

COLLEGE: Injuries hampered collegiate career after brilliant prep career at Thomasville, Ga. where he rushed for 4,339 yards and 61 touchdowns. Best season was junior year when he gained 635 yards, including 142 yards in 25 carries in upset win over Georgia. Averaged 5.1 yards per carry as senior. but only carried 72 times.

PERSONAL: Marriage and education were the highlights of Andrews' offseason. Marriage to high school sweetheart followed the season and William then returned to Auburn to complete work on his distributive education degree, Born: Thomasville, Ga. Residence: Atlanta, Ga. Married (Lydia), one son.

## ANDREWS' PRO RECORD

|              | 1    | RUSHING |      |      |    | PASS RECEIVING |      |      |    |    |  |  |
|--------------|------|---------|------|------|----|----------------|------|------|----|----|--|--|
| Year Club    | Att. | Yds.    | Avg. | Long | TD | No             | Yds. | Avg. | LG | TD |  |  |
| 1979 Atlanta | 239  | 1023    | 4.3  | 23   | 3  | 38             | 306  | 6.1  | 34 | 2  |  |  |
| TOTALS       | 239  | 1023    | 4.3  | 23   | 3  | 38             | 306  | 8.1  | 34 | .2 |  |  |

## - ANDREWS SINGLE GAME HIGHS

Yards Rushing - 167 (9-2-79 vs. NO) Rushing Attempts - 30 (9-2-79 vs. NO) Langest Run - 23 (9-2-79 vs. NO)

Receptions-6 (10-21-79 vs. San Francisco) Yards Receiving - 50 (12-16-79 vs. San Francisco) Longest Reception-34 (9-23-79 vs. Detroit) TD Rushing = 1 (3, last time, 11-25-79 vs. NO) TD Receiving = 1 (2, last time, 12-2-79 vs. San Diego)

# Steve Bartkowski • 10

 QUARTERBACK
 • CALIFORNIA
 • 6th YEAR

 HT: 6-4
 • WT: 213
 • BORN: 11/12/52

OBTAINED: Draft, 1st round, 1975

PRO: Second consecutive healthy season resulted in steady statistical improvement with personal highs and team records for most yards passing (2,502), touchdown passes (17), completions (203), and attempts (379). Also set single game passing yardage



record twice, throwing for 312 yards in season opener at New Orleans and later passing for 326 yards against Denver. Enjoyed brilliant performance in 28-26 upset of San Diego with a 17 of 30 passing performance for 225 yards, including six-yard game winning toss with 20 seconds remaining. Missed two games (Los Angeles, away, & New Orleans, home) with bruised ribs. Pass completion percentage also increased for third straight year, reaching 53.6%. Enters season with 8,126 yards passing, only 363 yards shy of Bob Berry's career club record of 8,489 and just 10 touchdown passes shy of Berry's career record of 57. "I think Bart's progress is evident if you chart his year to year performance," says Bennett. "In tight games at New Orleans and San Diego, he was great." Four times during 1978 playoff season, had game winning or game-tying passes on final possession. Prior to '78 season, had missed 21 of possible 42 games (missed three games with elbow injury as a rookle in '76, last nine games of '76 with knee injury. first seven games of '77 with another injury to right knee). Benched first three games of '78 before winning starting job from June Jones and compiled 9-5 record as starter, Quarterbacked all of Falcon victories in '79, Passed for 1,662 yards as a rookie, earning Bert Bell Memorial Trophy as offensive rookie of the year as well as the Sporting News Rookie of the Year. Games: 1975 (11), 1976 (5), 1977 (8), 1979 (14).

**COLLEGE:** After making a choice between football and baseball, threw for 2,580 yards and 12 touchdowns as a senior at Cal, prompting the Falcons to draft him as the first player selected in the 1975 selection. Atlanta obtained the right to draft him by trading tackle George Kunz to Baltimore.

PERSONAL: Rehabilitation dominated offseason time after a January knee injury while playing basketball. Father, Roman, played minor league baseball, and Bart also enjoyed outstanding baseball career at Cal before turning to football. Born: Des Moines, Iowa. Residence: Atlanta, Ga. Married (Sandi).

#### BARTKOWSKI'S PRO RECORD

|      |         |       | PASS  |       |      | Avg. |      |     | RUSHING |      |      |      |    |
|------|---------|-------|-------|-------|------|------|------|-----|---------|------|------|------|----|
| Year | Club    | Att.  | Comp. | Yds.  | Pct. | Int. | gain | TD  | Att.    | Yds. | Avg. | Long | TD |
| 1975 | Atlanta | . 255 | 115   | 1662  | 45.1 | 15   | 6.5  | 13: | 14      | 15   | 1.1  | 5    | 2  |
| 1976 | Atlanta | 120   | 57    | 677   | 47.5 | 9    | 5.5  | 2   | 8       | -10  | -1.3 | 2    | 1  |
| 1977 | Atlanta | 136   | 64    | 796   | 47.1 | 13   | 5:8  | 5   | 18      | 13   | 0.7  | 8    | 0  |
| 1978 | Atlanta | 369   | 187   | 2489  | 50.7 | 18   | 6.7  | 10  | 33      | 57   | 1.7  | 8    | 2  |
| 1979 | Atlanta | 379   | 203   | 2502  | 53.6 | 20   | 6.6  | 17  | 1.4     | 35   | 2.5  | 18   | 2  |
| TOTA | LS      | 1259  | 626   | 8.126 | 49.7 | 75   | 6.5  | 47  | 87      | 110  | 1.3  | 18.  | 7  |

#### PLAYOFF RECORD

 PASSING
 RUSHING

 Year Club
 Att.
 Comp.
 Yds.
 Pct.
 Int.
 AG
 TD
 Att.
 Yds.
 Avg.
 Long TD

 1978
 Allanta
 55
 26
 338
 47.3
 5
 6.1
 3
 2
 3
 1.5
 3
 0

#### RARTKOWSKI'S SINGLE GAME CAREER HIGHS

Pass Attempts —43 (11-26-78 vs. New Orleans) Completions—23 (11-26-78 vs. New Orleans) Yards—326 (9-16-79 vs. Denver) Percentage 75.0 (10-22-78 vs. San Francisco) Longest Completion—73t (12-11-77 vs. Los Angeles) TD Passes—3 ( 9-2-79 vs. New Orleans; 12-7-75 vs. Washington, 12-2-79 vs. San Diego) Interceptions—4 (12-4-77 vs. New England) Times Sacked—8 (12-4-77 vs. New England)



# Bubba Bean • 44

RUNNING BACK • TEXAS A&M • 4th YEAR HT: 5-11 • WT: 195 • BORN: 1/26/54

OBTAINED: Draft, 1st round, 1976

PRO: Has flashed brilliance but injuries have kept him on sidelines too often to fulfill promise. Carried less than 100 times last season, but averaged 4.5 yards per attempt. Highlights included 104 yard effort against Los Angeles before being sidelined with a

knee injury that kept him out of next four games. Also had a 60 yard touchdown run against Tampa Bay to clinch Falcon victory. Came in professional ranks in impressive fashion, taking a 50-yard touchdown pass in first NFL game. Two games later gained 98 yards against Detroit, but was benched after five games upon 1976 midseason coaching change. Preseason knee injury kept him out of the entire 1977 season. Best year came in 1978 playoff drive with career high 707 yards. Started '79 strong with 65 yards in opener at New Orleans, but later beaten out by Cain for starting position. Regained position when Cain injured, but gave way to Haskel Stanback after knee injury in LA. 1,528 yards for career is sixth best on Falcon rushing list, only 84 yards less than Junior Coffey's fifth place total. Games: 1976 (14), 1977 (0, injured Reserve), 1978 (15), 1979 (11).

COLLEGE: Bean was a four-year starter for Texas A&M, gaining 2,846 yards during his career. Obtained B.S. in Industrial Engineering.

PERSONAL: Bean annually returns to native Kirbyville, Tex., working as a builder of custom designed homes during the offseason. Born: Kirbyville, Tex. Residence: Kirbyville, Tex. Married (Kathy), two children (Nicki, Jerrett).

|              |       |         | BEAN' | SPROR | ECORD          |     |      |      |      |    |  |
|--------------|-------|---------|-------|-------|----------------|-----|------|------|------|----|--|
|              |       | RUSHING |       |       | PASS RECEIVING |     |      |      |      |    |  |
| Year Club    | Att.  | Yds.    | Avg.  | Long  | TD             | No. | Yds. | Avg. | Long | TD |  |
| 1976 Atlanta | 124   | 428     | 3.5   | 30    | 2              | 16  | 148  | 9.3  | 50   | 1  |  |
| 1977 Atlanta |       | Not     | ie    |       |                |     |      | None |      |    |  |
| 1978 Atlanta | . 193 | 707     | 3.7   | 25    | 3              | 31  | 209  | 6.7  | 38   | 1  |  |
| 1979 Atlanta | 88    | 393     | 4.5   | 60    | 1              | 12  | 137  | 11.4 | 49   | 0  |  |
| TOTALS       | 405   | 1528    | 3.7   | 601   | 6              | 59  | 494  | 8.4  | 50   | 2  |  |

Note: Passing Statistics include 1 for 1 for 49 yards vs. Houston (11--76) and 0 for 1 and one interception vs. Los Angeles (9-10-79).

#### BEAN'S SINGLE GAME HIGHS

Yards Rushing —104 (11-19-79 vs. LA) Rushing Attempts—22 (9-19-76 vs. Detroit; 9-26-76 vs. Chicago)

Longest Run—60 (11-4-79 vs. TB)
TD Rushing—1 (last time vs. TB, 11-4-79)

Receptions—4 (9-24-78 vs. TB; 9-2-79 vs. NO) Yards Receiving—61 (9-18-76 vs. LA) Longest Receptions—50 (9-18-76 vs. LA) TD Receiving—1 (last time 9-4-78 vs. Houston)

# Warren Bryant • 66

OFFENSIVE TACKLE

WT: 270 \*

4th YEAR
 BORN 11/11/55

OBTAINED: Draft, 1A round, 1977

PRO: Only self discipline separates Bryant from All-Pro status. Has ability to be excellent pass and run blocker, but must strive to reach top physical condition. Came off knee surgery for a healthy season. Plagued with penalties throughout campaign and



must break bad habits says assistant coach Bill Walsh. Best efforts came in opener at New Orleans and Monday Night contest against Seattle. "Warren has a tendency to get lazy with his hands—to get them out and not get them back quick enough," explains Bennett. "Most of that can be alleviated with better conditioning. There's no reason he can't be the best offensive tackle in the NFL." Played every down as a rookie in 1977 when he earned NFL All-Rookie honors along with teammate R. C. Thielemann. Enjoyed good sophomore campaign until sustaining knee injury in the 13th week against New Orleans. Games: 1977 (14), 1978 (13), 1979 (16).

COLLEGE: Bryant played a vital role in Kentucky's football turnabout when he earned consensus All-American honors and was a three-time All-SEC selection.

**PERSONAL:** Warren provides headache for equipment personnel in trying to find shoes for his size 16-EEE feet. Born: Miami, Fla. Residence: Roswell, Ga. Single.

# Rick Byas • 38

CORNERBACK HT: 5-9 WAYNE STATE WT: 180 • 7th YEAR
 BORN: 10/19/50

**OBTAINED:** Free Agent, 1974

PRO: Missed last year's preseason and never caught up, playing the entire season bothered by an Achilles tendon injury. Resulted in an off-year for the three year starter, who won his job from Frank Reed in the fourth game of 1977 season. Lone interception came



against Denver. Still played well on special teams. Blocked punt against San Francisco put Falcons ahead. The previous season, had two blocked punts. His block against Washington set up winning score in Atlanta's crucial 20-17 late season victory. Has never missed regular season game. Games: 1974 (14), 1975 (14), 1976 (14), 1977 (14), 1978 (16), 1979 (16).

COLLEGE: Byas became Wayne State's only NFL representative when his coach sent the Falcons some footage around the league, and he was signed as a free agent only a few days before the opening of training camp. Obtained B.S. in Education.

PERSONAL: Byas off-the-field interests have included construction business, painting and decorating, and most recently, the Health Club business. Also spent time as a little league softball coach. Born: Detroit, Mich. Residence: Detroit, Mich. Married (Schera), two children (Richard, Kyla).

## BYAS' PRO RECORD

|                              | KICKOFF    | BETH  | RNS                      |                              |     |     | INT             | ERCEPTIO                     | ONS            |    |
|------------------------------|------------|-------|--------------------------|------------------------------|-----|-----|-----------------|------------------------------|----------------|----|
|                              | 47:00175.4 | No. 5 | Yds.<br>136<br>94<br>270 | Avg.<br>27.2<br>18.8<br>22.5 | 0 0 | No. | Yds.            | Avg.<br>None<br>None<br>None | LG             | TD |
| 1977 Atlanta<br>1978 Atlanta | - 1111<br> |       | No<br>No                 | one<br>one                   |     | 2   | 132<br>37<br>34 | 44.0<br>18.5<br>34.0         | 72<br>32<br>34 | 0  |
| TOTALS                       |            | 22    | 500                      | 22.7                         | 0   | 6   | 203             | 33.8                         | 72             | 1  |

Note, Byas TD return vs. New Orleans (11-20-77), 72 yards



# Brian Cabral • 51

| LINEBACKER | • | COLORADO |  | 2nd YEAR      |
|------------|---|----------|--|---------------|
| HT: 6-0    |   | WT: 210  |  | BORN: 6/23/56 |

OBTAINED: Draft, 4th round, 1978

PRO: Returned to club late in season last year after being cut in preseason and played with renewed desire and determination. Played extremely well on kickoff coverage teams. Missed entire rookie season with a knee injury. Returned to training camp last

year but slowed with nagging injuries. "He played like he did before being hurt as a rookie when he returned to us last year," says Bennett. Games: 1978 (0, Injured Reserve), 1979 (3).

COLLEGE: Cabral had sights on his father's alma mater of Notre Dame, but signed with Colorado where he earned All-Big Eight honors for the Buffaloes.

PERSONAL: Cabral returned to Colorado during the offseason to complete work on his Master's degree. Previously given much time to the Georgia Special Olympics during the winter of rehabilitation. Born: Honolulu, Hawaii. Residence: Boulder, Col. Married (Becky) one child (Kyle).

# Lynn Cain • 21

RUNNING BACK • SOUTHERN CAL HT: 6-1 • WT: 205 • 2nd YEAR
 BORN: 10/16/55

OBTAINED: Draft, 4a round, 1979

PRO: Moved from a college fullback to a professional halfback with little trouble last season before year ended prematurely with a knee injury. 4.7 yards per carry average was a record pace for a Falcon back and three touchdowns at Oakland set a new club



record. Most dazzling play came on 35-yard, second, third, & fourth effort TD run vs. Seattle on Monday Night when he gained pro high 99 yards. "The big difference is that at Southern Cal all I did was run up the middle," says Cain. "Last year I got a chance to go outside and see the things that the line does." Season ended with knee injury in 10th week against Tampa Bay. Also utilized as effective pass receiver with 15 catches for 181 yards and two touchdowns. Games: 1979 (10)

COLLEGE: Cain's 887 yards his senior season was the highest ever for a USC fullback. Gained 90 yards in 14 tries in Rose Bowl against Michigan. California Junior College Player of the Year in 1974 at East Los Angeles JC with 1,666 yards rushing and 5.1 average. Obtained B.A. in Communication.

**PERSONAL:** Because of his injury, Cain stayed in Atlanta during the offseason rehabilitating. Born: Los Angeles, Calif. Residence: Los Angeles, Calif. Single.

### CAIN'S PRO RECORD

|              |      | PASS RECEIVING |      |      |    |     |      |      |      |    |
|--------------|------|----------------|------|------|----|-----|------|------|------|----|
| Year Club    | Att. | Yds.           | Avg. | Long | TD | No. | Yds. | Avg. | Long | TD |
| 1979 Atlanta | 63   | 295            | 47   | 35   | 2  | 15  | 181  | 12 1 | 28   | .2 |

Note: Also had seven KO returns for 149 yards (21.3 yard avg.)

#### - CAIN'S SINGLE GAME BEST

Rushing—99 (10-29-79 vs. Seattle) Rushing Attempts—21 (11-5-79 vs. Tampa Bay) Longest Run—35 (10-29-79 vs. Seattle) TD Rushing—1 (10-29-79 vs. Seattle; 10-14-79 vs. Oakland) Receptions—6 (10-14-79 vs. Oakland) Yards Receiving—110 (10-14-79 vs. Oakland) Longest Receptions—28 (10-14-29 vs. Oakland) TD Receiving—2 (10-14-79 vs. Oakland)





# Tony Daykin • 55

LINEBACKER •
HT: 6-1 •

GEORGIA TECH WT: 215 4th YEAR BORN: 5/13/55

OBTAINED: Free Agent, 1979

PRO: Played backup role until sustaining a knee injury in season's 13th week against New Orleans. Had been claimed on waivers by Detroit before signing. Tough, dedicated player with desire to excel. Plays run very well and adequate pass defender. Could see

more playing time as Falcons go to 3-4 defensive scheme. Valuable contributor to Falcon special units. Came into NFL as 11th round Lion draft choice in 1977. Games: 1977 (14), 1978 (16), 1979 (11).

COLLEGE: Tony was a three-time letter winner at Tech and played in '77 North-South game. Served as captain in '76. Majored in Industrial Systems Engineering, graduating with honors.

PERSONAL: Tony saw the world early as the son of an Army officer. Spent offseason rehabilitating injured knee. Born: Taipei, Taiwan. Residence: Atlanta, Ga. Single.



# Ray Easterling • 32

SAFETY • RICHMOND • 8th YEAR HT: 6-0 • WT: 192 • BORN: 9/3/49

OBTAINED: Draft, 9th round, 1972

PRO: Was returning to form at free safety when injury to Frank Reed in 11th week forced move to strong safety for remainder of season. Play at strong safety improved weekly after alternating with Pridemore at free safety for most of season. Had missed almost

entire 1978 season with a dislocated elbow (second game at Los Angeles). Prior to injury played vital role in Falcon secondary that set team record 26 interceptions in '77. Games: 1972 (8), 1973 (1), 1974 (14), 1975 (14), 1976 (14), 1977 (14), 1978 (2), 1979 (16).

COLLEGE: Ray went to the University of Richmond as a walk on, but walked out as an All-American four years later. Received a B.A. in Business.

**PERSONAL:** Easterling's offseason is dominated by his church related work in his hometown of Richmond, Born: Richmond, Va. Residence: Richmond, Va. Married (Mary Ann).

#### EASTERLING'S PRO RECORD

|            | INT  | ERCEPTIONS  |            |  |  |
|------------|--|---|------------|--|--|
| Club       | No.  | Yards   | Avg.       | Long   | TD   |
| 74 Atlanta |  |   | None       | 4.5.   |  |
| Atlanta    | 3  | 32  | 10.7       | 15   | 0  |
| Atlanta    | 3  | 33  | 11.0       | 19   | .0   |
| Atlanta    | 4  | 46  | 11.5       | 36   | 0  |
| Atlanta    | 1  | 1   | 1.0        | 1  | .0   |
| Atlanta    | 2  | 0   | 0.0        | 0  | 0  |
| LS         | 13   | 112   | 8.6        | 36   | 0  |
|            | 74 Atlanta<br>Atlanta<br>Atlanta<br>Atlanta<br>Atlanta<br>Atlanta<br>Atlanta | Club No. 74 Atlanta 3 Atlanta 3 Atlanta 3 Atlanta 4 Atlanta 1 Atlanta 1 Atlanta 2 | 74 Atlanta | Club         No.         Yards         Avg.           74 Atlanta         None         None           Atlanta         3         32         10,7           Atlanta         3         33         11.0           Atlanta         4         46         11.5           Atlanta         1         1         1.0           Atlanta         2         0         0.0 | Club         No.         Yards         Avg. None           74 Atlanta         3         32         10,7         15           Atlanta         3         33         11.0         19           Atlanta         4         46         11.5         36           Atlanta         1         1         1.0         1           Atlanta         2         0         0.0         0 |

# Wilson Faumuina • 74

DEFENSIVE TACKLE SAN JOSE STATE HT: 6-5

WT: 275

4th YEAR BORN: 8/11/54

OBTAINED: Draft, 1B round, 1977

PRO: Slowed by nagging knee injury and weight problem throughout '79 season. Played best in early contests against New Orleans and Philadelphia. Injured in second half vs. Eagles and never completely regained early season form. Still capable of being one



of top defensive tackles in league, but has not harnessed great talent. Last year was first as starter after spending first two seasons as "designated pass rusher" on 3-4 alignment. Can possibly play defensive end as well as tackle. Recorded 31/2 sacks as a rookie, three in '78, and two sacks last season. "Wilson can be as good as he wants to be, but only he can determine the level," says Bennett. Games: 1977 (14), 1978 (16), 1979 (14).

COLLEGE: Faumuina was a terror for opposing quarterbacks while earning All-West Coast honors as junior and senior and third team All-American honors as senior.

PERSONAL: Faumuina came to the United States at age six with his mother from Samoa, where his father had been a Samoan Chieftan. Born: Samoan Islands. Residence: Los Angeles, Calif. Single.

Note: One pass interception for seven yards vs. New Orleans (11-26-78).

# Edgar Fields

DEFENSIVE TACKLE TEXAS A&M 4th YEAR HT: 6-2 WT: 255 BORN: 3/10/54

OBTAINED: Draft, 3rd round, 1977

PRO: Earned starting job last season at defensive tackle after playing in backup role for majority of first two years. Once again expected to contend for starting job. Overcomes relative height disadvantage with outstanding quickness and good strength. Played



vital role in Falcons' '78 playoff drive by stepping in for injured Jeff Merrow during final weeks at defensive end. Touchdown-saving tackle vs. Redskins on fake punt attempt may have been the difference in playoff drive of '78. Had two blocked punts as a rookie, including one to set up game's only touchdown in 7-0 victory at San Francisco in '77, Games: 1977 (14), 1978 (16), 1979 (16).

COLLEGE: Started at Navarro Junior College before transferring to Texas A&M, where he was named to several All-American teams.

PERSONAL: Fields is not the only member of his family in the NFL. His cousin, Thomas Henderson, is a member of the San Francisco 49ers. Born: Austin, Tex. Residence: Roswell, Ga. Single.



# Wallace Francis • 89

WIDE RECEIVER • ARKANSAS AM&N • HT: 5-11 • WT: 190 • E

8th YEAR
 BORN: 11/7/51

OBTAINED: Trade, Buffalo, 1975.

PRO: Francis literally rewrote the Falcon record book last season when he set club records for most catches in a season (74), most yards receiving in a season (1,013), most touchdown catches in a season (8), and most catches in a single game (10). Yet, he

did not make the NFC All-Pro team. "It's unfair," says Bennett. "A player gets a label early in his career, and older players who improve steadily throughout their career often do not get the recognition they deserve . . . . Francis was recognized by his teammates who voted him the 1979 team MVP. Few have waited longer than Francis for an opportunity. His first two years in the NFL were spent on the bench at Buffalo, playing behind Amhad Rashad and J.D. Hill. "I sincerely felt the only difference between them and me was they were born earlier," says Francis. Then came a trade to Atlanta and two seasons on the bench behind first Ken Burrow, then John Gilliam. Finally, Francis got his chance with the arrival of Bennett. He had 26 catches his first season as a starter in '77, improved to 45 in '78, and leap frogged to 74 last season. His biggest day came when he caught 10 passes for 108 yards against the Rams in Atlanta, but his most satisfying catch was a 6-yard game winner with 20 seconds remaining to give the Falcons a 28-26 upset at San Diego. "He's much faster than he's given credit for being," says GM Eddie LeBaron. "He's just so smooth." In 1978, he played a large role in the Falcon's playoff drive with a seven-catch, 153 yard performance against the Giants and a six-catch, 135 yard performance against the Eagles, including game winning 37-yard TD catch with 1;42 remaining. As a rookie, led AFC in kickoff returns with a 29.9 yard average, Games: 1973 (12), 1974 (14), 1975 (14), 1976 (14), 1977 (14), 1978 (16), 1979 (16),

COLLEGE: Wallace excelled in track as well as football for awards at Arkansas AM&N, Obtained B.S. in Recreation.

PERSONAL: Francis formed his own public relation firm during the offseason. "I call it PAPY," explains Wallace, "That is short for professional athletes preparing youth." Francis does his part by donating uncountable hours to the youth of Atlanta and also serves as the United Way spokesperson for the Falcons. Born: Franklin, La. Residence: Marietta, Ga. Married (Cheryl), one child (Ray).

|              |      | FR   | ANCIS | PRO  | RECOR | D   |      |          |      |    |
|--------------|------|------|-------|------|-------|-----|------|----------|------|----|
| KICKOFF      | RETU | RNS  |       |      |       |     | F    | RECEIVIN | IG.  |    |
| Year Club    | No.  | Yds. | Avg.  | Long | TD    | No. | Yds. | Avg.     | Long | TD |
| 1973 Buffalo | 23   | 687  | 29.9  | 101  | 2     |     |      | None     |      | 1  |
| 1974 Buffalo | 37   | 947  | 25.6  | 78   | 0     |     |      | None     |      |    |
| 1975 Atlanta | 14   | 265  | 18.9  | 32   | 0     | 13  | 270  | 20.8     | 67   | 4  |
| 1976 Atlanta | 9    | 156  | 173   | 30   | 0     | 2   | 24   | 12.0     | 12   | 0  |
| 1977 Atlanta | 1    | -22  | 22.0  | 22   | 0     | 26  | 390  | 15.0     | 32   | 1  |
| 1978 Atlanta |      |      | None  |      |       | 45  | 695  | 15.4     | 54   | 3  |
| 1979 Atlanta |      |      | None  |      |       | 74  | 1013 | 13.7     | 42   | 8  |
| TOTALS       | 84   | 2077 | 24.7  | 101  | -2    | 160 | 2392 | 14.9     | 67   | 16 |

#### FRANCIS' PLAYOFF RECORD

RECEIVING

Vear Club No Yds. Ava. Long TD 201 16.8 45 2 1978 Atlanta 12

FRANCIS' SINGLE GAME HIGHS .

Receptions-10 (12-9-79 vs. LA) Yards Receiving - 153 (10-1-78 vs. NY Giants) Longest Reception - 671 (12-7-75 vs. Washington) TD Receptions -- 21 9-2-79 vs. New Orleans: 11-19-79 vs. Los Angeles: 12-2-79 vs. San Diego)

# Lewis Gilbert

3rd YEAR TIGHT END FI ORIDA HT: 6-4 WT: 225 BORN: 5/24/56

OBTAINED: Free Agent, 1978

PRO: A leg injury kept Gilbert on injured reserve throughout the '79 season. Had signed as a free agent during midseason 1978, but played sparingly. Most action came on short yardage situations and special teams. Runs very well and worked hard during offseason on pass catching. Games: 1978 (4), 1979 (0 injured reserve).

COLLEGE: Lewis went to Florida as a fullback before being moved to tight end. Received a B.A. in Physical Education.

PERSONAL: Gilbert spent his offseason working out and playing basketball with the Falcon basketball team. Has also worked as a graduate assistant at his alma mater, Born: Naples, Fla. Residence: Norcross, Ga. Married (Claudia).

#### Bob Glazebrook 36

DB/LB FRESNO STATE 3rd YEAR WT: 200 BORN: 3/7/56 HT: 6-1

OBTAINED: Free Agent, 1978

PRO: Played mostly safety last year, but can also play some linebacker. "He's got ability, but needs to improve his practice habits," says assistant coach Jerry Glanville. Has good strength, size, and quickness. Most action came in final game vs. San Francisco.

Originally an 11th round draft choice by Oakland. Signed during midseason

'78 by Falcons, Games: 1978 (8), 1979 (13).

COLLEGE: Bob remained in his hometown to attend Fresno State University.

PERSONAL: Glazebrook returned to Fresno State to complete work on his degree in physical education, Born: Fresno, Calif. Residence: Lawrenceville, Ga. Married (Sharon).





# Pat Howell • 64

OFFENSIVE GUARD

SOUTHERN CAL WT: 253  2nd YEAR BORN: 3/12/57

OBTAINED: Draft, 2nd round, 1979

PRO: Thrown into duty early when Thielemann sustained shoulder separation in season's second game. Still needs more playing experience as well as leg strength to start tapping potential. Pass blocking improved greatly with playing time, but drive blocking

was shortcoming. Pulls extremely well due to great quickness and also does good job of blocking once he's outside. "The tools are there," says offensive line coach Walsh. "He's very coachable, hates to lose, and is willing to work." Starts came against Denver, Detroit, Washington, Green Bay, and San Francisco in season finale after Thielemann reinjured. Games: 1979 (15).

COLLEGE: Howell was All-Everything at USC, where he played the most minutes of any Trojan lineman in 1978. Among list of honors was 1st team AP All-American, American Football Coaches 1st Team, won Football Writers 1st team.

PERSONAL: Pat just missed earning role for Incredible Hulk in casting tryouts while at Southern Cal. Born: Fresno, Calif. Residence: Fresno, Calif. Married (Michelle).



# Alfred Jackson • 85

WIDE RECEIVER • TEXAS • 3rd YEAR
HT: 5-11 • WT: 176 • BORN: 8/3/55

OBTAINED: Draft, 7A round, 1978

PRO: Statistics and playing time dipped from rookie season, but still possesses big play explosiveness. Averaged over 20 yards per catch as a rookie, but dropped to 14.3 during last season. Excellent speed, but still learning tricks of trade after spending col-

lege career with ground oriented Texas. Rookie year included two 100 yard receiving games with four catches for 113 yards at San Francisco and five catches for 102 yards at St. Louis. Biggest catch of career came at Superdome in '78 with TD grab of Big Ben Right for winning score against Saints with only 10 seconds remaining. Other professional TD came as rookie with five-yard catch at Tampa Bay. Only Falcon rookie to ever have two 100-yard pass receiving games in single season. Games: 1978 (14), 1979 (16).

COLLEGE: Because of teammate Earl Campbell, the Longhorns stayed on the ground for the most part, but Jackson still finished as the leading pass receiver in Texas history with 70 catches for 1,411 yards. Went to college as a defensive back.

PERSONAL: A January marriage and racquetball plus some real estate investments kept Jackson busy. College roommate of Oilers' Campbell and Raymond Clayborne of New England. Born: Cameron, Tex. Residence: Austin, Tex. Married (Sibyl).

#### JACKSON'S PRO RECORD -

| REC             | KICKOFF RETURNS |      |     |    |     |      |      |     |    |
|-----------------|-----------------|------|-----|----|-----|------|------|-----|----|
| Year Club No.   | Yds.            | Avg. | Lg. | TO | No. | Yds. | Avg. | Lg. | TD |
| 1978 Atlanta    | 526             | 20.2 | 71  | 2  | 11  | 225  | 20.5 | 30  | 0  |
| 1979 Atlanta 11 | 156             | 14.2 | 23  | 0  | 1   | 20   | 20.0 | 20  | 0  |
| TOTALS 37       | 682             | 18,4 | 71  | 2  | 12  | 245  | 20.4 | 30  | 0  |

Also Returned 11 punts in 1978 for 89 yards (8.1 avg.)

### JACKSON'S SINGLE GAME HIGHS

Receptions—5 (12-17-78 vs. St. Louis) Yards—113 (10-22-78 vs. San Francisco) Long Gain—71 (10-22-78 vs. San Francisco) Touchdowns—1 ( 9-24-78 vs. Tampa Bay: 11-12-78 vs. New Orleans)

# June Jones • 14

QUARTERBACK • PORTLAND STATE
HT: 6-4 • WT: 200 •

4th YEAR
 BORN: 2/19/53

OBTAINED: Free Agent, 1977

PRO: Jones has proven to be a reliable backup over the past two years when Steve Bartkowski has been unable to play. Started twice last season (at Los Angeles and vs. New Orleans) when Bart injured. Quarterbacked club to wins over Houston (as a

starter) and Los Angeles (in relief) in '78. Also had starts against Los Angeles (away) and Cleveland in '78. Threw two TD's against LA in 20-14 loss. Only other professional scoring pass, a 38-yard strike against Houston in '78. Needs to improve strength in throwing arm to complement savvy and knowledge of the game. Most impressive performance came in last year's preseason with 361 yards passing in just over one half against Green Bay. Games: 1977 (1), 1978 (7), 1979 (5).

COLLEGE: Jones attended Oregon and Hawaii before finding a home at Portland State where he passed for 3,518 yards and 25 touchdowns during his senior season. Received B.S. in Business.

**PERSONAL:** A variety of offseason interests included running several quarterback camps along with close friend, Bartkowski, basketball, refining his five handicap in golf, and hundreds of speaking engagements. Born: Portland, Oregon. Residence: Cumming, Ga. Married (Diane), two children (Jennifer, Kelli).

## JONES' PRO RECORD

| PA           |      |      |       |       | RUSH  | IING |      |    |      |      |      |    |    |
|--------------|------|------|-------|-------|-------|------|------|----|------|------|------|----|----|
| Year Club    | Att. | comp | .Yds. | Pct.  | Avg.  | TD   | Int. | LG | Att. | Yds. | Avg. | LG | TD |
| 1977 Atlanta | . 1  | 1    | -1    | 100.0 | -1.00 | 0    | 0    | -1 | 0    | 0    | 0    | 0  | 0  |
| 1978 Atlanta | 79   | 34   | 394   | 43.0  | 5.0   | 1    | 4    | 38 | 10   | -1   | -0.1 | 17 | 0  |
| 1979 Atlanta | 83   | 38   | 505   | 45.8  | 6.0   | 2    | 3    | 49 | 6    | 19   | 3.2  | 9  | 0  |
| TOTALS       | 163  | 73   | 898   | 44.8  | 5.5   | 3    | 7    | 49 | 16   | 18   | 1.1  | 17 | 0  |

JONES' SINGLE GAME HIGHS -

Pass Attempts — 42 (11-25-79 vs. NO) Completions — 18 (11-25-79 vs. NO) Yards Passing — 181 (11-19-79 vs. LA) Longest Completion - 49 (11-19-79 vs. LA)



# John James • 6

PUNTER • FLORIDA HT: 6-3 • WT: 200

FLORIDA • 9th YEAR NT: 200 • BORN: 1/21/49

**OBTAINED:** Free Agent, 1972

PRO: Bounced back from a disappointing '78 season with a solid campaign last year when he average 39.7 yards per kick with an outstanding net average of 36.2 yards a punt. Only had four punts go into end zone during the season, and once again less than half of

his punts were returned. Has had only three punts blocked during career in which he has kicked over 700 times for almost 30,000 yards. Last year was the first time in four seasons with less than 100 punts and the least since his second season (1973). Had set record of 109 punts in 1978 season. Distance is indicated by club record 75-yard punt against Oakland in 1975 while accuracy is documented by 36 in-20 kicks during past two seasons. Best game of '79 came against Tampa Bay with 43.3 yard average. Valuable weapon in establishing field position. In season opener against Houston in '78, James pinned the Oilers inside their 10-yard line four times while averaging 42.7 yards per kick. Against Chicago in '77, his punting was so impressive that the Bears eventually declined a penalty against the Falcons after a James punt went out of bounds at the 12-yard line. Was named to NFC Pro Bowl squad three successive seasons (1975-1977), Credits "poocher" punt for uncanny accuracy, "Good things can happen with the Pooch if you do it right," explains James. "Kick it in the corner and the guy can mishandle it. Or he can get hit right there. Or we can down it." About the worst thing is it can go into the end zone." Beat out well-established Billy Lothridge to earn job in '72 as a free agent. Games: 1972 (14), 1973 (14), 1974 (14), 1975 (14), 1976 (14), 1977 (14), 1978 (16) 1979 (16).

COLLEGE: James did not play high school or college football until his junior year when he answered coach Doug Dickey's plea to the student body for a punter. Received B.A. in Economics.

PERSONAL: John may be the busiest Falcon in the offseason when he works with a Gainesville bank, looks after his pecan farm, dabs in real estate, and tries to keep his golf handicap under 5. Born: Panama City, Fla. Residence: Gainesville, Fla. Married (Bunnie), three children (Helen, Matthew, and Scott).

#### JAMES' PRO RECORD

|      |          |      | PUNTING |      |      |       |
|------|----------|------|---------|------|------|-------|
| Year | Club     | No.  | Yards   | Avg. | Long | Blkd. |
| 1972 | Atlanta  | 61   | 2609    | 42.8 | 59   | 0     |
| 1973 | Atlanta  | 63   | 2682    | 42.6 | 72   | 0     |
| 1974 | Atlanta  |      | 3891    | 40.5 | 61   | 1     |
| 1975 | Atlanta  |      | 3696    | 41.5 | 75   | 0     |
| 1976 | Atlanta  | 101  | 4253    | 42.1 | 67   | 0     |
| 1977 | Atlanta  |      | 4349    | 41.4 | 61   | 0     |
| 1978 | Atlanta  | 109  | 4227    | 38.8 | 57   | 1     |
| 1979 | Atlanta. | . 83 | 3296    | 39.7 | 62   | 1     |
| TOTA | LS       | 707  | 29003   | 41.0 | 75   | 3     |

Note: Blocks vs. Los Angeles (11-10-74), Chicago (11-19-78), & N.Y. Giants (11-11-79).

# Alfred Jenkins • 84

WIDE RECEIVER

MORRIS BROWN WT: 155 5th YEAR
 BORN: 1/25/52

**OBTAINED:** Free Agent, 1975

PRO: Returned from injured reserve list to enjoy another outstanding statistical season. Had professional high 50 receptions while averaging over 17 yards per catch. Also had at least one catch in every game to run consecutive game pass receiving streak



to 57 games. Only once (9-28-75 vs. Detroit) in career in Atlanta has he failed to catch at least one pass in a game. Now ranks as the second Falcon all-time leading receiver with 170 catches for 3,040 yards and 19 touchdowns. Career 17.8 average per catch is best in Falcon history. Has now caught passes from six different quarterbacks and never played with same starting quarterback for more than 11 consecutive games. Best game of '79 season in opener against Saints with six catches for 124 yards and a touchdown. Also had 129 yard performance on five catches versus Denver and went over 100 yards against New York Giants. At 5-9, 155 pounds, one of smallest players in NFL, but only serious injury was broken collar bone in '78 season opener vs. Houston. Overlooked by NFL in '73 draft, although given tryout by Houston. Signed with Birmingham of the World Football League and was league MVP while taking Americans to first and only WFL championship in 1974. Games: 1975 (14), 1976 (14), 1977 (14), 1978 (1), 1978 (1), 1979 (16).

COLLEGE: Won letters in four different sports while at Morris Brown, but was completely overlooked during the 1973 college draft because of size.

PERSONAL: Alfred once again did some television work during the offseason, serving as a part-time feature story reporter for the CBS affiliate in Atlanta. Born: Hogansville, Ga. Residence: Atlanta, Ga. Married (Carolyn).

| JENKINS 100 YARD DAYS | YARD DAYS | JENKINS 100 |
|-----------------------|-----------|-------------|
|-----------------------|-----------|-------------|

|                               | No. | Yds. | Avg. | TD |
|-------------------------------|-----|------|------|----|
| Sept. 25, '77 at Washington   | 7   | 152  | 21.2 | 0  |
| Dec. 14, '75 vs San Francisco | 7   | 147  | 21.0 | 2  |
| Sept. 16, '79 vs Denver       | 5   | 129  | 25.8 | 0  |
| Sept. 2, '79 at New Orleans   | 6   | 124  | 20.7 | 1  |
| Nov. 30, '75 at Oakland       | 4   | 106  | 26.5 | 0  |
| Nov. 23, '75 vs. Denver       | 6   | 106  | 17.7 | 2  |
| Nov. 11, '79 at NY Giants     | 6   | 105  | 17.5 | 0  |
| Nov. 2, '75 at New Orleans    | 4   | 102  | 25.5 | 0  |
| Nov. 28, '76 at Houston       | 5   | 102  | 20.4 | 1  |
| Dec. 12, '76 vs Green Bay,    | 6   | 101  | 16.8 | 0  |

#### JENKINS' PRO RECORD

|      |           | RECE |      | KICKOFF RETURNS |      |    |     |      |      |      |    |
|------|-----------|------|------|-----------------|------|----|-----|------|------|------|----|
| Year | Club      | No.  | Yds. | Avg.            | Long | TD | No. | Yds. | Avg. | Long | TD |
| 1975 | Atlanta   |      | 767  | 20.2            | 68   | 6  | 1   | 24   | 24.0 | 24   | 0  |
| 1976 | Atlanta . |      | 710  | 17.3            | 34   | 6  |     |      | None |      |    |
| 1977 | Atlanta . | 39   | 677  | 17.4            | 73t  | 4  |     |      | None |      |    |
| 1978 | Atlanta   | 2    | 28   | 14.0            | 22   | 0  |     |      | None |      |    |
| 1979 | Atlanta . | 50   | 858  | 17.2            | 57   | 3  |     |      | None |      |    |
| TOTA | LS        | 170  | 3040 | 17.8            | 73t  | 19 | 1   | 24   | 24.0 | 24   | 0  |

JENKINS' SINGLE GAME HIGHS -

Receptions: 7 (last time 9/25/77 vs. Wash.) Yards Receiving: 152 (9-25-77 vs. Washington) Longest Reception: 73t (12/11/77 vs. LA) TD Receptions: 2 (11-23-75 vs. Denver; 11- 6-76 vs. SF; 12-14-76 vs. SF)



# Mike Kenn • 78

OFFENSIVE TACKLE

MICHIGAN
WT: 257

3rd YEAR BORN: 2/9/56

OBTAINED: Draft, 1st round, 1978

PRO: Borders on All-Pro after outstanding second season in which he played every play. Offseason weight program contributing factor to success along with rookie season that saw Kenn start every game. "He's quite close to becoming one of the elite tackles

in the NFL," says Bennett. "If he can continue improvement of the first two years, he could be the best," echoes offensive line coach Bill Walsh. Assets include excellent balance, quick feet, and intelligence. Whistled for holding only three times last season. Enjoyed best performances of an outstanding season at New Orleans, vs. Green Bay, Tampa Bay, and at Los Angeles. Showed greatest improvement in drive blocking technique because of increased stength. Earned a place on Football Writers 1978 All-NFL Rookie squad two years ago. Games: 1978 (16), 1979 (16).

COLLEGE: Kenn earned All-America honors as a tackle at Michigan after going to school as a tight end. Obtained B.A. in General Studies.

PERSONAL: Spent offseason working in real estate, and finds enjoyment as a gourmet cook during leisure time, Born: Evanston, III. Residence: Oak Lawn, III. Married (Joannie).



# Fulton Kuykendall • 54

LINEBACKER • UCLA • 6th YEAR
HT: 6-5 • WT: 225 • BORN: 6/10/53

OBTAINED: Draft, 6th round, 1975

PRO: The senior Falcon linebacker with retirement of Greg Brezina and one of the best in the National Football League according to Falcon coaches. "He has not received just recognition, but he's among the best," says head coach Leeman Bennett. Develop-

ment was slowed because of injuries, but now coming into peak of his career. Started as a member of Falcon special team units, earning tag of "Captain Crazy" for kami-kazzee style of play. Earned starting job during second season, but missed second half of season with back injury. Next came a broken arm that sidelined him final nine games of '77 season. Has enjoyed relatively injury-free seasons past two years. Admiration comes from fellow coaches as well as Falcon staff. "He borders on the genius IQ," says Eagles' Dick Vermeil of his former UCLA standout. "He didn't need repetition like the other players. You told him how to do something once. He made virtually no mental mistakes." Falcon linebacker coach Doug Shively is more succinct, "Fulton plays every down like it's the last one." Came to Atlanta as part of George Kunz trade to Baltimore when Falcons obtained Colts sixth pick as well as rights for first choice in 1975 draft. Games: 1975 (14), 1976 (7), 1977 (5), 1978 (16), 1979 (16).

COLLEGE: Kuykendall was a lightly regarded high school running back before going to UCLA, where he completed his career as the Bruins' captain. Received Bachelor of Science in kinesiology.

PERSONAL: One of the most dedicated squad members, Fulton was a regular at the Falcon training complex. Enjoys racquetball and dealing in real estate. Born: Coronado, Calif. Residence: Roswell, Ga. Married (Sherri).

# Rolland Lawrence • 22

| CORNERBACK |  | TABOR   |  | 8th YEAR      |
|------------|--|---------|--|---------------|
| HT: 5-10   |  | WT: 179 |  | BORN: 3/24/51 |

**OBTAINED:** Free Agent, 1973

PRO: One of the most versatile players in Falcon history, Lawrence enters the season as the tenth leading active NFL player in pass interceptions. Last year a typical season for Lawrence as he intercepted six passes for the fifth season in a row since becom-



ing a starter. His career total of 36 is a Falcon club record along with his interception return yards (621). Just missed another club record in 1976 with 87 yard interception return against Oakland. Six times has intercepted two passes in one game. Also holds team marks in punt returns (106) and 745 return yards, and his 7.0 average rates third best in team history. Best season came during record setting year of 1977 when he intercepted seven passes and earned All-NFC honors. Season was even more remarkable considering he had three touchdown returns nullified because of penalties. Lawrence dedicated season to his mother, who died two days before '77 campaign began. Despite his size, Lawrence has now played in 102 consecutive regular season games as well as two playoff contests. "Once you get on the field, size is only a number," says Lawrence. "Oh, sometimes you get a Csonka or someone like that, but when you do, you just hit him in the kneecaps." Most outstanding performance came against pass-oriented San Diego when he intercepted a pass on the Falcon eight-yard line and made several other big plays in earning game ball for his performance. Games: 1973 (14), 1974 (14), 1975 (14), 1976 (14), 1977 (14), 1978 (16), 1979 (16),

COLLEGE: Lawrence is the only representative of tiny Tabor College (Hillsboro, Kan.) where he gained over 4,000 yards as a running back as well as playing in the secondary. Received B.S. in Physical Education.

PERSONAL: A large family that included 10 boys and four girls gave Lawrence an early feel for competition. Often misreferred to as Roland, Lawrence does have a brother by that name. His hobbies include golf, fast-pitch softball, and basketball. Offseason work included substitute teaching. Born: Franklin, Pa. Residence: Franklin, Pa. Single.

|              |               |      | LAV  | VREN | CE'S | PRO RI | ECOR | D  |              |     |      |      |     |    |
|--------------|---------------|------|------|------|------|--------|------|----|--------------|-----|------|------|-----|----|
| INTER        | INTERCEPTIONS |      |      |      |      |        |      |    | PUNT RETURNS |     |      | FFRE | TUR | NS |
| Year Club    | No.           | Yds. | Avg. | LG   | TD   | Yds.   | Avg. | LG | TD           | No. | Yds. | Avg. | LG  | TD |
| 1973 Atlanta | - 1           | 81   | 81.0 | 81   | 0    | None   |      |    |              | -3  | .71  | 23.7 | 28  | 0  |
| 1974 Atlanta | - 1           | 0    | 0.0  | 0    | 0    | None   |      |    |              |     |      | None |     |    |
| 1975 Atlanta | 9             | 163  | 18.1 | 871  | 1    | None   |      |    |              | 4   | 80   | 20.0 | 24  | 0  |
| 1976 Atlanta | . 6           | 43   | 7.2  | 22   | 0    | 376    | 7.0  | 24 | 0            | 21  | 521  | 24.8 | 36  | 0  |
| 1977 Atlanta | . 7           | 138  | 19.7 | 36   | 0    | 352    | 6.9  | 37 | 0            | 1   | 13   | 13.0 | 13  | 0  |
| 1978 Atlanta | 6             | 76   | 12.7 | 44   | 0    | 17     | 17.0 | 17 | 0            |     | w 6  | None |     |    |
| 1979 Atlanta | 6             | 120  | 20.0 | 38   | 0    | None   |      |    |              |     |      | None |     |    |
| TOTALS       | 36            | 621  | 17.3 | 871  | 1    | 745    | 7.0  | 37 | 0            | 29  | 685  | 23.6 | 36  | 0  |

 Year
 Club
 No.
 Yds
 Avg.
 LG

 1978
 Atlanta
 ...
 ...
 ...
 ...
 ...
 0
 0.0
 0

- LAWRENCE SINGLE GAME HIGHS -

Interceptions — 2 (6 times, last time, 10:30-78 vs. LA)
Vards Interceptions — 87 (11:30-75 vs. Oakland)

TD Interceptions — 1 (11:30-75 vs. Oakland)



# Mike Lewis • 69

DEFENSIVE TACKLE • ARKANSAS AM&N • 11th YEAR
HT: 6-4 • WT: 260 • BORN: 7/14/49

TD

**OBTAINED:** Free Agent, 1970

PRO: Former free agent now second to only Jeff Van Note in length of service with club. Long time starter before moving into reserve role last season. Durability and consistency have been Lewis trademarks. Has missed only seven games during entire career and

just two (1976) since 1972. Excellent vs. the rush, playing key role in Falcons' success against the run over past three seasons. "He's a solid citizen," comments Bennett. "He'll play whatever role is necessary without any complaints and he'll get the job done." However, Lewis knows that he was fortunate to beat the odds as a free agent. "The first year is the toughest," says Mike. "That's when you've got to make the team and to make it you've got to have a good training camp." Yet, a good training camp did not guarantee security for Lewis, who was temporarily waived during his second season. "A couple of players got hurt and instead of letting me go, I was recalled and got another chance. You have to have those kind of breaks at the beginning if you are a free agent. After that, you make it on your own." Games: 1970 (14), 1971 (9), 1972 (14), 1973 (14), 1974 (14), 1975 (14), 1976 (12), 1977 (14), 1978 (16), 1979 (16).

COLLEGE: Mike made a name for himself at Arkansas AM&N, but his fame came as a linebacker rather than a down lineman.

PERSONAL: Backgammon is Lewis' favorite offseason hobby along with basketball and movie going. Born: Houston, Tex. Residence: Atlanta, Ga. Married (Darlene), three children (Mikia, Michael and Damia).



# James Mayberry • 39

RUNNING BACK • COLORADO • 2nd YEAR HT: 5-11 • WT: 210 • BORN: 11/5/57

OBTAINED: Draft, 3A round, 1979

PRO: Playing time was limited due to emergence of Andrews, but was impressive when called upon. Only start came against Oakland when he gained 77 yards on 13 carries, including 55 yards in first half. Running style and build comparable to Cowboys' Robert

Newhouse. Average per carry (4.3) same as Andrews with long gain of 21 yards vs. Raiders. Biggest moment of season came as special teams

member with overtime pass interception against New Orleans in season opener for game winning score. Other TD scored on eight yard run against Green Bay to insure Falcon victory. "We expect James to see more playing time this year based on his limited performance last season," says Bennett. Games: 1979 (16).

COLLEGE: Mayberry's best season at Colorado came as a junior when he rushed for 1,299 yards, including seven 100 yard performances, and a 250-yard game against Oklahoma. Added 920 yards as a senior and scored 22 TDs in final two seasons.

PERSONAL: James returned to Colorado during the offseason to complete work on his degree. Born: Amarillo, Tex. Residence: Boulder, Col. Married (Juanda).

#### MAYBERRY'S PRO RECORD

| RUSHING      | in consult the | RECEIVING |      |    |    |     |      |      |    |    |
|--------------|----------------|-----------|------|----|----|-----|------|------|----|----|
| Year Club    | All.           | Yds.      | Avg. | LD | TO | No. | Yds. | Avg. | LG | TO |
| 1979 Atlanta | -1, 45         | 193       | 4.3  | 21 | 1  | 7   | 48   | 6.9  | 19 | 0  |

Also had one pass interception for touchdown, vs. New Orleans (9-2-79)

#### MAYBERRY'S SINGLE GAME HIGHS

Yards Rushing —77 (10-14-79 vs. Oakland) Rushing Attempts — 13 (10-14-79 vs. Oakland) Longest Run—21 (10-14-79 vs. Oakland) TD Rushing — 1 (10-7-79 vs. GB) Receptions—4 (10-14-79 vs. Oakland) Yards Receiving—26 (10-14-79 vs. Oakland) Longest Receptions—19 (10-14-79 vs. Oakland) TD Receiving—0

# Tim Mazzetti • 4

PLACE KICKER • PENNSYLVANIA • 3rd YEAR
HT: 6-1 • WT: 175 • BORN: 2/1/56

## **OBTAINED:** Free Agent, 1978

PRO: Mazzetti has seen both sides of professional football during his brief career. As a free agent rookie in 1978, he did no wrong while kicking two game winning field goals and providing the point differential in five regular season games plus a wild card victory

over Philadelphia. His regular season field goal percentage of 81.3 (13 of 16) was the best in the National Conference and third best in the NFL. However, last year proved to be not so easy as Mazzetti hit only 13 of 25 field goal tries and missed six extra points in 37 attempts. "Many place kickers who have gone on to be good NFL kickers suffered through slumps early in their careers," says Bennett. "Look at Mark Mosely. He was cut twice. We still believe Tim can be a good kicker in the National Football League." Best effort of '79 came against Green Bay with field goals of 23, 48 (a personal record), and 42 yards. Also kicked three field goals (24, 26, & 22) against Detroit before missing 47 yard effort on final play. Records during dazzling rookie season included most consecutive field goals without a miss (nine), best field goal percentage (81.3), and most field goals in one game (five, tying club mark). Had game winning field goals on final play at San Francisco and against Washington, Prior to coming to Falcons, Mazzetti had kicked for Eagles during '78 preseason and also had tryouts with New Orleans and Dallas. Originally, signed with Patriots in '77, but failed physical due to hernia. Games: 1978 (10), 1979 (16).

**COLLEGE:** Mazzetti's fame during college came as a star player for the Quaker's nationally ranked soccer team. Best effort for Penn football was 53-yard field goal. Obtained B.S. in Economics.

PERSONAL: Though born in America, Mazzetti moved to Brazil at age three and lived there until going to Pennsylvania. Was a member of the Brazilian National Junior Rugby team as a teenager. Speaks fluent Spanish. Excellent racquetball player and dart-thrower. Born: Greenwich, Conn. Residence: Lawrenceville, Ga. Single.

| 1 | MAZZE | ETT | PRO | RECOR | D |
|---|-------|-----|-----|-------|---|
|   |       |     |     |       |   |

| SCO          | RING |       |       |         |         |       |       |        |  |
|--------------|------|-------|-------|---------|---------|-------|-------|--------|--|
| Year Club    | FG   | FGA   | PCT.  | Lg      | XP      | XPA   | Pct.  | Points |  |
| 1978 Atlanta | 13   | 16    | 81.3  | 39      | 18      | 18    | 100.0 | 57     |  |
| 1979 Atlanta | 13   | 25    | 52.0  | 48      | 31      | 37    | 83.8  | 70     |  |
| TOTALS       | 26   | 41    | 63.4  | 48      | 49      | 55    | 89.0  | 127    |  |
|              |      |       | MAZ   | ZETTIP  | LAYOFF  | RECOR | RD    |        |  |
| Year Club    | FG   | FGA   | PCT.  | LG      | XP      | XPA   | Pct.  | Points |  |
| 1978 Atlanta | 2    | 3.    | 66.7  | 42      | 4       | 4     | 100 0 | 10     |  |
|              |      |       | F     | IELD GO | ALACC   | URACY |       |        |  |
| Year         | 1.19 | 20-29 | 30-39 | 40-49   | 50-Plus | Total | Pct.  |        |  |
| 1978         | 0.0  | 8-9   | 5-7   | 0-0     | 0.0     | 13-16 | 81.3  |        |  |
| 1979         | 0.0  | 9.11  | 1-6   | 3-7     | 0.1     | 13-25 | 52.0  |        |  |
| TOTALS       | 0.0  | 17.20 | 6.13  | 3.7     | 0.1     | 26.41 | 63.4  |        |  |

## MAZZETTI SINGLE GAME HIGHS

Points—15 (10-30-78 vs. LA) Field Goals—5 (10-30-78 vs. LA) Longest Field Goal—48 (10-7-79 vs. GB) Extra Points—4 (last time 12-16-79 vs. SF)



# Ron McCartney • 56

LINEBACKER HT: 6-1 TENNESSEE WT: 223 5th YEAR BORN: 7/29/54

OBTAINED: Waivers, from Los Angeles, 1977

PRO: Knowledge of Falcon defensive system and ability to play any linebacking position is asset. Solid special teams player whose game performance exceeds practice play according to linebacker coach Doug Shively. Recovered three fumbles in '77 and

another in '78. Cut by Falcons during '78 preseason but resigned during season's second week. Originally a second round draft choice of Rams, but missed entire rookie year in '76 due to injuries. Games: 1976 (0, injured reserve), 1977 (14), 1978 (15), 1979 (16).

COLLEGE: The Most Valuable Player selection in the 1975 Liberty Bowl highlighted Ron's career at Tennessee. Obtained B.S. in Transportation.

**PERSONAL:** Ron spent the offseason in Knoxville working as a speaker for Sports World Ministries. Born: Charleston, W.Va. Residence: Knoxville, Tenn. Single.

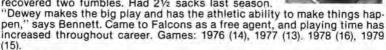
# Dewey McClain • 52

LINEBACKER HT: 6-3 E. CENTRAL OKLA. WT: 236

5th YEAR
 BORN: 4/25/54

**OBTAINED:** Free Agent, 1976

PRO: Playing time should increase with retirement of Greg Brezina and shift to 3-4 alignment. Has played primarily in passing situations thus far. Best season came in 1978 when McClain recorded 7½ sacks and recovered two fumbles. Had 2½ sacks last season.



COLLEGE: Dewey was a two sport star at East Central Oklahoma, earning letters in basketball as well as football. Obtained B.A. in History.

PERSONAL: Youth development receives the majority of McClain's offseason time. "I want to take time to help them just as people took time to help me," says Dewey. Born: Okmulgee, Okla. Residence: Atlanta, Ga. Married (Linda), two children (Leresa, Brandy).

# Phil McKinnely • 73

OFFENSIVE TACKLE 

UCLA 

5th YEAR

HT: 6-4 

WT: 250 

BORN: 6/8/54

OBTAINED: Draft, 9th round, 1976

PRO: McKinnely's playing time dropped last year with the return of Warren Bryant, but a rigorous offseason weight program could project him in Falcon picture. Had started last four games of '78 as well as two playoff contests after Bryant was injured. During '77,

alternated with Brent Adams at left tackle entire season, "Phil has needed to improve his strength and he worked hard to do that during the offseason, says Bennett, Games: 1976 (14), 1977 (14), 1978 (14), 1979 (15).

COLLEGE: McKinnely had his choice of basketball or football before electing to play football at UCLA.

PERSONAL: Phil remained in Atlanta for the first time during the offseason and worked on improving his strength. Born: Oakland, Calif. Residence: Atlanta, Ga. Single.



# Jeff Merrow • 75

DEFENSIVE END • WEST VIRGINIA HT: 6-4 • WT: 250 •

OBTAINED: Draft, 11th round, 1975

PRO: Last season is very forgettable for Jeff, who missed virtually the entire year with foot injuries. Left in second quarter of season opener at New Orleans, tried comeback in sixth week vs. Green Bay and then went on injured reserve. "We missed Jeff's

6th YEAR

BORN: 7/11/53

toughness last year," says Bennett. "He's the kind of guy who is willing to fight for what he wants and his personality is good for our entire defense." An offseason operation should help him return to form of first four pro seasons. Best season came in '77 when he tied for club lead in sacks with 10. Has started entire career. First came injury to Claude Humphrey that left him a rookie starter. Moved into lineup second year as Falcons traded John Zook to St. Louis. Played vital role on record setting defense of '77 before starting to encounter foot problems in '78. "The operation was a total success," says Jeff. "I really haven't felt this good since college." Games: 1975 (12), 1976 (14), 1977 (14), 1978 (14), 1979 (2).

COLLEGE: Nagging injuries dropped Merrow from a high draft choice to the 11th round, but he remained unperturbed. "What's ability? I see people with tons of ability and they can't play worth a flip," states Jeff.

PERSONAL: Boating at his lake front home and working crossword puzzles occupy Merrow's free time. Born: Akron, Ohio. Residence: Buford, Ga. Married (Lisa).



# Russ Mikeska • 87

TIGHT END • TEXAS A&M • 2nd YEAR HT: 6-3 • WT: 225 • BORN: 9/10/55

**OBTAINED:** Free Agent, 1979

PRO: Mikeska earned his way as the only free agent to make the Falcon squad in '79, playing primarily in short yardage situations. Only pass reception came in season finale against San Francisco. "Russ showed good blocking ability throughout the season,"

says Bennett. Was also a valuable member of Falcon special teams throughout the season. Games: 1979 (16).

COLLEGE: Led Aggles in receiving while earning the Aggle Heart Award, given annually to the squad's hardest working member. Received a B.A. in Business Management.

**PERSONAL:** Mikeska returned to A&M during the offseason where he helped his alma mater as a part-time coach. Born: Temple, Tex. Residence: Temple, Tex. Single.

|      |         | RECEIVING |      |      |      |    |  |  |  |
|------|---------|-----------|------|------|------|----|--|--|--|
|      | Club    | No.       | Yds. | Avg. | Long | TD |  |  |  |
| 1979 | Atlanta | . 1       | 14   | 14.0 | 14   | 0  |  |  |  |
| TOTA | LS      | 0         | 14   | 14.0 | 1.4  | 0  |  |  |  |

# Tom Moriarty • 45

SAFETY • BOWLING GREEN • 4th YEAR HT: 6-0 • WT: 185 • BORN: 4/7/53

**OBTAINED:** Free Agent, 1977

PRO: "He's the best punt cover man in the National Football League," says assistant coach Jerry Glanville. Good straight line speed and excellent strength aid in great special teams play. "He's the best special teams player I've ever seen," says punter John

James. Recovered blocked punt in '78 opener against Houston to provide winning points in 20-14 Atlanta victory. "Special teams are a part of the game where you can make things happen in a split second and change the trend of the game," says Tom. Also serves as backup safety. Games: 1977 (14), 1978 (14), 1979 (16).

COLLEGE: Although not drafted, Moriarty's all-out style of play earned him a tryout with the Dallas Cowboys upon graduation in 1976.

PERSONAL: Tom is not the only Moriarty in the National Football League, his brother, Pat, who played collegiately at Georgia Tech, is a member of the Cleveland Browns. Born: South Euclid, Ohio. Residence: South Euclid, Ohio. Married (Cindy), one child (Lindsey).

### Mike Moroski • 15

QUARTERBACK • CAL-DAVIS • 2nd YEAR
HT: 6-4 • WT: 200 • BORN: 9/4/57

OBTAINED: Draft, 6th round, 1979

PRO: Playing time very limited during rookie season, but showed good mobility and strong arm in only extended appearance against Rams in Atlanta. Completed 8 of 14 attempts vs. LA and scored TD with three yard run. Also scrambled for 31 yards in three

carries, but feels stats were misleading. "It's hard to get an accurate picture from that game," says Mike. "The score was not close and they were laying back. In truth, it was not a pressure situation." Only other '79 appearance also came against Rams in LA, subbing for June Jones for one play. "He had a big jump to make from Division II competition to NFL," says QB coach Dick Wood. "However, his progress was evident. He's very coachable and will get better with each playing opportunity." Games: 1979 (2).

COLLEGE: Completed 58 per cent of passing attempts as a senior, including 17 touchdown passes while throwing only nine interceptions. Average 8.2 yards per attempt and earned spot in '79 East-West Shrine Game. Obtained B.A. in Agricultural Economics.

PERSONAL: Mike spent the offseason completing work on his degree at Cal-Davis. Born: Novata, Calif, Residence: Novata, Calif, Single.





### Dennis Pearson • 81

WIDE RECEIVER • SAN DIEGO STATE • 3rd YEAR HT: 5-11 • WT: 177 • BORN: 2/9/55

OBTAINED: Draft, 5th round, 1978

PRO: Pearson's availability for '80 is doubtful after sustaining knee injury during Falcons' May minicamp. Has served as backup receiver and top kickoff returner for past two seasons. His 26.7 yard kickoff return average as a rookie is best-ever for club. Also

holds record for club's longest kickoff return with 100-yard TD against St. Louis. Was expected to contest for more playing time at wide receiver until injury. Games: 1978 (16), 1979 (16).

**COLLEGE:** Played first three years at Washington State before transferring to San Diego State as a senior.

PERSONAL: Dennis spends most of his free time in helping youngsters in the Atlanta area during the season. Born: Seaside, Calif. Residence: Seattle. Single.

|              | RECEIVE         | NG |     |              |    |   | KI       | CKOF | FRETU        | RNS       |    | PL  | NTRE | TURNS |    |    |
|--------------|-----------------|----|-----|--------------|----|---|----------|------|--------------|-----------|----|-----|------|-------|----|----|
| Year<br>1978 | Club<br>Atlanta |    |     | Avg.<br>14.2 |    |   | No<br>25 |      | Avg.<br>26.7 | LG<br>100 | TD | No. | Yds. | Avg.  | LG | TD |
|              | Atlanta         |    |     | 7.7          |    |   | 1,000    | 6,00 |              |           | 0  | 12  | 115  | 4.00  | 60 | 0  |
| TOTA         | LS              | 12 | 190 | 15.8         | 40 | 0 | 55       | 1239 | 22.5         | 100       | 1  | 12  | 115  | 9.6   | 60 | 0  |

#### PEARSON'S PLAYOFF RECORD

| Year | Club    | No. | Yds | Avg. | LG | TD |
|------|---------|-----|-----|------|----|----|
|      | Atlanta | 4   | 107 | 26.8 | 36 | 0  |

| FALCONS ON THE F | OAD                                 |
|------------------|-------------------------------------|
| Seattle          | Red Lion Inn (202) 246-8600         |
| San Diego        | Islandia Hyatt(704) 224-3541        |
| Minnesota        | Bloomington Marriott (612) 854-7441 |
| New England      | Boston Marriott                     |
| San Francisco    | Dunfey, San Mateo (415) 573-7661    |
| New Orleans      | Hyatt Regency (504) 561-1234        |
| Buffalo          | Sheration Inn-East (716) 681-2400   |
|                  | Marriott Pavillion (314) 421-1776   |
| Philadelphia     | Hyatt Cherry Hill (609) 662-3131    |
| Los Angeles      | Newport Marriott                    |
| Home Games       | Falcon Inn (404) 945-6751           |
|                  |                                     |

# Robert Pennywell • 59

LINEBACKER • GRAMBLING • 4th YEAR
HT: 6-1 • WT: 222 • BORN: 11/6/54

**OBTAINED:** Free Agent, 1977

PRO: Started every game during past two seasons at middle linebacker, demonstrating ability to make the big play. A 39-yard touchdown interception iced victory over 49ers in season finale. Returned pass interception 20 yards two years ago to insure win over



Detroit. Received first chance to play in '77 when Fulton Kuykendall injured Won starting job at middle linebacker in '78 training camp from Ralph Ortega and has started 32 consecutive regular season contests. Assets are excellent strength and tackling ability. Regarded as best tackler among Atlanta LB corps. Has demonstrated good ability to reach the quarterback with three sacks in '77 and 6½ in '78. Was originally a sixth round draft choice by 49ers in 1976, but sat out season after being cut in preseason, "I wasn't mentally prepared for the game any more," says Robert. "At that time I thought it was the best thing to do." Has returned two of three career pass interceptions for touchdowns. Games: 1977 (14), 1978 (16), 1979 (16).

COLLEGE: Pennywell played under the famed Eddie Robinson at Grambling, where he led the team in tackles as a senior.

PERSONAL: Robert worked as a management trainee for a gourmet food services operation during the offseason. His cousin, Carlos, is a wide receiver for the New England Patriots. Born: Shreveport, La. Residence: Norcross, Ga. Married (Debra), one child (Ketria).

#### PENNYWELL'S PRO RECORD

|      |         | INT | ERCEPTIONS |      |      |    |
|------|---------|-----|------------|------|------|----|
| Year | Club    | No. | Yards      | Avg. | Long | TD |
| 1977 | Atlanta | . 2 | 30         | 15.0 | 20   | 0  |
| 1978 | Atlanta |     |            | None |      |    |
|      | Atlanta |     | 39         | 39.0 | 39   | 1  |
| TOTA | LS      | 3   | 69         | 23.0 | 39   | 2  |

Note: Touchdowns vs. Detroit (11-13-77) and San Francisco (12-16-79)

# Tom Pridemore • 27

SAFETY • WEST VIRGINIA • 3rd YEAR HT: 5-10 • WT: 186 • BORN: 4/29/56

OBTAINED: Draft, 9th round, 1978

PRO: Consistent play wavered little from week to week. Enjoyed best game against Philadelphia when pass interception set up winning touchdown. Experience gained during past two seasons should help, particularly against the pass. Plays the run as



well as any free safety in NFL, says secondary coach Jerry Glanville. Willingness to hit and tackle are assets, and only needs to improve overall vi-

sion of field to become one of better safeties in league. Excellent strength for size. Led secondary in tackles for second consecutive year. Pressed into starting duty as a rookie when regular Ray Easterling was injured in second game of season. Alternated with Easterling last year until injury of Reed. Also excels in punt coverage. Blocked punt in season opener against Houston in '78 was recovered in end zone for game winning score. Was selected AP Defensive Player of the Week in '78 for outstanding performance against Detroit when he made fourth down tackle at the goal line and then recorded a sack on a fourth down play at the Falcon 12-yard line. Games: 1978 (16), 1979 (16).

COLLEGE: Pridemore was the fifth all-time interception yardage leader when he completed his career at West Virginia. Obtained B.S. in Business Management.

PERSONAL: Ran for House of Delegates in West Virginia and will begin his term in January providing he wins November election. Born: Ansted, W. Va. Residence: Ansted, W. Va. Single

|      |         |      | PRI                   | DEMOR | E'S PRO P | ECOR | )   |      |      |       |      |  |
|------|---------|------|-----------------------|-------|-----------|------|-----|------|------|-------|------|--|
|      | IN      | TERC | RCEPTIONS KICKOFF RET |       |           |      |     |      |      | TURNS | URNS |  |
| Year | Club    | No.  | Yds.                  | Avg.  | Long      | TD   | No. | Yds. | Avg. | Long  | TD   |  |
| 1978 | Atlanta | 1    | 0                     | 0.0   | 0         | 0    | 4   | 71   | 17.8 | 20    | 0    |  |
| 1979 | Atlanta | 2    | 20                    | 10.0  | 9         | 0    | 9   | 111  | 123  | 21    | 0    |  |
| TOTA | LS      | 3    | 20                    | 6.7   | 0         | 0    | 13  | 182  | 14.0 | 21    | 0    |  |



# Frank Reed • 28

| SAFETY   | WASHINGTON |   | 5th YEAR      |
|----------|------------|---|---------------|
| HT: 5-11 | WT: 193    | • | BORN: 5/13/54 |

OBTAINED: Draft, 8th round, 1976

PRO: Absence was severely felt after being injured in 11th game against the Giants. Has ability to be among best strong safeties in NFL. Provides excellent coverage of tight end and quickness helps on goal line situations. End zone interception against

Saints in New Orleans swung momentum to Falcons. Played cornerback first two years before moving to safety with trade of Ray Brown to Saints. Five fumble recoveries in 1978 tied club record. Ability to blitz reflected in two sacks against Rams on Monday Night TV in '78. Also recorded punt blocks against New Orleans in '77 and Tampa Bay in '78. "Frank has the ability and toughness to be a defensive leader," says Bennett. Games: 1976 (14), 1977 (14), 1978 (16), 1979 (11).

**COLLEGE:** Reed originally went to Washington as a receiver, but was moved to the secondary after his freshman season.

PERSONAL: Rehabilitation dominated Reed's offseason, but he finds silver lining in his misfortune. "Because of the injury, I'm probably entering the season in the best shape of my career." Four of the eleven children in Reed's family played college football. Born: Seattle, Wash. Residence: Decatur, Ga. Single.

#### REED'S PRO RECORD

#### INTERCEPTIONS

| Year | Club    | No. | Yds. | Avg. | TD |
|------|---------|-----|------|------|----|
| 1976 | Atlanta | 3   | 48   | 16.0 | 0  |
| 1977 | Atlanta |     | 1    | None |    |
| 1978 | Atlanta | 0 1 | 38   | 38.0 | 0  |
| 1979 | Atlanta | . 2 | 0    | 0.0  | .0 |
| TOTA | LS      | 6   | 86   | 24.3 | 0  |

REED'S SINGLE GAME CAREER HIGHS -

Interceptions—1 (Six Times)

Longest Return—42 (9-18-76 vs. LA)

Yards Interceptions—42 (9-18-76 vs. LA)

# Billy Ryckman • 82

WIDE RECEIVER • LOUISIANA TECH • 4th YEAR
HT: 5-11 • WT: 172 • BORN: 2/28/55

OBTAINED: Draft, 10th round, 1977

PRO: Return of Alfred Jenkins cut Ryckman's playing time drastically last season, but he still made the most of his opportunities. Of his four receptions, two were good for touchdowns against Seattle on Monday Night. "The opportunities just did not present



themselves last season for Billy, but there is still no finer pair of hands in the league," says Bennett. "We were very impressed with the way he maintained his spirit in what had to be a disappointing season for him." The previous season Ryckman had gained a starting berth when Jenkins sustained a broken collarbone and responded with 45 catches. His best day was an eight catch, 107 yard performance against Chicago, but his most dramatic catch was a diving reception against Washington to set up a game winning field goal against the Redskins. Also had a 59-yard game tying touchdown pass with less than a minute remaining to set up Atlanta victory at San Francisco in '78. Had three or more catches seven times two years ago. Only caught one pass as a rookie, but it was good for a touchdown during the '77 season finale against New Orleans. Has also been used as punt returner during past two years and his 339 yards is fourth on Falcon career list. "I'm so slow that it fools all those guys after chasing people like Rick Upchurch," explains Billy, Games: 1977 (14), 1978 (16), 1979 (14).

COLLEGE: As in the pros, Ryckman spent much of his time waiting for a chance behind the likes of Roger Carr (Baltimore) and Pat Tilley (Cardinals). As a senior he lead the nation in receiving with 77 catches for 1,382 yards.

PERSONAL: Ryckman's offseason activities over the past few years have included work as a mortician, a sand blaster, and a truck driver. Born: Lafayette, La. Residence: Norcross, Ga. Married (Patrice).

#### RYCKMAN'S PRO RECORD

|      |         |     | PUNT RETURNS |      |    |    |     |     |      |      |    |    |
|------|---------|-----|--------------|------|----|----|-----|-----|------|------|----|----|
| Year | Club    | No. | Yds.         | Avg. | LG | TD | No. | FC  | Yds. | Avg. | LG | TD |
| 1977 | Atlanta | 1   | 5            | 5.0  | 5  | 1  | .7  | 2   | 40   | 5.7  | 20 | 0  |
| 1978 | Atlanta | 45  | 679          | 15.1 | 59 | 2  | 28  | 17  | 227  | 8.1  | 38 | 0  |
| 1979 | Atlanta | 4   | 59           | 14.8 | 20 | 2  | 12  | - 5 | 72   | 6.0  | 15 | 0  |
| TOTA | 15      | 50  | 7/3          | 149  | 59 | 5  | 47  | 24  | 339  | 72   | 38 | 0  |

#### RYCKMAN'S PLAYOFF RECORD

| Year | Club    | No. | Yds. | Avg. | LG | TD | No. I | FC | Yds | Avg | LG | TD |
|------|---------|-----|------|------|----|----|-------|----|-----|-----|----|----|
| 1978 | Atlanta | 2   | 27   | 13.5 | 22 | 0  | 5     | 0  | 14  | 2.8 | 13 | 0  |

#### RYCKMAN'S SINGLE GAME HIGHS -

Receptions—8 (11-19-78 vs. Chicago) Yards Receiving—107 (11-19-78 vs. Chicago) Longest Reception—59 (10-22-78 vs. SF) TD Receptions—2 (10-29-79 vs. Seattle)



## Paul Ryczek • 53

| CENTER  | VIRGINIA | 7th YEAR      |
|---------|----------|---------------|
| HT: 6-2 | WT: 230  | BORN: 6/25/52 |

OBTAINED: Draft, 10th round, 1974

PRO: Has been backup to All-Pro center Jeff Van Note for six years while handling all Falcon long snapping responsibilities. Only starting assignments came in final four games of 1976 season when Ryczek played key role on Falcons' 17-10 upset of Dallas

Cowboys. Annually ranks as one of the top down-field coverage men on Falcon special team units. Has never missed a game. Games: 1974 (14), 1975 (14), 1976 (14), 1977 (14), 1978 (16), 1979 (16).

COLLEGE: Paul, like his brother Dan, played at the University of Virginia where he was All-Atlantic Coast Conference. Obtained B.S. in Business.

**PERSONAL:** Ryczek is a regular entry in the annual Peachtree Road race and also captain of the Falcon basketball team during the offseason. Born: Mentor, Ohio. Residence: Roswell, Ga. Married (Carol), one child (Zachary).



### Dave Scott • 70

OFFENSIVE GUARD • KANSAS • 5th YEAR
HT: 6-4 • WT: 265 • BORN: 12/26/53

OBTAINED: Draft, 3rd round, 1976

PRO: Still needs consistency to become one of the top offensive guards in the National Football League, but continues to show improvement yearly. Pass blocking has improved greatly and has potential to be a devastating run blocker. Excellent strength and

bulk are attributes, but needs to improve finesse and agility. "He's developing into one of the finer guards in the NFL," says Bennett. "He comes off the ball extremely well, and his experience has reduced his mistakes greatly." Enjoyed excellent games against Oakland, San Diego, and at Los Angeles, when the Falcons ran over his side for most of their 200 yards on the ground. Also enjoyed strong performance in 1978 against Dallas in playoff contest. "He's proven that he can excel against some of the top defensive units in football," says line coach Bill Walsh. "Now he has to learn that he can play that way week after week, regardless of the competition." Games: 1976 (13), 1977 (14), 1978 (16), 1979 (16).

COLLEGE: Scott combined his size and quickness to earn All-American honors at the University of Kansas.

**PERSONAL:** Dave is an accomplished speaker and devotes the majority of his spare time during the offseason to youth and religious activities. Born: Hackensack, N.J. Residence: Decatur, Ga. Married (Clarice).

### Don Smith . 65

DEFENSIVE END • MIAMI (FLA.) • 2nd YEAR HT: 6-5 • WT: 248 • BORN: 5/9/57

OBTAINED: Draft, 1st round, 1979

PRO: Moved into starting lineup during season's second week when Merrow was lost with toe injury. Led club in sacks with nine, including single game high of three against Green Bay. Outstanding toughness and quickness should make him fixture in Falcon defenders.

sive front. "He's still learning, but no one in the NFL goes at his job with more effort," says Bennett. Played instrumental role in victory over Philadelphia with sack of Jaworski, and made pivotal play of Green Bay game with fumble causing sack of quarterback. Games: 1979 (16).

COLLEGE: Durability and strong pass rush earned Smitty host of All-American honors at Miami: Never missed a game for Hurricanes while recording 17 sacks. Received a B.S. in Physical Education.

**PERSONAL:** Trap shooting and water skiing among hobbies. Father played professional baseball. Smith showed overall athletic ability while scoring 46 points in high school basketball game. Born: Oakland, Calif. Residence: Palm Harbor, Fla. Single.



### Haskel Stanback • 24

RUNNING BACK HT: 6-0 TENNESSEE WT: 210 7th YEAR BORN: 3/19/52

OBTAINED: Trade, Cincinnati, 1974

PRO: Although his playing time was reduced by improved depth in the backfield, Stanback again proved to be a valuable cog in the Falcon rushing game. He led the team in rushing TD's with five and averaged 5.6 yards on 36 attempts. His 55-yard touchdown

gallop against Detroit was the third longest scoring run in Falcon history, and his five scoring runs raised his career leading total 25. Enters seventh season as the second all-time leading rusher in Falcon history with 2,662 yards, ranking only behind Dave Hampton. Has also caught 98 career passes to place seventh on club's all-time receiving charts. "It was difficult not playing as much last year, but the guys in front of me were doing a good job," says Stanback. Stanback enjoyed his best season in 1977 when he rushed for 873 yards and had 30 catches for 261 yards. Biggest day of that season, and of career, was 129-yard effort against New Orleans in the season finale. Only other 100 + game came against Tampa Bay (1978) when he gained 112 yards on rain soaked field. Originally drafted in the fifth round of the 1974 draft by Cincinnati, but came to the Falcons in a preseason trade. Games: 1974 (13), 1975 (14), 1976 (14), 1977 (14), 1978 (15), 1979 (13).

COLLEGE: Stanback had the same nose for the end zone as he scored 20 touchdowns while rushing for 1,730 yards at Tennessee. His biggest day was a 133-yard performance against Alabama. Obtained B.A. in Business Transportation.

PERSONAL: Haskel spent the offseason in automobile sales for the second consecutive year. Born: Kannapolis, N.C. Residence: Marietta, Ga. Married (Doris).

#### STANBACK'S PRO RECORD

| RUSHING         PASS RECEIVING           Year Club         Att.         Yds.         Avg.         LG         TD         No.         Yds.         Avg.         Lc           1974         Atlanta         57         235         4.1         23         1         8         39         4.9         Lc           1975         Atlanta         105         440         4.2         26         5         14         115         8.2           1976         Atlanta         95         324         3.4         30         3         21         174         8.3           1977         Atlanta         247         873         3.4         35         6         30         261         8.7           1978         Atlanta         188         588         3.1         26         5         12         108         9.0           1979         Atlanta         36         202         5.6         55t         5         13         89         6.8           TOTALS         728         2662         3.6         55t         25         98         786         8.0 |         |      |         |      |      |      |     |    |                |      |      |      |    |  |  |  |
|--|---------|------|---------|------|------|------|-----|----|----------------|------|------|------|----|--|--|--|
| 1974 Atlanta 57 235 4.1 23 1 8 39 4.9 1975 Atlanta 105 440 4.2 26 5 14 115 8.2 1976 Atlanta 95 324 3.4 30 3 21 174 8.3 1977 Atlanta 247 873 3.4 35 6 30 261 8.7 1978 Atlanta 188 588 3.1 26 5 12 108 9.0 1979 Atlanta 36 202 5.6 55t 5 13 89 6.8   | RUSHING |      |         |      |      |      |     |    | PASS RECEIVING |      |      |      |    |  |  |  |
| 1975 Atlanta 105 440 4.2 26 5 14 115 8.2<br>1976 Atlanta 95 324 3.4 30 3 21 174 8.3<br>1977 Atlanta 247 873 3.4 35 6 30 261 8.7<br>1978 Atlanta 188 588 3.1 26 5 12 108 9.0<br>1979 Atlanta 36 202 5.6 55t 5 13 89 6.8   | Y       | Year | Club    | Att. | Yds. | Avg. | LG  | TD | No.            | Yds. | Avg. | Long | TD |  |  |  |
| 1976 Atlanta 95 324 3.4 30 3 21 174 8.3<br>1977 Atlanta 247 873 3.4 35 6 30 261 8.7<br>1978 Atlanta 188 588 3.1 26 5 12 108 9.0<br>1979 Atlanta 36 202 5.6 55t 5 13 89 6.8   | 1       | 1974 | Atlanta | 57   | 235  | 4.1  | 23  | 1  | 8              | 39   | 4.9  | 18   | 0  |  |  |  |
| 1977 Atlanta 247 873 3.4 35 6 30 261 8.7<br>1978 Atlanta 188 588 3.1 26 5 12 108 9.0<br>1979 Atlanta 36 202 5.6 55t 5 13 89 6.8  | 1       | 1975 | Atlanta | 105  | 440  | 4.2  | 26  | 5  | 14             | 115  | 8.2  | 14   | .0 |  |  |  |
| 1978 Atlanta 188 588 3.1 26 5 12 108 9.0 1979 Atlanta 36 202 5.6 55t 5 13 89 6.8   | 1       | 1976 | Atlanta | 95   | 324  | 3,4  | 30  | 3  | 21             | 174  | 8.3  | 28   | 1  |  |  |  |
| 1979 Atlanta   | 1       | 1977 | Atlanta | 247  | 873  | 3.4  | 35  | 6  | 30             | 261  | 8.7  | 36   | 0  |  |  |  |
|  | 1       | 1978 | Atlanta | 188  | 588  | 3.1  | 26  | 5  | 12             | 108  | 9.0  | 20   | 0  |  |  |  |
| TOTALS 728 2662 3.6 55t 25 98 786 8.0  | 1       | 1979 | Atlanta | 36   | 202  | 5.6  | 55t | 5  | 13             | 89   | 6.8  | 22   | 0  |  |  |  |
|  | 7       | TOTA | LS      | 728  | 2662 | 3.6  | 55t | 25 | 98             | 786  | 8.0  | 36   | 1  |  |  |  |

#### STANBACK'S PLAYOFF RECORD

| Year | Club<br>Atlanta | Att. | Yds. | Avg. | LG | TD | No. | Yds. | Avg. | Long | TD |
|------|-----------------|------|------|------|----|----|-----|------|------|------|----|
| 1978 | Atlanta         | . 25 | 120  | 4.8  | 14 | 0  | 2   | 7    | 3.5  | 7    | 0  |

#### - STANBACK'S SINGLE GAME HIGHS

Yards Rushing — 129 (12-18-77 vs. NO)
Rushing Attempts—27 (10-23-77 vs. Chicago:

10-2-77 vs. NYG) Longest Run – 55t (9-23-79 vs. Detroit) TD Rushing – 2 (last time, 12-16-79 vs. SF) Receptions -- 6 (10-31-76 vs. NO; 10-2-77 vs. NYG)

Yards Receiving -71 (10-31-76 vs. NO) Longest Reception - 36 (9-25-77 vs. Washington)

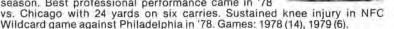
TD Receiving-1 (10-31-76 vs. NO)

# Ray Strong • 25

FULLBACK • NEVADA-LAS VEGAS HT: 5-9 • WT: 184 • 3rd YEAR
 BORN: 5/7/56

OBTAINED: Draft, 10B round, 1978

PRO: A knee injury kept Strong on the injured reserve list until midseason. Played primarily special teams upon return. Was team's fourth leading rusher as a rookie with 99 yards, but carried only twice last season. Best professional performance came in '78



COLLEGE: Strong averaged 5.9 yards per carry as a senior at UNLV while rushing for 843 yards and 416 yards in pass receiving.

PERSONAL: Ray relaxed during the offseason by playing softball. Born: Berkeley, Calif. Residence: Hayward, Calif. Married (Janine), two children (Tanasha, Raymond).

#### STRONG'S PRO RECORD

| RUSHING |      |      |      |    | RECEIVING |     |      |      | KICKOFF RETURNS |    |     |      |      |     |    |
|---------|------|------|------|----|-----------|-----|------|------|-----------------|----|-----|------|------|-----|----|
| Year    | Att. | Yds. | Avg. | LG | TD        | No. | Yds. | Avg. | Long            | TD | No. | Yds. | Avg. | LG. | TD |
| 1978    | . 30 | 99   | 3.2  | 14 | 2         | 7   | 56   | 8.0  | 21              | 0  | 3   | 50   | 16.7 | 23  | 0  |
| 1979    | . 2  | 7    | 3.5  | 4  | 0         | - 3 | 6    | 6.8  | 6               | 0  | 15  | 343  | 22.9 | 33  | 0  |
| TOTALS  | 32   | 106  | 3.3  | 14 | 2         | B   | 62   | 7.8  | 21              | 0  | 18  | 393  | 21.8 | 33  | 0  |

# R. C. Thielemann • 68

| GUARD   | ARKANSAS | 4th YEAR      |
|---------|----------|---------------|
| HT: 6-4 | WT: 250  | BORN: 8/12/55 |

OBTAINED: Draft, 2nd round, 1977

PRO: Shoulder separation slowed Thielemann's development after the best start of his career. Injured in the season's second game against Philadelphia after a brilliant performance in the opener at New Orleans. Upon his return five weeks later, Thielemann



was forced to wear a shoulder brace, but was still reinjured in the 15th week against Los Angeles, Nevertheless, size, speed, and strength should make him a premier lineman. Makes few mental errors as football savvy and quickness are strengths. Still needs to improve drive blocking, but progress should come with added strength when healthy. Most outstanding performance came against Chargers' Wilbur Young in Falcons' 28-26 upset of San Diego. Also played extremely well at New Orleans and Philadelphia before being injured. Played remainder of season without maneuverability, but still enjoyed strong performance against Tampa Bay and Chargers, "R. C. has some of the things you don't teach-strength, balance, and desire," says offensive line coach Bill Walsh. Remains one of strongest players on squad, bench pressing over 425 pounds. Played every down as a rookie in '77 when he was named to the NFL All-Rookie team.

Missed only one half with sore knee (Cincinnati) during second season before shoulder injury. Games: 1977 (14), 1978 (16), 1979 (11).

COLLEGE: Thielemann was a two-time All-Southwest Conference player, first as a guard during his junior season and then as a center as a senior.

**PERSONAL:** Most of offseason time spent rehabilitating, but also found time to devote many hours as a coach for Georgia Special Olympics. Born: Houston, Tex. Residence: Norcross, Ga. Single.



### Jeff Van Note • 57

CENTER • KENTUCKY • 12th YEAR HT: 6-2 • WT: 247 • BORN: 2/7/46

OBTAINED: Draft, 11th round, 1969

PRO: Van Note was at the peak of his game last year while earning All-NFC honors for the third time in career. Enjoyed a very consistent season with best performances coming at New Orleans, at Philadelphia, vs. Green Bay, at Los Angeles, at San Diego, and

in finale vs. San Francisco. "He's a ready made product," says offensive line coach Bill Walsh. Especially noted for outstanding downfield blocking, where hustle and desire obvious. "Downfield blocking is just wanting to be there," says head coach Leeman Bennett. "It's what often separates a Jeff Van Note from average offensive linemen." Despite success, Van Note is always studying different methods to handle and operate against defense. "About the only thing he needs is still more strength in his legs, and he's working on that." says Walsh. Other All-Pro years came in 1974 and 1975. Only injury killed post season honor chances in 1976 when out last four games with knee injury. Those four games the only games missed by Van Note since 1970. Spent first year of career with Huntsville of the Continental Professional League while making conversion from college linebacker to professional center. Games: 1969 (1), 1970 (14), 1971 (14), 1972 (14), 1973 (14), 1974 (14), 1975 (14), 1976 (10), 1977 (14), 1978 (16), 1979 (16).

COLLEGE: Van Note never played offense while at Kentucky although he went there as a running back. His entire career was spent at linebacker. Received B.S. in Political Science.

PERSONAL: Van Note returned to his native Kentucky for the offseason to workout and contemplate his future plans following his playing days. Born: South Orange, N.J. Residence: Louisville, Ky. Married (Dee), three children (Beau, Ben, Blaine).

### **FUTURE SUPER BOWLS**

Super Bowl XV Jan. 25, 1981 Superdome, New Orleans Super Bowl XVI Jan. 24, 1982 Silverdome, Pontiac Super Bowl XVII Jan. 30, 1983 Rose Bowl, Pasadena

### Joel Williams • 58

LINEBACKER • WISCONSIN-LaCROSSE
HT: 6-0 • WT: 215 •

2nd YEAR
 BORN: 12/13/56

OBTAINED: Waivers, Miami, 1979

PRO: Joined Falcons prior to regular season and impressed coaches with play in late season. Played extensively during final three games, catching Bennett's eye. "Joel has great athletic ability, maybe as much as any linebacker on our squad," states

Bennett. Could be a big key as Falcons move to 3-4 alignment more in '80. Signed as a free agent by Dolphins and waived on final cut prior to regular season. Excellent special teams member. Games: 1979 (16).

COLLEGE: Williams left his native Florida for Wisconsin where he was a four-year starter. Received B.S. in Business.

PERSONAL: Joel was no stranger to the National Football League since he grew up next to the Dolphin training camp at Biscayne. Born: Miami, Fla. Resience: Norcorss, Ga. Single.

# James Wright . 83

TIGHT END • TEXAS CHRISTIAN • 3rd YEAR HT: 5-3 • WT: 240 • BORN: 9/1/56

OBTAINED: Draft, 7B round, 1978

PRO: Injuries have prevented any rapid development by Wright during first two professional seasons. Last season was completely lost with a training camp knee injury. His progress as a rookie was retarded by nagging ankle injury sustained in season opener

against Houston. "We still have not been able to get an accurate evaluation of James because of his injuries," says Bennett. Games: 1978 (13), 1979 (0, injured reserve).

COLLEGE: Wright played two seasons at Texas Christian, where he caught 27 passes while being used primarily as a blocker. Received a B.S. in Psychology.

PERSONAL: Nicknamed "Cornbread." Very interested in working with youth development. Born: Fort Hood, Tex. Residence: Brenham, Tex. Married (Glenda).

#### WRIGHT'S PRO RECORD

|      |                            | RECE | IVING      |                          |                      |         |          | KICK | OFF RET      | TURNS      |     |
|------|----------------------------|------|------------|--------------------------|----------------------|---------|----------|------|--------------|------------|-----|
|      | Club<br>Atlanta<br>Atlanta | No.  | Yds.<br>26 | Avg.<br>13.0<br>nlured R | Long<br>18<br>eserve | TD<br>Q | No.<br>2 | Yds. | Avg.<br>15.5 | Long<br>31 | 0 = |
| TOTA | 3133341000                 | 2    | 26         | 13.0                     | 18                   | 0       | 2        | 31   | 15,5         | 31         | 0   |



### Jeff Yeates • 79

DEFENSIVE END HT: 6-3 BOSTON COLLEGE WT: 248 • 9th YEAR
 BORN: 8/3/51

OBTAINED: Waivers, Buffalo, 1976

PRO: Has turned into defensive stalwart since coming to Falcons on waivers from Buffalo during 13th week of '76 season. Moved into starting lineup with retirement of Claude Humphrey after fourth game of '77 season and has not missed a starting call since.

Possibly best Falcon defensive lineman vs. the rush. Has versatility to play either end or tackle. "There is not a tougher man on our team," says Bennett. "Jeff runs out there for introductions, and you don't see how he can do it, but no one gets the job done better when they line up." During playoff campaign of '78, Yeates twice made clutch tackles vs. New Orleans to enable the Falcons to get the football for game winning drives. Tied Falcon team record of five fumble recoveries last season. A fourth round draft choice by Buffalo in 1973. Games: 1973 (0, injured reserve), 1974 (10), 1975 (13), 1976 (5—3 Buffalo, 2 Atlanta), 1977 (14), 1978 (16), 1979 (16).

COLLEGE: Yeates earned All-East honors while playing in the middle of the defensive line at Boston College. Received B.S. in Business Management.

PERSONAL: Yeates moved his permanent residence to Atlanta during the offseason and was a regular during the offseason conditioning program. Born: Buffalo, N.Y. Residence: Roswell, Ga. Married (Sue), two children (Tracy, Gretchen).



### Mike Zele • 63

DEFENSIVE TACKLE

KENT STATE
 WT: 236

2nd YEAR BORN: 7/3/56

OBTAINED: Draft, 5th round, 1979

PRO: Played very sparingly until final game of the season against San Francisco. Was impressive in limited performances and could be a sleeper for '80 campaign. "He doesn't impress you until he's on the field," observes Stanley. "He finds a way to get the

job done." Special team stalwart during '79 season. Improved strength should aid play. Games: 1979 (13).

COLLEGE: Ulcerative colitis slowed Zele's career at Kent State, but he still earned two-time All-MAC honors. Led the MAC in tackles-for-losses during senior season with 19 and finished career with 55 tackles behind the line of scrimmage.

PERSONAL: Returned to Kent State during offseason to complete work on his business management degree. Born: Euclid, Ohio. Residence: Euclid, Ohio. Single.

Several veteran players joined the Falcons during the 1979 regular season but did not play.

# **Late Season Additions**

| Chuck C | orreal |    | oc    | Penn State    |
|---------|--------|----|-------|---------------|
| HT: 6-3 | •      | WT | : 247 | Born: 5/17/56 |

Signed for last three games of '79, but did not play. Will try to contend for backup position and long snapping duty. An eighth round draft choice of Eagles in 1979. Was starting center at Penn State in his final two seasons. Awarded an NCAA Postgraduate Scholarship in addition to National Football Foundation and Hall of Fame Scholar-Athlete Award. Was an outstanding student in Middle East history. Born: Uniontown, Pa. Residence: Norcross, Ga. Married (Debbie).

| Larry Fo | rtner |   | QB     | Miami, Ohio    |
|----------|-------|---|--------|----------------|
| HT: 6-4  | •     | W | T: 212 | Born: 12/24/55 |

Signed with Falcons for final game of '79 season, replacing R. C. Thielemann on roster. Was drafted in the 12th round by Dolphins in '79, but released during training camp. Led Miami of Ohio to 18-3 record during junior and senior seasons, including Mid-American championship in 1977. Was selected team's MVP. Was responsible for 45 touchdowns in three seasons—27 passing and 18 running—and established Redskin records of 554 attempts, 227 completions, and 3,667 yards passing and 4,588 yards total offense. One of ten children. Once cleared 6-9 in high jump. Born: Huntington, W. Va. Residence: Lorain, Ohio. Single.

| Jerome K | ing |   | DB     |   | Purdue       |
|----------|-----|---|--------|---|--------------|
| HT: 5-10 |     | W | T: 173 | • | Born: 1/4/55 |

Signed with Falcons prior to eleventh week, but injured knee during first day of practice. Spent remainder of year on injured reserve. Had begun '79 season as free agent for St. Louis. Was three year starter at cornerback for Boilermakers, intercepting four passes. Also returned 42 punts for 213 yards. One of many candidates for Falcon secondary. Starred on club's offseason basketball squad. Born: Jersey City, N.J. Residence; Norcross, Ga. Single.







Miller

Curry

Jones

## 1980 Draft Choices

Junior Miller

Nebraska

HT: 6-4

WT- 235

Born: 11/26/57

D1

"The best pure tight end since Riley Odoms and Russ Francis," according to Falcon Scouts . . . 4.6 speed for 40 . . . holds Cornhusker TE records for most single-season catches (33), game, season, career yardage, and most TD's by a tight end in a season ... 13 of 61 college receptions were for touchdowns . . . averaged 18.4 yards per catch for career . . . also gained 79 yards on seven rushing attempts . . . good natural strength (power cleans 297 pounds) . . . best game of college career vs. Kansas State (five catches. 124 yards, one touchdown) . . . had 70-yard TD grab vs. Penn State . . . AP 1st team All-American ... UPI 1st Team ... NEA 1st Team ... Football Coaches 1st Team . . . Football Writers 1st Team . . . Sporting News 1st Team . . . also on AP All-American strength team . . . scored every third time he caught ball in '79 (seven TD's on 21 catches) ... Idol is Billy Joe DuPree ... Kansas Coach Don Fambrough after Miller caught two 44-yard TD passes ... "It was so amazing watching him outrun our defensive backs. It looked like a bunch of gnats chasing an elephant downfield . . . and the elephant was winning." Also highly regarded as blocker ... Born: Nov. 26, 1957 ... Midland, TX.

## **Buddy Curry**

LB

North Carolina

HT: 6-3

WT: 221

Born: 6/4/58

D2

"Size and style of play very similar to Fulton Kuykendall," according to scouting report ... great range ... drops very well against the pass ... can play both inside and outside linebacking spots . . . All-ACC Academic selection ... AP Honorable Mention A-A ... His 12 career interceptions are the most by any LB in North Carolina history ... Sports Illustrated Player of the Week for 14 tackles, two interception performances against Pittsburgh . . . greatest attribute is consistency . . . Was also All-ACC as a sophomore and Tar Heels' Defensive MVP in '77 Liberty Bowl ... Had 21 tackle performance, one interception vs. N.C. State . . . started as a collegian since sixth game of freshman season ... father (Jessel) played basketball at Kentucky . . . led Tar Heels in tackles for three consecutive years . . . Born: June 4, 1958 . . . Danville, VA.







Hipp



Vassar

Earl Jones

CB

Norfolk State

HT: 6-0

WT: 178

Born: 7/19/57

D3

Size and speed could make him an immediate asset Falcon Secondary . . . has 4.6 speed in 40 . . . ran for Norfolk State 400 and 800 meter relay teams . . . played safety first two years in college before moving to cornerback . . also played two years of college basketball . . . had 10 career interceptions, including four as senior . . . one TD interception . . . had 171 tackles for career with 71 pass deflections . . "He has the speed to cover well, but we will have to wait until camp to see how he compares," says coach Leeman Bennett . . . also valuable special teams player, blocking two punts as senior . . . will graduate with a chemistry major . . participated in Black College All-Star game . . . Born July 19, 1957 . . . Tuscaloosa, Ala.

Jim Laughlin

LB

.

**Ohio State** 

HT: 6-0

WT: 212

\_

Born: 7/5/58

D4A

Came from obscurity to All-Big 10 honors during senior season ... played sparingly during first three seasons at fullback, tight end, and linebacker ... earned starting job as senior and led Buckeyes to Big 10 Championship and Rose Bowl berth ... named UPI All-Big 10 and Chicago Tribune All-Conference ... projected as outside linebacker where speed is asset ... served as Buckeye Co-Captain during '79 season ... very knowledgeable and smart player ... won NCAA scholarship in business administration ... honor student ... scouts predict could be very valuable on special teams while challenging for squad berth ... "He's a very instinctive player who showed great athletic ability when he got an opportunity to play," says scout Bobby Riggle ... also played baseball for Buckeyes ... finance major ... Born ... July 5, 1958 ... Lyndhurst, OH.

I. M. Hipp

RB

.

Nebraska

HT: 5-9

WT: 192

Born: 2/15/56

D4B

The all-time Cornhusker leading rusher with 3,040 yards after going to Nebraska as a walk-on player... slowed as a senior with "turf toe" after rushing for over 1,000 yards as a sophomore and junior... only Husker to ever rush for back-to-back 1,000 yard seasons... had three 200-yard, ten 100-yard games during college career... great acceleration and balance...







Johnson

career best was 254 yard (school record) performance against Indiana on 28 attempts . . . full name is Isaiah Moses Walter Hipp . . . "can be better than Billy Sims when he's not hurt," praises Cornhusker and Falcon teammate Junior Miller . . . great leg strength . . . 915 pounds on leg sled . . . also has 31" vertical jump . . . was most valuable player in '80 Japan Bowl with 82 yards and one TD on 13 carriers ... has 4.5 speed in 40 ... Born: Feb. 15, 1956 . . . Chapin, S.C.

**Brad Vassar** 

LB

Pacific

HT: 6-1

WT: 218

Born: 4/24/57

D5A

Tremendous defensive instinct led to selection as UPI 1st team All-West Coast despite not playing in highly-publized conference (PCAA) ... was 3rd team All-American on College and Pro Football Newsweekly ... AP honorable mention as a junior and senior ... transferred to Pacific from UCLA where he started as a freshman vs. Ohio State in 1976 Rose Bowl . . . had 13 tackles in '80 East-West Shrine Game . . . PCAA Defensive Player of the Week vs. Utah State when he had 23 tackles... had 22 stops vs. Arizona State as a junior before sustaining knee injury that took him out of last six. games of season ... boa constrictor for a pet ... projected as a middle linebacker ... Therapeutic Recreation major ... Born: April 24, 1957 ... Sonora, CA.

Kenny Johnson

Mississippi State

HT: 5-10

WT: 169

Born: 1/7/58

D5B

Overcomes limited size with toughness and willingness to hit ... leading tackler for Mississippi State as senior with 69 solo stops and 44 assists . . . also deflected 10 passes ..., finished career as all-time leading pass interceptor for Bulldogs with 13 . . . also utilized as a punt returner with a long of 37 yards against Alabama in 1978 . . . participated in Senior Bowl . . . best game last year against Mississippi, 15 solo tackles and four assists ... gets excellent jump on ball," says scout Bill Striegel ... majored in education . . . Born: Jan. 7, 1958 . . . Moss Point, Miss.

Mike Davis

Colorado

HT: 6-1

WT: 213

Born: 12/1/57

D6

Moved to strong safety as a senior where tackling ability earned him All-America honorable mention . . . led Buffalo defensive backs in tackles as a senior with 58 . . . was also main punt returner, returning a school record 84







Keller



Bellamy

kicks during career ... had excellent junior season ... excellent athletic ability ... good body control ... fluid ... strong point is pass defense ... also above average against run ... was wishbone quarterback in high school, rushing for 32 touchdowns . . . has 4.65 speed in 40 . . . majored in physical education . . . Born: Dec. 1, 1957 . . . Bryan, TX . . . six pass interceptions for career.

### Mike Smith

WR

Grambling

HT: 5-10

WT: 194

Born: 4/28/58

Reminds scouts of Sammy White of Vikings . . . not a burner, but runs good patterns and has soft hands ... also runs well after catch ... "very nifty receiver with good feel for openings," says scout Jon Jelacic ... also capable of handling punts and kickoffs . . . was leading receiver at Grambling as a junior with 25 catches for 241 yards and three touchdowns, including 56-yard TD grab ... had 22 catches as a senior, but yardage improved to 313 . . . finished as fifth leading receiver in Southwestern Athletic Conference . . . played behind Robert Woods, of the Houston Oilers as a freshman and sophomore . . . Born: April 28, 1958 . . . Bastrop, LA.

### Al Richardson

Georgia Tech

HT: 6-2

WT: 206

Born: 9/23/57

**D8** 

Recovered from severe knee surgery as a freshman to anchor Georgia Tech defense during past two seasons . . . winner of 1979 Brian Piccolo Award in the Atlantic Coast Conference, given to the league's most courageous athlete . . . had 60 tackles as senior, including eight tackles for 56 yards of losses . . . was Tech's Most Valuable Defensive Player as a junior when he had 68 tackles ... nine stops were for losses totaling 38 yards and also recovered five fumbles . . . would have been selected much higher if not for serious knee injury in 1975 game vs. Georgia . . . sat out all of 76 season and played sparingly in '77 . . . tried as wide receiver in '77 before being moved back to linebacker . . . majored in Industrial Management . . . Born: Sept. 23, 1957 ... Miami, FL.

### Glen Keller

West Texas State

HT: 6-3

WT: 230

Born: 12/30/56

D9

Selected primarily for excellent snapping ability . . . consistently snaps .7 to .8 seconds on long snaps . . . above average strength . . . bench presses nearly 400 pounds . . . very intense player, who could make a valuable contribution to Falcons special teams . . . does not have great athletic ability





Q. Jones

but regarded as very accurate snapper and tough blocker . . . played entire final two seasons without one bad long snap ... was selected All-Missouri Valley Conference as a senior by the Associated Press . . . second team All-MVC by United Press International . . . played vital role on Buffalo's MVC conference championship squad . . . Born: Dec. 30, 1956 . . . Irving, TX.

### Walt Bellamy

HT: 5-11

WT: 195

Born: 4/7/58

"Bright, tough and disciplined," says Bobby Riggle . . . played free safety in college, but will be moved to strong safety in training camp ... "will take a challenge" continues Riggle . . . earned All-Southern Conference honors as a senior ... one of best collegiate performances was 17-tackle game against Georgia as a junior . . . led Keydets in tackles during junior year with 122 stops ... also was leading tackler as senior with 124 stops (77 solos and 47 assists) . . . had four interceptions during career . . . economics major . . . Born: April 7, 1958 . . . Philadelphia, PA.

### Mike Babb

Oklahoma

HT: 6-1

WT: 193

Born: 7/3/57

D11

Versatility is indicated by the fact that he played all four secondary positions during career at Oklahoma . . . had 105 career tackles and seven interceptions during career ... excellent leader ... very intelligent ... team player . . . "very similar to Tom Pridemore in ability and style of play." says Falcon Coach Leeman Bennett ... biggest play of college career was recovery of onsides kick vs. Ohio State to set up winning field goal in classic Sooner victory . . . Born: July 3, 1957 . . . Ada, OK.

### Quinn Jones

Tulsa

HT: 6-1

WT: 215

Born: 9/4/56

D12

Developed late in senior season to catch eye of Falcon scouts . . . averaged 5.1 yards for career . . . missed nine games as a junior with knee injury, but came on strong as senior . . . gained 475 yards on only 82 carries for 5.8 yards per carry average . . . career best was 103 yards on 18 carries against Arkansas State before sustaining knee injury . . . "He caught our eye when we went to Tulsa to look at some other players after the season," says LeBaron ... powerful legs and good acceleration ... originally went to college as a tight end . . . Born: Sept. 4, 1956 . . . Warner, TX.

# **Falcon Draft Choices**

|     | 1966                                 |     | 1968   |
|-----|--------------------------------------|-----|--|
| 1   | TOMMY NOBIS, Ib Texas                | 4   | CLAUDE HUMPHREY, de Tenn. St.  |
| 1.  | RANDY JOHNSON, qb Texas A&I          |     | Carlton Dabney, dt Morgan State  |
| 2   | Nick Rassas, s Notre Dame            | .2. | John Wright, wr  |
| 2.  | Jerry Jones, t Bowling Green         |     | (from Green Bay through Los Angeles)   |
| - 2 |                                      |     | Choice traded to Chicago   |
| 3.  | Mike Dennis, rb Mississippi          |     |  |
|     | Phil Sheridan, te Notre Dame         |     | Choice traded to St. Louis   |
| 4.  | Ken Reaves, cb Norfolk State         |     | Choice traded to Washington  |
|     | Bill Asbury, rb Kent State           | 6.  | Jim Hagle, rb So. Methodist  |
| 5.  | Bill Wolski, rb Notre Dame           |     | Joe Wynns, cb-s So. Carolina State   |
|     | Martin Kahn, t No. Texas State       |     | (from Pittsburgh)  |
|     | Charlie Casey, wr Florida            |     | Rick Eber, wr Tulsa  |
|     | Bill Johnson, rb Suwanee             |     | (from Baltimore)   |
|     | Bill Goss, Ib Tulane                 |     | Choice traded to Minnesota   |
|     | Bob Sanders, c No. Texas State       | 8.  | Ray Jeffords, te Georgia   |
|     | Mike Bender, g Arkansas              |     | Henry Holland, c No. Texas State   |
|     | Steve Sloan, qb Alabama              |     | Mike Tomasini, dt Colorado State   |
| 12. | Ken Hollister, t Indiana             | 11. | Greg Brezina, Ib Houston   |
| 13. | Bob Collins, t South Carolina        | 12. | A. J. Vaughan, rb Wayne State  |
| 14  | Steve Ecker, p Shippensburg State    | 13. | Bill Harris, rb  |
| 15. | Tommy Tolleson, wr Alabama           | 14. | Joe Polk, rb Livingstone, N.C.   |
| 16. | Jim Vining, g Rice                   | 15. | Don Bean, wr Houston   |
| 17. | Lurley Archambeau, c Toledo          | 16. | Roy Hall, t San Jose State   |
|     | Doug Korver, c State Col. of Iowa    |     | Jim Schmidt, cb-s San Francisco  |
|     | Walt Mainer, cb-s Xavier             |     | 1969   |
|     | Bob Riggle, s Penn. State            |     |  |
|     | 1967                                 |     | GEORGE KUNZ, t Notre Dame  |
| 1   |                                      |     | Paul Gipson, rb Houston  |
|     | Choice traded to San Francisco       | 3.  | Malcolm Snider, g Stanford   |
|     | Leo Carroll, de San Diego State      |     | Jon Sandstrom, g Oregon State  |
|     | Jimmy Jordan, rb Florida             | 13. | (from N.Y. Giants thru Los Angeles)  |
|     | Choice traded to Cleveland           | 4.  | Jim Mitchell, te., Prairie View  |
| 5.  | Bill Delaney, te Amer. Internat'l    |     | Dicky Lyons, rb Kentucky   |
|     | Randy Matson, de Texas A&M           |     | (from Baltimore)   |
|     | (from San Francisco)                 | 5.  | Choice traded to Minnesota   |
| 6.  | Choice traded to Baltimore           |     | Tony Pleviak, dt Illinois  |
|     | Gene Snipes, wr Elizabeth City       |     | (from Dallas through Baltimore)  |
|     | (from Los Angeles)                   | 6.  | Choice traded to Los Angeles   |
|     | Martine Bercher, cb-s Arkansas       |     | Wally Oyler, cb-s Louisville   |
|     | (from Baltimore)                     |     | (from Detroit)   |
| 7.  | Corey Colehour, qb North Dakota      | 7.  | Dick Enderle, g Minnesota  |
|     | Choice traded to Washington          |     | Ted Cottrell, Ib Delaware Valley   |
| 9.  | Bob Moten, wr Bishop, Tex.           |     | (from Detroit)   |
|     | Dick Schafroth, t lowa               | 8.  | Jim Callahan, wr Temple  |
|     | John Walker, Ib Jackson State        |     | Choice traded to Baltimore   |
|     | Bill Gentry, lb North Carolina State |     | Jeff Stanciel, rb Miss. Valley   |
|     | Sandor Szabo, k Ithaca               |     | Jeff Van Note, c Kentucky  |
|     | Tom Bryan, rb Auburn                 |     | Denver Samples, de Texas-El Paso   |
|     | Al Nicholas, rb Sacramento State     |     | Harry Carpenter, g . Tennessee State   |
|     | Larry Chester, cb-s Allen            |     | Billy Hunt, cb-s Kansas  |
|     | Bill Buckner, qb Delta State         |     | Jim Weatherford, s Tennessee   |
|     | and bearinged also seems and offere  |     | - William - Stylle Control Style C |

|      | Ed Hughes, rb Texas Southern<br>Paul Williams, wr California |     | Lindsey James, rb-te San Diego St.<br>Willie Martin, rb Johnson C. Smith |  |
|------|--|-----|--|--|
|      |  |     | 1972   |  |
|      | 1970   | 1   | CLARENCE ELLIS, s Notre Dame   |  |
| 1.   | JOHN SMALL, Ib Citadel                                       | 2   | DELCARENCE ELLIS, S Notre Dame   |  |
| 2.   | Art Malone, rb Arizona State                                 | 2.  | Pat Sullivan, qbAuburn   |  |
|      | Andy Maurer, g Oregon  |     | (from Philadelphia thru Detroit)   |  |
|      | Todd Snyder, wr Ohio U.                                      |     | Steve Okoniewski, t, Montana   |  |
|      | (from N.Y. Giants)   |     | (from Detroit)   |  |
| . 4  |  |     | Roosevelt Manning, dt N.E. Okla.   |  |
| 4.   | Paul Reed, t Johnson C. Smith                                | 3.  | Les Goodman, rb Yankton, S. D.   |  |
|      | (from Philadelphia)  | 4.  | Andy Howard, dt Grambling  |  |
|      | Choice traded to St. Louis                                   | 5   | Bill Taylor, rb Michigan   |  |
| 5.   | Bruce Van Ness, rb Rutgers                                   |     | (from Buffalo)   |  |
|      | (from Philadelphia thru N.Y. Giants)                         |     | Ralph Cindrich, Ib Pittsburgh  |  |
|      | Ken Mendenhall, c Oklahoma                                   | 6   | Mike Deviation   |  |
| 6.   | Mack Herron, rb Kansas State                                 | 0.  | Mike Perfetti, p-s Minnesota   |  |
|      | Jade Butcher, wr Indiana                                     |     | (from New England thru N.Y. Giants)                                      |  |
|      | (from Washington)  |     | Fred Riley, wr   |  |
|      | Randy Marshall, de Linfield                                  |     | (choice reacquired from New Orleans)                                     |  |
|      | (from Los Angeles)   | 7.  | Lance Moon, rb Wisconsin   |  |
| 7    |  | 8,  | Hank Brandon, rb Southern U.   |  |
| 1.   | Choice traded to Los Angeles                                 | 9.  | Ray Easterling, s Richmond   |  |
|      | Gary Orcutt, wr So. California                               | 10. | Choice traded to St. Louis   |  |
|      | (from N.Y. Giants)   | 11. | Jack Phillips, wr Grambling  |  |
| 8.   | Larry Brewer, te Louisiana Tech                              | 12  | Larry Mialik, te Wisconsin   |  |
|      | (from N,Y, Giants)   |     | Henry Sovio, te  |  |
|      | Seth Miller, s Arizona State                                 | 14  | Tom Chandler, Ib Minnesota   |  |
| 9.   | Roy Robinson, cb-s Montana                                   | 15  | Ones lastife at Minnesota  |  |
| 10.  | Jim Hatcher, cb-s Kansas                                     | 10. | Oscar Jenkins, cb Virginia Union   |  |
|      | Mike Brunson, wr-rb Arizona State                            | 16. | Larry Butler, Ib Stanford  |  |
|      | Lonnie Holton, rb Northern Michigan                          | 17. | Bill Holland, rb So. California  |  |
|      | Rick Stepanek, dtlowa  |     | 1973   |  |
|      | Chuck Wald, wr No. Dakota State                              | 4   | Choice traded to Houston   |  |
|      |  | 2   | Great Mary dt  |  |
|      | Keith Mauney, cb-s Princeton                                 | 0   | Greg Marx, dt Notre Dame   |  |
|      | Steve Parnell, wr Massachusetts                              | 3.  | Choice traded to San Diego through                                       |  |
| 17.  | Bill Bell, k   |     | Oakland  |  |
|      | 1971   |     | Thomas Geredine, wr. N.E. Mo. State                                      |  |
| -1   | JOE PROFIT, rb N.E. Louisiana                                |     | Choice traded to Washington  |  |
|      | Ken Burrow, wr , San Diego State                             | 6.  |  |  |
|      | Leo Hart, qb Duke  | 7   | George Campbell, cb lowa St.   |  |
|      |  | 8.  | Tom Reed, g Arkansas   |  |
|      | Mike Potchad, dt Pittsburgh State                            |     | Russ Ingram, c   |  |
|      | Ray Jarvis, wr Norfolk State                                 |     | Nick Mike-Mayer, k Temple  |  |
| 6.   | Tom Hayes, cb San Diego State                                |     | Byron Buelow, db LaCrosse, Wis.  |  |
|      | Ray Brown, s West Texas State                                |     | Mike Samples, dt   |  |
|      | (from N.Y. Giants)   | 13  | Chris Stecher, t Claremont-Mudd  |  |
| 7.   | Wes Chesson, wr Duke   | 14  | John Madaya ab   |  |
|      | Dennis Havig, g  | 15  | John Madeya, qb Louisville   |  |
|      | Alvin Griffin, wr Tuskegee                                   |     | Tom Gage, db Lamar Tech  |  |
|      | Faddie Tillman, de Boise State                               |     | Rufus Ferguson, rb Wisconsin   |  |
|      | Larry Shears, cb-s Lincoln, Mo.                              | 1/4 | Jim Hodge, wr Arkansas   |  |
| 12   | Ronny Lowe, wr Fort Valley State                             |     | 1974   |  |
| 13.  |  | 1   | Traded choice and quarterback Bob  |  |
| 0.71 | Deryl Comer, te Texas  | 1-  | Berry to Minnesota for veterans Bob                                      |  |
|      |  |     |  |  |
| 13.  | Wallace Clark, rb Auburn                                     |     | Lee, a quarterback, and linebacker                                       |  |



|  | Lonnie Warwick.   |
|--|---|
| 2.   | Gerald Tinker, wr Kent State  |
| 3.   |   |
| 0.   | Maurice Spencer, db N. Carolina   |
|  | Central   |
| 4.   |   |
|  |   |
| 5.   | Henry Childs, te Kansas State   |
| -  | Monroe Eley, rb Ariz. State   |
| 6.   |   |
| 7.   | James Coode, t Michigan   |
| 8.   | Choice to Green Bay through New Orleans   |
| 9.   | Larry Bailey, dt Pacific  |
| 10.  | Paul Ryczek, c Virginia   |
| 11.  | Eddie Wilson, wr Albany State   |
| 12.  | Via Kangal III  |
| 13.  | Vic Koegel, Ib Ohio State   |
|  | Ralph Powell, rb Nebraska   |
| 14.  | John Givens, g Villanova  |
| 15.  | Willie Jones, wr lowa State   |
| 16.  | Sylvester McGee, rb Rhode Island  |
| 17.  | Al Davis, g-t Boise State   |
|  | 1975  |
| 1 1.   | STEVE BARTKOWSKI, qb. California  |
|  | Ralph Ortega, lb Florida  |
| 3.   |   |
|  | John Nessel, g Penn. State  |
| 5.   | Greg McCrary, te Clark  |
|  | Fulton Kuykendall, Ib UCLA  |
| O.   | Doug Pouton a Coloredo  |
| 7  | Doug Payton, g Colorado<br>Mike Esposito, rb Boston College   |
| 7.   | Mike Esposito, rb Boston College  |
| 8.   |   |
| 9.   |   |
| 10.  | Marshall Mills, wr West Virginia  |
| 11.  | Jeff Merrow, dt West Virginia<br>Alonza Pickett, t Texas Southern   |
| 12.  | Alonza Pickett, t Texas Southern  |
| 13.  | Carl Russ, Ib Michigan  |
| 14.  | Steve Robinson, dt Tuskegee   |
| 15.  | Jimmy Robinson, wr Georgia Tech   |
| 16.  | Steve Knutson, g Southern Cal.  |
|  |   |
| 17.  |   |
| 17.  | 1976  |
|  | 1976 BURBA BEAN ch Teyas A&M  |
| 1.   | BUBBA BEAN, rb Texas A&M  |
| 1.   | BUBBA BEAN, rb Texas A&M Sonny Collins, rb Kentucky   |
| 1. 2. 3.   | BUBBA BEAN, rb Texas A&M<br>Sonny Collins, rb Kentucky<br>Dave Scott, t Kansas  |
| 1.<br>2.<br>3.<br>4.                               | BUBBA BEAN, rb Texas A&M Sonny Collins, rb Kentucky Dave Scott, t Kansas Walt Brett, de Montana   |
| 1.<br>2.<br>3.<br>4.<br>5.                         | BUBBA BEAN, rb Texas A&M Sonny Collins, rb Kentucky Dave Scott, t Kansas Walt Brett, de Montana Traded to Minnesota   |
| 1.<br>2.<br>3.<br>4.<br>5.<br>6.                   | BUBBA BEAN, rb Texas A&M Sonny Collins, rb Kentucky Dave Scott, t Kansas Walt Brett, de Montana Traded to Minnesota Stan Varner, dt Brigham Young   |
| 1.<br>2.<br>3.<br>4.<br>5.<br>6.<br>7.             | BUBBA BEAN, rb Texas A&M Sonny Collins, rb Kentucky Dave Scott, t Kansas Walt Brett, de Montana Traded to Minnesota Stan Varner, dt Brigham Young Karl Farmer, wr Pittsburgh  |
| 1.<br>2.<br>3.<br>4.<br>5.<br>6.                   | BUBBA BEAN, rb Texas A&M Sonny Collins, rb Kentucky Dave Scott, t Kansas Walt Brett, de Montana Traded to Minnesota Stan Varner, dt Brigham Young   |
| 1.<br>2.<br>3.<br>4.<br>5.<br>6.<br>7.             | BUBBA BEAN, rb Texas A&M Sonny Collins, rb Kentucky Dave Scott, t Kansas Walt Brett, de Montana Traded to Minnesota Stan Varner, dt Brigham Young Karl Farmer, wr Pittsburgh Frank Reed, db Washington  |
| 1.<br>2.<br>3.<br>4.<br>5.<br>6.<br>7.<br>8.       | BUBBA BEAN, rb. Texas A&M Sonny Collins, rb. Kentucky Dave Scott, t. Kansas Walt Brett, de. Montana Traded to Minnesota Stan Varner, dt. Brigham Young Karl Farmer, wr. Pittsburgh Frank Reed, db. Washington Phil McKinnely, t. UCLA Selection |
| 1.<br>2.<br>3.<br>4.<br>5.<br>6.<br>7.<br>8.<br>9. | BUBBA BEAN, rb. Texas A&M Sonny Collins, rb. Kentucky Dave Scott, t. Kansas Walt Brett, de. Montana Traded to Minnesota Stan Varner, dt. Brigham Young Karl Farmer, wr. Pittsburgh Frank Reed, db. Washington Phil McKinnely, t. UCLA Selection |
| 1.<br>2.<br>3.<br>4.<br>5.<br>6.<br>7.<br>8.<br>9. | BUBBA BEAN, rb. Texas A&M Sonny Collins, rb Kentucky Dave Scott, t Kansas Walt Brett, de Montana Traded to Minnesota Stan Varner, dt Brigham Young Karl Farmer, wr Pittsburgh Frank Reed, db Washington Phil McKinnely, t UCLA                  |

| 13  | Mike Williams, t Florida              |   |
|-----|---------------------------------------|---|
|     | Mark Husfloen, de Washington State    |   |
|     | Ron Olson, db Washington              |   |
|     | Pat Curto, Ib Ohio State              |   |
|     | Tony Green, db Texas Tech             |   |
| 11. | 1977                                  |   |
|     |                                       |   |
|     | WARREN BYRANT, ot Kentucky            | Ì |
|     | Wilson Faumuina, dt. San Jose State   |   |
|     | R. C. Thielemann, og-c Arkansas       |   |
|     | Edgar Fields, dt-de Texas A&M         |   |
|     | Allan Leavitt, ks Georgia             |   |
| 5.  | Shelton Diggs,                        |   |
|     | wr Southern California                |   |
|     | Keith Jenkins, db Cincinnati          |   |
|     | No selection.                         |   |
|     | Walter Packer, wr Mississippi State   |   |
| 9.  | John Maxwell, ot Boston College       |   |
|     | Robert Speer, de Arkansas State       |   |
|     | Billy Ryckman, wr Louisiana Tech      |   |
| 11, | Dave Farmer, rb . Southern California |   |
| 12. | Don Parrish, de Pittsburgh            |   |
|     | 1978                                  |   |
| 1.  | MIKE KENN, ot Michigan                |   |
| 2.  | Steve Stewart, Ib Minnesota           |   |
| 3.  | Stan Waldemore, og Nebraska           |   |
| 4   | Brian Cabral, Ib Colorado             |   |
|     | Dennis Pearson, wr San Diego St.      |   |
|     | Rodney Parker, wr Tennessee St.       |   |
|     | Alfred Jackson, wr Texas              |   |
|     | James Wright, te Texas Christian      |   |
| 0   | David Addison the Texas Chilatian     |   |

 David Adkins, Ib. . . . . . Ohio St. David Williams, db Tennessee-Martin





|     | Tom Pridemore, db West Virginia    | 111  |
|-----|------------------------------------|--|
| 10. | Ricky Patton, rb Jackson St.       |  |
|     | Ray Strong, rb Nevada-Las Vegas    | (Astronomical Control of the Control |
| 11. | Milton "Scooter" Reed, db Baylor   |  |
| 12. | Daria Butler, lb Oklahoma St.      | 1980   |
|     | 1979                               | 1500   |
| 1.  | DON SMITH, de Miami                | 1. JUNIOR MILLER, te Nebraska  |
| 2.  | Pat Howell, og Southern California | 2. Buddy Curry, lb North Carolina  |
|     | James Mayberry, rb Colorado        | 3. Earl Jones, cb Norfolk State  |
|     | William Andrews, rb Auburn         | 4. Jim Laughlin, Ib Ohio State   |
| 4.  | Lynn Cain, rb Southern California  | I. M. Hipp, rb Nebraska  |
|     | Charles Johnson, db Grambling      | 5. Brad Vassar, Ib Pacific   |
| 5.  | Mike Zele, dt Kent State           | Kenny Johnson, db Mississippi State  |
|     | Mike Moroski, qb Cal-Davis         | 6. Mike Davis, db Colorado   |
|     | Roger Westlund, ot Washington      | 7. Mike Smith, wr Grambling  |
| 8.  |                                    | 8. Al Richardson, Ib Georgia Tech  |
| 9.  | Dave Parkin, db Utah State         | 9. Glen Keller, c West Texas State   |
|     | Bruce Beekley, Ib Oregon           | 10. Walt Bellamy, db V.M.I.  |
|     | Bill Leer, c Colorado St.          | 11. Mike Babb, db Oklahoma   |
|     | Stuart Walker, Ib Colorado         | 12. Quinn Jones, rb Tulsa  |
|     |                                    |  |



# Atlanta Fulton County Stadium

Ground Breaking: April 15, 1964 Approximate Cost: \$14,250,000 Access: Located adjacent to

Interstate 75-85 North-South

and I-20 East-West Capacity: 60,763

Lower Level: 25.623 Club Level: 2,796

> Upper Level: 25,800 Field Level: 4,942

Ground Level: 1,602

Parking Capacity: 4,000 Parking

Spaces

Construction: Construction: Lower level consists of poured in place concrete. Club and Upper levels are basic steel construction with pre-cast concrete in seating areas.

Turf: Bermuda Grass Field

Concession Facilities: 33 concession stands (20 lineal feet per stand).

Rest Room Facilities: 46

Lighting: Over 200 foot candles over

most of the field.

# Atlanta Falcons 1980 Veteran Roster

|     | 4.7.                    |      |     | NFL  | Birth-   |                     | Games  |
|-----|-------------------------|------|-----|------|----------|---------------------|--------|
| No. | Name Pos.               | Ht.  | Wt. | Exp. | date     | College             | in '79 |
| 31  | Andrews, William RB     | 6-0  | 200 | 2    | 12/25/55 | Auburn              | 15     |
| 10  | Bartkowski, Steve QB    | 6-4  | 213 | 6    | 11/12/52 | California          | 14     |
| 44  | Bean, Bubba RB          | 5-11 | 195 | 4    | 1/26/54  | Texas A&M           | 11     |
| 66  | Bryant, Warren T        | 6-6  | 270 |      | 11/11/55 | Kentucky            | 16     |
| 38  | Byas, Rick              | 5-9  | 180 |      | 10/19/50 | Wayne St.           | 16     |
| 51  | Cabral Brian            | 6-0  | 209 |      | 6/23/56  |                     |        |
| 21  | Cabral, Brian LB        |      |     |      |          | Colorado            | 3      |
|     | Cain, Lynn RB           | 6-1  | 205 |      | 10/16/55 | Southern California | 10.    |
| 61  | *Correal, Chuck C       | 6-3  | 247 |      | 5/17/56  | Penn State          | 0      |
| 55  | Daykin, TonyLB          | 6-1  | 215 |      | 5/13/55  |                     | 11     |
| 32  | Easterling, Ray S       | 6-0  | 192 |      | 9/3/49   | Richmond            | 16     |
| 77  | Ellenbogen, William . G | 6-4  | 250 |      | 12/8/50  | Virginia Tech       |        |
| 74  | Faumuina, Wilson DT     | 6-5  | 275 | 4    | 8/11/54  | San Jose St.        | 14     |
| 77  | Fields, Edgar DT        | 6-2  | 255 | 4    | 3/10/54  | Texas A&M           | 16     |
| 89  | Francis, Wallace WR     | 5-11 | 190 | 8    | 11/7/51  | Arkansas AM&N       | 16     |
|     | *Gilbert, Lewis TE      | 6-4  | 225 | 2    | 5/24/56  | Florida             | 0      |
| 36  | Glazebrook, Bob S-CB    | 6-1  | 200 |      | 3/7/56   | Fresno St.          | 13     |
| 64  | Howell, Pat G           | 6-5  | 253 | 2    | 3/12/57  | Southern California |        |
| 85  | Jackson, Alfred WR      | 5-11 | 176 |      | 8/3/55   | Texas               | 12     |
| 6   |                         | 6.3  |     | 9    |          |                     |        |
| 84  | James, John P           |      | 200 |      | 1/21/49  | Florida             | 16     |
|     | Jenkins, Alfred WR      | 5-10 | 155 |      | 1/25/52  | Morris Brown        | 16     |
| 14  | Jones, June QB          | 6-4  | 200 | 4    | 2/19/53  | Portland St.        | 5      |
| 78  | Kenn, Mike T            | 6-6  | 257 |      | 2/9/56   |                     | 16     |
| 54  | Kuykendall, Fulton . LB | 6-5  | 225 | 6    | 6/10/53  | UCLA                | 16     |
| 22  | Lawrence, Rolland CB    | 5-10 | 179 | 8    | 3/24/51  | Tabor               | 16     |
| 69  | Lewis, Mike DT          | 6-4  | 261 |      | 7/14/49  | Arkansas AM&N       | 13     |
| 39  | Mayberry, James RB      | 5-11 | 210 | 2    | 11/5/57  | Colorado            | 16     |
| 4   | Mazzetti, Tim K         | 6-1  | 175 | 3    | 2/1/56   | Pennsylvania        | 16     |
| 56  | McCartney, Ron LB       | 6-1  | 220 | 4    | 7/29/54  | Tennessee           | 16     |
| 52  | McClain, Dewey LB       | 6-3  | 236 | 5    | 4/25/54  | E. Central Univ.    | 15     |
| 73  | McKinnely, Phil T       | 6-4  | 248 |      | 7/8/54   | UCLA                | 15     |
| 75  | Merrow, Jeff DE         | 6-4  | 230 | 6    | 7/11/53  | West Virginia       | 2      |
| 87  | Mikeska, Russ TE        | 6-3  | 225 | 2    | 9/10/55  |                     | 16     |
| 45  |                         | 6-0  |     |      |          | Texas A&M           |        |
| 15  | Moriarty, Tom S         |      | 185 | 4    | 4/7/53   | Bowling Green       | 16     |
|     | Moroski, Mike QB        | 6-4  | 200 | 2    | 9/4/57   | California-Davis    | 2      |
| 81  | Pearson, Dennis WR      | 5-11 | 177 | 3    | 2/9/55   | San Diego St.       | 16     |
| 59  | Pennywell, Robert LB    | 6-1  | 222 | 5    | 11/6/54  | Grambling           | 16     |
| 27  | Pridemore, Tom S        | 5-10 | 186 | 3    | 4/29/56  | West Virginia       | 16     |
| 28  | Reed, Frank DB          | 5-11 | 193 | 5    | 5/13/54  | Washington          | 11     |
| 82  | Ryckman, Billy WR       | 5-11 | 172 | 4    | 2/28/55  | Louisiana Tech      | 14     |
| 53  | Ryczek, Paul            | 6-2  | 230 | 7    | 6/25/52  | Virginia            | 16     |
| 70  | Scott, Dave T           | 6-4  | 285 | 5    | 12/26/53 | Kansas              | 16     |
| 65  | Smith, Don DE           | 6-5  | 248 | 2    | 5/9/57   | Miami               | 16     |
| 24  | Stanback, Haskel RB     | 6-0  | 210 | 7    | 3/19/52  | Tennessee           | 13     |
| 25  | Strong, Ray, RB         | 5-9  | 184 | 3    | 5/7/56   | Nevada/Las Vegas    |        |
| 17  | Szaro, Rich             | 5-11 | 205 | -    | 3/7/48   | Harvard             | -      |
| 68  | Thielemann, R. C G      | 6-4  | 247 | 4    | 8/12/55  | Arkansas            | 11     |
| 57  | Van Note, Jeff C        | 6-2  | 247 | 12   | 2/7/46   |                     | 16     |
| 58  |                         |      |     | 2    |          | Kentucky            |        |
|     | Williams, Joel LB       | 6-0  | 215 |      | 12/13/56 |                     |        |
|     | *Wright, James TE       | 6-3  | 240 | 2    | 9/1/56   | Texas Christian     | 0      |
| 79  | Yeates, Jeff DE         | 6-3  | 248 | 8    | 8/3/51   | Boston College      | 16     |
| 63  | Zele, Mike DT           | 6-3  | 236 | 2    | 7/3/56   | Kent State          | 13     |
|     |                         |      |     |      |          |                     |        |

<sup>\*</sup>Correal active for 3 games, but did not play; Gilbert and Wright missed '79 season due to injuries.

# **Rookie Roster**

|     |  |      |      | Birth-   |                 | How  |
|-----|--|------|------|----------|-----------------|------|
| No  | Name Pos.                                | Ht.  | Wt.  | date     | College         | Acq. |
| 8   | Adams, William K                         | 5-10 | 150  | 5/5/58   | Texas Tech      | FA   |
| 95  | Allen, Aldrich LB                        | 6-0  | 235  | 9/28/57  | Grambling       | FA   |
| 12  | Appleby, David P                         | 5-9  | 184  | 5/25/58  | Texas A&M       | FA   |
| 30  | Babb, Mike DB                            | 6-2  | 202  | 7/3/57   | Oklahoma        | D11  |
| 18  | Banks, Sammy WB                          | 5-6  | 170  | 5/28/57  | Morehouse       | FA   |
| 34  | Barden, RickyCB                          | 5.9  | 185  | 6/6/58   | North Carolina  | FA   |
| 48  | Barnes, Stephen DB                       | 6-1  | 198  | 2/2/57   | T.C.U.          | FA   |
| 21  | Becker, Dave                             | 6-1  | 193  | 1/6/57   | lowa            | FA   |
| 23  | Bell, Bruce CB                           | 6-0  | 175  | 9/22/54  | N. Texas SI.    | FA   |
| 43  | Bellamy, Walt                            | 5-11 | 195  | 4/7/58   | V.M.I.          | D10  |
| 94  | Bergeland, NateDT                        | 6-4  | 250  | 10/21/58 | St. Olaf        | FA   |
| 72  | Bones, Ronald LB                         | 6-3  | 235  | 1/9/58   | Texas           | FA   |
| 31  | Braman Mark DB                           | 6-1  | 195  | 2/14/57  | Michigan        | FA   |
| 47  | Burrell, DonaldCB                        | 6-0  | 193  | 8/2/56   | Mississippi St. | FA   |
| 93  | Butler, Randy WR                         | 6-0  | 175  | 6/28/58  | Louisville      | FA   |
| 35  | Clemons, Dennis CB                       | 5-11 | 183  | 3/28/58  | Cal. St.        | FA   |
| 46  | Coleman, David                           | 5-11 | 175  | 5/10/58  | Tenn. St.       | FA   |
| 46  | Copney, Jerry                            | 5-10 | 186  | 1/4/56   | Utah St.        | FA   |
| 61  | Crossen, David LB                        | 6.2  | 215  | 3/22/57  | Wisc/Madison    | FA   |
| 50  | Curry, BuddyLB                           | 6-3  | 221  | 6/4/58   | North Carolina  |      |
| 29  | Davis, Mike                              | 6-1  | 213  | 12/1/57  | Colorado        | D6   |
| 26  |  | 5-11 | 197  | 2/12/58  | Minnesota       | FA   |
| 40  | Edwards, Keith S                         | 6-0  | 185  | 10/23/58 | T.C.U.          | FA   |
| 41  | Futrell, Al                              | 6-1  | 198  | 9/7/56   | Florida         | FA   |
| 91  |  | 6-0  | 177  | 9/29/59  | Tulane          | FA   |
| 63  | Griffin, Darrel WR                       | 6-3  | 250  | 10/7/58  | Arkansas        | FA   |
| 40  | Herman, Charles G<br>Higgins, Michael RB | 6-1  | 200  | 7/16/57  | Kansas          | FA   |
| 34  |  | 5-11 | 201  | 2/15/56  | Nebraska        | D4b  |
| 97  | Hipp, Isaiah                             | 6-3  | 240  | 11/7/56  | Elon            | FA   |
| 37  | Johnson, Kenny S                         | 5-10 | 176  | 1/7/58   | Mississippi St. | D5b  |
| 20  | Jones, Earl CB                           | 6-0  | 178  | 7/19/57  | Norfolk St.     | D3   |
| 35  |  | 6-1  | 215  | 9/4/56   | Tulsa           | D12  |
| 67  | Jones, Quinn RB<br>Keller, Glen C        | 6-3  | 230  | 12/30/56 | W. Texas St.    | D9   |
| 92  | King, Ricky WR                           | 6-1  | 175  | 3/31/57  | Lincoln         | FA   |
| 7   | Langley, Hoppy K                         | 6-0  | 185  | 1/30/58  | Mississippi     | FA   |
| 62  | Laughlin, Jim LB                         | 6-0  | 212  | 7/5/58   | Ohio St.        | D4a  |
| 26  | McDougald, James RB                      | 5.9  | 200  | 12/4/56  | Wake Forest     | FA   |
| 44  | McMillan, Alfonzo DB                     | 6-0  | 205  | 9/27/56  | SW Okla. St.    | FA   |
| 80  | Miller, JuniorTE                         | 6-4  | 235  | 11/26/57 | Nebraska        | D1   |
| 42  | Miller, Nathaniel CB                     | 5-10 | 184  | 3/21/58  | Cameron         | FA   |
| 71  | Mindlin, Jeremy DT                       | 6-3  | 245  | 5/9/57   | F.S.U.          | FA   |
| 42  | Mitchell, Roscoe RB                      | 5-10 | 195  | 2/27/58  | Ft. Valley St.  | FA   |
| 67  | Molini, James DE                         | 6-4  | 238  | 10/20/58 | lowa            | FA   |
| 11  | Portela, Jorge K                         | 5.9  | 184  | 11/6/58  | Auburn          | FA   |
| 72  | Prohaska, PhilipG                        | 6-3  | 264  | 6/9/57   | Temple          | FA   |
| 98  | Richardson, Al LB                        | 6-2  | 206  | 9/23/57  | Georgia Tech    | D8:  |
| 48  | Smith, Lovie S                           | 6-0  | 185  | 5/8/58   | Tulsa           | FA   |
| 90  | Smith, Mike WR                           | 5-10 | 194  | 4/28/58  | Grambling       | D7   |
| 16  | Smith, Reggle WR                         | 5-4  | 168  | 7/15/56  | N.C. Central    | FA   |
| 71  | Stein, Marty G                           | 6-3  | 260  | 2/28/57  | Minnesota       | FA   |
| 86  | Sweeney, Bryan WR                        | 6-0  | 185  | 6/22/57  | Texas A&T       | FA   |
| 99  | Vassar, Brad LB                          | 6-1  | 218  | 4/24/57  | Pacific         | D5a  |
| 200 | THE PERSON NAMED IN COLUMN TWO           | ~ '  | - 10 |          |                 |      |

### **Falcons Honors**

#### FALCON PLAYER OF THE YEAR

1966—Tommy Nobis, linebacker. 1967—Junior Coffey, running back. 1968—Tommy Nobis. 1969—Jim Butler, running back. 1970—Jim Mitchell, tight end. 1971—Don Hansen, linebacker. 1972—Dave Hampton, running back. 1973—Bob Lee, quarterback. 1974—Ray Brown, Safety. 1975—Dave Hampton. 1976—Claude Humphrey. 1977—Rolland Lawrence. 1978—Greg Brezina. 1979—Wallace Francis, wide receiver.

### ALL-PRO


1967—Tommy Nobis, linebacker, Associated Press first team. 1971—Claude Humphrey, defensive end, Newspaper Enterpirse Association, first team. 1972—Humphrey, Associated Press, Pro Football Weekly, Football News, Newspaper Enterprise Association, Football Digest, Professional Football Writers Association, first teams. George Kunz, tackle, Newspaper Enterprise Association, first team. 1973—Humphrey, Associated Press, Pro Football Weekly, Professional Football Writers Association, Football News, Computer Kick-Off, first teams. Nick Mike-Mayer, Pro Football Weekly, first team. Mike Tilleman, defensive tackle, National Star News Service, first team. 1974—Humphrey, Newspaper Enterprise Association. Rolland Lawrence, Associated Press, Pro Football Writers Association.

### ALL-NATIONAL CONFERENCE

1970—Claude Humphrey, defensive end, United Press International, first team. 1971—Humphrey, UPI, first team. 1972—Humphrey, UPI, Associated Press, The Sporting News, Football Digest, Football News, first teams. John James, punter, All-NFC Rookie Team, Pro Football Weekly, Football Digest, first teams. Dennis Havig, guard, UPI, Football Digest All-Rookie team, first team. Willie Germany, safety, All-Rookie team, Football Digest, first team. 1973—Humphrey, Pro Football Weekly, UPI, The Sporting News, Associated Press, UPI, first teams. Kunz, Pro Football Weekly, UPI, first team. Nick Mike-Mayer, kicker, Pro Football Weekly, The Sporting News, Associated Press, first teams. 1977—John James, The Sporting News, Rolland Lawrence, UPI, The Sporting News.

#### PRO BOWL

Jan. 22, 1967—Tommy Nobis, linebacker. Jan. 21, 1968—Tommy Nobis, Jan. 19, 1969—Tommy Nobis, Jan. 18, 1970—Jim Butler, running back. Added to West squad: Bob Berry, quarterback; Greg Brezina, linebacker; Bob Etter, kicker; George Kunz, tackle; Jim Mitchell, tight end; Ken Reaves, cornerback. Jan. 24, 1971—Claude Humphrey, defensive end; Kunz, Mitchell, Nobis. Jan. 20, 1974—John Zook, defensive end; Nick Mike-Mayer, kicker; Kunz, Humphrey, Jan. 20, 1975—Jeff Van Note, center; Humphrey. Jan. 26, 1976—Van Note, John James, punter. Jan. 17, 1977—John James, punter. Jan. 23, 1978—John James, punter; Claude Humphrey, defensive end; Rolland Lawrence, defensive back. Jan 26, 1980—Jeff Van Note, center.



Game #1

# MINNESOTA VIKINGS

Sept. 7—12:00 Noon—Metropolitan Stadium

Team Colors: Purple, White and Gold Telephone: (612) 920-4805

President: Max Winter

Vice President-General Manager: Mike Lynn

Administrative Coordinator: Harley Peterson

Coordinator-Football Operations: Jerry Reichow

Director of Player personnel:

Frank Gilliam

Director of Scouting: Ralph Kohl Director of Public Relations: Merrill Swanson (612-473-4407)

Director of Communications: Jeff Diamond (612-546-5004)

Stadium: Metropolitan Stadium (48.446)

Playing Surface: Grass

Press Box Telephone: (612) 854-4040, Ext. 288

Coach: Bud Grant (122-59-5, Fourteenth Year)

1979 RESULTS: San Francisco W 28-22; Chicago L 26-7; Mlami L 27-12; Green Bay W 27-21; Detroit W 13-10; Dallas L 36-20; New York Jets L 14-7; Chicago W 30-27; Tampa Bay L 12-10; St. Louis L 37-7; Green Bay L 19-7; Detroit W 14-7; Tampa Bay W 23-22; Los Angeles L 27-21; Buffalo W 10-3; New England L 27-23.

1979 CLUB LEADERS
Rushing —Ricky Young, 708
Passing —Tommy Kramer,
566-315-3397-23TD-24l
Receiving —Ahmad Rashad, 80-1156-9
Scoring —Rick Danmeler, 67

MINNESOTA SERIES NOTES: Vikings have won last three meetings ... First Minnesota meeting since 38-0 Viking win in 1975 ... Fran Tarkenton quarterbacked Vikings to 14-7 victory in most recent game in 1977 in Atlanta ... Vike defense has limited Falcons to touchdown or less in six of last eight meetings ... Most memorable Atlanta victory in 1973 as Falcons upset undefeated Vikings 20-14 on Nov. 19 behind passing of Bob Lee ... Falcons also claimed thrilling 21-20 victory in '67 on strength on two Tommy Nobis pass interceptions ... Scott Hunter was starting QB for Falcons in last game.

Game #2

# NEW ENGLAND PARTIOTS

Sept. 14—1:00 PM—Schaefer Stadium

Team Colors: Red, Blue, & White

Telephone: (617) 543-7911, 262-1776

President: William H. Sullivan, Jr. General Manager:

Frank (Bucko) Kilroy

Ass't General Manager: Patrick Sullivan

Executive Dir. of Player Personnel: Darryl Stingley

Director, College Scouting: Mike Holovak

Director, Pro Scouting: Bill McPeak

Dir. Media Relations: Tom Hoffman (617-769-0152)

Asst Dir., Media Relations: Claudia Smith

Season Tickets-Promotions Manager:
Miceal Chamberlain

Stadium: Schaefer (61,297) Playing Surface: Super Turf P.B. Telephone: (617) 543-7911

Coach: Ron Erhardt (9-7, one year)

1979 RESULTS: Pittsburgh L (OT) 16-13; NY Jets W 56-3; Cincinnati W 29-14; San Diego W 27-21; Green Bay L 27-14; Detroit W 24-17; Chicago W 27-7; Miami W 28-13; Baltimore L 31-26; Buffalo W 26-6; Denver L 45-10; Baltimore W 50-21; Buffalo L (OT) 16-13; Miami L 39-24; NY Jets L 27-26; Minnesota W 27-23.

1979 CLUB LEADERS

Rushing —Sam Cunningham, 563 Passing —Steve Grogan,

423-206-3286-28TD-20I Receiving — Harold Jackson, 45-1013-7

Scoring -Jon Smith, 115

NEW ENGLAND SERIES NOTES: Third regular season meeting ... Pats won at Schaefer in '72 21-20 on missed Atlanta extra point ... Late New England score in fourth quarter on 33-yard pass from Grogan to Morgan provided NE win in '77 at Atlanta ... Bartkowski suffered career high four interceptions in '77 contest ... Pats' Smith had FGs of '36, 32, and 29 yards ... Wallace Francis scored only Falcon TD on 15-yard pass from Bartkowski ... Falcons have played only Jets and Chiefs less than Patriots during regular season play.

Games #4 & 15

### MIAMI DOLPHINS

Sept. 21—1:00 PM—Atlanta-Fulton County Stadium

Team Colors: Aqua and Orange Telephone: (305) 379-1851

Managing General Partner: Joseph Robbie

Vice President-General Manager: J. Michael Robbie

Vice President—Head Coach: Don Shula

Director of Player Personnel: Chuck Connor

Director of Scouting: Bill Davis Director of Public Relations: Bob Kearney (305-757-0495)

Publicity Director:

Charlie Callahan (305-274-0563)

Stadium: Orange Bowl (75,449) Playing Surface: Grass

Coach: Don Shula (112-44-1, Tenth Year; overall 185-69-5)

1979 RESULTS: Buffalo W 9-7; Seattle W 19-10; Minnesota W 27-12; Chicago W 31-16; New York Jets L 33-27; Oakland L 13-3; Buffalo W 17-7; New England L 28-13; Green Bay W 27-7; Houston L 9-6; Baltimore W 19-0; Cleveland L 30-24; Baltimore W 28-24; New England W 39-24; Detroit W 28-10; New York Jets L 27-24.

1979 CLUB LEADERS

Rushing — Larry Csonka, 837
Passing — Bobb Griese,

310-176-2160-14TD-16I

Receiving—Nat Moore, 48-840-6 Scoring —Uwe von Schamann, 99

MIAMI SERIES NOTES: Only third meeting of series and first since 1974... Dolphins first appearance in Atlanta since 1970... Miami 20-7 winner in '70 and 24-7 in '74... Griese quarterbacked Dolphins in both previous games while Bob Berry was OB in '70 and Bob Lee and Pat Sullivan quarterbacked Atlanta in '74... Don Nottingham star of '74 contest with three touchdowns rushing... Shula coach of both Dolphin teams... Van Brocklin coached Falcons in '70 game with Marion Campbell coach in '75... Teams have met four times in preseason competition (2-2), but not since 1972.

# SAN FRANCISCO FORTY NINERS

Sept. 28—1:00 PM—Candlestick Park Dec. 14—1:00 PM—Atlanta-Fulton County Stadium

Team Colors: Forty Niner Gold and Scarlet

Telephone: (415) 365-3420

President: Edward J. DeBartolo, Jr. Head Coach-General Manager:

Bill Walsh

Vice President for Administration: John Ralston

Director of Player Personnel: John McVav

Public Relations Director: George Heddleston (415-593-9710)

Assistant Public Relations Director: Brian Billick (415-341-2325) Business Manager: Keith Simon

Stadium: Candlestick Park (61,246) Playing Surface: Grass Press Box Telephone: (415) 467-3103

Coach: Bill Walsh (2-14, Second Year)

1979 RESULTS: Minnesota L 28-22; Dallas L 21-13; Los Angeles L 27-24; New Orleans L 30-21; San Diego L 31-9; Seattle L 35-24; New York Glants L 32-16; Atlanta W 20-15; Chicago L 28-27; Oakland L 23-10; New Orleans L 31-20; Denver L 38-28; Los Angeles L 26-20; St. Louis L 13-10; Tampa Bay W 23-7; Atlanta L 31-21.

1979 CLUB LEADERS

Rushing — Paul Hofer, 615 Passing — Steve DeBerg,

578-347-3652-17TD-211

Receiving—Paul Hofer, 58-662-2 Scoring —Ray Wersching, 92

SAN FRANCISCO SERIES NOTES: 49ers ended year ranked first in NFC passing ... DeBerg setting NFL records (578 attempts) (347 completions) for the season ... DeBerg's 53 passing attempts at Atlanta last year was most ever by an opposing quarterback against the Falcons ... 49ers won first live games of series, but Atlanta holds a 12-10 series advantage since 1969 ... Atlanta's highest point total, 31, came on strength of 305 passing performance by Bartkowski in 1975 ... Falcons largest margin of victory 31-9 in Atlanta in '75 ... Niners biggest win 49-14 at SF in '72 ... series 15-12 SF.

### **DETROIT LIONS**

Oct. 5—1:00 PM—Atlanta-Fulton County Stadium

Team Colors: Honolulu Blue & Silver Telephone: (313) 335-4131

President-Owner: William Clay Ford

Executive V.P./General Manager: Russell Thomas

Dir. of Football Operations-Head Coach: Monte Clark

Administrative Ass't to Director of Football Operations: Tim Rooney

Director of Marketing Services-Business Manager: Lyall Smith

Director of Public Relations: Don Kremer (313-625-4035)

Publicity Assistant: Brian Muir (313-852-8274)

Stadium: Pontiac Silverdome (80,638) Playing Surface: Astro Turf

Coach: Monte Clark (9-23, 3rd Year; overall 19-29)

1979 RESULTS: Tampa Bay L 16-31; Washington L 27-24; NY Jets L 31-10; Atlanta W 24-23; Minnesota L 13-10; New England L 24-17; Green Bay L 24-16; New Orleans L 17-7; Chicago L 35-7; Tampa Bay L 16-14; Minnesota L 14-7; Chicago W 20-0; Philadelphia L 44-7; Miami L 28-10; Green Bay L 18-13.

1979 CLUB LEADERS

Rushing — Dexter Bussey, 625 Passing — Jeff Komlo,

368-183-2238-11TD-231

Receiving—Fred Scott 62-929-5 Scoring —Benny Ricardo, 55

DETROIT SERIES NOTES: Two teams have met annually with exception of two years (1970 & 1975). Lions won lirst nine games before Falcons took 17-6 decision in '77 ... Falcons also won in '78 with only shutout ever recorded by Atlanta in Fulton-County Stadium ... Lions reversed trend with 24-23 victory last year ... The loss left Atlanta winless at Detroit in seven tries ... Game decided when last play fleld goal by Atlanta sailed wide left ... Four times final winning Lion margin has been a field goal or less ... Falcons' largest margin of victory 14-0 in '78 ... Lions' 31-6 in '73.

#### Game #6

## **NEW YORK JETS**

Oct. 12—4:00 PM—Atlanta-Fulton County Stadium

Team Colors: Kelly Green & White Telephone: (212) 421-6600

Chairman of the Board: Leon Hess President: Jim Kensil

Administrative Manager:

Steve Gutman Director of Public Relations:

Frank Ramos (212-831-8919)

Ass't. Dir. of Public Relations: Ed Wisneski (212-595-8571)

Director of Player Personnel: Mike Hickey

Pro Personnel Coordinator: Jim Royer

Stadium: Shea Stadium (60,000) Playing Surface: Grass

Coach: Walt Michaels (19-27, 4th Year)

1979 RESULTS: Cleveland L (OT) 25-22; New England L 56-3; Detroit W 31-1-; Buffalo L 46-31; Miami W 33-27; Baltimore L 10-8; Minnesota W 14-7; Oakland W 28-19; Houston L (OT) 27-24; Green Bay W 27-22; Buffalo L 14-12; Chicago L 23-13; Seattle L 30-7; Baltimore W 30-17; New England W 27-26; Miami W 27-24.

1979 CLUB LEADERS

Rushing —Clark Gaines, 905 Passing —Richard Todd.

334-171-2660-16TD-22I Receiving—Derrick Gaffney, 32-534-1 Scoring—Kevin Long, 42

# NEW ORLEANS SAINTS

Oct. 19—1:00 PM—Louisiana Superdome Nov. 16—1:00 PM—Atlanta-Fulton County Stadium

Team Colors: Old Gold, Black and White

Telephone: (504) 587-3034

President: John W. Mecom, Jr.

General Manager: Steve Rosenbloom Vice President/Player Personnel:

Harry Hulmes

Director of Professional Personnel:

Ernie Hefferle

Director of Player Personnel: Bob Whitman

Director of Public Relations: Jerry Wynn (504-283-7523)

Assistant Public Relations Director: Greg Suit (504-283-4637)

Stadium: Louisiana Superdome (71,330)

Playing Surface: Astro Turf Press Box Telephone: (504) 587-3104

Coach: Dick Nolan (15-17, 3rd Year; Overall 72-72-5)

1979 RESULTS: Atlanta L 40-34; Green Bay L 28-19; Philadelphia L 26-14; San Francisco W 30-21; New York Giants W 24-14; Los Angeles L 35-17; Tampa Bay W 42-14; Detroit W 17-7; Washington W 14-10; Denver L 10-3; San Francisco W 31-20; Seattle L 38-24; Atlanta W 37-6; Oakland L 42-35; San Diego L 35-0; Los Angeles W 29-14.

1979 CLUB LEADERS

Rushing — Chuck Muncle, 1,198
Passing — Archie Manning,
420-252-3169-15TD-201

Receiving—Wes Chandler, 65-1069-6 Scoring —Garo Yepremian, 75

NEW ORLEANS SERIES NOTES: Intense rivalry has seen five of last seven meetings decided by louchdown or less... Falcons' 62-7 win in '73 is most points in a single game for Atlanta... Saints' biggest win came with 37-6 decision in Atlanta last year... Falcons won nine consecutive games from 1969 through 1973... Four of last six meetings decided in final minutes... Saints claimed late 21-20 victory at NO in '77. Falcons scored with:10 (Big Ben) and :05 remaining for a pair of 20-17 victories in '78... Falcons scored on James Mayberry pass interception to win 40-34 in NO last year.

Games #8 & #16

## LOS ANGELES RAMS

Oct. 26—1:00 PM—Atlanta-Fulton County Stadium

Dec. 21-1:00 PM-Anaheim Stadium

Team Colors: Royal Blue, Gold and White

Telephone: (213) 585-5400

President: Gerogia Rosenbloom Vice President & General Manager:

Don Klosterman

Vice President, Administration: Jack Teele

Assistant General Manager;

Jack Faulkner

Director of Public Relations: Jerry Wilcox (714-894-0920)

Assistant Director of Public Relations: Geno Effler (714-750-5365)

Stadium: Anaheim Stadium Playing Surface: Grass

Coach: Ray Malavasi (21-11, Third Year; Overall 26-20).

1979 RESULTS: Oakland L 24-17; Denver W 13-9; San Francisco W 27-24; Tampa Bay L 21-6; St. Louis W 21-0; New Orleans W 35-17; Dallas L 30-6; San Diego L 40-16; New York Giants L 20-14; Seattle W 24-0; Chicago L 27-23; Atlanta W 20-14; San Francisco W 26-20; Minnesota (OT) W 27-21; Atlanta W 34-13; New Orleans L 29-14

1979 CLUB LEADERS

Rushing — Wendell Tyler, 1109
Passing — Pat Haden,
290-163-1854-11TD-141
Receiving — Preston Dennard, 43-766-4

Scoring -Frank Corral, 75

LOS ANGELES SERIES NOTES: Last year first time since 1976 teams have not split ... All four Atlanta wins have come at home ... Both ties in series at Los Angeles (1970 & 1971) ... LA 59-0 win Dec., 1976 is worst defeat in Falcon history ... Falcon tield goals have twice provided margin of victory ... Mike-Myer's five FGs accounted for all points in 15-13 win in '73 ... Tim Mazzetti's five for five FG performance resulted in all scoring in 15-7 Atlanta win Oct. 30, 1978 ... Four different OBs have quarterbacked each Falcon win ... Bob Berry in '72, Bob Lee in '73, Scott Hunter in '77, and Jones in '78 ... Biggest Atlanta margin victory 31-3 in 1972.

# **BUFFALO BILLS**

Nov. 2-1:00 PM-Rich Stadium

Team Colors: Scarlet Red, Royal Blue and White

Telephone: (716) 648-1800

President: Ralph C. Wilson, Jr. Vice President/Administration:

Stew Barber

Vice President: Patrick

J. McGroder, Jr.

Vice President/Football Operations-Head Coach: Chuck Knox

Director of College Scouting:

Director of Pro Scouting:

Doug Hafner

Doug Hafner

Vice President-Public Relations: L. Budd Thalman (716-662-9502)

Assistant Public Relations Director: Mike Shaw (716-754-8843)

Stadium: Rich Stadium (80,020) Playing Surface: Astro Turf Press Box Telephone: (716) 648-5455

Coach: Chuck Knox (12-20, Third year; (69-40-1 overall)

1979 RESULTS: Miami L 9-7; Cincinnati W 51-24; San Diego L 27-19; New York Jets W 46-31; Baltimore Colts W 31-13; Chicago L 7-0; Miami L 17-7; Baltimore L 14-13; Detroit W 20-17; New England L 26-6; New York Jets W 14-12; Green Bay W 19-12; New England (OT) W 16-13; Denver L 19-16; Minnesota L 10-3; Pittsburgh L 28-0.

1979 CLUB LEADERS

Rushing — Gurtis Brown, 574
Passing — Joe Ferguson,
458-238-3572-14TD-15i

Receiving—Frank Lewis, 54-1082-2 Scoring —Nick Mike-Mayer, 77

BUFFALO SERIES NOTES: Bills lead series 20 ... Last contest between Falcons and Bills was in 1977 when Buffalo deleated Atlanta 3-0 ... Was last time Falcons have been shutout entering '80 season ... Bills 17-6 victory in Atlanta derailed Falcon playoff express ... Bills upset on strength of 137 yards rushing by 0. J. Simpson ... Simpson also had 138 yards rushing in '77 contest ... Joe Ferguson Bills' OB in both contest ... Bob Lea quarterbacked Falcons in '78 while Scott Hunter was OB in '77 ... Jeff Yeates and Wallace Francis former Bills.

#### Game #10

# ST. LOUIS CARDINALS

Nov. 9—1:00 PM—Busch Memorial Stadium

Team Colors: Cardinal Red, White, & Black

Telephone: (314) 421-0777

Managing General Partner: William V. Bidwell

Vice President-Operations:

Joe Sullivan

Ass't Director of Operations: Larry Wilson

Vice President-Administration: Bing Devine

Director of Player Personnel: George Boone

Media Coordinator: Kay Burnett Director Community Relations:

Adele Harris Assistant: Marty Igel (314-291-1748)

Stadium: Busch Memorial (51,392)
Playing Surface: Astro Turf

Telephone: (314) 421-0777, Ext. 50

Coach: Jim Hanifan (0-0, first year)

1979 RESULTS: Dallas L 21-22; NY Giants W 27-14; Pittsburgh L 24-21; Washington L 17-7; Los Angeles L 21-0; Houston W 24-17; Philadelphia L 24-20; Dallas L 22-13; Cleveland L 38-20; Minnesota W 37-7; Washington L 30-28; Philadelphia L 16-13; Clincinnati L 34-28; San Francisco W 13-10; NY Giants W 29-20; Chicago L 42-6.

1979 CLUB LEADERS

Rushing —Otis Anderson, 1605 Passing —Jim Hart.

379-195-2218-9TD-201 Receiving—Pat Tilley, 57-938-6

Receiving—Pat Tilley, 57-93 Scoring —Anderson, 60

ST.LOUIS SERIES NOTES: Falcons only win in six games series came in 1966 in Atlanta... Was one of two Falcon wins during club's first year... Atlanta has not won in St. Louis in three fries (1968, 1975, 1978)... Cardinals' 32-10 upset victory in 1973 eliminated Falcons from playoff picture in next to last week of season... '73 contest was last meeting in Atlanta... '78 victory paced by Hart's 333 yards passing and two TDs... Hart also had two rushing TDs in that game... Falcons' Dennis Pearson set club KO return record with 100 yard scoring return.

Game #12

### CHICAGO BEARS

Nov. 23—1:00 PM— Atlanta-Fulton County Stadium

Team Colors: Orange, Navy Blue and

Telephone: (312) 663-5100

President: George Halas

Executive Vice President/General

Manager: Jim Finks

Vice President: Ed McCaskey Assistant to General Manager:

Bill McGrane

Director, College Scouting: Jim Parmer

Director, Pro Scouting: Bill Tobin

Public Relations Director: Ted Haracz (312-945-6208)

Assistant Public Relations Director: Patrick McCaskey (312-281-9009)

Stadium: Soldier Field (57,979)
Playing Surface: Astro Turf

Coach: Neill Armstrong (17-15, Third Year)

1979 RESULTS: Green Bay W 6-3; Minnesota W 26-7; Dallas L 24-20; Miami L 31-16; Tampa Bay L 17-13; Buffalo W 7-0; New England L 27-7; Minnesota L 30-27; San Francisco W 28-27; Detroit W 35-7; Los Angeles W 27-23; New York Jets W 23-13; Detroit L 20-0; Tampa Bay W 14-0; Green Bay W 15-14; St. Louis W 42-6. NFC PLAYOFF: Philadelphia L 27-17

1979 CLUB LEADERS

Rushing —Walter Payton, 1610 Passing —Mike Phipps,

255-134-1535-9TD-8I Receiving — Brian Baschnagel, 30-452-2

Scoring -Walter Payton, 96

CHICAGO SERIES NOTES: Bear victory in '78 broke five game Atlanta winning streak dating to 1972 ... Bears have not played in Atlanta since 1974 ... Since 48 point outburst by Falcons in '73 neither team has scored more than 16 points in a game ... Payton totals are 23 for 86 in '76, 24 for 89 yards in '77, and 20 for 34 yards in '78 ... John James suffered one of three career blocked punts in '78 game ... OBs for Bears during last Atlanta visit were Bobby Douglas and Gary Huff while Bob Lee quarterbacked Falcons.

Game #13

# WASHINGTON REDSKINS

Nov. 30—1:00 PM—Atlanta-Fulton County Stadium

Team Colors: Burgundy & Gold Telephone: (703) 471-9100

President: Edward Bennett Williams First Vice President: Jack Kent Cooke Executive Ass't to the President:

Bobby Mitchell

General Manager: Bobby Beathard Player Personnel Director:

Mike Allman

Director of Pro Scouting: Kirk Mee

Director of Public Relations: Joe Blair (301-589-6883)

Ass't Dir. of Public Relations: Charles Taylor (703-476-4677)

Stadium: Robert F. Kennedy (55,031) Playing Surface: Grass (PAT)

Coach: Jack Pardee (18-14, Third Year: Overall 38-37)

1979 RESULTS: Houston L 29-27; Detroit W 27-24; NY Giants W 27-0; St. Louis W 17-7; Atlanta W 16-7; Philadelphia L 28-17; Cleveland W 13-9; Philadelphia W 14-7; New Orleans L 14-10; Pittsburgh L 38-7; St. Louis W 30-28; Dallas W 34-20; NY Giants L 14-6; Green Bay W 38-14; Cincinnati W 28-14; Dallas L 35-34.

1979 CLUB LEADERS

Rushing — John Riggins, 1153 Passing — Joe Theismann,

395-233-2797-20TD-131 Receiving—Danny Buggs, \* 46-631-1 Scoring —Mark Moseley, 114

\*Traded to Tampa Bay

WASHINGTON SERIES NOTES: Fourth consecutive year two teams have met ... Last year's Redskin hero Danny Buggs in 16-7 Redskin victory traded to Tampa Bay during offseason ... Three of past four games have gone to final minute ... Moseley kicked game winning FG with :05 remaining in :75 ... Faicons' rally died at Skin 17 with less than two minutes to go in 10-6 game of :77 ... Mazzetti game winning field goal after time had expired provided Faicons playoff berth in :78.

Game #14

# PHILADELPHIA EAGLES

Dec. 7—1:00 PM—Philadelphia Veterans Stadium

Team Colors: Kelly Green, Silver and White

Telephone: (215) 463-2500

President: Leonard H. Tose General Manager: Jim Murray Business Manager: Jim Borden Director of Public Relations: Jim Gallagher (215-279-7989) Public Relations Assistant: Chick McElrone (215-463-0984) Director of Player Personnel: Carl Peterson

Stadium: Philadelphia Veterans Stadium (71,464)

Playing Surface: Astro Turf Press Box Telephone: (215) 463-2902

Coach: Dick Vermeil (30-33, 5th Year)

1979 RESULTS: New York Giants W 23-17; Atlanta L 14-10; New Orleans W 26-14; New York Giants W 17-13; Pittsburgh W 17-14; Washington W 28-17; St. Louis W 24-20; Washington L 17-7; Cincinnati L 37-13; Cleveland L 24-19; Dallas W 31-21; St. Louis W 16-13; Green Bay W 21-10; Detroit W 44-7; Dallas L 24-17; Houston W 26-20. NFC PLAYOFFS: Chicago W 27-17, Tampa Bay L 24-17.

#### 1979 CLUB LEADERS

Rushing —Wilbert Montgomery, 1,512 Passing —Ron Jaworski, 374-190-2669-18TD-12I

Receiving—Harold Carmichael, 52-872-11 Scoring—Tony Franklin, 105

PHILADELPHIA SERIES NOTES: Falcons have won last two contests, including 14-10 Monday Night TV decision last year ... Most memorable Atlanta victory came in '78 NFC Wild Card game as Atlanta took 14-13 win ... Bartkowski to Wallace Francis for 37-yard TD with 1:42 remaining ... Francis also caught 4th quarter game winner last year ... Three of four Atlanta victories have come in Philadelphia ... Total points for eight- game series are 142 for Atlanta, 141 for Philadelphia ... Biggest Philly win 38-7 in '67 ... Largest Falcon margin of victory 44-27 in '73 behind QB Bob Lee ... Series' only tie came in 1970 at Philadelphia.



# Series Results vs. '80 Opponents

| Series Results vs. Rams<br>(4-21-2) |             |           |      |               |       | Series Results vs. 49'ers<br>(12-15-0) |                          |                  |     |  |    |      |
|-------------------------------------|-------------|-----------|------|---------------|-------|--|--------------------------|------------------|-----|--|----|------|
|                                     | 1966        | Atlanta   |      | LOS ANGELES   | 19    | н                                      | 1966                     | Atlanta          |     | SAN FRANCISCO                                | 44 | H    |
|                                     | 2.70(2.2)   | Atlanta   | 3    | LOS ANGELES   | 10.00 | Н                                      | 0.77.77                  | Atlanta          |     | SAN FRANCISCO                                | 38 | 100  |
|                                     |             | Atlanta   | 3    | LOS ANGELES   | 20    | A                                      | 1967                     | 7.100.99102.1090 |     | SAN FRANCISCO                                | 34 |      |
|                                     | -2550       | Atlanta   | 14   | LOS ANGELES   | 27    | A                                      | 1968                     |                  |     | SAN FRANCISCO                                | 28 | A    |
|                                     |             | Altanta   | 10   | LOS ANGELES   | 17    | 12.2                                   | 2.7.51                   | Atlanta          |     | SAN FRANCISCO                                | 14 |      |
|                                     |             | Atlanta   | 7    | LOS ANGELES   | 17    |  | 1969                     |                  | - T | San Francisco                                | 12 | H    |
|                                     |             | Atlanta   | 6    | LOS ANGELES   | 38    |  | (A) (B) (B) (B)          | ATLANTA          |     | San Francisco                                | 7  | A    |
|                                     |             | Atlanta   | 10   | Los Angeles   |       | A                                      |                          | ATLANTA          |     | San Francisco                                | 20 | 15.5 |
|                                     | 1,000,73    | Atlanta   | 7    | LOS ANGELES   | 17    | H                                      | 1970                     | Atlanta          | 775 | SAN FRANCISCO                                | 24 | A    |
|                                     | 0.77.7      | Atlanta   | 20   | Los Angeles   | 20    | A                                      | 1971                     | ATLANTA          |     | San Francisco                                | 17 | 7.   |
|                                     | 1000        | Atlanta   | 16   | LOS ANGELES   | 24    |  | 1971                     | Atlanta          |     | SAN FRANCISCO                                | 24 | A    |
|                                     | - C 2 24 24 | ATLANTA   | 31   | Los Angeles   | 3     | H                                      | 1972                     | 2.0.000          |     | SAN FRANCISCO                                | 49 |      |
|                                     |             | Atlanta   | 7    | LOS ANGELES   | 20    | A                                      | 1972                     | Atlanta          |     | SAN FRANCISCO                                | 20 | A    |
|                                     |             | Atlanta   | 0    | LOS ANGELES   | 31    | A                                      | 1973                     | Atlanta          |     | SAN FRANCISCO                                | 13 |      |
|                                     |             | ATLANTA   | 15   | Los Angeles   | 13    | Н                                      | 1973                     |                  |     | San Francisco                                | 3  | A    |
|                                     |             | Atlanta   | 0    | LOS ANGELES   | 21    | A                                      |                          | Atlanta          |     | SAN FRANCISCO                                | 16 |      |
|                                     |             | Atlanta   | 7    | LOS ANGELES   | 30    | H                                      | 1974                     | Atlanta          |     | SAN FRANCISCO                                | 27 | A    |
|                                     | W153.3      | Atlanta   | 7    | LOS ANGELES   | ~~~   | H                                      | 1975                     | ATLANTA          |     | San Francisco                                | 3  | A    |
|                                     | 10,3,470    | Atlanta   | 7    | LOS ANGELES   | 16    | H                                      | 1975                     | ATLANTA          |     | San Francisco                                | 9  | H    |
|                                     | 0.00        | Atlanta   | 14   | LOS ANGELES   |       | Н                                      | 1976                     | Atlanta          |     | SAN FRANCISCO                                | 15 | A    |
|                                     |             | Atlanta   | 0    | LOS ANGELES   | 59    | A                                      | 1976                     | ATLANTA          | - 2 | San Francisco                                | 16 | H    |
|                                     | 1,21        | ATLANTA   | 17   | Los Angeles   |       | H.                                     | 1977                     | ATLANTA          | 7   | San Francisco                                | 0  | A    |
|                                     | 1977        | Atlanta   | 7    | LOS ANGELES   | -     | A                                      | 1977                     | Atlanta          |     | SAN FRANCISCO                                | 10 |      |
|                                     |             | Atlanta   | Ó    | LOS ANGELES   | 10    | A                                      | 1978                     |                  |     | San Francisco                                | 17 | A    |
|                                     |             | ATLANTA   | 15   | Los Angeles   | 100   | Н                                      | 1978                     |                  | 100 | San Francisco                                | 10 | H    |
|                                     |             | Atlanta   | 14   | LOS ANGELES   | 20    | A                                      | 1979                     | Atlanta          | 15  | SAN FRANCISCO                                | 20 | A    |
|                                     | 4 6 1 6     | Atlanta   |      | LOS ANGELES   | 34    | H                                      | 1979                     | ATLANTA          |     | San Francisco                                | 21 | H    |
|                                     | 071,5       | N. 100    |      |               | C.    |  |                          |                  |     |  |    |      |
|                                     |             | Series Re | sult | s vs. Redskin | S     |  | Series Results vs. Bears |                  |     |  |    |      |
| (1-6-1)                             |             |           |      |               |       |  |                          |                  | (7  | -4-0)  |    |      |
|                                     | 1966        | Atlanta   | 20   | WASHINGTON    | 33    | A                                      | 1966                     | Atlanta          | 6   | CHICAGO                                      | 23 | A    |
|                                     | 1967        | Atlanta   | 20   | Washington    | 20    | H                                      | 1967                     | Atlanta          | 14  | CHICAGO                                      | 23 | H    |
|                                     | 1969        | Atlanta   | 20   | WASHINGTON    | 27    | A                                      | 1968                     | ATLANTA          | 16  | Chicago                                      | 13 | A    |
|                                     | 1972        | Atlanta   | 13   | WASHINGTON    | 24    | A                                      | 1969                     |                  | 48  |  | 31 | H    |
|                                     | 1975        | Atlanta   | 27   | WASHINGTON    | 30    | H                                      | 1970                     | Atlanta          | 14  |  | 23 | H    |
|                                     | 1977        | Atlanta   | 6    | WASHINGTON    | 10    | A                                      | 2502                     | ATLANTA          | 37  | a.v.a.g.                                     | 21 | A    |
|                                     | 1978        | ATLANTA   | 20   | Washington    | 17    | H                                      | 1973                     | ATLANTA          | 46  | and the second second                        | 6  | H    |
|                                     | 1979        | Atlanta   | 7    | WASHINGTON    | 16    | H                                      | 1974                     | ATLANTA          | 13  | 14   | 10 | H    |
|                                     |             |           |      |               |       |  | 1976                     | ATLANTA          | 10  | and a second                                 | 0  | A    |
|                                     |             |           |      |               |       |  | 1977                     | ATLANTA          | 16  | 70 T. S. | 10 | A    |
|                                     |             |           |      |               |       |  | 1978                     | Atlanta          | 7   | CHICAGO                                      | 13 | A    |

| Series Results vs. Lions<br>(2-10-0) |                    |       |                            |     |       | Series Results vs. Oilers<br>(3-1-0) |           |      |  |    |      |  |
|--------------------------------------|--------------------|-------|----------------------------|-----|-------|--------------------------------------|-----------|------|--|----|------|--|
| 1966                                 | Atlanta            | 10    | DETROIT                    | 28  | A     | 1972                                 | ATLANTA   | 20   | Houston  | 10 | H    |  |
|                                      | Atlanta            | 3     | DETROIT                    | 24  | A     | 1976                                 | Atlanta   | 14   | HOUSTON  | 20 | Н    |  |
| 142.54                               | Atlanta            | 7     | DETROIT                    | 24  | H     | 1978                                 | ATLANTA   | 20   | Houston  | 14 |      |  |
| WELDO!                               | Atlanta            | 21    | DETROIT                    | 27  | A     |                                      |           | -    | illed diversi  |    |      |  |
|                                      | Atlanta            | 38    | DETROIT                    | 41  | A     |                                      | Series R  | esu  | lts vs. Eagles   |    |      |  |
| 11.00                                | Atlanta            | 23    | DETROIT                    | 26  | H     |                                      |           | (3-  | 3-1)   |    |      |  |
|                                      | Atlanta            | 6     | DETROIT                    | 31  | A     | 1966                                 | Atlanta   | 20   | PHILADELPHIA   | 23 | A    |  |
| V - V -                              | Atlanta            | 14    | DETROIT                    | 17  | Н     |                                      | Atlanta   | 7    | PHILADELPHIA   |    | H    |  |
| 10 2000                              | Atlanta            | 10    | DETROIT                    | 24  |       |                                      | ATLANTA   | 27   | Philadelphia   | -  | A    |  |
|                                      | ATLANTA            | 17    | Detroit                    | -   | H     | 1900                                 | Atlanta   | 13   | Philadelphia   |    | A    |  |
| 100                                  |                    | 14    | 22114                      | 0   | н     |                                      | ATLANTA   | 44   | Philadelphia   | 27 | A    |  |
| 1 200                                | ATLANTA            |       | Detroit                    | 10  | A     | 0.7                                  | Atlanta   | 13   | PHILADELPHIA   | 14 | Н    |  |
| 1979                                 | Atlanta            | 23    | DETROIT                    | 24  |       |                                      | ATLANTA   | 14   | Philadelphia   | 10 | A    |  |
|                                      | Series P           | 4 7 7 | lts vs. Saints             |     |       |                                      | Series R  | esu  | lts vs. Vikings  |    |      |  |
|                                      |                    | 100   | -7-0)                      |     |       |                                      |           | (4   | 1-6)   |    |      |  |
| 1967                                 | Atlanta            | 24    | NEW ORLEANS                | 27  | A     | 1966                                 | ATLANTA   | 20   | Minnesota  | 13 | A    |  |
| 1969                                 | ATLANTA            | 45    | New Orleans                | 17  | H     | 1967                                 | ATLANTA   |      |  | 20 |      |  |
| 1970                                 | ATLANTA            | 14    | New Orleans                | 3   | A     | 1968                                 | Atlanta   |      | MINNESOTA  |    | A    |  |
| 1970                                 | ATLANTA            | 32    | New Orleans                | 14  | H     | 1969                                 | ATLANTA   |      |  |    | A    |  |
| 1971                                 | ATLANTA            | 28    | New Orleans                | 6   | H     | 1970                                 | Atlanta   |      | MINNESOTA  | 37 |      |  |
| 1971                                 | ATLANTA            | 24    | New Orleans                | 20  | Α     | 1971                                 | Atlanta   |      | MINNESOTA  | 24 | 100  |  |
| 1972                                 | ATLANTA            | 21    | New Orleans                | 14  | A     | 1973                                 | ATLANTA   |      | Million to construct to con-   | 14 | A    |  |
|                                      | ATLANTA            | 36    | New Orleans                | 20  | H     |                                      |           | 0.7  |  | 23 | 0.00 |  |
| 1,000                                | ATLANTA            | 62    | New Orleans                | 7   |       |                                      | Atlanta   | 1440 | MINNESOTA  | -  |      |  |
|                                      | ATLANTA            | 14    | New Orleans                | 10  |       | 1975                                 | Atlanta   |      | MINNESOTA  | 38 |      |  |
| 1000                                 | Atlanta            | 13    | NEW ORLEANS                |     | 200   | 1977                                 | Atlanta   | 1    | MINNESOTA  | 14 | Н    |  |
|                                      | Atlanta            | 3     | NEW ORLEANS                |     | ~~3   |                                      |           |      |  |    |      |  |
| 7.00                                 | ATLANTA            | 14    | New Orleans                | 7   |       |                                      | Series R  | esu  | Its vs. Patriots   |    |      |  |
| 1975                                 | Atlanta            | 7     | NEW ORLEANS                | 23  | A     |                                      |           | (1   | 0-2)   |    |      |  |
| 1976                                 | Atlanta            | 0     | NEW ORLEANS                | 20  | 9.4   | 1972                                 | Atlanta   | 20   | Committee of the commit | 21 | A    |  |
| 0.305                                | 11110011110        |       | - Tracil Action (104)      | 20  |       | 7.30.0                               | Atlanta   | 10   |  |    | 1000 |  |
| 1976                                 | ATLANTA            | 23    | New Orleans                | 150 |       | 1311                                 | ritaina   | 10   | THEN ENGENNO   | 10 | ,,,  |  |
| 1977                                 | 1.11.000           | 20    | NEW ORLEANS                |     |       |                                      |           |      |  |    |      |  |
| 1,000                                | ATLANTA            | 35    | New Orleans                | 7   |       |                                      | Series Re | sul  | ts vs. Dolphin   | S  |      |  |
|                                      | ATLANTA            | 20    | New Orleans                | 17  | - 200 |                                      |           |      | 0-2)   |    |      |  |
| 1978                                 |                    | 20    | New Orleans                | 17  | 1000  | 1970                                 | Atlanta   | 7    | a Source of the second   | 20 | H    |  |
|                                      | ATLANTA<br>Atlanta | 40    | New Orleans<br>NEW ORLEANS | 34  |       |                                      | Atlanta   | 7    |  |    | Α    |  |
| 1313                                 | Atlanta            | Ü     | HEW DIEENING               | u   | 14    |                                      | Series    | Res  | sults vs. Jets   |    |      |  |
| - 3                                  | Series Re          | sult  | s vs. Cardinal             | S   |       |                                      |           | (    | 1-0)   |    |      |  |
|                                      | Service Accounts   | (1-   | 5-0)                       |     |       | 1973                                 | ATLANTA   | 28   | New York   | 20 | A    |  |
| 1966                                 | ATLANTA            | 16    | St. Louis                  | 10  | H     |                                      |           |      |  |    |      |  |
| 1968                                 | Atlanta            | 12    | ST. LOUIS                  | 17  | H     |                                      |           |      |  |    |      |  |
| 1971                                 | Atlanta            | 9     | ST. LOUIS                  | 26  | H     |                                      | Series    | Res  | sults vs. Bills  |    |      |  |
| 1973                                 | Atlanta            | 10    | ST. LOUIS                  | 32  | H     |                                      | E COLTA   | (    | 0-2)   |    |      |  |
| 1975                                 | Atlanta            | 20    | ST LOUIS                   | 23  | Α     | 1973                                 | Atlanta   |      | BUFFALO  | 17 | H    |  |
| 1.00                                 | Atlanta            | 21    | ST. LOUIS                  |     | A     |                                      | Atlanta   | 100  | BUFFALO  | 3  | ~~~  |  |
|                                      |                    |       |                            |     |       |                                      |           |      |  |    |      |  |





# Atlanta 40, New Orleans 34

# Louisiana Superdome, 70,940

In what may be the most exciting game in the history of the franchise, the Falcons opened the season with a dramatic filled 40-34 overtime victory over the Saints before a capacity crowd in the Superdome. Offense ruled the day as quarterback Steve Bartkowski passed for a club record 312 yards while rookie fullback made his NFL debut with a team record 167 yards rushing. The two teams combined for nearly 1,200 vards total offense, but it was a special teams play that eventually decided the contest. With the Saints preparing for their third punt of the overtime, the snap sailed over kicker Russell Erxleben's head. Erxleben recovered the ball in the end zone, but his desperation pass was caught by James Mayberry, who scored the game winning touchdown.

| Atlanta      | 0    | 20   | 7    | 7   | 6-40      |
|--------------|------|------|------|-----|-----------|
| New Orleans  | 7    | 21   | 3    | 3   | 0-34      |
| N.O Harris 5 | pass | from | Mann | ing | (Erxleben |
| Kickt        |      |      |      |     |           |

N.O. - Chandler 40 pass from Muncle (Erxleben Kick)

Atl. - FG Mazzetti 27

Att. – Jenkins 20 pass from Bartkowski (Mazzetti Kick)

N.O. - Muncie 69 run (Erxleben Kick)

Atl. – Francis 20 pass from Bartkowski (Mazzetti Kick)

N.O. - Muncie 4 run (Erkleben Kick)

Atl. - FG Mazzetii 43

N.O. - FG Erxleben 37

Atl – Francis 21 pass from Bartkowski (Mazzetti Kick)

Atl. - Andrews 4 run (Mazzetti kick

N.O. - FG Erxleben 38

Atl. - Mayberry 6 interception return

|                        | Falcons | Saints  |
|------------------------|---------|---------|
| First downs            | 35      | 24      |
| Net yards gained       | 552     | 509     |
| Rushing yardage        | 257     | 185     |
| Passing yardage        | 295     | 324     |
| Passes - Comp had int. | 38-22-1 | 31-19-2 |
| Punts                  | 4-36.0  | 4-37.7  |
| Fumbles - lost         | 1-1     | 0.0     |
| Penalties              | 7-84    | 3.27    |
| Rushir                 | 10      |         |

Falcons—Andrews 30 for 167, Bean 14 for 75, Bartkowski 2 for 19, Stanback 1 for 6.

Saints-Muncie 21 for 158, Galbreath 10 for 27.

### Passing

Falcons—Bartkowski 22 of 38 for 312, 1 TD. Saints—Manning 14 of 29 for 284, 1 TD; Muncie 1 of 1 for 40, 1 TD.

# Receiving

Falcons—Jenkins 6 for 124, Francis 5 for 65, Bean 4 for 50, Andrews 3 for 22, Jackson 2 for 38, Pearson 1 for 10, Mitchell 1 for 3,

Saints—Chandler 6 for 205, Harris 5 for 68, Childs 4 for 51.

## Game 2

# Atlanta 14, Philadelphia 10

Veterans Stadium, 66,935

The Falcons arrived in Philadelphia to play their second revengeful opponent in as many games. Philadelphia took a first-quarter 3-0 lead on a 35-yard Tony Franklin field goal, but Atlanta answered in the second quarter with a 78-yard drive and a Bartkowski one-yard TD run. During Philadelphia's next possession, they drove 89 yards with Jaworski scoring from 3 yards out. The half ended with the Eagles leading Atlanta 10-7. After a scoreless third quarter, the Falcons scored in the fourth on a 12-yard TD pass from Bartkowski to Wallace Francis to give Atlanta a 14-10 lead, the final score. Even though it was mostly a defensive battle throughout the game, there were two offensive standouts. For Philadelphia, Harold Carmichael caught nine passes for 127 yards and appeared to be open the entire afternoon. Atlanta's surprise rookie, William Andrews, rushed 24 times for 121 yards for a 5 yard average per attempt and his second 100-yard game, thus becoming one of only three players to rush for 100 yards in his first two NFL games.

| Atlanta      | 0 | 7 | 0 | 7-14 |
|--------------|---|---|---|------|
| Philadelphia | 3 | 7 | 0 | 0-10 |

Phil - FG Franklin 35

All. - Bartkowski 1 run (Mazzetti Kick)

Phil. - Jaworski 3 run (Franklin Kick)

Atl. — Francis 12 pass from Bartkowski (Mazzetti Kick)

|                  | Falcons | Eagles  |
|------------------|---------|---------|
| First downs      | 14      | 16      |
| Net yards gained | 247     | 241     |
| Rushing yardage  | 145     | 57      |
| Passing yardage  | 102     | 184     |
| Passes Comp Int  | 16-10-1 | 37-16-2 |
| Punts            | 5-42.2  | 5-33.4  |
| Fumbles-Lost     | 1-1     | 2-0     |
| Penalties        | 2-41    | 6.46    |

Rushing

Falcons—Andrews 24 for 121, Bean 8 for 23, Bartkowski 1 for 1.

Eagles—Montgomery 15 for 43, Barnes 6 for 7, Jaworski 2 for 7, Harris 4 for 0, Carmichael 1 for 0.

# Passing

Falcons — Bartkowski 10 of 16 for 123, 1 TD Eagles — Jaworski 16 of 37 for 213, 0 TD.

#### Receiving

Falcons — Francis 3 for 44, Pearson 2 for 47, Jenkins 2 for 21, Bean 2 for 8, Andrews 1 for 3.

Eagles - Carmichael 9 for 127, Smith 4 for 59, Fitzkee 1 for 12, Spagnola 1 for 10, Krepfle 1 for 5.

# Denver 20, Atlanta 17

# Atlanta-Fulton County Stadium, 57,577

Bartkowski was brilliant against Denver's Orange Power defense, completing 20 of 29 passes for a club record 326 yards and two touchdowns, but Atlanta's running game suffered with only 56 total yards. Throughout the afternoon, the lead changed hands, with Denver taking the lead in the third quarter 17-10. Atlanta came back to tie the game 17-17 on a 22-yard TD pass from Bartkowski to Wallace Francis with 1:57 remaining in regulation time. The Broncos had to give up the football with 45 seconds remaining. Bartkowski and Francis moved Atlanta to the 13-yard line on two quick passes. Mazzetti went in for the game-winning field goal with 22 seconds left to play. The 31-yarder was wide right, and it meant overtime once again for Allania.

Overtime-Denver won the toss and elected to receive. They drove the ball from their own 28yard line to the Atlanta 7, and Jim Turner's 24yard attempt was good.

| Denver  | 7 | 3  | 7 | 0 | 3-20 |
|---------|---|----|---|---|------|
| Atlanta | 0 | 10 | 0 | 7 | 0-17 |

Den. - Weese 10 run (Turner Kick)

Atl. - Andrews 3 pass from Bartkowski (Mazzetti Kick

Den.-FG Turner 24

Atl.-FG Mazzetti 25

Den.-Weese 1 run (Turner Kick)

Att .- Francis 22 pass from Bartkowski (Mazzetti Kick)

Den. - FG Turner 24

|                  | Falcons | Broncos |
|------------------|---------|---------|
| First downs      | 19      | 18      |
| Net yards gained | 382     | 369     |
| Rushing yardage  | 56      | 168     |
| Passing yardage  | 326     | 201     |
| Passes-Comp-Int  | 29-20-0 | 22-13-1 |
| Punts            | 4.42.5  | 5.39.2  |
| Fumbles-Lost     | 1-0     | 2-1     |
| Penalties        | 6-55    | 5-25    |
|                  |         |         |

#### Rushing

Falcons-Andrews 20 for 41. Bean 5 for 14. Patton 3 for 1.

Broncos-Jensen 9 for 52, Weese 8 for 39, Preston 6 for 32. Canada 4 for 27, Lytle 8 for 16. Armstrong 2 for 7, Keyworth 5 for 2, Odoms 1 for

#### Passing

Falcons - Bartkowski 20 of 29 for 326, 2 TD. Broncos - Weese 13 of 22 for 215, 0 TD.

### Receiving

Falcons - Francis 8 for 138, Jenkins 5 for 129, Andrews 5 for 35, Pearson 1 for 19, Mitchell 1 for 5

Broncos-Moses 5 for 99, Upchurch 3 for 39, Lytle 3 for 16. Dolbin 1 for 45. Keyworth 1 for 16.

# Game 4

# Detroit 24, Atlanta 23

# Pontiac Silverdome, 56,249

The passing of rookie Jeff Komlo and a 2-TD fourth quarter rally by the Lions left the Falcons with a close and costly loss. The Lions drove the ball 77 yards on their first possession, and Scott scored on a 15 yard pass from Komlo. The third quarter belonged to the Falcons when Komlo fumbled a snap from the center on his own four vard line, and Jeff Yeates recovered for Atlanta. Three plays later Bartkowski scored from the one to tie the game at 10-10. The defense held Detroit scoreless, while Atlanta's Tim Mazzetti chalked up 6 more third-quarter points with field goals from 26 and 22 yards to give Atlanta a 16-10 lead going into the final period. Detroil scored two quick touchdowns in the fourth, but Haskel Stanback, saw daylight around the right end for 55 yards and a Falcon TD. The Falcons had one more chance with 5 seconds remaining. but Mazzetti's 47-yard attempt was wide.

| Detroit | 7 | 3 | 0  | 14-24 |
|---------|---|---|----|-------|
| Atlanta | 0 | 3 | 13 | 7-23  |

Det. - Scott 15 pass from Komlo (Ricardo Kick)

Att. - FG Mazzetti 24

Det - FG Ricardo 20

Ati. - Bartkowski 1 run (Mazzetti Kick)

Atl.-FG Mazzetti 26

Atl. - FG Mazzetti 22

Det. - Blue 13 pass from Komlo Det. - Kane 26 run (Ricardo Kick)

Atl. - Stanback 55 run (Mazzetti Kick)

|                  | Falcons | Lions   |
|------------------|---------|---------|
| First downs      | 11      | 22      |
| Net yards gained | 270     | 400     |
| Rushing yardage  | 144     | 151     |
| Passing yardage  | 126     | 249     |
| Passes-Comp-Int  | 25-12-1 | 36-19-0 |
| Punts            | 8-44.6  | 8-38.4  |
| Fumbles-Lost     | 0.0     | 1-1     |
| Penalties        | 2-34    | 5-44    |

### Rushina

Falcons-Stanback 3 for 64, Cain 11 for 36. Andrews 7 for 22, Mayberry 5 for 20, Bartkowski 1 for 1, Bean 1 for 1.

Lions-Bussey 15 for 64. Kane 6 for 35. Robinson 9 for 25, Hill 1 for 15, Komlo 3 for 12, Gaines 1 for 2. King 1 for -2.

### Passing

Falcons-Bartkowski 12 of 25 for 158, 0 TD. Lions-Komlo 19 of 35 for 289, 2 TD.

# Receiving

Falcons-Francis 3 for 50, Jenkins 2 for 37, Stanback 2 for 4, Andrews 1 for 34, Pearson 1 for 13, Mayberry 1 for 9, Cain 1 for 6, Bean 1 for 5.

Lions-Thompson 4 for 55, Hill 3 for 61. Scott 3 for 55. Blue 3 for 54. G. Washington 3 for 28. Bussey 2 for 23, Robinson 1 for 13.

# Washington 16, Atlanta 7 Atlanta-Fulton County Stadium, 56, 819

The Falcons returned home to host the Washington Redskins in week five of the season, hoping to turn things around and get back on the winning track, but the visit from the Redskins proved disastrous. Joe Theismann, and Danny Buggs handed Atlanta its third defeat in a row, hitting on 19 of 26 passes for 233 yards. The Washington defense held Atlanta scoreless the entire afternoon except for a single TD by William Andrews from two yards out in the first quarter. Bartkowski had his worst day of the season, completing only 6 of 26 attempts and being sacked 3 times by the Redskins defenders. The revenge-minded Redskins came into Atlanta smelling victory, remembering last year's closing-second defeat at the hands of Falcons, which eliminated them from playoff contention.

| Washington | 3 | 10 | 3 | 0-16 |
|------------|---|----|---|------|
| Atlanta    | 7 | 0  | 0 | 0- 7 |

Wash. - FG Moseley 45

Att. - Andrews 2 run (Mazzetti Kick)

Wash - FG Moseley 53

Wash - Riggins Trun (Moseley Kick)

Wash - FG Moseley 37

|                  | Falcons | Redskins |
|------------------|---------|----------|
| First downs      | 14      | 20       |
| Net yards gained | 156     | 359      |
| Rushing yardage  | 70      | 131      |
| Passing yardage  | 86      | 228      |
| Passing-Comp-Int | 26-6-3  | 26-19-1  |
| Punts.           | 6-37:5  | 2-42.0   |
| Fumbles-Lost     | 0.0     | 1-0      |

#### Rushing

Falcons—Andrews 15 for 59, Bean 7 for 11. Redskins—Riggins 18 for 56, Hardeman 5 for 26, Harmon 5 for 25, Majone 14 for 18, Theismann 6 for 8

#### Passing

Falcons — Bartkowski 6 of 26 for 105, 0 TD. Redskins — Theismann 19 of 26 for 233, 0 TD.

## Receiving

Falcons—Cain 3 for 39, Francis 2 for 53, Jenkins 1 for 13

Redskins—Buggs 10 for 134, Harmon 2 for 36, McDaniel 2 for 30, Hardeman 2 for 9, Warren 1 for 14, Eugett 1 for 6, Riggins 1 for 4.

### Game 6

# Atlanta 25, Green Bay 7 Atlanta-Fulton County Stadium, 56,184

After three losses in as many weeks, the Falcons defense enjoyed its finest hour while handing the Green Bay Packers a 25-7 defeat. The punting of John James (46.0 yard average) kept Green Bay's backs against their own goal line all alternoon, and the defense, led by Fulton Kuykendall with seven solo tackles, and a team high 8 sacks, held the Packers to only seven points. Falcon kicker Tim Mazzetti was in his 1978 form as he hit from 23, 48 and 42 yards on four field goal attempts. The offense was consistent, as Bart completed 14 of 29 passes for 144 yards and a touchdown pass to Alfred Jenkins on Atlanta's first offensive possession. William Andrews ran well before sustaining a third quarter injury against the Packer defense, averaging 4.6 yards per carry, but the day belonged to special teams and the swarming Falcon defense as Atlanta defeated Green Bay 25-7 and brought their record to 3-3.

| Atlanta 10  | 5 | 3 | 7-25 |
|-------------|---|---|------|
| Green Bay 0 | 7 | 0 | 0- 7 |

Att.—Jenkins 9 pass from Bartkowski (Mazzetti kick)

All. - FG Mazzetti 23

Atl. - Lewis tackled Whitehurst in end zone for safety

All.-FG Mazzetti 48

G.B.—Smith 11 pass from Whitehurst (Marcol kick)

Att. - FG Mazzetti 42

Atlanta - Mayberry 8 run (Mazzetti kick)

| Atlanta | Green Bay   |
|---------|---|
| 19      | 17  |
| 286     | 275   |
| 152     | 117   |
| 134     | 158   |
| 29-14-0 | 30-13-2   |
| 4-46.0  | 3.42.0  |
| 1:1     | 1-1   |
| 7.40    | 7-57  |
|         | 19<br>286<br>152<br>134<br>29-14-0<br>4-46.0<br>1-1 |

### Rushing

Falcons—Andrews 13 for 60, Mayberry 13 for 49, Bean 12 for 35, Cain 3 for 8.

Packers—Alkins 12 for 79, Whitehurst 3 for 23, Middleton 4 for 12, Smith 4 for 4, Simpson 1 for 1.

#### Passing

Falcons - Bartkowski 14 of 29 for 144, 1 TD. Packers - Whitehurst 13 of 30 for 209, 1 TD.

#### Receiving

Falcons—Francis 5 for 50, Jenkins 3 for 43, Jackson 2 for 18, Andrews 2 for 17, Pearson 1 for 17, Bean 1 for 1

Packers—Thompson 4 for 93, Lotton 3 for 44, Coffman 2 for 32, Smith 2 for 26, Atkins 2 for 14.

# Oakland 50, Atlanta 19

# Oakland-Alameda County Coliseum, 52.900

With Atlanta's surprise third-round draft choice and leading rusher, William Andrews, out with a sprained ankle, the Falcons suspected offensive problems, but not in the form of six turnovers. The brightest spot of the long afternoon was rookie, Lynn Cain, who scored a club record three touchdowns for the day and caught six passes for 110 yards. Although the Atlanta offense clicked for 434 net yards, it was not enough to nutlify the six turnovers. The Raiders cashed in on those and the hot hand of Ken Stabler for 50 points to hand the Falcons their worst defeat since 1976.

| Oakland | 10 | 9 | 10 | 21-50 |
|---------|----|---|----|-------|
| Atlanta | 0  | 0 | 12 | 7-19  |

Oak - FG Breech 40

Oak.-Van Eeghen 1 run (Breech kick)

Oak .- FG Breech 30

Oak.—Hawkins 20 pass from Stabler (kick failed)

Oak. - Van Eeghen 6 run (Breech kick)

Atl.—Cain 26 pass from Bartkowski (kick failed) Oak.—FG Breech 47

Atl.—Cain 18 pass from Bartkowski (kick failed)
Oak.—Brunson 8 pass from Stabler (Breech kick)

Oak.—Hayes 52 interception return (Breech kick)

Oak. - Van Eeghen 1 run (Breech kick)

Att.-Cain 3 run (Mazzetti kick)

|                  | Falcons | Raiders |
|------------------|---------|---------|
| First downs      | 27      | 25      |
| Net yards gained | 434     | 347     |
| Rushing yardage  | 121     | 156     |
| Passing yardage  | 313     | 191     |
| Passes-Comp-Int  | 44-25-3 | 23-17-0 |
| Punts            | 2-39.5  | 3.33.0  |
| Fumbles-Lost     | 3-3     | 3-0     |
| Penalties        | 9-125   | 10-128  |

# Rushing

Falcons—Mayberry 13 for 77, Cain 4 for 29, Bean 4 for 12, Jones 1 for 3.

Raiders—Van Eeghen 18 for 56, Hawkins 8 for 54, Jensen 8 for 37, Russell 3 for 9, Stabler 1 for 0, Matthews 1 for 0, Plunkett 1 for 0.

# Passing

Falcons - Bartkowski 20 of 35 for 260, 2 TO; Jones 5 of 9 for 75, 0 TD.

Raiders-Stabler 16 of 22 for 186, 2 TD; Plunkett 1 of 1 for 16, 0 TD.

# Receiving

Falcons—Cain 6 for 110, Francis 6 for 55, Jenkins 5 for 85, Mayberry 4 for 26, Jackson 3 for 46, Pearson 1 for 13.

Raiders - Martini 6 for 57, Casper 4 for 62, Chester 4 for 45, Brunson 2 for 18, Hawkins 1 for 20.

## Game 8

# San Francisco 20, Atlanta 15

Candlestick Park, 33,952

The Falcons remained on the West coast in preparation for their game against the winless 49ers. Atlanta led at the half 9-7. Both offenses sputtered early in the third quarter, but San Francisco scored on a Paul Hofer run late in the period to again take the lead. Atlanta came back early in the fourth on a blocked punt by Frank Reed, and Lawrence took it in from the 41, but Mazzetti's second point-after attempt was blocked to give Allanta a 15-14 advantage. The 49ers, on the passing of Steve DeBerg, drove 70 yards in their next possession for another Hofer louchdown run, and the final score 20-15. Atlanta had a final opportunity to score when on fourth and seven at the 50-yard line, James faked a punt and passed over the middle to Bob Glazebrook for 20 yards and another first down. but that last hope drive was halted as Williams intercepted a Bartkowski pass on the 49er 22.

| San Francisco | 7 | 0 | 7 | 6-20 |
|---------------|---|---|---|------|
| Atlanta       | 0 | 9 | 0 | 6-15 |

S.F.—Solomon 56 run (Wersching kick)

All.-FG Mazzetti 23

Atl. - Jenkins 7 pass from Bartkowski (kick

failed)

S.F.—Hofer 2 run (Wersching kick)

All. — Lawrence returned block punt 41 (kick failed)

S.F. - Hofer 3 run (kick failed)

|                  | Falcons | 49ers   |
|------------------|---------|---------|
| First downs      | 13      | 22      |
| Net yards gained | 213     | 397     |
| Rushing yardage  | 94      | 160     |
| Passing yardage  | 119     | 237     |
| Passes-Comp-Int  | 28-14-1 | 38-25-1 |
| Punts            | 6-37.3  | 5-29.6  |
| Fumbles-Lost     | 2-1     | 2-1     |
| Penalties        | 1-5     | 2-15    |

# Rushing

Falcons—Cain 11 for 58. Andrews 12 for 36. Bartkowski 3 for 0

49ers—Solomon 2 for 68, Hoter 10 for 33. Jackson 13 for 29, Simpson 10 for 21, DeBerg 3 for 9.

#### Passing

Falcons—Bartkowski 13 of 27 for 126, 1 TD: James 1 of 1 for 20, 0 TD.

49ers—DeBerg 24 of 37 for 245, 0 TD; Montana 1 of 1 for 8, 0 TD.

### Receiving

Falcons—Andrews 6 for 41, Francis 5 for 71, Glazebrook 1 for 20, Mitchell 1 for 7, Jenkins 1 for 7.

49ers—Holer 7 for 84, Solomon 4 for 40. Shumann 4 for 39, Bruer 4 for 33, Jackson 3 for 7, Elliott 1 for 29, MacAfee 1 for 13, Francis 1 for 8.

# Seattle 31, Atlanta 28

# Atlanta-Fulton County Stadium, 52,566

The Falcons took an early 7-0 lead on Lynn Cain's 35-yard run. Tom Pridemore blocked a Seahawk punt and Rick Byas returned it 30 vards for Atlanta's second score and a 14-0 lead. But. Seattle came back with three downs, in the second quarter to take a 21-14 lead. Early in the fourth, Billy Ryckman, entered the game for a 17-yard touchdown catch, and Atlanta was within three, 24-21. Seattle countered with a touchdown to set up a thrilling, but disappointing, linish. Ryckman again answered the call for Alianta, with 51 seconds remaining, on a 20vard touchdown catch from Bartkowski. Mazzetb's on-side kick was recovered by Pridemore at the Atlanta 45, and Bartkowski completed a 42yard pass to Wallace Francis at the 13-yard line. The Falcons' hopes were dashed on the next play when Bartkowski tried to hit Russ Mikeska in the end zone, but was intercepted.

| Seattle | 0 | 21 | 3 | 7-31  |
|---------|---|----|---|-------|
| Atlanta | 7 | 7  | 0 | 14-28 |

Atl. - Cain 35 run (Mazzetti kick)

Atl. - Byas 40 lumble return (Mazzetti kick)

Sea — Zorn 34 run (Herrera kick)

Sea. - Smith 4 pass from Zorn (Herrera kick)

Sea - Doornink B run (Herrera Kick)

Sea. - FG Herrera 24

A(I.—Ryckman, 13 pass from Bartkowski (Mazzetti Kick)

Sea. - Doornink 26 run (Herrera kick)

Att.—Ryckman 20 pass from Bartkowskii (Mazzetti Kick)

|                  | Falcons | Seahawks. |
|------------------|---------|-----------|
| First downs      | 19      | 19        |
| Net yards gained | 315     | 41.1      |
| Rushing yardage  | 153     | 205       |
| Passing yardage  | 162     | 206       |
| Passes-Comp-Int  | 26-16-2 | 26-14-0   |
| Punts            | 5-37:2  | 1-36.0    |
| Fumbles-Lost     | 0.0     | 4:4       |
| Penalties        | 7.67    | 5.25      |

### Rushing

Falcons—Cain 13 for 99, Andrews 11 for 50. Mayberry 2 for 4.

Seahawks—Doornink 21 for 122, Smith 17 for 48, Zorn 7 for 41, Weaver 1 for -6

### Passing

Falcons – Bartkowski 16 of 26 for 186, 2 TD. Seahawks – Zorn 13 of 25 for 197, 1 TD; Weaver 1 of 1 for 9, 0 TD.

### Receiving

Falcons—Cain 5 for 26, Andrews 3 for 19, Francis 2 for 59, Ryckman 2 for 27, Jenkins 2 for 24, Jackson 1 for 14, Mitchell 1 for 7.

Seahawks—Largent 6 for 127, Peets 2 for 15, McCullum 1 for 26, Herrera 1 for 20, Green 1 for 9, Smith 1 for 4, Doornink 1 for 3, Raible 1 for 2.

## Game 10

# Atlanta 17, Tampa Bay 14

# Atlanta-Fulton County Stadium, 55,150

As the surprising NFC Central Division leading Tampa Bay Buccaneers came into Atlanta, the Falcons were hoping to break a threegame losing streak. Their hopes became reality. as they handed the Bucs their third defeat in an impressive 17-14 victory. It was a defensive show most of the afternoon, as Tampa Bay took a 7-3 lead into the locker room at the half. The third quarter was scoreless, but early in the fourth Atlanta scored on a 4-yard pass from Bartkowski to Jim Mitchell and took a 10-7 edge. With 1:39 remaining to play, the Falcons' Bubba Bean went wide left for 60 yards and another Falcon TD. Williams answered with a 69-yard. drive and a 12-yard scoring pass to Giles, but the Falcons still remained on top 17-14 as Easterling recovered O'Donoghue's onside kick with 22 seconds remaining. Yet, even this day had disappointment as Lynn Cain sustained a season ending knee injury.

| Atlanta   | 0 | 3 | 0 | 14-17 |
|-----------|---|---|---|-------|
| Tampa Bay | 7 | 0 | 0 | 7-14  |

T.B.—Bell 1 run (O'Dongahue kick)

Ati - FG Mazzetti 30

All. — Mitchell 4 pass from Bartkowski (Mazzetti

Atl. - Bean 60 run (Mazzetti kick)

T.B.—Giles 12 pass from Williams (O'Donoghue

|                  | Falcons | Buccaneers |
|------------------|---------|------------|
| First downs      | 18      | 13         |
| Net yards gained | 263     | 263        |
| Rushing yardage  | 212     | 69         |
| Passing yardage  | .51     | 194        |
| Passes-Comp-Int  | 19-10-1 | 21-11-1    |
| Punts            | 6.43.3  | 7-43.9     |
| Fumbles-Lost     | 1-0     | 3.2        |
| Penalties        | 5.42    | 5-53       |
|                  |         |            |

#### Rushing

Falcons—Bean 3 for 67, Cain 21 for 65, Andrews 15 for 49, Mayberry 3 for 16, Bartkowski 4

Bucs-Bell 13 for 41, Eckwood 9 for 31, J. Davis 2 for 4, Mucker 1 for -2, Williams 1 for -5.

#### Passing

Falcons — Bartkowski 10 of 19 for 77, 1 TO. Bucs — Williams 11 for 21 for 198, 1 TD.

### Receiving

Falcons—Mitchell 3 for 19, Andrews 3 for 13, Jenkins 2 for 29, Francis 2 for 16.

Bucs—Mucker 3 for 68, Owens 2 for 76, Hagins 2 for 17, J. Davis 1 for 15, Giles 1 for 12, Ragsdale 1 for 6, Eckwood 1 for 4,

# New York 24, Atlanta 3

Giants Stadium, 60,860

Two interceptions, 2 fumbled punt returns, 14 penalties for 122 yards, and had a punt blocked tell the story. The first half was scoreless for Atlanta, as the Giants' Jackson returned a blocked punt 47 yards and Danelo kicked a 42yard field goal, both in the second period, and New York led at the half 10-0. Early in the third quarter. Atlanta had first and goal on the seven and could only manage three points on a Mazzetti 23-yard field goal. A fumbled punt return and a pass interference call helped, the Giants add seven more points for a 17-3 lead. In the fourth quarter a roughing-the-kicker penalty kept a Giant scoring drive alive, and Phil Simms tossed a 35-yard TD pass to seal the victory. The long afternoon saw Atlanta convert on only three of 16 third down attempts and gave the Giants a record six first downs by penalty. In addition to the game, the Falcons also lost quarterback Steve Bartkowski in the second half with a hip bruise.

| New York | 0 | 10 | 7 | 7-24 |
|----------|---|----|---|------|
| Atlanta  | 0 | 0  | 3 | 0- 3 |

N.Y.—T. Jackson 47 blocked kick return (Danelo kick)

N.Y.-FG Danelo 42

Atl.-FG Mazzetti 23

N.Y .- Taylor 1 run (Danelo kick)

N.Y -Shirk 35 pass from Simms (Danelo kick)

| Falcons | Glants  |
|---------|---|
| 16      | 15  |
| 249     | 220   |
| 120     | 76  |
| 129     | 144   |
| 32-13-2 | 33-14-0   |
| 9-30.7  | 6-41.8  |
| 3-2     | 5-4   |
| 14-122  | 7-60  |
|         | 16<br>249<br>120<br>129<br>32-13-2<br>9-30.7<br>3-2 |

### Rushing

Falcons—Andrews 11 for 73, Bean 15 for 42, Strong 1 for 4, Stanback 1 for 2, Jones 1 for 0, Mayberry 1 for 1.

Giants - Kotar 16 for 52, Johnson 7 for 21. Simms 1 for 9, Taylor 3 for -6.

#### Passing

Falcons—Bartkowski 9 of 24 for 94, 0 TD, Jones 4 of 8 for 84, 0 TD.

Giants—Simms 14 of 32 for 155, 1 TD; Dean 0 of 1 for 0, 0 TD.

#### Receiving

Falcons—Jenkins 6 for 105, Francis 3 for 44. Bean 3 for 20, Mitchell 1 for 9.

Grants—Shirk 4 for 64, Robinson 4 for 31, Perkins 2 for 31, Seales 2 for 9, Gray 1 for 13, Kotar 1 for 7.

# Game 12

# Los Angeles 20, Atlanta 14

Los Angeles Coliseum 54,097

June Jones received his first start of the season, but fell victim to several costly penalties as the Falcohs dropped a Monday Night Contest to the Rams. The loss ended Atlanta's hopes for a playoff bid and came despite one of their most impressive offensive performances of the season. The Ram defense was ranked first in the NFC against the rush, but Atlanta gained over 200 yards on the ground. Bubba Bean was spectacular in gaining 104 yards before leaving the game in the third quarter with a knee injury. William Andrews added another 80, but the Falcons' only two scores came on touchdown passes from Jones to Wallace Francis. The loss left the Falcons with a 4-8 record.

| Los Angeles | 7 | 7 | 0 | 6-20 |
|-------------|---|---|---|------|
| Atlanta     |   | 0 | 7 | 7-14 |

 L.A. — Dennard 29 pass from Ferragamo (Corral kick)

 L.A.—Waddy 40 pass from Ferragamo (Corral kick)

Att. — Francis 15 pass from Jones (Mazzetti kick)

L.A. - Bryant 11 run (kick falled)

Atl. - Francis 33 pass from Jones (Mazzetti kick)

|                  | Falcons | Rams   |
|------------------|---------|--------|
| First downs      | 19      | 18     |
| Net yards gained | 336     | 339    |
| Rushing yardage  | 201     | 179    |
| Passing yardage  | 135     | 160    |
| Passes-Comp-Int  | 25-11-2 | 22-9-1 |
| Punts            | 5-36.4  | 5.41.2 |
| Fumbles-Lost     | 3-2     | 3-2    |
| Penalties        | 6-56    | 7-40   |

#### Rushina

Falcons—Bean 17 for 104, Andrews 16 for 80, Jones 2 for 14, Strong 1 for 3.

Rams—Tyler 21 for 111, Bryant 17 for 63, Dennard 1 for 9, Ferragamo 2 for —4.

#### Passing

Falcons—Jones 11 of 24 for 181, 2 TD; Moroski 0 of 1 for 0, 0 TD.

Rams-Ferragamo 9 of 22 for 171, 2 TD.

### Receiving

Falcons—Francis 5 for 84, Bean 2 for 62, Jenkins 2 for 25, Andrews 1 for 5, Mitchell 1 for 5.

Rams-Dennard 4 for 82, Nelson 4 for 49, Waddy 1 for 40.

# New Orleans 37, Atlanta 6 Atlanta Stadium, 42,815

Long awaited revenge finally came to the Saints as they thoroughly dominated play during a day-long rainfall that drenched the 42,000plus crowd. For the Falcons, there were simply no bright spots. New Orleans scored 24 points before the Falcons were able to get on the board. on William Andrews' two-yard run. June Jones threw 42 passes, just two short of the club record, but accounted for just 135 yards on the slippery turf. The victory was the first by the Saints over the Falcons since Nov. 20, 1977. The Falcons had won four consecutive games, three of the victories coming in the final seconds. The Saints moved at will throughout the day behind the passing of Archie Manning, who passed for 276 vards.

| New Orleans | 7 | 20 | 0 | 10-37 |  |  |  |
|-------------|---|----|---|-------|--|--|--|
| Atlanta     | 0 | 6  | 0 | 0- 6  |  |  |  |

N.O.—Strachan 2 run (Yepremian kick)

N.O. - Muncie 14 run (Yepremian kick)

N.O.—Galbreath 1 run (Yelpremian kick)

N.O. - FG Yepremian 23

Atl. - Andrews 2 run (kicked falled)

N.O. - FG Yepremian 44

N.O.—Childs 27 pass from Manning (Yepremian kick)

N.O.-FG Yepremian 21

|                   | Falcons | Saints  |
|-------------------|---------|---------|
| First downs       | 13      | 18      |
| Net yards gained. | 237     | 415     |
| Rushing yardage   | 102     | 139     |
| Passing yardage   | 135     | 276     |
| Passes-Comp-Int   | 42-18-1 | 33-16-0 |
| Punts             | 8-39.6  | 8-36.3  |
| Fumbles-Lost      | 6-5     | 3-2     |
| Penalties         | 11-87   | 8-70    |

## Rushing

Falcons-Stanback 5 for 55, Andrews 12 for 43, Mayberry 1 for 2, Jones 2 for 2.

Saints—Muncie 14 for 61, Galbreath 11 for 26, Manning 1 for 20, Wilson 4 for 20, Strachan 4 for 10, Holmes 2 for 2.

#### Passing

Faicons—Jones 18 of 42 for 165, 0 TD. Saints—Manning 14 of 31 for 264, 1 TD; Scott 2 of 2 for 12, 0 TD.

# Receiving

Falcons—Francis 6 for 58, Stanback 3 for 36, Jenkins 3 for 36, Andrews 3 for 11, Mitchell 2 for 18, Strong 1 for 6.

Saints—Chandler 6 for 103, Childs 3 for 117, Harris 2 for 36, Galbreath 2 for 6, Holmes 1 for 6, Owens 1 for 6, Muncie 1 for 2.

# Game 14

# Atlanta 28, San Diego 26

San Diego Stadium, 50,198

in what may have been the most stunning upset of the entire 1979 NFL season, the Faicons beat the playoff bound Charges 28-26 behind the passing of Steve Bartkowski and running of William Andrews. Bartkowski passed for 225 yards and three touchdowns, including a game winner to Wallace Francis with just 20 seconds remaining. Andrews was virtually unstoppable to the Chargers as he gained 131 yards on 21 attempts to move closer to a 1,000 yards season during his rookie year. Nevertheless, the victory did not come easy. After the Falcons led most of the game, San Diego took a late fourth quarter lead on a two yard touchdown run. A safety on a quarterback sack. appeared to give the Chargers victory, but Atlanta then rallied as Bartkowski guided a long yard drive, culminating with the seven yard toss to Francis.

| Atlanta   | 7 | 7 | 7 | 7-28 |
|-----------|---|---|---|------|
| San Diego | 7 | 3 | 7 | 9-26 |

Atl. - Stanback 1 run (Mazzetti kick)

S.D.—Bauer 1 run (Wood kick)

S.D.-FG Wood 35

All.—Andrews 11 pass from Bartkowski (Mazzetti kick)

S.D.—Floyd 19 pass from Fouts (Wood kick) Atl.—Francis 31 pass from Bartkowski (Mazzetti kick)

S.D. - Williams 2 run (Wood kick)

S.D.—Safety, Bartkowski tackled by Young Atl.—Francis 6 pass from Bartkowski

(Mazzetti kick)

|                  | Falcons | Chargers |
|------------------|---------|----------|
| First downs      | 22      | 22       |
| Net yards gained | 375     | 410      |
| Rushing yardage  | 153     | 86       |
| Passing yardage  | 222     | 324      |
| Passes-Comp-Int  | 30-17-1 | 38-28-1  |
| Punts            | 3-37.0  | 5-28.8   |
| Fumbles-Lost     | 2-1     | 3-1      |
| Penalties        | 5-55    | 7-60     |
|                  |         |          |

#### Rushing

Falcons—Andrews 21 for 131, Stanback 9 for 23. Bartkowski 2 for —1.

Chargers—Fouts 5 for 42, C. Williams 12 for 33 Thomas 5 for 6, Owens 2 for 4, Bauer 2 for 1.

## Passing

Faicons — Bartkowski 17 of 30 for 225, 3 TD. Chargers — Fouts 28 of 38 for 338, 1 TD.

### Receiving

Falcons—Francis 6 for 90, Jenkins 4 for 79, Andrews 4 for 38, Stanback 2 for 9, Ryckman 1 for 9.

Chargers—Joiner 8 for 99, Thomas 6 for 60, Jefferson 5 for 103, C. Williams 4 for 29, Floyd 3 for 37, Owens 1 for 7, Mitchell 1 for 3.

# Los Angeles 34, Atlanta 13 Atlanta-Fulton County Stadium, 49,236

The Falcons entered the game with high hopes of another upset after their stunning conquest of San Diego, but a 28-point second quarter by the visitors ended any Atlanta dreams as Los Angeles clinched a record seventh straight NFC West championship. The Falcons fell behind early, but had an opportunity pull into a 7-7 tie when placekicker Tim Mazzetti missed his sixth extra point of the season. Then the Rams, behind the running of Wendell Tyler, exploded in the second guarter. For the Falcons, the only solace could be gained from the play of rookie Mike Moroski, who capped a late touchdown drive with a three-yard run, and wide receiver Wallace Francis, who set his fourth club record of the season. The 10 catches by Francis, good for 108 yards, broke the existing record of most catches in a single game by a Falcon. The two losses to Los Angeles marked the first time since 1976 that the Falcons had failed to split with the Rams.

| Los Angeles | 0 | 28 | 3 | 3-34 |
|-------------|---|----|---|------|
| Atlanta     | 0 | 6  | 0 | 7-13 |

L.A.—Tyler 5 run (Corral kick)

Atl.—Stanback 2 run (Kick failed)

L.A.—Waddy 25 pass from Ferragamo (Corral

L.A. - Youngblodd 34 int return (Corral kick)

L.A. - Bryant 4 run (Corral kick)

L.A. - FG Corral 18

L.A.-FG Corral 24

Att. - Moroski 2 run (Mazzetti kick)

|                  | Falcons | Rams    |
|------------------|---------|---------|
| First downs      | 24      | 15      |
| Net yards gained | 347     | 348     |
| Rushing yardage  | 108     | 171     |
| Passing yardage  | 239     | 177     |
| Passes-Comp-Int  | 41-24-2 | 15-10-2 |
| Punts            | 3-39.0  | 2-37.5  |
| Fumbles-Lost     | 5.3     | 0.0     |
| Penalties        | 8-85    | 3-24    |

### Rushing

Falcons—Stanback 11 for 33, Moroski 3 for 31, Andrews 13 for 28, Mayberry 4 for 16, James 1 for 0.

Rams — Tyler 18 for 138, Bryant 9 for 23, Mc-Cutcheon 2 for 5, Jodat 4 for 3, E. Hill 2 for 2.

#### Passing

Falcons—Bartkowski 16 of 27 for 179, 0 TD, Moroski 8 of 14 for 97, 0 TD.

Rams-Ferragamo 10 of 15 for 188, 1 TD

## Receiving

Falcons—Francis 10 for 108, Stanback 4 for 31, Jackson 3 for 40, Jenkins 2 for 46, Andrews 2 for 18, Mitchell 1 for 14, Ryckman 1 for 13, Mayberry 1 for 6.

Rams—Dennard 3 for 62, D. Hill 2 for 71, Bryant 2 for 1, Waddy 1 for 25, Nelson 1 for 17, Tyler 1 for 12.

# Game 16

# Atlanta 31, San Francisco 21

Atlanta Stadium, 37,211

The long and disappointing season ended on a positive note as the Falcons deleated San Francisco 31-21, despite an opposing player record 53 passes by 49er OB Steve DeBerg. Rookie William Andrews was the star of the day as he gained 63 yards to set a new Falcon single season rushing record of 1.043 yards, but it was the Falcon defensive unit that sealed the victory. Robert Pennywell intercepted a DeBerg pass late in the fourth quater and returned it 39 yards and a TD. Quarterback Steve Bartkowski. also moved into the record book as his seven yard TD pass to Jim Mitchell gave Bart 18 scoring passes for the season, a new Falcon record. Alfred Jenkins, also caught three passes to run his consecutive game receiving streak to 57 games entering the 1980 season.

| Atlanta       | 3 | 7 | 7 | 14-31 |
|---------------|---|---|---|-------|
| San Francisco | 7 | 7 | 7 | 0-21  |

Atl.-FG Mazzetti 22

S.F. — McAlee 11 pass from DeBerg (Wersching kick)

Atl.—Stanback 1 run (Mazzetti kick)

S.F.-Hofer 6 run (Wersching kick)

Atl -Stanback 6 run (Mazzetti kick)

S.F.—Hofer 35 pass from DeBerg (Wersching

Atl. - Mitchell 7 pass from Bartkowski

(Mazzetti kick)

 Att. — Pennywell 39 interception return (Mazzetti kick)

|                  | Falcons | 49015   |
|------------------|---------|---------|
| First downs      | 50      | 28      |
| Net yards gained | 263     | 449     |
| Roshing yardage  | 111     | 106     |
| Passing yardage  | 152     | 343     |
| Passes-Comp-Int  | 28-18-2 | 53-29-1 |
| Punts            | 6-39.8  | 4-32.8  |
| Fumbles-Lost     | 2.0     | 3-2     |
| Penalties        | 9-53    | 7-66    |
|                  |         |         |

#### Rushing

Falcons—Andrews 19 for 63, Bean 2 for 19, Stanback 6 for 19, Mayberry 3 for 10, Bartkowski 1 for 0.

49ers—Holer 14 for 77, Jackson 5 for 14. Simpson 2 for 12, Elliott 1 for 9, DeBerg 4 for 3, Francis 2 for 0, Bruer 1 for —9.

### Passing

Falcons — Bartkowski 18 of 28 for 187, 1 TD. 49ers — DeBerg 29 of 53 for 345, 2 TD.

### Receiving

Falcons—Andrews 4 for 50, Mitchell 4 for 31, Jenkins 3 for 48, Francis 3 for 28, Stanback 2 for 9, Mikeska 1 for 14, Mayberry 1 for 7.

49ers—Hofer 9 for 130, Clark 5 for 69, Shumann 4 for 47, Jackson 4 for 34, MacAlee 3 for 33, Solomon 1 for 16, Francis 1 for 8, Bruer 1 for 6, Elliott 1 for 2.

# 1979 Team Statistics

| FALCO  | NS               |     | OPP  | ONENTS  | NET YARDS RUSHING    | 2200        | 2159    |
|--------|------------------|-----|------|---------|----------------------|-------------|---------|
| (W) 40 | NEW ORLEANS      | 34  | A    | 70,940  | Avg. Per Game        | 139.3       | 136.9   |
| (W) 14 | PHILADELPHIA     | 10  | A    | 55,935  | Total Rushes         | 500         | 554     |
| (L) 17 | DENVER           | 20  | H    | 57.677  | NET YARDS PASSING    | 2726        | 3596    |
| (L) 23 | DETROIT          | 24  | A    | 56,249  | Avg. Per Game        | 170.4       | 224.8   |
| (L) 7  | WASHINGTON       | 16  | H    | 56,819  | Tackled/Yards Lost   | 54/398      | 29/203  |
| (W) 25 | GREEN BAY        | 7   | H    | 56,184  | Gross Yards          | 3124        | 3799    |
| (L) 19 | OAKLAND          | 50  | A    | 52,900  | Attempts/Completions | 478/250     | 484/268 |
| (L) 15 | SAN FRANCISCO    | 20  | A.   | 33,952  | Pct. of Completions  | 52.3        | 55.4    |
| (L) 28 | SEATTLE          | 31  | H    | 52,566  | Had Intercepted      | 23          | 15      |
| (W) 17 | TAMPA BAY        | 14  | H    | 55,150  | PUNTS/AVERAGE        | 84/39.2     | 73/35.9 |
| (L) 3  | N.Y. GIANTS      | 24  | A    | 60,860  | NET PUNTING AVERAGE  | 36.2        | 33.4    |
| (L) 44 | LOS ANGELES      | 20  | A    | 54,097  | PENALTIES/YARDS.     | 102/943     | 98/823  |
| (L) 6  | NEW ORLEANS      | 37  | H    | 42,815  | FUMBLES/BALLS LOST   | 32/20       | 33/21   |
| (W) 28 | SAN DIEGO        | 26  | A.   | 50,198  | TOUCHDOWNS           | 38          | 47      |
| (L) 13 | LOS ANGELES      | 34  | H    | 49,236  | Rushing              | 15          | 27      |
| (W) 31 | SAN FRANCISCO    | 21  | H    | 37,211  | Passing              |             | 17      |
|        |                  |     |      |         | Returns              | 4           | 3       |
|        |                  | 1   | ATL  | OPP     | TOTAL POINTS         | 300         | 388     |
| TOTAL  | FIRST DOWNS      |     | 303  | 311     |                      |             |         |
|        | ing              |     | 125  | 109     |                      |             |         |
|        | ing              |     | 151  | 177     |                      |             |         |
|        | flty             |     | 27   | 25      | SCORE BY QUAR        | TERS        |         |
|        | I-down Made/Att. | 82/ | 221  | 110/255 |                      | 100         | 6 300   |
|        | down Efficiency  |     | 37.1 | 43.1    |                      | 5.30 (0.00) | 3 388   |
|        | NET YARDS        |     | 926  | 5755    | Service in the last  |             |         |
|        | Per Game         |     | 07.9 | 359.7   |                      |             |         |
|        | Plays            |     | 032  | 1127    |                      |             |         |
|        |                  |     | 4.8  | 5.1     |                      |             |         |
| Avg.   | Per Play         |     | 4.8  | 5.1     |                      |             |         |

|                   |      | 197  | 9 11 | ndiv | /id | ual Statistic | S   |       |              |      |     |
|-------------------|------|------|------|------|-----|---------------|-----|-------|--------------|------|-----|
| R                 | USHI | NG   |      |      |     | Cain          | 15  | 181   | 12.1         | 28   | 2   |
| Player            | No.  | Yds. | Avg. | Long | TD  | Stanback      | 13  | 89    | 6.8          | 22   | 0   |
| Andrews           | 239  | 1023 | 4.3  | 23   | 3   | Bean          | 12  | 137   | 11.4         | 49   | 0   |
| Bean              | 88   | 393  | 4.5  | 60   | 1   | Jackson       | 11  | 156   | 14.2         | 23   | 0   |
| Cain.             | 63   | 295  | 4.7  | 35   | 2   | Pearson       |     | 119   | 17.0         | 40   | 0   |
| Stanback          | 36   | 202  | 5.6  | 55   | 5   | Mayberry      | 7   | 48    | 6.9          | 19   | 0   |
| Mayberry          | 45   | 193  | 4.3  | 21   | 1   | Ryckman       | 4   | 59    | 14.8         | 20   | 2   |
| Bartkowski        | 14   | 35   | 25   | 18   | 2   | Mikeska       | 1   | 14    | 14.0         | 14   | 0   |
| Moroski           | 3:   | 31   | 10.3 | 19   | 1   | Galazebrook   | 1   | 20    | 20.0         | 20   | 0   |
| Jones             | 6    | 19   | 3.2  | 9    | 0   | Strong        | 1   | 6     | 6.0          | 6    | 0   |
| Strong.           | 2    | 7    | 3.5  | 4    | 0   | Atlanta Total | 250 | 3124  | 12.5         | 57   | 19  |
| Patton.           | 3    | 1    | 0.3  | 2    | 0   | Opp. Total    |     | 3799  | 14.2         | 64   | 17  |
| James             | 1    | 0    | 0.0  | . 0  | 0   |               |     |       |              |      |     |
| Atl. Total        | 500  | 2200 | 4.4  | 60   | 15  | 161000        |     |       |              |      |     |
| Opp. Total        | 554  | 2159 | 3.9  | 69   | 27  |               |     | TIONS | The state of | 0    | -2  |
|                   |      |      |      |      |     | Player        |     | Yds.  |              | Long | TD  |
|                   |      |      |      |      |     | Lawrence      | 6   | 120   | 20.0         | 38   | 0   |
|                   |      |      |      |      |     | Easterling    | 2   | 0     | 0.0          | 0    | 0   |
| DE                | CEIV | INIO |      |      |     | Reed          |     | 0     | 0.0          | 0    | 0   |
|                   |      | Yds. | Ave  | Long | TD  | Pridemore     |     | 20    | 10.0         | 20   | 0   |
| Player<br>Francis | 74   | 1013 | 13.7 | 42   | 8   | Pennywell     |     | 39    | 39.0         | 39   | 1   |
|                   | 50   | 858  | 17.2 | 57   | 3   | Byas          | - 3 | 34    | 34.0         | 34   | 0   |
| Jenkins.          | -    |      |      | 34   | 2   | Mayberry      |     | 6     | 6.0          | 6    | 1.0 |
| Andrews           |      | 306  | 8.1  | 14   | 2   | Atlanta Total |     | 224   | 14.9         | 39   | 2   |
| Mitchell          | 16   | 118  | 7.4  | 14   | 2   | Opp. Total.   | 23  | 362   | 15.7         | 54   | 2   |
|                   |      |      |      |      |     |               |     |       |              |      |     |

| KICKO             | FFR  | ETURN | IS    |        |      |            |     | scor | RIN   | G    |     |       |     |     |
|-------------------|------|-------|-------|--------|------|------------|-----|------|-------|------|-----|-------|-----|-----|
| Player            | No.  | Yds.  | Avg.  | Long   | TD   | Player     | Tdr | Tdp  | Tdr   | tPat | FG  | Saf   | TP  |     |
| Pearson           | 30   | 577   | 19.2  |        | 0    | Mazzetti   | 0   | 0    | 0     | 31   | 13  | 0     | 70  |     |
| Strong            | 15   | 343   | 22.9  | 33     | 0    | Francis    | 0   | .8   | 0     | 0    | 0   | 0     | 48  |     |
| Pridemore         | 9    | 111   | 12.3  | 21     | 0    | Andrews    | 3   | 2    | D     | 0    | 0   | 0     | 30  |     |
| Cain              | 7    | 149   | 21.3  | 33     | 0    | Stanback.  | 5   | C    | 0     | O    | 0   | 0     | 30  |     |
| Stanback          | 6    | 106   | 17.7  | 24     | 0    | Cain       | 2   | 2    | 0     | O    | 0   | O-    | 24  |     |
| Mayberry          | 4    | 49    | 12.3  | 16     | 0    | Jenkins.   | O   | 3    | 0     | 0    | 0   | 0.    | 18  |     |
| Byas              | 1    | 19    | 19.0  | 19     | 0    | Bartkowski | 2   | 0    | D     | 0.   | 0   | 0     | 12  |     |
| Jackson           |      | 20    | 20.0  | 20     | 0    | Mayberry   | 1   | O    | 1     | 0    | 0   | α     | 12  |     |
| Atlanta Total     | 73   | 1374  | 18.8  | 33     | 0    | Ryckman    | 0   | 2    | D     | 0    | 0   | 0.    | 12  |     |
| Opp. Total.       | 62   | 1331  | 21.5  | 89     | 0    | Mitchell   | D   | 2    | D     | C    | 0   | 0     | 12  |     |
|                   |      |       |       |        |      | Lawrence   | 0   | O.   | 0     | · Di | 0.  | a     | 6   |     |
|                   |      |       |       |        |      | Pennywell  | 0   | 0.   | 0     | 0.   | 0   | 0     | 6   |     |
|                   |      |       |       |        |      | Byas       | D   | O    | 1     | O    | 10  | 0     | 6   |     |
| PUN               | TRET | URNS  | ř.    |        |      | Bean       | -1  | .0.  | D     | 0    | 0   | 0     | 6   |     |
|                   | FC   | Yds.  |       | Long   | TD   | Moroski    | 9   | 0    | D     | U    | 0   | 0     | 6.2 |     |
| Pearson 12        |      | 115   | 9.6   |        | 0    | Lewis      | D   | 0    | 9     | .0   | D   | 1     | 2   |     |
| Ryckman 12        |      | 72    | 6.0   |        | 0    | Atl Total  | 15  | 19   | 4     | 31   | 13  | 1     | 300 |     |
| McClain 1         | 10   | 2     | 2.0   |        | 0    | Opp Total  | 27  | 17   | 3     | 41   | 19  | 1     | 388 |     |
| Glazebrook        |      | -1    | -1.0  | 0      | 0    |            |     |      |       |      |     |       |     |     |
| Atlanta Total, 26 |      | 186   | 7.2   | 60     | 0    |            |     |      |       |      |     |       |     |     |
| Opp. Total 41     | 26   | 259   | 6.3   | 31     | 0    | 4V         |     |      | IR. G | NTI  | 0.4 |       |     |     |
|                   |      |       |       |        |      | Player     | No. | Yds. | A     | vg.  | ТЬ  | In 20 | Lg  | Bik |
| FIE               | LD G | DALS  |       |        |      | James      | 83  | 3296 | 3     | 9:7  | 4   | 12    | 62  | 1   |
| 1-19 2            | 0-29 | 30-39 | 40-45 | 50+    | Tot. | Atl Total  | 84  | 3296 | 3     | 92   | 4   | 12    | 62  | 1   |
| Mazzetti 0.0      | 9-11 | 1-6   | 3.7   | 0-1 13 | 3.25 | Opp Total  | 73  | 2621 | 3     | 5 9  | 11  | 14    | 52  | 1   |
| Орр 1-1           | 7-8  | 6-9   | 5-7   | 1-4 2  | 0-29 |            |     |      |       |      |     |       |     |     |

|            |        |     |      | P     | ASSING | 3  |      |      |      |     |        |
|------------|--------|-----|------|-------|--------|----|------|------|------|-----|--------|
|            |        |     |      |       | Avg.   |    | Pct. |      | Pct. |     | Lost   |
| Player     | Att. C | omp | Yds. | Pct.  | Att.   | TD | TD   | int. | int. | LG  | Att.   |
| Bartkowski | 379    | 203 | 2502 | 53.6  | 6.60   | 17 | 4.49 | 50   | 5.28 | 57  | 39/286 |
| Jones      | 83     | 38  | 505  | 45.8  | 6.08   | 2  | 2.41 | -3   | 3.61 | 49  | 13/110 |
| Moroski    | 15     | 8   | 97   | 53.3  | 6.47   | Œ  | 0.00 | 0    | 0.00 | 23  | 2/012  |
| Jones      | 1      | 1   | 20   | 100.0 | 20.00  | 0  | 0.00 | 0    | 0.00 | 20  | 0/0    |
| All Total  | 478    | 250 | 3124 | 52.3  | 6.54   | 19 | 4.00 | 23   | 4.81 | 57  | 54/408 |
| Opp. Total | 484    | 268 | 3799 | 55.4  | 7.85   | 17 | 3.94 | 15   | 3.10 | 6/4 | 29/203 |

| 73-125-4) | to First State of the Control of the |
|-----------|--|
| 1966-68   | Norb Hecker# 4-25-   |
| 1968-74   | Norm Van Brocklin%. 37-49-   |
| 1974-76   | Norm Van Brocklin%   |
| 1976      | Pat Peppler 3- 6-  |
| 1977-1979 | Leeman Bennett   |
| Released  | after three games in 1968  |
|           | after eight games in 1974  |
| Released  | after five games in 1976   |



# **Training Complex**


The Falcons are now in their third year at the Falcon Training Complex, which was completed in August of 1978. The Complex is the year round home of the Falcon players, coaches and administrative personnel.

The 28,000 square foot building is located in Suwanee, Ga., and includes three practice fields, locker room facilities, weight room, players lounge, press working room, player meeting rooms, and all administrative offices.

Construction on the facility began April 3, 1978 and was completed less than five months later. Prior to completion of the Falcon complex, the club trained at Furman University in Greenville, S.C., and practiced at Atlanta Fulton County Stadium where the administrative offices were housed.

Adjacent to the practice facility is the Falcon Conference Center, where the players are housed during training camp. Also on the facility grounds is the Complex, a public health club and racquetball club that is available for player use.

In order to reach the Falcon Training Complex from Downtown Atlanta or Hartsfield Airport, simply take I-85 North to Exit 44. The Falcon Complex is located to the left of the Interstate and may be seen from the highway.



# 14 YEAR ROSTER

| Absher, Dick (LB), Maryland         1967-68           Acks, Ron (LB), Illinois         1968-71   | Faumuina, Wilson (DT), San Jose St 1977-79   |
|--|--|
| Acks, Ron (LB), Illinois   | Ferguson, Jim (C), USC 1969  |
| Adams, Bob (TE), Pacific   | FIGIDS, EDGAR (UT), Texas A&M  |
| Adams, Brent (T), UT at C'nooga  | Fitzgerald, Mike (CB-S), Iowa State  |
| Allen, Grady (LB), Texas A&M   | Flatley, Paul (WR), Northwestern   |
| Anderson, Taz (TE), Georgia Tech   | Francis, Wallace (WR) Arkansas AM&N  |
| Andrews, William (RB), Auburn  | Arkansas AM&N  |
| Auer, Joe (RB), Georgia Tech   | Franklin, George (RB), Texas A&I   |
| Bailey, Jim (DT), Kansas   | Freeman, Mike (CB-S), Fresno St. 1968-70   |
| Bailey, Larry (DT), Pacific  | Fritsch, Ted (C), St. Norbert 1972-74  |
| Barnes, Gary (WR), Clemson. 1966-67  | Gallagher, Frank (G), N. Carolina 1973   |
| Bartkowski, Steve (QB), California   | Garcia, Jim (DE), Purdue   |
| Bean, Bubba (RB), Texas A&M  | George, Steve (DT), Houston  |
| Bebout, Nick (7), Wyoming  | Germany, Willie (S), Morgan St   |
| Belton, Willie (RB), Maryland St   | Gilbert, Lewis (TE), Florida 1978-79   |
| Benson, Duane (LB), Hamline 1972-73  | Gilliam, John (WR), South Carolina St  |
| Berry Bob (OB) Oregon 1968-72  | Gipson, Paul (RB), Houston 1969-70   |
| Berry, Bob (OB), Oregon 1968-72<br>Bleick, Tom (S), Georgia Tech 1967  | Glass, Glenn (WR), Tennessee 1966  |
| Bosley Bruce (G) W Virginia 1969   | Glazebrook, Bob (DB), Fresno St. 1978-79   |
| Bosley, Bruce (G), W. Virginia 1969<br>Bowling, Andy (LB), Virginia Tech 1967  | Gotshalk, Len (T), Humboldt St   |
| Bramlett, John (LB), Memphis St. 1971  | Goodwin, Doug (RB), Maryland St  |
| Breitenstein, Bob (G-T), Tulsa. 1969-70  | Grimm, Dan (G-C), Colorado   |
| Brett Walt (G) Montana 1976  | Halverson, Dena (LB), Washington   |
| Brezina, Greg (LB), Houston  | Hampton, Dave (RB), Wyoming 1972-75  |
| Brown, Ray (S), W. Texas State   | Hansen, Don (LB), Illinois   |
| Brunson Mike (WR-RR) Arizona St. 1970  | Harmon, Tom (G), Gus. Adolphus   |
| Bryant, Charles (RB), Allen  | Harris, Bill (RB), Colorado 1968   |
| Bryant, Charles (RB), Allen. 1969<br>Bryant, Warren (T), Kentucky 1978-79<br>Burke, Vern (WR), Oregon St. 1966   | Harris, Bill (RB), Colorado 1968<br>Hart, Leo (QB), Duke 1971  |
| Burke, Vern (WR), Oregon St  | Hawkins, Alex (WR), South Carolina   |
| Burrow, Ken (WR), San Diego St. 1971-75  | Havig, Dennis (G), Colorado  |
| Burson, Jimmy (CB-S), Auburn 1968  | Hayes, Tom (CB), San Diego St. 1971-75   |
| Butler, Jim (RB), Edward Waters. 1968-71   | Heck, Ralph (LB), Colorado   |
| Butler, Jim (RB), Edward Waters. 1968-71<br>Byas, Rick (DB), Wayne St. 1974-79   | Herron, Mack (RB), Kansas St. 1975   |
| Cabral, Brian (LB), Colorado.  | Hettema, Dave (T), New Mexico  |
| Cahill, Dave (DT), Northern Arizona  | Hilton, Roy (DE), Jackson St   |
| Cain, Lynn (RB), USC 1979  | Holmes, Rudy (DE), Drake   |
| Cain, Lynn (RB), USC 1979<br>Calland, Lee (CB), Louisville 1966-68   | Howell, Pat (Ġ), USC   |
| Campbell, Sonny (RB), North Arizona 1970/71  | Hudlow, Floyd (CB-S), Arizona  |
| Cash, Rick (DE), N. E. Missouri 1968   | Hughes, Bob (DE), Jackson St 1967-69   |
| Cavness, Grady (CB), Texas-El Paso 1970  | Humphrey, Claude (DE), Tenn. St 1968-74, 76-78   |
| Cerne, Joe (C), Northwestern. 1968   | Hunter, Scott (QB), Alabama  |
| Childs, Henry (TE), Kansas St., 1974   | Hutchinson, Tom (WR), Kentucky   |
| Chesson, Wes (WR), Duke. 1971-73   | Jackson, Alfred (WR), Texas 1978-79  |
| Claridge, Dennis (QB), Nebraska 1966   | Jackson, Ernie (CB), Duke 1978   |
| Coffey, Junior (RB), Washington 1966-67, 69<br>Cogdill, Gail (WR), Washington St. 1969-70  | Jackson, Larron (G), Missouri 1975-76  |
| Coia, Angelo (WR), USC 1966  | James, John (P), Florida 1972-79   |
| Cola, Angelo (VVA), USC  |  |
| Colling Sanny (SB) Kentucky 1976   | Jenke, Noel (LB), Minnesota 1972   |
| Collins, Sonny (RB), Kentucky 1976<br>Conden, Glen (DT), Oklahoma 1969-72  | Jenkins, Alfred (WR), Morris Brown 1975-79   |
| Collins, Sonny (RB), Kentucky 1976<br>Condren, Glen (DT), Oklahoma 1969-72   | Jenkins, Alfred (WR), Morris Brown 1975-79  Jarvis, Ray (WR), Norfolk St. 1971-72  |
| Collins, Sonny (RB), Kentucky 1976<br>Condren, Glen (DT), Oklahoma 1969-72<br>Cook, Ed (G), Notre Dame 1966-67   | Jenkins, Alfred (WR), Morris Brown 1975-79  Jarvis, Ray (WR), Norfolk St. 1971-72  Jobko, Bill (LB), Ohio St. 1966   |
| Collins, Sonny (RB), Kentucky 1976<br>Condren, Glen (DT), Oklahoma 1969-72<br>Cook, Ed (G), Notre Dame 1966-67   | Jenkins, Alfred (WR), Morris Brown         1975-79           Jarvis, Ray (WR), Norfolk St.         1971-72           Jobko, Bill (LB), Ohio St.         1966-70           Johnson, Randy (QB), Texas A&I         1966-70           Johnson, Right (RB), Nobraska         1966-70   |
| Collins, Sonny (RB), Kentucky 1976 Condren, Gien (DT), Oklahoma 1969-72 Cook, Ed (G), Notre Dame 1966-67 Cope, Jim (LB), Ohio 1976 Cordill, Olie (WR), Memphis St. 1968 Correal, Chuck (C), Penn. St. 1979   | Jenkins, Alfred (WR), Morris Brown         1975-79           Jarvis, Ray (WR), Norfolk St.         1971-72           Jobko, Bill (LB), Ohio St.         1966-70           Johnson, Randy (QB), Texas A&I         1966-70           Johnson, Rivin (RB), Nobrasika         1966-70  |
| Collins, Sonny (RB), Kentucky 1976 Condren, Gien (DT), Oklahoma 1969-72 Cook, Ed (G), Notre Dame 1966-67 Cope, Jim (LB), Ohio 1976 Cordill, Olie (WR), Memphis St. 1968 Correal, Chuck (CI, Penn. St. 1979   | Jenkins, Alfred (WR), Morris Brown         1975-79           Jarvis, Ray (WR), Norfolk St.         1971-72           Jobko, Bill (LB), Ohio St.         1966-70           Johnson, Randy (QB), Texas A&I         1966-70           Johnson, Rivin (RB), Nobrasika         1966-70  |
| Collins, Sonny (RB), Kentucky 1976 Condren, Gien (DT), Oklahoma 1969-72 Cook, Ed (G), Notre Dame 1966-67 Cope, Jim (LB), Ohlo 1976 Cordill, Olie (WR), Memphis St. 1988 Correal, Chuck (C), Penn. St. 1979 Cottrell, Ted (LB), Delaware Valley 1969-70 Crowe, Larry (DB), Tex. Southern 1975   | Jenkins, Alfred (WR), Morris Brown         1975-79           Jarvis, Ray (WR), Norfolk St.         1971-72           Jobko, Bill (LB), Ohio St.         1966-70           Johnson, Randy (QB), Texas A&I         1966-70           Johnson, Right (RB), Nobraseka         1966-70  |
| Collins, Sonny (RB), Kentucky 1976 Condren, Glern (DT), Oklahoma 1969-72 Cook, Ed (G), Notre Dame 1966-67 Cope, Jim (LB), Ohio 1976 Cordill, Olie (WR), Memphis St. 1968 Correal, Chuck (G), Penn St. 1979 Cottrell, Ted (LB), Delaware Valley 1969-70 Crowe, Larry (DB), Tex. Southern 1975 Dabney, Cartlon (DT), Morgan St. 1968   | Jenkins, Alfred (WR), Morris Brown 1975-79 Jarvis, Ray (WR), Norfolk St. 1971-72 Jobko, Bill (LB), Ohio St. 1966-70 Johnson, Randy (OB), Texas A&I 1966-70 Johnson, Rudy (RB), Nebraska 1966 Jones, Bob (WR), San Diego St. 1969 Jones, Bob (DB), Virginia Union 1975-76 Jones, Jerry (DT), Bowling Green 1966 Jones, June (OB), Portland St. 1977-79  |
| Collins, Sonny (RB), Kentucky 1976 Condren, Glern (OT), Oklahoma 1969-72 Cook, Ed (G), Notre Dame 1966-67 Cope, Jim (LB), Onio 1976 Cordill, Olie (WR), Memphis St. 1968 Correal, Chuck (C), Penn. St. 1979 Cottrell, Ted (LB), Delaware Valley 1969-70 Crowe, Larry (DB), Tex. Southern 1975 Dabney, Carlton (DT), Morgan St. 1968 Davis, Brad (RB), LSU 1975   | Jenkins, Alfred (WR), Morris Brown         1975-79           Jarvis, Ray (WR), Norfolk St.         1971-72           Jobko, Bill (LB), Ohio St.         1966           Johnson, Randy (QB), Texas A&I         1966-70           Johnson, Rudy (RB), Nebraska         1966           Jones, Bob (WR), San Diego St.         1969           Jones, Bob (DB), Virginia Union         1975-76           Jones, Jerry (DT), Bowling Green         1966           Jones, June (QB), Portland St.         1977-79           Kay Birk (LB), Colografo         1967   |
| Collins, Sonny (RB), Kentucky 1976 Condren, Glern (OT), Oklahoma 1969-72 Cook, Ed (G), Notre Dame 1966-67 Cope, Jim (LB), Onio 1976 Cordill, Olie (WR), Memphis St. 1968 Correal, Chuck (C), Penn. St. 1979 Cottrell, Ted (LB), Delaware Valley 1969-70 Crowe, Larry (DB), Tex. Southern 1975 Dabney, Carlton (DT), Morgan St. 1968 Davis, Brad (RB), LSU 1975   | Jenkins, Alfred (WB), Mortis Brown 1975-79 Jarvis, Ray (WR), Norloik St. 1971-72 Jobko, Bill (LB), Ohio St. 1966 Johnson, Randy (OB), Texas A&I 1966-70 Johnson, Rudy (RB), Nebraska 1966 Jones, Bob (WR), San Diego St. 1969 Jones, Bob (DB), Virginia Union 1975-76 Jones, Jerry (DT), Bowling Green 1966 Jones, June (OB), Portland St. 1977-79 Kay, Rick (LB), Colorado 1977 Kendrick, Vince (RB), Florida 1974-75   |
| Collins, Sonny (RB), Kentucky 1976 Condren, Glern (DT), Oklahoma 1969-72 Cook, Ed (G), Notre Dame 1966-67 Cope, Jim (LB), Onio 1976 Cordill, Olie (WR), Memphis St. 1988 Correal, Chuck (C), Penn. St. 1979 Cottrell, Ted (LB), Delaware Valley 1969-70 Crowe, Larry (DB), Tex. Southern 1975 Dabney, Cartton (DT), Morgan, St. 1988 Davis, Brad (RB), LSU 1975 Daykin, Tony LB), Georgia Tech 1979 Dodd, Al (WR), N.W. Louisiana St. 1973-74  | Jenkins, Alfred (WB), Mortis Brown 1975-79 Jarvis, Ray (WR), Norloik St. 1971-72 Jobko, Bill (LB), Ohio St. 1966 Johnson, Randy (OB), Texas A&I 1966-70 Johnson, Rudy (RB), Nebraska 1966 Jones, Bob (WR), San Diego St. 1969 Jones, Bob (DB), Virginia Union 1975-76 Jones, Jerry (DT), Bowling Green 1966 Jones, June (OB), Portland St. 1977-79 Kay, Rick (LB), Colorado 1977 Kendrick, Vince (RB), Florida 1974-75   |
| Collins, Sonny (RB), Kentucky 1976 Condren, Glern (DT), Oklahoma 1969-72 Cook, Ed (G), Notre Dame 1966-67 Cope, Jim (LB), Ohio 1976 Cordill, Olie (WR), Memphis St. 1968 Correal, Chuck (G), Penn St. 1979 Cottrell, Ted (LB), Delaware Valley 1969-70 Crowe, Larry (DB), Tex. Southern 1975 Dabney, Cartion (DT), Morgan St. 1968 Davis, Brad (RB), LSU 1975 Daykin, Tony (LB), Georgia Tech 1979 Dodd, Al (WR), N.W. Louisiana St. 1973-74   | Jenkins, Alfred (WB), Morris Brown         1975-79           Jarvis, Ray (WR), Norfolk St.         1971-72           Jobko, Bill (LB), Ohio St.         1966           Johnson, Randy (QB), Texas A&I         1966-70           Johnson, Rudy (RB), Nebraska         1966           Jones, Bob (WR), San Diego St.         1969           Jones, Bob (DB), Virginia Union         1975-76           Jones, June (OB), Portland St.         1977-79           Kay, Rick (LB), Colorado.         1977           Kendrick, Vince (RB), Florida         1974-75           Kenn, Mike (T), Michigan         1978-79           Kindle, Grega (G), Tennessee St         1976  |
| Collins, Sonny (RB), Kentucky 1976 Condren, Glern (DT), Oklahoma 1969-72 Cook, Ed (G), Notre Dame 1966-67 Cope, Jim (LB), Ohio 1976 Cordill, Olie (WR), Memphis St. 1968 Correal, Chuck (G), Penn St. 1979 Cottrell, Ted (LB), Delaware Valley 1969-70 Crowe, Larry (DB), Tex. Southern 1975 Dabney, Cartion (DT), Morgan St. 1968 Davis, Brad (RB), LSU 1975 Daykin, Tony (LB), Georgia Tech 1979 Dodd, Al (WR), N.W. Louisiana St. 1973-74   | Jenkins, Alfred (WB), Morris Brown 1975-79 Jarvis, Ray (WR), Norloik St. 1971-72 Jobko, Bill (LB), Ohio St. 1966-70 Johnson, Randy (OB), Texas A&I 1966-70 Johnson, Rudy (RB), Nebraska 1966 Jones, Bob (WR), San Diego St. 1969 Jones, Bob (DB), Virginia Union 1975-76 Jones, Jerry (DT), Bowling Green 1966 Jones, June (OB), Portland St. 1977-79 Kay, Rick (LB), Colorado, 1977 Kendrick, Vince (RB), Florida 1974-75 Kenn, Mike (T), Michigan 1978-79 Kindle, Gregg (G), Tennessee St 1976 Kirouac, Lou (G-K), Boston College 1966-67  |
| Collins, Sonny (RB), Kentucky 1976 Condren, Glen (DT), Oklahoma 1969-72 Cook, Ed (G), Notre Dame 1966-67 Cope, Jim (LB), Ohio 1976 Cordill, Olie (WR), Memphis St. 1978 Cortrell, Ted (LB), Delaware Valley 1969-70 Crowe, Larry (DB), Tex. Southern 1975 Dahesy, Cartton (DT), Morgan St. 1968 Davis, Brad (RB), LSU 1975 Daykin, Tony (LB), Georgia Tech 1979 Dodd, Al (WR), N.W. Louisiana St. 1973-74 Donohoe, Mike (TE), San Francisco. 1966, 1970-71   | Jenkins, Alfred (WB), Morris Brown 1975-79 Jarvis, Ray (WR), Norfolk St. 1971-72 Jobko, Bilf (LB), Ohio St. 1966-70 Johnson, Randy (QB), Texas Aši 1966-70 Johnson, Rudy (RB), Nebraska 1966- Jones, Bob (WR), San Diego St. 1969- Jones, Bob (DB), Virginia Union 1975-76 Jones, Jenk (DB), Deviland St. 1977-79 Kay, Rick (LB), Colorado 1977-78 Kay, Rick (LB), Colorado 1977-78 Kenn, Mike (T), Michigan 1978-79 Kindle, Gregg (G), Tennessee St. 1976 Kirouac, Lou (G-K), Boston College 1986-67 Koeper, Rich (T), Oregon State 1966-67   |
| Collins, Sonny (RB), Kentucky 1976 Condren, Glen (DT), Oklahoma 1969-72 Cook, Ed (G), Notre Dame 1966-67 Cope, Jim (LB), Ohio 1976 Cordill, Olie (WR), Memphis St. 1978 Cortrell, Ted (LB), Delaware Valley 1969-70 Crowe, Larry (DB), Tex. Southern 1975 Dahesy, Cartton (DT), Morgan St. 1968 Davis, Brad (RB), LSU 1975 Daykin, Tony (LB), Georgia Tech 1979 Dodd, Al (WR), N.W. Louisiana St. 1973-74 Donohoe, Mike (TE), San Francisco. 1966, 1970-71   | Jenkins, Alfred (WB), Morris Brown 1975-79 Jarvis, Ray (WR), Norfolk St. 1971-72 Jobko, Bill (LB), Ohio St. 1966-70 Johnson, Randy (OB), Texas A&I 1966-70 Johnson, Rudy (RB), Nebraska 1966 Jones, Bob (WR), San Diego St. 1969 Jones, Bob (DB), Virginia Union 1975-76 Jones, Jerry (DT), Bowling Green 1966 Jones, June (OB), Portland St. 1977-79 Kay, Rick (LB), Colorado 1977 Kay, Rick (LB), Colorado 1977 Kendrick, Vince (RB), Florida 1974-75 Kenn, Mike (T), Michigan 1978-79 Kindie, Gregg (G), Tennessee St 1976 Kirouac, Lou (G-K), Boston College 1966-67 Koeper, Rich (T), Oregon State 1966 Kuechenberg, Rudy (LB), Indiana 1971  |
| Collins, Sonny (RB), Kentucky 1976 Condren, Glen (DT), Oklahoma 1969-72 Cook, Ed (G), Notre Dame 1966-67 Cope, Jim (LB), Ohio 1976 Cordill, Olie (WR), Memphis St. 1978 Cortrell, Ted (LB), Delaware Valley 1969-70 Crowe, Larry (DB), Tex. Southern 1975 Dahesy, Cartton (DT), Morgan St. 1968 Davis, Brad (RB), LSU 1975 Daykin, Tony (LB), Georgia Tech 1979 Dodd, Al (WR), N.W. Louisiana St. 1973-74 Donohoe, Mike (TE), San Francisco. 1966, 1970-71   | Jenkins, Alfred (WB), Morris Brown 1975-79 Jarvis, Ray (WR), Norfolk St. 1971-72 Jobko, Bilf (LB), Ohio St. 1966-70 Johnson, Randy (QB), Texas A&I 1966-70 Johnson, Rudy (RB), Nebraska 1966- Jones, Bob (WR), San Diego St. 1969- Jones, Bob (DB), Virginia Union 1975-76 Jones, Jerry (DT), Bowling Green 1966- Jones, June (OB), Portland St. 1977-79 Kay, Rick (LB), Colorado 1977-77 Kendrick, Vince (RB), Florida 1974-75 Kenn, Mike (T), Michigan 1974-75 Kirouac, Lou (G-K), Boston College 1966-67 Koeper, Rich (T), Oregon State 1966-67 Kuez, Greege (T), Notte Dame 1969-74 Kirouac, Lou (G-K), Boston College 1966-67 Kuez, Greege (T), Notte Dame 1969-74 Kirouac, Lou (G-K), Boston College 1966-67 Kuez, Greege (T), Notte Dame 1969-74  |
| Collins, Sonny (RB), Kentucky 1976 Condren, Glen (DT), Oklahoma 1969-72 Cook, Ed (G), Notre Dame 1966-67 Cope, Jim (LB), Ohio 1976 Cordill, Olie (WR), Memphis St. 1978 Cortrell, Ted (LB), Delaware Valley 1969-70 Crowe, Larry (DB), Tex. Southern 1975 Dahesy, Cartton (DT), Morgan St. 1978 Davis, Brad (RB), LSU 1975 Daykin, Tony (LB), Georgia Tech 1979 Dodd, Al (WR), N.W. Louisiana St. 1973-74 Donohoe, Mike (TE), San Francisco. 1966, 1970-71   | Jenkins, Alfred (WB), Morris Brown 1975-79 Jarvis, Ray (WR), Norfolk St. 1971-72 Jobko, Bilf (LB), Ohio St. 1966-70 Johnson, Randy (QB), Texas A&i 1966-70 Johnson, Rudy (RB), Nebraska 1966- Jones, Bob (WR), San Diego St. 1969- Jones, Bob (DB), Virginia Union 1975-76 Jones, Jenk (DB), Deviland St. 1977-79 Kay, Rick (LB), Colorado 1977-78 Kay, Rick (LB), Colorado 1977-78 Kenn, Mike (T), Michigan 1974-75 Kenn, Mike (T), Michigan 1974-75 Kirouac, Lou (G-K), Boston College 1966-67 Koeper, Rich (T), Oregon State 1966-67 Kuez, Grege (D), Notte Dame 1965-74 Kirouac, Lou (G-K), Boston College 1966-67 Kuezhenberg, Rudy (LB), Indiana 1971 Kunz, George (D), Notte Dame 1965-74 Kirouac, Lou (G-K), Boston College 1966-67 Kuezhenberg, Rudy (LB), Indiana 1971 Kunz, George (D), Notte Dame 1965-74  |
| Collins, Sonny (RB), Kentucky 1976 Condren, Glen (DT), Oklahoma 1969-72 Cook, Ed (G), Notre Dame 1966-67 Cope, Jim (LB), Ohio 1976 Cordill, Olie (WR), Memphis St. 1978 Cortrell, Ted (LB), Delaware Valley 1969-70 Crowe, Larry (DB), Tex. Southern 1975 Dahney, Catton (DT), Morgan St. 1978 Davis, Brad (RB), LSU 1975 Daykin, Tony (LB), Georgia Tech 1979 Dodd, Al (WR), N.W. Louisiana St. 1973-74 Donohoe, Mike (TE), San Francisco. 1966, 1970-71  | Jenkins, Alfred (WB), Morris Brown 1975-79 Jarvis, Ray (WR), Norfolk St. 1971-72 Jobko, Bilf (LB), Ohio St. 1966-70 Johnson, Randy (QB), Texas A&I 1966-70 Johnson, Rudy (RB), Nebraska 1966- Jones, Bob (WR), San Diego St. 1969- Jones, Bob (DB), Virginia Union 1975-76 Jones, Jerry (DT), Bowling Green 1966- Jones, June (OB), Portland St. 1977-79 Kay, Rick (LB), Colorado 1977-77 Kendrick, Vince (RB), Florida 1974-75 Kenn, Mike (T), Michigan 1974-75 Kirouac, Lou (G-K), Boston College 1966-67 Koeper, Rich (T), Oregon State 1966-67 Kuez, Greege (T), Notte Dame 1969-74 Kirouac, Lou (G-K), Boston College 1966-67 Kuez, Greege (T), Notte Dame 1969-74 Kirouac, Lou (G-K), Boston College 1966-67 Kuez, Greege (T), Notte Dame 1969-74  |
| Collins, Sonny (RB), Kentucky 1976 Condren, Glen (DT), Oklahoma 1969-72 Cook, Ed (G), Notre Dame 1966-67 Cope, Jim (LB), Ohio 1976 Cordill, Olie (WR), Memphis St. 1978 Cottrell, Ted (LB), Delaware Valley 1969-70 Crowe, Larry (DB), Tex. Southern 1975 Dahney, Cartton (DT), Morgan St. 1968 Davis, Brad (RB), LSU 1975 Daykin, Tony (LB), Georgia Tech 1979 Dodd, Al (WR), N.W. Louisiana St 1973-74 Donohoe, Mike (TE), San Francisco. 1966. 1970-71 Duich, Steve (G), San Diego St. 1968. Dunaway, Dave (WR), Duke 1968 Dunnaway, Dave (WR), Duke 1968 East, Ron (DT), Montana St. 1972-79 Easterling, Ray (S), Richmond 1972-79 Eber, Rick (WR), Tulsa 1966 Eper Rick (WR), Tulsa 1966 Eper Rick (WR), Tulsa 1968 Eper Rick (WR), Tulsa 1968  | Jenkins, Alfred (WB), Morris Brown 1975-79 Jarvis, Ray (WR), Norfolk St. 1971-72 Jobko, Bilf (LB), Ohio St. 1966-70 Johnson, Randy (QB), Texas A&I 1966-70 Johnson, Rudy (RB), Nebraska 1966- Jones, Bob (WR), San Diego St. 1969- Jones, Bob (DB), Virginia Union 1975-76 Jones, Jerry (DT), Bowling Green 1966- Jones, June (OB), Portland St. 1977-79 Kay, Rick (LB), Colorado 1977-77 Kendrick, Vince (RB), Florida 1974-75 Kenn, Mike (T), Michigan 1974-75 Kirouac, Lou (G-K), Boston College 1966-67 Koeper, Rich (T), Oregon State 1966-67 Kuez, Greege (T), Notte Dame 1969-74 Kirouac, Lou (G-K), Boston College 1966-67 Kuez, Greege (T), Notte Dame 1969-74 Kirouac, Lou (G-K), Boston College 1966-67 Kuez, Greege (T), Notte Dame 1969-74  |
| Collins, Sonny (RB), Kentucky 1976 Condren, Glen (DT), Oklahoma 1969-72 Cook, Ed (G), Notre Dame 1966-67 Cope, Jim (LB), Ohio 1976 Cordill, Olie (WR), Memphis St. 1978 Cottrell, Ted (LB), Delaware Valley 1969-70 Crowe, Larry (DB), Tex. Southern 1975 Dahney, Cartton (DT), Morgan St. 1968 Davis, Brad (RB), LSU 1975 Daykin, Tony (LB), Georgia Tech 1979 Dodd, Al (WR), N.W. Louisiana St 1973-74 Donohoe, Mike (TE), San Francisco. 1966. 1970-71 Duich, Steve (G), San Diego St. 1968. Dunaway, Dave (WR), Duke 1968 Dunnaway, Dave (WR), Duke 1968 East, Ron (DT), Montana St. 1972-79 Easterling, Ray (S), Richmond 1972-79 Eber, Rick (WR), Tulsa 1966 Eper Rick (WR), Tulsa 1966 Eper Rick (WR), Tulsa 1968 Eper Rick (WR), Tulsa 1968  | Jenkins, Alfred (WB), Mortolis Brown 1975-79 Jarvis, Ray (WR), Norfolis St. 1971-72 Jobko, Bill (LB), Ohio St. 1966-70 Johnson, Randy (OB), Texas A&I 1966-70 Johnson, Rudy (RB), Nebraska 1966 Jones, Bob (WR), San Diego St. 1969 Jones, Bob (DB), Virginia Union 1975-76 Jones, Jeny (DB), Servis Market 1966 Jones, June (OB), Portland St. 1977-79 Kay, Rick (LB), Colorado. 1977 Kay, Rick (LB), Colorado. 1977 Kendrick, Vince (RB), Florida 1974-75 Kenn, Mike (T), Michigan 1978-79 Kindle, Gregg (G), Tennessee St 1976 Krouac, Lou (G-K), Boston College 1966-67 Koeper, Rich (T), Oregon State 1966 Kuechenberg, Rudy (LB), Indiana 1971 Kunz, George (T), Notre Dame 1969-74 Kupp, Jake (G), Washington 1967 Kuykendall, Fulton (LB), UCLA 1975-79 Lamb, Ron (RB), S. Carolina 1972 Lavan, Al (S), Colorado St. U. 1969-70  |
| Collins, Sonny (RB), Kentucky 1976 Condren, Glen (DT), Oklahoma 1969-72 Cook, Ed (G), Notre Dame 1966-67 Cope, Jim (LB), Ohio 1976 Cordill, Olie (WR), Memphis St. 1988 Correal, Chuck (C), Penn. St. 1979 Cottrell, Ted (LB), Delaware Valley 1969-70 Crowe, Larry (DB), Tex. Southern 1975 Dabney, Carlton (DT), Morgan St. 1988 Davis, Brad (RB), LSU 1975 Daykin, Tony (LB), Georgia Tech 1979 Dodd, Al (WR), N. W. Louisiana St. 1973-74 Donohoe, Mike (TE), San Francisco. 1966. 1970-71 Duich, Steve (G), San Diego St. 1968 Dunaway, Dave (WR), Duke 1988 Dunn, Perry Lee (RB), Mississippi 1966-88 East, Ron (DT), Montana St. 1976 Easterling, Ray (S), Richmond 1972-79 Eber, Rick (WR), Tulsa 1968 Eley, Monroe (RB), Arizona St. 1975-78 Ellis, Clarence (CB), Notre Dame 1972-77   | Jenkins, Alfred (WB), Morris Brown 1975-79 Jarvis, Ray (WR), Norfolk St. 1971-72 Jobko, Bilf (LB), Ohio St. 1966-70 Johnson, Randy (QB), Texas A&I 1966-70 Johnson, Rudy (RB), Nebraska 1966-60 Jones, Bob (WR), San Diego St. 1969-70 Jones, Bob (DB), Virginia Union 1975-76 Jones, Jerry (DT), Bowling Green 1966-70 Jones, Jerry (DT), Bowling Green 1966-70 Jones, Jerry (DT), Bowling Green 1977-79 Kay, Rick (LB), Colorado. 1977-79 Kay, Rick (LB), Colorado. 1977-79 Kenn, Mike (T), Michilgan 1974-75 Kenn, Mike (T), Michilgan 1974-75 Kenn, Mike (T), Michilgan 1978-79 Kindle, Gregg (G), Tennessee St. 1976-79 Koeper, Rich (T), Oregon State 1966-79 Koeper, Rich (T), Oregon State 1966-79 Kup, Jake (G), Washington 1967 Kuy, Keendall, Futton (LB), UCLA 1975-79 Lamb, Ron (RB), S. Carolina 1972 Lawe, Ren (WR), Georgia 1970 Lawrence Kent (WR), Georgia 1970   |
| Collins, Sonny (RB), Kentucky 1976 Condren, Glern (DT), Oklahoma 1969-72 Cook, Ed (G), Notre Dame 1966-67 Cope, Jim (LB), Ohio 1976 Cordill, Olie (WR), Memphis St. 1968 Correal, Chuck (G), Penn St. 1979 Cottrell, Ted (LB), Delaware Valley 1969-70 Crowe, Larry (DB), Tex. Southern 1975 Daheey, Cartlon (DT), Morgan St. 1968 Davis, Brad (RB), LSU 1975 Daykin, Tony (LB), Georgia Tech 1979 Dodd, Al (WR), N.W. Louisiana St. 1973-74 Donohoe, Mike (TE), San Francisco. 1965 Dunaway, Dave (WR), Duke 1968 Dunn, Perry Lee (RB), Mississippi 1966-68 East, Ron (DT), Montana St. 1972-79 Easterling, Ray (S), Richmond 1972-79 Eber, Rick (WR), Tulsa 1968 Eley, Monroe (RB), Arizona St. 1975-74 Ellis, Clarence (CB), Notre Dame 1972-74 Enderle, Dick (G), Monresota 1969-71 | Jenkins, Alfred (WB), Morris Brown 1975-79 Jarvis, Ray (WR), Norfolk St. 1971-72 Jobko, Bill (LB), Ohio St. 1966-70 Johnson, Randy (OB), Texas A&I 1966-70 Johnson, Rudy (RB), Nebraska 1966 Jones, Bob (WR), San Diego St. 1969-70 Jones, Bob (DB), Virginia Union 1975-76 Jones, Jerry (DT), Bowling Green 1966-70 Jones, June (OB), Portland St. 1977-79 Kay, Rick (LB), Colorado 1977 Kay, Rick (LB), Colorado 1977 Kendrick, Vince (RB), Florida 1974-75 Kenn, Mike (T), Michigan 1978-79 Kindle, Gregg (G), Tennessee St. 1976 Krouac, Lou (G-K), Boston College 1966-67 Koeper, Rich (T), Oregon State 1966 Kuechenberg, Rudy (LB), Indiana 1971 Kunz, George (T), Notre Dame 1969-74 Kupp, Jake (G), Washington 1967 Kuykendall, Fulton (LB), UCLA 1975-79 Lawn, Al (S), Colorado St. U. 1969-70 Lawrence, Kent (WR), Georgia 1970 Lawrence, Kent (WR), Georgia 1970 Lawrence, Kent (WR), Georgia 1973-79 Lawrence, Kent (WB), Georgia 1970 Lawrence, Kent (WB), Georgia 1973-79  |
| Collins, Sonny (RB), Kentucky 1976 Condren, Glern (DT), Oklahoma 1969-72 Cook, Ed (G), Notre Dame 1966-67 Cope, Jim (LB), Ohio 1976 Cordill, Olie (WR), Memphis St. 1968 Correal, Chuck (G), Penn St. 1979 Cottrell, Ted (LB), Delaware Valley 1969-70 Crowe, Larry (DB), Tex. Southern 1975 Daheey, Cartlon (DT), Morgan St. 1968 Davis, Brad (RB), LSU 1975 Daykin, Tony (LB), Georgia Tech 1979 Dodd, Al (WR), N.W. Louisiana St. 1973-74 Donohoe, Mike (TE), San Francisco. 1965 Dunaway, Dave (WR), Duke 1968 Dunn, Perry Lee (RB), Mississippi 1966-68 East, Ron (DT), Montana St. 1972-79 Easterling, Ray (S), Richmond 1972-79 Eber, Rick (WR), Tulsa 1968 Eley, Monroe (RB), Arizona St. 1975-74 Ellis, Clarence (CB), Notre Dame 1972-74 Enderle, Dick (G), Monresota 1969-71 | Jenkins, Alfred (WB), Mortolis Brown 1975-79 Jarvis, Ray (WR), Norfolis St. 1971-72 Jobko, Bill (LB), Ohio St. 1966-70 Johnson, Randy (QB), Texas A&I 1966-70 Johnson, Rudy (RB), Nebraska 1966 Jones, Bob (WR), San Diego St. 1969- Jones, Bob (DB), Virginia Union 1975-76 Jones, Jerry (DT), Bowling Green 1966 Jones, June (QB), Portland St. 1977-79 Kay, Rick (LB), Colorado 1977-78 Kay, Rick (LB), Colorado 1977-78 Kenn, Mike (T), Michilgan 1974-75 Kenn, Mike (T), Michilgan 1978-79 Kindle, Gregg (G), Tennessee St. 1976 Kirouac, Lou (G-K), Boston College 1966-67 Koeper, Rich (T), Oregon State 1966 Kuechenberg, Rudy (LB), Indiana 1971 Kunz, George (T), Notre Dame 1969-74 Kupp, Jake (G), Washington 1967 Kuykendali, Fulton (LB), UCL A 1975-79 Lamb, Ron (RB), S. Carolina 1972 Lawan, Al (S), Colorado St. U. 1969-70 Lawrence, Rolland (DB), Tabor 1973-79 Ledbotter, Monte (WR), N. W. Loussiana 19689   |
| Collins, Sonny (RB), Kentucky 1976 Condren, Glen (DT), Oklahoma 1969-72 Cook, Ed (G), Notre Dame 1966-67 Cope, Jim (LB), Ohio 1976 Cordill, Olie (WR), Memphis St. 1988 Correal, Chuck (C), Penn. St. 1979 Cottrell, Ted (LB), Delaware Valley 1969-70 Crowe, Larry (DB), Tex. Southern 1975 Dabney, Carlton (DT), Morgan St. 1988 Davis, Brad (RB), LSU 1975 Daykin, Tony (LB), Georgia Tech 1979 Dodd, Al (WR), N. W. Louisiana St. 1973-74 Donohoe, Mike (TE), San Francisco. 1966. 1970-71 Duich, Steve (G), San Diego St. 1968 Dunaway, Dave (WR), Duke 1988 Dunn, Perry Lee (RB), Mississippi 1966-88 East, Ron (DT), Montana St. 1976 Easterling, Ray (S), Richmond 1972-79 Eber, Rick (WR), Tulsa 1968 Eley, Monroe (RB), Arizona St. 1975-78 Ellis, Clarence (CB), Notre Dame 1972-77   | Jenkins, Alfred (WR), Morris Brown 1975-79     Jarvis, Ray (WR), Norfolk St. 1971-72     Jobko, Bill (LB), Ohio St. 1966-70     Johnson, Randy (OB), Texas A&I 1966-70     Johnson, Rudy (RB), Nebraska 1966     Jones, Bob (WR), San Diego St. 1969     Jones, Bob (DB), Virginia Union 1975-76     Jones, Jeny (DR), San Diego St. 1969     Jones, June (OB), Portland St. 1977-79     Kay, Rick (LB), Colorado 1977     Kay, Rick (LB), Colorado 1977     Kay, Rick (LB), Colorado 1977     Kendrick, Vince (RB), Florida 1974-75     Kenn, Mike (T), Michigan 1978-79     Kindle, Gregg (G), Tennessee St 1976     Krouac, Lou (G. K), Boston College 1966-67     Koeper, Rich (T), Oregon State 1966     Kuechenberg, Rudy (LB), Indiana 1971     Kup, Jake (G), Washington 1967     Kuykendall, Fulton (LB), UCLA 1975-79     Lamb, Ron (RB), S. Carolina 1972     Lawan, Al (S), Colorado St. U 1969-70     Lawrence, Kent (WR), Georgia 1970     Lawrence, Rolland (OB), Tabor 1973-79     Lawrence, Rolland (OB), Tabor 1973-79 |

| Lee, Dwight (RB), Michigan St   | Roberts, Gary (G), Purdue  |
|---|--|
|   | Roberts, Guy (LB), Maryland  |
| Lemmerman, Bruce (OB),       1968-69         San Fernando Valley       1968-69         Lens, Greg (DT), Trinity, Texas       1970-71         Lewis, Mike (DT), Arkansas AM&N       1971-79  | Public Korl (DT) USC   |
| Loca Core (CT) Tricity Taylor   | Rubke, Karl (DT), USC  |
| Lens, Greg (D1), Trinity, Texas   | Husning, Marion (LB), So. Illinois 1966-68   |
| Lewis, Mike (DT), Arkansas AM&N   | Russ, Carl (LB), Michigan 1975<br>Ryckman, Billy (WR), Louisiana Tech. 1977-79   |
|   | Ryckman, Billy (WR), Louisiana Tech 1977-79  |
| Long, Bob (WR), Wichita St  | Nycerial, Billy (Wh), Lobisana Lech. 1977-79 Nyczek, Paul (C), Virginia. 1974-79 Sabatino, Bill (DT), Colorado 1969 Sandeman, Bill (T), Pacillo 1967-73 Sanders, Bob (LB), N. Texas St. 1967 Senter, Chestis, (B), 1, 1, 2   |
| Lothridge, Billy (P-S), Georgia Tech  | Sabatino, Bill (DT), Colorado  |
| Mabra Ron (DR) Howard 1975-76   | Sandeman, Bill (T), Pacific  |
| Mack, Red (WR), Notre Dame 1966<br>Mallory, John (S), W. Virginia 1967<br>Malone, Art (RB), Arizona St. 1970-74   | Sanders, Bob (LB), N. Texas St. 1967   |
| Mallory John (S) W Virginia 1967  | Scales, Charlie (RB), Indiana  |
| Malone Art (PR) Arizona St. 1070 74   | Schmidt, Roy (G-T), Long Beach St  |
| Mankins, Jim (RB), Florida St   | Contt Days (T) Vannes  |
| Mankins, Jim (HB), Florida St   | Scott, Dave (T), Kansas  |
| Manning, Rosie (T), N.E.Oklahoma 1972-75  | Shay, Jerry (D1), Purdue   |
| Marchiewski, Frank (C), Minnesota 1966-68   | Shay, Jerry (DT), Purdue 1968-69<br>Shears, Larry (CB), Lincoln, Mo 1971   |
| Marshall, Randy (DE), Linfield  | Sherlag, Bob (WR), Memphis St  |
| Marshall, Rich (DT), Stephen F. Austin  | Shiner, Dick (QB), Maryland  |
| Marshall, Rich (DT), Stephen F. Austin 1966<br>Martin, Billy (TE), Georgia Tech 1966-67   | Sidle, Jimmy (TE-RB), Auburn 1966<br>Sieminski, Chuck (DT), Penn State 1966-67   |
| Marx, Greg (DT), Notre Dame   | Sieminski Chuck (DT), Penn State 1966-67   |
| Matlock, John (C), Miami 1970-71  | Silvestri, Carl (CB-S), Wisconsin  |
| Matthews Mane (CD) Math   | Circums Issue (MD) Party Constitution (MD) Party Const |
| Matthews, Henry (RB), Michigan St. 1973<br>Maurer, Andy (G), Oregon 1970-73   | Simmons, Jerry (WR), Bethune Cookman 1967-69   |
| Maurer, Andy (G), Oregon  | Simon, Jim (G-T), Miami  |
| Mayberry, James (RB), Colorado  | Sloan, Steve (QB), Alabama   |
| Mazzetti Tim (K) Pennsylvania 1978.79   | Small, John (DT), Citadel  |
| McCarthy Brandan (BB) Boolen College 1000   | Smith, Don (DE), Miami 1979  |
| McCartney, Ron (LB), Tennessee. 1977,79   | Smith Rainh (TF) Mississippi 1969  |
| McCariney, Ron (LB), Tennessee 1977-79 McCauley, Tom (S-WR), Wisconsin 1969-71 McClain, Dewey (LB), E. Central Univ. 1976-79  | Smith, Ralph (TE), Mississippi 1969<br>Smith, Ron (CB-WR), Wisconsin 1966-67   |
| McClain Downy / B) C Control Hely 1036 20   | Smith Bours (C) Coarsis  |
| McConn. Conn. (TE). Clark.  | Smith, Royce (G), Georgia  |
| McGrary, Greg (TE), Clark 1975-77   | Snider, Malcolm (G), Stanford  |
| McDermott, Gary (RB), Tulsa   | Snyder, Todd (WR), Ohio U. 1970-72   |
| McDonald, Tommy (WR), Oklahoma  | Sobocinski, Phil (C), Wisconsin  |
| McGee, Molly (RB), Rhode Island   | Spiller, Phil (S), Cal. State-L.A. 1968  |
| McInnis, Hugh (TE), So. Mississippi 1966  | Spiva, Andy (LB), Tennessee  |
| McIntyre, Secedrick (RB), Auburn 1977   | Stanback, Haskel (RB), Tennessee 1974-79   |
| McKinnely, Phil (T), UCLA 1975-79   | Stanciel, Jeff (RB), Miss. Valley  |
| McQuilken, Kim (QB), Lehigh 1974-77   | Steinfort, Fred (PK), Boston College 1977-78   |
| McGuilken, Kini (QB), Lenigh  | Steinfort, Fred (FK), Boston College   |
| Merrow, Jeff (DE), W. Virginia 1975-79  | Stewart, Steve (LB), Minnesota   |
| Mialik, Larry (TE), Wisconsin 1972-74   | Strahan, Art (DT), Tex. Southern . 1968  |
| Mike-Mayer, Nick (K), Temple  | Strong, Hay (HB), Nevada/Las Vegas   |
| Malik, Larry (1 e), Wisconsin   | Strong, Ray (RB), Nevada/Las Vegas 1978-79<br>Suchy, Larry (CB), Mississippi College 1968  |
| Miller, Jim (G), lowa   | Sullivan, Jim (DE), Lincoln, Mo  |
| Mitchell, Ken (LB), Nevada-Las Vegas 1973-74  | Sullivan, Jim (DE), Lincoln, Mo. 1970<br>Sullivan, Pat (OB), Auburn 1972:75<br>Szczecko, Joe (DT), Auburn 1966:68  |
| Mitchell Jim (TE) Prairie View 1969.79  | Szczecko, Joe (DT), Auburn 1966-68   |
| Montgomery Mary (T) USC 1979  | Talbert, Don (T), Texas. 1966-68   |
| Moore Tom (QB) Vandashili   | Ten Napel, Garth (LB), Texas A&M   |
| moore, roll (no), validerolli   | Territaper, Garin (LB), Texas Adm  |
| Marinette Toro (P) Describer Conse  |  |
| Moore, Tom (RB), Vanderbill 1967<br>Moriarty, Tom (S), Bowling Green 1977-79  | Thielemann, R. C. (G-C), Arkansas 1977,79  |
| Moroski Mike (OR) Cal-Davis 1979  | Thompson Woody (RR) Miami 1075.77  |
| Moroski Mike (OR) Cal-Davis 1979  | Thompson Woody (RR) Miami 1075.77  |
| Moroski Mike (OR) Cal-Davis 1979  | Thompson Woody (RR) Miami 1075.77  |
| Moroski, Mike (OB), Cal-Davis 1979 Morris, Larry (LB), Georgia Tech 1966 Neal, Louis (WR), Prairie View 1973-74 Nobis Tompre (JB), Favor  | Thompson Woody (RR) Miami 1075.77  |
| Moroski, Mike (OB), Cal-Davis 1979 Morris, Larry (LB), Georgia Tech 1966 Neal, Louis (WR), Prairie View 1973-74 Nobis Tompre (JB), Favor  | Thompson, Woody (RB), Miami  |
| Moroski, Mike (OB), Cal-Davis 1979 Morris, Larry (LB), Georgia Tech 1966 Neal, Louis (WR), Prairie View 1973-74 Nobis Tompre (JB), Favor  | Thompson, Woody (RB), Miami  |
| Moroski, Mike (OB), Cal-Davis 1979 Morris, Larry (LB), Georgia Tech 1966 Neal, Louis (WR), Prairie View 1973-74 Nobis Tompre (JB), Favor  | Thompson, Woody (RB), Miami  |
| Moroski, Mike (OB), Cal-Davis 1979 Morris, Larry (LB), Georgia Tech 1966 Neal, Louis (WR), Prairie View 1973-74 Nobis Tompre (JB), Favor  | Thompson, Woody (RB), Miami  |
| Moroski, Mike (OB), Cal-Davis 1979 Morris, Larry (LB), Georgia Tech 1966 Neal, Louis (WR), Prairie View 1973-74 Nobis Tompre (JB), Favor  | Thompson, Woody (RB), Miami 1975-77 Tilleman, Mike (DT), Montana 1973-76 Tinker, Gerald (WR), Kent State 1974-75 Tolleson, Tommy (WR), Alabama 1966 Traynham, Wade (K), Frederick 1966-77 Van Note, Jelf (C), Kentucky 1969-79 Vinyard, Kenny (K), Texas Tech 1970 Wages, Harmon (RB), Florida 1966-71, 73   |
| Moroski, Mike (OB), Cal-Davis         1979           Morris, Larry (LB), Georgia Tech         1966           Neal, Louis (WR), Prairie View         1973-74           Nobis, Tommy (LB), Texas         1966-76           Nofsinger, Terry (OB), Utah         1967-88           Ogden, Ray (TE), Alabama         1967-88           Orlega, Raiph (LB), Florida         1975-78           Palmer, Dick (LB), Kentucky         1974  | Thompson, Woody (RB), Miami   1975-77   Tilleman, Mike (DT), Montana   1973-76   Tinker, Gerald (WR), Kent State   1974-75   Tolleson, Tommy (WR), Alabama   1966   Tolleson, Tommy (WR), Alabama   1966-67   Van Note, Jeff (C), Kentucky   1969-79   Vinyard, Kenny (K), Texas Tech   1970   Wages, Harmon (RB), Florida   1968-71, 73   Walker, Chuck (DT), Duke   1972-75  |
| Moroski, Mike (OB), Cal-Davis         1979           Morris, Larry (LB), Georgia Tech         1966           Neal, Louis (WR), Prairie View         1973-74           Nobis, Tommy (LB), Texas         1966-76           Nofsinger, Terry (OB), Utah         1967-88           Ogden, Ray (TE), Alabama         1967-88           Ortega, Raiph (LB), Florida         1975-78           Patton, Dick (LB), Kentucky         1974           Patton, Ricky (RB), Jackson St.         1978   | Thompson, Woody (RB), Miami 1975-77 Tilleman, Mike (DT), Montana 1973-76 Tinker, Gerald (WR), Kent State 1974-75 Tolleson, Tormy (WR), Alabama 1966 Traynham, Wade (K), Frederick 1966-67 Van Note, Jeff (C), Kentucky 1969-79 Vinyard, Kenny (K), Texas Tech 1970 Wages, Harmon (RB), Florida 1966-71, 73 Walker, Chuck (DT), Duke 1972-75 Walker, Cleo (LB), Louisville 1971   |
| Moroski, Mike (OB), Cal-Davis         1979           Morris, Larry (LB), Georgia Tech         1966           Neal, Louis (WR), Prairie View         1973-74           Nobis, Tommy (LB), Fexas         1966-76           Nolsinger, Terry (OB), Utah         1967-Norton, Jim (OT-DE), Washington         1967-88           Ogden, Ray (TE), Alabama.         1967-88           Orlega, Raiph (LB), Florida         1975-78           Palmer, Dick (LB), Kentucky         1974           Patton, Ricky (RB), Jackson St.         1978           Pearson, Dennis (WR), San Diego St.         1978-79   | Thompson, Woody (RB), Miami 1975-77 Tilleman, Mike (DT), Montana 1973-76 Tinker, Gerald (WR), Kent State 1974-75 Tolleson, Tommy (WR), Alabama 1966 Traynham, Wade (K), Frederick 1966-67 Van Note, Jelf (C), Kentucky 1969-79 Vinyard, Kenny (K), Texas Tech 1970 Wages, Harmon (RB), Florida 1966-71, 73 Walker, Cleu (LB), Louisville 1972-75 Walker, Cleu (LB), Louisville 1971 Warwick, Lonnie (LB), Tenn Tech 1973-74  |
| Morroski, Mike (OB), Cal-Davis 1979  Morris, Larry (LB), Georgia Tech 1966  Neal, Louis (WR), Prairie View 1973-74  Nobis, Tommy (LB), Texas 1966-76  Nofsinger, Terry (OB), Utah 1967-86  Ogden, Ray (TE), Alabama 1967-88  Orlega, Rajch (LB), Florida 1975-78  Palmer, Dick (LB), Kentucky 1974  Patton, Ricky (RB), Jackson St. 1978  Pearson, Dennis (WR), San Diego St. 1978-79  Pennywell, Robert (LB), Grambling 1977-79  | Thompson, Woody (RB), Miami 1975-77 Tilleman, Mike (DT), Montana 1973-76 Tinker, Gerald (WR), Kent State 1974-75 Tolleson, Tommy (WR), Alabama 1966 Traynham, Wade (K), Frederick 1966-67 Van Note, Jeff (C), Kentucky 1969-79 Vinyard, Kenny (K), Texas Tech 1970 Wages, Harmon (RB), Florida 1966-71, 73 Walker, Chuck (DT), Duke 1972-75 Walker, Cleo (LB), Louisville 1971 Warwick, Lonnie (LB), Tenn Tech 1973-74 Washington, Joe (RB), Illinois St. 1973   |
| Moroski, Mike (OB), Cal-Davis         1979           Morris, Larry (LB), Georgia Tech         1956           Neal, Louis (WR), Prairie View         1973-74           Nobis, Tommy (LB), Texas         1966-76           Nofsinger, Terry (OB), Utah         1967-78           Norton, Jim (DT. DE), Washington         1967-88           Ogden, Ray (TE), Alabama.         1967-68           Ortega, Ralph (LB), Florida         1975-78           Palmer, Dick (LB), Kentucky         1974           Patton, Ricky (RB), Jackson St.         1978           Pearson, Dennis (WR), San Diego St.         1978-79           Pennywell, Robert (LB), Grambling         1977-79           Piper, Scott (WR), Arizona         1976   | Thompson, Woody (RB), Miami 1975-77 Tilleman, Mike (DT), Montana 1973-76 Tinker, Gerald (WR), Kent State 1974-75 Tolleson, Tommy (WR), Alabama 1966 Traynham, Wade (K), Frederick 1968-67 Van Note, Jeff (C), Kentucky 1969-79 Vinyard, Kenny (K), Texas Tech 1970 Wages, Harmon (RB), Florida 1968-71, 73 Walker, Chuck (DT), Duke 1972-75 Walker, Clee (LB), Louisville 1971 Warwick, Lonnie (LB), Tenn, Tech 1973-74 Washington, Joe (RB), Illinois St. 1973 Waskiekivcz, Jim (C), Wichita St. 1969   |
| Morroski, Mike (OB), Cal-Davis 1979 Morris, Larry (LB), Georgia Tech 1966 Neal, Louis (WR), Prairie View 1973-74 Nobis, Tommy (LB), Texas 1966-76 Nofsinger, Terry (OB), Utah 1967 Norton, Jim (DT-DE), Washington 1967-88 Ogden, Ray (TE), Alabama. 1967-88 Orlega, Raiph (LB), Florida 1975-78 Palmer, Dick (LB), Kentucky 1974 Patton, Ricky (RB), Jackson St. 1978 Pearson, Dennis (WR), San Diego St. 1978-79 Pennywell, Robert (LB), Grambling 1977-79 Piper, Scott (WR), Arizona 1976 Plummer, Tony (S), Pacific 1971-73   | Thompson, Woody (RB), Miami  |
| Morroski, Mike (OB), Cal-Davis 1979 Morris, Larry (LB), Georgia Tech 1966 Neal, Louis (WR), Prairie View 1973-74 Nobis, Tommy (LB), Texas 1966-76 Nofsinger, Terry (OB), Utah 1967 Norton, Jim (DT-DE), Washington 1967-88 Ogden, Ray (TE), Alabama. 1967-88 Orlega, Raiph (LB), Florida 1975-78 Palmer, Dick (LB), Kentucky 1974 Patton, Ricky (RB), Jackson St. 1978 Pearson, Dennis (WR), San Diego St. 1978-79 Pennywell, Robert (LB), Grambling 1977-79 Piper, Scott (WR), Arizona 1976 Plummer, Tony (S), Pacific 1971-73   | Thompson, Woody (RB), Miami  |
| Morroski, Mike (OB), Cal-Davis 1979 Morris, Larry (LB), Georgia Tech 1966 Neal, Louis (WR), Prairie View 1973-74 Nobis, Tommy (LB), Texas 1966-76 Nofsinger, Terry (OB), Utah 1967 Norton, Jim (DT-DE), Washington 1967-88 Ogden, Ray (TE), Alabama. 1967-88 Ortega, Raiph (LB), Florida 1975-78 Palmer, Dick (LB), Kentucky. 1974 Patton, Ricky (RB), Jackson St. 1978 Pearson, Dennis (WR), San Diego St. 1978-79 Pennywell, Robert (LB), Grambling 1977-79 Piper, Scott (WR), Arizona 1976 Plummer, Tony (S), Pacific. 1971-73 Poage, Ray (TE), Texas 1971.  | Thompson, Woody (RB), Miami 1975-77 Tilleman, Mike (DT), Montana 1973-76 Tinker, Gerald (WR), Kent State 1974-75 Tolleson, Tormry (WR), Alabama 1966 Traynham, Wade (K), Frederick 1966-67 Van Note, Jeff (C), Kentucky 1969-79 Vinyard, Kenny (K), Texas Tech 1970 Wages, Harmon (RB), Florida 1966-71, 73 Walker, Chuck (DT), Duke 1972-75 Walker, Cleo (LB), Louisville 1971 Warwick, Lonnie (LB), Tenn Tech 1973-74 Washington, Joe (RB), Illinois St. 1973 Waskiewicz, Jim (C), Wichita St. 1969 Weatherlord, Jim (S), Tennessee 1969 Weatherlord, Jim (S), Tennessee 1969 Weatherlord, Jim (S), None 1976  |
| Morroski, Mike (OB), Cal-Davis 1979 Morris, Larry (LB), Georgia Tech 1966 Neal, Louis (WR), Prairie View 1973-74 Nobis, Tommy (LB), Texas 1966-76 Nofsinger, Terry (OB), Utah 1967 Norton, Jim (DT-DE), Washington 1967-88 Ogden, Ray (TE), Alabama 1967-88 Orlega, Raiph (LB), Florida 1975-78 Palmer, Dick (LB), Kentucky 1974 Patton, Ricky (RB), Jackson St. 1978 Pearson, Dennis (WR), San Diego St. 1978-79 Pennywell, Robert (LB), Grambling 1977-79 Piper, Scott (WR), Arizona 1976 Plummer, Tony (S), Pacific 1971-73 Poage, Ray (TE), Texas 1971 Pridemore, Tom (S), West Virginia 1978-79 Pridemore, Tom (S), West Virginia 1978-79  | Thompson, Woody (RB), Miami 1975-77 Tilleman, Mike (DT), Montana 1973-76 Tinker, Gerald (WR), Kent State 1974-75 Tolleson, Tormry (WR), Alabama 1966 Traynham, Wade (K), Frederick 1966-67 Van Note, Jeff (C), Kentucky 1969-79 Vinyard, Kenny (K), Texas Tech 1970 Wages, Harmon (RB), Florida 1966-71, 73 Walker, Chuck (DT), Duke 1972-75 Walker, Cleo (LB), Louisville 1971 Warwick, Lonnie (LB), Tenn Tech 1973-74 Washington, Joe (RB), Illinois St. 1973 Waskiewicz, Jim (C), Wichita St. 1969 Weatherlord, Jim (S), Tennessee 1969 Weatherlord, Jim (S), Tennessee 1969 Weatherlord, Jim (S), None 1976  |
| Morroski, Mike (OB), Cal-Davis 1979  Morris, Larry (LB), Georgia Tech 1966  Neal, Louis (WR), Prairie View 1973-74  Nobis, Tommy (LB), Texas 1966-76  Nofsinger, Terry (OB), Utah 1967-86  Ogden, Ray (TE), Alabama 1967-88  Orlega, Rajbh (LB), Florida 1975-78  Palmer, Dick (LB), Kentucky 1974  Patton, Ricky (RB), Jackson S1 1978  Pearson, Dennis (WR), San Diego S1 1978-79  Pennywell, Robert (LB), Grambling 1977-79  Piper, Scott (WR), Arizona 1976  Plummer, Tony (S), Pacilic 1971-73  Poage, Ray (TE), Texas 1971  Prichent, Billy Ray (RSI), W. Texas S1 1978-79  Pritchett, Billy Ray (RSI), W. Texas S1 1978-79  Pritchett, Billy Ray (RSI), W. Texas S1 1978-79  | Thompson, Woody (RB), Miami 1975-77 Tilleman, Mike (DT), Montana 1973-76 Tinker, Gerald (WR), Kent State 1974-75 Tolleson, Tormry (WR), Alabama 1966 Traynham, Wade (K), Frederick 1966-67 Van Note, Jeff (C), Kentucky 1969-79 Vinyard, Kenny (K), Texas Tech 1970 Wages, Harmon (RB), Florida 1966-71, 73 Walker, Chuck (DT), Duke 1972-75 Walker, Cleo (LB), Louisville 1971 Warwick, Lonnie (LB), Tenn Tech 1973-74 Washington, Joe (RB), Illinois St. 1973 Waskiewicz, Jim (C), Wichita St. 1969 Weatherlord, Jim (S), Tennessee 1969 Weatherlord, Jim (S), Tennessee 1969 Weatherlord, Jim (S), None 1976  |
| Morroski, Mike (OB), Cal-Davis   1979   | Thompson, Woody (RB), Miami 1975-77 Tilleman, Mike (DT), Montana 1973-76 Tinker, Gerald (WR), Kent State 1974-75 Tolleson, Tommy (WR), Alabama 1966 Traynham, Wade (K), Frederick 1966-67 Van Note, Jeff (C), Kentucky 1969-79 Vinyard, Kenny (K), Texas Tech 1970 Wages, Harmon (RB), Florida 1966-71, 73 Walker, Chuck (DT), Duke 1972-75 Walker, Cleo (LB), Louisville 1971 Warwick, Lonnie (LB), Tenn Tech 1973-74 Washington, Joe (RB), Illinois St. 1973 Waskiewicz, Jim (C), Wichtla St. 1969 Weatherloy, Jim (S), Tennessee 1969 Weatherloy, Jim (S), Tennessee 1969 Weatherloy, Jim (S), None 1976  |
| Morroski, Mike (OB), Cal-Davis 1979  Morris, Larry (LB), Georgia Tech 1966  Neal, Louis (WR), Prairie View 1973-74  Nobis, Tommy (LB), Texas 1965-75  Nofsinger, Terry (OB), Utah 1967-88  Ogden, Ray (TE), Alabama 1967-88  Orlega, Raiph (LB), Florida 1975-78  Palmer, Dick (LB), Kentucky 1974  Patton, Ricky (RB), Jackson St. 1978  Pearson, Dennis (WR), San Diego St. 1978-79  Pennywell, Robert (LB), Grambling 1977-79  Piper, Scott (WR), Arizona 1976  Plummer, Tony (S), Pacific 1971-73  Poage, Ray (TE), Texas 1971  Pridemore, Tom (S), West Virginia 1978-77  Pritch Ht, Billy Ray (RB), W. Texas St. 1978-77  Profit, Joe (RB), N. E. Louisiana 1971-73  Rassas, Nick (S), Note Dame 1966-88  Rassas, Nick (S), Note Dame 1966-88   | Thompson, Woody (RB), Miami 1975-77 Tilleman, Mike (DT), Montana 1973-76 Tinker, Gerald (WR), Kent State 1974-75 Tolleson, Tommy (WR), Alabama 1966 Traynham, Wade (K), Frederick 1966-67 Van Note, Jeff (C), Kentucky 1969-79 Vinyard, Kenny (K), Texas Tech 1970 Wages, Harmon (RB), Florida 1966-71, 73 Walker, Chuck (DT), Duke 1972-75 Walker, Cleo (LB), Louisville 1971 Warwick, Lonnie (LB), Tenn Tech 1973-74 Washington, Joe (RB), Illinois St. 1973 Waskiewicz, Jim (C), Wichtla St. 1969 Weatherloy, Jim (S), Tennessee 1969 Weatherloy, Jim (S), Tennessee 1969 Weatherloy, Jim (S), None 1976  |
| Morroski, Mirky (CB), Cal-Davis 1979 Morris, Larry (LB), Ger-Davis 1979 Morris, Louis (WR), Prairie View 1973-74 Nobis, Tommy (LB), Texas 1966-76 Nofsinger, Terry (CB), Utah 1967-88 Ogden, Ray (TE), Alabama. 1967-88 Orlega, Ralph (LB), Florida 1975-78 Palmer, Dick (LB), Kentucky 1974 Patton, Ricky (RB), Jackson St. 1978 Pearson, Dennis (WR), San Diego St. 1978-79 Pennywell, Robert (LB), Grambling 1977-79 Piper, Scott (WR), Arizona 1976 Plummer, Tony (S), Pacific 1971-75 Poage, Ray (TE), Texas 1971 Pridemore, Tom (S), West Virginia 1978-77 Pritchett, Billy Ray (RB), W. Texas St. 1976-77 Profit, Joe (RB), NE. Louisiana 1971-73 Rassas, Nick (S), Notre Dame 1966-68   | Thompson, Woody (RB), Miami 1975-77 Tilleman, Mike (DT), Montana 1973-76 Tinker, Gerald (WR), Kent State 1974-75 Tolleson, Tommy (WR), Alabama 1966 Traynham, Wade (K), Frederick 1966-67 Van Note, Jeff (C), Kentucky 1969-79 Vinyard, Kenny (K), Texas Tech 1970 Wages, Harmon (RB), Florida 1966-71, 73 Walker, Chuck (DT), Duke 1972-75 Walker, Cleo (LB), Louisville 1971 Warwick, Lonnie (LB), Tenn Tech 1973-74 Washington, Joe (RB), Illinois St. 1973 Waskiewicz, Jim (C), Wichtla St. 1969 Weatherloy, Jim (S), Tennessee 1969 Weatherloy, Jim (S), Tennessee 1969 Weatherloy, Jim (S), None 1976  |
| Morroski, Mirky (CB), Cal-Davis 1979 Morris, Larry (LB), Ger-Davis 1979 Morris, Louis (WR), Prairie View 1973-74 Nobis, Tommy (LB), Texas 1966-76 Nofsinger, Terry (CB), Utah 1967-88 Ogden, Ray (TE), Alabama. 1967-88 Orlega, Ralph (LB), Florida 1975-78 Palmer, Dick (LB), Kentucky 1974 Patton, Ricky (RB), Jackson St. 1978 Pearson, Dennis (WR), San Diego St. 1978-79 Pennywell, Robert (LB), Grambling 1977-79 Piper, Scott (WR), Arizona 1976 Plummer, Tony (S), Pacific 1971-75 Poage, Ray (TE), Texas 1971 Pridemore, Tom (S), West Virginia 1978-77 Pritchett, Billy Ray (RB), W. Texas St. 1976-77 Profit, Joe (RB), NE. Louisiana 1971-73 Rassas, Nick (S), Notre Dame 1966-68   | Thompson, Woody (RB), Miami 1975-77 Tilleman, Mike (DT), Montana 1973-76 Tinker, Gerald (WR), Kent State 1974-75 Tolleson, Tommy (WR), Alabama 1966 Traynham, Wade (K), Frederick 1966-67 Van Note, Jeff (C), Kentucky 1969-79 Vinyard, Kenny (K), Texas Tech 1970 Wages, Harmon (RB), Florida 1966-71, 73 Walker, Chuck (DT), Duke 1972-75 Walker, Cleo (LB), Louisville 1971 Warwick, Lonnie (LB), Tenn Tech 1973-74 Washington, Joe (RB), Illinois St. 1973 Waskiewicz, Jim (C), Wichtla St. 1969 Weatherloy, Jim (S), Tennessee 1969 Weatherloy, Jim (S), Tennessee 1969 Weatherloy, Jim (S), None 1976  |
| Morroski, Mirky (CB), Cal-Davis 1979 Morris, Larry (LB), Ger-Davis 1979 Morris, Louis (WR), Prairie View 1973-74 Nobis, Tommy (LB), Texas 1966-76 Nofsinger, Terry (CB), Utah 1967-88 Ogden, Ray (TE), Alabama. 1967-88 Orlega, Ralph (LB), Florida 1975-78 Palmer, Dick (LB), Kentucky 1974 Patton, Ricky (RB), Jackson St. 1978 Pearson, Dennis (WR), San Diego St. 1978-79 Pennywell, Robert (LB), Grambling 1977-79 Piper, Scott (WR), Arizona 1976 Plummer, Tony (S), Pacific 1971-75 Poage, Ray (TE), Texas 1971 Pridemore, Tom (S), West Virginia 1978-77 Pritchett, Billy Ray (RB), W. Texas St. 1976-77 Profit, Joe (RB), NE. Louisiana 1971-73 Rassas, Nick (S), Notre Dame 1966-68   | Thompson, Woody (RB), Miami 1975-77 Tilleman, Mike (DT), Montana 1973-76 Tinker, Gerald (WR), Kent State 1974-75 Tolleson, Tommy (WR), Alabama 1966 Traynham, Wade (K), Frederick 1966-67 Van Note, Jeff (C), Kentucky 1969-79 Vinyard, Kenny (K), Texas Tech 1970 Wages, Harmon (RB), Florida 1966-71, 73 Walker, Chuck (DT), Duke 1972-75 Walker, Cleo (LB), Louisville 1971 Warwick, Lonnie (LB), Tenn Tech 1973-74 Washington, Joe (RB), Illinois St. 1973 Waskiewicz, Jim (C), Wichtla St. 1969 Weatherloy, Jim (S), Tennessee 1969 Weatherloy, Jim (S), Tennessee 1969 Weatherloy, Jim (S), None 1976  |
| Morroski, Mirky (CB), Cal-Davis 1979 Morris, Larry (LB), Ger-Davis 1979 Morris, Louis (WR), Prairie View 1973-74 Nobis, Tommy (LB), Texas 1966-76 Nofsinger, Terry (CB), Utah 1967-88 Ogden, Ray (TE), Alabama. 1967-88 Orlega, Ralph (LB), Florida 1975-78 Palmer, Dick (LB), Kentucky 1974 Patton, Ricky (RB), Jackson St. 1978 Pearson, Dennis (WR), San Diego St. 1978-79 Pennywell, Robert (LB), Grambling 1977-79 Piper, Scott (WR), Arizona 1976 Plummer, Tony (S), Pacific 1971-75 Poage, Ray (TE), Texas 1971 Pridemore, Tom (S), West Virginia 1978-77 Pritchett, Billy Ray (RB), W. Texas St. 1976-77 Profit, Joe (RB), NE. Louisiana 1971-73 Rassas, Nick (S), Notre Dame 1966-68   | Thompson, Woody (RB), Miami  |
| Morroski, Mirky (CB), Cal-Davis 1979 Morris, Larry (LB), Ger-Davis 1979 Morris, Louis (WR), Prairie View 1973-74 Nobis, Tommy (LB), Texas 1966-76 Nofsinger, Terry (CB), Utah 1967-88 Ogden, Ray (TE), Alabama. 1967-88 Orlega, Ralph (LB), Florida 1975-78 Palmer, Dick (LB), Kentucky 1974 Patton, Ricky (RB), Jackson St. 1978 Pearson, Dennis (WR), San Diego St. 1978-79 Pennywell, Robert (LB), Grambling 1977-79 Piper, Scott (WR), Arizona 1976 Plummer, Tony (S), Pacific 1971-75 Poage, Ray (TE), Texas 1971 Pridemore, Tom (S), West Virginia 1978-77 Pritchett, Billy Ray (RB), W. Texas St. 1976-77 Profit, Joe (RB), NE. Louisiana 1971-73 Rassas, Nick (S), Notre Dame 1966-68   | Thompson, Woody (RB), Miami  |
| Morroski, Mirky (CB), Cal-Davis 1979 Morris, Larry (LB), Ger-Davis 1979 Morris, Louis (WR), Prairie View 1973-74 Nobis, Tommy (LB), Texas 1966-76 Nofsinger, Terry (CB), Utah 1967-88 Ogden, Ray (TE), Alabama. 1967-88 Orlega, Ralph (LB), Florida 1975-78 Palmer, Dick (LB), Kentucky 1974 Patton, Ricky (RB), Jackson St. 1978 Pearson, Dennis (WR), San Diego St. 1978-79 Pennywell, Robert (LB), Grambling 1977-79 Piper, Scott (WR), Arizona 1976 Plummer, Tony (S), Pacific 1971-75 Poage, Ray (TE), Texas 1971 Pridemore, Tom (S), West Virginia 1978-77 Pritchett, Billy Ray (RB), W. Texas St. 1976-77 Profit, Joe (RB), NE. Louisiana 1971-73 Rassas, Nick (S), Notre Dame 1966-68   | Thompson, Woody (RB), Miami  |
| Morroski, Mike (OB), Cal-Davis 1979 Morris, Larry (LB), Georgia Tech 1966 Neal, Louis (WR), Prairie View 1973-74 Nobis, Tommy (LB), Texas 1966-76 Nolsinger, Terry (OB), Utah 1967 Norton, Jim (OT-DE), Washington 1967-88 Ogden, Ray (TE), Alabama 1967-88 Ortega, Ralph (LB), Florida 1975-78 Palmer, Dick (LB), Kentucky 1974 Patton, Ricky (RB), Jackson St. 1978 Pearson, Dennis (WR), San Diego St. 1978-79 Pennywell, Robert (LB), Grambling 1977-79 Piper, Scott (WR), Arizona 1978 Pummer, Tony (S), Pacific 1971-73 Poage, Ray (TE), Texas 1971 Pridemore, Tom (S), West Virginia 1978-79 Pritchett, Billy Ray (RB), W. Texas St 1976-77 Prolit, Joe (RB), NE, Louisiana 1971-73 Rassas, Nick (S), Notre Dame 1966-68 Ray, Eddie (RB), LSU 1972-74 Reaves, Ken (CB), Norfolk St. 1965-73 Rector, Hon (RB), Northwestern 1966-67 Redmond, Rudy (CB), Pacific 1969-71 Redmond, Rudy (CB), Pacific 1969-71 Red, Frank (DB), Washington 1976-79 Reed, Oscar (RB), Colorado State U 1975-79  | Thompson, Woody (RB), Miami  |
| Morris, Larry (LB), Georgia Tech 1966 Neal, Louis (WR), Prairie View 1973-74 Nobis, Tommy (LB), Fexas 1966-76 Nofsinger, Terry (QB), Utah 1967-86 Ogden, Ray (TE), Alabama. 1967-88 Orlega, Raiph (LB), Florida 1975-78 Palmer, Dick (LB), Kentucky 1974 Patton, Ricky (RB), Jackson St. 1978 Pearson, Dennis (WR), San Diego St. 1978-79 Pennywell, Robert (LB), Grambling 1977-79 Piper, Scott (WR), Arizona 1976 Plummer, Tony (S), Pacific 1971-73 Poage, Ray (TE), Texas 1971 Pridemore, Tom (S), West Virginia 1978-79 Pritchett, Billy Ray (RB), W Texas St. 1978-77 Prolit, Joe (RB), N.E. Louisiana. 1971-73 Rassas, Nick (S), Notro Dame 1966-68 Ray, Eddie (RB), LSU 1972-74 Reaves, Ken (CB), Norfolk St. 1966-71 Redmond, Rudy (CB), Pacific 1965-71 Redmond, Rudy (CB), Pacific 1965-71 Redmond, Rudy (CB), Pacific 1976-71 Reder, Oscar (RB), Northwester 1966-67 Redmond, Rudy (CB), Pacific 1976-71 Reded, Oscar (RB), Colorado State U 1975-78 Rede, Oscar (RB), Colorado State U 1976 Reese, Guy (OT), SMU 1966 Reses, Guy (OT), SMU 1966 Reses, Guy (OT), SMU 1966 Robers, Guy (OT), SMU 1966 Reses, Guy (OT), SMU 1966 Reses, Guy (OT), SMU 1966 Resex, Guy (OT), SMU 1966 | Thompson, Woody (RB), Miami  |
| Morroski, Mike (OB), Cal-Davis 1979 Morris, Larry (LB), Georgia Tech 1966 Neal, Louis (WR), Prairie View 1973-74 Nobis, Tommy (LB), Texas 1966-76 Nolsinger, Terry (OB), Utah 1967 Norton, Jim (OT-DE), Washington 1967-88 Ogden, Ray (TE), Alabama. 1967-88 Ortega, Ralph (LB), Florida 1975-78 Palmer, Dick (LB), Kentucky 1974 Patton, Ricky (RB), Jackson St. 1978 Pearson, Dennis (WR), San Diego St. 1978-79 Pennywell, Robert (LB), Grambling 1977-79 Piper, Scott (WR), Arizona 1976 Plummer, Tony (S), Pacific 1971-73 Poage, Ray (TE). Texas 1971 Pridemore, Tom (S), West Virginia 1978-79 Pritchett, Billy Ray (RB), W. Texas St. 1976-77 Prolit, Joe (RB), NE. Louisiana. 1971-73 Rassas, Nick (S), Notre Dame 1966-68 Ray, Eddie (RB), LSU 1972-74 Reaves, Ken (CB), Norlok St. 1966-73 Rector, Hon (RB), Nethwestern 1966-67 Redmond, Rudy (CB), Pacific 1969-71 Redmond, Rudy (CB), Pacific 1969-71 Reed, Oscar (RB), Colorado State U 1975-79 Reed, Oscar (RB), CDL (SU)   | Thompson, Woody (RB), Miami  |
| Morroski, Mike (OB), Cal-Davis 1979 Morris, Larry (LB), Georgia Tech 1966 Neal, Louis (WR), Prairie View 1973-74 Nobis, Tommy (LB), Texas 1966-76 Nolsinger, Terry (OB), Utah 1967 Norton, Jim (OT-DE), Washington 1967-88 Ogden, Ray (TE), Alabama. 1967-88 Ortega, Ralph (LB), Florida 1975-78 Palmer, Dick (LB), Kentucky 1974 Patton, Ricky (RB), Jackson St. 1978 Pearson, Dennis (WR), San Diego St. 1978-79 Pennywell, Robert (LB), Grambling 1977-79 Piper, Scott (WR), Arizona 1976 Plummer, Tony (S), Pacific 1971-73 Poage, Ray (TE). Texas 1971 Pridemore, Tom (S), West Virginia 1978-79 Pritchett, Billy Ray (RB), W. Texas St. 1976-77 Prolit, Joe (RB), NE. Louisiana. 1971-73 Rassas, Nick (S), Notre Dame 1966-68 Ray, Eddie (RB), LSU 1972-74 Reaves, Ken (CB), Norlok St. 1966-73 Rector, Hon (RB), Nethwestern 1966-67 Redmond, Rudy (CB), Pacific 1969-71 Redmond, Rudy (CB), Pacific 1969-71 Reed, Oscar (RB), Colorado State U 1975-79 Reed, Oscar (RB), CDL (SU)   | Thompson, Woody (RB), Miami  |
| Morroski, Mikr (QB), Cal-Davis 1979 Morris, Larry (LB), Georgia Tech 1966 Neal, Louis (WR), Prairie View 1973-74 Nobis, Tommy (LB), Fexas 1966-76 Nolsinger, Terry (QB), Utah 1967 Norton, Jim (DT-DE), Washington 1967-88 Ogden, Ray (TE), Alabama. 1967-88 Orlega, Raiph (LB), Florida 1975-78 Palmer, Dick (LB), Kentucky 1974 Patton, Ricky (RB), Jackson St. 1978 Pearson, Dennis (WR), San Diego St. 1978-79 Pennywell, Robert (LB), Grambling 1977-79 Piper, Scott (WR), Arizona 1976-79 Piper, Scott (WR), Arizona 1976-79 Pridemore, Tom (S), Pacific 1971-73 Pagae, Ray (TE), Texas 1971-79 Pridemore, Tom (S), West Virginia 1978-79 Pritchett, Billy Ray (RB), W. Texas St. 1976-77 Profit, Joe (RB), NE Louisiana 1971-73 Rassas, Nick (S), Norte Dame 1966-68 Ray, Eddie (RB), LSU 1972-74 Reaves, Ken (CB), Northwestern 1966-73 Rector, Ron (RB), Northwestern 1966-77 Redmond, Rudy (CB), Pacific 1969-71 Reed, Frank (DB), Washington 1976-79 Reed, Oscar (RB), Colorado State U 1976-79 Reed, Oscar (RB), Colorado State U 1976-67 Richardson, Jerry (CB-S), W. Texas St 1966-67 Richardson, Jerry (CB-S), W. Texas St 1966-67 Ridighuber, Preston (RB), Georgia 1986  | Thompson, Woody (RB), Miami 1975-77 Tilleman, Mike (DT), Montana 1973-76 Tinker, Gerald (WR), Kent State 1974-75 Tolleson, Tommy (WR), Alabama 1966 Traynham, Wade (K), Frederick 1966-67 Van Note, Jeff (C), Kentucky 1969-79 Vinyard, Kenny (K), Texas Tech 1970 Wages, Harmon (RB), Florida 1966-71, 73 Walker, Chuck (DT), Duke 1972-75 Walker, Cleo (LB), Louisville 1977-17 Warwick, Lonnie (LB), Tenn Tech 1973-74 Washiewicz, Jim (C), Wichtla St. 1968 Weatherford, Jim (S), Tennessee 1969 Weatherlord, Jim (S), Tennessee 1969 Weatherley, Jim (C), None 1976 Wheelwright, Ernie (RB), So, Illinois 1966-67 Whitlow, Bob (C), Arzona 1966 Williams, Joel (LB), Wis (LaCrosse 1979 Williams, Joel (LB), Wis (LaCrosse 1979 Williams, Sam (DE), Michigan St 1966-67 Wilson, Jim (C), Georgia 1967 Windauer, Billi (DT), lowa 1976 Winkler, Randy (G), Tarleton St 1968 Wood, Bo (DE), N. Carolina 1967 Wright, James (TE), Texas Christian 1978-79 Wright, James (TE), Texas Christian 1976-79 Zele, Mike (DT), Kent St 1979  |
| Morroski, Mike (OB), Cal-Davis 1979 Morris, Larry (LB), Georgia Tech 1966 Neal, Louis (WR), Prairie View 1973-74 Nobis, Tommy (LB), Texas 1966-76 Nolsinger, Terry (OB), Utah 1967 Norton, Jim (OT-DE), Washington 1967-88 Ogden, Ray (TE), Alabama. 1967-88 Ortega, Ralph (LB), Florida 1975-78 Palmer, Dick (LB), Kentucky 1974 Patton, Ricky (RB), Jackson St. 1978 Pearson, Dennis (WR), San Diego St. 1978-79 Pennywell, Robert (LB), Grambling 1977-79 Piper, Scott (WR), Arizona 1976 Plummer, Tony (S), Pacific 1971-73 Poage, Ray (TE). Texas 1971 Pridemore, Tom (S), West Virginia 1978-79 Pritchett, Billy Ray (RB), W. Texas St. 1976-77 Prolit, Joe (RB), NE. Louisiana. 1971-73 Rassas, Nick (S), Notre Dame 1966-68 Ray, Eddie (RB), LSU 1972-74 Reaves, Ken (CB), Norlok St. 1966-73 Rector, Hon (RB), Nethwestern 1966-67 Redmond, Rudy (CB), Pacific 1969-71 Redmond, Rudy (CB), Pacific 1969-71 Reed, Oscar (RB), Colorado State U 1975-79 Reed, Oscar (RB), CDL (SU)   | Thompson, Woody (RB), Miami  |

# Year-By-Year Leaders

|       | I out i  | -,    | ui Lu | udeis |      |      |
|-------|--|-------|-------|-------|------|------|
| Year  | Player TD  | XP    | XPA   | FG    | FGA  | TP   |
| 1966  | Lou Kirouac  | 19    | 24    | 9     | 18   | 46   |
| 1967  | Wade Traynham  |       | 22    | 7     | 18   | 43   |
| 1968  | Bob Etter  | 17    | 19    | 11    | 21   | 50   |
| 1969  | Bob Etter  |       |       | 15    | 30   | 78   |
| 1970  | Kenny Vinyard  |       |       | 9     | 25   | 50   |
| 1971  | Reinly Vinyaru   | 29    |       | 13    | 21   | 68   |
|       | Bill Bell  |       |       |       |      |      |
| 1972  | Bill Bell  | 31    |       | 16    | 30   | 79   |
| 1973  | Nick Mike-Mayer.   | 34    |       | 26    | 38   | 112  |
| 1974  | Nick Mike-Mayer.   | , ,,, |       | 9     | 16   | 39   |
| 1975  | Nick Mike-Mayer.   | 30    | 33    | 4     | 10   | 42   |
| 1976  | Nick Mike-Mayer.   | 19    | 19    | 10    | 21   | 49   |
| 1977  | Haskel Stanback  | 00    | 00    | 00    | 00   | 36   |
| 1978  | Tim Mazzetti (   | 18    | 18    | 13    | 16   | 57   |
| 1979  | Tim Mazzetti   |       | 37    | 13    | 25   | 70   |
|       | The measure of the second of t |       | SING  | 15.   | 2.5  | 1.0  |
| Year  | Player Att   |       |       | Yds.  | TD   | Int. |
| 1966  |  |       |       | 1,795 |      |      |
|       | Randy Johnson 29   |       |       |       | 12   | 21   |
| 1967  | Randy Johnson 28   |       |       | 1,620 | 10   | 21   |
| 1968  | Bob Berry15  |       |       | 1,433 | 7    | 13   |
| 1969  | Bob Berry 12   |       |       | 1,087 | 10   | 2    |
| 1970  | Bob Berry 269  | 156   | 58.0  | 1.806 | 16   | 13   |
| 1971  | Bob Berry 226  | 136   | 60.2  | 2.005 | 11   | 16   |
| 1972  | Bob Berry 27   |       | 55.6  | 2,158 | 13   | 12   |
| 1973  | Bob Lee 230  |       |       | 1,786 | 10   | 8    |
| 1974  | Bob Lee 173  |       |       | 852   | 3    | 14   |
| 1975  | Steve Bartkowski 25  |       |       | 1.662 | 13   | 15   |
| 1976  | Steve Bartkowski 126   |       |       | 677   |      | 9    |
|       |  |       |       |       | 2    |      |
| 1977  | Scott Hunter   |       |       | 898   | 2    | 3    |
| 1978  | Steve Bartkowski   |       |       | 2,489 | 10   | 18   |
| 1979  | Steve Bartkowski 379   | 203   | 53.6  | 2,502 | 17   | 20   |
|       |  | RUSH  | HING  |       |      |      |
| Year  | D(   | Att.  | Yards | A.    | LG   | TO   |
| 0.400 | Player   |       |       | Avg.  |      | 10.5 |
| 1966  | Junior Cottey  |       | 722   | 3,6   | 37   | 4    |
| 1967  | Junior Coffey  |       | 722   | 4.0   | + 20 | 4    |
| 1968  | Jim Butler   | 94    | 365   | 3.9   | + 60 | 2    |
| 1969  | Jim Butter   | 163   | 655   | 4.0   | 39   | 3    |
| 1970  | Jim Butler   |       | 636   | 3.8   | 33   | ()   |
| 1971  | Jim Butler   | 186   | 594   | 3.2   | 19   | 2    |
| 1972  | Dave Hampton   | 230   | 995   | 4.3   | + 56 | 6    |
| 1973  | Dave Hampton   | 263   | 997   | 3.8   | 25   | -3   |
| 1974  | Dave Hampton Dave Hampton  | 127   | 464   | 3.7   | 34   | 2    |
|       | Dave Hampton   | 127   |       |       |      |      |
| 1975  | Dave Hampton   | 250   | 1002  | 4.0   | 22   | 5    |
| 1976  | Bubba Bean   |       | 428   | 3.5   | 30   | 2    |
| 1977  | Haskel Stanback  |       | 873   | 3.4   | 35   | 6    |
| 1978  | Bubba Bean   | 193   | 707   | 3.7   | 25   | 3    |
| 1979  | William Andrews.   | 239   | 1023  | 4.3   | 23   | 2    |
|       |  | RECE  | IVING |       |      |      |
| Vonc  | Diagram  | No    | Varde | Aug   | 10   | TO   |
| Year  | Player   | No.   | Yards | Avg.  | LG   | TD   |
| 1966  | Alex Hawkins   |       | 661   | 15.0  | 42   | 2    |
| 1967  | Tommy McDonald   |       | 436   | 13.2  | + 75 | 4    |
| 1968  | Jerry Simmons  | 28    | 479   | 17.1  | 61   | 0    |
| 1969  | Paul Flatley   | 45    | 834   | 18.5  | +71  | 6    |
| 1970  | Jim Mitchell   | 44    | 650   | 148   | 51   | 6    |
| 1971  | Art Malone   | 34    | 380   | 11.2  | + 46 | 2    |
| 1972  | Art Malone   |       | 585   | 11.7  | +57  | 2    |
|       | fire Manage  |       |       |       |      |      |
| 1973  | Jim Mitchell<br>Ken Burrow   | 32    | 420   | 13.1  | 50   | 0    |
| 1974  | Ken Burrow   | 34    | 545   | 16.0  | 48   | 1    |
| 1975  | Alfred Jenkins   |       | 767   | 20.2  | 68   | 6    |
| 1976  | Alfred Jenkins.  |       | 710   | 17.3  | 34   | 6    |
| 1977  | Alfred Jenkins   | 39    | 677   | 17.4  | 73   | 4    |
| 1978  | Wallace Francis  | 45    | 695   | 15.4  | 54   | 3    |
| 1978  | Billy Ryckman  |       | 679   | 15.1  | 59   | 2    |
| 1979  | Wallace Francis  | 7.4   | 1013  | 13.7  | 42   | 6    |
|       |  |       | ,     | 3-13  |      | - 44 |

# INTERCEPTIONS

|      |                        | INTERCE | PTIONS  |        |      |       |
|------|------------------------|---------|---------|--------|------|-------|
| Year | Player                 | No.     | Yards   | Avg.   | LG   | TD    |
| 1966 | Jerry Richardson       |         | 68      | 13.6   | 20   | 0     |
| 1967 | Ken Reaves             | 7       | 153     | 21.9   | 42   | 0     |
| 1968 | Jim Burson             |         | 100     | 25.0   | + 73 | 1     |
| 1969 | Rudy Redmond           |         | 50      | 10.0   | 32   | 0     |
| 1970 | Ken Reaves             |         | 44      | 7.3    | 28   | 0     |
| 1971 | Ken Reaves             |         | 43      | 7.2    | 31   | 0     |
| 1972 |                        |         | 10      | 2.0    | 8    | 0     |
| 1973 | Tom Hayes<br>Ray Brown | - 6     | 99      | 16.5   | 24   | 0     |
|      |                        |         | 164     | 20.5   | + 59 | 1     |
| 1974 | Ray Brown              |         | 163     | W-0.00 | + 87 |       |
| 1975 | Rolland Lawrence       |         | 43      | 7.2    | 22   | 0     |
| 1976 | Rolland Lawrence.      |         |         |        |      |       |
| 1977 | Rolland Lawrence       |         | 138     | 19.7   | 36   | 0     |
| 1978 | Rolland Lawrence       | . 6     | 76      | 12.7   | 44   | 0     |
| 1979 | Rolland Lawrence       | - 6     | 120     | 20.0   | 38   | 0     |
|      |                        | PUNT    | ING     |        |      |       |
| Year | Player                 | No.     | Yards   | Avg.   | LG   | Blkd. |
|      |                        |         | 2968    | 40.7   |      |       |
| 1966 | Billy Lothridge        | . 73    | 777.7   |        | 60   | 0     |
| 1967 | Billy Lothridge        |         | 3801    | 43.7   | 62   | 0     |
| 1968 | Billy Lothridge        |         | 3324    | 44.3   | 70   | 0     |
| 1969 | Billy Lothridge        |         | 2846    | 41.2   | 57   | 0     |
| 1970 | Billy Lothridge        |         | 2944    | 38.7   | 59   | 0     |
| 1971 | Billy Lothridge        | - 44    | 1639    | 37.3   | 58   | 1     |
| 1972 | John James             | . 61    | 2609    | 42.B   | 59   | 0     |
| 1973 | John James             | 63      | 2682    | 42,6   | 72   | 0     |
| 1974 | John James             | 96      | 3891    | 40.5   | 61   | 1     |
| 1975 | John James             | - 89    | 3696    | 41.5   | 75   | 0     |
| 1976 | John James             | 101     | 4253    | 42.1   | 67   | 0     |
| 1977 | John James             | 105     | 4349    | 41.4   | 61   | 0     |
| 1978 | John James             |         | 4227    | 38.8   | 57   | 1     |
| 1979 | John James             |         | 3269    | 39.7   | 62   | 1     |
|      |                        | PUNTRE  | TURNS   |        |      |       |
|      |                        |         |         |        | 0.07 |       |
| Year | Player                 | No.     | Yards   | Avg.   | LG   | TO    |
| 1966 | Ron Smith              |         | 80      | 7.3    | 23   | 0     |
| 1967 | Ron Smith              |         | 92      | 4.6    | 26   | 0     |
| 1968 | Jim Burson             |         | 56      | 5.1    | 17   | 0     |
| 1969 | John Mallory           | 13      | 42      | 3.2    | 15   | 0     |
| 1970 | John Mallory           | 17      | 203     | 11.9   | +75  | 1     |
| 1971 | Willie Belton          | 30      | 163     | 5.4    | 32   | O     |
| 1972 | Willie Belton          | _ 17    | 110     | 6.5    | 34   | 0     |
| 1973 | Ray Brown              | 40      | 360     | 9.0    | 57   | 0     |
| 1974 | Al Dodd                |         | 344     | 12,7   | 57   | 0     |
| 1975 | Mack Herron            |         | 94      | 9.4    | 24   | 0     |
| 1976 | Rolland Lawrence       | 54      | 376     | 7.0    | 24   | 0     |
| 1977 | Rolland Lawrence       |         | 352     | 6.9    | 37   | 0     |
| 1978 | Billy Ryckman          |         | 227     | 8.1    | 38   | 0     |
| 1979 | Dennis Pearson         | 12      | 115     | 9.6    | 50   | 0     |
|      |                        | KICKOFF | PETHONS |        |      |       |
| Year | Player No.             | Yards   | Avg.    | LG     | TD   |       |
| 1966 |                        | 1013    | 23.6    | 80     | .0   |       |
|      | Ron Smith 43           | 976     | 25.0    |        |      |       |
| 1967 | Ron Smith              |         |         | + 99   | 1    |       |
| 1968 | Jim Butler 37          | 799     | 21.6    | 42     | 0    |       |
| 1969 | Charlie Bryant. 21     | 407     | 19.4    | 39     | .0   |       |
| 1970 | Jim Butter 14          | 284     | 20.3    | 29     | 0    |       |
| 1971 | Willie Belton 28       | 706     | 25.2    | 58     | 0    |       |
| 1972 | Dave Hampton 25        | 535     | 21.0    | 52     | .0   |       |
| 1973 | Joe Washington 20      | 432     | 21.6    | 30     | O    |       |
| 1974 | Gerald Tinker          | 704     | 24.3    | 59     | D    |       |
| 1975 | Gerald Tinker 13       | 307     | 23.6    | 33     | 0    |       |
| 1976 | Rolland Lawrence 21    | 521     | 24.8    | 36     | D    |       |
| 1977 | Karl Farmer            | 466     | 20.3    | 30     | 0    |       |
| 1978 | Dennis Pearson         | 662     | 26 7    | 100    | 1    |       |
| 1979 | Dennis Pearson         | 577     | 19.2    | 29     | 0    |       |
|      |                        |         |         |        |      |       |

# Falcons Statistical History Greatest Falcon Performances

# RUSHING YARDAGE

167-William Andrews vs. New Orleans, Sept. 2, 1979, 30 attempts 161-Dave Hampton vs. Los Angeles, Oct. 1, 1972, 29 attempts (AS) 135-Dave Hampton vs. St. Louis, Sept. 21, 1975, 23 attempts 131-William Andrews vs. San Diego, Dec. 2, 1979, 21 attempts 129—Haskel Stanback vs. New Orleans, Dec. 18, 1977, 22 attempts (AS) 127-Jim Butler vs. San Francisco, Oct. 4, 1970, 17 attempts (AS) 123-Woody Thompson vs. New Orleans, Nov. 20, 1977, 24 attempts 121-William Andrews vs. Philadelphia, Sept. 10, 1979, 24 attempts 117-Junior Coffey vs. Cleveland, Oct. 30, 1966, 17 attempts (AS) 114—Jim Butler vs. New Orleans, Oct. 24, 1971, 20 attempts (AS) 112-Haskel Stanback vs. Tampa Bay, Sept. 24, 1978, 23 attempts 107-Sonny Collins vs. San Francisco, Nov. 14, 1976, 31 attempts (AS) 106-Dave Hampton vs. Denver, Nov. 23, 1975, 26 attempts (AS) 104-Bubba Bean vs. Los Angeles, Nov. 19, 1979, 17 attempts 103-Art Malone vs. Los Angeles, Oct. 1, 1972, 18 attempts (AS)

# 101 - Dave Hampton vs. New Orleans, Oct. 5, 1975, 25 attempts (AS) PASSING YARDAGE

100-Sonny Collins vs. Seattle, Nov. 7, 1976, 17 attempts

326-Steve Bartkowski vs. Denver, Sept. 16, 1979, 20 of 29 (AS) 312—Steve Bartkowski vs. New Orleans, Sept. 2, 1979, 22 of 38 309-Bob Berry vs. Detroit, Oct. 3, 1971, 13 of 23 305-Steve Bartkowski vs. San Francisco, Dec. 14, 1975, 19 of 37 (AS) 302-Bob Berry vs. Green Bay, Sept. 27, 1970, 28 of 44 301-Bob Berry vs. Los Angeles, Sept. 26, 1971, 15 of 22 282-Bob Berry vs. Pittsburgh, Nov. 3, 1968, 15 of 26 (AS) 281—Steve Bartkowski vs. Washington, Dec. 7, 1975, 14 of 26 (AS) 269—Bob Berry vs. New Orleans, Dec. 19, 1971, 18 of 27 269—Scott Hunter vs. Washington, Sept. 25, 1977, 16 of 33 266-Steve Bartkowski vs. New Orleans, Nov. 26, 1978, 23 of 43 (AS) 263-Randy Johnson vs. San Francisco, Dec. 10, 1967, 14 of 34 (AS) 260 - Steve Bartkowski vs. Oakland, Oct. 14, 1979, 20 of 35 257 - Steve Bartkowski vs. St. Louis, Dec. 19, 1978, 16 of 32 256—Steve Bartkowski vs. San Francisco, Oct. 22, 1978, 15 of 20

# RECEIVING YARDAGE

190-Ken Burrow vs. Detroit. Oct. 3, 1971, 6 receptions 190-Ken Burrow vs. New Orleans, Dec. 19, 1971, 8 receptions 153-Wallace Francis vs. New York Giants, Oct. 1, 1978, 7 receptions 152-Alfred Jenkins, vs. Washington, Sept. 25, 1977, 7 receptions 147 - Alfred Jenkins vs. San Francisco, Dec. 14, 1975, 7 receptions (AS) 144 - Alex Hawkins vs. Philadelphia, Sept. 18, 1966, 9 receptions 143-Jim Mitchell vs. Los Angeles, Sept. 26, 1971, 4 receptions 138 - Wallace Francis vs. Denver, Sept. 16, 1979, 8 receptions (AS) 129-Alfred Jenkins vs. Denver, Sept. 16, 1979, 5 receptions (AS) 124-Alfred Jenkins vs. New Orleans, Sept. 2, 1979, 6 receptions 120-Wes Chesson vs. Los Angeles, Nov. 5, 1972, 7 receptions 120-Paul Flatley vs. Philadelphia, Dec. 14, 1969, 4 receptions 113-Alfred Jackson vs. San Francisco, Oct. 22, 1978, 4 receptions 113-Paul Flatley vs. Los Angeles, Sept. 28, 1969, 6 receptions

110—Paul Gipson vs. Los Angeles, Nov. 22, 1970, 5 receptions (AS)
110—Lynn Cain vs. Oakland, Oct. 14, 1979, 6 receptions
109—Jim Mitchell vs. Los Angeles, Dec. 1, 1974, 7 receptions (AS)
108—Wallace Francis vs. Los Angles, Dec. 9, 1979, 10 receptions (AS)
108—Billy Ryckman vs. Chicago, Nov. 19, 1978, 8 receptions
106—Alfred Jenkins vs. Oakland, Nov. 30, 1975, 4 receptions
106—Alfred Jenkins vs. Denver, Nov. 23, 1975, 6 receptions (AS)
105—Alfred Jenkins vs. N.Y. Giants, Nov. 11, 1979, 6 receptions
105—Harmon Wages vs. New Orleans, Dec. 7, 1969, 3 receptions
102—Alfred Jenkins vs. Houston, Nov. 28, 1976, 5 receptions
102—Alfred Jackson vs. St. Louis, Dec. 17, 1978, 5 receptions
101—Paul Flatley vs. Baltimore, Oct. 5, 1969, 3 receptions
101—Alfred Jenkins vs. Green Bay, Dec. 12, 1976, 6 receptions

# **Longest Falcon Plays**

LONG RUNS FROM SCRIMMAGE (50 yards or more) t66-Harmon Wages vs. New Orleans, Dec. 7, 1969 (AS) 65-Ernie Wheelwright vs. Los Angeles, Sept. 11, 1966 (AS) t60-Jim Butler vs. Detroit, Dec. 8, 1968 (AS) t60-Bubba Bean vs. Tampa Bay, Nov. 4, 1979 (AS) 56-Dave Hampton vs. Los Angeles, Oct. 1, 1972 (AS) t55-Haskel Stanback vs. Detroit, Sept. 23, 1979 LONG PASS COMPLETIONS (75 yards or more) t88-Bob Berry to Harmon Wages vs. New Orleans, Dec. 7, 1969 (AS) 84-Bob Berry to Ken Burrow vs. New Orleans, Dec. 19, 1971 t82-Randy Johnson to Ray Ogden vs. San Francisco, Dec. 10, 1967 (AS) t75—Tom Moore to Tommy McDonald vs. Baltimore, Nov. 12, 1967 (AS) LONG PUNTS (60 yards or more) 75—John James vs. Oakland, Nov. 30, 1975 72-John James vs. New Orleans, Sept. 16, 1973 70-Billy Lothridge vs. Cleveland, Oct. 27, 1968 67—John James vs. New Orleans, Oct. 31, 1976 (AS)

62-John James vs. Los Angeles, Sept. 12, 1976 (AS) 62-John James vs. Los Angeles, Dec. 4, 1976 62-Billy Lothridge vs. Baltimore, Sept. 17, 1967 62-Billy Lothridge vs. Green Bay, Oct. 6, 1968 (AS) LONG FIELD GOALS (45 yards or more) 52-Nick Mike-Mayer vs. San Francisco, Oct. 28, 1973 49-Nick Mike-Mayer vs. Minnesota, Nov. 19, 1973 (AS) 49-Kenny Vinyard vs. New Orleans, Oct. 25, 1971 (AS) 48-Tim Mazzetti vs. Green Bay, Oct. 7, 1979 (AS) 48-Nick Mike-Mayer vs. Detroit, Oct. 1, 1973 48-Wade Traynham vs. Baltimore, Sept. 17, 1967 47-Nick Mike-Mayer vs. New Orleans, Oct. 20, 1974 (AS) 47-Nick Mike-Mayer vs. Green Bay, Dec. 15, 1974 (AS) 47—Lou Kirouac vs. Washington, Oct. 9, 1966 47-Lou Kirouac vs. St. Louis, Dec. 11, 1966 (AS) 46-Nick Mike-Mayer vs. San Francisco, Oct. 7, 1973 (AS) 46-Nick Mike-Mayer vs. Philadelphia, Oct. 3, 1976 (AS) 45-Nick Mike-Mayer vs. Philadelphia, Nov. 11, 1973 45-Wade Traynham vs. Los Angeles, Dec. 3, 1967 45-Nick Mike-Mayer vs. Chicago, Sept. 26, 1976

LONG INTERCEPTION RETURNS (60 yards or more) t90 - Ken Reaves vs. Los Angeles, Oct. 20, 1968 t87-Rolland Lawrence vs. Oakland, Nov. 30, 1975 81-Rolland Lawrence vs. San Diego, Oct. 21, 1973 t77-Lee Calland vs. Baltimore, Sept. 17, 1967 t73-Jimmy Burson vs. San Francisco, Dec. 15, 1968 (AS) t72-Rick Byas vs. New Orleans, Nov. 20, 1977 t65-Tom Hayes vs. New Orleans, Sept. 16, 1973 t62-Bob Riggle vs. Minnesota, Dec. 4, 1966 LONG PUNT RETURNS (50 yards or more) 177-Tom McCauley vs. New Orleans, Oct. 25, 1970 (AS) t75-John Mallory vs. Minnesota, Dec. 20, 1970 (AS) t72—Gerald Tinker vs. New Orleans, Sept. 29, 1974 60-Dennis Pearson vs. Detroit, Sept. 23, 1979 57-Ray Brown vs. Philadelphia, Nov. 11, 1973 57-Al Dodd vs. Chicago, Oct. 13, 1974 (AS) LONG KICKOFF RETURNS (50 yards or more) t100-Dennis Pearson, vs. St. Louis, Dec. 17, 1978 t99-Ron Smith vs. Baltimore, Sept. 17, 1967 82-Jim Butler vs. Green Bay, Nov. 22, 1971 (AS) 80-Ron Smith vs. Chicago, Nov. 27, 1966 61-Jim Butler vs. Washington, Nov. 23, 1969 59—Gerald Tinker vs. San Francisco, Sept. 22, 1974 (AS) 58-Willie Belton vs. Cleveland, Oct. 31, 1971 LONG FUMBLE RETURNS (50 yards or more) t74-Jim Weatherford vs. San Francisco, Oct. 19, 1969 t60-Tom Hayes vs. Oakland, Dec. 5, 1971 (AS) t50-Jim Mitchell vs. New Orleans, Oct. 5, 1975 (AS)

# Single Game Individual Records

| Most Points                                   | Lynn Cain vs. Oakland, 10/14/79<br>Dan Reeves, Dallas, 11/5/67 (4 TD)<br>Roy Jefferson, Pittsburgh, 11/3/68<br>(4 TD) (AS) |
|---|--|
| Most Touchdowns                               | Lynn Cain vs. Oakland, 10/14/79<br>Dan Reeves, Dallas, 11/5/67 (4 TD)<br>Roy Jefferson, Pittsburgh, 11/3/68<br>(4 TD) (AS) |
| Most Points After Touchdown                   |  |
| Attempted8                                    | Nick Mike-Mayer vs. New Orleans<br>9/16/73   |
| vs. Falcons                                   | Don Chandler, Green Bay, 10/23/66<br>Tom Dempsey, Los Angeles, 12/4/76   |
| Most Points After Touchdown 8                 | Nick Mike-Mayer vs. New Orleans<br>9/16/73   |
| vs. Falcons                                   | Don Chandler, Green Bay, 10/23/66  |
| vs. Falcons 8<br>Most Field Goals Attempted 5 | Nick Mike-Mayer vs. Los Angeles<br>11/4/73 (AS)  |
| 5.  | Nick Mike-Mayer vs. Chicago<br>9/26/76   |

| 5  | Nick Mike-Mayer vs. Chicago<br>10/23/77                                   |
|--|---|
| 5  |   |
| vs. Falcons 7                            | Jim Bakken, St. Louis, 12/11/66 (AS)                                      |
| 7  | Jim Bakken, St. Louis, 12/9/73 (AS)                                       |
| Most Field Goals 5                       | Nick Mike-Mayer vs. Los Angeles<br>11/4/73 (AS)                           |
| 5  | Tim Mazzetti vs. Los Angeles<br>10/30/78                                  |
| vs. Falcons 7                            | Jim Bakken, St. Louis 12/9/73 (AS)  |
| RUS                                      | HING  |
| Most Touchdowns Rushing 2                | 17 Times. Last time Haskel<br>Stanback vs. San Francisco<br>12/16/79 (AS) |
| vs. Falcons                              | Don Nottingham, Miami, 11/3/74  |
| 3  | Chuck Foreman, Minnesota, 11/9/75   |
| 3  | Lawrence McCutcheon,<br>Los Angeles, 12/4/76                              |
| 3  | Mark Van Eeghen, Oakland, 10/14/79  |
| Most Attempts31                          | Sonny Collins vs. San Francisco   |
|  | 11/14/76 (107 yds) (AS)   |
| vs. Falcons                              | Lydell Mitchell, Baltimore,<br>11/17/74 (151 yds)                         |
| Most Yards Gained 167                    | William Andrews vs. New Orleans<br>9/2/79 (30 att)                        |
| vs. Falcons                              | Greg Pruitt, Cleveland, 10/17/76<br>(26 att) (AS)                         |
| Highest Average Gain 9.10                | Art Malone vs. San Francisco<br>12/10/72 (10-91)                          |
| vs. Falcons                              | Delvin Williams, San Francisco,<br>12/14/75 (10-104) (AS)                 |
| PAS                                      | SING  |
| Most Passes Attempted 44                 | Bob Berry vs. Green Bay 9/27/70 (28 comp)                                 |
| vs. Falcons 53                           | Steve DeBerg vs. San Francisco<br>12/16/79 (29 comp) (AS)                 |
| Most Passes Completed 28                 | Bob Berry vs. Green Bay,<br>9/27/70 (44 Att)                              |
| vs. Falcons 29                           | Steve DeBerg vs. San Francisco<br>12/16/79 (53 Att) (AS)                  |
| Highest Pass Percentage                  |   |
| Highest Pass Percentage<br>(20 Att.)76.2 | Bob Berry vs. San Francisco 9/19/71<br>(21-16) (AS)                       |
| 76.2                                     | Bob Berry vs. Green Bay 11/22/71<br>(21-16) (AS)                          |
| vs. Falcons                              | John Unitas, Baltimore 11/12/67<br>(20-17) (AS)                           |
| 85.0                                     | John Brodie, San Francisco 9/29/70  |
| Most Yards Gained326                     | Steve Bartkowski vs. Denver<br>9/16/79 (29-20) (AS)                       |
| vs. Falcons 401                          | John Unitas, Baltimore,<br>9/17/67 (32-22)                                |
|  |   |

| Most Touchdown Passes 4              | Randy Johnson vs. Chicago<br>11/16/69 (AS)  |
|--------------------------------------|---|
| vs. Falcons                          | Frank Ryan, Cleveland, 1966 (AS)<br>John Unitas, Baltimore,<br>11/12/67 (AS)                    |
| Most Passes Had Intercepted 5        | Ken Stabler, Oakland, 11/30/75 (AS)<br>Kim McQuilken vs. Minnesota<br>11/9/75                   |
| vs. Falcons 5 5                      | Bob Berry, Minnesota 12/4/66<br>Archie Manning, New Orleans,<br>9/16/73                         |
| RECE                                 | IVING   |
| Most Yards Gained                    | Ken Burrow vs. Detroit 10/3/71 (6)<br>Ken Burrow vs. New Orleans<br>12/19/71 (8)                |
| vs. Falcons 205                      | Wes Chandler vs. New Orleans<br>9/2/79 (6)  |
| Most Touchdown Passes 2              | 19 Times. Last time, Wallace<br>Francis vs. San Diego 12/2/79                                   |
| vs. Falcons4                         | Roy Jefferson, Pittsburgh,<br>11/3/68 (AS)  |
| Most Pass Receptions 10              | Wallace Francis vs. Los Angeles<br>12/9/79 (108 yds) (AS)<br>Dick Witcher, San Francisco        |
| vs. Falcons                          | Dick Witcher, San Francisco<br>12/10/67 (186 yds) (AS)<br>Roy Jefferson, Pittsburgh 11/3/68     |
| 11                                   | (199 VdS) (AS)  |
| 31                                   | Alvin Maxson, New Orleans 10/5/75<br>(71 yds) (AS)  |
| INTERCE                              | EPTIONS   |
| Most Interceptions 2                 | 26 Times. Last time, Rolland<br>Lawrence vs. L.A., 10/30/78                                     |
| Most Yards Gained Interceptions 90   | Ken Reaves vs. Los Angeles  |
| Most Touchdown Interceptions 1       | 10/20/68 (1 Int)<br>16 times. Last time, Robert<br>Pennywell vs. San Francisco<br>12/16/79 (AS) |
| PUNTING AND                          | PUNT RETURNS  |
| Most Punts11                         | John James vs. Washington<br>12/10/78 (AS)  |
| vs. Falcons                          | Eight Times: Last Time,<br>Mike Bragg, Washington, 12/10/78<br>(AS)                             |
| Highest Punting Average<br>(4 punts) | Billy Lothridge vs. Baltimore   |
| 27.6                                 | 9/17/67) (4)  |
| vs. Falcons 50.8                     | Dave Chapple, Los Angeles,<br>11/4/73 (5)   |

| Most Punt Returns8              | Rolland Lawrence vs. San Francisco<br>10/9/77  |
|---------------------------------|--|
| vs. Falcons 9                   | Ralph McGill, San Francisco,<br>10/29/72 (AS)  |
| Most Fair Catches 3             | Dennis Pearson vs. Detroit 9/23/79<br>Billy Ryckman vs. Los Angeles<br>10/30/78 (AS) |
| 3<br>3                          | Billy Ryckman vs. Chicago 11/19/78<br>Jimmy Burson vs. Los Angeles<br>10/20/68       |
| 3                               | Jimmy Burson vs. San Francisco<br>12/15/68 (AS)                                      |
| 3 3                             | Ray Brown vs. Houston 12/3/72 (AS)<br>Ray Brown vs. New Orleans 12/16/73<br>(AS)     |
| Most Yards Gained Punt          | 7-1-1  |
| Returns                         | Al Dodd vs. Chicago 10/13/74 (6 ret)   |
| vs. Falcons 109                 | Ralph McGill, San Francisco<br>10/29/72 (AS)   |
| Highest Average (3 returns)26.0 | Ray Brown vs. Philadelphia<br>11/11/73 (4)   |
| vs. Falcons 24.33               | Chuck Latourette, St. Louis,<br>11/24/68   |
| Most Punt Returns for           |  |
| Touchdowns1                     | Tom McCauley vs. New Orleans<br>10/25/70 (AS)  |
| 1                               | John Mallory vs. Minnesota<br>12/20/70 (AS)  |
| 1                               | Gerald Tinker vs. New Orleans<br>9/29/74   |
| vs. Falcons                     | Donny Anderson, Green Bay,<br>10/23/66   |
| 1                               | Manfred Moore, San Francisco,<br>11/24/74  |
| Most Kickoff Returns            | Ron Smith vs. Green Bay 10/23/66   |
| 7                               | Ron Smith vs. Baltimore 11/12/67<br>(AS)   |
| Toom Cin                        | ala Cama   |

# Team Single Game

| Fewest Points 0              | 13 Times, Last time vs. Buffalo,<br>October 16, 1977 (3-0)      |
|------------------------------|---|
| vs. Falcons                  | 5 Times. Last time vs. Detroit,<br>October 15, 1978 (14-0) (AS) |
| Most Points                  | vs. New Orleans, Sept. 16, 1973<br>Los Angeles, Dec. 4, 1976    |
| Most Points, Both Teams 90   | Atlanta (33) vs. Pittsburgh (57),<br>Dec. 18, 1966 (AS)         |
| Fewest Points, Both Teams 3  | Atlanta (0) vs. Buffalo (3),<br>Oct. 16, 1977 (3-0)             |
| Largest Margin of Victory 55 | vs. New Orleans,<br>Sept. 16, 1973 (62-7)                       |
| vs. Falcons 59               | vs. Los Angeles, Dec. 4, 1976 (59-0)                            |

| Smallest Point Margin in Victory 1   | vs. Minnesota,   |
|--|--|
| Commence of Commence and Commen | Oct. 29, 1967 (21-20) (AS)   |
| 1  | vs. San Francisco,   |
| 4  | Oct. 4, 1970 (21-20) (AS)  |
| vs. Falcons  | vs. Green Bay, Oct. 22, 1972 (10-9)<br>New England, Sept. 24, 1972 (21-20) |
| vs. raicons.   | Philadelphia, Oct. 3, 1976<br>(14-13) (AS)                                 |
| 1  | New Orleans, Nov. 20, 1977 (21-20)   |
| 1  | Detroit, Sept. 23, 1979 (24-23)  |
| Most Points, First Half 31   | vs. Chicago, Sept. 17, 1972  |
| Most Points, Second Half38   | vs. New Orleans, Sept. 16, 1973  |
| Most Points, One Quarter 24  | vs. Chicago, Sept. 17, 1972  |
| 24   | vs New Orleans, Sept. 16, 1973   |
| 24   | vs. Philadelphia, Nov. 11, 1973  |
| vs. Falcons  | Minnesota, Sept. 14, 1968  |
| Most Points, Both Teams, One   | Atlanta (20) us New Orleans (21)   |
| Quarter 41   | Atlanta (20) vs. New Orleans (21),<br>Sept. 2, 1979 (2Q)                   |
| Most Points, Each Quarter 1st: 14  | 4 Times. Last time vs.   |
|  | Cleveland, Oct. 31, 1971   |
| 2nd: 24  | vs. New Orleans Sept. 16, 1973   |
| 3rd: 21  | vs. New Orleans, Sept. 16, 1973  |
| 21   | vs. Chicago, Oct. 14, 1973 (AS)  |
| 4th: 24  | vs. Philadelphia, Nov. 11, 1973  |
| vs. Falcons  | Philadelphia, Oct. 8, 1967 (AS)  |
| 2nd: 28<br>2nd: 28   | Minnesota, Sept. 14, 1968  |
| 3rd: 21  | St. Louis, Dec. 17, 1978<br>Pittsburgh, Dec. 18, 1966 (AS)                 |
| 21   | Green Bay, Oct. 6, 1968 (AS)   |
| 21   | Miami, Nov. 3, 1974  |
| 4th: 24  | Los Angeles, Nov. 19, 1967 (AS)  |
| Most Points, Both Teams,   | accommendation (all the  |
| Each Quarter 1st: 34   | Atlanta (13) vs. Oakland (21),<br>Nov. 30, 1975                            |
| 2nd: 41  | Atlanta (20) vs. New Orleans (21),   |
| 2-d. 25  | Sept. 2, 1979  |
| 3rd: 35  | Atlanta (14) vs. Pittsburgh (21),<br>Dec. 18, 1966 (AS)                    |
| 4th: 31  | Atlanta (24) vs. Philadelphia (7),<br>Nov. 11, 1973                        |
| Most Touchdowns8   | vs. New Orleans, Sept. 16, 1973  |
| vs. Falcons8   | Green Bay, Oct. 23, 1966   |
| 0  | Los Angeles, Dec. 4, 1976  |
| Most Touchdowns, Both Teams . 12   | Atlanta (5) vs. Pittsburgh (7),<br>Dec. 18, 1966 (AS)                      |
| Most PATS  | vs. New Orleans, Sept. 16, 1973  |
| vs. Falcons 8  | Green Bay, Oct. 23, 1966   |
| Most PATS, Both Teams 10   | Atlanta (6) vs. Chicago (4),   |
|  | Nov. 16, 1969 (AS)   |
| 10   | Atlanta (5) vs. Detroit (5),<br>Oct. 3, 1971                               |
| Most FGs Attempted   | vs. San Francisco, Oct. 7, 1973 (AS)                                       |
| vs. Falcons  | St. Louis, Dec. 11, 1966 (AS)<br>St. Louis, Dec. 9, 1973 (AS)              |
|  | 211 222 101 2 40 10 10 10 (LIO)  |

| Most FGs Attempted, Both<br>Teams           | Atlanta (3) vs. St. Louis (7),   |
|---|--|
| 10ams                                       | Dec. 11, 1966 (AS)   |
| Most FGs                                    | vs. Los Angeles, Nov. 4, 1973 (AS)<br>vs. Los Angeles, Oct. 30, 1978                 |
| vs. Falcons 6                               | St. Louis, Dec. 9, 1973 (AS)   |
| Most FGs, Both Teams                        | Atlanta (5) vs. Los Angeles (2),<br>Nov. 4, 1973 (AS)                                |
| FIRST                                       | oowns  |
| Most First Downs                            | vs. New Orleans, Sept. 2, 1979   |
| vs. Falcons                                 | Oakland, Nov. 30, 1975   |
| Fewest First Downs                          | vs. Los Angeles, Sept. 23, 1973  |
| vs. Falcons                                 | Green Bay, Nov. 22, 1971 (AS)<br>Atlanta (35) vs. New Orleans (24),<br>Sept. 2, 1979 |
| Fewest First Downs, Both Teams 14           | Atlanta (5) vs. Minnesota (9),<br>Dec. 21, 1969 (AS)                                 |
| Most First Downs, Rushing 19                | vs. New Orleans, Oct. 24, 1971 (AS)  |
| vs. Falcons 19                              | Oakland, Nov. 30, 1975   |
| 19  | Los Angeles, Dec. 4, 1976  |
| Fewest First Downs, Rushing 0               | vs. Los Angeles, Dec. 1, 1974 (AS)   |
| vs. Falcons 1                               | Los Angeles, Sept. 18, 1977 (AS)   |
| Most First Downs, Passing 17<br>vs. Falcons | New Orleans, Sept. 2, 1979<br>Washington, Dec. 7, 1975 (AS)                          |
| Fewest First Downs, Passing0                | vs. Los Angeles, Sept. 23, 1973  |
| vs. Falcons1                                | New Orleans, Oct. 15, 1972   |
|   | St. Louis, Dec. 9, 1973  |
| Most First Downs, Penalty 4                 | 9 Times, Last time vs.<br>Oakland, Oct. 14, 1979                                     |
| vs. Falcons 6                               | San Francisco, Dec. 6, 1970<br>New York Giants, Nov. 11, 1979                        |
| NEW YARD                                    | DS GAINED  |
| Most Yards Gained 552                       | vs. New Orleans,   |
|   | Sept. 2, 1979 (257-R, 295-P)   |
| vs. Falcons 595                             | Baltimore, Nov. 12, 1967<br>(169-R, 426-P) (AS)                                      |
| Fewest Yards Gained 44                      | vs. San Francisco, Oct. 23, 1976<br>(83-R, —39-P)                                    |
| vs. Falcons                                 | Tampa Bay, Nov. 27, 1977<br>(62-R, 16-P)   |
| Most Yards Gained, Both<br>Teams            | Atlanta (EES) un Nous Oules es   |
|   | Atlanta (552) vs. New Orleans<br>(509), Sept. 2, 1979                                |
| Fewest Yards, Gained,<br>Both Teams         | Atlanta (155) vs. San Francisco (97)<br>Nov. 6, 1977 (AS)                            |
| RUSI  | HING   |
| Most Attempts58                             | vs. Tampa Bay, Nov. 27, 1977   |
| vs. Falcons                                 | Minnesota, Nov. 9, 1975  |
| Fewest Rushing Attempts 14                  | vs. Dallas, Nov. 5, 1967   |
| vs. Falcons 15                              | New Orleans, Oct. 24, 1971 (AS)  |

| Most Rushing Attempts,                 |   |
|--|---|
| Both Teams105                          | Atlanta (43) vs. Oakland (62),<br>Nov. 30, 1975                     |
| Fewest Rushing Attempts,               |   |
| Both Teams49                           | Atlanta (18) vs. Denver (31),<br>Oct. 18, 1970                      |
| Most Yards Gained                      | vs. Los Angeles, Oct. 1, 1972 (AS)                                  |
| vs. Falcons                            | Chicago, Nov. 27, 1966<br>vs. Los Angeles, Dec. 1, 1974 (AS)        |
| Fewest Yards Gained 19                 | New Orleans, Oct. 24, 1971 (AS)                                     |
| vs. Falcons                            | New Orleans, Oct. 24, 1971 (AS)                                     |
| Both Teams                             | Atlanta (150) vs. Oakland (286),                                    |
| Dom reams                              | Nov. 30, 1975   |
| Fewest Yards Gained,                   | 1101.00, 1010   |
| Both Teams                             | Atlanta (56) vs. Baltimore (108),<br>Dec. 1, 1968                   |
| 164                                    | Atlanta (67) vs. New England (97),<br>Dec. 4, 1977                  |
| Most Touchdowns5                       | vs. San Diego, Oct. 21, 1973  |
| vs. Falcons                            | Los Angeles, Dec. 4, 1976   |
| Both Teams7                            | Atlanta (0) vs. Los Angeles (7),<br>Dec. 4, 1976                    |
| PAS                                    | SING  |
| Most Passes Attempted 44               | vs. Green Bay, Sept. 27, 1970                                       |
| Wood T asses Attempted                 | (28 comp)   |
| 44                                     | vs. New Orleans, Nov 26, 1978 (23 comp) (AS)                        |
| vs. Falcons                            | San Francisco, Dec. 16, 1979  |
| Fewest Passes Attempted 9              | vs. Chicago, Sept. 17, 1972   |
| 9                                      | vs. Chicago, Sept. 17, 1972<br>vs. Los Angeles, Oct. 1, 1972 (AS)   |
| 9                                      | vs. Los Angeles, Sept. 23, 1973                                     |
| vs. Falcons                            | Green Bay, Nov. 22, 1971 (AS)                                       |
| Both Teams                             | Atlanta (39) vs. San Francisco (49),<br>Dec. 14, 1975 (AS)          |
| Fewest Passes Attempted,               | 8.V   |
| Both Teams 21                          | Atlanta (9) vs. Chicago (12),<br>Sept. 17, 1972                     |
| Most Passes Completed 28               | vs. Green Bay, Sept. 27, 1970 (44-Att)<br>Washington, Oct. 15, 1967 |
| vs. Falcons                            | (42-Att) (AS)   |
| 29                                     | San Francisco, Dec. 16, 1979<br>(53-Att) (AS)                       |
| Most Passes Completed,                 |   |
| Both Teams 47                          | Atlanta (18) vs. Washington (29),<br>Oct. 15, 1967 (AS)             |
| 47                                     | Atlanta (18) vs. San Francisco (29),                                |
| Carlotti According to the Control      | Dec. 16, 1979 (AS)  |
| Fewest Passes Completed,<br>Both Teams | Atlanta (6) vs. Minnesota (4),                                      |
|  | Dec. 21, 1969 (AS)  |
| 10                                     | Atlanta (6) vs. Chicago (4),<br>Sept. 17, 1972                      |
|  |   |

| 10   | Atlanta (8) vs. St. Louis (2),   |
|--|--|
| Most Yards Gained  | Dec. 9, 1973 (AS)<br>vs. San Francisco,  |
| us Falsana 426   | Dec. 14, 1975 (AS)<br>Baltimore, Nov. 12, 1967 (AS)  |
| vs. Falcons  | Baitimore, Nov. 12, 1967 (AS)  |
| Both Teams   | Atlanta (291) vs. Pittsburgh (332),<br>Dec. 18, 1966 (AS)  |
| Fewest Yards Gained39<br>vs. Falcons9                                    | vs. San Francisco, Oct. 23, 1976<br>St. Louis, Dec. 9, 1973 (AS)   |
| Fewest Yards Passing,<br>Both Teams                                      | Atlanta (—39) vs. San Francisco<br>(76), Oct. 23, 1976   |
| Most Times Tackled   |  |
| Attempting Passes 11 vs. Falcons 9 Most Times Tackled Attempting Passes. | vs. St. Louis, Nov. 24, 1968<br>vs. New York Giants, Oct. 2, 1977  |
| Both Teams   | Atlanta (11) vs. St. Louis (2),<br>Nov. 24, 1968   |
| 13   | Atlanta (10) vs. Detroit (3),<br>Dec. 8, 1968  |
| Most Touchdown Passes, Game 4  | vs. Pittsburgh, Dec. 18, 1966 (AS)   |
| 4  | vs. Chicago, Nov. 16, 1969 (AS)  |
| 4  | vs. New Orleans, Dec. 7, 1969 (AS)<br>vs. New Orleans, Sept. 16, 1973  |
| 4  | vs. New Orleans, Sept. 16, 1973  |
| vs. Falcons  | Cleveland, Oct. 30, 1966 (AS)  |
| Both Teams7  | Atlanta (1) vs. Cleveland (6),   |
| Dom reams  | Oct 30 1966 (AS)   |
| 7  | Oct. 30, 1966 (AS)<br>Atlanta (3) vs. Pittsburgh (4),  |
| Most Passes Had Intercepted 6  | Nov. 3, 1968 (AS)<br>vs. Los Angeles, Oct. 1, 1972 (AS)  |
| vs. Falcons 6<br>Most Passes Had Intercepted,                            | New Orleans, Sept. 16, 1973  |
| Both Teams8  | Atlanta (3) vs. Denver (5),<br>Nov. 23, 1975 (AS)  |
| PUN'   | and the same of th |
|  |  |
| Most Punts   | vs. Washington, Dec. 10, 1978 (AS)<br>8 Times, Last Time, vs. Washington,<br>Dec. 10, 1978   |
| Fewest Punts   | vs. Detroit, Oct. 3, 1971  |
| vs. Falcons 1  | By many teams  |
| PUNT RI  |  |
| Most Punt Returns  | vs. Chicago, Oct. 13, 1974 (AS)<br>vs. San Francisco, Oct. 23, 1976  |
| vs. Falcons  | San Francisco, Oct. 29, 1972 (AS)  |
| Most Fair Catches  | Six Times  |
| vs. Falcons  | Minnesota, Nov. 28, 1971   |
| Most Yards Gained  | vs. New Orleans, Sept. 29, 1974<br>San Francisco, Nov. 24, 1974  |
|  |  |

| Most Touchdowns   | vs. New Orleans, Oct. 25, 1970 (AS)<br>vs. Minnesota, Dec. 20, 1970 (AS)<br>vs. New Orleans, Sept. 29, 1974 |
|---|---|
| vs. Falcons   | Green Bay, Oct. 23, 1966<br>San Francisco, Nov. 24, 1974  |
| KICKOFF   | RETURNS   |
| Most Returns  | vs. Pittsburgh, Dec. 18, 1966 (AS)<br>New Orleans, Sept. 16, 1973<br>San Diego, Oct. 21, 1973               |
| Most Yards Gained   | vs. Pittsburgh, Dec. 18, 1966 (AS)<br>San Diego, Oct. 21, 1973  |
| FUM   | BLES  |
| Most Fumbles  | vs. Los Angeles, Sept. 28, 1969<br>Five teams   |
| Most Fumbles Lost 5   | vs. New Orleans, Oct. 15, 1972<br>vs. New Orleans, Oct. 10, 1976  |
| PENA  | LTIES   |
| Most Penalties         17           vs. Falcons         13           Fewest Penalties         1 | vs. San Francisco, Nov. 5, 1978<br>Cleveland, Sept. 17, 1978<br>Six times. Last time vs.                    |
| vs. Falcons 0<br>Most Yards 143   | San Francisco, Oct. 21, 1979<br>Minnesota, Nov. 28, 1971<br>vs. Philadelphia, Nov. 15, 1970<br>(9 pen.)     |
| vs. Falcons   | Los Angeles, Nov. 19, 1970<br>(11 pen) (AS)   |
| Individual Sea  | ason Records  |
| sco   | RING  |
| Most Points   | Nick Mike-Mayer, 1973 (34 PATS, 26 FG)  |
| Most Touchdowns   | Eddie Ray, 1973 (9-r, 2-p)  |
| Attempted   | Tim Mazzetti, 1979<br>Nick Mike-Mayer, 1973<br>Nick Mike-Mayer, 1973<br>Nick Mike-Mayer, 1973               |
| RUSI  | HING  |
| Most Attempts   | Dave Hampton, 1973<br>William Andrews, 1979   |
| (100 Attempts)  | Art Malone, 1972 (180-798)<br>Eddie Ray, 1973   |
| PASS  | SING  |
| Most Passes Attempted 379   | Steve Bartkowski, 1979 (203<br>Completions)   |
| Most Passes Completed 203   | Steve Bartkowski, 1979 (379<br>Attempts)  |

| Highest Pass Completion Percentage (140 Attempts) 60.2 Most Yards Gained Passing 2502 Most Touchdowns Passing 17 Fewest Passes Had Intercepted   | Bob Berry, 1971 (226-136)<br>Steve Bartkowski, 1979<br>Steve Bartkowski, 1979  |
|--|--|
| (140 Attempts)   | Scott Hunter, 1977 (151 Attempts)<br>Randy Johnson, 1966<br>Randy Johnson, 1967  |
| PASS RE  | CEIVING  |
| Most Pass Receptions   | Wallace Francis, 1979 (1013 yards) Wallace Francis, 1979 (74 receptions)   |
| Highest Average Gain 22.5<br>Most Touchdown Passes 8<br>INTERC   | Ken Burrow, 1971<br>Wallace Francis, 1979<br>EPTIONS   |
| Most Interceptions   | Rolland Lawrence, 1975<br>Ray Brown, 1974<br>Tom Hayes, 1973   |
| PUN  | TING   |
| Most Punts   | John James, 1978   |
| (35 punts)   | Billy Lothridge, 1968 (75)   |
| PUNT R   | ETURNS   |
| Most Punt Returns  | Rolland Lawrence, 1976<br>Billy Ryckman, 1978<br>Rolland Lawrence, 1976<br>Gerald Tinker, 1974 (14)<br>Tom McCauley, 1970<br>John Mallory, 1970<br>Gerald Tinker, 1974   |
| The state of the s | The second secon |
| Most Kickoff Returns 43  | RETURNS<br>Ron Smith, 1966   |
| Most Yards Gained Kickoff Returns 1013   | Ron Smith, 1966 (43 Returns)   |
| Highest Average Kickoff Returns  | Dennis Pearson, 1978 (25 returns)  |
| Touchdowns 1   | Ron Smith, 1967<br>Malcolm Snider, 1969<br>Dennis Pearson, 1978  |
| Team S   | Season   |
| Most Games Won Fewest Games Won Most Games Without Defeat Most Consecutive Games Without Defeat  | 1 (1967)<br>9 (1973)   |
| Most Consecutive Victories   |  |

| Most Points Most Touchdowns Most PATs Most FGs Attempted Most FGs Most Points Allowed Fewest Points Allowed Fewest Touchdowns Allowed Most Touchdowns Allowed  | 38<br>34<br>38<br>26<br>437<br>129 | (1973)<br>(1979)<br>(1973)<br>(1973)<br>(1973)<br>(1966)<br>(1977)<br>(1977)<br>(1967)   |
|--|------------------------------------|--|
| FIRST  | DOWNS                              |  |
| Most First Downs Fewest First Downs, Rushing Fewest First Downs, Rushing Most First Downs, Passing Most First Downs, Passing Fewest First Downs, Penalty Fewest First Downs, Penalty Fewest First Downs Allowed Most First Downs Allowed Most First Downs Allowed, Rushing Fewest First Downs Allowed, Passing Most First Downs, Allowed, Passing Most First Downs, Allowed, Passing |                                    | (1979)<br>(1968, 1974)<br>(1979)<br>(1967)<br>(1979)<br>(1977)<br>(1978)<br>(1968)<br>(1977)<br>(1979)<br>(1976)<br>(1977)<br>(1979) |
| NETVAR   | DS GAINED                          |  |
| Most Yards Gained  | 4926<br>2800<br>3242               | (1979)<br>(1974)<br>(1977)<br>(1979)   |
| RUS  | SHING                              |  |
| Most Rushing Attempts Fewest Rushing Attempts Most Yards Gained Fewest Yards Gained Highest Avg. Gain Most Touchdowns Fewest Yards Allowed Most Yards Allowed Fewest Touchdowns Allowed Most Touchdowns Allowed  |                                    | (1977)<br>(1967)<br>(1979)<br>(1967)<br>(1969)<br>(1973)<br>(1970)<br>(1976)<br>(1977)<br>(1979)                                     |
| PA   | SSING                              |  |
| Most Passes Attempted  |                                    | (1979)   |
| Fewest Passes Attempted Most Passes Completed  |                                    | (1969)<br>(1979) (478-Att  |
| Fewest Passes<br>Completed   | 140                                | (1977) (297-Att  |
|  |                                    |  |

| Most Yards Gained Passing                     |   |
|---|---|
| (Net)   | (1979)  |
| Fewest Yards Gained<br>(Net)                  | (1974)  |
| Most Times Tackled Attempting Passes70        | (1968)  |
| Fewest Times Tackled Attempting Passes        | (1971)  |
| Most Touchdown Passes                         | (1969)  |
| Fewest Touchdown Passes 4 Fewest Net Yards    | (1974)  |
| Allowed                                       | (1977)<br>(1979)  |
| Most Sacks                                    | (1978)  |
| Fewest Touchdowns Allowed                     | (1971, 1977)  |
| Most Touchdowns Allowed                       | Ni Satistic   |
| Allowed                                       | (1967)  |
| INTERCEPTIONS                                 |   |
| Most Passes Intercepted                       | (1977) (Opp. att 320)   |
| Fewest Passes Intercepted                     | (1978) (Opp. att 444)<br>(1973) (22 Int.)                       |
| Most Touchdowns 2                             | (1967, 1968, 1973, 1977, 1979)                                  |
| PUNTING                                       |   |
| Most Punts                                    | (1978)  |
| Fewest Punts 60<br>Highest Punting Avg. 44.32 | (1971)<br>(1968)  |
| PUNT RETURNS                                  |   |
| Most Punt Returns 60<br>Most Fair Catches 25  | (1976)<br>(1978)  |
| Fewest Fair Catches                           | (1974)  |
| Most Yards Gained                             | (1974)<br>(1970)  |
| KICKOFF RETURNS                               | 119191  |
| Most Kickoff Returns82                        | (1966)  |
| Most Yards                                    | (1966)  |
| Highest Avg                                   | (1971)<br>(1967, 1969)  |
| FUMBLES                                       |   |
| Most Fumbles42                                | (1972, 1978)  |
| Fewest Fumbles                                | (1967)<br>(1974)  |
| Fewest Fumbles Lost                           | (1977)  |
| PENALTIES                                     |   |
| Most Penalties                                | (1978) (1083 Yards)<br>(1968) (659 Yards)<br>(1969) (601 Yards) |

| most raide i change a criticismis | 1083 | (1978) | (130 Penalties) |  |
|-----------------------------------|------|--------|-----------------|--|
| Fewest Yards Penalized            | 593  | (1973) | (65 Penalties)  |  |

| uti | ve Streaks   |
|-----|--|
| 26  | Bill Bell, 1971-72   |
| 4   | Jim Mitchell, 1975<br>Dave Hampton, 1975   |
|     |  |
| 47  | Nick Mike-Mayer, 1973-75   |
| 8   | Nick Mike-Mayer, 1973  |
| 9   | Tim Mazzetti, 1978   |
| 2   | 11 Times. Last time Dave Hampton<br>1975   |
|     | Annual Control of the |
| 10  | Randy Johnson vs. Detroit (6),<br>11/9/69; vs. Chicago (4) 11/16/69  |
| 12  | John Unitas, Baltimore,<br>11/12/67 (AS)   |
|     | Carlo Carlo Carlo  |
| 8   | Bob Berry, 1970  |
| 113 | Bob Berry, 1969  |
| 57  | Alfred Jenkins, 1975-79  |
| 0   | A Times Local flower   |
|     | 4 Times. Last time,<br>Alfred Jenkins, 1976  |
|     | K B  |
| 4   | Ken Reaves (Last 3 games 1970,<br>1st Game, 1971)  |
|     | 26<br>4<br>4<br>47<br>8<br>9<br>9<br>2<br>10<br>12<br>8<br>113   |

# Individual Career Records

| Most Points 1                | . 270  | Nick Mike-Mayer, 1973-77   |
|------------------------------|--------|--|
| 2                            | 186    | Jim Mitchell, 1969-79 (28 Pass,  |
|                              |        | 1 Run, 2 Rets)   |
| 3                            | . 156  | Haskel Stanback, 1974-77 (25 Run, 1 Pass)  |
| Most Touchdowns 1            | . 31   | Jim Mitchell, 1969-79 (1 Run, 28   |
| 6                            |        | Pass, 2 Rets)  |
| 2                            | . 26   | Haskel Stanback, 1974-79   |
|                              |        | (25 Run, 1 Pass)   |
| 3                            |        | Art Malone, 1970-74 (18 Run, 6 Pass)   |
| Most Points After Touchdown  |        |  |
| Attempted                    |        | Nick Mike-Mayer, 1973-77   |
| 2                            |        | Bill Bell, 1971-72   |
| 3                            |        | Tim Mazzetti, 1978-  |
| Most Points After            |        | Tim mazzerii, ioro   |
|                              | 100    | Nick Mike Moves 1072 77  |
| Touchdown 1                  |        | Nick Mike-Mayer, 1973-77   |
| 2                            |        |  |
| 3                            |        | Bob Etter, 1968-69   |
| Most Field Goals Attempted 1 | 104    | Nick Mike-Mayer, 1973-77   |
|                              | 51     | Bill Bell, 1971-72   |
|                              | 51     | Bob Etter, 1968-69   |
| Most Field Goals             |        | Nick Mike-Mayer, 1973-77   |
| 2                            | . 29   | Bill Bell, 1971-72   |
|                              | 26     |  |
| 3                            |        | Bob Etter, 1968-69   |
|                              | 26     | Tim Mazzetti, 1978-  |
|                              | RUS    | HING   |
| Most Attempts 1              | 885    | Dave Hampton, 1972-76  |
| most Attempts                | . 728  | Haskel Stanback, 1974-   |
|                              | 609    | Jim Butler, 1968-71  |
|                              | . 3490 | Dave Hampton 1077.76   |
| Most Yards Gained 1          | . 3490 | Dave Hampton, 1972-76  |
|                              | 2662   |  |
|                              | . 2250 | Jim Butler, 1968-71  |
| Most Games Over 100          |        | Control of the Contro |
| Yards                        | . 7    | Dave Hampton, 1972-76  |
| Highest Average Gain (100    |        | The state of the s |
| Attempts per season) 1       | . 4.0  | Art Malone, 1970-74 (532-2118)   |
|                              | . 3.9  | Dave Hampton, 1972-76  |
|                              | 0.0    | (885-3490)   |
| 2                            | . 3.8  |  |
|                              | 0.0    | (428-1612)   |
| en a company to the desired  |        | (420-1012)   |
| Most Touchdowns              |        | The following the same   |
|                              | . 25   | Haskel Stanback, 1974  |
| 2                            | . 18   | Art Malone, 1970-74  |
| 3                            | . 17   | Dave Hampton, 1972-76  |
|                              |        |  |

# PASSING

|  | PAS          | SING  |
|--|--------------|---|
|  | 1279<br>1049 | Steve Bartkowski, 1975- (626 comp)<br>Bob Berry, 1968-72 (598 |
| 3.   | 904          | completions)<br>Randy Johnson, 1966-70 (435                   |
| with an army by the state of th | 1000         | completions)  |
| Most Passes Completed 1.   | 626          | Steve Bartkowski, 1975- (1279 attempts)                       |
| 2.   |              | Bob Berry, 1968-72 (1049 attempts)                            |
| 3.   | 435          | Randy Johnson, 1966-70 (904 attempts)                         |
| Highest Passing Percentage   |              | arrow proj  |
| (140 Attempts per season) 1.   | 57.0         | Bob Berry, 1968-72 (1049-598)                                 |
| 2.   | 49.7         | Steve Bartkowski, 1975-(1259-626)                             |
| 3.   |              | Bob Lee, 1973-74 (402-198)                                    |
|  | 8489         | Bob Berry, 1968-72  |
|  | 8126         | Steve Bartkowski, 1975-                                       |
|  | 5538         | Randy Johnson, 1966-70  |
| Most Games 300 Yards or  | 2            | Stone Barthamaki 1075   |
| More Passing   |              | Steve Bartkowski, 1975-                                       |
|  |              | Bob Berry, 1968-72  |
| Most Touchdown Passes 1.   |              | Bob Berry, 1968-72<br>Steve Bartkowski 1975-                  |
| 3  | 34           |   |
| Fewest Passes had Intercepte   | 0.           | Randy Johnson, 1966-70  |
| (140 Attempts per season) 1.   |              | Bob Lee, 1973-74 (402 attempts)                               |
| 2.   |              | Bob Berry, 1968-72 (1049 attempts)                            |
| Most Passes Had  | 0.0          | and point, race retrieve ditample)                            |
| Intercepted 1.   | 65           | Randy Johnson, 1966-70  |
| 2.   | 62           | Steve Bartkowski, 1975-                                       |
| 3.   | 56           | Bob Berry, 1968-72  |
|  | PUN          | TING  |
| Mest Duete 1   | 0.00         | John James, 1972-   |
| Most Punts   |              | Billy Lothridge, 1966-71                                      |
| 3.   |              | Bill Bell, 1971-72  |
| Highest Punting Average 1.   |              | Billy Lothridge, 1966-71                                      |
| 2.   | 41.0         | John James, 1972-   |
| 3.   | 36.1         | Bill Bell, 1971-72  |
|  | UNTO         | ETUDNO  |
|  |              | ETURNS  |
| Most Punt Returns 1.   |              |   |
| 2,   | 61           | Ray Brown, 1971-77  |
| 3.   | 47           | Billy Ryckman, 1977-  |
| Most Yards Gained Punt   | 745          | Dellar di successi dogo                                       |
| Returns  | 745<br>540   | Rolland Lawrence, 1973-                                       |
| 3  | 413          | Ray Brown, 1971-77  |
|  |              |   |

| Highest Average Punt  |      |  |
|-----------------------|------|--|
| Returns               | 11.8 | Al Dodd, 1973-74 (35)                        |
| 2.                    | 8.9  | Ray Brown, 1971-77 (61)                      |
| 3.                    | 6.9  | Rolland Lawrence (105)                       |
| Most Punt Returns for |      |  |
| Touchdowns 1.         | 1    | Tom McCauley, 1969-70                        |
|                       | 1    | John Mallory, 1969-70                        |
|                       | 1    | John Mallory, 1969-70<br>Gerald Tinker, 1974 |
|                       |      |  |

# KICKOFF RETURNS

|                      | 11-11-111-1   |
|----------------------|---|
| 82<br>77<br>55       | Ron Smith, 1966-67<br>Jim Butler, 1968-71<br>Dennis Pearson, 1978-  |
|                      | E-1000 - 1-10-100 - 100 |
| 1989<br>1860<br>1239 | Ron Smith, 1966-67 (82 Returns)<br>Jim Butler, 1968-71 (77 Returns)<br>Dennis Pearson, 1978 (55 Returns)  |
| ns                   |   |
| 24.3<br>24.2<br>24.1 | Ron Smith, 1966-67 (82 Returns)<br>Jim Butler, 1968-71 (77 Returns)<br>Gerald Tinker, 1974-75 (42 Returns)  |
| 1 1                  | Ron Smith, 1966-67<br>Malcolm Snider, 1969-72<br>Dennis Pearson, 1978   |
|                      | 77<br>55<br>1989<br>1860<br>1239<br>ns<br>24.3<br>24.2  |

# PASS RECEIVING

| Most Pass Receptions 1.  | 305  | Jim Mitchell, 1969-1979 |  |
|--------------------------|------|-------------------------|--|
| 2.                       | 170  | Alfred Jenkins, 1975-   |  |
| 3.                       | 160  | Wallace Francis, 1975-  |  |
| Most Yards Gained 1.     | 4348 | Jim Mitchell, 1969-1979 |  |
| 2.                       | 3040 | Alfred Jenkins, 1975-   |  |
| 3.                       | 2668 | Ken Burrow, 1971-75     |  |
| Most Touchdown Passes 1. | 28   | Jim Mitchell, 1969-1979 |  |
| 2.                       | 21   | Ken Burrow, 1971-75     |  |
| 3.                       | 19   | Alfred Jenkins, 1975-   |  |
| 100                      |      |                         |  |

| Most Touchdown Passes 1 2 . 3 .     | 2668<br>28<br>21<br>19 | Alfred Jenkins, 1975-<br>Ken Burrow, 1971-75<br>Jim Mitchell, 1969-1979<br>Ken Burrow, 1971-75<br>Alfred Jenkins, 1975- |
|-------------------------------------|------------------------|---|
| IN                                  | TERC                   | EPTIONS   |
| Most Interceptions 1. 2. 3.         | 36<br>31<br>29         | Rolland Lawrence, 1973-<br>Ray Brown, 1971-77<br>Ken Reaves, 1966-75  |
| Most Yards Gained,                  | -                      | 11011100100110010   |
| Interceptions                       | 621<br>574<br>501      | Rolland Lawrence, 1973-<br>Ray Brown, 1971-77<br>Rolland Lawrence, 1973-  |
| Most Touchdowns,<br>Interceptions1. | 2 2 2 2 2              | Ray Brown, 1971-77<br>Tom Hayes, 1971-75<br>Tommy Nobis, 1966-76<br>Robert Pennywell, 1977-                             |

# Year-by-Year Scores

| 1000 | 12 441 |
|------|--------|
| 1300 | (3.11) |

1967 (1-12-1)

| Seventh Place, Eastern Conference |      |      | Fourth Place, Coastal Division |                            |      |     |        |  |
|-----------------------------------|------|------|--------------------------------|----------------------------|------|-----|--------|--|
| Coach: Norb Hecker<br>Atl.        | Орр. |      |                                | Coach: Norb Hecker<br>Atl. | Opp. |     |        |  |
| Los Angeles 14                    | 19   | (L)  | 54,418                         | at Baltimore 31            | 38   | (L) | 56,715 |  |
| at Philadelphia 10                | 23   | (L)  | 54.049                         | at San Francisco 7         | 38   | (L) | 30,207 |  |
| at Detroit                        | 28   | (L)  | 47.615                         | at Green Bay 0             | 23   | (L) | 49,467 |  |
| Dallas 14                         | 47   | (L)  | 56,990                         | Philadelphia 7             | 38   | (L) | 53.868 |  |
| at Washington 20                  | 33   | (L)  | 50,116                         | Washington 20              | 20   | (T) | 56,538 |  |
| San Francisco 7                   | 44   | (L)  | 54,788                         | at Detroit 3               | 24   | (L) | 50,601 |  |
| at Green Bay 3                    | 56   | (L)  | 48.623                         | Minnesota                  | 20   | (W) | 52,859 |  |
| Cleveland 17                      | 49   | (L)  | 57,235                         | at Dallas 7                | 37   | (LT | 54.751 |  |
| Baltimore 7                       | 19   | (L)  | 58,850                         | Baltimore 7                | 49   | (£) | 58,850 |  |
| at New York Giants . 27           | 16   | (W)  | 62,746                         | Los Angeles 3              | 31   | (L) | 56,871 |  |
| at Chicago 6                      | 23   | (L)  | 44,777                         | at New Orleans 24          | 17   | (L) | 83,437 |  |
| at Minnesota 20                   | 13   | (W)  | 37,117                         | at Los Angeles 3           | 20   | (L) | 46.395 |  |
| Ct Laule 16                       | 10   | MAIN | 57 160                         | Can Erangiego 28           | 3.4  | 0.4 | 51 708 |  |

# 1968 (2-12)

57 (L) 56,229

# Fourth Place, Coastal Division Coach: Norb Van Brocklin (2-9) Norm Hecker

1969 (6-8)

# Third Place, Coastal Division

Coach: Norb Van Brocklin

| (0-3)                                   |         |       |      |        |  |
|---|---------|-------|------|--------|--|
| 4.00                                    | Ati.    | Opp.  |      |        |  |
| at Minnesota                            | . 7     | 47    | (L)  | 45,563 |  |
| Baltimore                               | . 20    | 28    | (L)  | 50,428 |  |
| at San Francisco.                       | - 13    | 28    | (L)  | 27,471 |  |
| Green Bay                               | . 7     | 38    | (L)  | 58,850 |  |
| New York Glants                         | . 24    | 21    | (W)  | 49,962 |  |
| at Los Angeles                          | 14      | 27    | (L)  | 54,443 |  |
| at Cleveland                            |         | 30    | (L)  | 67,723 |  |
| Pittsburgh                              |         | 41    | (L)  | 47,727 |  |
| Los Angeles                             |         | 17    | (L)  | 53,979 |  |
| at Chicago                              |         | 13    | (W)  | 44,214 |  |
| at St. Louis.                           |         | 17    | (VV) | 43,246 |  |
| at Baltimore                            |         | 44    | (L)  | 60.238 |  |
| Detroit                                 |         | 24    | (L)  | 49,437 |  |
| San Francisco                           |         | 14    | (L)  | 44,977 |  |
| 200000000000000000000000000000000000000 | 1970 (4 | -8-2) |      |        |  |

|                   | Atl. | Opp. |      |       |
|-------------------|------|------|------|-------|
| San Francisco     | _24  | 12   | (W)  | 45,94 |
| at Los Angeles    | - 7  | 17   | (L)  | 58,03 |
| Baltimore         | . 14 | 21   | (L)  | 57,80 |
| Dallas            | -17  | 24   | (L)  | 54,83 |
| at San Francisco. | 21   | 7    | (VV) | 28,68 |
| at Green Bay      | _10  | 28   | (L)  | 50,86 |

| at Green day       | 20 | (1)    | 30,001 |
|--------------------|----|--------|--------|
| Los Angeles 6      | 38 | (L)    | 58,850 |
| at Detroit         | 27 | (L)    | 53,242 |
| Chicago 48         | 31 | (W)    | 53.722 |
| at Washington 20   | 27 | (L)    | 50,345 |
| at Baltimore 6     | 13 | (L)    | 60,238 |
| New Orleans 45     | 17 | (W)    | 51.021 |
| at Philadelphia 27 | 3  | (VV)   | 60,658 |
| Attangements 40    | -7 | 13.674 | CO 070 |

# 1971 (7-6-1)

| Third Place, NFC Western Division |  |   | Third Place, NFC Western Division  |   |  |   |  |
|-----------------------------------|--|---|--|---|--|---|--|
| Орр.                              |  |   | Coach: Norb Van Brocklin<br>Atl.   | Орр.  |  |   |  |
| 3                                 | (W)  | 77,042  | San Francisco 20   | 17  | (W)  | 56,990  |  |
| 27                                | (L)  | 56,263  | at Los Angeles 20  | 20  | (T)  | 57,895  |  |
| 20                                | (W)  | 58,850  | at Detroit   | 41  | (L)  | 54,418  |  |
| 13                                | (L)  | 53,611  | St. Louis 9  | 26  | (L)  | 58,850  |  |
| 24                                | (L)  | 50,705  | Los Angeles 16   | 24  | (L)  | 58,850  |  |
| 1.4                               | (W)  | 58,850  | New Orleans 28   | 6   | (W)  | 58,850  |  |
| 23                                | (L)  | 58,850  | at Cleveland 31  | 14  | (W)  | 76.825  |  |
| 10                                | (T)  | 67,232  | at Cincinnati 9  | 6   | (VV)   | 59,604  |  |
| 13                                | (T)  | 55.425  | New York Giants 17   | 21  | (L)  | 58,850  |  |
| 17                                | (L)  | 58,850  | Green Bay 28   | 21  | (VV)   | 58,850  |  |
| 20                                | (L)  | 54,036  | at Minnesota 7   | 24  | (L)  | 49.784  |  |
| 24                                | (L)  | 41,387  | Oakland 24   | 13  | (VV)   | 58.850  |  |
| 16                                | (W)  | 54,162  | at San Francisco 3   | 24  | (L)  | 44,582  |  |
| 37                                | (L)  | 57,992  | at New Orleans 24  | 20  | (W)  | 75,954  |  |
|                                   | Opp. 3 27 20 13 24 14 23 10 13 17 20 24 16 | Opp.  3 (W) 27 (L) 20 (W) 13 (L) 24 (L) 14 (W) 23 (L) 10 (T) 13 (T) 17 (L) 20 (L) 24 (L) 16 (W) | Opp.  3 (W) 77.042 27 (L) 56,263 20 (W) 58,850 13 (L) 53,611 24 (L) 50,705 14 (W) 58,850 23 (L) 58,850 10 (T) 67,232 13 (T) 55,425 17 (L) 58,850 20 (L) 54,036 24 (L) 41,387 16 (W) 54,162 | Coach: Norb Van Brocklin Opp.  3 (W) 77.042 San Francisco 20 27 (L) 56.263 at Los Angeles 20 20 (W) 58,850 at Detroit 38 13 (L) 53.611 St. Louis 9 24 (L) 50,705 Los Angeles 16 14 (W) 58,850 New Orleans 28 23 (L) 58,850 at Cleveland 31 10 (T) 67,232 at Cincinnati 9 13 (T) 55,425 New York Giants 17 17 (L) 58,850 Green Bay 28 20 (L) 54,036 at Minnesota 7 24 (L) 41,367 Oakland 24 16 (W) 54,162 at San Francisco 3 | Coach: Norb Van Brocklin Opp.  3 (W) 77,042 San Francisco 20 17 27 (L) 56,263 at Los Angeles 20 20 20 (W) 58,850 at Detroit 38 41 13 (L) 53,611 St. Louis 9 26. Los Angeles 16 24 14 (W) 58,850 New Orleans 28 6 23 (L) 58,850 At Cleveland 31 14 10 (T) 67,232 at Cincinnatl 9 6 13 (T) 55,425 New York Giants 17 17 (L) 58,850 Green Bay 28 21 20 (L) 54,036 at Minnesota 7 24 24 (L) 41,387 Oakland 24 13 16 (W) 54,162 at San Francisco 3 24 | Coach: Norb Van Brocklin Opp.  3 (W) 77,042 San Francisco. 20 17 (W) 27 (L) 55,263 at Los Angeles. 20 20 (T) 28 (W) 58,850 at Detroit 38 41 (L) 13 (L) 53,611 St. Louis. 9 26. (L) 14 (W) 58,850 New Orleans. 28 6 (W) 23 (L) 55,850 at Cleveland. 31 14 (W) 10 (T) 67,232 at Cincinnati. 9 6 (W) 13 (T) 55,425 New York Giants 17 21 (L) 17 (L) 58,850 Green Bay 28 21 (W) 20 (L) 54,036 at Minnesota 7 24 (L) 24 (L) 41,387 Oakland. 24 13 (W) 16 (W) 54,162 at San Francisco. 3 24 (L) |  |

### 1972 (4-8-2)

| Second Place, NFC Western Division | 'n |
|------------------------------------|----|

# 1973 (9-5)

# Second Place, NFC Western Division

| Coach: Norb Van Brocklin<br>Atl. | Орр. |     |        | Coach: Norb Van Brocklin<br>Atl. | Орр. |      |        |
|----------------------------------|------|-----|--------|----------------------------------|------|------|--------|
| at Chicago                       | 21   | (W) | 55,701 | at New Orleans 62                | 7    | (W)  | 66,428 |
| at New England 20                | 21   | (L) | 60.999 | at Los Angeles 0                 | 31   | (L)  | 64,528 |
| Los Angeles 31                   | 3    | (W) | 58,850 | at Detroit                       | 31   | (L). | 45,519 |
| Detroit 23                       | 26   | (L) | 58,850 | San Francisco 9                  | 13   | (L)  | 58.850 |
| at New Orleans 21                | 14   | (W) | 66,294 | Chicago 46                       | 6    | (VV) | 58,850 |
| at Green Bay (Mil) 10            | 9    | (W) | 47.967 | at San Diego 41                  | 0    | (W)  | 41,527 |
| San Francisco 14                 | 49   | (L) | 58,850 | at San Francisco 17              | 3    | (VV) | 56,825 |
| at Los Angeles 7                 | 20   | (L) | 75,018 | Los Angeles 15                   | 13   | (W)  | 58,850 |
| New Orleans 36                   | 20   | (W) | 58,850 | at Philadelphia 44               | 27   | (VV) | 63,114 |
| at Washington 13                 | 24   | (L) | 53,039 | Minnesota 20                     | 14   | (VV) | 58,850 |
| Denver23                         | 20   | (W) | 58.850 | at New York Jets 28              | 20   | (W)  | 61,327 |
| Houston 20                       | 10   | (W) | 58,850 | Buffalo 6                        | 17   | (L)  | 58,850 |
| at San Francisco 0               | 20   | (L) | 61,214 | St. Louis                        | 32   | (L)  | 58,850 |
| Kansas City 14                   | 17   | (L) | 58.850 | New Orleans 14                   | 10   | (W)  | 58,850 |

# 1974 (3-11)

# Fourth Place, NFC Western Division

| Coach: Norb Van Brocklin (2-6) |      |      |        | Third Place, NFC Western Division |      |      |        |  |  |
|--------------------------------|------|------|--------|-----------------------------------|------|------|--------|--|--|
| Marion Campbell (1-5)          |      |      |        | Coach: Marion Campbell            |      |      |        |  |  |
| Atl.                           | Opp. |      |        | Atl                               | Opp. |      |        |  |  |
| Dallas 0                       | 24   | (L)  | 57,322 | at St. Louis 20                   | 23   | (L)  | 42,172 |  |  |
| San Francisco 10               | 16   | (L)  | 47,686 | Detroit 14                        | 17   | (L)  | 45,218 |  |  |
| at New Orleans 13              | 14   | (L)  | 62,273 | New Orleans 14                    | 7    | (VV) | 29,444 |  |  |
| at New York Glants . 14        | 7    | (W). | 50,415 | at San Francisco 17               | 3    | (W)  | 44.043 |  |  |
| Chicago 13                     | 10   | (W)  | 47,835 | at Los Angeles 7                  | 22   | (L)  | 64,843 |  |  |
| New Orleans 3                  | 13   | (L)  | 47,127 | Cincinnati 14                     | 21   | (L)  | 45,811 |  |  |
| at Pittsburgh 17               | 24   | (L)  | 48,094 | at New Orleans 7                  | 23   | (L)  | 49,342 |  |  |
| at Miami 7                     | 42   | (L)  | 64,399 | at Minnesota 0                    | 38   | (L)  | 43,751 |  |  |
| at Los Angeles 0               | 21   | (L)  | 70,056 | Los Angeles 7                     | 16   | (L)  | 44,595 |  |  |
| Baltimore 7                    | 17   | (L)  | 41,278 | Denver                            | 21   | (W)  | 28,686 |  |  |
| at San Francisco 0             | 27   | (L)  | 45,435 | at Oakland (OT) 34                | 37   | (L)  | 50.860 |  |  |
| Los Angeles 7                  | 30   | (L)  | 18,648 | Washington 27                     | 30   | (L)  | 52,809 |  |  |
| at Minnesota 10                | 23   | (L)  | 47,105 | San Francisco 31                  | .9   | (W)  | 38,501 |  |  |
| Green Bay                      | 3    | (W)  | 10,020 | at Green Bay 13                   | 22   | (L)  | 56,267 |  |  |
|                                |      |      |        |                                   |      |      |        |  |  |

# 1976 (4-10)

# Fourth Place, NFC Western Division

# 1977 (7-7)

Coach: Leeman Bennett

# Coach: Marion Campbell (1-4)

# Second Place, NFC Western Division

| Pat Peppler (3-6)  | 0    |     |        |  |
|--------------------|------|-----|--------|--|
| Atl.               | Opp. |     |        |  |
| Los Angeles 14     | 30   | (L) | 53,607 |  |
| at Detroit 10      | 24   | (L) | 50.840 |  |
| at Chicago         | 0    | (W) | 41.029 |  |
| Philadelphia 13    | 14   | (L) | 45,535 |  |
| at New Orleans 0   | 30   | (L) | 51,521 |  |
| Cleveland 17       | 20   | (L) | 33,364 |  |
| at San Francisco 0 | 15   | (L) | 50:240 |  |
| New Orleans 23     | 20   | (W) | 34,127 |  |
| at Seattle         | 30   | (L) | 57,985 |  |
| San Francisco 21   | 16   | (W) | 20,058 |  |
| Dallas 17          | 10   | (W) | 54,992 |  |
| at Houston         | 20   | (L) | 25.838 |  |
| at Los Angeles 0   | 59   | (L) | 57.366 |  |
| Green Bay 20       | 24   | (L) | 23,436 |  |

| Att.               | Opp. |     |        |
|--------------------|------|-----|--------|
| Los Angeles 17     | 6    | (W) | 55,956 |
| at Washington 6    | 10   | (L) | 55,031 |
| New York Giants 17 | 3.   | (W) | 46,374 |
| at San Francisco 7 | 0    | (W) | 38,009 |
| at Buffalo         | 3    | (L) | 27,348 |
| at Chicago 16      | 10   | (W) | 49,407 |
| Minnesola 7        | 14   | (L) | 59.257 |
| San Francisco 3    | 10   | (L) | 46,577 |
| Detroit            | 6    | (W) | 47,451 |
| at New Orleans 20  | 21   | (L) | 43,135 |
| at Tampa Bay 17    | 0    | (W) | 43,592 |
| New England 10     | 16   | (L) | 57,911 |
| at Los Angeles 7   | 23   | (L) | 52,574 |
| New Orleans 35     | 7    | (W) | 36.895 |

# Second Place, NFC Western Division NFC Wildcard Team

# 1979 (6-10)

# Third Place, NFC Western Division

| Coach: Leeman Bennett  | 1, Opp.   | (W)          | 70.940   |
|--|---|--------------|--|
|  |   | (VV)         | 20.040   |
| at Los Angeles 0 10 (L) 46,201 at Philadelphia 12 Cleveland 16 24 (L) 56,648 Denver 17 at Tampa Bay 9 14 (L) 58,072 at Detroit 23 New York Glants 23 20 (W) 47,765 Washington 20 17 (W) 51,172 at Cleroit 14 0 (W) 51,172 at Cleroit 20 17 (W) 53,488 Tampa Bay 10 Los Angeles 15 7 (W) 57,250 Seattle 28 San Francisco 21 10 (W) 55,488 Tampa Bay 10 New Orleans 20 17 (W) 70,323 at New York Glants 20 New Orleans 20 17 (W) 55,121 at Chicago 7 13 (L) 46,022 at New Orleans 20 17 (W) 55,121 | 7 20<br>3 24<br>7 16<br>5 7<br>9 50<br>5 20<br>8 31<br>7 14<br>24<br>20<br>5 37<br>26<br>3 34 | \$C\$CCSCCCS | 55,935<br>57,677<br>56,249<br>56,819<br>56,184<br>52,900<br>33,952<br>52,566<br>55,150<br>60,860<br>54,097<br>42,815<br>50,198<br>49,236<br>37,211 |

# Falcons vs. The NFL

| , ,,,,,,,,,,,,,,,,,,,,,,,,,,,,,,,,,,,,, | N  | L  | T | Pct.  | Pts. | Opp. |
|---|----|----|---|-------|------|------|
| Falcons vs. Baltimore                   | 0  | В  | 0 | .000  | 92   | 229  |
| Falcons vs. Buffalo                     | 0  | 2  | 0 | .000  | 6    | 20   |
| Falcons vs. Chicago                     | 7  | 4  | 0 | .636  | 227  | 173  |
| Falcons vs. Cincinnati                  | 1  | 2  | 0 | .333  | 30   | 64   |
| Falcons vs. Cleveland                   | 1  | 4  | 0 | .200  | 88   | 137  |
| Falcons vs. Dallas                      | 1  | 6  | 0 | .143  | 75   | 182  |
| Falcons vs. Denver                      | 2  | 2  | 0 | .500  | 85   | 85   |
| Falcons vs. Detroit                     | 2  | 10 | 0 | .166  | 186  | 272  |
| Falcons vs. Green Bay                   | 4  | 7  | 0 | .363  | 150  | 258  |
|   | 2  | 1  | 0 | .666  | 54   | 44   |
| Falcons vs. Kansas City                 | 0  | 1  | 0 | .000  | 14   | 17   |
|   | 4  | 21 | 2 | .160  | 264  | 585  |
| Falcons vs. Miami                       | 0  | 2  | 0 | .000  | 14   | 62   |
| Falcons vs. Minnesota                   | 4  | 6  | 0 | .400  | 109  | 233  |
|   | 0  | 2  | 0 | .000  | 30   | 37   |
| Falcons vs. New Orleans                 | 15 | 7  | 0 | .681  | 501  | 378  |
| Falcons vs. New York Giants             | 5  | 2  | 0 | .714  | 125  | 112  |
| Falcons vs. New York Jets               | 1  | 0  | 0 | 1.000 | 28   | 20   |
| Falcons vs. Oakland                     | 1  | 2  | 0 | .333  | 77   | 1.00 |
| Falcons vs. Philadelphia                | 4  | 3  | 1 | .571  | 142  | 141  |
| Falcons vs. Pittsburgh                  | 1  | 4  | 0 | .200  | 105  | 169  |
| Falcons vs. St. Louis.                  | 1  | 5  | 0 | .166  | 88   | 150  |
| Falcons vs. San Diego                   | 2  | 0  | 0 | 1.000 | 69   | 26   |
| Falcons vs. San Francisco               | 12 | 15 | 0 | .444  | 392  | 511  |
| Falcons vs. Seattle                     | 0  | 2  | 0 | .000  | 41   | 61   |
| Falcons vs. Tampa Bay                   | 2  | 1  | 0 | .666  | 43   | 28   |
| Falcons vs. Washington                  | 1  | 6  | 1 | .142  | 133  | 177  |
|   |    |    |   |       |      |      |

# Preseason Records

| 1966 (1-4)                               | 1972 (1-4)                                    |
|--|---|
| Philadelphia at Atlanta (26,072)         | San Diego at San Diego (41,404)               |
| St. Louis at St. Louis (34.303)          | Pittsburgh at Atlanta (53,288)                |
| N.Y. Giants at Nashville (20,945)        | Miami at Miami (75,372)                       |
| Cleveland at Atlanta (48,548) 3-42       | New York Jets at Atlanta (37,806)             |
| San Francisco at Columbia (21,780) 24-17 | Circle pot at Charles at Atlanta (37,806)     |
| Sail Francisco at Columbia (21,760)      | Cincinnati at Cincinnati (55,804)             |
|  |   |
| 1967 (2-2-1)                             |   |
| N.Y. Giants at Ithaca (20,000) 10-10     | 1973 (2-3)                                    |
| Miami at Miami (50,822)                  | Baltimore at Atlanta (57,122)                 |
| Cleveland at Atlanta (52,240)            | New England at Atlanta (56,238)               |
| Minnesota at Cleveland (1st game         | Cleveland at Knoxville, Tenn. (40,831) 17-20  |
| of doubleheader) (84,236)                | Cincinnati at Atlanta (55,863)                |
| N.O. at New Orleans (67,486)             | Atlanta at Pittsburgh (50,350)                |
| 14.0. at New Orleans (07,400)            | Atlanta at Pittsburgh (50,350)                |
|  | 1074 (4.2)                                    |
| 1968 (1-4)                               | Philadelphia of Philadelphia (15 270)         |
| Washington at Tampa (42,180)             | Philadelphia at Philadelphia (15,379) 23-7    |
|  | Oakland at Berkeley (34,319)                  |
| N.Y. Giants at Nashville (14,455)        | Cincinnati at Grant Field (44,127) 7-13       |
| N.Y. Jets at Birmingham (27,406)         | Houston at Houston (27,116) 10-6              |
| N.O. at Atlanta (49,832)                 | Baltimore at Atlanta (50,085)                 |
| Miami at Miami (36,122)                  | Denver at Denver (43,253)                     |
|  | 1975 (3-3)                                    |
| 1969 (2-4)                               | Washington Redskins at                        |
| Philadelphia at Portland (21,625)        | Washington (18,444)                           |
| Boston at Boston (24,084)                | Baltimore at Lincoln, Neb. (43,097) 10-3      |
| Washington at Atlanta (56,990)           | Oakland at Atlanta (39,878)                   |
| N.O. at New Orleans (69,898) 17-21       | N.Y. Jets at Atlanta (34,387)                 |
| K.C. at Kansas City (37,273)             |   |
|  | Buffalo at Tampa, Fla. (41,212)               |
| Green Bay at Canton (17,411)             | Philadelphia at Atlanta (28,675)              |
|  | 1976 (2-4)                                    |
| 4070 (4.4)                               | Washington at Atlanta (38.808)                |
| 1970 (4-1)                               |   |
| N.Y. Jets at Winston-Salem (19,700)      | Cleveland at Stillwater, Okla. (24,227)       |
| Washington at Washington (35,186)        | Tampa Bay at Jacksonville, Fla. (11,342) 3-17 |
| Kansas City at Atlanta (56,990)          | New England at Atlanta (23,495) 17-28         |
| Buffalo at Buffalo (30,869)              | Baltimore at Atlanta (24,986) 21-7            |
| Miami at Miami (50,259)                  | Green Bay at Milwaukee, Wisc. (54,989) 26-7   |
|  |   |
| 2 Tarek C. No.                           | 1977 (3-3)                                    |
| 1971 (3-2)                               | St. Louis at St. Louis (24,667),              |
| Kansas City at K.C. (37,403)             | N.Y. Jets at Atlanta (28,954)                 |
| Denver at Memphis (22,474)               | Denver at Atlanta (21,239)                    |
| Buffalo at Atlanta (53,090)              | Tampa Bay at Orlando (31,123)                 |
| New England at Foxboro (48,631)          | Kansas City at Kansas City (22,748)           |
| San Diego at San Diego (32,555)          | New England at New England (41,346) 10-29     |
|  |   |
| 1978 (2-2)                               | 1979 (0-4)                                    |
| New York Jets at New York (31,480) 20-17 | New England at Atlanta (53,228)               |
| Pittsburgh at Pittsburgh (46,444)        | St. Louis at St. Louis (39,705). 17-42        |
| Philadelphia at Atlanta (51,306). 7-24   | Washington at Atlanta (52,478) 6-16           |
| Washington at Washington (29,487) 10-7   | Green Bay at Green Bay (55.416) 35.45         |
| gran at tradingran leafaor) (03)         | event salet etaskt est tone in                |

# Falcon Red Letter Date

# 1964

April 15—Ground is broken for Atlanta-Fulton County Stadium.

# 1965

June 30—Rankin M. Smith, 41-year-old Executive Vice President of Life Insurance Company of Georgia, is awarded NFL franchise for approximately \$8.5 million. Aug. 20—"Five Smiths, Inc.," so named for Smith's five children, is registered as corporate name for team. Aug. 24—Stockholders are listed as Lindsey Hopkins, Jr., Howard Dobbs, Jr., Cody Laird, Jr., I. M. Sheffield, III, Dorothy Laird Williams, W. Barrett Howell, and M. E. Kilpatrick. Aug. 29—Miss Julia Elliott, Griffin, Ga., school teacher is notified that her suggested nickname of the "Falcons" has been chosen to name the team. Sept. 9—Bob Paremore of Florida A&M and Gary Barnes of Clemson are the first players signed. Nov. 27—Tommy Nobis, All-American linebacker from Univ. of Texas, and quarterback Randy Johnson of Texas A&I are co-first round choices. Dec. 24—When season ticket sales reach 45,000, ticket sales are stopped.

# 1966

Jan. 26—Norb Hecker, a member of Vince Lombardi's staff at Green Bay, is named head coach. Feb. 15—Expansion draft finds Falcons selecting 42 players, three each from the 14 established teams. March 26—YMCA camp near Asheville, N.C., Blue Ridge Assembly, is named site of Falcons' first training camp. June 8—The NFL-AFL Merger announced. June 14—Frank Wall is named Vice President & Treasurer. July 2—Training Camp opens. Aug. 1—Falcons lose 9-7 to Philadelphia in first preseason game. Sept. 11—Los Angeles defeats Falcons 19-14 in first regular season game. A 53-yard pass from quarterback Randy Johnson to wide receiver Gary Barnes nets Atlanta Its first touchdown. Nov. 30.—Atlanta defeats New York Giants 27-16 for its first victory. Dec. 11—Falcons defeat St. Louis, 16-10, for first Atlanta Stadium victory.

# 1967

Jan. 31—Frank Wall elevated to role of General Manager. July 18—Training camp site shifts to Johnson City, Tenn., and campus of East Tennessee State Univ. Dec. 15—Tommy Nobis named All-Pro, thus becoming Atlanta's first player to be honored.

# 1968

Jan. 22—Tom Braatz is promoted from scout to Director of Player Personnel. May 13—Team emblem is replaced on sleeve of jersies by stripes. Oct. 1—Norm Van Brocklin is named head coach, replacing Norb Hecker.

# 1969

Sept. 21—Falcons win first seasonal opener, beating San Francisco, 21-7. Oct. 29—Running back, Junior Coffey, last of the 42 original expansion draftees, is traded to N. Y. Giants. Dec. 21—Atlanta defeats Minnesota, 10-7, stopping Vikings 12-game winning streak and giving Falcons 6-8-1 record, best in club history.

# 1970

Jan. 6—Frank Wall raised to rank of team president, Rankin M. Smith to Chairman of the Board, and Van Brocklin adds title of General Manager. Sept. 12—Team concludes finest preseason (4-1) of its history with 20-17 conquest of Miami.

# 1971

Jan. 3—For first time in team history, ticket prices are raised. Most seats increase in price \$6.00 to \$7.50. July 19.—Furman University in Greenville, S.C., becomes the third home of Falcons' training camp. Oct. 25—Van Brocklin is given new multi-year contract. Dec. 19—Falcons post first winning season in history (7-6-1) after wide receiver Ken Burrow pulls in winning touchdown pass from quarterback Bob Berry in 24-20 victory over New Orleans.

# 1972

Oct. 1—Running back Dave Hampton scores two touchdowns and rushes for team record 161 yards as Falcons defeat Los Angeles, 31-3, for club's first victory ever over the Rams. Teammate Art Malone also rushes for 103 yards, marking first time in Atlanta's seven-year history that two backs have gained 100 yards or more rushing in one game.

# 1973

May 14—Falcons trade Bob Berry and a number one draft choice to Minnesota for veterans Bob Lee and Lonnie Warwick. Sept. 16—Smashing 35 team records, Falcons defeat New Orleans, 62-7, in season opener. Nov. 4—Nick Mike-Mayer kicks five field goals as Atlanta defeats Los Angeles, 15-13. Nov. 17—Falcon winning streak reaches a club record seven games with defeat of N.Y. Jets, 28-20.

# 1974

Nov. 5—Norm Van Brocklin fired as Head Coach/General Manager. Nov. 6—Marion Campbell, Atlanta's defensive coordinator, is named Head Coach.

# 1975

Jan. 9—Marion Campbell signed to new contract as head coach. Jan. 27—Falcons trade offensive tackle George Kunz and a draft choice to Baltimore for the number one pick in 1975 NFL draft. Atlanta also got Colts' sixth choice (used on Fulton Kuykendall). Jan. 28—Steve Bartkowski selected as No. 1 draft choice in the country. Feb. 26—Pat Peppler is named Falcon General Manager. Dec. 21.—Running back Dave Hampton becomes only Falcon to every gain 1,000 yards in season with 61 yards against Green Bay in final game of the year.

# 1976

Oct. 11 — Marion Campbell is fired as head coach, and Pat Peppler named as interim head coach.

# 1977

Feb. 1.—Eddie LeBaron is named General Manager, while Rankin M. Smith, Jr., is named President of the Club. Feb. 3—Leeman Bennett named Falcon

Head Coach. Nov. 27—Falcons limit Tampa Bay to only 78 yards in a 17-0 victory to establish a club record for fewest yards allowed in a single game. Dec. 18—Falcons defeat New Orleans 35-7, thus limiting opponents to 129 points for the season, a modern-day record for a 14-game season.

# 1978

Apr. 3.—Ground broken for construction of new year-round training facility in Suwanee, Ga. Aug. 19—Falcons unveil new uniforms, which are currently worn by team. Oct. 15—Falcons record first ever shoutout in Atlanta-Fulton County Stadium with 14-0 defeat of Detroit. Oct. 30—Tim Mazzetti kicks five field goals to give Falcons 15-7 Monday Night victory over Los Angeles. Dec. 16—Falcons clinch first ever playoff berth when Chicago defeats Washington. Atlanta had beaten Redskins 20-17 previous week to move into playoff position. Dec. 24—Steve Bartkowski throws two touchdown passes in final eight minutes to spark 14-13 Atlanta victory over Philadelphia in NFC Wildcard Playoff Game. Dec. 30—Falcons lose closely-contested playoff contest 27-20 at Dallas after leading 20-13 at halftime.

### 1979

Sept. 2—William Andrews establishes new club single game rushing record with 167 yard performance at New Orleans as offensive records fall in 40-34 Atlanta overtime win. Sept. 16—Steve Bartkowski establishes new club single game passing record with 326 yards (20 of 29) against Denver, but Broncos win 20-17 in overtime. Oct. 14—Lynn Cain becomes first Falcon player to ever score three touchdowns in a single game as catches two touchdown passes and rushes for another score against Oakland. Dec. 16—Andrews establishes new Falcon single season rushing record of 1,023 yards as he gains yards in 31-21 victory over 49ers.



Rookie William Andrews receives congratulations from O. J. Simpson after breaking Falcon Rushing Record during Simpsons' final game.

# 1980 Playoff Pairings and Priority

- 1. First Round—Wild cards play each other. Home clubs will be the clubs with the best won-lost percentage in the regular season. If tied in record, apply all applicable divisional tie-breakers.
- 2. Other Rounds-Sites for the AFC and NFC Divisional Playoffs and the AFC and NFC Championship Games are determined by the won-lost records of the divisional champions.

# **Division Ties**

If, at the end of the regular season, two or more clubs in the same division finish with the best won-lost-tied percentage, the following steps will be taken until a CHAMPION is determined:

# Two Clubs

1. Head-to-head (best won-lost-tied percentage in games between the clubs). 2. Best won-lost-tied percentage in

games played within the division. 3. Best won-lost-tied percentage in

- games played within the conference. 4. Best won-lost-tied percentage in common games, if applicable,
- Best net points in division games.
- Best net points in all games.

7. Strength of schedule.

- 8. Best net touchdowns in all games.
- 9. Coin toss.

# Three or More Clubs

(Note: If two clubs remain tied after a third club is eliminated during any step. tie-breaker reverts to Step One of twoclub format.)

- Head-to-head (best won-lost-tied) percentage in games among the clubs).
- 2. Best won-lost-tied percentage in games played within the division.

  3. Best won-lost-tied percentage in
- games played within the conference.
- 4. Best won-lost-tied percentage in common games.
- Best net points in division games.
- 6. Best net points in all games.
- 7. Strength of schedule.
- 8. Best net touchdowns in all games.
- 9. Coin toss.

# Wild Card Ties

If necessary to break ties to determine the two Wild Card clubs from each conference, the following steps will be taken:

- If all the tied clubs are from the same division, apply division tiebreaker.
- 2. If the tied clubs are from different divisions, apply the following steps.

### Two Clubs

- Head-to-head, if applicable.
- Best won-lost-tied percentage in
- games played within the conference.

  3. Best won-lost-tied percentage in common games, minimum of four.
- Best net points in conference games.
- 5. Best net points in all games,
- 6. Strength of schedule.
- Best net touchdowns in all games.
- 8. Coin toss.

# Three or More Clubs

(Note: If two clubs remain tied after third or other clubs eliminated, tie- breaker reverts to Step One of applicable twoclub format.)

- Head-to-head sweep (applicable only) if one club has defeated each of the others or one club has lost to each of the others.)
- Best won-lost-tied percentage in games played within the conference.
- 3. Best won-lost-tied percentage in common games, minimum of four.
- 4. Best net points in conference games.
- 5. Best net points in all games.
- Strength of schedule.
- 7. Best net touchdowns in all games.
- 8. Coin toss.

# 1980 AFC SCHEDULES



### BALTIMORE COLTS

Sept 7—at New York Jets Sept 14—PITTSBURGH Sept 21—at Houston Sept 28—NEW YORK JETS

Oct 5-al Musmi Oct 12-at Bullano

Oct 26-ST LOUIS Nov Z-al Kansas City Non 9-CLEVELAND Nov 16-at Detroit

Nov 23 - at New England No. 30 -- BUFFALO Dec 7-at Circinnati

Der 21-KANSAS CITY



### BUFFALO BILLS

Sect 7-MIAM Sept 14-NEW YORK JETS

Sept 21-at New Orleans Sept 28-DAKLAND Oct 5- at San Dwgo Oct 12-BALTIMORE Oct 26-NEW ENGLAND NO 2-ATLANTA

Nov 9—at New York Jets Nov 16—at Circinnati Nov 23—PITTSBURGH Nov 30-et Baltimore

Dec 7-LOS ANGELES Doc 14-at New England

Dec. 21—ai San Francisco

### CINCINNATI BENGALS

Sect. 7 - TAMPA BAY

Sept 14—al Mami Sept 21—PITTSBURGH Sept 28—HOUSTON Oct 5-at Green Bay

Oct 12-in Prinduros Oct 19-MINNESOTA Oct 26- at Houston

No 2-SAN DIEGO Nov 16—BUFFALO Nov 16—BUFFALO Nov 23—at Coverland Nov 30—at Kansas City

Dec 7-BALTIMORE Dec. 21-CLEVELAND



### CLEVELAND BROWNS

Sept. 7—at New England Sept. 15—HOUSTON (Mon.)

Nov 30—at Houston Dec 7—NEW YORK JETS Dec 14-at Minnesota Dec 21-at Cincinnal



### DENVER BRONCOS

Sept 7-at Philadelphia Sept 14-DALLAS Sept 21-SAN DIEGO Sept. 29-at New England (Mon.)

Oct 5—at Ownland Oct 13—WASHINGTON (Mon.) Oct 19—KANSAS CITY

Oct 26—at New York Giants Nov 2—HOUSTON Nov 9-et San Diego Nov 16-NEW YORK JETS

Nov 29-SEATTLE Dec 1—at Daktand (Mon.) Dec 3—at Kansas City

Dec 14-DAKLAND Dec 21-at Seattle



### HOUSTON OILERS

Sept 7- al Pidsburgh Sept 15 - at Cleverand (Mon.) Sept 21 - BALTIMORE Sept 28-al Ceconst

DU 5-SEATTLE Oct 12 - at Kansas City Oct 19- TAMPA BAY Det 26-CINCINNATI

Nov 2 - at Den Nov 10-NEW ENGLAND (Mon ) Nov 16 - at Chicago Nov 23 - at New York Jelli

Nov 30 - CLEVELAND Dec 4 - PITTSBURGH Thurs Dec 14-4/ Green Bay Dec 21-MINNESOTA



### KANSAS CITY CHIEFS

Sepi 7-OAKLAND Sept 14-SEATTLE Sect 21- al Clevelar Sept 28-SAN DIEGO Dot 5-- at Classand Oct 12-HOUSTON Cert 19-at Ferrya Oct 25-DETROIT

New T. BALTIMORE Nov 9- at Seattle Nov 15-at San Diego Nov 23-at St. Louis

NOV 3G-DINCHNATI Dec 7-DENVER Dec 14—at Pittsburgh Dec 21—at Baltimore



Sept. 21 - KANSAS CITY Sept 28-at Tampa Bay Oct 5-DENVER Oct. 12 -- at Seattle Oct. 19—GREEN BAY Oct. 25—PITTSBURGH Nov 3-CHICAGO (Mon ) Nov 9-at Baltimore Nov 16-at Princings Nov 23-CINCINNATI



Secti 7-at Buffaire Sept 14 - CINCINNATI Sept 21 - at Atlanta Sept 28-NEW ORLEANS Oct 5-BALTIMORE

Oct 12—at New England Oct 19—BUFFALO Oct. 27 - at New York Jets (Mon.) Nov 2-at Oakland Nov 5-at Los Angeles

Nov 15-SAN FRANCISCO Nov 20-SAN DIEGO (Thurs) Nov 30—at Pittsburgh Dec 8—NEW ENGLAND (Mon.) Dec 14—at Baltmore Dec 20—NEW YORK JETS (Sat.)

### **NEW ENGLAND PATRIOTS**

Sept 7-CLEVELAND Sept 14-ATLANTA Sept 21—at Seattle Sept 29—DENVER (Mon.) Oct. 5 — at New York Jets Oct. 12 — MIAMI

Oct 19-at Baltimure Oct. 26 -- at Buffalo. New 2-NEW YORK JETS Nov 10-et Houston (Mon.) Nov 16-LOS ANGELES

New 23 BALTIMORE Nov 30-41 San Francisco

Dec 6-al Marre (Mon.) Dec 14-BUFFALO Doc 21-at New Orleans



# NEW YORK JETS

Sept. 7-BALTIMORE Sept 14-at Buffeln Sept 21-SAN FRANCISCO Sept 78-at Baltimore Oct 5-NEW ENGLAND Cict 12-al Allanta Oct 19-SEATTLE Oct 27-MIAMI (Mod New 2-at New England NOV 9-BUFFALO

Nov 16-at Denver Nov. 23-HOUSTON Nov 30-mi Los Angele Dec. 7-at Cleveland Dec. 14-NEW ORLEANS Doc 20- at Miam (Sat )



# OAKLAND RAIDERS

Sect 7-at Kansas Cry Sest 14-at San Diego Sept 21-WASHINGTON Sept. 28-at Buffalo Oct 5-KANSAS CITY Oct 12-SAN DIEGO Oct 20—at Pittsburgh (Mon.) Oct 26—SEATTLE

Nov 2-MIAMI No. 9-CINCINNATI Nov 17-at Seattle (Mon.) Nov 23- M Philadelphia Dec 1-DENVER (Mon.)

Dec 7-DALLAS Dec 14-al Denver Dec 21-at New York Guards



# PITTSBURGH STEELERS

Sept. 7-HOUSTON Sept. 14- at Baltimore Sept. 21—at Cinonna Sept. 28—CHICAGO - at Minnesota Oct. 12 -- CINCINNATI Oct. 20-DAKLAND (Mon.) Oct. 25-at Cleveland Nov 2-GREEN BAY Nov 9 - at Tampa Bay Nov 16 -- CLEVELAND

Nov 23-at Buffalo Nov 30-MIAMI Dec 4--- if Housion (Tru Dec 14--- KANSAS CITY Dec 22-at San Diego (Mon.)



### SAN DIEGO CHARGERS

Sept 7-at Seattle Sept 14-DAKLAND Sept 21-at Denver Sept 26- at Kansas Cay Oct 5-BUFFALO Oct. 12 - at Oakland Oct. 19 - NEW YORK GIANTS

Oct. 26- at Dallay Nov 2-at Circinnas Nov 9-DENVER

Nov. 16-KANSAS CITY Nov 20-at Miami (Thurs.) Nov 30-PHILADELPHIA Dec 7-at Washington

Dec 13—SEATTLE (Sat )
Dec 22—PITTSBURGH (Mon )



### SEATTLE SEAHAWKS

Seek, 14-at Kansas City 5001. 21 - NEW ENGLAND Sept 26-at Washington Oct 5-al Houston Oct 12-CLEVELAND Oct. 19- at New York Jets Oct 25-st Oakland NOV 2-PHILADELPHIA Nov 9-KANSAS CITY

Sept. 7.—SAN DIEGO

Nov 17-DAKLAND (Mon ) Nov 23- at Denver Nov 27- at Dallas (Thanks.) Dec 7-NEW YORK GIANTS Dec 13—et San Diego (Sat.) Dec 21—DENVER





### ATLANTA FALCONS

Sept. 7-- at Minnesota Sept. 14-at New England Sept 21-MAM

Sept. 26—ai San Francisco Oct 5-DETROIT Oct 12—NEW YORK JETS Oct 19— at New Oriners Oct 26—LOS ANGELES

Nov 2-at Buffalo Nov 9- at St. Louis

Nov 15-NEW ORLEANS Nov 23-CHICAGO Nov 30-WASHINGTON

Dec. 7—at Philadelphia Dec. 14—SAN FRANCISCO Dec. 21-at Los Angeles



Secrit 7- at Green Bay Sept. 14-NEW ORLEANS Sept. 21-MINNESOTA Sept 26-at Pittsburgh

Oct. 6-TAMPA BAY (Mon.) Oct. 12-at Mnnesote Oct 19-DETROIT Oct. 26-at Philadelphia Nov 3—at Cleveland (Mon.) Nov 9—WASHINGTON

Nov 16-HOUSTON Nov. 23-ail Atlanta Nov 27—st Detroit (Thenks)
Dec 7—GREEN BAY Dec 14-GINCINNATI Dec. 26-at Tampa Bay (Sat )

\* DALLAS COWBOYS

Sept. 8 -- at Washington (Mon.)

Sept 14—at Denvir
Sept 21—TAMPA BAY
Sept 25—vs. Green Bay (Miles)
Dct 5—NEW YORK GIANTS

Oct. 12—SAN FRANCISCO Oct. 19—at Philadelphia Oct. 26—SAN DIEGO Nov 2- at St. Lou Nov 9-at New York Guards

Nov 16-ST LQUIS Nov 23-WASHINGTON Nov 27-SEATTLE (Thanks.)

Dec 7-at Califord Osc. 21—PHILADELPHIA

### DETROIT LIONS

Sept 7-ili Las Angeles Sept. 14-vs. Green Bay (MAN) Sept. 21-ST LOUIS Sopr 28-MINNESOTA Oct. 5—at Atlanta Oct. 12—NEW ORLEANS Oct. 19-ai Chicago

Oct 26-at Kanaaa City Nov. 2 - SAN FRANCISCO Nov. 9-at Missesota Now 16-BALTIMORE Nov. 23 - ni Tampa Bay

Nov 27-CHICAGO (Thanks) Dec 7-III St. Louis Dec 14-TAMPA BAY Dic. 21-GREEN BAY



### GREEN BAY PACKERS

Sint 7-CHICAGO Sept. 14-DETROIT (MIN) Sept 21—at Los Angeles Sept 78—DALLAS (Miles) Oct 5-CINCINNATI

Oct. 12-at Tampa Bay Oct 19-at Cleveland Oct 26-MINNESOTA

Nov. 2—III Pittsburgh Nov. 9—SAN FRANCISCO (Mine.) 16-at New York Giants

Nov 23-al Micconsta New 30-TAMPA BAY (MIN) Dec 7-at Chicago Dec 14-HOUSTON

Day 21-at Detroit

# 6

### LOS ANGELES RAMS

Seol 7-DETROIT Sept. 11 - at Tampa Bay (Thurs ) Sept 21-GREEN BAY

Sept. 28-at New York Gra. Oct. 5-SAN FRANCISCO Oct 12-miSt Lovis

Oct 19-at San Franci Oct. 26 -- M Atlanta Nov 2-NEW ORLEANS Nov 9-MIAM

Nov 16-at New England Nov 24—at New Orleans (Mon.) Nov 30—NEW YORK JETS Dec 7- at Buffelo Dec 15-DALLAS (Minn.)

Doc 21 - ATI ANTA

### MINNESOTA VIKINGS

Sept 7-ATLANTA Sopt 14 - PHILADELPHIA

Sept. 21-at Chicago Sept. 29-- at Detroit Oct 5-PITTSBURGH

Oct 12-CHICAGO Oct 19—at Circinnas Oct 26—at Green Bay Nov 2-at Washington Nov 9-DETROIT

Dec 21 - at the attent

Nov 16-TAMPA BAY Nov 23-GREEN BAY Nov. 30-at New Orleans Dec 7-at Tempa Bay Dec 14-CLEVELAND

1

### NEW ORLEANS SAINTS

Sept. 7 - SAN FRANCISCO Sept. 14 - M Chicago Sept. 21 - BUFFALO

Sept. 28-al Miami -ST LOUIS Oct. 12-al Detroit Oct 19-ATLANTA

Oct. 26-al Washington Nov 2—at Los Angeles Nov 9—PHILADELPHIA Nov. 16-at Atlanta

New 24-LOS ANGELES (Mon ) Nov. 30 — MINNESOTA
Dec. 7 — el San Francisco
Dec. 14 — at New York Jets Dec. 21-NEW ENGLAND

### **NEW YORK GIANTS**

Spoil 7-al St. Louis Sept 14-WASHINGTON Sept. 22 - at Philadelphia (Mon.) Sept 28-LOS ANGELES Oct. 5- W Dallas

Oct 12-PHILADELPHIA Oct. 19--- at San Diego Oct 26-DENVER Nov 2—at Tampa Bay Nov 9—DALLAS

Nov 16-GREEN BAY Nov 30-ST LOUIS

Dec 13—at Washington (Sat.) Dec 21—OAKLAND

### PHILADELPHIA EAGLES

Sent 7-DENVER

Sept. 14-at Minnesota Sept. 22-NEW YORK GIANTS (Mon.) Sept 28-at St. Louis Oct 5-WASHINGTON

Oct 12-at New York Guerts Oct 19-DALLAS Oct. 26-CHICAGO Nov. 2-at Seattle Nov 9-at New Orleans Nov 15-at Washington

Nov 23—OAKLAND Nov 30—at San Diego Dec 14-97 LOUIS Dec 21-as Dallas

18

# ST. LOUIS CARDINALS

Sect 7-NEW YORK GIANTS

Sant 21-at Dates. Sept 25-PHILADELPHIA Oct 5-at New Orles

Oct 12-LOS ANGELES Oct. 19 - Iti Washing New 2-DALLAS

Nov 9-ATLANTA Nov 16-at Dallas Nov. 23-KANSAS CITY Nov 30-at New York Guests Dec 7-DETROIT Doc 14-at Philadelph Dec 21-WASHINGTON

(30)

### SAN FRANCISCO 49ERS

Sect. 7-41 New Orleans Sept 14-ST LOUIS

Sept. 21—at New York July Sept. 28—ATLANTA Oct 5-al Los Angels Oct 12-at Dallas Oct 19-LOS ANGELES

Oct 26- TAMPA BAY Nov 2-at Detroit Nov 9-vs Green Bay (Milw.)

Nov 15-# Miami Nov 23-NEW YORK GIANTS Nov 30-NEW ENGLAND

Dec. 7-NEW ORLEANS

Dec 14-al Atierta Dec 21-BUFFALO

(2)

### TAMPA BAY BUCCANEERS

Sept 7-at Cincinnat Sept 11-LOS ANGELES (Thurs ) Sept 21-at Datas Sept 28-CLEVELAND

Oct 6-at Chicago (Mon.) Oct 12-GREEN BAY Oct. 19-at Houston Oct. 26-at San Francisco Nov 2-NEW YORK GIANTS

-PITTSBURGH Nov. 9 Nov 16-us Minnesota Nov. 22-DETROIT Nov 30—vs Green Bay (M/w.) Dec. 7—MINNESOTA Dec 14-at Detroit Dec 20-CHICAGO (Sat.)

(0)

### WASHINGTON REDSKINS

Seed R .- DALLAS (Man) Sept. 14—at New York Grants Sept. 21—at Oakland Sept 28-SEATTLE Oct 5-at Philadelphia Oct. 13-at Denver (Mon.) Od 19-ST LOUIS Od 26-NEW ORLEANS Nov. 2-MINNESOTA Nov. 9-at Chicago Nov. 16-PHILADELPHIA

Nov 23-at Dalias Nov 30- or Atlanta Dec 7-SAN DIEGO Dec 13-NEW YORK GIANTS (Sat.) Dec 21-ai St. Louis



# 1979 NFL Standings

| Easte            | ern   | Div  | isio | n    | Western Division |                                   |  |  |  |  |  |
|------------------|-------|------|------|------|------------------|-----------------------------------|--|--|--|--|--|
| W                | L     | T    | Pct. | Pts. | OP               | W L T Pct. Pts. OP                |  |  |  |  |  |
| Dallas11         | 5     | 0    | .688 | 371  | 313              | Los Angeles 9 7 0 .562 323 309    |  |  |  |  |  |
| Philadelphia .11 | 5     | 0    | .688 | 339  | 282              | New Orleans .8 8 0 .500 370 360   |  |  |  |  |  |
| Washington .10   | 6     | 0    | .625 | 348  | 295              | Atlanta 6 10 0 .375 300 388       |  |  |  |  |  |
| N.Y. Giants6     | 10    | 0    | .375 | 237  | 323              | San Francisco 2 14 0 .125 308 416 |  |  |  |  |  |
| St. Louis5       | 11    | 0    | .312 | 307  | 358              |                                   |  |  |  |  |  |
| Cent             | ral [ | Divi | sior | 1 -  |                  | Wild Card Game                    |  |  |  |  |  |
| W                | L     | TI   | Pct. | Pts. | OP               | Philadelphia 27, Chicago 17       |  |  |  |  |  |
| Tampa Bay 10     | 6     | 0    | .625 | 273  | 237              | Divisional Playoffs               |  |  |  |  |  |
| Chicago10        |       |      |      |      | 249              | Los Angeles 21, Dallas 19         |  |  |  |  |  |
| Minnesota7       | 9     | 0    | 438  | 259  | 337              |                                   |  |  |  |  |  |
| Green Bay5       | 11    | 0    | 312  | 246  | 316              | Championship Game                 |  |  |  |  |  |
| Detroit2         | 14    | 0    | 125  | 219  | 365              | Los Angeles 9, Tampa Bay 0        |  |  |  |  |  |

| 1979 A           | ME | RI | CAN  | FOC  | TBAL | L CONFERENCE     | ST  | AN   | IDIN  | GS   |     |
|------------------|----|----|------|------|------|------------------|-----|------|-------|------|-----|
| Eastern Division |    |    |      |      |      | Western Division |     |      |       |      | - 1 |
| W                | L  | T  | Pct. | Pts. | OP   | W                | L   | T    | Pct.  | Pts. | OF  |
| Miami10          | 6  | 0  | .625 | 341  | 257  | San Diego12      | 4   | 0    | .750  | 411  | 246 |
| New England .9   |    |    |      |      | 326  | Denver10         | 6   | 0    | .625  | 289  | 262 |
| N.Y. Jets8       | 8  | 0  | ,500 | 337  | 383  | Seattle9         | 7   | 0    | .562  | 378  | 372 |
| Buffalo7         |    |    |      |      | 279  | Oakland9         | 7   | 0    | .562  | 365  | 337 |
| Baltimore5       | 11 | 0  | .312 | 271  | 351  | Kansas City7     | 9   | 0    | .438  | 238  | 262 |
| Central Division |    |    |      |      | Wild | Car              | d G | ame  |       |      |     |
| W                | L  | T  | Pct  | Pts. | OP   | Houston          | 113 | , De | enver | 7    |     |
| Pittsburgh12     | 4  | 0  | .750 | 416  | 262  | Divisio          | nal | Pie  | votts | 3    |     |
| Houston11        |    |    |      |      | 331  | Houston 1        |     |      |       |      |     |
| Cleveland9       | 7  | 0  | .562 | 359  | 352  | Pittsburg        |     |      |       |      |     |
| Cincinnati4      | 12 | 0  | .250 | 337  | 421  | Champi           | one | hln  | Com   |      |     |
|                  |    |    |      |      |      | Pittsburgh       |     |      |       |      |     |

# 1980 Falcon Radio Network

The Atlanta Falcons 80 station network ranks among the top five in the National Football League and WGST is serving as the flagship station of the network for the fifth consecutive year. This year's network also reaches over six states.

The Falcon radio team consists of Bob Neal as the play-by-play announcer with former Falcon Harmon Wages serving as the color commentator.

Below is a list of stations on the 1980 falcon/WGST Network. For information regarding the Falcon broadcasts in your area, consult your newspapers listings or contact Carol Webster, network coordinator, at (404) 231-0920.

# 1980 WGST/Atlanta Falcons Football Network

(as of July 15, 1980)

|                   |   | langitania | (0) 1000)           |                    |         |
|-------------------|---|------------|---------------------|--------------------|---------|
| Market            | Station Fre                               | equency    | Market              | Station Fr         | equency |
| Atlanta           | WGST-AM                                   | 920        | Milledgeville       | WMVG-AM            | 1450    |
| Albany            | WALG-AM                                   | 1590       | Millen              | WGSR-AM            |         |
| Americus          | WISK-AM                                   | 1319       | McRae               | WDAX-AM            |         |
| Athens            | WGAU-AM                                   | 1340       | Montezuma           | WMNZ-AM            |         |
|                   | WNGC-FM                                   | 95.5       | Moultrie            | WMGA-AM            | 1130    |
| Augusta           | WGUS-AM                                   | 1380       | Macon               | WMAZ-AM            | 1197    |
| Bainbridge        | WAZA-AM                                   | 1360       | McDonough           | WZAL-AM            |         |
| Blakely           | WBBK-AM                                   | 1,000      | Newnan              | WCOH-AM            |         |
| Bremen            | WWCC-AM                                   |            | Rome                | WLAQ-AM            | 1410    |
| Brunswick         | WMOG-AM                                   | 1490       | Reidsville          | WTNL-AM            |         |
| Cairo             | WGRA-AM                                   | 1400       | Springfield         | WGEC-AM            |         |
| Canton            | WCHK-AM                                   |            | Sandersville        | WSNT-AM            |         |
| Conyers           | WCGA-AM                                   |            | Savannah            | WWSA-AM            |         |
| Cochran           | WVMG-AM                                   |            | Soperton            | WYOK-AM            |         |
| Claxton           | WCLA-AM                                   |            | Sylvania            | WSYL-AM            | 1490    |
| Columbus          | WRCG-AM                                   | 1420       | Sylvester           | WRSG-AM            | 1940    |
| Comelia           | WCON-AM                                   | 1420       | Statesboro          | WPTB-AM            |         |
| Cordele           | WEAVEM                                    |            | Tilton              | WWGS-AM            |         |
| Cordele           | WMJM-AM                                   |            | Thomaston           | WTGA-AM            |         |
| e installed       |   |            | Thomson             | WTHO-AM            | 1530    |
| Cumming           | WSNE-AM                                   |            | Warner Robins       | WQCK-AM            | 1990    |
| Douglas           | WOKA-AM                                   | 2000       |                     | WLOV-AM            |         |
| Dalton            | WTTI-AM                                   | 1530       | Washington          |                    |         |
| A CO. L. L. L. L. | WBLJ-AM                                   |            | All married bearing | WLOV-FM            |         |
| Donalsonville     | WGMK-FM                                   | 2000       | Waynesboro          | WWGA-AM<br>WAYX-AM | ******  |
| Eastman           | WUFF-AM                                   | 1260       | Waycross            | WAYX-AM            | 1230    |
| Eatonton          | WXPQ-AM                                   | 1520       |                     |                    |         |
| Elberton          | WSGC-AM                                   | - 400      | Water water         |                    |         |
| Fitzgerald        | WBHB-AM                                   | 1240       | North Carolina      | VIII. T. 111       |         |
| Gainesville       | WDUN-AM                                   | 1240       | Salisbury           | WSAT-AM            |         |
| Glennville        | WKIG-AM                                   | 106.3      | 43-44-54            |                    |         |
| Hazelhurst        | MA-HOVW                                   |            | South Carolina      | THE COLUMN         |         |
| Hawkinsville      | WCEH-AM                                   | 103.9      | Greenville          | WMRB-AM            | 1490    |
| Hinesville        | WGML-AM                                   |            | Alken               | WAKN-AM            |         |
| Homerville        | WBTY-FM                                   |            |                     |                    |         |
| Jasper            | WYYZ-AM                                   |            | Tennessee           | and and any very   |         |
| Jackson           | WJGA-AM                                   |            | Chattanooga         | WDEF-AM            | 100     |
| Jesup             | WLOP-AM                                   | 1370       | Nashville           | WSM-AM             | 1260    |
| LaFayette         | WLFA-AM                                   |            |                     |                    |         |
| Louisville        | WPEH-AM                                   | 1420       | Alabama             |                    |         |
| LaGrange          | WEAG-AM                                   |            | Opelika             | MA-OHLW            | 1400    |
| Griffin           | WKED-AM                                   |            | Birmingham          | WCRT-AM            | 1260    |
| Madison           | WYTH-AM                                   |            |                     |                    |         |
| Manchester        | WFDR-AM                                   |            | Florida             |                    |         |
| 11.44.14          | WFDR-FM                                   |            | Mlami               | WIOD-AM            |         |
|                   | 2 4 5 4 7 7 7 7 7 7 7 7 7 7 7 7 7 7 7 7 7 |            | Jacksonville        | WEXI-AM            |         |
|                   |   |            |                     |                    |         |



# TO SEATTLE/TACOMA & PORTLAND, OREGON, NOW THERE'S DELTA

Nonstop to Seattle/Tacoma and Direct to Portland on Delta. Now when you're going to the Pacific Northwest, you can fly Delta Air Lines. Delta's convenient schedule of service includes daily flights nonstop to Seattle/Tacoma and direct to Portland aboard Delta's spacious L-1011 TriStars. And you'll enjoy flying with the Delta professionals, men and women who'll go all out to give you a great trip every mile of the way.

Next trip, fly Delta Air Lines. Delta flies to other Western cities including Denver and Salt Lake City, and to cities all around the U.S. and in Canada, Bermuda, Nassau, England, and Germany. Call Delta at 765-5000 for details, or contact your Travel Agent.

DELTA IS READY WHEN YOU ARE.® Delta is the Official Airline of the Atlanta Falcons.